TRANSFORMER-BASED MULTI-MODAL PROPOSAL AND RE-RANK FOR WIKIPEDIA IMAGE-CAPTION MATCHING

Nicola Messina

Inst. of Information Science and Technologies National Research Council Pisa, Italy nicola.messina@isti.cnr.it

Andrea Esuli

Inst. of Information Science and Technologies National Research Council Pisa, Italy andrea.esuli@isti.cnr.it

Davide Alessandro Coccomini

Inst. of Information Science and Technologies National Research Council Pisa, Italy davidealessandro.coccomini@isti.cnr.it

Fabrizio Falchi

Inst. of Information Science and Technologies National Research Council Pisa, Italy fabrizio.falchi@isti.cnr.it

Abstract

With the increased accessibility of web and online encyclopedias, the amount of data to manage is constantly increasing. In Wikipedia, for example, there are millions of pages written in multiple languages. These pages contain images that often lack the textual context, remaining conceptually floating and therefore harder to find and manage. In this work, we present the system we designed for participating in the Wikipedia Image-Caption Matching challenge on Kaggle, whose objective is to use data associated with images (URLs and visual data) to find the correct caption among a large pool of available ones. A system able to perform this task would improve the accessibility and completeness of multimedia content on large online encyclopedias. Specifically, we propose a cascade of two models, both powered by the recent Transformer model, able to efficiently and effectively infer a relevance score between the query image data and the captions. We verify through extensive experimentation that the proposed two-model approach is an effective way to handle a large pool of images and captions while maintaining bounded the overall computational complexity at inference time. Our approach achieves remarkable results, obtaining a normalized Discounted Cumulative Gain (nDCG) value of 0.53 on the private leaderboard of the Kaggle challenge.

1 INTRODUCTION

In recent years, deep learning techniques have achieved outstanding results in many computer vision and language tasks, and numerous attempts have been made to merge the two worlds. A big step forward was achieved with the introduction of Transformers (Vaswani et al., 2017) which proved to be extremely powerful both in the field of natural language processing with models like BERT (Kenton & Toutanova, 2019), ELMo (Peters et al., 2018), GPT-3 (Brown et al., 2020), RoBERTa (Liu et al., 2019) and ALBERT (Lan et al., 2019), and in the field of computer vision with the introduction of Vision Transformers (Dosovitskiy et al., 2020) and its variants like Swin Transformer (Liu et al., 2019), CrossViT (Chen et al., 2021) and Twins-SVT (Chu et al., 2021). Given that Transformers are so effective in both fields, they were used to extract common representations between multi-modal data so that they could later be compared or processed altogether. For example, Akbari et al. (2021) use Transformers to extract common representations between audio, video, and text.

Among all the emerging multi-modal tasks, image-caption matching is becoming really important, especially for scalable and efficient cross-modal retrieval (Messina et al., 2021a;b). Image-caption matching involves associating an image with the text that best describes it. It can be used to find

the most relevant images for a given query text (*text-to-image retrieval*) or vice-versa (*image-to-text retrieval*). These are important challenges that can make multimedia content more accessible and complete. Text-to-image retrieval has important applications in multimedia search engines, where a natural language phrase is used to search for visual content (Amato et al., 2021).

In this paper, we focus on image-to-text retrieval. Specifically, we participated to the recent Kaggle competition organized by the WikiMedia foundation¹ that concerns the retrieval of captions from Wikipedia pages associated with a certain image. Both textual and visual information (image URL and image itself) can be used to find the caption. This challenge is motivated by the fact that the majority of images on Wikipedia articles do not have any written context connected to the image. Current solutions rely on simple methods based on translations or page interlinks, which have limited coverage. As of now, even the most advanced computer vision image captioning cannot handle complex semantics.

For these reasons, we propose a cascade of two image-text matching models based on large pretrained Transformer models. The first model is based on the common space matching approach and uses XLM-RoBERTa and CLIP as text and image feature extractors respectively. Being very efficient at inference time, this model is used to propose candidates for the second model, a finetuned XLM-RoBERTa pairwise classifier, less efficient but more accurate, that outputs the final caption candidates for each image in the test set. Our approach achieves the fifth position on the final private leaderboard, with a nDCG of 0.53.

The code for reproducing our results is publicly available on GitHub².

2 RELATED WORKS

Our objective is to solve a multi-modal matching task, where we use image information to retrieve textual captions. The captions are chosen among a wide set of candidates. Sentence matching obtained a huge boost in the last few years, thanks to large pre-training of Transformer models, such as BERT (Kenton & Toutanova, 2019), RoBERTa (Liu et al., 2019), and multi-lingual versions of them like XLM-RoBERTa (Conneau et al., 2020). These models have been recently extended to work with images. Some works use BERT-like processing on both visual and textual modalities, such as ViLBERT (Lu et al., 2019), ImageBERT (Qi et al., 2020), Pixel-BERT (Huang et al., 2020), or VL-BERT (Su et al., 2020). Nevertheless, all these methods require several network evaluations that scale quadratically with the number of items in the inference set. In fact, all the possible imagecaption pairs should be input into the network to obtain the matching score. For this reason, many methods rely instead on the projection of visual and textual information into the same common space, where only a simple dot-product is needed to obtain the similarity between a given pair. In particular, Faghri et al. (2018) use VGG and ResNets visual features extractors, together with an LSTM for sentence processing, and they match images and captions exploiting hard-negatives at training time. With their VSRN architecture, Li et al. (2019) introduce a visual reasoning pipeline built of Graph Convolution Networks (GCNs) and a GRU to sequentially reason on the different image regions. Differently, in Sarafianos et al. (2019) an adversarial learning method is proposed, and a discriminator is used to learn modality-invariant representations. The method proposed by Guo et al. (2020) consists of a contextual attention-based LSTM-RNN which can selectively attend to salient regions of an image at each time step; they employ a recurrent canonical correlation analysis to find hidden semantic relationships between regions and words. In Vo et al. (2019) the authors proposed a system for combining image and text features for image retrieval. They introduced a fusion approach called Text Image Residual Gating (TIRG), in which the image feature is first gated and then added to a residual feature which works as a modification feature. They defeat other imagetext fusion techniques on the task of image retrieval given a base image and a modification text as query. Wu et al. (2019) used triplet and angular loss to project the image and sentence features into the same common space, while Qu et al. (2020) use BERT as a language model and an adaptive gating self-attention module to obtain context-enhanced visual features, projecting them into the same common space using cosine similarity. Transformer networks have been used in image-text matching in Messina et al. (2021b;a) for the task of multi-modal large-scale information retrieval.

¹https://www.kaggle.com/c/wikipedia-image-caption/overview

²https://github.com/mesnico/Wiki-Image-Caption-Matching

They introduced a novel disentangled transformer architecture that separately reasons on the two different modalities and enforces a final common abstract concept space.

Differently from all these works, in our efficient candidate proposal model we dealt with multimodal queries composed of a text (the image URL) and the image itself. Therefore, we have a slightly different setup, in which an (image, text) pair is used to retrieve the captions (another text).

3 Method

The data provided in the Wikipedia Image-Caption Matching challenge (on Kaggle) consists of three main fields: *image URLs, images, and captions*. The challenge consists of finding the most relevant caption given the image URLs, the images, or both as a query. Given that the test set is composed of around $n_t = 92K$ elements, using a large Transformer to compute relevance score for every (query, target) pair is infeasible, as we would need to compute n_t^2 relevance scores to get the ranking for the whole test set. Driven by this concern, we decided to adopt a cascade of two different models to produce the final rankings. The first one, which we call Multi-modal Caption Proposal (MCProp) model, employs both the textual information in the image URLs and the visual information in the images as a compound query to infer the caption. This model projects queries and captions in the same common space, where cosine similarity is used to measure the similarity between a query and a caption. With this model, efficient k-nearest neighbor search can be performed to create a rank for every query of all the n_t captions. The top-ranked elements are then used as candidates by the second model, called Caption Re-Rank (CRank) model. This is a large Transformer fine-tuned for pair classification, i.e., a binary classifier that classifies a (query, caption) pair as either a match or a non-match. This second model employs only the textual information in the image URL to infer the caption without relying again on the visual information. The highest match probabilities returned by MCProp determine the top-5 captions selected for every image, as requested by the challenge.

The backbone for text processing is common to the two models. Specifically, we used the XLM-RoBERTa_{*Base*} model (Conneau et al., 2020), which employs byte-level Binary Pair Encoding (Wang et al., 2020) with a vocabulary of 50k tokens, 12 encoder layers, a hidden state of size 768, and 8 attention heads, with a total of 125M parameters. The pre-trained XLM-RoBERTa_{*Base*} model is the result of training on documents in 100 languages from the CommonCrawl dataset (Wenzek et al., 2020).

Following, we present in detail the two models.

3.1 THE MULTI-MODAL CAPTION PROPOSAL MODEL

The core idea of the Multi-modal Caption Proposal method is to represent the query and target data in a common feature space. In this space, we can calculate the similarity in an efficient and scalable manner using cosine similarities. The model comprises two pipelines, the *query* pipeline and the *caption* pipeline. In turn, a query is composed of an *image URL* and an *image*. Therefore, in total, we need to process two textual fields and one visual field.

Visual features are extracted from images via the image encoder part of a CLIP network (Radford et al., 2021). CLIP is a powerful multi-modal model composed of an image encoder and a text encoder that is trained to predict the correct visual-textual pairings. Being pre-trained on a multi-modal task, the image encoder module is a very good fit for our task.

We do not use the textual pipeline of CLIP as our textual backbone. The main reason for this is that this challenge is inherently multilingual, and CLIP is not trained on multiple languages. For this reason, we use instead a pre-trained large language Transformer model, XLM-RoBERTa (Conneau et al., 2020), as a textual pipeline.

The overall architecture is shown in Figure 1. Specifically, the image encoder of CLIP outputs an aggregated visual feature $\bar{\mathbf{v}}$; differently, XLM-RoBERTa outputs a set $\{\mathbf{w}_1, \mathbf{w}_2, \dots, \mathbf{w}_M\}$ of textual features, that are used by the heads of the original model for solving the many downstream tasks. Instead, we post-process these features by means of other Transformer Encoder layers in a way similar to TERN (Messina et al., 2021b) and TERAN (Messina et al., 2021b), obtaining $\{\mathbf{w}'_1, \mathbf{w}'_2, \dots, \mathbf{w}'_M\}$. We use the token embedding from the first element of the output sequence, the CLS token, as a final representation for the input text: $\mathbf{c} = \mathbf{w}'_1$. Notice that the XLM-RoBERTa

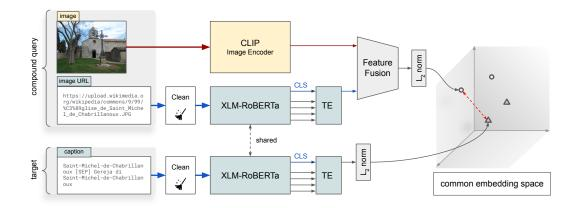


Figure 1: The Multi-modal Caption Proposal model. The XLM-RoBERTa backbone is shared among the query and caption pipelines, and the representations are further specialized using downstream Transformer Encoders (TE).

backbone is shared among the image URL and the caption pipelines. In order to specialize the representations to the downstream task, the two downstream Transformer Encoder modules from the two pipelines do not share the weights. Concerning input preprocessing, the image URL is cleaned by removing the extension and the part preceding the actual filename. All the underscores are also replaced by a space.

The image URL and the image are fused using an attentive fusion module described in the next paragraph.

3.1.1 ATTENTIVE FEATURE FUSION

Since two different modalities (the image URL and the image) are used as a compound query to infer the image caption, it would be useful to automatically infer the relative importance of the two components of the query to solve the matching task. The *attentive feature fusion* module, inspired by other works in this direction (Hazarika et al., 2018; Hori et al., 2017), serves precisely this purpose. This module is composed of a sub-network that computes two attention values, one for each query component. Specifically, the network is a simple MLP with a final sigmoid layer that takes as input the concatenation among the two input vectors **u** (image URL) and **v** (the image) and outputs two scalars, α_u and α_v :

$$\alpha_u, \alpha_v = \operatorname{sigmoid}(\operatorname{MLP}([\mathbf{u}, \mathbf{v}])) \tag{1}$$

where $[\cdot, \cdot]$ is concatenation. Thanks to the final sigmoid layer, these values lay in the range [0, 1]. Those values are then used for computing the final query representation \mathbf{q} as a weighted average between the normalized input vectors:

$$\mathbf{q} = \alpha_u \frac{\mathbf{u}}{||\mathbf{u}||} + \alpha_v \frac{\mathbf{v}}{||\mathbf{v}||} \tag{2}$$

The vectors are normalized so their intrinsic magnitude is 1. Doing so, the α_u and α_v values are forced to be directly comparable and more easily interpretable.

3.1.2 TRAINING

In order to match images and captions in the same common space, we use a hinge-based triplet ranking loss, focusing the attention on hard negatives, as in Faghri et al. (2018); Li et al. (2019); Messina et al. (2021a;b). Specifically, given the final query representation \mathbf{q} and the target caption feature \mathbf{c} we use the following loss function:

$$L_{match}(\mathbf{q}, \mathbf{c}) = \max_{\mathbf{c}'} [\alpha + S(\mathbf{q}, \mathbf{c}') - S(\mathbf{q}, \mathbf{c})]_{+} + \max_{\mathbf{q}'} [\alpha + S(\mathbf{q}', \mathbf{c}) - S(\mathbf{q}, \mathbf{c})]_{+},$$
(3)

where $[x]_+ \equiv \max(0, x)$. $S(\mathbf{q}, \mathbf{c})$ is the similarity function between the query vector and the target caption features. We used the standard cosine similarity as $S(\cdot, \cdot)$. As in Faghri et al. (2018), the hard negatives are sampled from the mini-batch and not globally, for performance reasons.

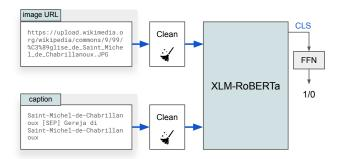


Figure 2: The Caption Re-Rank model. It uses an XLM-RoBERTa masked language model pretrained on the CommonCrawl dataset and fine-tuned on the image URL-caption match classification task.

3.2 THE CAPTION RE-RANK MODEL

The Caption Re-Rank (CRank) model is a binary classifier based on the XLM-RoBERTa model. More specifically, the network consists of the XLM-RoBERTa model, i.e., the encoder part of a Transformer model, with the pooled output of the CLS token connected to a linear layer with an output size equal to the number of labels. The overall architecture is shown in Figure 2.

The classification task aims to determine if an image URL and a caption match or not. We use a processed version of the image URL to represent the image. We do not use visual information from the image in this phase. As for the Multi-modal Caption Proposal model, the URL is processed by removing any URL of the path component preceding the actual filename and any file type extension. Any underscore character in the remaining string is replaced by a space. The input of the matching process is the concatenation of the processed URL and the caption text, with a SEP token separating them.

3.2.1 TRAINING

To fine-tune the pre-trained model for our classification task, we trained CRank using all the (image URL, caption) pairs available in the training dataset. The dataset explicitly defines only examples of matches. To get examples of non-matching pairs, we used a simple negative sampling strategy that randomly pairs image URLs and captions from the dataset. We generated several non-matching pairs equal to the matching ones, obtaining a training set of about 74 million examples. The training process used a batch size of 64, with each batch containing an equal amount of matching and non-matching pairs. We trained it for 2 epochs, using the Adam algorithm with weight decay (Loshchilov & Hutter, 2017), requiring 65 hours per epoch on a single NVidia RTX2080 GPU.

3.2.2 Selection of candidates for classification

The number of classifications required for the image-caption match task we are facing grows with the square of the size of the test set. Each classification requires passing the string representing the (image URL, caption) pair through the XLMRoBERTa model, which takes a non-negligible time. This is structurally different from the MCProp model, in which images and caption are projected in the common space separately, thus with a linear cost with respect to the test set size. For the MCProp model, the quadratic cost is limited to the computation of the cosine similarities between the resulting vectors, which is a faster operation that can also be computed in parallel much easily.

The overall cost for CRank can rapidly pass the limit of available computational and time resources. With a single NVidia RTX2080 GPU the time required to compute the classification scores for all the (image URL, caption) pairs in the test set is more than three months. For comparison, computing all the pairwise similarities on embedding vectors of length 768 for the same test set requires eight minutes on a desktop CPU. Multiple GPUs can reduce the cost to a more manageable time, yet the quadratic nature of the process still make it not scalable to larger dataset. For this reason, we employed this two-steps approach, in which a faster method, e.g., MCProp, selects a smaller set of

	Recall@K			nDCG ₅
Model	K=1	K=5	K=10	
MCProp no-imgs	48.1	55.9	58.5	0.522
MCProp imgs	48.0	57.9	62.2	0.533
MCProp imgs, att-fusion	48.4	58.6	62.7	0.538

Table 1: Caption retrieval results for the Multi-modal Caption Proposal model on the validation set.

promising candidates to be processed by CRank. Having a fixed number of candidate captions for image makes the cost linear with respect to the dataset size. Using 1,000 candidate captions per image, determined using MCProp or other methods, it takes 27 hours to apply CRank to the 92K image URLs from the test set.

4 **EXPERIMENTS**

4.1 DATASET

The dataset used for our experiments is the one publicly released on the Kaggle competition page. It is based on Wikipedia-based Image Text Dataset (WIT) (Srinivasan et al., 2021) and contains 37.6 million entity-rich image-text examples with 11.5 million unique images across 108 Wikipedia languages. There are at least 12,000 examples for each language, making the dataset particularly interesting for building a model that is not necessarily relegated to a specific language. Each example contains an image URL, from which the image can be downloaded, and the target caption.

The dataset is already divided into a training and a test set. The training set contains for each (image, image URL) pair the associated caption describing the image. On the other hand, the test set separately comprises a list of (image, image URL) pairs that compose the query and a list of captions not paired with the given queries. Each of these two lists contains 92,367 entries. The ground-truth for the test set, i.e., the (image, caption) pairs, is not released. The only way to obtain the results on the test set is to submit the inferred top-5 captions for each query to the Kaggle evaluation server.

4.2 EVALUATION

The quality of the obtained ranking is calculated considering the top 5 most similar captions for each image and applying the normalized Discounted Cumulative Gain (nDCG), a variant of the classical Discounted Cumulative Gain (DCG). The reasoning behind DCG is to penalize relevant items that are preceded by non-relevant items in the ordered list of results. The DCG grows with the exponential of the graded relevance of an item, while it is inversely proportional to the logarithm of the item rank. The DCG at a particular rank position p is defined as follows:

$$DCG_p = \sum_{i=1}^{p} \frac{2^{\operatorname{rel}_i} - 1}{\log_2(i+1)},$$

where rel_i is the graded relevance of the item at position *i* in the results. The nDCG normalizes DCG by its maximum theoretical value and thus returns values in the [0, 1] range.

Besides the nDCG metric employed in the challenge, we also compute the recall@K metric on our validation sets. This metric is widely-used when there is only one relevant item for every given query, like in this case. The recall@K measures the percentage of queries able to retrieve the correct result among the first K retrieved items.

4.3 PRELIMINARY RESULTS ON THE MCPROP MODEL

For training the Multi-modal Caption Proposal model, we reserved 10,000 examples chosen randomly from the given training set for validating. For validating the model, we used the main metric used for the challenge, the $nDCG_5$. However, we report also the Recall@K, as it is one of the main metrics used in cross-modal retrieval literature.

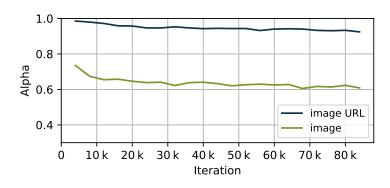


Figure 3: Weights estimated by the model for the image URL and the image (α_u and α_v) on the full 10K validation set, as training progresses.

We used CLIP provided with a ViT as the backbone for the visual pipeline. Instead, the language backbone is a XLM-RoBERTa, a large Transformer Encoder model pre-trained on a large and multilingual textual corpus. Both the visual and textual backbones were frozen during the training.

As a query, we tried two different configurations. In a first experiment, we used a compound query built by employing both the image URL (processed with the textual pipeline) and the image (processed with the image pipeline). In the second configuration, instead, we used only the image URL. These two experiments aim to understand the role of images in solving the matching task, given that the image URL alone seems already sufficient in most cases. When both the image URL and the image are used as a query, as mentioned in 3.1, we used two different fusion techniques: straightforward concatenation or the attentive fusion mechanism.

Discussion Table 1 shows the results reached on the validation set for the different experiments. In particular, we can see that images slightly increase the overall metrics. Nevertheless, the performance increase is not substantial, especially for recall@1, which seems to downgrade. Better results are obtained when using the attentive fusion approach to merge image URLs with visual information. The use of the attentive fusion allowed us to inspect the relevance given by the model to the two different modalities that compose the query. Figure 3 shows the evolution of the two attention values on the full 10K validation set. Notice that the fusion module does not output normalized weights (their sum is not 1), as it is left free to adjust the scale of the input features without constraining their combination to be convex. As we can notice, the weight provided by the model for the visual pipeline remains at 65% with respect to the weight assigned to the image URL pipeline. This confirms the evidence that the visual information contributes less to the matching task in this scenario. In Appendix A, we explored another inference methodology that exploited the fact that captions assigned to an image are no more eligible for another image.

4.4 PRELIMINARY RESULTS ON THE CRANK MODEL

The CRank model takes as input a (image URL, caption) pair and returns a classification score. The higher the score, the higher the confidence of a match. Given a pool of candidate captions for an image URL, all the (image URL, caption) pairs must be classified by CRank, sorting then the pairs by classification score, higher to lower.

As detailed in Section 3.2, the computational complexity and cost of CRank made this method not directly applicable to the test set without having access to substantial computational resources, which was not our case. In order to test the performance of CRank independently of the candidate selection method, we used a smaller validation set of 1,000 elements (held out from the training data). The small size of this validation set made it possible to apply CRank to the whole set without performing a candidate selector first. We then applied several methods that act as candidate selectors. Each candidate selector is used to rank all the captions, and then only the top-ranked 20% of the captions are re-ranked using the classification scores produced by CRank. In this way, we can measure which method for selecting candidates works better in combination with CRank.

	Recall@K		$nDCG_5$	
Method	K=1	K=5	K=10	
Levenshtein similarity	32.2	38.6	40.8	0.356
XLM-RoBERTa similarity	17.6	24.5	27.5	0.213
MCProp imgs, att-fusion	57.7	70.9	76.2	0.647
CRank (100%)	74.2	82.7	86.4	0.789
CRank on Levenshtein similarity (20%)	52.6	56.5	57.3	0.548
CRank on XLM-RoBERTa similarity (20%)	48.8	53.2	53.7	0.512
CRank on MCProp imgs, att-fusion (20%)	74.5	82.7	86.4	0.791

Table 2: Caption retrieval results for the Caption Re-Rank model, and candidate selector methods, and their combination, on the small validation set (1,000 elements).

Discussion Table 2 shows that CRank obtains very high nDCG when applied to the whole validation set, placing the right caption in the right position 74% of the time and 86% of the time among the first 10 results. As comparative baselines, we tested three methods. We selected the top 5 most similar captions using the Levenshtein similarity with the cleaned image URL. Also, we used the embedding vector for the CLS token produced by the XLM-RoBERTa model before the classification layer for each caption and each image URL to compute pairwise cosine similarity as the measure to select the top 5 captions. Finally, we applied MCProp to the small validation set. Comparing the baselines, it is interesting to see that the XLM-RoBERTa similarity method performs worse than the others. This indicates that the embeddings extracted from XLM-RoBERTa are so specialized for the classification task that they are no longer suitable for language representation. The Levenshtein-based model obtains an average performance. This is a remarkable result considering that this method is fundamentally not able to handle pairs of texts in different languages. On this smaller validation set, the MCPropmethod performs very well, placing the proper caption in the first position 57% of the time.

We then used the baseline methods as a way to select a reduced set of candidates (20% of the 1,000 elements in the validation set), which are then re-ranked by CRank. This two-steps procedure makes CRank applicable to larger test sets. In all cases, the CRank re-rank produces a sensible improvement over the baselines. When Levenshtein and XLM-RoBERTa are used the final scores are lower than the maximum achieved by CRank on the full validation set. This indicates that both Levenshtein and XLM-RoBERTa fail to put the correct result in the top 20% of their ranks for a sensible number of cases. On the contrary, the combination of MCProp and CRank produces a slight increase in recall@1 and nDCG, with respect to the use of CRank only. This is due to a positive interaction between the two methods: (i) all the elements placed by CRank in its top 5 positions are also placed by MCProp in its top 20% positions; (ii) a few cases of tie in CRank that caused the top result to be not the correct one are solved by MCProp that puts the tied element in the correct order³.

4.5 FINAL RESULTS

This section reports the final results obtained on the private leaderboard of the Wikipedia challenge on Kaggle. Until the end of the competition, only the results on the public test set, composed of only 25% of the full test set, were shown to the teams. Five submissions per day were accepted on the public leaderboard. Therefore, teams had the opportunity to optimize their methods on the small test subset. The results in the private leaderboard were instead computed at the end of the challenge, on 85% of the test set. For all these reasons, despite not being publicly accessible, the results in the private leaderboard are more representative of the final model ranking.

In Table 3a, we report our models' performance on the private test set. We can notice how the choices made using the validation sets are well reflected also on the wider test corpus. In particular, the two-cascaded model pipeline obtains higher results among all the baseline methods. This confirms

³Whenever there is a tie in the CRank ranking, the order of the tied elements in the list of candidate elements is preserved.

(a) nDCG₅ of our models on the test set. The *Base* column reports results obtained using the given similarity model only; the *CRank* column shows the results using these methods to propose candidates for the CRank model (1,000 candidates).

Similarity model	Base	CRank
Levenshtein	0.215	0.374
XLM-RoBERTa similarity	0.175	0.269
MCProp imgs, att-fusion	0.421	0.533

(b) $nDCG_5$ of the top-10 performing methods on the private leaderboard.

2 sigs21group 0.614 3 Basic Go 0.559 4 Sadidul Islam 0.535 5 Fan Dani (ours) 0.533 6 GMago123 0.492 7 OddAsparagus11 0.444	#	Team Name	Score
3 Basic Go 0.559 4 Sadidul Islam 0.535 5 Fan Dani (ours) 0.533 6 GMago123 0.492 7 OddAsparagus11 0.444	1	新东方人工智能研究院	0.734
4 Sadidul Islam 0.535 5 Fan Dani (ours) 0.533 6 GMago123 0.492 7 OddAsparagus11 0.444	2	sigs21group	0.614
5 Fan Dani (ours) 0.533 6 GMago123 0.492 7 OddAsparagus11 0.444	3	Basic Go	0.559
6 GMago123 0.492 7 OddAsparagus11 0.444	4	Sadidul Islam	0.535
7 OddAsparagus11 0.444	5	Fan Dani (ours)	0.533
1 0	6	GMago123	0.492
8 Tetsuro Asano 0.436	7	OddAsparagus11	0.444
0 1000101100000 01100	8	Tetsuro Asano	0.436
9 Lab_EKB 0.432	9	Lab_EKB	0.432
10 b0w1d 0.414	10	b0w1d	0.414

Table 3: Final results on the private leaderboard (85% test data).

the ability of the MCProp model to propose relevant candidates and the proficiency of the CRank to move correct items towards the top of the ranked list. In the Appendix B, we further tried to eliminate the need to explicitly deal with multiple languages by translating the whole test set into English. This trial did not improve the results reported in Table 3a, confirming the strength of multilingual models in solving this complex matching task.

Finally, in Table 3b, we report the results on the private leaderboard for the top-10 methods. More than 100 teams took part in this challenge. We positioned fifth in the competition. The first participant significantly overperformed the rest of the participants, and also the second performed distinctly well. Once the methods adopted by other participants will be published, it will be interesting to compare more aspects of the proposed solutions, including their computational complexity, their scalability, and the computational resources used to produce the submissions.

5 CONCLUSIONS

In this paper, we proposed a system able to match images with corresponding multilingual captions. This is an important tool for managing large encyclopedia websites, like Wikipedia, where most article images do not have any written context connected to the image. Driven by the power of recent Transformer-based models, we addressed the matching task using a cascade of two models. The first model, which we called Multi-modal Caption Proposal model, uses CLIP image embeddings and XLM-RoBERTa word embeddings to project image information and captions into the same common space, where fast nearest-neighbor search can be performed. This model uses both image URL and visual information as a query, merging these data using an attentive feature fusion technique. The top candidates are then re-ranked using the second model, called Caption Re-Rank model, which relies on the large pre-trained XLM-RoBERTa Transformer model fine-tuned on the Wikipedia training corpus. The cascaded pipeline is necessary, as the inference times for the CRank model scale quadratically with the number of elements in the test set, and hardware limitations forced us to find a powerful upstream candidate proposal method. The results obtained on the validation sets show that the Multi-modal Caption Proposal model is an effective model for candidate proposal, and Caption Re-Rank is able to bring the correct results (chosen among the candidates) towards the top of the ranked list.

We participated in the Wikipedia Image/Caption Matching challenge proposed on Kaggle, reaching the fifth position on the private leaderboard among more than 100 participating teams, with a system running on limited computational resources. Having a single performance measure allows us to make only a qualitative comparison. The publication of the approaches adopted by the participants will enable to have a quantitative comparison, taking into account also the complexity and resources required by each method to produce its results.

In the near future, we plan to leverage visual information also for the CRank model and to perform feature extraction using different backbones, possibly pre-trained with diverse data.

REFERENCES

- Hassan Akbari, Linagzhe Yuan, Rui Qian, Wei-Hong Chuang, Shih-Fu Chang, Yin Cui, and Boqing Gong. Vatt: Transformers for multimodal self-supervised learning from raw video, audio and text. arXiv preprint arXiv:2104.11178, 2021.
- Giuseppe Amato, Paolo Bolettieri, Fabrizio Falchi, Claudio Gennaro, Nicola Messina, Lucia Vadicamo, and Claudio Vairo. Visione at video browser showdown 2021. In *International Conference on Multimedia Modeling*, pp. 473–478. Springer, 2021.
- Tom B Brown, Benjamin Mann, Nick Ryder, Melanie Subbiah, Jared Kaplan, Prafulla Dhariwal, Arvind Neelakantan, Pranav Shyam, Girish Sastry, Amanda Askell, et al. Language models are few-shot learners. *arXiv preprint arXiv:2005.14165*, 2020.
- Chun-Fu Chen, Quanfu Fan, and Rameswar Panda. Crossvit: Cross-attention multi-scale vision transformer for image classification. *arXiv preprint arXiv:2103.14899*, 2021.
- Xiangxiang Chu, Zhi Tian, Yuqing Wang, Bo Zhang, Haibing Ren, Xiaolin Wei, Huaxia Xia, and Chunhua Shen. Twins: Revisiting the design of spatial attention in vision transformers. *arXiv* preprint arXiv:2104.13840, 2021.
- Alexis Conneau, Kartikay Khandelwal, Naman Goyal, Vishrav Chaudhary, Guillaume Wenzek, Francisco Guzmán, Édouard Grave, Myle Ott, Luke Zettlemoyer, and Veselin Stoyanov. Unsupervised cross-lingual representation learning at scale. In *Proceedings of the 58th Annual Meeting* of the Association for Computational Linguistics, pp. 8440–8451, 2020.
- Alexey Dosovitskiy, Lucas Beyer, Alexander Kolesnikov, Dirk Weissenborn, Xiaohua Zhai, Thomas Unterthiner, Mostafa Dehghani, Matthias Minderer, Georg Heigold, Sylvain Gelly, et al. An image is worth 16x16 words: Transformers for image recognition at scale. *arXiv preprint arXiv:2010.11929*, 2020.
- Fartash Faghri, David J. Fleet, Jamie Ryan Kiros, and Sanja Fidler. VSE++: improving visualsemantic embeddings with hard negatives. In *BMVC 2018*, pp. 12. BMVA Press, 2018.
- Yawen Guo, Hui Yuan, and Kun Zhang. Associating images with sentences using recurrent canonical correlation analysis. *Applied Sciences*, 10(16):5516, 2020.
- Devamanyu Hazarika, Sruthi Gorantla, Soujanya Poria, and Roger Zimmermann. Self-attentive feature-level fusion for multimodal emotion detection. In 2018 IEEE Conference on Multimedia Information Processing and Retrieval (MIPR), pp. 196–201. IEEE, 2018.
- Chiori Hori, Takaaki Hori, Teng-Yok Lee, Ziming Zhang, Bret Harsham, John R Hershey, Tim K Marks, and Kazuhiko Sumi. Attention-based multimodal fusion for video description. In *Proceedings of the IEEE international conference on computer vision*, pp. 4193–4202, 2017.
- Zhicheng Huang, Zhaoyang Zeng, Bei Liu, Dongmei Fu, and Jianlong Fu. Pixel-bert: Aligning image pixels with text by deep multi-modal transformers. *arXiv preprint arXiv:2004.00849*, 2020.
- Jacob Devlin Ming-Wei Chang Kenton and Lee Kristina Toutanova. Bert: Pre-training of deep bidirectional transformers for language understanding. In *Proceedings of NAACL-HLT*, pp. 4171–4186, 2019.
- Zhenzhong Lan, Mingda Chen, Sebastian Goodman, Kevin Gimpel, Piyush Sharma, and Radu Soricut. Albert: A lite bert for self-supervised learning of language representations. In *International Conference on Learning Representations*, 2019.
- Kunpeng Li, Yulun Zhang, Kai Li, Yuanyuan Li, and Yun Fu. Visual semantic reasoning for imagetext matching. In *ICCV 2019*, pp. 4653–4661. IEEE, 2019. doi: 10.1109/ICCV.2019.00475.
- Yinhan Liu, Myle Ott, Naman Goyal, Jingfei Du, Mandar Joshi, Danqi Chen, Omer Levy, Mike Lewis, Luke Zettlemoyer, and Veselin Stoyanov. Roberta: A robustly optimized bert pretraining approach. arXiv preprint arXiv:1907.11692, 2019.

- Ilya Loshchilov and Frank Hutter. Decoupled weight decay regularization. *arXiv preprint arXiv:1711.05101*, 2017.
- Jiasen Lu, Dhruv Batra, Devi Parikh, and Stefan Lee. Vilbert: Pretraining task-agnostic visiolinguistic representations for vision-and-language tasks. In Advances in Neural Information Processing Systems, pp. 13–23, 2019.
- Nicola Messina, Giuseppe Amato, Andrea Esuli, Fabrizio Falchi, Claudio Gennaro, and Stéphane Marchand-Maillet. Fine-grained visual textual alignment for cross-modal retrieval using transformer encoders. ACM Transactions on Multimedia Computing, Communications, and Applications (TOMM), 17(4):1–23, 2021a.
- Nicola Messina, Fabrizio Falchi, Andrea Esuli, and Giuseppe Amato. Transformer reasoning network for image-text matching and retrieval. In 2020 25th International Conference on Pattern Recognition (ICPR), pp. 5222–5229. IEEE, 2021b.
- Matthew Peters, Mark Neumann, Mohit Iyyer, Matt Gardner, Christopher Clark, Kenton Lee, and Luke Zettlemoyer. Deep contextualized word representations. In *Proceedings of the 2018 Conference of the North American Chapter of the Association for Computational Linguistics: Human Language Technologies, Volume 1 (Long Papers)*, pp. 2227–2237, 2018.
- Di Qi, Lin Su, Jia Song, Edward Cui, Taroon Bharti, and Arun Sacheti. Imagebert: Cross-modal pre-training with large-scale weak-supervised image-text data. *arXiv preprint arXiv:2001.07966*, 2020.
- Leigang Qu, Meng Liu, Da Cao, Liqiang Nie, and Qi Tian. Context-aware multi-view summarization network for image-text matching. In Proc. of the 28th ACM International Conference on Multimedia, pp. 1047–1055, 2020.
- Alec Radford, Jong Wook Kim, Chris Hallacy, Aditya Ramesh, Gabriel Goh, Sandhini Agarwal, Girish Sastry, Amanda Askell, Pamela Mishkin, Jack Clark, et al. Learning transferable visual models from natural language supervision. arXiv preprint arXiv:2103.00020, 2021.
- Nikolaos Sarafianos, Xiang Xu, and Ioannis A Kakadiaris. Adversarial representation learning for text-to-image matching. In *Proc. of the IEEE International Conference on Computer Vision*, pp. 5814–5824, 2019.
- Krishna Srinivasan, Karthik Raman, Jiecao Chen, Michael Bendersky, and Marc Najork. Wit: Wikipedia-based image text dataset for multimodal multilingual machine learning. *arXiv preprint arXiv:2103.01913*, 2021.
- Weijie Su, Xizhou Zhu, Yue Cao, Bin Li, Lewei Lu, Furu Wei, and Jifeng Dai. VI-bert: Pretraining of generic visual-linguistic representations. In *International Conference on Learning Representations*, 2020.
- Ashish Vaswani, Noam Shazeer, Niki Parmar, Jakob Uszkoreit, Llion Jones, Aidan N Gomez, Łukasz Kaiser, and Illia Polosukhin. Attention is all you need. In *Advances in neural information processing systems*, pp. 5998–6008, 2017.
- Nam Vo, Lu Jiang, Chen Sun, Kevin Murphy, Li-Jia Li, Li Fei-Fei, and James Hays. Composing text and image for image retrieval an empirical odyssey. In *Proceedings of the IEEE/CVF Conference on Computer Vision and Pattern Recognition (CVPR)*, June 2019.
- Changhan Wang, Kyunghyun Cho, and Jiatao Gu. Neural machine translation with byte-level subwords. In *Proceedings of the AAAI Conference on Artificial Intelligence*, volume 34, pp. 9154– 9160, 2020.
- Guillaume Wenzek, Marie-Anne Lachaux, Alexis Conneau, Vishrav Chaudhary, Francisco Guzmán, Armand Joulin, and Edouard Grave. CCNet: Extracting high quality monolingual datasets from web crawl data. In *Proceedings of the 12th Language Resources and Evaluation Conference*, pp. 4003–4012, Marseille, France, May 2020. European Language Resources Association. ISBN 979-10-95546-34-4. URL https://aclanthology.org/2020.lrec-1.494.

Yiling Wu, Shuhui Wang, Guoli Song, and Qingming Huang. Learning fragment self-attention embeddings for image-text matching. In Proc. of the 27th ACM International Conference on Multimedia, pp. 2088–2096, 2019.

A **BIJECTIVE MATCHING**

This challenge has an objective slightly different from the one underlying search systems. While in search systems two different queries possibly return the same relevant items, here we would like to obtain a bijective matching between the queries and the captions. In fact, every image seems to have its own description that cannot be shared with others.

We try to tackle this task at inference time by searching for the best assignment between queries and captions. We perform this association through a *linear sum assignment* on the inferred score matrix. Formally, we are given the score matrix $\mathbf{S} \in \mathbb{R}^{n \times n}$. This matrix has n rows, one for each query, and contains in its *i*-th row the scores computed between the *i*-th query and all the n captions. The n pairs of query and caption indexes (q, c) that guarantee the best score assignment are obtained by solving the following linear optimization task:

$$\max \sum_{i=1}^{n} \sum_{j=1}^{n} s_{i,j} x_{i,j}$$
(4)

s.t.
$$\sum_{j=1}^{n} x_{i,j} = 1$$
 $(i = 1, 2, ..., n),$ (5)

$$\sum_{i=1}^{n} x_{i,j} = 1 \quad (j = 1, 2, \dots, n), \tag{6}$$

$$x_{i,j} \in \{0,1\} \quad (i,j=1,2,\ldots,n).$$
 (7)

X is a permutation matrix found by the optimization algorithm such that $X_{q,c} = 1$.

We need the top-k candidates for each query, and in particular, we require the top-5 for submitting to the challenge. However, a single run of the linear assignment procedure gives us only the top-1 best assignments for each query. To obtain the top-k, we run the linear assignment algorithm k times, every time eliminating from the candidate pool the elements already assigned in the previous round. In this way, the elements assigned at the *i*-th run are no more eligible at the (i + 1)-th run. We report the complete bijective matching procedure in Algorithm 1.

Algorithm	nlb	31jective	Matching
-----------	-----	-----------	----------

Input	
$\mathbf{S} \in \mathbb{R}^{n imes n}$	Matrix of scores
k	Number of top candidates for each query
Output	
$\mathbf{I} \in \mathbb{N}^{n imes k}$	Indexes of top-k elements for each query
for $t \leftarrow 1$ to k	do
$(\mathbf{q}, \mathbf{c}) \leftarrow \mathbf{L}$	INEARSUMASSIGNMENT(S)
$\mathbf{S}[\mathbf{q},\mathbf{c}] \leftarrow 0$	0 > Zero out the scores of assigned elements
$\mathbf{I}[\mathbf{q},t] = \mathbf{c}$	▷ Caption indexes are appended to the result
end for	

The final results for the bijective matching are shown in Table 4. We used the scores from the Multi-modal Caption Proposal model computed on the 10K validation set. The bijective matching methodology seems to obtain the best results on the validation set. Unfortunately, it did not enhance the results obtained on the test set. This could be due to the unbalanced distribution of the output scores, which makes the whole model less and less linear as the size of the inference set increases.

Table 4: $nDCG_5$ on the Multi-modal Caption Proposal model, with and without the bijective matching on both validation and test sets.

Model	Validation	Test
MCProp imgs, att-fusion	0.538	0.421
MCProp imgs, att-fusion, bijective	0.556	0.419

Table 5: Comparison of $nDCG_5$ of MCProp and CRank using the original multilingual text or the English-translated version. Evaluated on submissions on the private leaderboard.

Model	Multilingual	Translated
MCProp imgs, att-fusion CRank on MCProp imgs, att-fusion (1K candidates)	0.421 0.533	0.395 0.499

B TRANSLATING TO A COMMON LANGUAGE

The (image URL, caption) pairs processed by the CRank model may be formed by two pieces of text in different languages. Our hypothesis in the definition of CRank was that the multilingual XLM-RoBERTa model, pre-trained on a large multilingual corpus, would be able to classify the match/non-match between image URLs and captions independently of their language.

We also explored an alternative approach in which the captions and pieces of text resulting from cleaning the image URLs (see Section 3.2) are all translated to English before being fed to CRank. The hypothesis supporting this approach is that pairwise translation models should be accurate in projecting all the text into a single language. The match/non-match classification task should be easier when run on a single language. We extended this hypothesis to MCProp, using English-translated text instead of the original multilingual one.

Table 5 reports the results from submissions that use the translation-based approach compared to our reference multilingual approach. The translation impact is negative for both models, so we rejected the hypothesis that translation could benefit the task. Results support the idea of learning to project entities from different sources, either media or language, into a common space without resorting to performing any explicit and more complex translation.