Location-based Twitter Filtering for the Creation of Low-Resource Language Datasets in Indonesian Local Languages

Mukhlis Amien and Chong Feng and Heyan Huang Beijing Institute of Technology Beijing, China fengchong@bit.edu.cn

Abstract

Twitter contains an abundance of linguistic data from the real world. We examine Twitter for user-generated content in low-resource languages such as local Indonesian. For NLP to work in Indonesian, it must consider local dialects, geographic context, and regional culture influence Indonesian languages. This paper identifies the problems we faced when constructing a Local Indonesian NLP dataset. Furthermore, we are developing a framework for creating, collecting, and classifying Local Indonesian datasets for NLP. Using twitter's geolocation tool for automatic annotating.

1 Introduction

Indonesia is the world's fourth most populous country, on December 30, 2021, Indonesia's population is estimated to be 273 million people spread across 17,508 islands (Dukcapil Kemendagri, 2022). Indonesia is home to around 700 languages, accounting for 10% of the world's total and ranking second only to Papua New Guinea in terms of language diversity (Kohler, 2019). However, most of these languages are not well mentioned in the literature, many are not taught professionally, and there is no universally accepted standard among speakers of these languages (Novitasari et al., 2020). Due to the growing popularity of "Bahasa Indonesia" as an official language, as the primary written and spoken language throughout the country, a number of these local languages are experiencing a decline in usage. Finally, this pattern may result in the emergence of a nation with a single language (Aji et al., 2022).

Many of Indonesia's indigenous languages are endangered, numbering more than 400. According to data from Ethnologue (Lewis, 2022), which is depicted in figure 1, there are 440 languages that are categorized as endangered, and 12 that are categorized as extinct. Anindyatri and Mufidah (2020) discovered that nearly half of a sample of 98 local Indonesian languages were endangered, and 71 out of 151 local Indonesian languages had fewer than 100k speakers, according to their research.

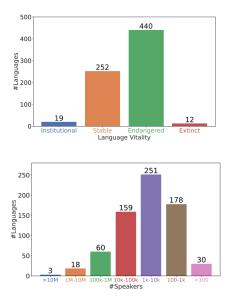


Figure 1: According to Ethnologue, Indonesia has around 700 languages spoken. Up: Language liveliness. Down: Amount of speakers (Lewis, 2022)

For the NLP technique to be relevant in the Indonesian environment, it must also consider the dialects of the indigenous languages spoken there. In Indonesia, language dialects are influenced by their speaker's geographical location and regional culture (Vander Klok, 2015). As a result, they can differ significantly in morphology and vocabulary, challenging natural language processing systems. In this study, we will highlight the challenges we encountered when developing a dataset for a natural language processing system utilizing the native Indonesian language. And a framework for creating, collecting, and classifying Indonesian Local Language into datasets for the NLP system. And investigating the geolocation tool on Twitter for automatic annotation.

Our framework comprises of three phases. The

Language	ISO	# Speakers
Indonesian	ind	198 M
Javanese	jav	84 M
Sundanese	sun	34 M
Madurese	mad	7 M
Minangkabau	min	6 M
Buginese	bug	6 M
Betawi	bew	5 M
Aceh	ace	4 M
Banjar	bjn	4 M
Balinese	ban	3 M
Palembang (musi)	mus	3 M

Table 1: Displays the number of speakers of Indonesian and the ten most widely spoken local languages in Indonesia acording to Ethnologue (Lewis, 2022)

first phase is filtering widely used foreign language tweets from Indonesian local Twitter using fasttext (Joulin et al., 2016) to automatically detect language. The second phase is to split the tweet into the formality or informality of an Indonesian text. We choose BERT (Devlin et al., 2018a) as our pre-training model since it has been thoroughly researched by Indonesian scholars. The last phase is we try to classify tweets into the area where the tweet was made. According to our findings, getting local language data from the Twitter dataset can be beneficial, but it also presents its own unique set of challenges.

2 **Problem Formulation**

The majority of Indonesians speak Indonesian in formal forum, with respected individuals, such as teachers and government officials, as well as with those who do not belong to the group. Because virtually everyone in Indonesia is fluent in the language, and because the Indonesian people consider utilizing Indonesian as a means of communication to be respectable. While the local language is only spoken among the local community, it has numerous variants in written form due to the lack of standardization efforts, making gathering local language data in written form is challenging. As a result, we will design a framework for automatically generating, collecting, and classifying data in 33 Indonesian cities using Twitter geolocation. This is because manually collecting datasets is costly and time-consuming.

3 Related Works

3.1 Multilingual Local Indonesian NLP

There have been several pretrained multilingual language models proposed recently, including BERT dataset in twitter format (Koto et al., 2021), mBART (Liu et al., 2020), and mT5(Xue et al., 2020). On the other hand, their coverage is limited to languages that require a lot of resources. In addition to Minangkabau, Sundanese, and Javanese, only mBERT and mT5 include Indonesian native languages, namely Javanese, Sundanese, and Minangkabau, although with just a tiny amount of pretraining data.

The majority of multilingual datasets do not include the Indonesian language, and just a tiny number of them include Indonesian regional languages. One exception is the WikiAnn dataset (Pan et al., 2017), a weakly supervised named entity recognition dataset covering several Indonesian local languages, including Acehnese, Javanese, Minangkabau, and Sundanese. WikiAnn is a weakly supervised named entity recognition dataset created by Pan et al., 2017. CommonCrawl; Wikipedia parallel corpora such as MediaWiki Translations and WikiMatix; the Leipzig corpora, which include Indonesian and top five spoken local Indonesian and include Acehnese, Buginese, Banjar, and Balinese; and JW-300. On the other hand, recent research has raised concerns about the quality of multilingual corpora for minority languages, mainly linguistic diversity. Although a dataset for local languages has been compiled, it does not contain as much information as the ethnologue (Lewis, 2022) claim that there are 700 spoken languages.

3.2 Local Indonesian Languages NLP System

Relatively little effort has been done on indigenous languages. Several studies investigated stemming Sundanese (Suryani et al., 2018); Balinese (Subali and Fatichah, 2019) and POS Tagging Sundanese (Suryani et al., 2018); Balinese (Subali and Fatichah, 2019) and Madurese (Dewi et al., 2020). A comparable corpus of Indonesian Minangkabau words, as well as sentiment analysis tools for Minangkabau, were created by Koto (Koto and Koto, 2020). Another group of researchers worked on developing machine translation systems between Indonesian and local languages, such as Dayak Kanayatn (Hasbiansyah et al., 2016), Sambas Malay (Ningtyas et al., 2018), and Buginese (Apriani et al., 2016). Some researcher investigated the segmentation of Javanese characters in non-Latin scripts.

3.3 Local Indonesian Collection Challenge

3.3.1 Resources are limited

Insufficient language resources is the most urgent issue with low-resource languages. While there are over 712 languages spoken in Indonesia, the availability of information for each is extremely unequal. For example, Typically, linguistic resources in Indonesian local languages are restricted to formal Indonesian and the top 10 regional languages as in table 1 (Lewis, 2022). In Indonesia, practically all news organizations and news websites use formal Indonesian, as do communications, legal documents, and books; only a small number of books mention specific local languages. Therefore, the compilation of the dataset itself is an issue and challenging.

3.3.2 Differences Between Dialects

Depending on the geographic region, Indonesian native languages can have multiple dialects. Even though they are designated as the same language, the local languages of Indonesian spoken in different regions may differ (have lexical differences) from one another (Fauzi and Puspitorini, 2018). For instance, Anderbeck (2012) in table 2 shown that Jambi Malay dialects vary between villages in the province of Jambi. Similar to Javanese in the Lamongan exhibits up to 13 percent lexical diversity between districts shows in table 3 . Similar investigations on other languages, such as Balinese (Maharani and Candra, 2018) and Sasak have been undertaken (Sarwadi et al., 2019).

We show further instances of lexical diversity in indigenous Indonesian languages. Maharani and Candra (2018) and Sarwadi et al. (2019) demonstrate lexical differences in Balinese and Sasak, respectively, by requesting translations of frequent words from native speakers. Then, they compared the language of various locales (villages in this case) to one another. The examples are presented in tables 4 and 5.Pamolango (2012) did a similar experiment at 31 observation stations for the Saluan language in the Banggai district of South Sulawesi. While Pamolango (2012) did not provide complete instances, they observed a lexical variety of up to 23.5 percent among 200 words from the basic vocabulary.

3.3.3 Code-switching

A code switcher or sometime called code-mixer is a person who uses two or more languages in conversation. Throughout a dialogue, a code-switcher shifts between two or more languages (Doğruöz et al., 2021). This occurs frequently in Indonesian speech. People may merge their native languages with standard Indonesian in their speech, producing informal Indonesian. This casual version of Indonesian is spoken daily and is common on social networking websites. Even non-native speakers of the local languages can understand several regularly used code-mixed words, notably on social media. Code-switching can also develop in border zones when individuals are exposed to multiple languages, merging them together. Examples of code-switching is in table 6 (Aji et al., 2022).

3.3.4 Unbalanced Local Indonesian monolingual data.

Unlabeled corpora are essential for the construction of large language models, such as BERT (Devlin et al., 2018b) or GPT-2 by Open AI (Radford et al., 2019). Indonesian-language unlabeled corpora such as Indo4B and Indo4B-Plus (Wilie et al., 2020) mostly contain data in Indonesian, with the latter including a small amount of data in Javanese and Sundanese as well. For example, multilingual corpora such as CC-100 (Conneau et al., 2019) contain only small amount (0.001% of the total corpus size) of Javanese, while mC4 (Xue et al., 2021) contains only 0.6 million Javanese and 0.3 million Sundanese tokens out of a total of 6.3 million tokens. In addition, we compare the availability of data in Wikipedia to the number of speakers to determine data availability. When compared to European languages with equal numbers of speakers, there is significantly less information accessible for the languages spoken in Indonesia. According to Wikipedia, for example, Italian pages take up more than 3 GB of space whereas Javanese articles take up less than 50 MB, despite the fact that both languages have a similar number of native speakers. For the same reason, the articles in Sundanese are less than 25 megabytes in size, whereas languages with comparable numbers of speakers have more than 1.5 gigabytes in size. Similar tendencies can be observed in the majority of other Asian languages. In contrast to European languages with few speakers, the vast majority of other Indonesian native languages do not have Wikipedia pages. The majority of alternative sources for high-quality text

English	Suo Suo	Lubuk Telau	Mersam	Teluk Kuali	Mudung Laut	Bunga Tanjung	Pulau Aro	Dusun Teluk
he/she	kau	no	no	no	dio'	no	ino	dio', no
I/me	sayo	ambo	awa'	kito, awa'	sayo	ambo	ambo	aku
if	bilao	jiko	kalu	kalu	kalu	ko'	kalu	jiko, kalu
You	kamu	kamu	kadn	kaan	kau, kamu	ar, kau, kayo	ba'an	kau
one	seko'	seko'	seko'	cie'	satu	seko', so	seko'	seko'

Table 2: The Jambi Malay language has lexical variety among the province's several communities(Anderbeck, 2012)

English	Krama	Ngoko					
	Eastern	Eastern	Central	Western			
Why	punapa	opo'o	ngopo	ngapa			
Will	badhe	kate, ate	arep	arep			
I/me	kulo	aku	aku	inyong, enyong			
You	panjenengan	koen, awakmu, sampeyan	kowe, siro, sampeyan	rika, kowe, ko			
How	pripun	yo'opo	piye	priwe			
Not/no	mboten	gak	ora	ora			

Table 3: Javanese dialects and styles vary lexically in different locations of the island of Java. It is requested that native speakers translate the terms

English	Jimbaran	Unggasan	Kedonganan
Swallow (vb)	Gélék, ngélék	Ngélokang	Gélék, ngélék
How	Engken	Kengen	Engken
Afternoon	Sanjé	Sanjano	Sanjé
Where	Dijé	Di joho	Dijé
Scratch (vb)	Gagas	Gauk	Gagas
I/me	Tyang	Aku	Tyang
Hat	Topong	Cecapil, Tetopong	Capil
You	Béné	Éngko	Béné
Dawn	Plimunan	Sémongan	Plimunan
Cough (vb)	Dékah	Kohkohan	Kokoan
Umbrella	Pajéng	Pajong	Pajéng
All	Önyé	Konyangan, onyang	Konyangan

Table 4: Variation in the vocabulary of the Balinese language found in various communities located in the South Kuta district of Bali (Maharani and Candra, 2018)

data for other local languages of Indonesia (such as news websites) are written in Indonesian, making it extremely difficult to discover alternatives. Due to the extremely low number of speakers, long-tail languages have even fewer resources. Furthermore, the majority of languages in the long tail are predominantly spoken, making text data difficult to gather. These figures indicate how difficult it is to obtain unlabeled corpora for Indonesian local languages. This makes it hard to create robust pretrained language models for these languages, which have served as the basis for many modern NLP systems.

3.4 Labeled Data For Downstream NLP Purposes

Most work on Indonesian NLP has not publicly released the data or models, limiting reproducibility. Although recent Indonesian NLP benchmarks are addressing this issue, they mostly focus on the Indonesian language. Some of the widely used local languages, such as the top 10 regional languages by frequency of use (table 1), have very few labeled data sets compared to Indonesian, while others have nearly none. The lack of such data sets makes it challenging to create NLP for local languages. However, constructing new labeled datasets is still challenging due to: (1) the lack of speakers of some languages; (2) the vast continuum of dialectical variation; and (3) the absence of writing standard in most local languages.

3.5 Labeling Datasets with Twitter's Geotagging Service

The data from Twitter is linguistically varied and contains tweets written in a large number of languages and dialects with limited resources. Having a Twitter geo tagging service that can help us collect large amounts of unlabeled text in low-resource languages. This text can then be used to enrich models for a variety of downstream natural language processing tasks (Banaei et al., 2020). This motivated the author to utilize Twitter databases to automatically crawling and label local Indonesian language data.

3.6 NLP Transfer Learning

In the field of Natural Language Processing (NLP), neural network topologies such as recurrent neural networks (RNNs) (Rumelhart et al., 1985) and convolutional neural networks (CNNs) (LeCun et al., 1995) have demonstrated significant improvements in performance. However, deep learning models

English	Kayangan	Jenggala	Genggelang	Akar-Akar	Pemenang
Spear	tombak	cinokan	tar	tombak	t3r
There	ito	ito	ito	tino	Ito
Black	biron	biron	biron	pisak	biron
Worm	gumbor	lona	gumbor	gumbor	gumbor
Red	bonon	bonon	bonon	aban	bonon
Here	ite	ite	ite	tinI	Ite
Paddle	dayung	bose	dayung	bose	bose
Husband	sawa	sawa	sawa	sawa	kuronan

Table 5: Lexical variance of the Sasak language between the several villages in the district in Northern Lombok (Sarwadi et al., 2019)

Colloquial Indonesian (code-switching)	Translation
Quotenya (a,f) Bill Gates ini relevan banget (b)	This quote from Bill Gates is very relevant
Bilo(d) kito (d) pergi main lagi(f)?	Shall we go play again?
Ada yang ngetag(a,b) foto lawas(c) di FB	Someone tagged an old photo on Facebook
susah banget(b)	very difficult.
Ini teh(a) aksara jawa kenapa(f)?	Why is this using Javanese script?

Table 6: Examples of code switching in colloquial Indonesian taken from conversations on social media platforms. alphabet code: (a) English, (b) Betawinese, (c) Javanese, (d) Minangkabau, (e) Sundanese, and (f) Indonesian.(Aji et al., 2022)

in NLP perform poorly compared to deep learning models in Computer Vision. This poor development may be due to the lack of large tagged text datasets. Most labeled text datasets are too small to train deep neural networks, which have many parameters and overfitting occurs when trained on tiny datasets.

Deep learning in computer vision relies on transfer learning. Large labeled datasets, such as Imagenet, were used to train deep CNN-based models. Google's transformer model in 2017 repopularized natural language processing (Vaswani et al., 2017). Transfer learning in NLP allows for high efficiency in a wide range of tasks. A deep learning model trained on a huge dataset can be used on another (Ruder et al., 2019). This is a pre-trained deep learning model. Transformer-based models for NLP tasks arose quickly. Using transformer-based models has many benefits, the most important: Instead of processing input sequences token by token, these models can be expedited using GPUs. These models don't need labeled data. We simply need unlabeled text to train a transformer-based model. This model can classify, identify, and generate text. We will use BERT (Devlin et al., 2018b) to categorize text using a pre-trained BERT model.

BERT (Bidirectional Encoder Representations from Transformers) (Devlin et al., 2018b) is a large neural network design with 100 million to 300 million parameters. Overfitting occurs when a BERT model is trained on a tiny dataset. So, as a starting point, employ a pre-trained BERT model on a large dataset. The model can then be fine-tuned using our smaller dataset. Techniques for fine-tuning Train the complete architecture. We can feed the output of the pre-trained model to a softmax layer. In this situation, the model's pre-trained weights are modified based on the new dataset. Frozen layer training – Partially training a pre-trained model is also possible. We can freeze the weights of the model's first layers while retraining only the upper levels. We can test how many layers to freeze and how many to train. Freeze the model's layers and add our own neural network layers to train a new model. During model training, just the associated layers' weights will be updated.

4 Proposed Framework

As discussed in Chapter 3.3, the challenges to establishing a dataset for regional languages are: (1) Resources are limited (2) Differences Between Dialects (3) code-switching (4) too many variations of writing and no writing standards. Therefore, we suggest that a framework is required to address the aforementioned issues. This work has multiple sides that can be completed; nevertheless, We will focus on developing a framework for efforts to automatically generate, collect, and classify datasets in tweets from 33 different provincial capitals retrieved over three years (2017 to 2020).

As seen in Figure 2, we will divide the task into three parts, the first of which is the creation phase: developing a monolingual local language from Twitter by collecting as many tweets as possible that are automatically labeled with geographic locations (33 cities crawled for three years). The second phase is the Filtration Phase (Unsupervised). During this phase, Twitter is filtered between foreign and local languages, and then the local language is filtered between formal and colloquial languages. The third phase, Classification Phase (Supervised), identifies the location from which a tweet is sent.

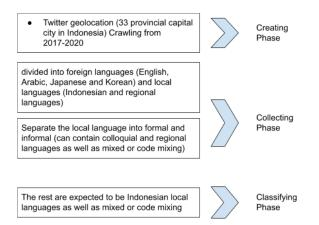


Figure 2: the work will have three parts. First, create as many geotagged tweets as possible.Second, Filtration (Unsupervised) classified by foreign, local, and formal/colloquial languages. Third part Classification Phase (Supervised) detects tweet origin.

4.1 Phase 1: Creating Monolingual dataset for model pretraining efforts

Language evolves with its speakers. Larger-spoken languages will have a bigger digital presence, which will encourage more written forms of communication, whereas smaller-spoken languages will stress the spoken form. Some regional languages are also declining, with speakers preferring to adopt Indonesian over their own mother tongue. On the other hand, there are residents who live in isolation and speak the local language but they lack proficiency in the use of technology. Twitter users are extremely uncommon in this society.

Twitter is a medium that can be accessed and is quite popular in Indonesia, and it can also be used as an unsupervised automatic dataset annotation. The majority of tweet data in Indonesian regions use Indonesian, English, mixed languages, and informal language, while local language is used the least.

The issue is that only a few tweets have geolocation data revealing where the tweet was sent. Previous research (Sloan et al., 2013) indicates that around 0.85% of tweets are geotagged, indicating that the longitude and latitude coordinates of the tweeter at the time the tweet was written are logged. Within three years of crawling Twitter, we obtained surprisingly little material. Figure 3 illustrates the geotagging map that we created.

4.2 Phase 2: Collection

In this second phase, we employ Fasttext to distinguish between foreign and local languages (including Indonesian). Not all foreign languages are utilized often in Indonesia, for instance. Although Mandarin is one of the most widely spoken languages in the world, it is infrequently used in Indonesia. Therefore, we only filter English, Japanese, Korean, and Arabic, which are the most popular foreign languages.

We employ filters to supervise the classification of formal Indonesian against non-formal languages (which can include colloquial, mixed, and regional languages) since it is easier to filter formal Indonesian. Therefore, we construct a training set consisting of formal and informal language.

Most language detectors utilize a method to identify the language being used; this becomes problematic if the language is a low-resource language, even if it is blended with another language. For instance, between 20 and 30 percent of modern Javanese speakers combine Javanese with Indonesian or other languages. Javanese is the second most commonly spoken language in Indonesia. The majority of Indonesians speak both Indonesian and their native tongue. Problematically, while communicating in writing, especially via social media, Indonesians tend to utilize colloquial Indonesian rather than their native tongue.

Instead of using language detection, we will use negative detection, that is, collect informal tweets, namely tweets that are not formal Indonesian, and not foreign languages.

4.3 Phase 3: Classifying

Many Indonesian regional languages are spoken and lack an orthographic system. Some indigenous languages have their own historic writing systems inherited from the Jawi or Kawi alphabet; standard transliterations into the Roman alphabet for some (e.g., Javanese and Sundanese) are not generally known and practiced (Soeparno, 2015). Because the sound is the same, several words have multiple romanized orthography that is mutually recognizable. Indonesian regional languages have diverse written forms.

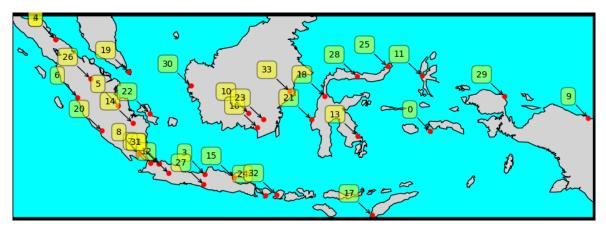


Figure 3: We Crawl Tweet from 33 Province Capital City, From 2017 to 2020

For NLP systems that use word-based representation, this variation increases vocabulary sizes and presents the issue of matching spelled representations of the same term. This phase is the most difficult one.

After collecting local, mixed, and informal language data, we will attempt to fine-tune the BERT model generated during pretraining. Here, we annotate supervised training data with the location where the tweet was made. Despite the fact that these tweets were collected in 33 locations over the course of three years, the resulting data is insufficient and unbalanced.

5 Experiment Setup

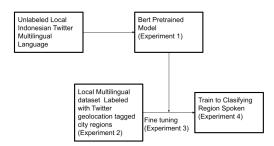


Figure	4:	Experimental	Setup	Chart

Before doing the experiment, we collected, cleaned, and annotated Twitter data with the location where Twitter was created. The statistics table 7 displays data statistics, including the date and location of data crawling, as well as total data tabulation.

Data Statistics	Value
Crawl time period	2017-2020
Cities (Table 8)	33 Cities
Tweet total	1,326,099
foreign language	271,861 (20.5%)
formal Indonesian	131,843 (9.9%)
informal Indonesian	922,755 (69.6%)

Table 7: Data statistics, including the date and location of data crawling, as well as total data tabulation.

5.1 Experiment 1

We chose BERT as our pre-training dataset because it has been extensively investigated by Indonesian scholars. The first experiment will determine whether an Indonesian text is formal or colloquial. Using three pretrained BERT models, namely indolem-indobert-uncased (Koto et al., 2020), indonesia-bert-base-522M (Wilie et al., 2020), and indobertweet-base-uncased (Koto et al., 2021).

1922 of 3844 manually annotated tweets have formal language, while the remaining 1922 contain colloquial expressions. The data is then separated into 0.70 training data, 0.15 testing data, and 0.15 validation data.

By executing it for 50 fine-tuning epochs. With dropout layer = 0.1, activation function = ReLU, Layer 1 = Linear (768,521), Layer 2 = Linear (512,2), and the final layer's activation function is softmax, the text is classified as formal or informal Indonesian. The acquired findings are then presented in table 8.

From table 8, it can be concluded that the indobertweet-base-uncased dataset is optimal for classifying formal and informal language in our dataset. This makes sense, as the dataset employs a mixed Indonesian Twitter dataset as the pretraining dataset.

	Precission		Recall		F1-Score		Acuracy
Existing Pretrained Bert Datasets	Formal	Informal	Formal	Informal	Formal	Informal	
indolem indobert uncased indonesia-bert-base-522M indobertweet-base-uncased	0.8 0.84 0.86	0.85 0.86 0.9	0.86 0.87 0.91	0.78 0.84 0.86	0.83 0.85 0.89	0.81 0.85 0.88	0.82 0.85 0.88

Table 8: Formal Indonesian and colloquial Indonesian were classified by comparing the outcomes of three previously trained BERT models

5.2 Experiment 2

After achieving the optimal pretrained and finetuned model in the first experiment, the second experiment will consist of acquiring a Twitter dataset incorporating local languages. This is achieved by eliminating tweets containing frequently-used foreign languages on Indonesian local Twitter.

As indicated in figure 3 and table, geotagged tweets are collected from 33 distinct regions in Indonesia. Facebook's FastText is used to reduce the number of tweets written in other languages that are commonly spoken in Indonesia, such as English, Japanese, Korean, and Arabic. Then, the data is depicted in graph in figure 5.

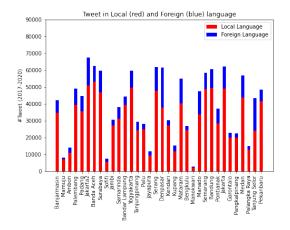


Figure 5: Experiment 2: Filtering Foreign Language We filtered frequently used foreign languages on Indonesian Twitter, such as English, Arabic, Japanese, and Korean.

The raw data includes formal Indonesian, informal Indonesian, and local languages in locations where Twitter supports geotagging. This was accomplished by filtering frequently used foreign languages on Twitter.

5.3 Experiment 3

In the first experiment, it was determined that the use of pretrained BERT indobertweet-base-uncased was the most applicable for Twitter dataset, and a model was developed to differentiate between formal and informal languages in experiment 2 in the section 5.2. In this experiment, the model from the first experiment was utilized to differentiate the use of formal and informal language in distinct Indonesian regions. This experiment produced an intriguing pattern, as depicted in Figure 6. Formal Indonesian is a language that is mastered by all regions in Indonesia. However, in this low-resource experiment, formal language is regarded as noise because it does not represent a particular region where local languages and dialects are used. Therefore, formal language is separated from informal language used in the region.

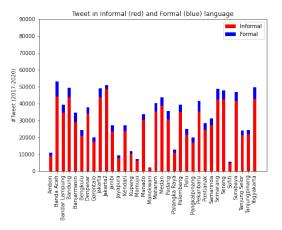


Figure 6: Experiment 3: Filtering Formal Language, We filtered formal languages on Indonesian Twitter since they don't represent local languages and dialects.

The line between formal and informal language is sometimes quite thin, and one could argue that it is also subjective. This presents its own unique set of issues when attempting to differentiate between the two. As a consequence, the degree of accuracy is not quite as high. On the other hand, one may say that this model is highly effective when it comes to filtering.

5.4 Experiment 4

Given the mixed data of informal and local languages on Twitter discovered in Experiment 3, the final model is constructed to categorize the collection of tweets by the region from which they originated. This is used to determine which local languages are spoken in the area. This is possible due to Twitter's geolocation tagging feature, which may be used to annotate the tweet's location.

Using machine learning, we identify very few original statements in a given location; instead, there is code mixing or terms from many languages. It is not possible to extract terms that exclusively use local languages based on this research because Twitter users are often intended for the broader public, hence the majority use national and mixed languages (colloquial languages). To be able to entirely isolate the local language, more advanced approaches or even hand annotation are required; however, this is not an option due to its high cost.

6 Analysis of Experimental Outcomes

There are interesting findings from the separation of formal and informal (including regional languages), with manual searches found that there are only less than 1% of tweets that use regional languages. This finding is quite surprising, because the authors expect more tweets in regional languages in certain regions. Even in areas with small tweet volumes, such as Manukwari, most tweets are dominated by Indonesian, both formal and informal. So that more aggressive filtering is needed to remove colloquial language with more sophisticated techniques.

Case study, the city of Surabaya, where the author currently lives, and the author's native language is Javanese, we conducted a manual search, using Twitter in Javanese in the city of Surabaya, which should be dominated by Javanese and using Javanese in daily conversation, but we found that less than 1 percent of tweets used the local language, and the rest were a mixture of languages. It indicates that Anindyatri and Mufidah (2020) claim that the use of regional languages is beginning to decline is very credible.

7 Future Works

Expensive GPU requirements limit our research. Instead of establishing another huge model, we advise developing lightweight and fast neural architectures, such as by distillation (Jiao et al., 2019), model factorization, or model pruning (Voita et al., 2019). Non-neural approaches remain popular among Indonesian academics. Further research on the trade-off between model efficiency and quality is also interesting.

8 Conclusion

The framework that we built has the ability to reduce and filter out non-local languages by up to 30.4%. This has never been done by researchers in Indonesia; yet, 30% is still lacking because 70% of these tweets are a mixture of colloquial language and code switching to dominate tweets. Less than one percent of the tweet is local language (we manually search with random samples). There are many things that can be explored in the case of collecting datasets for local languages in Indonesia. We need even more aggressive filtering, because to distinguish whether an informal sentence is colloquial, code-mixing or pure regional language, more data is needed, we need to enter manual data by native speakers, this cannot be done by the author due to lack of resources.

References

- Alham Fikri Aji, Genta Indra Winata, Fajri Koto, Samuel Cahyawijaya, Ade Romadhony, Rahmad Mahendra, Kemal Kurniawan, David Moeljadi, Radityo Eko Prasojo, Timothy Baldwin, Jey Han Lau, and Sebastian Ruder. 2022. One country, 700+ languages: Nlp challenges for underrepresented languages and dialects in indonesia.
- Karl Anderbeck. 2012. The malayic-speaking; orang laut dialects and directions for research. *Wacana*, 14(2):265–312.
- Anisya Oktaviana Anindyatri and Imarotul Mufidah.
 2020. Gambaran kondisi vitalitas bahasa daerah di Indonesia: berdasarkan data Tahun 2018 – 2019.
 Pusat Data Informasi dan Teknologi, Kementerian Pendidikan dan Kebudayaan.
- Tri Apriani, Herry Sujaini, and Novi Safriadi. 2016. Pengaruh kuantitas korpus terhadap akurasi mesin penerjemah statistik bahasa bugis wajo ke bahasa indonesia. *JUSTIN (Jurnal Sistem Dan Teknologi Informasi)*, 4(1):168–173.
- Mohammadreza Banaei, Rémi Lebret, and Karl Aberer. 2020. Spoken dialect identification in twitter using a multi-filter architecture. *arXiv preprint arXiv:2006.03564*.
- Alexis Conneau, Kartikay Khandelwal, Naman Goyal, Vishrav Chaudhary, Guillaume Wenzek, Francisco Guzmán, Edouard Grave, Myle Ott, Luke Zettlemoyer, and Veselin Stoyanov. 2019. Unsupervised cross-lingual representation learning at scale. arXiv preprint arXiv:1911.02116.

- Jacob Devlin, Ming-Wei Chang, Kenton Lee, and Kristina Toutanova. 2018a. Bert: Pre-training of deep bidirectional transformers for language understanding.
- Jacob Devlin, Ming-Wei Chang, Kenton Lee, and Kristina Toutanova. 2018b. BERT: pre-training of deep bidirectional transformers for language understanding. CoRR, abs/1810.04805.
- Nindian Puspa Dewi, Joan Santoso, Ubaidi Ubaidi, and Eka Rahayu Setyaningsih. 2020. Combination of genetic algorithm and brill tagger algorithm for part of speech tagging bahasa madura. *Proceeding of the Electrical Engineering Computer Science and Informatics*, 7(2):38–42.
- A Seza Doğruöz, Sunayana Sitaram, Barbara E Bullock, and Almeida Jacqueline Toribio. 2021. A survey of code-switching: Linguistic and social perspectives for language technologies. In *The Joint Conference of the 59th Annual Meeting of the Association for Computational Linguistics and the 11th International Joint Conference on Natural Language Processing (ACL-IJCNLP 2021).* Association for Computational Linguistics.
- Dukcapil Kemendagri. 2022. 273 Juta Penduduk Indonesia Terupdate Versi Kemendagri.
- Andri Imam Fauzi and Dwi Puspitorini. 2018. Dialect and identity: A case study of javanese use in whatsapp and line. In *IOP Conference Series: Earth and Environmental Science*, volume 175, page 012111. IOP Publishing.
- Muhammad Hasbiansyah, Herry Sujaini, and Novi Safriadi. 2016. Tuning for quality untuk uji akurasi mesin penerjemah statistik (mps) bahasa indonesiabahasa dayak kanayatn. *JUSTIN (Jurnal Sistem dan Teknologi Informasi)*, 4(1):209–213.
- Xiaoqi Jiao, Yichun Yin, Lifeng Shang, Xin Jiang, Xiao Chen, Linlin Li, Fang Wang, and Qun Liu. 2019. Tinybert: Distilling bert for natural language understanding. arXiv preprint arXiv:1909.10351.
- Armand Joulin, Edouard Grave, Piotr Bojanowski, Matthijs Douze, Hérve Jégou, and Tomas Mikolov. 2016. Fasttext.zip: Compressing text classification models. arXiv preprint arXiv:1612.03651.
- Michelle Kohler. 2019. Language education policy in indonesia: A struggle for unity in diversity. *The Routledge international handbook of language education policy in Asia*, pages 268–297.
- Fajri Koto and Ikhwan Koto. 2020. Towards computational linguistics in minangkabau language: Studies on sentiment analysis and machine translation. *arXiv preprint arXiv:2009.09309*.
- Fajri Koto, Jey Han Lau, and Timothy Baldwin. 2021. Indobertweet: A pretrained language model for indonesian twitter with effective domain-specific vocabulary initialization. In *Proceedings of the 2021*

Conference on Empirical Methods in Natural Language Processing (EMNLP 2021).

- Fajri Koto, Afshin Rahimi, Jey Han Lau, and Timothy Baldwin. 2020. Indolem and indobert: A benchmark dataset and pre-trained language model for indonesian nlp. In *Proceedings of the 28th COLING*.
- Yann LeCun, Yoshua Bengio, et al. 1995. Convolutional networks for images, speech, and time series. *The handbook of brain theory and neural networks*, 3361(10):1995.
- M. Paul Lewis, editor. 2022. *Ethnologue: Languages of the World*, 25 edition. SIL International, Dallas, TX, USA.
- Yinhan Liu, Jiatao Gu, Naman Goyal, Xian Li, Sergey Edunov, Marjan Ghazvininejad, Mike Lewis, and Luke Zettlemoyer. 2020. Multilingual denoising pre-training for neural machine translation. *CoRR*, abs/2001.08210.
- Putu Devi Maharani and Komang Dian Puspita Candra. 2018. Variasi leksikal bahasa bali dialek kuta selatan. *Mudra Jurnal Seni Budaya*, 33(1):76–84.
- Della Widya Ningtyas, Herry Sujaini, and Novi Safriadi. 2018. Penggunaan pivot language pada mesin penerjemah statistik bahasa inggris ke bahasa melayu sambas. *JEPIN (Jurnal Edukasi dan Penelitian Informatika)*, 4(2):173–178.
- Sashi Novitasari, Andros Tjandra, Sakriani Sakti, and Satoshi Nakamura. 2020. Cross-lingual machine speech chain for Javanese, Sundanese, Balinese, and Bataks speech recognition and synthesis. In Proceedings of the 1st Joint Workshop on Spoken Language Technologies for Under-resourced languages (SLTU) and Collaboration and Computing for Under-Resourced Languages (CCURL), pages 131–138, Marseille, France. European Language Resources association.
- Valantino Ateng Pamolango. 2012. Geografi dialek bahasa saluan. PARAFRASE: Jurnal Kajian Kebahasaan & Kesastraan, 12(02).
- Xiaoman Pan, Boliang Zhang, Jonathan May, Joel Nothman, Kevin Knight, and Heng Ji. 2017. Crosslingual name tagging and linking for 282 languages. In Proceedings of the 55th Annual Meeting of the Association for Computational Linguistics (Volume 1: Long Papers), pages 1946–1958, Vancouver, Canada. Association for Computational Linguistics.
- Alec Radford, Jeff Wu, Rewon Child, David Luan, Dario Amodei, and Ilya Sutskever. 2019. Language models are unsupervised multitask learners.
- Sebastian Ruder, Matthew E. Peters, Swabha Swayamdipta, and Thomas Wolf. 2019. Transfer learning in natural language processing. In Proceedings of the 2019 Conference of the North American Chapter of the Association for Computational Linguistics: Tutorials, pages 15–18,

Minneapolis, Minnesota. Association for Computational Linguistics.

- David E Rumelhart, Geoffrey E Hinton, and Ronald J Williams. 1985. Learning internal representations by error propagation. Technical report, California Univ San Diego La Jolla Inst for Cognitive Science.
- Gita Sarwadi, Mahsun Mahsun, and Burhanuddin Burhanuddin. 2019. Lexical variation of sasak kuto-kute dialect in north lombok district. Jurnal Kata: Penelitian tentang Ilmu Bahasa dan Sastra, 3(1):155–169.
- Luke Sloan, Jeffrey Morgan, William Housley, Matthew Williams, Adam Edwards, Pete Burnap, and Omer Rana. 2013. Knowing the tweeters: Deriving sociologically relevant demographics from twitter. *Sociological research online*, 18(3):74–84.
- Soeparno. 2015. Kerancuan fono-ortografis dan ortofonologis bahasa indonesia ragam lisan dan tulis.
- Made Agus Putra Subali and Chastine Fatichah. 2019. Kombinasi metode rule-based dan n-gram stemming untuk mengenali stemmer bahasa bali. *Jurnal Teknologi Informasi dan Ilmu Komputer*, 6(2):219– 228.
- Arie Ardiyanti Suryani, Dwi Hendratmo Widyantoro, Ayu Purwarianti, and Yayat Sudaryat. 2018. The rule-based sundanese stemmer. ACM Trans. Asian Low-Resour. Lang. Inf. Process., 17(4).
- Jozina Vander Klok. 2015. The dichotomy of auxiliaries in javanese: Evidence from two dialects. *Australian Journal of Linguistics*, 35(2):142–167.
- Ashish Vaswani, Noam Shazeer, Niki Parmar, Jakob Uszkoreit, Llion Jones, Aidan N Gomez, Łukasz Kaiser, and Illia Polosukhin. 2017. Attention is all you need. *Advances in neural information processing systems*, 30.
- Elena Voita, David Talbot, Fedor Moiseev, Rico Sennrich, and Ivan Titov. 2019. Analyzing multihead self-attention: Specialized heads do the heavy lifting, the rest can be pruned. *arXiv preprint arXiv:1905.09418*.
- Bryan Wilie, Karissa Vincentio, Genta Indra Winata, Samuel Cahyawijaya, Xiaohong Li, Zhi Yuan Lim, Sidik Soleman, Rahmad Mahendra, Pascale Fung, Syafri Bahar, and Ayu Purwarianti. 2020. IndoNLU: Benchmark and resources for evaluating Indonesian natural language understanding. In Proceedings of the 1st Conference of the Asia-Pacific Chapter of the Association for Computational Linguistics and the 10th International Joint Conference on Natural Language Processing, pages 843–857, Suzhou, China. Association for Computational Linguistics.
- Linting Xue, Noah Constant, Adam Roberts, Mihir Kale, Rami Al-Rfou, Aditya Siddhant, Aditya Barua, and Colin Raffel. 2020. mt5: A massively multilingual pre-trained text-to-text transformer. *CoRR*, abs/2010.11934.

Linting Xue, Noah Constant, Adam Roberts, Mihir Kale, Rami Al-Rfou, Aditya Siddhant, Aditya Barua, and Colin Raffel. 2021. mT5: A massively multilingual pre-trained text-to-text transformer. In Proceedings of the 2021 Conference of the North American Chapter of the Association for Computational Linguistics: Human Language Technologies, pages 483–498, Online. Association for Computational Linguistics.

A Appendix

						1	Indonesian
City	Latitute	Longitute	Raw Tweet	Foreign	Indonesian	Formal	Coloquial+Loca
Ambon	-3.62553	128.190643	13998	2930	11068	1859	9209
Banda Aceh	3.5912	98.69175	62618	9477	53141	9208	4393.
Bandar Lampung	-5.39714	105.266792	44377	5046	39331	4752	3457
Bandung	-6.917464	107.619125	60724	11459	49265	5522	4374
Banjarmasin	-3.318607	114.594376	42195	7501	34694	5699	2899
Bengkulu	-3.577847	102.34639	26947	2523	24424	3377	2104
Denpasar	-8.670458	115.212631	61463	23770	37693	3737	3395
Gorontalo	0.699937	122.446724	22750	2751	19999	2453	1754
Jakarta	-6.17511	106.865036	129594	29647	99947	7319	9262
Jambi	-1.610123	103.613121	30747	3668	27079	3634	2344
Jayapura	-2.591603	140.669006	11961	2482	9479	1505	797
Kendari	-3.99846	122.512978	30190	3031	27159	3443	2371
Kupang	-10.1772	123.607033	15422	3671	11751	1539	1021
Mamuju	-2.69919	118.862106	8041	746	7295	886	640
Manado	1.47483	124.842079	47531	13845	33686	3386	3030
Manokwari	-0.861453	134.062042	2677	345	2332	422	191
Mataram	-8.597081	116.100487	55077	14887	40190	4980	3521
Medan	3.595196	98.672226	56768	12911	43857	5169	3868
Padang	-0.947083	100.417183	44670	8881	35789	5171	3061
Palangka Raya	-2.216105	113.913979	15109	2338	12771	1791	1098
Palembang	-2.976074	104.775429	49133	9682	39451	4580	3487
Palu	-0.86791	119.904655	28067	2926	25141	3571	2157
Pangkalpinang	-2.22487	106.124649	22534	2437	20097	3358	1673
Pekanbaru	0.507068	101.447777	48397	6845	41552	6148	3540
Pontianak	-0.02633	109.342506	37239	8732	28507	4020	2448
Samarinda	-0.494823	117.143616	37991	6717	31274	3915	2735
Semarang	-7.005145	110.438126	58337	9424	48913	6282	4263
Serang	-6.110366	106.163979	61871	14117	47754	5359	4239
Sofifi	0.734965	127.561447	7432	1740	5692	978	471
Surabaya	-7.257472	112.75209	59690	12828	46862	5230	4163
Tanjung Selor	-2.69844	115.057564	43409	19247	24162	2945	2121
Tanjungpinang	1.04912	104.440659	29399	5140	24259	2507	2175
Yogyakarta	-7.79558	110.369492	59741	10117	49624	6738	4288

Table 9: The tabulation of all experimental (2,3,4) results in a single data table