# PIDNet: A Real-time Semantic Segmentation Network Inspired from PID Controller

Jiacong Xu

Xu Zixiang Xiong Shankar P. Bhattacharyya Texas A&M University

{jiacong.xu, zixiang-xiong, spb}@tamu.edu

# Abstract

Two-branch network architecture has shown its efficiency and effectiveness for real-time semantic segmentation tasks. However, direct fusion of low-level details and high-level semantics will lead to a phenomenon that the detailed features are easily overwhelmed by surrounding contextual information, namely overshoot in this paper, which limits the improvement of the accuracy of existed two-branch models. In this paper, we bridge a connection between Convolutional Neural Network (CNN) and Proportional-Integral-Derivative (PID) controller and reveal that the two-branch network is nothing but a Proportional-Integral (PI) controller, which inherently suffers from the similar overshoot issue. To alleviate this issue, we propose a novel threebranch network architecture: PIDNet, which possesses three branches to parse the detailed, context and boundary information (derivative of semantics), respectively, and employs boundary attention to guide the fusion of detailed and context branches in final stage. The family of PIDNets achieve the best trade-off between inference speed and accuracy and their test accuracy surpasses all the existed models with similar inference speed on Cityscapes, CamVid and COCO-Stuff datasets. Especially, PIDNet-S achieves 78.6% mIOU with inference speed of 93.2 FPS on Cityscapes test set and 80.1% mIOU with speed of 153.7 FPS on CamVid test set.

# 1. Introduction

Proportional-Integral-Derivative (PID) Controller is a traditional concept proposed in last century and has been widely applied in modern dynamic systems or processes such as robotic manipulation [3], chemical process [25], power system [26]. Even though many advanced control strategies with better control performance have been developed in recent years, PID controller is still the first choice for most of the industry applications due to its simple but robust characteristics. A classic concept in one scientific area could be extended to many other areas. For example, the underlying

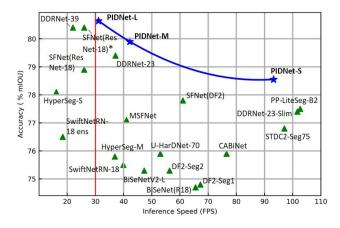


Figure 1. The trade-off between inference speed and accuracy (reported) for real-time models on the test set of Cityscapes. Blue stars refer to our models while green triangles represent other models.

methodology of PID controller were introduced to image denoising [32], stochastic gradient decent [1] and numerical optimization [49] and achieved great improvement over original methods. In this paper, we design a deep neural network architecture for real-time semantic segmentation tasks by employing the basic concept of PID controller and the performance of this novel model surpasses all the previous networks and thereby achieves the best trade-off between inference speed and accuracy as Figure 1 shows.

Semantic segmentation is a fundamental task for visual scene parsing and its objective is to assign a specific class label to each pixel in given images. With the gradual increasing of demand of intelligence, accurate semantic segmentation has become the basic perception component for many applications such as autonomous driving [17], medical imaging diagnosis [2] and remote sensing imagery [53]. Starting from FCN [31], who achieved great improvement over traditional methods, deep learning approaches gradually dominated the semantic segmentation field and many representative models were proposed [4,7,39,47,57,58]. The development of these learning models indicates that a network architectures with satisfactory segmentation performance must possess the

capability of learning the contextual dependencies between pixels in large scale without losing important detailed information. Even though these models achieved encouraging segmentation accuracy, too much space and time complexity was introduced as sacrifice, which significantly restricted their application to real-time cases, such as autonomous vehicle [17] and robot-assisted surgery [43].

To satisfy the real-time or mobile requirements, researchers came up with many efficient and effective models. Specifically, ENet [35] achieved great improvement on inference speed by adopting lightweight decoder and downsampling the feature maps in early stages. ICNet [56] encoded the small-size input in complex and deep path to parse the semantics and utilized simple and shallow path to encode the details from the large-size inputs. MobileNetv2 [41] replaced the traditional convolutions with depthwise separable convolutions to reduce the overall model complexity and proposed an inverted residual block to alleviate regularization effect; These earlier works made huge contribution to reducing the latency and memory usage of segmentation models, but their low accuracy significantly limits their real-world application. Recently, some brilliant models based on two-branch network were proposed and achieved state-of-art performance regarding speed and accuracy [16, 22, 37, 38, 50, 51].

In this paper, we deeply analyze the basic architectures of two-branch networks from the prospective of PID controller and point out that the two-branch network is nothing but a PI controller and suffers from the overshoot issue inherently, which is illustrated in Figure 2. To alleviate this problem, we establish a novel three-branch network architecture, namely Proportional-Integral-Derivative Network (PIDNet), which possesses one more branch for boundary detection. Then, we compare the performance of PIDNet with other stateof-art models on Cityscapes [13], CamVid [5] and COCO-Stuff [6] benchmarks to demonstrate its superiority. Also, ablation study and feature visualization is provided for better understanding of the functionality of each elaborated module. The code and pretrained models could be accessed via: https://github.com/XuJiacong/PIDNet

The main contribution of this paper is three-fold:

- We bridge a connection between deep learning models with PID controller and propose a family of threebranch networks based on PID controller architecture.
- A selective-learning-based connection, a fast context aggregation module and a boundary-guided fusion module are proposed to boost the performance of PIDNets.
- Our models achieve the best trade-off between inference speed and accuracy among all the existed models. In particular, PIDNet-S achieves 78.6% mIOU with speed of 93.2 FPS and PIDNet-L achieves 80.6% mIOU (highest in real-time domain) with speed of 31.1 FPS on Cityscapes test set without acceleration tools.

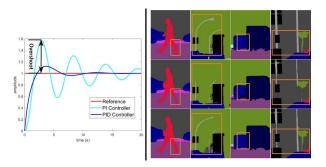


Figure 2. Overshoot issue for dynamic system (left |) and image segmentation (| right). Left |: Step responses of PI and PID controllers for a second-order system; | Right: From the first row to the last row, the images are cropped from ground truth, outputs of DDRNet-23 [22] and ADB-Bag-DDRNet-23 (ours), respectively.

### 2. Related Work

Since the network design philosophies for real-time and ordinary cases are quite different, we provide a concise introduction to some representative architectures in both cases.

#### 2.1. High-accuracy Semantic Segmentation

Most of the early deep learning approaches for semantic segmentation were based on encoder-decoder architecture [4, 31, 39], where the encoder gradually enlarges its receptive field by cascading strided convolutions or pooling operations and the decoder recovers the detailed information from high-level semantics using deconvolutions or upsampling. However, spatial details could be easily ignored in the process of downsampling for encoder-decoder network. Towards this issue, dilated convolution [52] was proposed, which could enlarge field-of-view without reducing the spatial resolution. Based on this, DeepLab series [8–10] achieved great improvement over previous works by integrating the dilated convolutions with different dilation rates in the network. A critical problem for DeepLabs is that the dilated convolution is not suitable for current hardware due to its numerous non-contiguous memory accesses. To mitigate this problem, PSPNet [57] introduced a Pyramid Pooling Module (PPM) to parse multi-scale context information and HRNet [47] adopted multiple paths and bilateral connections to learn and fuse different scale representations. Inspired from the context aggregation power of self-attention mechanism [46] in machine translation, non-local operation [48] was introduced into computer vision and triggered many meaningful works for semantic segmentation [18, 24, 54].

#### 2.2. Real-time Semantic Segmentation

To achieve the best trade-off between inference speed and accuracy, researchers contributed lots of effort to redesign the network architectures, which could be summarized as: lightweight encoder and decoder (convolution factorization or group convolution), multi-scale input and two-branch network. Specifically, SwiftNet [34] employed one lowresolution input to obtain the high-level semantics and another high-resolution input to provide sufficient details for its lightweight decoder. DFANet [28] introduced a light-weight backbone by modifying the architecture of Xception [12], which was based on depth-wise separable convolution, and reduced the input size for faster inference speed. Shuffle-Seg [19] adopted ShuffleNet [55], which combined channel shuffling and group convolution, as its backbone to reduce computational cost. However, most of these networks are still in the form of encoder-decoder architecture and require the information flow go through the deep encoder and then reverse back to pass the decoder, which introduces much latency for these models. Besides, since the optimization for depthwise separable convolution on GPU is not mature, traditional convolution presents faster speed even though it has more FLOPs and parameters [34].

#### 2.3. Two-branch Network Architecture

As the discussion in previous sections, contextual dependency could be extracted by large receptive field, and spatial details are vital for precise boundary delineation and small-scale object recognition. With this consideration, BiSeNet [51] proposed a two-branch network architecture, which contains two branches with different depths for context embedding and detail parsing along with a Feature Fusion Module (FFM) to fuse the context and detailed information. Then, several works based on this architecture were proposed to boost its representation ability or reduce the model complexity [37, 38, 50]. Especially, DDRNet [22] introduced bilateral connections to enhance the information exchange between context and detailed branches and achieved the state-of-art result in real-time semantic segmentation. Nevertheless, the output size for detailed branch is 8 times of context branch in DDRNet (4 times in BiSeNet) and direct fusion of them will inevitably leads to a phenomenon that the object boundary are easily corroded by its surrounding pixels and the small-scale object could be overwhelmed by its adjacent large objects, namely **overshoot** in this paper, which is shown in Figure 2. To alleviate the overshoot issue, we borrowed the PID concept from automation engineering field and proposed a three-branch network architecture: PIDNet, which simply supplements an additional branch for boundary extraction and leverages the boundary to supervise the fusion of context and detailed features.

# 3. Method

PID controller contains three components with complementary capabilities: Proportional (P) controller represents current error, Integral (I) controller accumulates previous error and Derivative (D) controller predicts future change of error, as shown in Figure 3. Thus, the output of PID con-

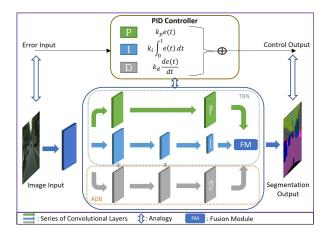


Figure 3. The analogy between PID controller and two-branch network architecture. TBN denotes Two-Branch Network and ADB is our proposed Auxiliary Derivative Branch. P, I and D refer to detailed, context and boundary branches, respectively.

troller is generated based on the error in the entire time domain. Usually, PI controller could satisfy most of setpoint control scenarios but it suffers from the overshoot issue inherently [15]. For better dynamic response, researchers introduced Derivative controller to make prediction and adjust the control output before overshoot happens. In two-branch network, the context branch constantly aggregate the semantic information from local to global area by cascading strided convolution or pooling layers to parse the long-range dependencies between pixels, while the detailed branch maintains high-resolution feature maps to preserve the semantic and localization information for each individual pixel. Thus, the detailed and context branch could be seen as Proportional and Integral controllers in spatial domain, which explains the underlying reason for the overshoot issue of segmentation.

#### 3.1. PIDNet: A Novel Three-branch Network

To mitigate the overshoot issue, we propose to provide an Auxiliary Derivative Branch (ADB) for two-branch network and fully mimic the PID controller in spatial domain. The semantics for pixels inside each object are consistant and only become inconsistant along the boundary of adjacent objects, so the derivative of semantics is nonzero only at the object boundary and the function of ADB should be boundary detection. Accordingly, we establish a new three-branch real-time semantic segmentation architecture, namely Proportional-Integral-Derivative Network (PIDNet), which is shown in Figure 4. PIDNet possesses three branches with complementary responsibilities: Proportional (P) branch parses and preserves the detailed information in its high-resolution feature maps; Integral (I) branch aggregates context information locally and globally to parse long-range dependencies; Derivative (D) branch extracts the high-frequency features to predict the boundary regions. The entire network are de-

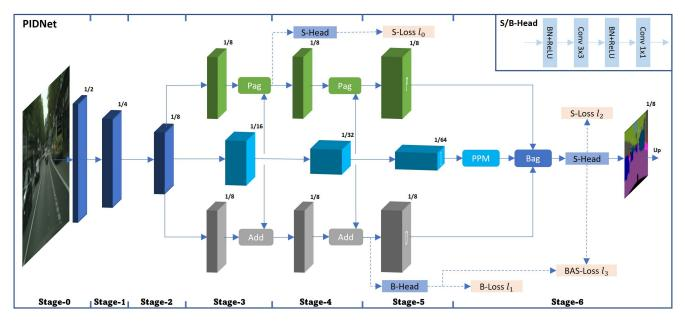


Figure 4. An overview of the basic architecture of our proposed Proportional-Integral-Derivative Network (PIDNet). S and B denote semantic and boundary, and Add and Up refer to element-wise summation and bilinear Upsampling operation, respectively; BAS-Loss represents the boundary-awareness CE loss [45]. Dashed lines and associate blocks will be ignored in inference stage.

veloped following [22], which adopted cascaded residual blocks [21] as backbone, for hardware-friendly architecture. Besides, the depths for P, I and D branches are scheduled to be moderate, deep and shallow for efficient implementation considering the complexity for corresponding task. Also, a family of PIDNets (PIDNet-S, PIDNet-M and PIDNet-L) are generated by deepening and widening the model.

Following [22, 29, 50], we place a semantic head at the output of the first Pag module to generate the extra semantic loss  $l_0$  for better optimization of entire network. Instead of dice loss [14], weighted binary cross entropy loss  $l_1$  is adopted to deal with the imbalanced problem of boundary detection since coarse boundary is preferred to highlight the boundary region and enhance the features for small objects.  $l_2$  and  $l_3$  represents the CE loss, while we utilize the boundary-awareness CE loss [45] for  $l_3$  using the output of Boundary head to coordinate semantic segmentation and boundary detection tasks and enhance the function of Bag module, which could be written as:

$$l_3 = -\sum_{i,c} \{1 : b_i > t\}(s_{i,c} logs_{i,c})$$
(1)

where t refers to predefined threshold and  $b_i$ ,  $s_{i,c}$  and  $\hat{s}_{i,c}$  are the output of boundary head, segmentation ground-truth and prediction result of the i-th pixel for class c, respectively. Therefore, the final loss for PIDNet could be summarized as:

$$Loss = \lambda_0 l_0 + \lambda_1 l_1 + \lambda_2 l_2 + \lambda_3 l_3 \tag{2}$$

Empirically, we set the parameters for the training loss of PIDNet as  $\lambda_0 = 0.4$ ,  $\lambda_1 = 20$ ,  $\lambda_2 = 1$ ,  $\lambda_3 = 1$  and t = 0.8.

#### 3.2. Pag: Selective Learning High-level Semantics

The lateral connection utilized in [22, 34, 47] enhances the information transmission between different feature maps and improves the representation ability of their models. In PIDNet, the rich and accurate semantic information provided by I branch is crucial for detail parsing of P branch, which contains relatively less layers and channels. Thus, we could treat I branch as the backup for other two branches and enable it to provide required information to them. Different from D branch that directly adds the provided feature maps, we introduce a Pixel-attention-guided fusion module (Pag), which is shown in Figure 5, for P branch to selectively learn the useful semantic features from I branch without being overwhelmed. Basically, the underlying concept for Pag is

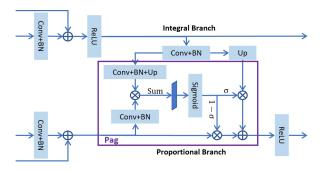


Figure 5. Illustration of Pag module in lateral connection. Sum refers to the element summation along channels;  $\sigma$  denotes the output of Sigmoid function; Up is for bilinear upsampling.

borrowed from self-attention mechanism [46] but Pag computes the attention locally for real-time requirement. Define the vectors for the corresponding pixels in feature maps provided by P branch and I branch as  $\vec{v_p}$  and  $\vec{v_i}$ , respectively, then the output of Sigmoid function will become:

$$\sigma = Sigmoid(f_p(\vec{v_p}) \cdot f_i(\vec{v_i})) \tag{3}$$

where  $\sigma$  represents the possibility of these two pixels are from the same object. If  $\sigma$  is high, we trust  $\vec{v_i}$  more since I branch is semantically accurate, and vise versa. Thus, the output of the Pag module could be written as:

$$Out_{Pag} = \sigma \vec{v}_i + (1 - \sigma) \vec{v}_p \tag{4}$$

#### 3.3. PAPPM: Fast Aggregation of Contexts

For better global scene prior construction, Spatial Pyramid Pooling (SPP) [20] was adopted in SwiftNet [34] to parse the global dependencies. Also, PSPNet [57] introduced a Pyramid Pooling Module (PPM), which concatenates multiscale pooling maps before convolution layer to form local and global context representations. Deep Aggregation PPM (DAPPM) proposed by [22] further improved the context embedding ability of PPM and showed superior performance. However, the computation of DAPPM cannot be parallelized regarding its depth, which is time-consuming and DAPPM contains too many channels for each scale, which surpasses the representation ability of lightweight models. Thus, we

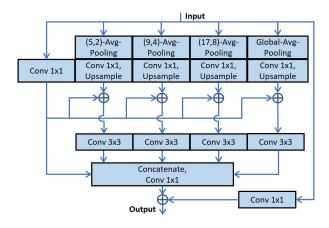


Figure 6. The parallel structure of PAPPM. (5,2)-Avg-Pooling means average pooling with kernel size of  $5 \times 5$  and strides of 2. Biliear upsampling is used for the Upsample operations.

slightly change the connections in DAPPM to make it parallelized, which is shown in Figure 6, and reduce the number of channels for each scale from 128 to 96. This new context harvesting module is called Parallel Aggregation PPM (PAPPM) and is applied in PIDNet-M and PIDNet-S to improve their speeds. For our deep model: PIDNet-L, we still choose the DAPPM considering its depth but change its number of channels for each scale from 128 to 112.

#### 3.4. Bag: Balancing the Details and Contexts

Given the boundary features extracted by ADB, our proposal is to employ the boundary attention to guide the fusion of detailed (P) and context (I) representations. Therefore, we design a Boundary-attention-guided fusion module (Bag) to fuse the features provides by three branches. Note that the context branch is semantically rich and could presents more accurate semantics but it loses too much spatial and geometric details especially for the boundary region and small object. Thanks to the detailed branch, which preserves the spatial details better, we force the model to trust the detailed branch more along the boundary region and utilize the context features to fill the area inside object, which could be accomplished by Bag in Figure 7. Define the vectors for the

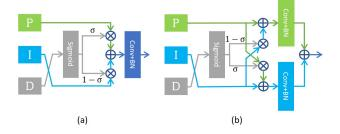


Figure 7. The implementations of (a) Bag and (b) Light-Bag modules. P, I and D refer to the outputs of detailed, context and boundary branches, respectively.  $\sigma$  denotes the output of Sigmoid function.

corresponding pixels in the output of P, I and D branches as  $\vec{v_p}$ ,  $\vec{v_i}$  and  $\vec{v_d}$ , respectively, then the outputs of Sigmoid , Bag and Light-Bag could be represented as:

$$\sigma = Sigmoid(\vec{v_d}) \tag{5}$$

$$Out_{bag} = f_{out}((1 - \sigma) \otimes \vec{v}_i + \sigma \otimes \vec{v}_p)$$
(6)

$$Out_{light} = f_p((1 - \sigma) \otimes \vec{v}_i + \vec{v}_p) + f_i(\sigma \otimes \vec{v}_p + \vec{v}_i)$$
(7)

where *f* refers to the composition of convolutions, batch normalizations and ReLUs. Even though we replaced the  $3 \times 3$  convolution in Bag by two  $1 \times 1$  convolutions in Light-Bag, the functionalities of Bag and Light-Bag are similar, that is when  $\sigma > 0.5$  the model trusts more on detailed features, otherwise context information is preferred.

#### 4. Experiment

To validate the superiority of our proposed methods, we train our models on Cityscapes, CamVid and COCO-Stuff benchmark datasets and compare their test accuracy and inference speed with other state-of-art real-time networks.

## 4.1. Datasets

**Cityscapes.** Cityscapes [13] is one of the most well-known urban scene parsing datasets, which contains 5000 fine annotated images collected from the car perspective in different cities. These images are divided into sets with numbers of 2975, 500, and 1525 for training, validation and test. The annotation contains 30 classes but only 19 of them are utilized for semantic segmentation. The image size for all the data is  $2048 \times 1024$ , which is challenging for real-time segmentation. Here, we only use the fine annotated dataset to train our models for fair comparison with other networks.

**CamVid.** CamVid [5] provides 701 images of driving scenes, which is partitioned into 367, 101 and 233 for training, validation and testing. The image resolution is of  $960 \times 720$  and the number of annotated categories is 32, of which 11 classes are used for semantic segmentation. Pixels outside these 11 classes are ignored for fair comparison with others.

**COCO-Stuff.** We choose the 10K version of the COCO-Stuff [6] dataset, which is also exploited in [22, 50]. This dataset consists of 10K densely annotated images and is divided into 9K for training and 1K for testing. The complex categories of COCO-Stuff is challenging for every segmentation model, which includes 91 thing and 91 stuff classes.

#### 4.2. Implementation Details

**Pretraining.** Before training our models on three datasets, we firstly pretrain these models by ImageNet [40] considering pretraining is crucial for lateral connections in [22, 34]. We remove the D branch and follow the same merging method as DDRNet [22] in finaly stage to construct the classification models. The total number of training epoches is 90 and the learning rate is scheduled to be 0.1 initially and multiplied by 0.1 at epoch 30 and 60. CE loss and SGD with momentum of 0.9 and weight decay of  $1e^{-4}$  are used to optimize the networks. The images are randomly cropped into  $224 \times 224$  and flipped horizontally for data augmentation.

**Training.** For fair comparison, our training protocols are almost the same as previous works [16, 22, 50, 51]. Specifically, we adopt the poly learning rate strategy to update the learning rate in each iteration. Also, random cropping, random horizontal flipping and random scaling in the range of [0.5, 2.0] are employed for data augmentation. The number of training epochs, the initial learning rate, weight decay, cropped size and batch size for Cityscapes, CamVid and COCO-Stuff could be summarized as [484,  $1e^{-2}$ ,  $5e^{-4}$ ,  $1024 \times 1024$ , 12], [200,  $1e^{-3}$ ,  $5e^{-4}$ , 960×720, 12] and [180,  $5e^{-3}$ ,  $1e^{-4}$ , 640×640, 16], respectively. Following [22, 50], we finetune the models pretrained by Cityscapes for CamVid and early stop training process to avoid overfit.

**Inference.** Before being evaluated on test set, our models are trained by both train and validation set for Cityscapes and CamVid. We measure the inference speed on the platform consists of single RTX 3090, PyTorch 1.8, CUDA 11.2, cuDNN 8.0 and Anaconda environment. Using the speed measurement protocol proposed by [11] and following [22, 34, 44], we integrate the batch normalization into the convolutional layers and set the batch size to be 1 and the

input image size to be  $2048 \times 1024$ ,  $960 \times 720$  and  $640 \times 640$  for Cityscapes, CamVid and COCO-Stuff, respectively.

#### 4.3. Ablation Study

**ADB for Two-branch Networks.** To demonstrate the effectiveness of ADB, we borrow the ADB and Bag from PIDNet and combine them with existed models. Here, two representative two-branch networks: BiSeNet [51] and DDRNet [22] equipped with ADB and Bag are implemented and achieve higher accuracy on Cityscapes val set compared with their original models, which is shown in Table 1. However, additional computation significantly slow down their inference speed, which then triggers us to establish PIDNet.

Model	ADB	-Bag	mIOU	FPS	
NIOUEI	w/o	w/	mou	115	
BiSeNet(Res18)	$\checkmark$		75.4	63.2	
		$\checkmark$	76.7	52.1	
DDRNet-23	$\checkmark$		79.5	51.4	
DDIMICE-23		$\checkmark$	80.0	39.2	

Table 1. Ablation study of ADB-Bag for BiSeNet and DDRNet.

**Collaboration of Pag and Bag.** Element-wise summation is a traditional way to merge features in lateral connection. Instead of direct adding up the feature maps, we provided P branch with the Pag module to assist it to learn useful information from I branch without being overwhelmed. Besides, the Bag module was introduced to guide the fusion of detailed and context features using boundary attention in the final stage. As Table 2 shows, lateral connection could significantly improve the model accuracy and pretraining could further boost its performance. In our scenario, the com-

IM	Lateral			Fus	Fusion	
1111	None	Add	Pag	Add	Bag	mIOU
		$\checkmark$		$\checkmark$		79.3
			$\checkmark$	$\checkmark$		78.1
$\checkmark$	$\checkmark$			$\checkmark$		80.0
$\checkmark$		$\checkmark$		$\checkmark$		80.7
$\checkmark$			$\checkmark$	$\checkmark$		80.5
$\checkmark$		$\checkmark$			$\checkmark$	80.5
$\checkmark$			$\checkmark$		$\checkmark$	80.9

Table 2. Ablation study of Pag and Bag on PIDNet-L. IM refers to ImageNet [40] pretraining, Add represents the element-wise summation operation and None means there is no lateral connection.

binations of Add lateral connection and Bag fusion module or Pag lateral connection and Add fusion module make little sense since preservation of details should be consistent in the entire network. Thus, we only need to compare the performance of Add + Add and Pag + Bag and the experimental results in Table 2 and 3 demonstrate the superiority

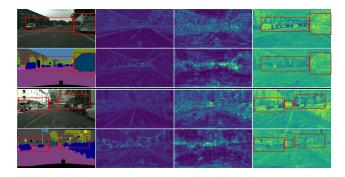


Figure 8. Feature visualization of Pag module. The maps in the first row from left to right are the original input image, P input, I input and output of Sigmoid function for the first Pag; The maps in the second row are groudtruth, P, I inputs and Sigmoid output for the second Pag; The third and fourth rows are for another image.

of the collaboration of Pag and Bag (or Light-Bag). The visualization of feature maps in Figure 8 shows that the small objects become much darker compared with large objects in the Sigmoid map for second Pag, where I branch loses more detailed information. Also, the features in boundary regions and small objects are greatly enhanced in the output of Bag module, which is illustrated in Figure 9 and explains the reason why we choose coarse boundary detection.

PPM		Fus	ion	mIOU	FPS
DAPPM	PAPPM	Add	Bag	mou	113
$\checkmark$			$\checkmark$	78.8	83.7
	$\checkmark$	$\checkmark$		78.4	97.8
	$\checkmark$		$\checkmark$	78.8	93.2

Table 3. Ablation study of PAPPM and Light-Bag on PIDNet-S.

Efficiency of PAPPM. For real-time models, a heavy context aggregation module could drastically slow down the inference speed and may surpass the representation ability of the network. Thus, we proposed the PAPPM, which is constituted by parallel structure and small number of parameters. The experimental results in Table 3 show that PAPPM achieves the same accuracy as DAPPM [22] but presents a speed-up of 9.5 FPS for our light-weight model.

Extra Loss			OHEM	mIOU	
$l_0$	$l_1$	$l_3$	OTILM	moo	
				78.6	
$\checkmark$				78.8	
$\checkmark$	$\checkmark$			79.9	
$\checkmark$	$\checkmark$	$\checkmark$		80.5	
$\checkmark$	$\checkmark$	$\checkmark$	$\checkmark$	80.9	

Table 4. Ablation study of extra losses and OHEM for PIDNet-L.

Effectiveness of Extra losses. Three extra losses were intro-

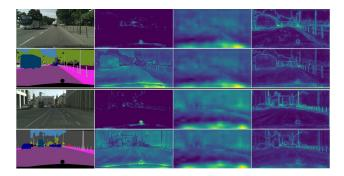


Figure 9. Feature visualization of Bag module. The maps in the first row from left to right are the original input image, P, I and D input for Light-Bag; The maps in the second row are groudtruth,  $P + (1 - \sigma) \otimes I$ ,  $I + \sigma \otimes P$  and final output for Light-Pag; The third and fourth rows are for another image.

duced to PIDNet to boost the optimization of entire network and emphasize the functionality for each components. According to Table 4, boundary loss  $l_1$  and boundary-awareness loss  $l_3$  are necessary for better performance of PIDNet, especially the boundary loss (+1.1% mIOU), which strongly proves the necessity of D branch, and Online Hard Example Mining (OHEM) [42] further improves the accuracy.

#### 4.4. Comparison

**CamVid.** For CamVid [5] dataset, only the accuracy of DDR-Net is comparable with our models, which is shown in Table 5, so we test its speed on our platform with the same setting for fair comparison considering our platform is more advanced than theirs. The experimental results show that the

Model	mIOU	#FPS	GPU
MSFNet [44]	75.4	91.0	GTX 2080Ti
PP-LiteSeg-T [36]	75.0	154.8	GTX 1080Ti
TD2-PSP50 [23]	76.0	11.0	TITAN X
BiSeNetV2 <sup>†</sup> [50]	76.7	124.0	GTX 1080Ti
BiSeNetV2-L <sup>†</sup> [50]	78.5	33.0	GTX 1080Ti
HyperSeg-S [33]	78.4	38.0	GTX 1080Ti
HyperSeg-L [33]	79.1	16.6	GTX 1080Ti
DDRNet-23-S <sup>†*</sup> [22]	78.6	182.4	RTX 3090
DDRNet-23 <sup>†*</sup> [22]	80.6	116.8	RTX 3090
PIDNet-S <sup>†</sup>	80.1	153.7	RTX 3090
PIDNet-M <sup>†</sup>	82.0	85.6	RTX 3090

Table 5. Comparison of speed and accuracy on CamVid. The models pretrained by Cityscapes [13] are marked with †; The inference speeds for models marked with \* are tested on our platform.

accuracy of our lightweight models exceeds 80% mIOU and PIDNet-M achieves the highest accuracy with a big margin ahead of previous models, which strongly demonstrates the superiority of our models. Besides, the accuracy of PIDNet-

Model	mIOU		#FPS	GPU	Resolution	#GFLOPs	#Params
Model	Val	Test	#ГРЗ	GPU	Resolution	#GFLOPS	#Faranis
MSFNet [44]	-	77.1	41	RTX 2080Ti	2048×1024	96.8	-
DF2-Seg1 [30]	75.9	74.8	67.2	GTX 1080Ti	1536×768	-	-
DF2-Seg2 [30]	76.9	75.3	56.3	GTX 1080Ti	1536×768	-	-
SwiftNetRN-18 [34]	75.5	75.4	39.9	GTX 1080Ti	2048×1024	104.0	11.8M
SwiftNetRN-18 ens [34]	-	76.5	18.4	GTX 1080Ti	$2048 \times 1024$	218.0	24.7M
CABiNet [27]	76.6	75.9	76.5	RTX 2080Ti	2048×1024	12.0	2.64M
BiSeNet(Res18) [51]	74.8	74.7	65.5	GTX 1080Ti	1536×768	55.3	49M
BiSeNetV2-L [50]	75.8	75.3	47.3	GTX 1080Ti	1024×512	118.5	-
STDC1-Seg75 [16]	74.5	75.3	126.7	GTX 1080Ti	1536×768	-	-
STDC2-Seg75 [16]	77.0	76.8	97.0	GTX 1080Ti	1536×768	-	-
PP-LiteSeg-T2 [36]	76.0	74.9	143.6	GTX 1080Ti	1536×768	-	-
PP-LiteSeg-B2 [36]	78.2	77.5	102.6	GTX 1080Ti	1536×768	-	-
HyperSeg-M [33]	76.2	75.8	36.9	GTX 1080Ti	1024×512	7.5	10.1
HyperSeg-S [33]	78.2	78.1	16.1	GTX 1080Ti	1536×768	17.0	10.2
SFNet(DF2) <sup>*</sup> [29]	-	77.8	87.6	RTX 3090	2048×1024	-	10.53M
SFNet(ResNet-18) <sup>*</sup> [29]	-	78.9	30.4	RTX 3090	$2048 \times 1024$	247.0	12.87M
SFNet(ResNet-18) <sup>†*</sup> [29]	-	80.4	30.4	RTX 3090	$2048 \times 1024$	247.0	12.87M
DDRNet-23-S* [22]	77.8	77.4	108.1	RTX 3090	2048×1024	36.3	5.7M
DDRNet-23 <sup>*</sup> [22]	79.5	79.4	51.4	RTX 3090	$2048 \times 1024$	143.1	20.1M
DDRNet-39* [22]	-	80.4	30.8	RTX 3090	$2048 \times 1024$	281.2	32.3M
PIDNet-S	78.8	78.6	93.2	RTX 3090	2048×1024	47.6	7.6M
PIDNet-M	79.9	79.8	42.2	RTX 3090	$2048 \times 1024$	178.1	28.5M
PIDNet-L	80.9	80.6	31.1	RTX 3090	$2048 \times 1024$	275.8	36.9M

Table 6. Comparison of speed and accuracy on Cityscapes. The models pretrained by other segmentation datasets are marked with  $\dagger$ ; The inference speeds for models marked with  $\ast$  are tested on our platform. The GFLOPs for PIDNet is derived based on input size of  $2048 \times 1024$ .

S surpasses previous state-of-art model: DDRNet-23-S by 1.5% mIOU with only around 1 ms latency increase.

**Cityscapes.** Previous real-time works treat Cityscapes [13] as the standard benchmark. As shown in Table 6, only SFNet and DDRNet present similar accuracy with our models, so we test their speeds on the same platform as PIDNets for fair comparison. The experimental results shows that PID-Nets achieve the best trade-off between inference speed and accuracy. Specifically, PIDNet-L surpasses SFNet(ResNet-18) and DDRNet-39 in terms of speed and accuracy and becomes the most accurate model in real-time domain by rising the test accuracy from 80.4% to 80.6% mIOU. PIDNet-M and PIDNet-S also provide much higher accuracy compared with the models with similar inference speeds. Especially, PIDNet-S becomes the fastest one amoung all the models with accuracy higher than 77.5% mIOU, which will satisfy most of the applications with strict latency and accuracy requirements. See Figure 10 for actual performance.

**COCO-Stuff.** The (17,8)-Avg-pooling path in PAPPM is removed since the image size is too small in COCO-Stuff [6]. Even though the annotations for COCO-Stuff along the boundary region are not as precise as previous two datasets, our models still achieve competitive performance regarding

Model	mIOU	pixAcc	#FPS
ICNet [56]	29.1	-	35.7
BiSeNetV2 [50]	25.2	60.5	87.9
BiSeNetV2-L [50]	28.7	63.5	42.5
DDRNet-23* [22]	32.1	64.7	145.2
DDRNet-39 <sup>*</sup> [22]	34.8	66.6	96.7
PIDNet-S	29.2	62.6	151.6
PIDNet-M	33.5	65.9	113.7

Table 7. Comparison of speed and accuracy on COCO-Stuff. The speeds for models marked with \* are tested on our platform.

efficiency compared with others, as shown in Table 7.

# 5. Conclusion

This paper proposes a series of three-branch networks: PIDNets for real-time semantic segmentation tasks. PID-Nets achieve the best trade-off between inference time and accuracy, which is demonstrated by extensive experiments. However, since PIDNets utilize the boundary prediction to balance the detailed and context information, precise annotation around boundary is required for better performance.

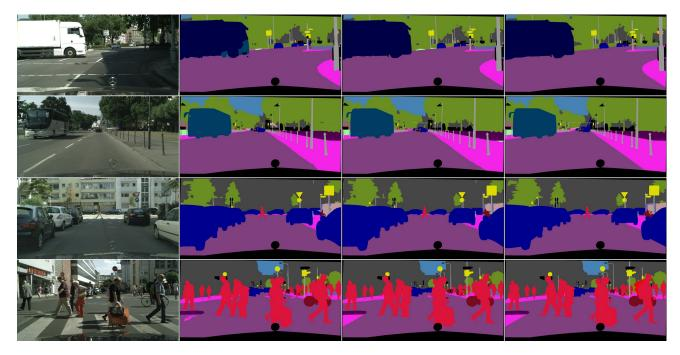


Figure 10. An illustration of the segmentation performance of PIDNets on Cityscapes Val set. The four columns from left to right refer to input images, predictions of PIDNet-S and PIDNet-L and ground truth, respectively.

# References

- Wangpeng An, Haoqian Wang, Qingyun Sun, Jun Xu, Qionghai Dai, and Lei Zhang. A pid controller approach for stochastic optimization of deep networks. In *Proceedings of the IEEE Conference on Computer Vision and Pattern Recognition*, pages 8522–8531, 2018. 1
- [2] Saeid Asgari Taghanaki, Kumar Abhishek, Joseph Paul Cohen, Julien Cohen-Adad, and Ghassan Hamarneh. Deep semantic segmentation of natural and medical images: a review. *Artificial Intelligence Review*, 54(1):137–178, 2021.
- [3] Helon Vicente Hultmann Ayala and Leandro dos Santos Coelho. Tuning of pid controller based on a multiobjective genetic algorithm applied to a robotic manipulator. *Expert Systems with Applications*, 39(10):8968–8974, 2012. 1
- [4] Vijay Badrinarayanan, Alex Kendall, and Roberto Cipolla. Segnet: A deep convolutional encoder-decoder architecture for image segmentation. *IEEE transactions on pattern analysis and machine intelligence*, 39(12):2481–2495, 2017. 1, 2
- [5] Gabriel J Brostow, Julien Fauqueur, and Roberto Cipolla. Semantic object classes in video: A high-definition ground truth database. *Pattern Recognition Letters*, 30(2):88–97, 2009. 2, 6, 7
- [6] Holger Caesar, Jasper Uijlings, and Vittorio Ferrari. Cocostuff: Thing and stuff classes in context. In *Proceedings of the IEEE conference on computer vision and pattern recognition*, pages 1209–1218, 2018. 2, 6, 8
- [7] Liang-Chieh Chen, George Papandreou, Iasonas Kokkinos, Kevin Murphy, and Alan L Yuille. Semantic image segmen-

tation with deep convolutional nets and fully connected crfs. *arXiv preprint arXiv:1412.7062*, 2014. 1

- [8] Liang-Chieh Chen, George Papandreou, Iasonas Kokkinos, Kevin Murphy, and Alan L Yuille. Deeplab: Semantic image segmentation with deep convolutional nets, atrous convolution, and fully connected crfs. *IEEE transactions on pattern analysis and machine intelligence*, 40(4):834–848, 2017. 2
- [9] Liang-Chieh Chen, George Papandreou, Florian Schroff, and Hartwig Adam. Rethinking atrous convolution for semantic image segmentation. *arXiv preprint arXiv:1706.05587*, 2017.
  2
- [10] Liang-Chieh Chen, Yukun Zhu, George Papandreou, Florian Schroff, and Hartwig Adam. Encoder-decoder with atrous separable convolution for semantic image segmentation. In *Proceedings of the European conference on computer vision* (ECCV), pages 801–818, 2018. 2
- [11] Wuyang Chen, Xinyu Gong, Xianming Liu, Qian Zhang, Yuan Li, and Zhangyang Wang. Fasterseg: Searching for faster real-time semantic segmentation. arXiv preprint arXiv:1912.10917, 2019. 6
- [12] François Chollet. Xception: Deep learning with depthwise separable convolutions. In *Proceedings of the IEEE conference on computer vision and pattern recognition*, pages 1251–1258, 2017. 3
- [13] Marius Cordts, Mohamed Omran, Sebastian Ramos, Timo Rehfeld, Markus Enzweiler, Rodrigo Benenson, Uwe Franke, Stefan Roth, and Bernt Schiele. The cityscapes dataset for semantic urban scene understanding. In *Proceedings of the IEEE conference on computer vision and pattern recognition*, pages 3213–3223, 2016. 2, 5, 7, 8

- [14] Ruoxi Deng, Chunhua Shen, Shengjun Liu, Huibing Wang, and Xinru Liu. Learning to predict crisp boundaries. In *Proceedings of the European Conference on Computer Vision* (ECCV), pages 562–578, 2018. 4
- [15] Iván D Díaz-Rodríguez, Sangjin Han, and Shankar P Bhattacharyya. Analytical design of PID controllers. Springer.
  3
- [16] Mingyuan Fan, Shenqi Lai, Junshi Huang, Xiaoming Wei, Zhenhua Chai, Junfeng Luo, and Xiaolin Wei. Rethinking bisenet for real-time semantic segmentation. In *Proceedings* of the IEEE/CVF conference on computer vision and pattern recognition, pages 9716–9725, 2021. 2, 6, 8
- [17] Di Feng, Christian Haase-Schütz, Lars Rosenbaum, Heinz Hertlein, Claudius Glaeser, Fabian Timm, Werner Wiesbeck, and Klaus Dietmayer. Deep multi-modal object detection and semantic segmentation for autonomous driving: Datasets, methods, and challenges. *IEEE Transactions on Intelligent Transportation Systems*, 22(3):1341–1360, 2020. 1, 2
- [18] Jun Fu, Jing Liu, Haijie Tian, Yong Li, Yongjun Bao, Zhiwei Fang, and Hanqing Lu. Dual attention network for scene segmentation. In *Proceedings of the IEEE/CVF conference on computer vision and pattern recognition*, pages 3146–3154, 2019. 2
- [19] Mostafa Gamal, Mennatullah Siam, and Moemen Abdel-Razek. Shuffleseg: Real-time semantic segmentation network. arXiv preprint arXiv:1803.03816, 2018. 3
- [20] Kaiming He, Xiangyu Zhang, Shaoqing Ren, and Jian Sun. Spatial pyramid pooling in deep convolutional networks for visual recognition. *IEEE transactions on pattern analysis and machine intelligence*, 37(9):1904–1916, 2015. 5
- [21] Kaiming He, Xiangyu Zhang, Shaoqing Ren, and Jian Sun. Deep residual learning for image recognition. In *Proceedings of the IEEE conference on computer vision and pattern recognition*, pages 770–778, 2016. 4
- [22] Yuanduo Hong, Huihui Pan, Weichao Sun, and Yisong Jia. Deep dual-resolution networks for real-time and accurate semantic segmentation of road scenes. arXiv preprint arXiv:2101.06085, 2021. 2, 3, 4, 5, 6, 7, 8
- [23] Ping Hu, Fabian Caba, Oliver Wang, Zhe Lin, Stan Sclaroff, and Federico Perazzi. Temporally distributed networks for fast video semantic segmentation. In *Proceedings of the IEEE/CVF Conference on Computer Vision and Pattern Recognition*, pages 8818–8827, 2020. 7
- [24] Zilong Huang, Xinggang Wang, Lichao Huang, Chang Huang, Yunchao Wei, and Wenyu Liu. Ccnet: Criss-cross attention for semantic segmentation. In *Proceedings of the IEEE/CVF International Conference on Computer Vision*, pages 603– 612, 2019. 2
- [25] A Jayachitra and R Vinodha. Genetic algorithm based pid controller tuning approach for continuous stirred tank reactor. *Advances in Artificial Intelligence (16877470)*, 2014. 1
- [26] A Khodabakhshian and R Hooshmand. A new pid controller design for automatic generation control of hydro power systems. *International Journal of Electrical Power & Energy Systems*, 32(5):375–382, 2010. 1
- [27] Saumya Kumaar, Ye Lyu, Francesco Nex, and Michael Ying Yang. Cabinet: efficient context aggregation network for

low-latency semantic segmentation. In 2021 IEEE International Conference on Robotics and Automation (ICRA), pages 13517–13524. IEEE, 2021. 8

- [28] Hanchao Li, Pengfei Xiong, Haoqiang Fan, and Jian Sun. Dfanet: Deep feature aggregation for real-time semantic segmentation. In *Proceedings of the IEEE/CVF Conference on Computer Vision and Pattern Recognition*, pages 9522–9531, 2019. 3
- [29] Xiangtai Li, Ansheng You, Zhen Zhu, Houlong Zhao, Maoke Yang, Kuiyuan Yang, Shaohua Tan, and Yunhai Tong. Semantic flow for fast and accurate scene parsing. In *European Conference on Computer Vision*, pages 775–793. Springer, 2020. 4, 8
- [30] Xin Li, Yiming Zhou, Zheng Pan, and Jiashi Feng. Partial order pruning: for best speed/accuracy trade-off in neural architecture search. In *Proceedings of the IEEE/CVF Conference on Computer Vision and Pattern Recognition*, pages 9145–9153, 2019. 8
- [31] Jonathan Long, Evan Shelhamer, and Trevor Darrell. Fully convolutional networks for semantic segmentation. In Proceedings of the IEEE conference on computer vision and pattern recognition, pages 3431–3440, 2015. 1, 2
- [32] Ruijun Ma, Shuyi Li, Bob Zhang, and Zhengming Li. Towards fast and robust real image denoising with attentive neural network and pid controller. *IEEE Transactions on Multimedia*, 2021. 1
- [33] Yuval Nirkin, Lior Wolf, and Tal Hassner. Hyperseg: Patchwise hypernetwork for real-time semantic segmentation. In *Proceedings of the IEEE/CVF Conference on Computer Vision and Pattern Recognition*, pages 4061–4070, 2021. 7, 8
- [34] Marin Orsic, Ivan Kreso, Petra Bevandic, and Sinisa Segvic. In defense of pre-trained imagenet architectures for real-time semantic segmentation of road-driving images. In Proceedings of the IEEE/CVF Conference on Computer Vision and Pattern Recognition, pages 12607–12616, 2019. 3, 4, 5, 6, 8
- [35] Adam Paszke, Abhishek Chaurasia, Sangpil Kim, and Eugenio Culurciello. Enet: A deep neural network architecture for real-time semantic segmentation. arXiv preprint arXiv:1606.02147, 2016. 2
- [36] Juncai Peng, Yi Liu, Shiyu Tang, Yuying Hao, Lutao Chu, Guowei Chen, Zewu Wu, Zeyu Chen, Zhiliang Yu, Yuning Du, et al. Pp-liteseg: A superior real-time semantic segmentation model. arXiv preprint arXiv:2204.02681, 2022. 7, 8
- [37] Rudra PK Poudel, Ujwal Bonde, Stephan Liwicki, and Christopher Zach. Contextnet: Exploring context and detail for semantic segmentation in real-time. *arXiv preprint arXiv:1805.04554*, 2018. 2, 3
- [38] Rudra PK Poudel, Stephan Liwicki, and Roberto Cipolla. Fastscnn: Fast semantic segmentation network. arXiv preprint arXiv:1902.04502, 2019. 2, 3
- [39] Olaf Ronneberger, Philipp Fischer, and Thomas Brox. U-net: Convolutional networks for biomedical image segmentation. In *International Conference on Medical image computing and computer-assisted intervention*, pages 234–241. Springer, 2015. 1, 2
- [40] Olga Russakovsky, Jia Deng, Hao Su, Jonathan Krause, Sanjeev Satheesh, Sean Ma, Zhiheng Huang, Andrej Karpathy,

Aditya Khosla, Michael Bernstein, et al. Imagenet large scale visual recognition challenge. *International journal of computer vision*, 115(3):211–252, 2015. 6

- [41] Mark Sandler, Andrew Howard, Menglong Zhu, Andrey Zhmoginov, and Liang-Chieh Chen. Mobilenetv2: Inverted residuals and linear bottlenecks. In *Proceedings of the IEEE conference on computer vision and pattern recognition*, pages 4510–4520, 2018. 2
- [42] Abhinav Shrivastava, Abhinav Gupta, and Ross Girshick. Training region-based object detectors with online hard example mining. In *Proceedings of the IEEE conference on computer vision and pattern recognition*, pages 761–769, 2016.
  7
- [43] Alexey A Shvets, Alexander Rakhlin, Alexandr A Kalinin, and Vladimir I Iglovikov. Automatic instrument segmentation in robot-assisted surgery using deep learning. In 2018 17th IEEE International Conference on Machine Learning and Applications (ICMLA), pages 624–628. IEEE, 2018. 2
- [44] Haiyang Si, Zhiqiang Zhang, Feifan Lv, Gang Yu, and Feng Lu. Real-time semantic segmentation via multiply spatial fusion network. *arXiv preprint arXiv:1911.07217*, 2019. 6, 7, 8
- [45] Towaki Takikawa, David Acuna, Varun Jampani, and Sanja Fidler. Gated-scnn: Gated shape cnns for semantic segmentation. In *Proceedings of the IEEE/CVF international conference on computer vision*, pages 5229–5238, 2019. 4
- [46] Ashish Vaswani, Noam Shazeer, Niki Parmar, Jakob Uszkoreit, Llion Jones, Aidan N Gomez, Łukasz Kaiser, and Illia Polosukhin. Attention is all you need. *Advances in neural information processing systems*, 30, 2017. 2, 5
- [47] Jingdong Wang, Ke Sun, Tianheng Cheng, Borui Jiang, Chaorui Deng, Yang Zhao, Dong Liu, Yadong Mu, Mingkui Tan, Xinggang Wang, et al. Deep high-resolution representation learning for visual recognition. *IEEE transactions on pattern analysis and machine intelligence*, 43(10):3349–3364, 2020. 1, 2, 4
- [48] Xiaolong Wang, Ross Girshick, Abhinav Gupta, and Kaiming He. Non-local neural networks. In *Proceedings of the IEEE* conference on computer vision and pattern recognition, pages 7794–7803, 2018. 2
- [49] Jiacong Xu and Shankar P Bhattacharyya. A pid controller architecture inspired enhancement to the pso algorithm. In *Future of Information and Communication Conference*, pages 587–603. Springer, 2022. 1
- [50] Changqian Yu, Changxin Gao, Jingbo Wang, Gang Yu, Chunhua Shen, and Nong Sang. Bisenet v2: Bilateral network with guided aggregation for real-time semantic segmentation. *International Journal of Computer Vision*, 129(11):3051–3068, 2021. 2, 3, 4, 6, 7, 8
- [51] Changqian Yu, Jingbo Wang, Chao Peng, Changxin Gao, Gang Yu, and Nong Sang. Bisenet: Bilateral segmentation network for real-time semantic segmentation. In *Proceedings of the European conference on computer vision (ECCV)*, pages 325–341, 2018. 2, 3, 6, 8
- [52] Fisher Yu and Vladlen Koltun. Multi-scale context aggregation by dilated convolutions. *arXiv preprint arXiv:1511.07122*, 2015. 2

- [53] Xiaohui Yuan, Jianfang Shi, and Lichuan Gu. A review of deep learning methods for semantic segmentation of remote sensing imagery. *Expert Systems with Applications*, 169:114417, 2021. 1
- [54] Yuhui Yuan, Xilin Chen, and Jingdong Wang. Objectcontextual representations for semantic segmentation. In *European conference on computer vision*, pages 173–190. Springer, 2020. 2
- [55] Xiangyu Zhang, Xinyu Zhou, Mengxiao Lin, and Jian Sun. Shufflenet: An extremely efficient convolutional neural network for mobile devices. In *Proceedings of the IEEE conference on computer vision and pattern recognition*, pages 6848–6856, 2018. 3
- [56] Hengshuang Zhao, Xiaojuan Qi, Xiaoyong Shen, Jianping Shi, and Jiaya Jia. Icnet for real-time semantic segmentation on high-resolution images. In *Proceedings of the European conference on computer vision (ECCV)*, pages 405–420, 2018. 2, 8
- [57] Hengshuang Zhao, Jianping Shi, Xiaojuan Qi, Xiaogang Wang, and Jiaya Jia. Pyramid scene parsing network. In Proceedings of the IEEE conference on computer vision and pattern recognition, pages 2881–2890, 2017. 1, 2, 5
- [58] Sixiao Zheng, Jiachen Lu, Hengshuang Zhao, Xiatian Zhu, Zekun Luo, Yabiao Wang, Yanwei Fu, Jianfeng Feng, Tao Xiang, Philip HS Torr, et al. Rethinking semantic segmentation from a sequence-to-sequence perspective with transformers. In *Proceedings of the IEEE/CVF conference on computer* vision and pattern recognition, pages 6881–6890, 2021. 1