# FETA: Fairness Enforced Verifying, Training, and Predicting Algorithms for Neural Networks

Kiarash Mohammadi<sup>12</sup> Aishwarya Sivaraman<sup>3</sup> Golnoosh Farnadi<sup>124</sup>

#### Abstract

Algorithmic decision-making driven by neural networks has become very prominent in applications that directly affect people's quality of life. In this paper, we study the problem of verifying, training and guaranteeing individual fairness of neural network models. A popular approach for enforcing fairness is to translate a fairness notion into constraints over the parameters of the model. However, such a translation does not always guarantee fair predictions of the trained neural network model. To address this challenge, we develop a counterexample-guided post-processing technique to provably enforce fairness constraints at prediction time. Contrary to prior work that enforces fairness only on points around test or train data, we are able to enforce and guarantee fairness on all points in the input domain. Additionally, we propose an in-processing technique to use fairness as an inductive bias by iteratively incorporating fairness counterexamples in the learning process. We have implemented these techniques in a tool called FETA. Empirical evaluation on real-world datasets indicates that FETA is not only able to guarantee fairness on-the-fly at prediction time but also is able to train accurate models exhibiting a much higher degree of individual fairness.

#### 1. Introduction

Deep neural networks are increasingly used to make sensitive decisions, including financial decisions such as loan approval (Hardt et al., 2016), recidivism risk assessments (Julia Angwin & Kirchner, 2016), salary prediction (BBC, 2018), etc. In these settings, for ethical, and legal reasons, it is of utmost importance that decisions are fair. For example, all else being equal, one would expect two individuals of a different gender to receive the same hiring decision. However, prior studies have shown that models trained on data are prone to bias on the basis of sensitive attributes such as race, gender, age, etc. (Larson et al., 2016; Buolamwini & Gebru, 2018) It has been shown that even if sensitive features such as race and gender are withheld from the model, the model can still be unfair as it is often possible to reconstruct sensitive features that are encoded in data internally. Guaranteeing fairness not only helps organizations to address laws against discrimination but also helps users to better trust and understand the learned model (Bastani et al., 2019).

Training neural network models such that fairness properties hold in their prediction is not always straightforward or possible. Existing approaches to the problem, either identify the absence of unfair predictions using verification (John et al., 2020; Urban et al., 2020) or guarantee fairness only for points during the training phase by constrained optimization techniques (Choi et al., 2020) or add fairness regularizers to the loss function (Kamishima et al., 2011). Other works which focus on test data points, provide fair models by using robustness techniques (Ruoss et al., 2020; Yurochkin et al., 2019). While these techniques are successful in mitigating discrimination, they fail to provide global fairness guarantees for all points in the input domain at the prediction time. Over the past years, multiple definitions of fairness have been introduced. It is believed that none of these definitions dominates the others, and each of them is suitable for different settings. Recent works on fairness consider group-based notions of fairness (Grari et al., 2020; Zafar et al., 2017), e.g., demographic parity (Dwork et al., 2012) or equalized odds (Hardt et al., 2016), that indicate that two populations of individuals should be treated equally on average. Despite their prevalence, group fairness notions are generally hard to formally guarantee fairness for all input points (Kearns et al., 2018; Ruoss et al., 2020). Further, an algorithm that satisfies group fairness could be blatantly unfair from the point of view of individual users (Dwork et al., 2012). In this paper, we focus on individual fairness (Dwork et al., 2012) which states that the distance between the outcome for two individuals should be bounded according to the degree of their similarity.

**Our approach.** This paper develops techniques to detect, incorporate and guarantee *individual* fairness constraints for all points in the input space to a standard ReLU neural network without imposing further restrictions on the hy-

<sup>&</sup>lt;sup>\*</sup>Equal contribution <sup>1</sup>Mila <sup>2</sup>Université de Montréal <sup>3</sup>University of California, Los Angeles <sup>4</sup>HEC Montréal. Correspondence to: Kiarash Mohammadi <kiarash.mohammadi@mila.quebec>.

Under Review - Do not distribute.

pothesis space. These techniques leverage recent work that employs automated theorem provers to formally verify the properties of neural networks. We focus on the individual fairness notion introduced by (Galhotra et al., 2017). This notion says that a model is fair if, the decision of the model is the same for any two individuals with various combinations of sensitive attributes when nonsensitive attributes are fixed. To guarantee fairness, we present a counterexampleguided algorithm that detects and provably guarantees fairness at prediction time, given an arbitrary ReLU neural network. For any given model, our post-processing approach works by computing a majority decision for a group of individuals who share nonsensitive attributes on-the-fly via verification counterexamples. Furthermore, we propose a novel counterexample-guided algorithm to incorporate fairness during training. We identify individual fairness counterexamples on the training data, inducing additional supervision for training the network, and perform this process iteratively. We have implemented our algorithms in a tool called "Fairness Enforced Verifying, Training, and Predicting Algorithm" (FETA). Empirical evaluations on real-world benchmark datasets demonstrate the effectiveness of our solutions to train fair and accurate models, while provably guaranteeing fairness at the prediction time. Empirically, the two algorithms, when used in conjunction, enable better generalization while guaranteeing fairness.

**Main contributions.** Our key contributions are: 1) A practical individual fairness verification approach that detects discrimination through counterexamples given an arbitrary ReLU neural network (see Section 4: CE-Fair Verification). 2) A counterexample-guided online algorithm that provably guarantees individual fairness at prediction time (see Section 5: CE-Fair Prediction). 3) A counterexample-guided re-training algorithm that incorporates individual fairness during training (see Section 6: CE-Fair Training). 4) An end-to-end available implementation of our methods in an open-source tool called FETA, together with an extensive evaluation of real-world datasets (see Section 5.1 and Section 6.1).

### 2. Related Work

Our paper is a contribution to the extensive literature on fairness in machine learning. In this section, we will contextualize our work and compare it to existing techniques for mitigating and verifying fairness in machine learning.

**Fairness Mitigation Algorithms.** Methods that seek to introduce fairness into machine learning systems broadly fall into one of three categories: *pre-processing*, *in-processing*, and *post-processing*. In this paper, we propose both inprocessing and post-processing techniques for individual fairness. Unlike prior work, our proposed in-processing technique does not depend on oracles for feedback on violations (Gillen et al., 2018; Jung et al., 2019) and the fair training algorithm uses counterexamples rather than adversarial training (Yurochkin et al., 2019; Yurochkin & Sun, 2020) to enforce fairness. Further, adversarial training is approximate adversary examples, whereas we find exact counterexamples. While other works on post-processing focus on group fairness or other definitions of individual fairness (Hardt et al., 2016; Pleiss et al., 2017; Lohia et al., 2019; Petersen et al., 2021; Agarwal et al., 2018), we propose guaranteed predictions via post-processing using the individual fairness definition from (Galhotra et al., 2017). Post-processing by (Lohia et al., 2019) uses the same definition of individual fairness, but they support only a single binary sensitive attribute, while we can handle multiple binary/continuous sensitive attributes. Further, their approach learns a new ML model to be used in post-processing and does not provide formal guarantees of fair predictions for all points in the domain.

Verifying machine learning systems and Adversarial Learning. Prior work on machine learning verification can be classified into (i) verification using satisfiability modulo theory (SMT) or mixed-integer linear programming (MILP) (Katz et al., 2017; Tjeng et al., 2017), and (ii) verification using convex relaxations (Singh et al., 2019; Dvijotham et al., 2018). Our proposed approach uses the MILP encoding from prior work (Mohammadi et al., 2021) to build a practical individual fairness verification approach. Further, prior works on fairness verification have been proposed in the context of probabilistic programs (Albarghouthi et al., 2017; Bastani et al., 2019) or linear kernels (John et al., 2020). Recent works propose adversarially robust algorithms which can be divided into empirical (Kurakin et al., 2016; Madry et al., 2017) and certified defenses (Wong & Kolter, 2018; Sinha et al., 2018; Raghunathan et al., 2018; Hein & Andriushchenko, 2017). Specifically (Xu et al., 2021; Nanda et al., 2021; Yurochkin & Sun, 2020) propose adversarial training-based algorithms for fairness. We are closely related to these works, in that we carry out adversarial training using counterexamples. However, we differ in two ways. First, to the best of our knowledge, there is no related work in the adversarial robustness literature for ensuring individual fairness using the definition from (Galhotra et al., 2017). Second, related work in adversarial training only ensures correctness in the neighbourhood of a training point, while we globally search for a counterexample and are able to discover long-range fairness violations.

#### 3. Preliminaries

We begin by introducing some common notations. Let  $\mathcal{X}$  be the input space consisting of d features where  $\mathcal{X} \equiv N \times S$ and S denotes protected or sensitive features, and N denotes remaining input features, and suppose that it is a compact finite subset  $\mathcal{X} = [L, U]^d$  of  $N \in \mathbb{R}^k$  and  $S \in \mathbb{N}^{d-k}$ . Let  $\mathcal{Y} \in \{0, 1\}$  be the output space. We consider a supervised binary classification task, where  $f_{\theta} : \mathcal{X} \to [0, 1]$ outputs a probability distribution over classes,  $\theta$  denotes the parameters and the classifier  $g_{\theta} : f_{\theta}(\mathcal{X}) \to \mathcal{Y}$  is defined as  $g_{\theta} := \mathbb{1}(f_{\theta}(\mathbf{x}) \geq \Delta)$  where  $\Delta$  is some classification threshold and it assigns an input to a category identified by numeric code  $\mathcal{Y}$ . Let  $D = \{(x_1, y_1), \dots, (x_M, y_M)\}$ be the training dataset containing M samples with  $x_m$  and  $y_m$  respectively denoting the *m*th individual and the corresponding output. The most commonly used *Binary Cross Entropy (BCE)* loss for this task is:

$$L_{BCE}(f_{\theta}) = -\frac{1}{M} \sum_{i=1}^{M} y_i \log(f_{\theta}(\boldsymbol{x}_i)) + (1 - y_i) \log(1 - f_{\theta}(\boldsymbol{x}_i))$$
<sup>(1)</sup>

where the goal is to find the best  $\theta$  that minimizes  $L_{BCE}$  across the data-generation distribution rather than just over the finite D.

Our goal will be to verify, guarantee and train an *individually fair* model in some sensitive input features. We refer to the *Causal Discrimination* definition, a notion of individual fairness proposed by (Galhotra et al., 2017).

**Definition 3.1.** (Causal Discrimination) Assume a function  $g_{\theta} : f_{\theta}(\mathcal{X}) \to \mathcal{Y}$ , such that  $\mathcal{X}[1 \dots k] \in N$  and  $\mathcal{X}[k + 1 \dots d] \in S$ . We define  $g_{\theta}$  to be *individually fair* in sensitive features S iff for any two points  $x, x' \in \mathcal{X}$  where  $x[i] = x'[i], \forall i \in \{1 \dots k\}$ , we have that  $g_{\theta}(x) = g_{\theta}(x')$ .

In Neural Networks (NN), various nonlinear activation functions have been introduced. Among those, ReLU has been used widely and generalized well (Glorot et al., 2011; Xu et al., 2016; dos Santos et al., 2019), particularly in the context of verification (Katz et al., 2017; Huang et al., 2017) and robustness. Hence, we will assume  $f_{\theta}$  is a ReLU neural network. Formal properties of neural networks are often verified by encoding the semantics of neural networks  $(f_{\theta})$ as logical constraints. While several approaches to encoding neural networks for verification have been studied (Liu et al., 2019; Bunel et al., 2018); we use the encoding and optimization approach similar to (Mohammadi et al., 2021) that propose significantly faster techniques for our use-case than the ones relying on Satisfiability Modulo Theories. This is crucial to our goal of guaranteeing fairness at prediction time.

**Definition 3.2.** (MILP Encoding of Neural Networks) Let  $f_{\theta}$  be an *n*-layer fully-connected ReLU neural network with a single output where  $\theta = (W, B)$  and  $W_i$  and  $b_i$  respectively denoting weights and bias of *i*th layer. The width of each layer is represented by  $t_i$ , the values of neurons before applying ReLU are represented by vector  $z_i$ ,  $\forall i \in \{0...n\}$  ( $z_0$  being the input), and their values after ReLU by  $\hat{z}_i$ ,  $\forall i \in \{1...n\}$ , (Tjeng & Tedrake, 2017) proposes the following MILP encoding,  $\forall i \in \{1...n\}$ :

$$\boldsymbol{z}_i = \boldsymbol{W}_i \hat{\boldsymbol{z}}_{i-1} + \boldsymbol{b}_i \tag{2a}$$

$$\begin{aligned} \boldsymbol{\delta}_i \in \{0,1\}^{t_i}, \quad \hat{\boldsymbol{z}}_i \geqslant 0, \quad \hat{\boldsymbol{z}}_i \leqslant \boldsymbol{u}_i \cdot \boldsymbol{\delta}_i, \\ \hat{\boldsymbol{z}}_i \geqslant \boldsymbol{z}_i, \quad \hat{\boldsymbol{z}}_i \leqslant \boldsymbol{z}_i - \boldsymbol{l}_i \cdot (1 - \boldsymbol{\delta}_i) \end{aligned}$$
(2b)

Equation (2a) encodes the linear relationship, while Equation (2b) encodes the ReLU activation function, i.e.,  $\hat{z} =$ 

 $ReLU(z) = \max(0, z)$ .  $\delta_i$  is a vector of binary variables representing the state of each ReLU as *non-active* or *active*. This encoding relies on bounds on the values of neurons,  $l_i, u_i$ . These bounds are computed using a linear approximation of the network proposed by (Ehlers, 2017), given the bounds on input  $l_0 = L, u_0 = U$ . Moreover, in this work, we assume both continuous and discrete domains over the input variables, hence the *mixed-integer linear program* (MILP).

Formal properties of functions are often characterized in terms of their counterexamples, e.g., (Solar-Lezama et al., 2006; Clarke et al., 2000; Sivaraman et al., 2020). The techniques proposed in this paper will be centred around using counterexamples to the fairness specification. Counterexample-guided algorithms rely on the ability to *find* counterexamples, which require that both the counterexample specification and the object of interest ( $f_{\theta}$ ) to be encoded in a language amenable to automated reasoning. Definition 3.2 provides such an encoding for  $f_{\theta}$ . In the next section, we show how to add fairness constraints per Definition 3.1, to identify counterexamples.

#### 4. CE-Fair Verification

In 2019, Apple launched a credit card application that was accused of gender bias (BBC, 2019). The scandal went viral when a couple who shared all of their bank accounts, assets, and credit cards, received different credit limits while only their gender was different in their applications. Inspired by this real-world example, in this section, we propose an approach that focuses on auditing and verifying a trained neural network model to detect such discriminatory outcomes. We envision scenarios where the classifier is a proprietary model, belonging e.g. to a company or a bank, and an external party wants to inspect the model to ensure that it is operating fairly. We introduce *Counterexample-guided fair* (CE-FAIR) *verification* that can identify these fairness violations.

**Definition 4.1.** (CE-FAIR Verification) Consider example  $x \in \mathcal{X}$ , function  $f_{\theta} : \mathcal{X} \to [0, 1]$  and sensitive features S and non-sensitive features N. Then a *fairness* counterexample for example x, function  $f_{\theta}$ , and S is x' such that (i)  $\boldsymbol{x}[i] = \boldsymbol{x}'[i], \forall i \in \{1 \dots k\} \in N$ , and (ii)  $g_{\theta}(\boldsymbol{x}) \neq g_{\theta}(\boldsymbol{x}')$ . We then define the CE-FAIR verification function v for sensitive feature set S that takes as input a function  $f_{\theta} : \mathcal{X} \to [0, 1]$  and  $x \in \mathcal{X}$  as follows:

$$v(f_{\theta}, x) = \begin{cases} x' & \text{where } x' \text{ is the fairness counterexample} \\ \phi & \text{if no fairness counterexample exists} \end{cases}$$

CE-FAIR verification function  $v(f_{\theta}, x)$  can find counterexample x' by solving the optimization problem in which the two kinds of constraints defined in Equation 4.1 are added to the MILP encoding from Equation 2. The feasible set of this optimization problem is explored using an optimizer backend and if there exists a solution satisfying these constraints, we will have a fairness counterexample. Formally, the following constraints will be added to the MILP formulated in Equations 2a, 2b to encode fairness counterexamples:

$$\boldsymbol{z}_0[i] = \boldsymbol{x}[i], \; \forall i \in \{1 \dots k\} \tag{3a}$$

$$\mathbb{1}(z_n \ge \Delta) = 1 - g_\theta(\boldsymbol{x}) \tag{3b}$$

where  $z_0[i]$  is the variable associated with the *i*-th neuron in layer 0 (input layer). Concretely, this fairness verification approach searches for a counterexample with the same nonsensitive features as x and any assignments to sensitive features ( $z_{0,i}$  where  $i \in \{k + 1 \dots d\}$ ), constraining the output of the model to be opposite to  $g_{\theta}(x)$ . Here we only search for a counterexample violating fairness as a constraint by adding the following as an objective to the MILP:

$$|z_n - f_\theta(\boldsymbol{x})| \tag{4}$$

However, we can also search for the counterexample with maximum violation (see Definition 6.1). While CE-FAIR verification is sufficient to audit and verify a trained model to identify counterexamples as per Definition 3.1, in the case where there are counterexamples –which is often the case– it is not clear how to *guarantee* fairness, or how to enforce it during training. The next two sections present the counterexample-guided algorithms that address these challenges.

#### 5. CE-Fair Prediction

For ethical or legal reasons, a company may want to ensure that their model outcome is the same for all individuals irrespective of their sensitive attributes. Further, they may want to ensure fair predictions using techniques that do not require modifying and re-training the model under study. Such requirements can be due to the utilization of outsourced models without having any access to the original training data or having limited resources to re-train the model. In this section, we leverage our counterexample-guided verification approach to provably guarantee individual fairness at prediction time without any requirements to re-train the model. We propose an *online* technique that leverages counterexamples to Definition 3.1 to construct fair predictions on-the-fly at prediction time.

A naive approach to guarantee fair predictions would be to return the same output for all individuals, e.g., the most frequent label in the training set. While this satisfies individual fairness, it leads to poor model performance (see Table 1 in Section 5.1). However, this gives us intuition to return the majority decision for a group of individuals who share nonsensitive attributes. We define CE-FAIR prediction that produces individually fair output for a given input x and  $f_{\theta}$ as:

**Definition 5.1.** (CE-FAIR Prediction) For an example  $x \in \mathcal{X}$ , function  $f_{\theta} : \mathcal{X} \to [0, 1]$ , we define a post-processing CE-FAIR Prediction function h such that:

$$h\left(f_{\theta}(\boldsymbol{x})\right) = \mathbb{1}\left(\left(\sum_{\boldsymbol{x}'\in A(\boldsymbol{x})} g_{\theta}(\boldsymbol{x}') - \mathbb{1}\left(g_{\theta}(\boldsymbol{x}') = 0\right)\right) \ge 0\right)$$
(5)

where:

$$A(\boldsymbol{x}) := \{X \mid X[1] = \boldsymbol{x}[1], \dots, X[k] = \boldsymbol{x}[k], \\ X[k+1] = a_{k+1}, \dots, X[d] = a_d; \\ \forall a_{k+1}, \dots, a_d \in [L'_{k+1,\dots,d}, U'_{k+1,\dots,d}]^{d-k}\}$$
(6)

Basically, this is contrasting the 0 and 1 outputs of  $g_{\theta}$  in the space of sensitive features; the counter increments when  $g_{\theta}(\mathbf{x}')$  is 1 and decrements otherwise.

**Theorem 5.2.** For any function  $f_{\theta}$  and for any input  $x \in \mathcal{X}$  with S as sensitive features,  $h(f_{\theta}(x))$  is individually fair in S.

*Proof.* The proof is trivial: h outputs the same decision for all points within the group of all assignments to the sensitive attributes given fixed nonsensitive attributes of x, thus, no fairness counterexample exists.

So far we have established a way to guarantee fair predictions for all input points based on the majority decision captured in function h. To identify the majority decision, the simple approach is to enumerate all possible assignments of sensitive attributes. Concretely, given a test point x, we could traverse all possible assignments to the sensitive features, counting the frequency of each label. The computational complexity of this approach grows with the size of sensitive attributes and the domain size of each sensitive attribute. This approach, however, is not practical and increases prediction time significantly (See Appendix). This motivates the next approach in which we compute hand identify the majority decision by leveraging our MILP framework to find counterexamples.

**Definition 5.3.** (CE-FAIR Counting) All counterexamples of a test sample x (i.e., S) can be determined in an iterative way by adding the following constraints to the verification problem in Definition 4.1 and solve in iteration K + 1 as:

$$x' = v(f_{\theta}, x) \tag{7a}$$

$$\sum_{i=1}^{a} \left( \sum_{s \in \mathcal{S}: x_s'^k[i]=0} x'[i] + \sum_{s \in \mathcal{S}: x_s'^k[i]=1} (1 - x'[i]) \right) \ge 1$$
(7b)

$$k = 1, \dots, K \tag{7c}$$

where S is a set of all counterexamples of x and  $xr_s^k$  is a counterexample of x which is included in the set S from the previous iteration k. To satisfy Constraints 7c, the solution must differ in at least one entry for each  $xr^k$ . Once Problem 7 becomes infeasible, then all counterexamples have been determined. Since there is a finite number of feasible assignments (e.g., Equation 6), this iterative method will stop in a finite time.

The lazy constraints generation approach defined in Definition 5.3 can be implemented more efficiently by using the optimization backend (Gurobi Optimization, 2020). Hence, instead of iteratively finding counterexamples, we explore

Algorithm 1 Counterexample-guided Counting to Guarar	1-
tee Fair Predictions	

**Input:**  $f_{\theta}, \boldsymbol{x}$  **Output:** CE-Fair Prediction:  $h(f_{\theta}(\boldsymbol{x})) \in \{0, 1\}$   $\phi_N \leftarrow \text{ModelMIPEncoding}(f_{\theta})$  {Constraints in Equation 2}  $\phi_{CE} \leftarrow \text{FairCEEncoding}(\phi_N, \boldsymbol{x}, f_{\theta}(\boldsymbol{x}))$  {Constraints in Equation 3}  $\mathcal{S} \leftarrow \text{FairCECounting}(\phi_N, \phi_{CE})$  {Constraints in Equation 7} **if**  $|\mathcal{S}| < \left\lceil \frac{|A(\boldsymbol{x})|}{2} \right\rceil$  **then return**  $g_{\theta}(\boldsymbol{x})$  **else return**  $1 - g_{\theta}(\boldsymbol{x})$ **end if** 

the MILP search tree in pursuit of  $\left|\frac{|A(x)|}{2}\right|$  counterexamples (rather than only one) where their labels are opposite to  $g_{\theta}(x)$ . If that many solutions are found, then the majority decision for the group of assignments specified by x is opposite to  $g_{\theta}(x)$ , otherwise, the prediction remains unchanged. The general scheme of *CE-Fair Counting* approach is shown in Algorithm 1. The algorithm takes as an input  $f_{\theta}$ , as well as a sample x. In line 3, the MILP encoding of  $f_{\theta}$  is obtained as per Equation 2 and constraints from Equation 3 specifying a counterexample for x are obtained in the following line. In line 5, the MILP search tree is explored to find counterexamples; if it finds less than  $\left\lceil \frac{|A(x)|}{2} \right\rceil$ , the final prediction does not change, otherwise, it flips (lines 6-9).

#### 5.1. Empirical Evaluation of CE-Fair Prediction

This section shows the effectiveness of CE-FAIR prediction approach through empirical evaluations on three widely known real-world benchmark datasets: German (Hofmann)  $(S \in \{\text{age, sex/marital status, foreign worker}\})$ , IPUMS Adult (Ding et al., 2021) $(S \in \{\text{age, marital status, race, na$  $tive country, sex})$ , and Law School (Wightman, 1998) $(S \in \{\text{race, gender}\})$ ). We conduct grid-search to identify the best parameters. Experiments are implemented in Python using Pytorch (Paszke et al., 2019). All experiments were run on a machine with 10 GiB RAM and a 2.1GHz Intel Xeon processor. We use Gurobi-9.5.1<sup>1</sup> as our backend solver to generate counterexamples. We make all code, datasets, and preprocessing pipelines publicly available. We provide a more detailed overview of the datasets, experiment setup, model architectures, and hyperparameters in the Appendix.

**Q1:** Does a deep neural network trained on data obey individual fairness? To quantify the degree of *unfairness* in the initial model trained on data, we introduce, Counterexample Rate (CE RATE), which computes how many test samples have counterexamples as per Definition 4.1. As shown in Figure 1, the degree of fairness violation based on these metrics is high for all our datasets, motivating the need for *guaranteed* fair predictions. The percentage of data points that have counterexample can be as high as 89% for

IPUMS ADULT dataset.

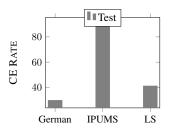


Figure 1: Empirically, the best learned NN model is not fair. The figure presents the CE Rate for German, IPUMS Adult (IPUMS), and Law School (LS).

Q2: What is the effect of guaranteed fair predictions on performance and overall model fairness? In this experiment, we compare the accuracy of the best baseline model (NN<sub>b</sub>) with CE-FAIR predictions on test data. Further, to quantify the effect of fair predictions on model fairness, we introduce *flip rate* which computes the number of samples in test data where the prediction of the model was modified to satisfy individual fairness. Table 1 demonstrates that you can use CE-FAIR predictions to guarantee fairness with accuracy loss up to 8%. This can be explained as follows: since the flip rate of the best-trained model (NNb) is high, it is expected that the drop in accuracy has a relation with the model flip rate, as seen with GERMAN with the lowest flip rate and smallest decrease in accuracy. Further, we compare our approach against a naive majority-based baseline which is a constant predictor that returns the most frequent label. We observe that, on average, CE-FAIR predictions perform 8% better than the majority baseline. In Section 6, we propose a counterexample-guided re-training approach to reduce the performance drop while improving fairness metrics.

Table 1: The effect of guaranteed fair predictions on performance and model fairness – 5-fold CV results

Dataset	NNb		NN <sub>b</sub> Majority Baseline		CE-Fair Prediction	
	Accuracy	Flip Rate	Accuracy	Flip Rate	Accuracy	Flip Rate
German	$76.70 \pm 2.78$	$8.90 \pm 0.73$	$70.00 \pm 1.78$	$0.0 \pm 0.0$	$74.20 \pm 3.50$	$0.0 \pm 0.0$
IPUMS Adult	$81.57 \pm 0.47$	$24.39 \pm 1.52$	$54.61 \pm 0.55$	$0.0 \pm 0.0$	$73.23 \pm 0.93$	$0.0 \pm 0.0$
Law School	$82.72\pm0.19$	$17.53 \pm 0.59$	$72.98 \pm 0.50$	$0.0 \pm 0.0$	$74.36 \pm 1.95$	$0.0 \pm 0.0$

Q3: How does CE-FAIR prediction affect inference time? Figure 2 plots the ratio of inference time of  $NN_b$ and CE-FAIR predictions for test data on all datasets. We observe that the increase in inference time is proportional to the model flip rate (see Table 1). It also highly depends on the dimension of the sensitive features as seen with IPUMS ADULT. This is expected since a larger flip rate means more samples are unfair and therefore more calls to the verification engine. Of course, when violating fairness leads to ethical or legal problems, the question is not whether we can afford fairness enforcement, but whether it is correct to use machine learning at all. In this context, the computational price of enforcing fairness, even if it ends up being significant, is entirely warranted.

<sup>&</sup>lt;sup>1</sup>https://www.gurobi.com

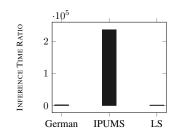


Figure 2: Ratio of Inference time increases when using CE-Fair predictions to guarantee fairness.

#### 6. CE-Fair Training

In this section, we propose an algorithm for learning fair neural networks with counterexamples. While in the previous section, we guaranteed fair predictions as a *post-processing* approach, in this section, we propose an *in-processing* approach that drops the guaranteed fairness requirement in exchange for a relatively fair model with efficient inference. Our learning algorithm is orthogonal to the prediction technique of the previous section and both approaches can be combined to acquire guaranteed fairness with boosted performance and more efficient inference time (see evaluation results in Section 6.1).

To define our learning paradigm, we first define a specific variation of the verification function defined in Definition 4.1 called  $v_{max}(f_{\theta}, x)$ . The CE-FAIR verification function can produce a counterexample given an arbitrary sample. To make sure that the counterexamples are representative and not out-of-distribution examples for training, we generate counterexamples relative to each training point. Moreover, to make sure that the counterexamples are effective in reducing the degree of fairness violation, we instead appeal to Definition 6.1 to generate counterexamples with maximal violation relative to each training point.

**Definition 6.1.** (Maximum Violation CE-FAIR Verification) Given a data point  $\boldsymbol{x}$  and  $f_{\theta} : \mathcal{X} \to [0, 1]$ , we find the maximum violation counterexample  $\boldsymbol{x}'_{max}$  using  $v_{max}(f_{\theta}, \boldsymbol{x})$  defined as:

$$\underset{\boldsymbol{x}'}{\arg\max} |f_{\theta}(\boldsymbol{x}') - f_{\theta}(\boldsymbol{x})| \quad s.t. \quad x' = v(f_{\theta}, \boldsymbol{x})$$
(8)

Suppose a sample data point x, is a young single Asian female applicant with a negative decision on her loan application in the training set. Using  $v_{max}(f_{\theta}, x)$ , we are able to find a counterfactual applicant x' with a different combination of sensitive attributes, e.g., an old married American man with the same credit history who can potentially receive a positive decision from the model with the highest level of violation compared to the sample data x. Next, we show how we use such counterfactual examples, i.e., counterexamples, to train a fair model.

Definition 6.2. (CE-FAIR Training) The loss function for

counterexample-guided training can be written as:

$$L_{CE-Fair}(f_{\theta}) = \underbrace{L_{BCE}(f_{\theta})}_{\text{Classification loss}} + \underbrace{\sum_{i=1}^{M} y_i \log(f_{\theta}(v_{max}(f_{\theta}, \boldsymbol{x}_i))) + (1 - y_i) \log(1 - f_{\theta}(v_{max}(f_{\theta}, \boldsymbol{x}_i))))}_{\text{Fairness Counterexample-guided loss}}$$
(9)

where  $L_{BCE}$  is the classification loss defined in Equation 1 and M denotes samples in the training dataset. Note that  $v_{max}(f_{\theta}, x_i)$  is obtained for each datapoint  $x_i$  by solving a MILP program with an objective that is defined in Equation 4 and all the constraints in Equations 2 and 3.

Algorithm 2 summarizes the counterexample-guided training. Note that our CE-Fair training incorporates data augmentation through counterexamples which can cause drift in the model quality. Our approach guards against this by recomputing counterexamples for each batch at every epoch (i.e., lines 7-9). This ensures that: i) an incorrect old counterexample does not burden the learning, and ii) learning incorporates multiple counterexamples from the training set at a time and so is less sensitive to any particular one. There are different heuristics that one could adopt to use counterexamples and encourage the learned function to become fairer. In Line 11, we allow the user to keep all the original samples in the batch (aka, full batch) to preserve accuracy. Contrary to this, we can only keep the original samples for which we have found a counterexample (aka, CE batch). The latter is effective in reducing discrimination, specifically when the counterexample-guided training is initiated with an optimal  $f_{\theta}$ . This introduces a tradeoff as to what portion of the original samples to keep. In our empirical evaluation, we only evaluate based on *full batch* and *CE batch* for simplification.

**Practical Considerations.** We highlight the fact that the search for counterexamples is an expensive process and the run time grows with the size of the D, the number of epochs e, and the dimensionality of sensitive features. To make our approach scalable, we introduce a hyperparameter  $\rho$  that indicates what portion of the dataset we are taking. In Section 6.1, we show that even a small value of  $\rho$ , as small as 1%, is effective to fine-tune the model to become fairer in only a few epochs.

**Multi-objective Model Selection.** In fairness-enforced retraining, we are concerned with accuracy and unfairness at the same time. We thus opt for choosing a *Pareto frontier* by selecting the epoch whose accuracy and unfairness, when seen as a point in the 2D space, have the minimum  $\ell_2$ distance to the point corresponding to maximum accuracy and minimum unfairness.

**FETA Extension.** Extending CE-FAIR prediction and training to multi-class classification (one-vs-rest approach) is

FETA: Fairness Enforced Verifying, Training, and Predicting Algorithms for Neural Networks

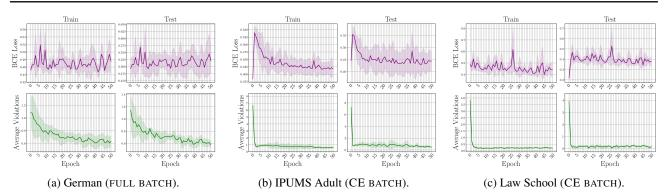


Figure 3: Loss and average violation curves for fairness-enforced training on different datasets. Each curve is the mean over 5 runs and the shaded area represents the std.

Algorithm 2 Counterexample-guided Fairness Enforced Training

Input:  $f_{\theta}$ , D,  $\rho$ **Output**: CE-Fair Fine-tuned model:  $f_{\theta}$ for  $epoch \in \{1 \dots e\}$  do for all  $batch \in \mathtt{shuffled}(D)$  do  $sampled\_batch \leftarrow \texttt{RandomSample}(batch, \rho)$ for all  $(x, y) \in sampled\_batch$  do  $\phi_N \leftarrow ModelMIPEncoding(f_\theta)$  {Constraints in Equation 2}  $\leftarrow$  FairCEEncoding $(\phi_N, oldsymbol{x}, f_{ heta}(oldsymbol{x}))$  {Con- $\phi_{CE}$ straints in Equation 3  $x'_{max} \leftarrow \texttt{FindMaxViolationCE}(\phi_N, \phi_{CE})$  {Objective as in Equation 8} if  $x'_{max}$  exists then  $Append(sampled\_batch, (x'_{max}, y))$ end if end for  $\theta \leftarrow \texttt{OptimizationStep}(f_{\theta}, sampled\_batch)$ end for end for

straightforward. To extend these approaches to regression, e.g., to predict credit limit, we need to modify Equation 3b to encode fairness counterexamples as  $|f_{\theta}(\boldsymbol{x}) - f_{\theta}(\boldsymbol{x}')| > \epsilon$ where  $\epsilon$  is a hyperparameter that needs to be defined based on the context. Also, we need to consider an appropriate loss function, e.g.,  $\ell_2$  loss for regression, to include counterexamples in the training. Note that our neural network MILP encoding is not limited to ReLU and can encode any piece-wise linear activation function.

#### 6.1. Empirical Evaluation of CE-FAIR Training

In this section, we evaluate the learning algorithm both on its own and in conjunction with the prediction technique. We use the same datasets and hardware as in Section 5.1.

Q4: Does our CE-FAIR training algorithm make the original unfair model fairer? In this experiment, we retrain NN<sub>b</sub> model with  $\rho = 100\%, 1\%, 2\%$  for German, IPUMS Adult, and Law School, respectively. We train for 50 epochs and select the best model based on the *Pareto frontier* discussed in Section 6. Figure 3 summarizes the learning curves. We observe that while loss oscillates due to

the fairness-performance tradeoff, the average of maximum violation substantially decreases. The results presented here are chosen among the FULL BATCH and CE BATCH options. CE BATCH decreases average violation almost to its minimum only in the first few epochs. This is because it is focusing only on the counterexamples while FULL BATCH experiences a more smooth curve.

Table 2: The effect of CE-FAIR re-training on fairness metrics – 5-fold CV results

Dataset	Approach	Accuracy	Flip Rate	CE Rate
German	NN <sub>b</sub> CE-Fair Training	$\begin{array}{c} 76.70 \pm 2.78 \\ 75.70 \pm 3.77 \end{array}$	$\begin{array}{c} 8.90 \pm 0.73 \\ 3.40 \pm 0.73 \end{array}$	$\begin{array}{c} 29.80 \pm 2.15 \\ 17.70 \pm 4.67 \end{array}$
IPUMS Adult	NN <sub>b</sub> CE-Fair Training	$\begin{array}{c} 81.57 \pm 0.47 \\ 80.03 \pm 0.57 \end{array}$	$\begin{array}{c} 24.39 \pm 1.52 \\ 2.80 \pm 0.67 \end{array}$	$\begin{array}{c} 89.40 \pm 1.80 \\ 15.34 \pm 2.53 \end{array}$
Law School	NN <sub>b</sub> CE-Fair Training	$\begin{array}{c} 82.72 \pm 0.19 \\ 84.99 \pm 0.28 \end{array}$	$\begin{array}{c} 17.53 \pm 0.59 \\ 5.06 \pm 0.97 \end{array}$	$\begin{array}{c} 41.18 \pm 2.05 \\ 7.64 \pm 0.89 \end{array}$

To quantify if the function is fairer, we compare two fairness metrics FLIP RATE and CE RATE defined in Section 5.1. As shown in Table 2, counterexample-guided retraining leads to better fairness metrics on all datasets by reducing the number of fairness violations. In fact, in the IPUMS Adult dataset, we see the highest decrease of 74% w.r.t. CE RATE. These results indicate the usefulness of CE-FAIR learning to make the original unfair model fairer. Further, the drop in accuracy when enforcing fairness is negligible when compared to the original model; In fact, we observe an increase in accuracy for Law School. While CE-FAIR training significantly reduces fairness violations, it does not guarantee fair predictions for all points in the input domain. This motivates the need for using CE-FAIR predictions in conjunction with the counterexample-guided learning algorithm, to guarantee fair predictions.

Q5: Does counterexample-guided learning improve the quality of the guaranteed prediction model? As shown in Table 3, by additionally enforcing fairness constraints through counterexample-guided re-training, we improve both accuracy and inference time of CE-FAIR predictions. Running CE-FAIR predictions on the re-trained model improves inference runtime significantly on IPUMS Adult which has the largest sensitive feature space. The maximum

Table 3: Comparison of applying CE-FAIR Prediction on  $NN_b$  vs. on the CE-FAIR re-trained model – 5-fold CV results

Dataset	Approach	Accuracy	Inference Time (s)
German	CE-Fair Prediction CE-Fair Training+ CE-Fair Prediction	$\begin{array}{c} 74.20 \pm 3.50 \\ 75.30 \pm 3.65 \end{array}$	$\begin{array}{c} 0.45 \pm 0.06 \\ 0.39 \pm 0.03 \end{array}$
IPUMS Adult	CE-Fair Prediction CE-Fair Training+ CE-Fair Prediction	$\begin{array}{c} 73.23 \pm 0.93 \\ 79.46 \pm 0.71 \end{array}$	$\begin{array}{c} 119.64 \pm 33.45 \\ 10.20 \pm 2.90 \end{array}$
Law School	CE-Fair Prediction CE-Fair Training+ CE-Fair Prediction	$\begin{array}{c} 74.36 \pm 1.95 \\ 84.14 \pm 0.97 \end{array}$	$\begin{array}{c} 0.39 \pm 0.14 \\ 0.30 \pm 0.13 \end{array}$

drop in accuracy compared to  $NN_b$  is only 1.5%. Whereas, running CE-FAIR predictions directly on  $NN_b$  leads to a maximum accuracy loss of 8.3%. Thus, with CE-FAIR training, we get both a fairness guarantee and better runtime and model performance.

# **Q6:** How does FETA perform compared to fairness under unawareness model?

We train a model that is *unaware* of the sensitive features. Such a model would satisfy fairness definition 3.1 as its decision is not prone to changes in the sensitive attributes. We call this model the *blind* model.

Table 4: Accuracy of different fair models compared – 5-fold CV

Dataset	Blind Model	<b>CE-Fair Training + Prediction</b>
German	$70.30 \pm 2.20$	$75.30 \pm 3.65$
IPUMS Adult	$78.90 \pm 0.15$	$79.46 \pm 0.71$
Law School	$74.19 \pm 1.20$	$84.14\pm0.97$

In Table 4, we compare the blind model with the CE-FAIR Training + Prediction models. We train the blind model for the same amount of epochs and the same  $\rho$  (ratio) as CE-FAIR Training for a fair comparison. Note that the blind model is fair by design but similar to CE-FAIR Training, it requires re-training the model. We observe that CE-FAIR Training + Prediction, aka, the FETA pipeline, gives consistently better accuracy, up to 10% better compared to the blind model, while providing similar fairness guarantees.

#### Q7: How does FETA compare against existing work?

The literature on fairness in machine learning contains several well-established notions, particularly group fairness notions like demographic parity, equalized odds, and equal opportunity (Hardt et al., 2016). However, as previously demonstrated (Binns, 2020), it is not straightforward to achieve both group fairness and individual fairness in a single model. To compare our framework with group fairness mitigation techniques, an extension to group fairness notions would be required, but that falls outside the scope of our current work. Table 5 reports the accuracy and CE Rate of FETA compared to a recent method called LCIFR (Ruoss et al., 2020) that mitigates individual fairness using the same fairness definition as ours (i.e., Definition 3.1). To the best of our knowledge, LCIFR is the closest related work to ours that includes the same fairness notion. In LCIFR (Ruoss et al., 2020), the authors propose a fair representation learning approach and adversarial classification to address individual fairness. We fine-tune both methods on all datasets and extend LCIFR to accept multiple sensitive attributes similar to our setting. To gather the results of this section, we extend the sensitive features of LCIFR and use our own train/test split, we also report the empirical results using the original implementation in the Appendix.We set  $\gamma = 1.0$  (their loss balancing factor) for the sake of fair comparison. The results in Table 5 indicate that the accuracy of FETA outperforms LCIFR on German and Law School, and only for IPUMS Adult, LCIFR trains a more accurate model. This finding is noteworthy because *LCIFR* combines both pre-processing and in-processing techniques to enhance performance while our approach focuses on in-processing and post-processing techniques. It is worth saying that our approach guarantees to have no CE rate for all three datasets while LCIFR cannot provide any guarantees, i.e., LCIFR results are empirical and even if they exhibit close to zero unfairness on the test set, it does not imply guaranteed fairness over all the data points in the input space. Also, we use a combination of categorical and continious sensitive features while for *LCIFR* we only use the categorical ones due to their design. Note that using continuous sensitive features results in a larger counterexample space.

Table 5: Comparison of FETA and LCIFR

Dataset	Approach	Accuracy (%)	CE Rate (%)
German	NN <sub>b</sub> LCIFR (Ruoss et al., 2020) FETA(CE-Fair Train. + Pred.)	$\begin{array}{c} 76.70 \pm 2.78 \\ 72.30 \pm 1.43 \\ 75.30 \pm 3.65 \end{array}$	$\begin{array}{c} 29.80 \pm 2.15 \\ 0.20 \pm 0.24 \\ 0.0 \pm 0.0 \end{array}$
IPUMS Adult	NN <sub>b</sub> LCIFR (Ruoss et al., 2020) FETA(CE-Fair Train. + Pred.)	$\begin{array}{c} 81.57 \pm 0.47 \\ 81.52 \pm 0.34 \\ 79.46 \pm 0.71 \end{array}$	$\begin{array}{c} 89.40 \pm 1.80 \\ 0.05 \pm 0.04 \\ 0.0 \pm 0.0 \end{array}$
Law School	NN <sub>b</sub> LCIFR (Ruoss et al., 2020) FETA(CE-Fair Train. + Pred.)	$\begin{array}{c} 82.72 \pm 0.19 \\ 74.13 \pm 0.76 \\ 84.14 \pm 0.97 \end{array}$	$\begin{array}{c} 41.18 \pm 2.05 \\ 0.008 \pm 0.007 \\ 0.0 \pm 0.0 \end{array}$

#### 7. Conclusion & Future Directions

In this work, we propose 1) a counterexample-guided fairness verification, 2) a counterexample-guided approach to guarantee fairness as a post-processing approach without intervening in the model, 3) a counterexample-guided approach to adapt an already trained model toward being fair, which cannot guarantee fairness but, instead, provides fast inference, An open-source tool called FETA that facilitates the integration of multiple techniques for optimal results. We showed using real-world datasets that in practice we can have efficient and fair models with little damage to accuracy. While the results of our approaches are promising, we note that the causal discrimination fairness notion adopted in this work is limited, for example, it does not capture the relationships among features. An interesting future work would be to extend FETA with other fairness notions. A notable example is counterfactual fairness (Kusner et al., 2017) which is a causal fairness measure based on SCM (structural causal model). Another future avenue to explore is to bind the counterexamples to follow the distribution of the data by adding distribution constraints to our MILP formulation.

#### References

- Agarwal, A., Lohia, P., Nagar, S., Dey, K., and Saha, D. Automated test generation to detect individual discrimination in ai models. *arXiv preprint arXiv:1809.03260*, 2018.
- Albarghouthi, A., D'Antoni, L., Drews, S., and Nori, A. V. Fairsquare: probabilistic verification of program fairness. *Proceedings of the ACM on Programming Languages*, 1 (OOPSLA):1–30, 2017.
- Bastani, O., Zhang, X., and Solar-Lezama, A. Probabilistic verification of fairness properties via concentration. *Proceedings of the ACM on Programming Languages*, 3 (OOPSLA):1–27, 2019.
- BBC. Gender pay gap: Men still earn more than women at most firms, 2018. URL https://www.bbc.com/ news/business-43129339.
- BBC. Apple's 'sexist' credit card investigated by US regulator, 2019. URL https://www.bbc.com/news/ business-50365609.
- Binns, R. On the apparent conflict between individual and group fairness. In *Proceedings of the 2020 conference on fairness, accountability, and transparency*, pp. 514–524, 2020.
- Bunel, R., Turkaslan, I., Torr, P. H., Kohli, P., and Kumar, M. P. A unified view of piecewise linear neural network verification. In *Proceedings of the 32nd International Conference on Neural Information Processing Systems*, NIPS'18, pp. 4795–4804, Red Hook, NY, USA, 2018. Curran Associates Inc.
- Buolamwini, J. and Gebru, T. Gender shades: Intersectional accuracy disparities in commercial gender classification. In Friedler, S. A. and Wilson, C. (eds.), *Proceedings* of the 1st Conference on Fairness, Accountability and Transparency, volume 81 of Proceedings of Machine Learning Research, pp. 77–91. PMLR, 23–24 Feb 2018. URL https://proceedings.mlr.press/v81/ buolamwini18a.html.
- Choi, Y., Farnadi, G., Babaki, B., and Van den Broeck, G. Learning fair naive bayes classifiers by discovering and eliminating discrimination patterns. In *Proceedings of the* AAAI Conference on Artificial Intelligence, volume 34, pp. 10077–10084, 2020.
- Clarke, E., Grumberg, O., Jha, S., Lu, Y., and Veith, H. Counterexample-guided abstraction refinement. In *International Conference on Computer Aided Verification*, pp. 154–169. Springer, 2000.
- Ding, F., Hardt, M., Miller, J., and Schmidt, L. Retiring adult: New datasets for fair machine learning. In Ranzato, M., Beygelzimer, A., Dauphin, Y., Liang, P., and Vaughan,

J. W. (eds.), Advances in Neural Information Processing Systems, volume 34, pp. 6478–6490. Curran Associates, Inc., 2021. URL https://proceedings. neurips.cc/paper/2021/file/ 32e54441e6382a7fbacbbbaf3c450059-Paper. pdf.

- dos Santos, M. C., Pinheiro, V. H. C., do Desterro, F. S. M., de Avellar, R. K., Schirru, R., dos Santos Nicolau, A., and de Lima, A. M. M. Deep rectifier neural network applied to the accident identification problem in a pwr nuclear power plant. *Annals of Nuclear Energy*, 133:400–408, 2019.
- Dvijotham, K., Stanforth, R., Gowal, S., Mann, T. A., and Kohli, P. A dual approach to scalable verification of deep networks. In *UAI*, volume 1, pp. 3, 2018.
- Dwork, C., Hardt, M., Pitassi, T., Reingold, O., and Zemel, R. Fairness through awareness. In *Proceedings of the 3rd innovations in theoretical computer science conference*, pp. 214–226, 2012.
- Ehlers, R. Formal verification of piece-wise linear feedforward neural networks. *CoRR*, abs/1705.01320, 2017. URL http://arxiv.org/abs/1705.01320.
- Galhotra, S., Brun, Y., and Meliou, A. Fairness testing: testing software for discrimination. In *Proceedings of* the 2017 11th Joint Meeting on Foundations of Software Engineering, pp. 498–510, 2017.
- Gillen, S., Jung, C., Kearns, M., and Roth, A. Online learning with an unknown fairness metric. *Advances in neural information processing systems*, 31, 2018.
- Glorot, X., Bordes, A., and Bengio, Y. Deep sparse rectifier neural networks. In *Proceedings of the fourteenth international conference on artificial intelligence and statistics*, pp. 315–323, 2011.
- Grari, V., Ruf, B., Lamprier, S., and Detyniecki, M. Achieving fairness with decision trees: An adversarial approach. *Data Sci. Eng.*, 5(2):99–110, 2020. doi: 10.1007/s41019-020-00124-2. URL https://doi.org/10.1007/s41019-020-00124-2.
- Gurobi Optimization, L. Gurobi optimizer reference manual, 2020. URL http://www.gurobi.com.
- Hardt, M., Price, E., and Srebro, N. Equality of opportunity in supervised learning. *Advances in neural information* processing systems, 29:3315–3323, 2016.
- Hein, M. and Andriushchenko, M. Formal guarantees on the robustness of a classifier against adversarial manipulation. In Advances in Neural Information Processing Systems, pp. 2266–2276, 2017.

- Hofmann, H. Statlog (german credit data) data set. URL https://archive.ics.uci.edu/ml/ datasets/statlog+(german+credit+data).
- Huang, X., Kwiatkowska, M., Wang, S., and Wu, M. Safety verification of deep neural networks. In *International Conference on Computer Aided Verification*, pp. 3–29. Springer, 2017.
- John, P. G., Vijaykeerthy, D., and Saha, D. Verifying individual fairness in machine learning models. In *Conference* on Uncertainty in Artificial Intelligence, pp. 749–758. PMLR, 2020.
- Julia Angwin, Jeff Larson, S. M. and Kirchner, L. Machine Bias, 2016.
- Jung, C., Kearns, M. J., Neel, S., Roth, A., Stapleton, L., and Wu, Z. S. Eliciting and enforcing subjective individual fairness. 2019.
- Kamishima, T., Akaho, S., and Sakuma, J. Fairness-aware learning through regularization approach. In 2011 IEEE 11th International Conference on Data Mining Workshops, pp. 643–650. IEEE, 2011.
- Katz, G., Barrett, C., Dill, D. L., Julian, K., and Kochenderfer, M. J. Reluplex: An efficient smt solver for verifying deep neural networks. In *International Conference on Computer Aided Verification*, pp. 97–117. Springer, 2017.
- Kearns, M., Neel, S., Roth, A., and Wu, Z. S. Preventing fairness gerrymandering: Auditing and learning for subgroup fairness. In *International Conference on Machine Learning*, pp. 2564–2572. PMLR, 2018.
- Kohavi, R. Scaling up the accuracy of naive-bayes classifiers: A decision-tree hybrid. 12 1996. URL https: //www.osti.gov/biblio/421279.
- Kurakin, A., Goodfellow, I., and Bengio, S. Adversarial machine learning at scale. arXiv preprint arXiv:1611.01236, 2016.
- Kusner, M. J., Loftus, J., Russell, C., and Silva, R. Counterfactual fairness. Advances in neural information processing systems, 30, 2017.
- Larson, J., Mattu, S., Kirchner, L., and Angwin, J. https://github.com/propublica/compas-analysis, 2016.
- Liu, C., Arnon, T., Lazarus, C., Barrett, C. W., and Kochenderfer, M. J. Algorithms for verifying deep neural networks. *CoRR*, abs/1903.06758, 2019. URL http: //arxiv.org/abs/1903.06758.
- Lohia, P. K., Ramamurthy, K. N., Bhide, M., Saha, D., Varshney, K. R., and Puri, R. Bias mitigation postprocessing for individual and group fairness. In *Icassp* 2019-2019 ieee international conference on acoustics, speech and signal processing (icassp), pp. 2847–2851. IEEE, 2019.

- Madry, A., Makelov, A., Schmidt, L., Tsipras, D., and Vladu, A. Towards deep learning models resistant to adversarial attacks. *arXiv preprint arXiv:1706.06083*, 2017.
- Mohammadi, K., Karimi, A.-H., Barthe, G., and Valera, I. Scaling guarantees for nearest counterfactual explanations. In *Proceedings of the 2021 AAAI/ACM Conference on AI, Ethics, and Society*, AIES '21, pp. 177–187, New York, NY, USA, 2021. Association for Computing Machinery. ISBN 9781450384735. doi: 10. 1145/3461702.3462514. URL https://doi.org/ 10.1145/3461702.3462514.
- Nanda, V., Dooley, S., Singla, S., Feizi, S., and Dickerson, J. P. Fairness through robustness: Investigating robustness disparity in deep learning. In *Proceedings of the* 2021 ACM Conference on Fairness, Accountability, and Transparency, pp. 466–477, 2021.
- Paszke, A., Gross, S., Massa, F., Lerer, A., Bradbury, J., Chanan, G., Killeen, T., Lin, Z., Gimelshein, N., Antiga, L., Desmaison, A., Köpf, A., Yang, E. Z., DeVito, Z., Raison, M., Tejani, A., Chilamkurthy, S., Steiner, B., Fang, L., Bai, J., and Chintala, S. Pytorch: An imperative style, high-performance deep learning library. In *NeurIPS*, pp. 8024–8035, 2019.
- Petersen, F., Mukherjee, D., Sun, Y., and Yurochkin, M. Post-processing for individual fairness. Advances in Neural Information Processing Systems, 34, 2021.
- Pleiss, G., Raghavan, M., Wu, F., Kleinberg, J., and Weinberger, K. Q. On fairness and calibration. *Advances in neural information processing systems*, 30, 2017.
- Raghunathan, A., Steinhardt, J., and Liang, P. Certified defenses against adversarial examples. *In International Conference on Learning Representations*, 2018.
- Ruoss, A., Balunović, M., Fischer, M., and Vechev, M. Learning certified individually fair representations. arXiv preprint arXiv:2002.10312, 2020.
- Singh, G., Gehr, T., Püschel, M., and Vechev, M. An abstract domain for certifying neural networks. *Proceedings of the ACM on Programming Languages*, 3(POPL):1–30, 2019.
- Sinha, A., Namkoong, H., and Duchi, J. Certifiable distributional robustness with principled adversarial training. *In International Conference on Learning Representations*, 2018.
- Sivaraman, A., Farnadi, G., Millstein, T., and Van den Broeck, G. Counterexample-guided learning of monotonic neural networks. *Advances in Neural Information Processing Systems*, 33:11936–11948, 2020.

- Solar-Lezama, A., Tancau, L., Bodik, R., Seshia, S., and Saraswat, V. Combinatorial sketching for finite programs. In Proceedings of the 12th international conference on Architectural support for programming languages and operating systems, pp. 404–415, 2006.
- Tjeng, V. and Tedrake, R. Verifying neural networks with mixed integer programming. *CoRR*, abs/1711.07356, 2017. URL http://arxiv.org/ abs/1711.07356.
- Tjeng, V., Xiao, K., and Tedrake, R. Evaluating robustness of neural networks with mixed integer programming. *arXiv preprint arXiv:1711.07356*, 2017.
- Urban, C., Christakis, M., Wüstholz, V., and Zhang, F. Perfectly parallel fairness certification of neural networks. *Proceedings of the ACM on Programming Languages*, 4 (OOPSLA):1–30, 2020.
- Wightman, L. F. Lsac national longitudinal bar passage study. lsac research report series., 1998.
- Wong, E. and Kolter, Z. Provable defenses against adversarial examples via the convex outer adversarial polytope. In *International Conference on Machine Learning*, pp. 5286–5295. PMLR, 2018.
- Xu, H., Liu, X., Li, Y., Jain, A., and Tang, J. To be robust or to be fair: Towards fairness in adversarial training. In *International Conference on Machine Learning*, pp. 11492–11501. PMLR, 2021.
- Xu, L., Choy, C.-s., and Li, Y.-W. Deep sparse rectifier neural networks for speech denoising. In 2016 IEEE International Workshop on Acoustic Signal Enhancement (IWAENC), pp. 1–5. IEEE, 2016.
- Yurochkin, M. and Sun, Y. Sensei: Sensitive set invariance for enforcing individual fairness. arXiv preprint arXiv:2006.14168, 2020.
- Yurochkin, M., Bower, A., and Sun, Y. Training individually fair ml models with sensitive subspace robustness. *arXiv preprint arXiv:1907.00020*, 2019.
- Zafar, M. B., Valera, I., Gomez Rodriguez, M., and Gummadi, K. P. Fairness beyond disparate treatment & disparate impact: Learning classification without disparate mistreatment. In *Proceedings of the 26th international conference on world wide web*, pp. 1171–1180, 2017.

### A. Datasets

In this section, we overview the datasets used for the experiments and point out some related details.

#### • German credit dataset (Hofmann)

This dataset consists of 1k samples with dimensionality 61 and sensitive features:  $age \in [19, 75]$ , sex/marital status with 4 categories, and foreign worker with 2 categories. The main task is binary classification of good or bad credit risks.

• **IPUMS Adult dataset (aka, the new Adult)** (Ding et al., 2021)

The initial Adult dataset (Kohavi, 1996) is used for binary classification of whether an individual's salary is above or below \$50k. (Ding et al., 2021) discuss some limitations of this dataset and propose a reconstruction of the Adult (Kohavi, 1996) dataset in which the actual *income* of the individuals are available. Thus, one can re-define the binary classification task with some threshold other than \$50k. In our experiments, this threshold is set to \$30k as the experiments by (Ding et al., 2021) indicate the most severe *unfairness* to occur around the 30k threshold.

The dataset consists of 49k samples with dimensionality 103 and sensitive features: age  $\in [17, 90]$ , marital status with 7 categories, race with 5 categories, native country with 41 categories, and sex with 2 categories. This is the largest sensitive feature space among datasets used for our experiments.

• Law School dataset (Wightman, 1998)

This dataset, consisting of 86k samples, gathers law school admission records and is used for predicting if an individual would pass the bar exam. The input dimension is 37 and the sensitive features are: race with 3 categories and gender with 2 categories

# **B.** Experimental Setup and Details

In this section, we review the experimental setup in more detail.

• Data

The datasets were discussed in Section A. The data is divided into 5 folds of 80/20 train/test sets and experiments are the average of 5 runs. Moreover, 10% of the train set is sliced for validation. Here are some details:

Data-types: We have categorical and numerical features. For the CE-Fair Training part, numerical features of sensitive attributes are considered realvalued since they act as a regularizer and do not need to correspond to actual individuals. For the CE-Fair Prediction part, where we have counting over individuals sharing sensitive attributes, numerical features are considered to be discrete. For example, *age* is considered a real-valued feature in training and an integer in prediction. Numerical features of nonsensitive attributes are always considered real-valued.

-  $\rho$ : As discussed in 6.1, for CE-Fair training, we have  $\rho = 100\%, 1\%, 2\%$  for German, IPUMS Adult, and Law School, respectively. However, for the final evaluation on the test set (i.e., all the tables in the paper), models have been evaluated on the full test set for all datasets except for IPUMS Adult where we keep the same  $\rho$  as train for runtime considerations.

#### • Model Architecture

The ReLU neural network model used across all experiments is a fixed architecture of 3 hidden layers of width 16. This is a fairly complex model for the tabular datasets used in such scenarios.

#### • Pre-training

To pre-train the initial model, we run a grid-search over learning rate  $(10^{-2}, 10^{-3}, 10^{-4})$  and batch size (64, 128). We train each configuration for 500 epochs and select the model with the best loss on the validation set. This is the case with all datasets except for Law School which is more tricky to train on; for that, we use a learning rate of 0.01, a batch size of 256, train for 100 epochs, and take the last epoch model to get the best initial pre-trained model.

#### • CE-Fair Training

We re-train the pre-trained model through CE-Fair Training as discussed in Section 6 with the same learning rate and batch size used for pre-training. Each model is re-trained for 50 epochs with mentioned  $\rho$ . Finally, we take the Nadir point of perfect *accuracy* (1) and perfect *CE rate* (0) and take the model with minimum  $\ell_2$  distance to this Nadir point w.r.t. its train metrics.

# **C. Additional Experiments**

# C.1. Comparison to the original *LCIFR* (Ruoss et al., 2020)

Here we report the results that are imported from the *LCIFR* (Ruoss et al., 2020) paper with their original implementation. Our overlapping datasets are German and Law School so here we only report those two.

Table 6 demonstrates these results. The results of *LCIFR* were obtained from their corresponding paper. We can see that at the same level of accuracy, we can guarantee fairness while *LCIFR* can only empirically demonstrate fairness. For the Law School dataset, the empirical unfairness for *LCIFR* is significantly large. Note in this experiment, we use more

sensitive features for the German dataset which results in a more complex counterexample space.

Table 6: Comparison	of FETA	and LCIFR	(original imple-
mentation)			

Dataset	Approach	Accuracy (%)	CE Rate (%)
German	NN <sub>b</sub> LCIFR (Ruoss et al., 2020) FETA(CE-Fair Train. + Pred.)	$\begin{array}{c} 76.70 \pm 2.78 \\ 75.53 \\ 75.30 \pm 3.65 \end{array}$	$\begin{array}{c} 29.80 \pm 2.15 \\ 0.0 \\ 0.0 \pm 0.0 \end{array}$
Law School	NN <sub>b</sub> LCIFR (Ruoss et al., 2020) FETA(CE-Fair Train. + Pred.)	$\begin{array}{c} 82.72 \pm 0.19 \\ 84.4 \\ 84.14 \pm 0.97 \end{array}$	$\begin{array}{c} 41.18 \pm 2.05 \\ 48.9 \\ 0.0 \pm 0.0 \end{array}$

# C.2. Counterexample-guided Counting vs. Naive Enumeration

We compare the performance of Counterexample-guided Counting for fair prediction (CE-Fair) to a naive enumeration method using the IPUMS Adult dataset, which has the most extensive range of sensitive features.

 Table 7: Comparison of CE-guided Counting and Naive

 Enumeration in runtime

Dataset	Approach	Average (s)	Total (s)
IPUMS Adult   Enumeration		71.50	655, 655
	CE-guided Counting	9.15	83,905

#### **D. Societal Impact**

In this project, we focus on a specific fairness notion to verify, train and guarantee fair prediction of neural network models. However, we acknowledge that there is a huge literature on various notions of fairness, and fairness is context-dependent and should be defined relative to a task. Hence, our framework cannot and should not be used in every application domain.

Although our approach can produce fair predictions, it is still based on a model produced by a machine learning algorithm. And it is important to note that FETA could suffer from the same disadvantages as the original model in aspects that we didn't consider in this work, such as privacy, explanation, safety, security, and robustness. Hence, the user must be aware of such a system's limitations, especially when using these models to replace people in decision-making.

### **E.** Limitations

As discussed in 7, two limitations of FETA left for future work are i) adopting a fairness notion capable of capturing the relations among features, and ii) binding the counterexamples to follow the distribution of the data. Another issue, typical of approaches where such guarantees are provided, is scalability. Every year, state-of-the-art neural networks grow in size with a large number of parameters which poses incredible challenges for constraint-based verification approaches. Although the neural network model used in our experiments is fairly complex for tabular data, this approach might not scale to very deep networks. Indeed, it would be an interesting direction to address and explore the limits of scaling the model architecture. For example, future work could study how to modify the neural network learning algorithms to enable scalable constraint-based analysis. Finally, solvers tend to use floating-point approximations leading to numeric instabilities. Problem-specific solutions to make the approach more numerically stable could be a potential future work as well.