# **Generalized Supervised Contrastive Learning**

Jaewon Kim Seoul National University Graduate School rlawodnjs017@snu.ac.kr

Jooyoung Chang XAIMED Co., Ltd. jchang@ixaimed.com **Hyukjong Lee** University of Seoul jj770206@uos.ac.kr

Sang Min Park Seoul National University Graduate School fmpark1@snu.ac.kr

# Abstract

With the recent promising results of contrastive learning in the self-supervised learning paradigm, supervised contrastive learning has successfully extended these contrastive approaches to supervised contexts, outperforming cross-entropy on various datasets. However, supervised contrastive learning inherently employs label information in a binary form-either positive or negative-using a one-hot target vector. This structure struggles to adapt to methods that exploit label information as a probability distribution, such as CutMix and knowledge distillation. In this paper, we introduce a generalized supervised contrastive loss, which measures cross-entropy between label similarity and latent similarity. This concept enhances the capabilities of supervised contrastive loss by fully utilizing the label distribution and enabling the adaptation of various existing techniques for training modern neural networks. Leveraging this generalized supervised contrastive loss, we construct a tailored framework: the Generalized Supervised Contrastive Learning (GenSCL). Compared to existing contrastive learning frameworks, GenSCL incorporates additional enhancements, including advanced image-based regularization techniques and an arbitrary teacher classifier. When applied to ResNet50 with the Momentum Contrast technique, GenSCL achieves a top-1 accuracy of 77.3% on ImageNet, a 4.1% relative improvement over traditional supervised contrastive learning. Moreover, our method establishes new state-of-the-art accuracies of 98.2% and 87.0% on CIFAR10 and CIFAR100 respectively when applied to ResNet50, marking the highest reported figures for this architecture.

# 1 Introduction

In the field of computer vision, both generative and discriminative approaches have become dominant in self-supervised visual representation learning. While pixel-level generation in the input space [23, 13] is computationally expensive and inefficient for representation learning, discriminative approaches, which learn from pseudo labels defined by pretext tasks, have made significant strides in self-supervised learning. Earlier, discriminative approaches relied on heuristic tasks [9, 53, 31, 11], but the results indicated that heuristics might have limitations in generalization. Recently, contrastive approaches have emerged and demonstrated great promise in addressing the weaknesses of traditional heuristic discriminative approaches, achieving state-of-the-art performances that are even comparable to supervised learning [41, 17, 3, 2].

The fundamental concept of contrastive learning is the binary classification of positive/negative contrasts with respect to an anchor. In the self-supervised context, where no label information is available, a data augmentation of an anchor is considered as a positive contrast [17, 2]. Supervised contrastive learning [21] (SupCon) has extended contrastive learning to the supervised context. By

Preprint. Under review.

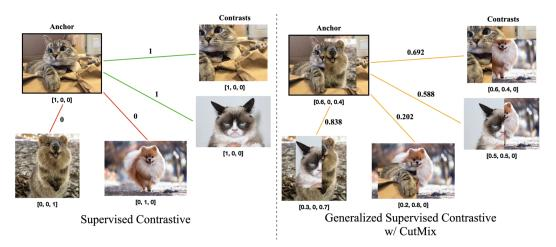


Figure 1: Generalized Supervised *vs.* Supervised Contrastive Losses: The supervised contrastive loss inherently utilizes label information in a binary form (left, Eq. 1), making it incapable of computing the extent of similarity between a mixed anchor and mixed contrasts. In contrast, the generalized supervised contrastive loss measures cross-entropy between label similarity and latent similarity (right, Eq. 2), enabling it to perform complex comparisons.

leveraging label information, all contrasts from the same class within the minibatch are considered positive contrasts, and contrasts from other classes are negative. The ResNet [18] encoder trained on SupCon has outperformed cross-entropy loss on CIFAR [24] and ImageNet [7], demonstrating the significant potential of contrastive learning in the supervised context.

Given that the overconfidence problem of modern deep neural networks is one of the main obstacles to their generalization [14], a number of studies have proposed regularization methods corresponding to cross-entropy loss. These regularization methods can be practically divided into a) image-based regularization, including data augmentation [4, 5] and mixing techniques [52, 51], and b) soft targets, including label smoothing [39, 30] and knowledge distillation [20, 50]. Correspondingly, recent work [34] has shown that a well-organized framework consisting of image-based regularization [5, 52, 51] and knowledge distillation with a proper optimization setting [28, 37] can train various architectures [18, 10, 43] to top results. However, these regularization methods commonly handle label information as a probability distribution and struggle to adapt directly to supervised contrastive learning, since supervised contrastive loss inherently employs label information in a binary form, as depicted in Figure 1(left). Thus, a crucial question arises:

# How can we fully utilize the label distribution in the contrastive learning paradigm to adapt modern regularization methods?

In this work, we propose a generalized supervised contrastive loss, which measures cross-entropy between label similarity and latent similarity. This approach builds on the supervised contrastive loss but is capable of leveraging label information as a probability distribution. Intuitively, while supervised contrastive loss and previous self-supervised contrastive loss [17, 2] simply divide contrasts into positive and negative by one-hot labels and draw all positive contrasts closer to an anchor evenly, the novelty of our loss is to consider drawing positive contrasts to an anchor delicately according to the label similarity, as shown in Figures 1(right) and 3. Our loss can be seen as a generalization of self-supervised contrastive loss [17, 2], its convex combination [22, 25, 36] and supervised contrastive loss degenerates to conventional contrastive losses. To the best of our knowledge, this is the first contrastive loss to leverage label information in a probability distribution and truly achieves congruence between latent feature space and label space. Furthermore, this is the first attempt to adapt knowledge distillation within the contrastive learning paradigm, as shown in Table 1.

Leveraging the generalized supervised contrastive loss, we also present a tailored learning framework: the Generalized Supervised Contrastive Learning (GenSCL), which seamlessly adapts mixing techniques [52, 51] and knowledge distillation [20], as shown in Figure 2. This can be considered a contrastive version of the unified scheme for ImageNet (USI) [34]. The ResNet50 trained on

Table 1: Comparison of generalized supervised contrastive loss with conventional contrastive losses. Generalized supervised contrastive loss fully leverages label information as a probability distribution. Here, "anch." denotes anchor, "contr." denotes contrasts, and "KD" denotes knowledge distillation.

	anch. $\leftrightarrow$ contr.	anch. $\leftrightarrow$ mixed contr.	mixed anch. $\leftrightarrow$ mixed contr.	KD
SupCon	$\checkmark$	×	×	×
Convex comb. <sup>†</sup> GenSCL			$\overset{\times}{\checkmark}$	$\stackrel{\times}{\checkmark}$

<sup>†</sup> Although the convex combination of contrastive loss is proposed in self-supervised context [22, 25, 36], it can simply be extended to supervised contrastive loss.

GenSCL consistently outperforms SupCon significantly, as our empirical results show. It achieves a top-1 accuracy of 77.3% on ImageNet [7], a 4.1% relative improvement over supervised contrastive learning with the Momentum Contrast technique [17] from scratch. Moreover, our method establishes new state-of-the-art accuracies of 98.2% and 87.0% on CIFAR10 [24] and CIFAR100 [24] respectively without external datasets, marking the highest reported figures for this architecture. Our main contributions are summarized below:

- 1. We propose a novel extension to the supervised contrastive loss function that fully utilizes label information in a probability form, thus defining congruence between the latent feature space and label space.
- 2. We introduce a tailored contrastive learning framework based on generalized supervised contrastive learning, named GenSCL, which seamlessly adapts mixing techniques and knowledge distillation.
- 3. We analytically and empirically demonstrate the effect of mixing techniques during contrastive training. These techniques generate hard positive contrasts to prevent gradient vanishing during training.
- 4. We empirically show that the latent features learned by GenSCL are more disentangled.

# 2 Related Work

**Contrastive Visual Representation Learning** Contrastive learning operates on the principle of drawing positive contrasts closer in the representational space while distancing negative contrasts. Traditional self-supervised learning methodologies in the visual domain, such as those detailed in [32, 33, 31, 53, 11], have depended on pretext tasks for learning representations. Taking cues from noise contrastive estimation [15, 29] and N-pair losses [38], recent advancements have facilitated the development of discriminative methods within the contrastive learning paradigm, consistently yielding state-of-the-art results [49, 19, 41, 2, 17, 3]. These methodologies distinguish between positive and negative pairs relative to an "anchor" within a given minibatch. In works such as [2, 17, 3], only images derived from the same anchor are considered positive. In addition, [21] expands the concept of positive pairs by incorporating labels in a supervised manner.

**Mixing Strategies for Contrastive Learning** Data augmentation strategies play an essential role in enhancing the generalization capabilities of deep neural networks, with robust augmentations like [4, 5] leading to improved performance. Specifically, image-based regularizations [8, 52, 51] have resulted in a significant leap in performance, establishing them as a prevalent tool for achieving state-of-the-art results in cross-entropy optimization. The idea of adapting mixup [52] to self-supervised learning has been investigated in [45, 35, 55]. However, these methods are limited, as they only function as augmentations. Recently, [22, 25, 36] proposed a convex combination of contrastive loss to compare a mixed anchor with contrasts, which has led to performance enhancements in self-supervised learning. Furthermore, [6, 47] demonstrate that this approach is also effective in other domains.

**Knowledge Distillation for Contrastive Learning** Knowledge distillation [20] is a concept wherein a "student" network is guided by a pre-trained "teacher" network. In addition to cross-entropy, the Kullback–Leibler divergence between the predictions of the student and teacher networks can enhance the training of the student model. A recent study [34] demonstrated that training strategies

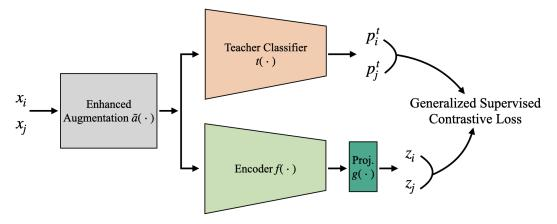


Figure 2: Generalized supervised contrastive learning (GenSCL) framework.

that incorporate modern techniques and knowledge distillation can consistently achieve top-tier results on cross-entropy optimization. In the realm of contrastive learning, the concept of contrastive representation distillation was introduced by [40]. In this approach, the student model learns representations by optimizing the mutual information between the representations of the teacher and student at the penultimate layer.

# 3 Method

#### 3.1 Generalized Supervised Contrastive Learning Framework

In this section, we present our proposed Generalized Supervised Contrastive Learning (GenSCL) framework. Our method is designed to adapt seamlessly to mixing techniques and knowledge distillation. GenSCL extends the traditional Supervised Contrastive Learning by leveraging a generalized supervised contrastive loss. This approach can be considered as a contrastive modification of USI [34]. The GenSCL framework, as illustrated in Figure 2, includes the following key components (the notations are referred from [2]):

- Enhanced Data Augmentation ã(·): We extend conventional data augmentation a(·), which generates two disparate views of the data [2, 17], by applying additional mixing techniques (such as MixUp [52] and CutMix [51]), denoted as m(·). For each data/label pair (x, y) where x ∈ ℝ<sup>D</sup> and y ∈ ℝ<sup>C</sup> (where D denotes the data dimension and C represents the number of classes), we generate two unique mixed views of the data and label (i.e., x̃ = ã(x) = m(a(x)) and ỹ = m(y)), rendering ỹ as a probability distribution. In previous contrastive learning frameworks without the application of mixing techniques m(·) [2, 17, 21], x̃ = a(x) and ỹ = y, with ỹ represented as a one-hot vector.
- Encoder Network f(·): This module employs a deep neural network backbone for mapping x
   to latent features h = f(x̃) where h ∈ ℝ<sup>E</sup>, effectively serving as the student in a knowledge
   distillation scheme. For all our experiments, we use ResNet50 for f, with E = 2048.
- Projection Network  $g(\cdot)$ : This network is a two-layer Multi-Layer Perceptron (MLP) equipped with ReLU and normalization, mapping latent features to the unit hypersphere where the contrastive loss is measured. Here,  $\mathbf{z} = g(\mathbf{h}) \in \mathbb{R}^P$  with P = 128. Upon completion of the contrastive learning phase, we discard  $g(\cdot)$  and substitute it with a linear classifier.
- Teacher Classifier t(·): This is an arbitrary pre-trained classifier that outputs the predicted label of the augmented data, denoted as p<sup>t</sup> = t(x̃) ∈ ℝ<sup>C</sup>.

#### 3.2 Contrastive Loss Functions

Given this framework, we briefly review the supervised contrastive loss [21] and its limitations. Then we demonstrate how the generalized supervised contrastive loss fully utilizes label information in a probability distribution and analyze the validity of GenSCL under generalized supervised contrastive

loss. For the remainder of this paper, we denote a set of N randomly sampled batch data/label pairs as  $\{\mathbf{x}_k, \mathbf{y}_k\}_{k=1...N}$  and corresponding mixed multi-viewed batch as  $\{\tilde{\mathbf{x}}_\ell, \tilde{\mathbf{y}}_\ell\}_{\ell=1...2N}$ , where  $\tilde{\mathbf{x}}_{2k}$  and  $\tilde{\mathbf{x}}_{2k-1}$  are two different views of  $\mathbf{x}_k$  (k = 1...N). Within the multi-viewed batch, let  $i \in I \equiv \{1...2N\}$  be the index of an *anchor* and  $A(i) \equiv I \setminus \{i\}$  is the set of *contrasts* with respect to an anchor *i*.

#### 3.2.1 Supervised Contrastive Loss

We denote the superior supervised contrastive loss [21]  $\mathcal{L}_{out}^{sup}$  as  $\mathcal{L}^{sup}$  as in Eq. 1. For the supervised contrastive loss, the label information is implicitly embedded in  $P(i) \equiv \{p \in A(i) : \tilde{\mathbf{y}}_p = \tilde{\mathbf{y}}_i\}$ , which means the positive contrasts set P(i) with respect to anchor i can only be selected from binary comparison with one-hot encoded labels. Thus, when comparing a mixed anchor with mixed contrasts, meaning  $\tilde{\mathbf{y}}$  is in the form of a probability distribution, supervised contrastive learning is not applicable as the positive contrasts set P(i) is approximately an empty set. Equivalently, constructing the positive contrasts set, which reflects the prediction of teacher  $\mathbf{p}^t$  in the form of a probability distribution for knowledge distillation, is challenging. Thus, neither comparison between mixed anchors and mixed contrasts nor prediction labels of the teacher classifier are applicable to the original supervised contrastive loss.

$$\mathcal{L}^{\text{sup}} = \sum_{i \in I} \mathcal{L}_i^{\text{sup}} = \sum_{i \in I} \frac{-1}{|P(i)|} \sum_{j \in P(i)} \log \frac{\exp(\mathbf{z}_i \cdot \mathbf{z}_j / \tau)}{\sum_{a \in A(i)} \exp(\mathbf{z}_i \cdot \mathbf{z}_a / \tau)}$$
(1)

Here,  $\mathbf{z}_{\ell} = g(f(\tilde{\mathbf{x}}_{\ell})) \in \mathbb{R}^{E}$ , the symbol  $\cdot$  denotes the dot product,  $\tau \in \mathbb{R}^{+}$  is a scalar temperature parameter, and |P(i)| is its cardinality.

#### 3.2.2 Generalized Supervised Contrastive Loss

To fully utilize the label information in the form of the probability distribution, generalized supervised contrastive aims to minimize cross-entropy between label similarity space  $Y(i) \equiv \{\sin(\boldsymbol{y}_i, \boldsymbol{y}_\ell)\}_{\ell \in A(i)}$  and latent similarity space  $Z(i) \equiv \{P_{i\ell}\}_{\ell \in A(i)}$  with respect to anchor *i*, where  $\sin(\boldsymbol{u}, \boldsymbol{v}) = \boldsymbol{u}^{\mathsf{T}} \boldsymbol{v} / \|\boldsymbol{u}\| \|\boldsymbol{v}\|$  (i.e., cosine similarity of labels) and  $P_{ij} = \exp(\mathbf{z}_i \cdot \mathbf{z}_j / \tau) / \sum_{a \in A(i)} \exp(\mathbf{z}_i \cdot \mathbf{z}_a / \tau)$  (i.e., the similarity of projected latent features). Then the generalized supervised supervisite latent

(i.e., the similarity of projected latent features). Then, the generalized supervised contrastive loss takes the following form:

$$\mathcal{L}^{\text{gen}} = \sum_{i \in I} \mathcal{L}_{i}^{\text{gen}} = \sum_{i \in I} \frac{1}{|A(i)|} \text{CE}(Y(i), Z(i))$$
$$= \sum_{i \in I} \frac{-1}{|A(i)|} \sum_{j \in A(i)} \sin(\mathbf{y}_{i}, \mathbf{y}_{j}) \log \frac{\exp(\mathbf{z}_{i} \cdot \mathbf{z}_{j}/\tau)}{\sum_{a \in A(i)} \exp(\mathbf{z}_{i} \cdot \mathbf{z}_{a}/\tau)}$$
(2)

Here CE denotes cross-entropy loss. As shown in Eq. 2, generalized supervised contrastive loss  $\mathcal{L}^{\text{gen}}$  no longer depends on the positive contrasts set P(i) which enforces the use of one-hot encoded labels. Intuitively, the generalized supervised contrastive loss considers drawing positive contrasts to an anchor delicately according to label similarity, instead of pulling all positive contrasts evenly as in previous contrastive losses [17, 2, 21].

#### 3.2.3 Intrinsic Hard Positive/Negative Mining Property

The projection network performs normalization on its outputs. Let's consider  $\mathbf{w}_i$  to represent the output of the projection network before normalization, which implies  $\mathbf{z}_i = \mathbf{w}_i / ||\mathbf{w}_i||$ . As highlighted in [21], normalizing projected features within projection networks inherently enables hard positive/negative mining.

$$\frac{\partial \mathcal{L}_{i}^{\text{Gen}}}{\partial \mathbf{w}_{i}} = \frac{1}{\tau ||\mathbf{w}_{i}||} \left[ \sum_{j \in A(i)} \left( \mathbf{z}_{j} - \left( \mathbf{z}_{i} \cdot \mathbf{z}_{j} \right) \cdot \mathbf{z}_{i} \right) \left\{ \frac{\sum_{a \in A(i)} \sin(\mathbf{y}_{i}, \mathbf{y}_{a})}{|A(i)|} P_{ij} - \frac{\sin(\mathbf{y}_{i}, \mathbf{y}_{j})}{|A(i)|} \right\} \right]$$
(3)

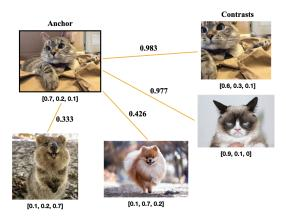


Figure 3: Generalized supervised contrastive learning with knowledge distillation. It achieves the congruence between teacher prediction space and latent space.

As shown in Eq. 3 (a full derivation is provided in the Supplementary material), the intrinsic hard positive/negative mining property still holds for the generalized supervised contrastive loss, since the gradient contribution for  $\mathcal{L}_i^{\text{Gen}}$  with respect to the embedding  $\mathbf{w}_i$  depends on  $||\mathbf{z}_j - (\mathbf{z}_i \cdot \mathbf{z}_j) \cdot \mathbf{z}_i||$ . For easy positive/negative (i.e.,  $\mathbf{z}_i \cdot \mathbf{z}_j = \pm 1$ ), the gradient contribution converges to zero as shown below:

$$||\mathbf{z}_j - (\mathbf{z}_i \cdot \mathbf{z}_j) \cdot \mathbf{z}_i|| = \sqrt{1 - (\mathbf{z}_i \cdot \mathbf{z}_j)^2} \approx 0$$
(4)

which is identical to the finding in supervised contrastive learning. As contrastive training progress, it is reasonable to assume that the model will learn proper feature representations and the comparison between an anchor and the contrasts will become easier, which means the gradient contribution will "vanish". However, in GenSCL, since both  $\mathbf{z}_i$  and  $\mathbf{z}_j$  are extracted from mixed data, the gradient vanishing problem could be prevented by hard comparisons (i.e.,  $\mathbf{z}_i \cdot \mathbf{z}_j \approx 0$ ), aligning with the idea that heavy data augmentations are crucial for efficient representation learning as revealed in recent studies [1, 12, 46, 42].

#### 3.3 Knowledge Distillation

We first briefly review conventional knowledge distillation [20] applied for cross-entropy training. Then, we will discuss how to seamlessly adapt knowledge distillation to the contrastive learning paradigm in GenSCL.

#### 3.3.1 Knowledge Distillation in cross-entropy training

Given an image, a classifier outputs a logit vector  $\mathbf{p} = \{p_i\}_{i=1...C}$ , where C is the number of classes. With label-smoothing regularization [39], the softened prediction vector is denoted as  $p(\tilde{\tau}) = \{\tilde{p}_i(\tilde{\tau})\}_{i=1...C}$ , where

$$\tilde{p}_i(\tilde{\tau}) = \frac{\exp(p_i/\tilde{\tau})}{\sum_{j=1}^C \exp(p_j/\tilde{\tau})}$$
(5)

Here,  $\tilde{\tau} \in \mathbb{R}^+$  is a scalar temperature parameter for the softmax activation function. For convenience, we set  $\tilde{\tau} = 1$  in this paper, and thus,  $p(\tilde{\tau})$  is simply denoted as p. In conventional knowledge distillation, the objective function for training the student classifier is a combination of cross-entropy between predictions of the student classifier ( $\mathbf{p}^s \in \mathbb{R}^C$ ) and ground-truth labels ( $\mathbf{y} \in \mathbb{R}^C$ ), and the Kullback-Leibler (KL) divergence between the predictions of the student classifier ( $\mathbf{p}^t \in \mathbb{R}^C$ ),

$$\mathcal{L} = \mathcal{L}_{CE}(\mathbf{p}^s, \mathbf{y}) + \alpha_{kd} \mathcal{L}_{KL}(\mathbf{p}^s, \mathbf{p}^t)$$
(6)

where  $\alpha_{kd}$  is a hyper-parameter for adjusting the weight of knowledge distillation loss.

# 3.3.2 Knowledge Distillation in GenSCL

Leveraged by the generalized supervised contrastive loss, as shown in Figure 3, the basic idea of applying knowledge distillation in the contrastive learning paradigm is to minimize the weighted

cross-entropy between the teacher prediction similarity space  $P^t(i) \equiv { sim(\boldsymbol{p}_i^t, \boldsymbol{p}_\ell^t) }_{\ell \in A(i)}$  and the latent similarity space  $Z(i) \equiv {P_{i\ell}}_{\ell \in A(i)}$  with respect to anchor *i*. Then, similar to the original knowledge distillation in cross-entropy, the knowledge distillation in GenSCL takes the following form:

$$\mathcal{L}^{\text{kd-gen}} = \sum_{i \in I} \frac{1}{|A(i)|} \left\{ \text{CE}(Y(i), Z(i)) + \alpha_{\text{kd}} \text{CE}(P^t(i), Z(i)) \right\}$$
$$= \sum_{i \in I} \frac{-1}{|A(i)|} \sum_{j \in A(i)} \left\{ \left( \text{sim}(\mathbf{y}_i, \mathbf{y}_j) + \alpha_{\text{kd}} \text{sim}(\mathbf{p}_i^t, \mathbf{p}_j^t) \right) \log \frac{\exp(\mathbf{z}_i \cdot \mathbf{z}_j / \tau)}{\sum_{a \in A(i)} \exp(\mathbf{z}_i \cdot \mathbf{z}_a / \tau)} \right\}$$
(7)

# 4 **Experiments**

In this section, we first evaluate our generalized supervised contrastive learning framework by measuring classification accuracy on common benchmarks - CIFAR10/100 [24] and ImageNet [7] (Section 4.1). For a fair comparison with the original supervised contrastive learning, for CIFAR10/100, we use ResNet50 [18] as the encoder architecture in all experiments and maintain the same hyper-parameter settings as in [21]. For ImageNet, we implement both supervised contrastive learning and generalized supervised contrastive learning with the Momentum Contrastive technique [17] from scratch. We demonstrate that the adaptation of mixing techniques and knowledge distillation techniques by GenSCL can significantly improve classification accuracies. For the selection of teacher models, to ensure a fair comparison, we leverage CIFAR-only trained PyramidNet272 [16] provided by [54] (with respective accuracies of 98.7% and 89.0% on CIFAR10 and CIFAR100) and ImageNet1K-only trained ConvNeXt-large [27] provided by [48] (with an accuracy of 84.8%) as pre-trained teacher classifiers. Next, we empirically show that mixing techniques can prevent supervised contrastive learning from experiencing gradient vanishing caused by easy comparisons in Section 4.2. We then demonstrate that the encoder in GenSCL learns more disentangled representations through feature visualization in Section 4.3. Lastly, we provide the training details in Section 4.4.

#### 4.1 Classification Accuracy

Table 2. Top-1 classification accuracy (70) on Respect-50 for various datasets.					
			GenSCL		
Dataset	Self-Sup Con [2, 3]	SupCon	w/ CutMix	w/ KD	w/ CutMix & KD
CIFAR10	93.6	96.0	97.1 ↑1.1	97.7 ↑1.7	<b>98.2</b> ↑ <b>2.2</b>
CIFAR100	70.7	76.5	81.7 ↑5.2	85.3 †8.8	<b>87.0 10.5</b>
ImageNet	67.5	73.2†	76.1 †2.9	75.4 †2.2	<b>77.3 ↑4.1</b>

Table 2: Top-1 classification accuracy (%) on ResNet-50 for various datasets.

<sup>†</sup> denotes the supervised contrastive learning with Momentum Contrast technique from scratch.

Table 2 demonstrates that generalized supervised contrastive learning, when adapted with CutMix [51] and knowledge distillation [20], can significantly outperform supervised contrastive learning. Notably, our method establishes new state-of-the-art accuracies of 98.2% and 87.0% on CIFAR10 and CIFAR100, respectively, when applied to ResNet50, marking the highest reported figures for this architecture. On ImageNet, even though the performance of supervised contrastive learning with Momentum Contrastive techniques is lower than originally reported in [21], GenSCL still achieves a top-1 accuracy of 77.3%, a 4.1% relative improvement in the same hyper-parameter setting.

Table 3 indicates that both MixUp [52] and CutMix [51] lead to significant increases in accuracy when leveraging the generalized supervised contrastive loss. This table also empirically demonstrates that CutMix can result in more substantial improvements in accuracy within the contrastive learning paradigm.

Table 4 exhibits the effectiveness of our design of knowledge distillation in GenSCL, as shown in equation 7. The results indicate that combining knowledge distillation with mixing techniques brings further benefits.

		Gen	SCL
Dataset	SupCon	w/ MixUp	w/ CutMix
CIFAR10	96.0	96.7 ↑0.7	<b>97.1 ↑1.1</b>
CIFAR100	76.5	80.6 \4.1	<b>81.7 <u><u></u></u><b>5.2</b></b>
ImageNet	73.2	74.8 11.6	<b>76.1 †2.9</b>

Table 3: Top-1 classification accuracy (%) on various datasets for different image-based regularization methods with ResNet-50.

Table 4: Top-1 classification accuracy (%) on various datasets for different knowledge distillation relative weights  $\alpha_{kd}$  with ResNet-50.

	CIFAR10		CIFAR100		ImageNet	
$\alpha_{\rm kd}$	GenSCL	w/ CutMix	GenSCL	w/ CutMix	GenSCL	w/ CutMix
0	96.0 <sup>†</sup>	<b>97.1</b> ↑1.1	76.5 <sup>†</sup>	81.7 ↑5.2	73.2 <sup>†</sup>	76.1 ↑2.9
1	97.0 11.0	98.1 12.1	82.6 <u>↑6</u> .1	86.1 19.6	74.6 1.4	76.9 13.7
5	<b>97.7 1.7</b>	<b>98.2 †2.2</b>	<b>85.3 †8.8</b>	<b>87.0 ↑10.5</b>	75.1 1.9	77.2 14.0
$\infty^{\ddagger}$	97.5 1.5	98.1 12.1	84.7 18.2	86.9 10.4	75.4 <u><u></u><u></u><sup>2.2</sup></u>	<b>77.3 ↑4.1</b>

<sup>†</sup> degenerates to supervised contrastive learning.

<sup>‡</sup> denotes that training relies only on the teacher's predictions.

# 4.2 Effect of Image-based Regularizations on Contrastive Learning

In Section 3.2.3, we analytically demonstrated that generalized supervised contrastive loss 2 not only maintains the hard positive/negative mining property but also mitigates the gradient vanishing problem due to our mixed input data by  $\mathbf{z}_i \cdot \mathbf{z}_j$  preventing convergence to  $= \pm 1$  (i.e., serving as a gradient contribution). Here, we empirically illustrate how  $\mathbf{z}_i \cdot \mathbf{z}_j$  operates during the training phase.

In Figure 4, we calculate  $\mathbf{z}_i \cdot \mathbf{z}_j$  during training on CIFAR10. As the encoders are trained,  $\mathbf{z}_i \cdot \mathbf{z}_j$  for both SupCon [21] and GenSCL progressively approach 1. This suggests that as training proceeds, the gradient contribution becomes  $\sqrt{1 - (\mathbf{z}_i \cdot \mathbf{z}_j)^2} \approx 0$  thus, consequently causing Eq. 4 to approach 0.

However, when compared to SupCon, GenSCL exhibits a smoother transition toward these extreme values. This behavior suggests that GenSCL maintains a more steady learning trajectory, ensuring that it continually identifies and learns from hard positive/negative contrasts. This intrinsic hard positive/negative mining capability of GenSCL contributes to its superior performance in learning effective representations.

#### 4.3 Visualization of Learned Representations

t-SNE [44], a powerful non-linear dimensionality reduction and data visualization technique, is utilized to compare the representations between our GenSCL (incorporating CutMix and KD), and SupCon [21]. This comparison is conducted on both CIFAR10 and CIFAR100 [24]. The resulting t-SNE visualizations offer compelling evidence that the ResNet encoder trained on GenSCL has learned a more disentangled representation. For both datasets, the representation vectors from the same classes cluster together tightly and are well separated from those of other classes.

#### 4.4 Experimental Setup and Training Details

In all our experiments, we trained ResNet50 [18] as the encoder architecture across all experiments. We trained all models using Stochastic Gradient Descent (SGD) with momentum set at 0.9 and weight decay of 0.0001. For the CutMix [51] in GenSCL, we consistently set the alpha and beta parameters to 1 for the beta distribution. In the case of ImageNet [7] training, we utilized the PyTorch distributed library [26] across 8 A100-GPUs, training the model for 200 epochs with a batch size of 128. The training process involved the MoCo /[17] trick. We set the learning rate at 0.03 and incorporated a warm-up phase during the first 10 epochs, followed by a cosine annealing scheduler for the remaining

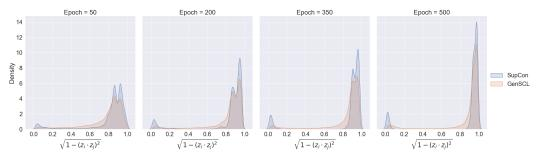
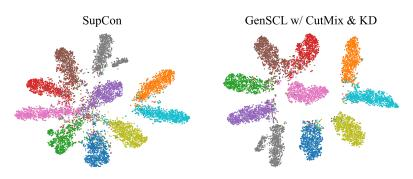
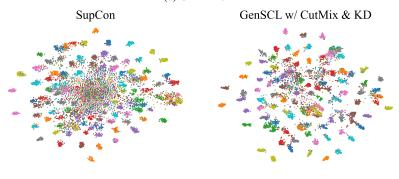


Figure 4: The changes of gradient contribution during training on CIFAR10.







(b) CIFAR100

Figure 5: t-SNE visualization of learned representations. Classes are indicated by colors.

epochs. Furthermore, we adjusted the temperature parameter of the softmax function to 0.07. When training on CIFAR10 and CIFAR100 [24], we altered the temperature parameter to 0.1 and trained the model for 500 epochs with a learning rate of 0.5.

For the linear evaluation stage, we implemented a training regimen of 100 epochs for the classifier. This process used SGD as the optimizer, a CrossEntropy loss function, and a batch size of 32. We evaluated the performance of our encoder using top-1 accuracy. For all other details not explicitly specified, we followed [3].

# References

- [1] Yuki M Asano, Christian Rupprecht, and Andrea Vedaldi. A critical analysis of self-supervision, or what we can learn from a single image. *arXiv preprint arXiv:1904.13132*, 2019.
- [2] Ting Chen, Simon Kornblith, Mohammad Norouzi, and Geoffrey Hinton. A simple framework for contrastive learning of visual representations. In *International conference on machine learning*, pages 1597–1607. PMLR, 2020.

- [3] Xinlei Chen, Haoqi Fan, Ross Girshick, and Kaiming He. Improved baselines with momentum contrastive learning. *arXiv preprint arXiv:2003.04297*, 2020.
- [4] Ekin D Cubuk, Barret Zoph, Dandelion Mane, Vijay Vasudevan, and Quoc V Le. Autoaugment: Learning augmentation strategies from data. In *Proceedings of the IEEE/CVF Conference on Computer Vision and Pattern Recognition*, pages 113–123, 2019.
- [5] Ekin D Cubuk, Barret Zoph, Jonathon Shlens, and Quoc V Le. Randaugment: Practical automated data augmentation with a reduced search space. In *Proceedings of the IEEE/CVF Conference on Computer Vision and Pattern Recognition Workshops*, pages 702–703, 2020.
- [6] Sajad Darabi, Shayan Fazeli, Ali Pazoki, Sriram Sankararaman, and Majid Sarrafzadeh. Contrastive mixup: Self-and semi-supervised learning for tabular domain. *arXiv preprint arXiv:2108.12296*, 2021.
- [7] Jia Deng, Wei Dong, Richard Socher, Li-Jia Li, Kai Li, and Li Fei-Fei. Imagenet: A largescale hierarchical image database. In 2009 IEEE conference on computer vision and pattern recognition, pages 248–255. Ieee, 2009.
- [8] Terrance DeVries and Graham W Taylor. Improved regularization of convolutional neural networks with cutout. *arXiv preprint arXiv:1708.04552*, 2017.
- [9] Carl Doersch, Abhinav Gupta, and Alexei A Efros. Unsupervised visual representation learning by context prediction. In *Proceedings of the IEEE international conference on computer vision*, pages 1422–1430, 2015.
- [10] Alexey Dosovitskiy, Lucas Beyer, Alexander Kolesnikov, Dirk Weissenborn, Xiaohua Zhai, Thomas Unterthiner, Mostafa Dehghani, Matthias Minderer, Georg Heigold, Sylvain Gelly, et al. An image is worth 16x16 words: Transformers for image recognition at scale. arXiv preprint arXiv:2010.11929, 2020.
- [11] Spyros Gidaris, Praveer Singh, and Nikos Komodakis. Unsupervised representation learning by predicting image rotations. *arXiv preprint arXiv:1803.07728*, 2018.
- [12] Raphael Gontijo-Lopes, Sylvia J Smullin, Ekin D Cubuk, and Ethan Dyer. Affinity and diversity: Quantifying mechanisms of data augmentation. *arXiv preprint arXiv:2002.08973*, 2020.
- [13] Ian Goodfellow, Jean Pouget-Abadie, Mehdi Mirza, Bing Xu, David Warde-Farley, Sherjil Ozair, Aaron Courville, and Yoshua Bengio. Generative adversarial nets. *Advances in neural information processing systems*, 27, 2014.
- [14] Chuan Guo, Geoff Pleiss, Yu Sun, and Kilian Q Weinberger. On calibration of modern neural networks. In *International conference on machine learning*, pages 1321–1330. PMLR, 2017.
- [15] Michael Gutmann and Aapo Hyvärinen. Noise-contrastive estimation: A new estimation principle for unnormalized statistical models. In *Proceedings of the thirteenth international conference on artificial intelligence and statistics*, pages 297–304. JMLR Workshop and Conference Proceedings, 2010.
- [16] Dongyoon Han, Jiwhan Kim, and Junmo Kim. Deep pyramidal residual networks. In *Proceedings of the IEEE conference on computer vision and pattern recognition*, pages 5927–5935, 2017.
- [17] Kaiming He, Haoqi Fan, Yuxin Wu, Saining Xie, and Ross Girshick. Momentum contrast for unsupervised visual representation learning. In *Proceedings of the IEEE/CVF conference on computer vision and pattern recognition*, pages 9729–9738, 2020.
- [18] Kaiming He, Xiangyu Zhang, Shaoqing Ren, and Jian Sun. Deep residual learning for image recognition. In *Proceedings of the IEEE conference on computer vision and pattern recognition*, pages 770–778, 2016.
- [19] Olivier Henaff. Data-efficient image recognition with contrastive predictive coding. In *International Conference on Machine Learning*, pages 4182–4192. PMLR, 2020.
- [20] Geoffrey Hinton, Oriol Vinyals, and Jeff Dean. Distilling the knowledge in a neural network. *arXiv preprint arXiv:1503.02531*, 2015.
- [21] Prannay Khosla, Piotr Teterwak, Chen Wang, Aaron Sarna, Yonglong Tian, Phillip Isola, Aaron Maschinot, Ce Liu, and Dilip Krishnan. Supervised contrastive learning. *Advances in Neural Information Processing Systems*, 33:18661–18673, 2020.
- [22] Sungnyun Kim, Gihun Lee, Sangmin Bae, and Se-Young Yun. Mixco: Mix-up contrastive learning for visual representation. *arXiv preprint arXiv:2010.06300*, 2020.
- [23] Diederik P Kingma and Max Welling. Auto-encoding variational bayes. *arXiv preprint arXiv:1312.6114*, 2013.
- [24] Alex Krizhevsky, Geoffrey Hinton, et al. Learning multiple layers of features from tiny images. 2009.

- [25] Kibok Lee, Yian Zhu, Kihyuk Sohn, Chun-Liang Li, Jinwoo Shin, and Honglak Lee. imix: A domain-agnostic strategy for contrastive representation learning. *arXiv preprint arXiv:2010.08887*, 2020.
- [26] Shen Li, Yanli Zhao, Rohan Varma, Omkar Salpekar, Pieter Noordhuis, Teng Li, Adam Paszke, Jeff Smith, Brian Vaughan, Pritam Damania, et al. Pytorch distributed: Experiences on accelerating data parallel training. arXiv preprint arXiv:2006.15704, 2020.
- [27] Zhuang Liu, Hanzi Mao, Chao-Yuan Wu, Christoph Feichtenhofer, Trevor Darrell, and Saining Xie. A convnet for the 2020s. In *Proceedings of the IEEE/CVF Conference on Computer Vision* and Pattern Recognition, pages 11976–11986, 2022.
- [28] Ilya Loshchilov and Frank Hutter. Decoupled weight decay regularization. *arXiv preprint arXiv:1711.05101*, 2017.
- [29] Andriy Mnih and Koray Kavukcuoglu. Learning word embeddings efficiently with noisecontrastive estimation. *Advances in neural information processing systems*, 26, 2013.
- [30] Rafael Müller, Simon Kornblith, and Geoffrey E Hinton. When does label smoothing help? *Advances in neural information processing systems*, 32, 2019.
- [31] Mehdi Noroozi and Paolo Favaro. Unsupervised learning of visual representations by solving jigsaw puzzles. In *European conference on computer vision*, pages 69–84. Springer, 2016.
- [32] Mehdi Noroozi, Hamed Pirsiavash, and Paolo Favaro. Representation learning by learning to count. In *Proceedings of the IEEE international conference on computer vision*, pages 5898–5906, 2017.
- [33] Aaron van den Oord, Yazhe Li, and Oriol Vinyals. Representation learning with contrastive predictive coding. *arXiv preprint arXiv:1807.03748*, 2018.
- [34] Tal Ridnik, Hussam Lawen, Emanuel Ben-Baruch, and Asaf Noy. Solving imagenet: a unified scheme for training any backbone to top results. *arXiv preprint arXiv:2204.03475*, 2022.
- [35] Zhiqiang Shen, Zechun Liu, Zhuang Liu, Marios Savvides, and Trevor Darrell. Rethinking image mixture for unsupervised visual representation learning. arXiv preprint arXiv:2003.05438, 3(7):8, 2020.
- [36] Zhiqiang Shen, Zechun Liu, Zhuang Liu, Marios Savvides, Trevor Darrell, and Eric Xing. Unmix: Rethinking image mixtures for unsupervised visual representation learning. In *Proceedings* of the AAAI Conference on Artificial Intelligence, volume 36, pages 2216–2224, 2022.
- [37] Leslie N Smith and Nicholay Topin. Super-convergence: Very fast training of neural networks using large learning rates. In *Artificial intelligence and machine learning for multi-domain operations applications*, volume 11006, page 1100612. International Society for Optics and Photonics, 2019.
- [38] Kihyuk Sohn. Improved deep metric learning with multi-class n-pair loss objective. Advances in neural information processing systems, 29, 2016.
- [39] Christian Szegedy, Vincent Vanhoucke, Sergey Ioffe, Jon Shlens, and Zbigniew Wojna. Rethinking the inception architecture for computer vision. In *Proceedings of the IEEE conference on computer vision and pattern recognition*, pages 2818–2826, 2016.
- [40] Yonglong Tian, Dilip Krishnan, and Phillip Isola. Contrastive representation distillation. *arXiv* preprint arXiv:1910.10699, 2019.
- [41] Yonglong Tian, Dilip Krishnan, and Phillip Isola. Contrastive multiview coding. In *European* conference on computer vision, pages 776–794. Springer, 2020.
- [42] Yonglong Tian, Chen Sun, Ben Poole, Dilip Krishnan, Cordelia Schmid, and Phillip Isola. What makes for good views for contrastive learning? *Advances in neural information processing systems*, 33:6827–6839, 2020.
- [43] Ilya O Tolstikhin, Neil Houlsby, Alexander Kolesnikov, Lucas Beyer, Xiaohua Zhai, Thomas Unterthiner, Jessica Yung, Andreas Steiner, Daniel Keysers, Jakob Uszkoreit, et al. Mlpmixer: An all-mlp architecture for vision. Advances in neural information processing systems, 34:24261–24272, 2021.
- [44] Laurens Van der Maaten and Geoffrey Hinton. Visualizing data using t-sne. *Journal of machine learning research*, 9(11), 2008.
- [45] Vikas Verma, Thang Luong, Kenji Kawaguchi, Hieu Pham, and Quoc Le. Towards domainagnostic contrastive learning. In *International Conference on Machine Learning*, pages 10530– 10541. PMLR, 2021.
- [46] Tongzhou Wang and Phillip Isola. Understanding contrastive representation learning through alignment and uniformity on the hypersphere. In *International Conference on Machine Learning*, pages 9929–9939. PMLR, 2020.

- [47] Kristoffer Wickstrøm, Michael Kampffmeyer, Karl Øyvind Mikalsen, and Robert Jenssen. Mixing up contrastive learning: Self-supervised representation learning for time series. *Pattern Recognition Letters*, 155:54–61, 2022.
- [48] Ross Wightman. Pytorch image models. https://github.com/rwightman/ pytorch-image-models, 2019.
- [49] Zhirong Wu, Yuanjun Xiong, Stella X Yu, and Dahua Lin. Unsupervised feature learning via non-parametric instance discrimination. In *Proceedings of the IEEE conference on computer vision and pattern recognition*, pages 3733–3742, 2018.
- [50] Qizhe Xie, Minh-Thang Luong, Eduard Hovy, and Quoc V Le. Self-training with noisy student improves imagenet classification. In *Proceedings of the IEEE/CVF conference on computer vision and pattern recognition*, pages 10687–10698, 2020.
- [51] Sangdoo Yun, Dongyoon Han, Seong Joon Oh, Sanghyuk Chun, Junsuk Choe, and Youngjoon Yoo. Cutmix: Regularization strategy to train strong classifiers with localizable features. In *Proceedings of the IEEE/CVF international conference on computer vision*, pages 6023–6032, 2019.
- [52] Hongyi Zhang, Moustapha Cisse, Yann N Dauphin, and David Lopez-Paz. mixup: Beyond empirical risk minimization. *arXiv preprint arXiv:1710.09412*, 2017.
- [53] Richard Zhang, Phillip Isola, and Alexei A Efros. Colorful image colorization. In *European* conference on computer vision, pages 649–666. Springer, 2016.
- [54] Shuai Zhao, Liguang Zhou, Wenxiao Wang, Deng Cai, Tin Lun Lam, and Yangsheng Xu. Toward better accuracy-efficiency trade-offs: Divide and co-training. *IEEE Transactions on Image Processing*, 31:5869–5880, 2022.
- [55] Hong-Yu Zhou, Shuang Yu, Cheng Bian, Yifan Hu, Kai Ma, and Yefeng Zheng. Comparing to learn: Surpassing imagenet pretraining on radiographs by comparing image representations. In *Medical Image Computing and Computer Assisted Intervention–MICCAI 2020: 23rd International Conference, Lima, Peru, October 4–8, 2020, Proceedings, Part I 23*, pages 398–407. Springer, 2020.