ARTICLE TEMPLATE

FinBERT-MRC: financial named entity recognition using BERT under the machine reading comprehension paradigm

Yuzhe Zhang^a and Hong Zhang^a

^aSchool of Management, University of Science and Technology of China, Hefei, China

ARTICLE HISTORY

Compiled June 1, 2022

ABSTRACT

Recognition of financial entities from literature is a challenging task in the field of financial text information extraction, which aims to integrate a large amount of financial knowledge existing in unstructured texts into structured formats. Implementing financial named entity recognition (FinNER) task under the sequence tagging framework is currently an idiomatic method. However, this method cannot fully take advantage of the semantic information in the texts, which is the bottleneck of such methods. In this work, we formulate FinNER task as a machine reading comprehension (MRC) problem and propose a new model termed FinBERT-MRC. This formulation introduces significant prior information by utilizing well-designed queries, and extracts start index and end index of target entities without decoding modules such as conditional random fields (CRF). We conduct experiments on a publicly available Chinese financial dataset ChFinAnn and a realword bussiness dataset AdminPunish. Our FinBERT-MRC model achieves average F_1 scores of 92.78% and 96.80% on the two datasets, respectively, with average F_1 gains +3.94% and +0.89% over sequence tagging models including BiLSTM-CRF, BERT-Tagger, and BERT-CRF. The source code of FinBERT-MRC is available at https://github.com/zyz0000/FinBERT-MRC.

KEYWORDS

Information retrieval; text mining, named entity recognition, machine reading comprehension

1. Introduction

In natural language processing (NLP) field, financial named entity recognition (FinNER) aims to automatically retrieve financial entites (e.g., financial institutions, currencies, and companies) in given texts. It is a prerequisite to precisely and effectively recognize financial entities in order to transform them into knowledge in structured formats. Therefore, the FinNER task has received extensive research attention in recent years. The rule-based symbolic methods has been widely applied in NER tasks for decades (Spasić, Livsey, Keane, & Nenadić, 2014). About twenty years ago, several approaches based on feature engineering and specific domain knowledge began to appear. Typical representatives of such models used in FinNER task include Hidden Markov Model (HMM) (Eddy, 1996), Maximum Entropy (ME) (Kapur, 1989), Support Vector Machine (SVM) (Hearst, Dumais, Osuna, Platt, & Scholkopf, 1998), Conditional

CONTACT Hong Zhang. Email: zhangh@ustc.edu.cn

Random Fields (CRF) (Lafferty, Mccallum, & Pereira, 2001), and Decision Tree (DT) (Quinlan, 1986). Feature engineering not only relies heavily on domain-specific knowledge and handcrafted features, but is also model- and entity-specific. In recent years, the development of neural networks and deep learning has been believed to be a more effective method for NER task (Jagannatha & Yu, 2016; Lample, Ballesteros, Subramanian, Kawakami, & Dyer, 2016). Among them, LSTM-CRF-based methods have gained great popularity on NER task. The vector representations of each word (token) in a sentence are first extracted by LSTM, and are then fed into CRF model for the downstream sequence tagging work. Chiu and Nichols (2016) used a hybrid network structure by integrating both character-level and word-level features. Their model decoded each tag independently based on a BiLSTM layer followed with a log-softmax layer. Wang, Xu, Liu, Gui, and Zhou (2014) combined conditional random fields and information entropy to recognize the abbreviation financial named entity candidates. Miwa and Bansal (2016) proposed a BiLSTM encoder and an incrementally-decoded neural network structure to decode tags jointly. These methods generally encode texts based on recurrent neural network (RNN), but differ in the decoding phase. Very recently, language models (e.g., ELMo (Peters et al., 2018), GPT3 (Brown et al., 2020), and BERT (Kenton & Toutanova, 2019)) obtained state-of-the-art (SOTA) performance in many NLP tasks and have gradually become the mainstream in the NLP domain. Compared with the feature engineering methods, deep neural networks are able to automatically extract features and thus can achieve more competitive performance.

The task of NER is commonly formalized as a sequence labeling task: a sequence labeling model (Chiu & Nichols, 2016; Kenton & Toutanova, 2019; Ma & Hovy, 2016) is trained to assign a single tagging class to each unit within a sequence of tokens. However, the models mentioned above, i.e., BiLSTM-CRF and BERT-Tagger, cannot effectively learn the semantic information under the framework of sequence labeling. Inspired by the current trend of formalizing NLP problems into machine reading comprehension (MRC) tasks (Levy, Seo, Choi, & Zettlemoyer, 2017; Li et al., 2020, 2019; McCann, Keskar, Xiong, & Socher, 2018), we use FinBERT (Yang, Siy UY, & Huang, 2020) (namely BERT pretrained on financial corpora) as the backbone in the MRC framework to perform FinNER task, which we believe can enhance the capability of learning the semantic information in financial texts. In the MRC framework, each financial entity type should be encoded by a language query and identified by answering these queries. For example, the task of assigning the LOC (LOCATION) label to So far U.S. soldiers have discovered nearly 600 million dollars hidden around [Baghdad] is formalized as answering the query Which location is mentioned in the text?. Compared with the sequence labeling framework, the MRC framework has the advantage of introducing prior knowledge, which can contribute to improving model performance.

The remainder of this paper is organized as follows. A brief review of related works is provided in Section 2. Our modeling procedure is described in detail in Section 3. Some quantitative experimental results are presented in Section 4. The paper is concluded with some conclusion remarks in Section 5.

2. Related Works

2.1. Named Entity Recognition (NER)

As one of the basic NLP tasks, NER has been studied extensively ever since it was presented as a sub-task at MUC-6 (Message Understanding Conference) in 1995. In order to complete information extraction from unstructured text, it is necessary to recognize information units such as Date, Person and Location. Identifying references to these entities in the text is recognized as one of the important sub-tasks of information extraction and is referred to as Named-Entity Recognition and Classification (NERC). The earliest NER tasks were based on lexical features, which are mostly summarized by linguists through study on large corpus and named entity libraries. Rule-based methods apply predefined patterns based on certain features, including keywords, punctuation, and statistical information, to perform string matching. However, these methods are time consuming, expensive, and inflexible.

To resolve such problems, researchers proposed to treat NER task as a sequence labeling task, i.e., to find the best label sequence for a given input sequence. Typical methods, such as Hidden Markov Models (HMMs), maximum-entropy Markov models (MEMMs), support vector machines (SVMs), and Conditional Random Fields (CRFs), are based on manually-crafted discrete features (Han & Ruonan, 2011; Yao, Sun, Li, Wang, & Wang, 2009). One needs to define handcrafted features that describe the syntactic and semantic essence of the entities to be extracted in the text, before training the model on a sufficient amount of annotated data.

In recent years, neural networks with deep learning have increasingly been used in NER task (Lample et al., 2016). Neural networks are able to learn features automatically, thereby reducing reliance on handcrafted features compared with other machine learning models. Hammerton (2003) first applied unidirectional LSTMs on NER task. Collobert et al. (2011) introduced convolutional neural network into NER task and presented the CNN-CRF model. Lample et al. (2016) combined bidirectional LSTMs with CRFs with features based on character-based word embeddings and unsupervised word embeddings. Ma and Hovy (2016) and Chiu and Nichols (2016) used a character-level CNN to extract features from original texts. Thanks to the advent of pre-trained language models such as BERT (Kenton & Toutanova, 2019) and ELMo (Peters et al., 2018), the performance of NER is significantly enhanced by the feature extraction capability of pre-trained language models. Kenton and Toutanova (2019) solved NER task using BERT for token classification model. Gao, Zheng, and Zhao (2021) proposed a BERT-BiLSTM-CRF model and validated its feature extraction capability on the downstream NER task.

2.2. Language Models

The acquisition of word embeddings is a crucial step in NLP tasks. Word embeddings mean learning the latent semantic information of words (tokens) from a large amount of unlabeled data, and map the words (tokens) into dense low-dimensional vectors, which is also called the distributed representation of words (Liu, Lin, & Sun, 2020). In the past decade, several word-embedding techniques have been proposed such as Word2Vec (Mikolov, Corrado, Chen, & Dean, 2013; Mikolov, Sutskever, Chen, Corrado, & Dean, 2013) and GloVe (Pennington, Socher, & Manning, 2014). Word2Vec utilizes the Skip-Gram model to predict the context words given a target word, or employs the Continuous Bag-Of-Words (CBOW) model to optimize the embeddings

so that they can predict a target word given its context words. GloVe uses a weighted least squares model trained on global word-word cooccurence counts. The limitation of Word2Vec and GloVe is also obvious, i.e., word embeddings trained by these methods can only model the context-independent representations due to the existence of slicing windows.

The advent of Transformer (Vaswani et al., 2017), a sequence-to-sequence model based solely on attention mechanisms, brought a significant progress in the field of NLP. The core component of Transformer is the self-attention mechanism, which aims at modeling the strength of relevance between representation pairs, such that a representation can build a direct relation with another representation. Instead of performing single attention function, Vaswani et al. (2017) proposed multi-head attention to capture different context with multiple individual attention functions. Subfigures (a) and (b) of Figure 1 show the mechanism of single head attention and multi-head attention. The core operations of single-head attention (denoted as Attention) and multi-head attention (denoted as MH) can be formulated as follows:

Attention
$$(Q, K, V) = \operatorname{softmax}\left(\frac{QK^{\top}}{\sqrt{d_k}}\right)V,$$

 $MH(Q, K, V) = Concat(head_1, \dots, head_H)W^O$,

where d_k is the dimension of K, head_h = Attention $(QW_h^Q, KW_h^K, VW_h^V), 1 \le h \le H$, where W_h^Q, W_h^K, W_h^V , and W^O are linear transformation matrices with algebraically legal dimensions.

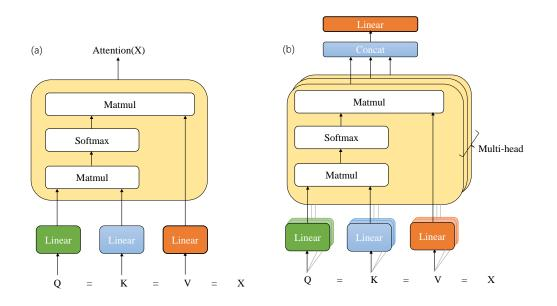


Figure 1. (a) Single-head self attention; (b) Multi-head self-attention architecture. For self-attention, the Q (query), K (key), and V (value) should be the same vectors.

In contemporary natural language processing, pretrained large language models

have demonstrated their success in many NLP tasks. Bidirectional Encoder Representations from Transformers (BERT) (Kenton & Toutanova, 2019), which was trained on Wikipedia¹ and BookCorpus (Zhu et al., 2015), has become a standard building block for training taks-specific NLP models. It stacks Transformer encoder layers to pretrain representations by jointly conditioning on both left and right context in all layers. Because of the great success of BERT, it has gradually become a mainstream method to utilize pretrained BERT as the feature extractor for input texts and finetune it on the target dataset.

Pretrained language models using large-scale domain corpora has gradually been studied in recent years, due to the bottleneck that language models pretrained on universal corpora may not suit the domain-specific downstream tasks well. To this end, several domain-specific BERT models are trained and released. BioBERT (Lee et al., 2020) pretrains a biomedical domain-specific language representation model using large-scale biomedical corpora. SciBERT (Beltagy, Lo, & Cohan, 2019) pretrains a scientific domain-specific BERT model using a large-scale scientific publications to improve the performance in downstream scientific NLP tasks. Wang, Guo, Wang, Sun, and Huang (2019) proposed a semi-supervised model named Smiles-BERT to solve different molecular property prediction tasks. Yang et al. (2020) are the first to pretrain BERT on financial domain-specific corpora.

2.3. Machine Reading Comprehension (MRC)

The aim of MRC models (Levy et al., 2017; Li et al., 2020, 2019; McCann et al., 2018; Shen, Huang, Gao, & Chen, 2017) is to extract answer spans from a context through a given query. The task can be formulated as two classification problems: predicting the start and end positions of the answer spans. Over the past one or two years, there has been a trend of solving NLP tasks using MRC models. Levy et al. (2017) formulated the task of relation extraction to a question-answering (QA) task: each relation type R(x, y) can be parameterized as a query q(x) whose answer is y. For example, the relation ESTABLISHED-IN can be linked to When did x be established?. Given a query q(x), if a non-null answer y can be returned from a sentence, it means that the relation label for the current sentence is R(x, y). McCann et al. (2018) transformed ten different NLP tasks into the QA framework, and all achieved competitive performance. For the NER task, Li et al. (2020) utilized BERT as the backbone to recognize flat and nested entities from texts under the MRC framework. However, to the best of our knowledge, currently there is no specific research for FinNER under the MRC framework. Our work is inspired by Li et al. (2020).

3. Methodology

3.1. Task definition

Given an input sequence $X = \{x_1, x_2, \ldots, x_n\}$, where *n* is the length of the sequence and x_i is the *i*th word (token) of the sequence. We need to find all entities in *X*, and then assign a label $y \in \mathcal{Y}$ to each entity, where \mathcal{Y} is the predefined set of all possible label types (e.g., $\mathcal{Y} = \{\text{LOC, ORG, PER}\}$). We formulate the NER task as an MRC task and thus convert the labeling-style NER dataset into a set of (*Question, Context*,

¹http://wikipedia.org

Answer) triplets. Among them, Context is the given input sequence X, and Question is the query sentence designed according to X, and Answer is the target entity span. For each label type $y \in \mathcal{Y}$, we first construct a question $q_y = \{q_1, q_2, \ldots, q_m\}$ for each sentence, where m equals to the length of the question. An annotated entity $x_{\text{start,end}} = \{x_{\text{start}}, x_{\text{start}+1}, \ldots, x_{\text{end}-1}, x_{\text{end}}\}$ is a substring of X satisfying start \leq end. Each entity is associated with a ground-truth label $y \in \mathcal{Y}$. By generating a natural language question q_y based on the label y, we can obtain the triplet $(q_y, X, x_{\text{start,end}})$, which is exactly the triplet (Question, Context, Answer) that we need.

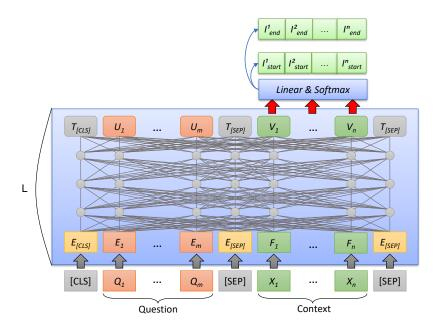


Figure 2. The pipeline of FinBERT-MRC consisting of three steps. First, the concatenated question and context is encoded by BERT; Second, the probability of each token to be a start or end index is predicted; Third, the entity spans are selected by applying the nearest matching principle.

3.2. Query construction

In the work of Li et al. (2020), seven various ways were proposed to construct queries for the entities. In our work, we adopt the scheme which uses the explanation from Wikipedia² to construct queries. Table 3.2 lists some examples of the queries we constructed. In addition, we also evaluate the effect of different query construction methods on the model performance in Section 4.

3.3. Model formulation

In this research, we employ FinBERT (Yang et al., 2020) as our model backbone by considering that it is a domain-specific task. The task diagram is illustrated in Figure 2, which consists of three steps.

In the first step, the question q_y and the context X are concatenated, forming the

²https://zh.wikipedia.org/wiki

Table 1. Queries constructed from Wikipedia

Entity name	Query (in Chinese)	Query (in English) Find Price: A price is the quantity of paymen or compensation given by one party to another in return for goods or services.		
价格	找出价格:以货币为表现 形式,为商品、服务 及资产所订立的价值数字			
股份	找出股份:是投资市场的 股本的一个单位,一般是以 股票的形式存在,但有时亦 会以互惠基金、有限合伙、 房地产投资信托等形式出现	Find Shares: In financial markets, a share is a unit used as mutual funds, limited partnerships, and real estate investment trusts.		
日期	找出日期:是一个在历法中 特定的日子	Find Date: A calendar date is a reference to a particular day represented within a calendar system.		
机构	找出机构:是指拥有独立 架构的社会组织	Find Institution: Institutions can refer to mechanisms which govern the behavior of a set of individuals within a given community, and are identified with a social purpose.		

combined input string

$$\{[CLS], q_1, q_2, \ldots, q_m, [SEP], x_1, x_2, \ldots, x_n\},\$$

where [CLS] and [SEP] are special tokens introduced in the BERT modeling procedure. Then the combined sequence is fed into FinBERT, which can be depicted by the following formulas:

$$e_i^0 = \boldsymbol{W}t_i + b,$$

$$e_i^l = Transformer(e_i^{l-1}),$$

$$\boldsymbol{E} = [e_1^L, e_2^L, \dots, e_n^L]^\top \in \mathbb{R}^{n \times d},$$

where t_i is the *i*th token embedding, W and *b* are parameters of linear transformation, L is the number of BERT layers, $l(1 \le l \le L)$ is the number of the *l*th BERT layer, and *Transformer* denotes the Transformer encoder layer, including multi-head attention module, fully connected module, and layer normalization. Finally a context representation matrix $E \in \mathbb{R}^{n \times d}$, where *d* is the vector dimension of the last Transformer block of BERT and we simply ignore the query representations.

The second and third steps aim to select entity spans. Generally, there are two choices for selecting entity spans in the MRC framework. The first choice is to train two *n*-class classifiers separately to predict the start index and the end index, where n represents the length of the context. Because the Softmax function is calculated on all tokens within the context, this choice has deficiency that each input sentence can only output one span. The second choice is to construct two binary classifiers, one aims to

predict whether the token is a start index, and the other serves to predict whether the token is an end index. This strategy allows for outputting multiple start indexes and multiple end indexes for a given context and a specific query, and therefore has the potential to identify all target entities based on q_y . In our research, we adopt the second strategy. The detailed description of the second and third steps are as follows:

In the second step, given the representation matrix E, the model predicts the probability of each token to be a start index. This procedure is formulated as:

$$\boldsymbol{P}_{\text{start}} = \text{softmax}(\boldsymbol{E}\boldsymbol{W}_{\text{start}}) \in \mathbb{R}^{n \times 2}$$

where $\boldsymbol{W}_{\text{start}}$ is a weight matrix to be learned. Softmax is employed for each row of $\boldsymbol{P}_{\text{start}}$. Similarly, the model predicts the probability of each token to be an end index. The formula is

$$\boldsymbol{P}_{\text{end}} = \operatorname{softmax}(\boldsymbol{E}\boldsymbol{W}_{\text{end}}) \in \mathbb{R}^{n \times 2},$$

where $\boldsymbol{W}_{\text{end}}$ is a weight matrix to be learned. Softmax is employed for each row of $\boldsymbol{P}_{\text{end}}$.

In the third step, by applying the argmax function to each row of P_{start} and P_{end} , we predict indexes that might be start or end positions, i.e.,

$$I_{\text{start}} = \left\{ i | \operatorname{argmax}(\boldsymbol{P}_{\text{start}}^{i}) = 1, 1 \le i \le n \right\}, \ I_{\text{end}} = \left\{ j | \operatorname{argmax}(\boldsymbol{P}_{\text{end}}^{j}) = 1, 1 \le j \le n \right\},$$

where the superscripts i and j denote the *i*th and *j*th rows of a matrix, respectively. Because the datasets we conduct experiments on do not contain overlapped entities, we use the nearest matching principle to match the start and end indexes to obtain the predicted entity span. To be specific, if one start (end) index corresponds to multiple end (start) indexes, then only the nearest end (start) index is selected to form the predicted entity span.

3.4. Training and test

At the training phase, each context X is paired with two label sequences $Y_{\text{start}}, Y_{\text{end}} \in \{0,1\}^n$, where Y_{start} is the ground-truth label of each token x_i being the start index of an entity, and Y_{end} is the ground-truth label of each token x_i being the end index of an entity. We therefore split the loss into two parts:

$$\mathcal{L}_{\text{start}} = \text{CE}(\boldsymbol{P}_{\text{start}}, Y_{\text{start}}), \ \mathcal{L}_{\text{end}} = \text{CE}(\boldsymbol{P}_{\text{end}}, Y_{\text{end}}),$$

where $CE(\cdot, \cdot)$ denotes the cross-entropy loss function, which can be expressed in the form

CE(P, Y) =
$$-\frac{1}{n} \sum_{i=1}^{n} [y_i \log(p_i) + (1 - y_i) \log(1 - p_i)],$$

where y_i denotes the ground truth label with $y_i = 1$ for positive instance and $y_i = 0$ for negative instance, p_i is the Softmax probability for the *i*th data point. The training

objective function is

$$\mathcal{L}_{\mathrm{train}} = \mathcal{L}_{\mathrm{start}} + \mathcal{L}_{\mathrm{end}}$$

At the test phase, the start and end indexes are first selected based on I_{start} and I_{end} , respectively. Then, the nearest matching principle is applied to match the start and end indexes, leading to the final extracted answers.

4. Experiments

4.1. Experiments on two Chinese FinNER datasets

4.1.1. Dataset description

The first dataset we utilize is a ten-year (2008-2018) ChFinAnn³ documents. This data-set is originally aimed at developing algorithms for document-level event extraction (DEE) (Zheng, Cao, Xu, & Bian, 2019). This dataset contains 32,040 Chinese financial announcement documents with 24 different types of entities, and it has already been split into training, validation, and test sets. This dataset is available at https://github.com/dolphin-zs/Doc2EDAG/blob/master/Data.zip. To the best of our knowledge, we are the first to utilize ChFinAnn dataset in the FinNER task research.

The second dataset is a real bussiness dataset concerning administrative punishment from an App called Enterprise Early Warning developed by Shanghai Financial China Information & Technology Co.,Ltd, which is referred to as AdminPunish in the remainder of this paper. This dataset collects punishment announcements released by local authorities to punish a citizen, legal representative or organization violating administrative order by reducing rights and interests or increasing obligations. It contains 2,596 annotated sentences with 7 types of entities. The tokens of the sentences are annotated in BIOE format.

Some summary statistics of the above two datasets are provided in Table 1.

4.1.2. Data preprocessing

Due to limited computational resources, we cannot use the whole ChFinAnn dataset for model training. Instead, we adopt a resampling scheme to use only a part of the dataset in our experiment. In each sampling replication, we randomly extract 1200, 300, and 300 documents from the original training, validation, and test sets. We delete those sentences that do not contain any entites from the three sets. In order to minimize the variability due to random sampling, we repeat the aforementioned sampling procedure on the ChFinAnn dataset five times. For the AdminPunish dataset, we randomly split it into training, validation, and test sets according to the proportions of 6:2:2. Again, this splitting scheme is repeated five times.

For ChFinAnn dataset, we properly merge entities according to their actual meanings in order to simplify the problem to some extent. For example, both of the entities "HighestTradingPrice" and "LowestTradingPrice" represent price, so we integrate them into a common entity "Price". This results in 10 types of entities in total for the ChFinAnn dataset. For the AdminPunish dataset, all seven entities remain unchanged.

³Crawling from http://www.cninfo.com.cn/new/index

Table 1.	Summary	statistics	of	two	datasets
----------	---------	------------	----	----------------------	----------

	ChFinAnn			AdminPunish		
	Train	Validation	Test			
No.Docs	$25,\!632$	3,204	3,204	No.Sents	2,596	
Avg.Sent/Doc	19.1	22.5	21.0	Avg.SentLength	234.9	
Avg.Tokens/Doc	878.7	1077.7	1008.3	Avg.EntityNum/Sent	6.2	
Avg.Entities/Doc	10.6	11.3	10.9	Avg.EntityLength	12.5	
Avg.EntityLength	8.4	8.3	8.4	-	-	

Abbreviations: No.Docs, number of documents; Avg.Sent/Doc, average number of sentences per document; Avg.Tokens/Doc, average number of tokens per document; Avg.Entities/Doc, average number of entities per document; Avg.EntityLength, average entity length; No.Sents, number of sentences; Avg.SentLength, average sentence length; Avg.EntityNum/Sent, average number of entities per sentence; Avg.EntityLength, average entity length.

The names of the entities, and their proportions in corresponding datasets are listed in Table 2. It can be known that, compared with AdminPunish dataset, entity sparsity exists in ChFinAnn dataset. In ChFinAnn, Institution, Price, and Ratio are the top three least frequent entities, which take very small proportions in the whole dataset.

ChFir	nAnn	AdminPunish		
Entry name	Proportion	Entry name	Proportion	
Price	3.43%	Client	27.51%	
Shares	27.76%	FileNumber	18.33%	
Institution	0.51%	Punishing Authority	18.65%	
Company	8.49%	Unified Social Credit Codes	7.82%	
StockAbbr	8.45%	Legal Representative	11.38%	
StockCode	9.66%	Id Card Number	3.41%	
Date	19.77%	Address	12.90%	
Ratio	5.50%			
EquityHolder	10.42%			
Pledgee	6.00%			

Table 2. Entity names and the corresponding proportions for two datasets

4.1.3. Baselines

We use the following models as baselines:

• BiLSTM-CRF from Ma and Hovy (2016). BiLSTM-CRF model can be divided into the BiLSTM layer and the CRF layer. The function of the BiLSTM layer is to extract contextual information through input words or word vectors, and determine the probability of any type of label for making prediction. The CRF layer is used to consider the correlation between tags in order to filter the label sequences that are not grammatically reasonable.

- BERT-Tagger from Kenton and Toutanova (2019). BERT-Tagger treats NER as a tagging task. The model uses BERT as the backbone to extract the representation of input texts, and a followed linear layer transforms the embedding vectors into a lower dimension, the number of tags in the training data. In this way, the NER task is solved in a token classification way.
- BERT-CRF from Gao et al. (2021). BERT-CRF enhances the feature extraction capability using BERT as the feature extractor.
- BERT-MRC from Li et al. (2020). BERT-MRC unifies the flat and nested named entity recognition under the MRC framework. This formulation naturally tackles flat and nested NER task as extracting entities with different categories requires answering pre-prepared independent questions.

4.1.4. Settings

For BERT-Tagger, BERT-CRF and BERT-MRC, we utilize the pretrained BERTbase-chinese as the model backbone, and for FinBERT-MRC, we choose FinBERT as the model backbone. Both BERT-base-chinese and FinBERT can be downloaded from HuggingFace⁴ website.

In order to make fair comparison, we set identical hyperparameters for BERT-MRC and FinBERT-MRC. The hyperparameters used for model training are list in Table 3.

The experiments are conducted on a Ubuntu 18.04.5 linux server, with processor Intel(R) Core(TM) i9-7900X CPU @ 3.30GHz, and GPU GeForce RTX 2080 Ti.

Model	seqlen	lr	bs	epochs	loss
BiLSTM-CRF BERT-Tagger	- 512	1e-3 5e-5	64	$50\\10$	NLL CE
BERT-CRF BERT(FinBERT)-MRC	$512 \\ 512 \\ 512$	5e-5 5e-5, $5e-35e-5$	32 8	10 10 10	NLL CE

Table 3. Hyperparameters for BERT-MRC and FinBERT-MRC training

Abbreviations: sequen, the maximum sequence length; bs, the batch size; lr, the learning rate; NLL, the negative log likelihood loss; CE, the cross-entropy loss; epochs, the minimum number of training epochs when both BERT-MRC and FinBERT-MRC reaches convergence.

In the BERT-CRF model, the learning rate of CRF layer is set to be 5×10^{-3} and those in the other part of the model are set to be 5×10^{-5} . This trick aims to accelerate the convergence of CRF layer.

4.1.5. Results

The performance of each model is evaluated with the F_1 -score (F_1) defined as $F_1 = 2PR/(P+R)$, where P and R are precision and recall, respectively. We report the mean value of each measure (P, R, F_1) as well as the standard deviation on the test sets in mean±std format. The test results on two datasets are listed in Table 4 and Table 5. Detailed experimental results can be found in Figure 5 and Figure 6 in Appendices.

Evidently, FinBERT-MRC achieves the best F_1 scores on both ChFinAnn and AdminPunish datasets, with average F_1 scores of 92.78% and 96.80%, respectively. For these two datasets, FinBERT-MRC has F_1 score gains of 0.88% and 0.23%, respectively, over BERT-MRC. This demonstrates that using language models pretrained on

⁴https://huggingface.co/

domain-specific corpora effectively enhances the performance on the downstream tasks. Besides, FinBERT-MRC has F_1 score gains of +2.75% and +0.27% over BERT-CRF on the ChFinAnn and AdminPunish datasets, respectively. This greater performance boost could be due to the fact that some entities of ChFinAnn are sparse since MRC formulation is more immune to the tag sparsity issue.

Model	Precision	Recall	F_1 score
BiLSTM-CRF BERT-Tagger BERT-CRF BERT-MRC FinBERT-MRC	87.89 ± 1.80 85.54 ± 0.61 90.80 ± 1.50 91.78 ± 0.76 92.31 ± 0.46	$\begin{array}{c} 90.19 \pm 0.97 \\ 90.23 \pm 1.09 \\ 89.35 \pm 2.68 \\ 92.15 \pm 0.60 \\ \textbf{93.33} \pm \textbf{0.79} \end{array}$	$\begin{array}{c} 89.00 \pm 0.73 \\ 87.75 \pm 0.39 \\ 90.03 \pm 0.89 \\ 91.90 \pm 0.42 \\ \textbf{92.78} \pm \textbf{0.56} \end{array}$

 ${\bf Table \ 4.} \ {\rm Prediction \ accuracy \ measures \ (mean \pm {\rm std}) \ on \ test \ sets \ of \ the \ ChFinAnn \ dataset$

Table 5. Prediction accuracy measures (mean±std) on test sets of the AdminPunish dataset

Model	Precision	Recall	F_1 score
BiLSTM-CRF	96.36 ± 0.39	96.62 ± 0.57	96.49 ± 0.43
BERT-Tagger	93.19 ± 1.33	96.34 ± 1.09	94.71 ± 0.88
BERT-CRF	96.58 ± 0.37	96.48 ± 0.77	96.53 ± 0.46
BERT-MRC	96.21 ± 0.25	96.95 ± 0.41	96.57 ± 0.23
FinBERT-MRC	96.45 ± 0.53	97.16 ± 0.29	96.80 ± 0.38

4.2. Ablation Studies

4.2.1. The effect of query design strategy

In the machine reading comprehension field, the construction of query is known to have some impact on the model performance. Intuitively, the more information a query contains, the better performance a model can achieve. In this subsection, we explore the effect of the following three different query construction methods:

Keyword A query is the keyword describing the tag.Rule-based query template This generates queries using templates.Wikipedia A query is constructed using its Wikipedia definition.

It is worth mentioning that there are other query construction methods, such as synonyms, keyword+synonyms, and so on. Nevertheless, the reason why they are not studied in our experiment is that they might not be appropriate for the ChFinAnn and AdminPunish datasets. For example, it is difficult to find synonyms for financial entity "legal representative". Synonyms may be more suitable for universal entities such as organization and location. We hold the view that it accomodates to the FinNER datasets in our experiment by constructing query using keyword, rule-based query template, and Wikipedia.

In this way, we can comprehensively analyze the effect of different query construc-

tion methods on FinBERT-MRC. We follow the same hyperparameter setting in Table 3 and change the queries to train FinBERT-MRC on the ChFinAnn and AdminPunish datasets. Table 6 summaries the F_1 scores of three query construction methods: Keyword (MRC-Keyword), Rule-based query template (MRC-rule-based) and Wikipedia (MRC-Wiki), as well as the baseline method BERT-Tagger. Evidently, All query construction methods outperform the baseline method BERT-Tagger on the two datasets. This conforms with the intuition that incorporates prior knowledge can boost prediction performance. Figure 3 showcases the F_1 scores of various models. MRC-Wiki is shown to perform the best in all replications, while MRC-Keyword and MRC-Rule-based outperform BERT-Tagger expect in one replication for the AdminPunish dataset.

ChFinA	Ann	AdminPu	nish
Model (query)	F_1	Model	F_1
BERT-Tagger	87.75 ± 0.39	BERT-Tagger	$\begin{array}{c} 94.71 \pm 0.88 \\ 95.96 \pm 0.40 \end{array}$
MRC-Keyword	89.44 ± 0.47	MRC-Keyword	
MRC-Rule-based	$\begin{array}{c} 92.47 \pm 0.31 \\ 92.78 \pm 0.56 \end{array}$	MRC-Rule-based	95.97 ± 0.41
MRC-Wiki		MRC-Wiki	96.80 ± 0.38

Table 6. F_1 scores with various types of queries

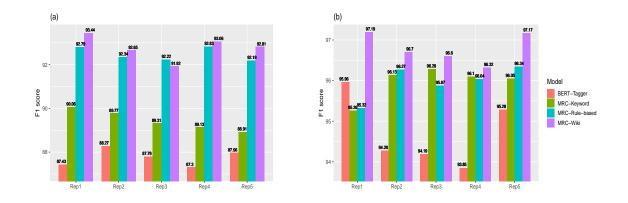


Figure 3. F_1 scores of four query construction methods in five replications of experiments. (a) The ChFinAnn dataset; (b) The AdminPunish dataset.

4.2.2. The effect of training sample size

We also the impact of the size of training samples on the performance of FinBERT-MRC. Figure 4 shows F_1 scores on test samples with various sizes of training samples. For both BERT-Tagger and FinBERT-MRC, the F_1 score is decreasing with the training sample size, but FinBERT-MRC appears to be more robust, further demonstrating the superiority of utilizing the entity encode prior knowledge for FinBERT-MRC.

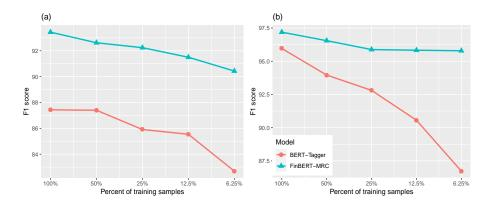


Figure 4. The effect of training sample size on F_1 score. (a) The ChFinAnn dataset; (b) The AdminPunish dataset.

4.3. Several Representative Examples

In Table 4.3, we present several representative examples with different discrimination results between BERT-Tagger and FinBERT-MRC. In the first example, FinBERT-MRC correctly identifies the entity (an institution) while BERT-Tagger misses it. This example shows that FinBERT-MRC has advantage over BERT-Tagger in terms of learning syntactic information under the context of financial text field. In the second and third examples, BERT-Tagger does not recognize all entities of the same type in one sentence, while FinBERT-MRC can help alleviate this problem by sufficiently learning the whole sentence. In the fourth example, BERT-Tagger only identifies a fragment of the true entity, while FinBERT-MRC can better distinguish the boundary of entities.

The above four examples veries the effectiveness of FinBERT-MRC in the syntactic learning, showing that using domain-specific pretrained language model can achieve a better generalization capability. Through this case study, we can infer that FinBERT-MRC outperforms BERT-Tagger because of its superiority in syntactic and semantic learning. To be specific, FinBERT-MRC can correct some false negative instances in the presence of multiple entities in one sentence, and can alleviate the boundary recognition problem to some extent.

5. Discussion and conclusion

In this work, we use BERT to perform FinNER task under the MRC framework. Compared with the conventional methods which solve NER task under the sequence labeling framework, using FinBERT in the MRC framework can enhance the ability for identifying target entities of the model. We think that the improvement is due to two aspects. First, the application of pretrained language model trained on domain-specific corpora learns better semantic representation for input texts, which is more beneficial for domain-specific downstream tasks. Second, the appropriately designed queries encode important prior knowledge about the entity to extract and the prior knowledge is learned jointly with the original texts. This mechanism instructs the model to find the entity span accurately. The proposed model demonstrates its effectiveness in the real-word bussiness dataset. It is of great interest to explore the effectiveness of

No.	Dataset	Ground truth	Model	Result
1 ChFinAnn	武汉市汉阳区人民政府	BERT-Tagger	武汉市汉阳区人民政府 合同纠纷一案	
		(Institution)	FinBERT-MRC	武汉市汉阳区人民政府 合同纠纷一案
2	ChFinAnn	2018 年 9 月 26 日 (Date) 2019 年 9 月 26 日 (Date)	BERT-Tagger	2018 年 9 月 26 日延期至 2019 年 9 月 26 日
		2013 + 9 A 20 E (Date)	FinBERT-MRC	2018 年 9 月 26 日延期至 2019 年 9 月 26 日
3 AdminPunish	dminPunish 国家统计局 (Punishing Authority)	BERT-Tagger	经国家统计局执法检查和 河北省统计局立案调查查实	
		河北省统计局 (Punishing Authority)	FinBERT-MRC	经国家统计局执法检查和 河北省统计局立案调查查实
4	AdminPunish	市环保局 (Punishing Authority)	BERT-Tagger FinBERT-MRC	信息来源:市 <mark>环保局</mark> 信息来源:市环保局

 Table 8. Several representative examples with different discrimination results by BERT-Tagger and

 FinBERT-MRC

low resource, few-shot NER task under the MRC framework, which deserves further investigation.

Acknowledgement

We thank Shanghai Financial China Information & Technology Co.,Ltd for providing the AdminPunish dataset for this research.

Funding

The work of YZ and HZ is partially supported by the National Natural Science Foundation of China (No. 72091212) and the Anhui Center for Applied Mathematics.

References

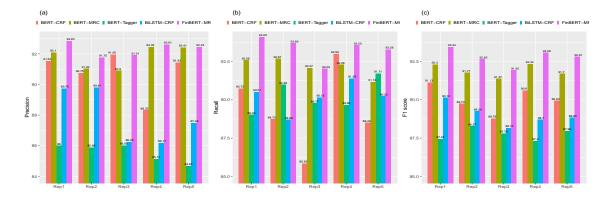
- Beltagy, I., Lo, K., & Cohan, A. (2019). Scibert: A pretrained language model for scientific text. In Proceedings of the 2019 conference on empirical methods in natural language processing and the 9th international joint conference on natural language processing (emnlp-ijcnlp) (pp. 3615–3620).
- Brown, T., Mann, B., Ryder, N., Subbiah, M., Kaplan, J. D., Dhariwal, P., ... others (2020). Language models are few-shot learners. <u>Advances in Neural Information Processing</u> Systems, 33, 1877–1901.
- Chiu, J. P., & Nichols, E. (2016). Named entity recognition with bidirectional lstm-cnns. Transactions of the Association for Computational Linguistics, 4, 357–370.
- Collobert, R., Weston, J., Bottou, L., Karlen, M., Kavukcuoglu, K., & Kuksa, P. (2011). Natural language processing (almost) from scratch. <u>Journal of Machine Learning Research</u>, 12, 2493–2537.

- Eddy, S. R. (1996). Hidden markov models. <u>Current Opinion in Structural Biology</u>, <u>6</u>(3), 361–365.
- Gao, W., Zheng, X., & Zhao, S. (2021). Named entity recognition method of chinese emr based on bert-bilstm-crf. In Journal of physics: Conference series (p. 012083).
- Hammerton, J. (2003). Named entity recognition with long short-term memory. In <u>Proceedings</u> of the seventh conference on natural language learning at hlt-naacl 2003 (pp. 172–175).
- Han, X., & Ruonan, R. (2011). The method of medical named entity recognition based on semantic model and improved sym-knn algorithm. In <u>2011 seventh international conference</u> on semantics, knowledge and grids (pp. 21–27).
- Hearst, M. A., Dumais, S. T., Osuna, E., Platt, J., & Scholkopf, B. (1998). Support vector machines. IEEE Intelligent Systems and Their Applications, 13(4), 18–28.
- Jagannatha, A. N., & Yu, H. (2016). Structured prediction models for rnn based sequence labeling in clinical text. In <u>Proceedings of 2016 the conference on empirical methods in</u> natural language processing (pp. 856–865).
- Kapur, J. N. (1989). <u>Maximum-entropy models in science and engineering</u>. John Wiley & Sons.
- Kenton, J. D. M.-W. C., & Toutanova, L. K. (2019). Bert: Pre-training of deep bidirectional transformers for language understanding. In <u>Proceedings of the 2019 conference of the</u> <u>north american chapter of the association for computational linguistics: Human language</u> technologies (pp. 4171–4186).
- Lafferty, J., Mccallum, A., & Pereira, F. (2001). Conditional random fields: Probabilistic models for segmenting and labeling sequence data. In <u>Proc. 18th international conf. on</u> machine learning.
- Lample, G., Ballesteros, M., Subramanian, S., Kawakami, K., & Dyer, C. (2016). Neural architectures for named entity recognition. In <u>Proceedings of the 2016 conference of the</u> <u>north american chapter of the association for computational linguistics: Human language</u> technologies (pp. 260–270).
- Lee, J., Yoon, W., Kim, S., Kim, D., Kim, S., So, C. H., & Kang, J. (2020). Biobert: A pre-trained biomedical language representation model for biomedical text mining. Bioinformatics, 36(4), 1234–1240.
- Levy, O., Seo, M., Choi, E., & Zettlemoyer, L. (2017). Zero-shot relation extraction via reading comprehension. In <u>Proceedings of the 21st conference on computational natural language</u> learning (conll 2017) (pp. 333–342).
- Li, X., Feng, J., Meng, Y., Han, Q., Wu, F., & Li, J. (2020). A unified MRC framework for named entity recognition. In Proceedings of the 58th annual meeting of the association for computational linguistics (pp. 5849–5859).
- Li, X., Yin, F., Sun, Z., Li, X., Yuan, A., Chai, D., ... Li, J. (2019). Entity-relation extraction as multi-turn question answering. In <u>Proceedings of the 57th annual meeting of the</u> association for computational linguistics (pp. 1340–1350).
- Liu, Z., Lin, Y., & Sun, M. (2020). <u>Representation learning for natural language processing</u>. Springer Nature.
- Ma, X., & Hovy, E. (2016). End-to-end sequence labeling via bi-directional lstm-cnns-crf. In <u>Proceedings of the 54th annual meeting of the association for computational linguistics</u> (pp. 1064–1074).
- McCann, B., Keskar, N. S., Xiong, C., & Socher, R. (2018). The natural language decathlon: Multitask learning as question answering. arXiv preprint arXiv:1806.08730.
- Mikolov, T., Corrado, G., Chen, K., & Dean, J. (2013). Efficient estimation of word representations in vector space. In <u>Proceedings of the international conference on learning</u> representations (iclr 2013).
- Mikolov, T., Sutskever, I., Chen, K., Corrado, G. S., & Dean, J. (2013). Distributed representations of words and phrases and their compositionality. <u>Advances in Neural Information</u> Processing Systems, 26.
- Miwa, M., & Bansal, M. (2016). End-to-end relation extraction using lstms on sequences and tree structures. In Proceedings of the 54th annual meeting of the association for

computational linguistics (pp. 1105–1116).

- Pennington, J., Socher, R., & Manning, C. D. (2014). Glove: Global vectors for word representation. In Proceedings of the 2014 conference on empirical methods in natural language processing (emnlp) (pp. 1532–1543).
- Peters, M. E., Neumann, M., Iyyer, M., Gardner, M., Clark, C., Lee, K., & Zettlemoyer, L. (2018). Deep contextualized word representations. In Proceedings of the 2018 conference of the north american chapter of the association for computational linguistics: Human language technologies (pp. 2227–2237).
- Quinlan, J. R. (1986). Induction of decision trees. Machine Learning, 1(1), 81–106.
- Shen, Y., Huang, P.-S., Gao, J., & Chen, W. (2017). Reasonet: Learning to stop reading in machine comprehension. In Proceedings of the 23rd acm sigkdd international conference on knowledge discovery and data mining (pp. 1047–1055).
- Spasić, I., Livsey, J., Keane, J. A., & Nenadić, G. (2014). Text mining of cancer-related information: review of current status and future directions. <u>International Journal of Medical</u> Informatics, 83(9), 605–623.
- Vaswani, A., Shazeer, N., Parmar, N., Uszkoreit, J., Jones, L., Gomez, A. N., ... Polosukhin, I. (2017). Attention is all you need. In <u>Advances in neural information processing systems</u> (pp. 5998–6008).
- Wang, S., Guo, Y., Wang, Y., Sun, H., & Huang, J. (2019). Smiles-bert: Large scale unsupervised pre-training for molecular property prediction. In <u>Proceedings of the 10th acm</u> international conference on bioinformatics, computational biology and health informatics (pp. 429–436).
- Wang, S., Xu, R., Liu, B., Gui, L., & Zhou, Y. (2014). Financial named entity recognition based on conditional random fields and information entropy. In <u>2014 international conference on</u> machine learning and cybernetics (pp. 838–843).
- Yang, Y., Siy UY, M. C., & Huang, A. (2020). Finbert: A pretrained language model for financial communications. arXiv e-prints arXiv:2006.08097.
- Yao, L., Sun, C., Li, S., Wang, X., & Wang, X. (2009). Crf-based active learning for chinese named entity recognition. In <u>2009 ieee international conference on systems, man and</u> cybernetics (pp. 1557–1561).
- Zheng, S., Cao, W., Xu, W., & Bian, J. (2019). Doc2edag: An end-to-end document-level framework for chinese financial event extraction. In <u>Proceedings of the 2019 conference on</u> <u>empirical methods in natural language processing and the 9th international joint conference</u> on natural language processing (emnlp-ijcnlp) (pp. 337–346).
- Zhu, Y., Kiros, R., Zemel, R., Salakhutdinov, R., Urtasun, R., Torralba, A., & Fidler, S. (2015). Aligning books and movies: Towards story-like visual explanations by watching movies and reading books. In <u>Proceedings of the ieee international conference on computer vision</u> (pp. 19–27).

Appendices



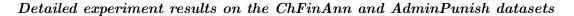


Figure 5. Prediction accuracy measures of five models on the ChFinAnn dataset based on five replications of experiments. (a) Precision; (b) Recall; (c) F_1 score.

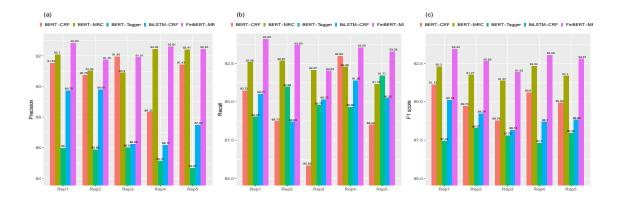


Figure 6. Prediction accuracy measures of five models on the AdminPunish dataset based on five replications of experiments. (a) Precision; (b) Recall; (c) F_1 score.