Truly Deterministic Policy Optimization

Ehsan Saleh¹, Saba Ghaffari¹, Timothy Bretl^{1,2}, Matthew West³

¹Department of Computer Science ²Department of Aerospace Engineering ³Department of Mechanical Science and Engineering University of Illinois Urbana-Champaign ehsans2,sabag2,tbret1,mwest@illinois.edu

Abstract

In this paper, we present a policy gradient method that avoids exploratory noise injection and performs policy search over the deterministic landscape. By avoiding noise injection all sources of estimation variance can be eliminated in systems with deterministic dynamics (up to the initial state distribution). Since deterministic policy regularization is impossible using traditional non-metric measures such as the KL divergence, we derive a Wasserstein-based quadratic model for our purposes. We state conditions on the system model under which it is possible to establish a monotonic policy improvement guarantee, propose a surrogate function for policy gradient estimation, and show that it is possible to compute exact advantage estimates if both the state transition model and the policy are deterministic. Finally, we describe two novel robotic control environments—one with non-local rewards in the frequency domain and the other with a long horizon (8000 timesteps)—for which our policy gradient method (TDPO) significantly outperforms existing methods (PPO, TRPO, DDPG, and TD3). Our implementation with all the experimental settings is available at https://github.com/ehsansaleh/code_tdpo.

Policy Gradient (PG) methods can be broadly characterized by three defining elements: the policy gradient estimator, the regularization measures, and the exploration profile. For gradient estimation, episodic [55], importance-sampling-based [47], and deterministic [51] gradients are some of the most common estimation oracles. As for regularization measures, either an Euclidean distance within the parameter space [55, 51, 32], or dimensionally consistent non-metric measures [47, 23, 49, 24, 56] have been frequently adapted. Common exploration profiles include Gaussian [47] and stochastic processes [32]. These elements form the basis of many model-free and stochastic policy optimization methods successfully capable of learning high-dimensional policy parameters.

Both stochastic and deterministic policy search can be useful in applications. A stochastic policy has the effect of smoothing or filtering the policy landscape, which is desirable for optimization. Searching through stochastic policies has enabled the effective control of challenging environments under a general framework [47, 49]. The same method could either learn robotic movements or play basic games (1) with minimal domain-specific knowledge, (2) regardless of function approximation classes, and (3) with less human intervention (ignoring reward engineering and hyper-parameter tuning) [11]. Using stochasticity for exploration, although it imposes approximations and variance, has provided a robust way to actively search for higher rewards. Despite many successes, there are practical environments which remain challenging for current policy gradient methods. For example, non-local rewards (e.g., those defined in the frequency domain), long time horizons, and naturally-resonant environments all occur in realistic robotic systems [31, 35, 44] but can present issues for policy gradient search.

To tackle challenging environments such as these, this paper considers policy gradient methods based on deterministic policies and deterministic gradient estimates, which could offer advantages by allowing the estimation of global reward gradients on long horizons without the need to inject noise into the system for exploration. To facilitate a dimensionally consistent and low-variance deterministic policy search, a compatible policy gradient estimator and a metric measure for regularization should be employed. For gradient estimation we focus on Vine estimators [47], which can be easily applied to deterministic policies. As a metric measure, we use the Wasserstein distance, which can measure meaningful distances between deterministic policy functions that have non-overlapping supports (in contrast to the Kullback-Liebler (KL) divergence and the Total Variation (TV) distance).

The Wasserstein metric has seen substantial recent application in a variety of machine-learning domains, such as the successful stable learning of generative adversarial models [4]. Theoretically, this metric has been studied in the context of Lipschitz-continuous Markov decision processes in reinforcement learning [19, 12]. Pirotta et al. [42] defined a policy gradient method using the Wasserstein distance by relying on Lipschitz continuity assumptions with respect to the policy gradient itself. Furthermore, for Lipschitz-continuous Markov decision processes, Asadi et al. [5] and Rachelson and Lagoudakis [45] used the Wasserstein distance to derive model-based value-iteration and policy-iteration methods, respectively. On a more practical note, Pacchiano et al. [40] utilized Wasserstein regularization for behavior-guided stochastic policy optimization. Moreover, Abdullah et al. [1] has proposed another robust stochastic policy gradient formulation. Estimating the Wasserstein distance for general distributions is more complicated than typical KL-divergences [53]. This fact constitutes and emphasizes the contributions of Abdullah et al. [1] and Pacchiano et al. [40]. However, for our deterministic observation-conditional policies, closed-form computation of Wasserstein distances is possible without any approximation.

Existing deterministic policy gradient methods (e.g., DDPG and TD3) use *deterministic policies* [51, 32, 13], meaning that they learn a deterministic policy function from states to actions. However, such methods still use *stochastic search* (i.e., they add stochastic noise to their deterministic actions to force exploration during policy search). In contrast, we will be interested in a method which not only uses *deterministic policies*, but also uses *deterministic search* (i.e., without constant stochastic noise injection). We call this method *truly deterministic policy optimization* (TDPO) and it may have lower estimation variances and better scalability to long horizons, as we will show in numerical examples.

Scalability to long horizons is one of the most challenging aspects of policy gradient methods that use stochastic search. This issue is sometimes referred to as the *curse of horizon* in reinforcement learning [33]. General worst-case analyses suggest that the sample complexity of reinforcement learning is exponential with respect to the horizon length [25, 29, 28]. Deriving polynomial lower-bounds for the sample complexity of reinforcement learning methods is still an open problem [22]. Lower-bounding the sample complexity of reinforcement learning for long horizons under different settings and simplifying assumptions has been a topic of theoretical research [8, 54]. Some recent work has examined the scalability of importance sampling gradient estimators to long horizons in terms of both theoretical and practical estimator variances [33, 26, 27]. All in all, long horizons are challenging for all reinforcement learning methods, especially the ones suffering from excessive estimation variance due to the use of stochastic policies for exploration, and our truly deterministic method may have advantages in this respect.

In this paper, we focus on continuous-domain robotic environments with reset capability to previously visited states. The main contributions of this work are: (1) we introduce a Deterministic Vine (DeVine) policy gradient estimator which avoids constant exploratory noise injection; (2) we derive a novel deterministically-compatible surrogate function and provide monotonic payoff improvement guarantees; (3) we show how to use the DeVine policy gradient estimator with the Wasserstein-based surrogate in a practical algorithm (TDPO: Truly Deterministic Policy Optimization); (4) we illustrate the robustness of the TDPO policy search process in robotic control environments with non-local rewards, long horizons, and/or resonant frequencies.

1 Background

MDP preliminaries. An infinite-horizon discounted Markov decision process (MDP) is specified by $(S, A, P, R, \mu, \gamma)$, where S is the state space, A is the action space, $P : S \times A \to \Delta(S)$ is the transition dynamics, $R : S \times A \to [0, R_{\max}]$ is the reward function, $\gamma \in [0, 1)$ is the discount factor, and $\mu(s)$ is the initial state distribution of interest (where $\Delta(\mathcal{F})$ denotes the set of all probability distributions over \mathcal{F} , otherwise known as the Credal set of \mathcal{F}). The transition dynamics P is defined as an operator which produces a distribution over the state space for the next state $s' \sim P(s, a)$. The transition dynamics can be easily generalized to take distributions of states or actions as input (i.e., by having P defined as $P: \Delta(S) \times A \to \Delta(S)$ or $P: S \times \Delta(A) \to \Delta(S)$). We may abuse the notation and replace δ_s and δ_a by s and a, where δ_s and δ_a are the deterministic distributions concentrated at the state s and action a, respectively. A policy $\pi: S \to \Delta(A)$ specifies a distribution over actions for each state, and induces trajectories from a given starting state s as follows: $s_1 = s$, $a_1 \sim \pi(s_1), r_1 = R(s_1, a_1), s_2 \sim P(s_2, a_2), a_2 \sim \pi(s_2)$, etc. We will denote trajectories as state-action tuples $\tau = (s_1, a_1, s_2, a_2, \ldots)$. One can generalize the dynamics (1) by using a policy instead of an action distribution $\mathbb{P}(\mu_s, \pi) := \mathbb{E}_{s \sim \mu_s}[\mathbb{E}_{a \sim \pi(s)}[P(s, a)]]$, and (2) by introducing the t-step transition dynamics recursively as $\mathbb{P}^t(\mu_s, \pi) := \mathbb{P}(\mathbb{P}^{t-1}(\mu_s, \pi), \pi)$ with $\mathbb{P}^0(\mu_s, \pi) := \mu_s$, where μ_s is a distribution over S. The visitation frequency can be defined as $\rho_{\mu}^{\pi} := (1-\gamma) \sum_{t=1}^{\infty} \gamma^{t-1} \mathbb{P}^{t-1}(\mu, \pi)$. Table 2 of the Supplementary Material summarizes all MDP notation.

The value function of π is defined as $V^{\pi}(s) := \mathbb{E}[\sum_{t=1}^{\infty} \gamma^{t-1}r_t \mid s_1 = s; \pi]$. Similarly, one can define $Q^{\pi}(s, a)$ by conditioning on the first action. The advantage function can then be defined as their difference (i.e. $A^{\pi}(s, a) := Q^{\pi}(s, a) - V^{\pi}(s)$). Generally, one can define the advantage/value of one policy with respect to another using $A^{\pi}(s, \pi') := \mathbb{E}[Q^{\pi}(s, a) - V^{\pi}(s)]$ and $Q^{\pi}(s, \pi') := \mathbb{E}[Q^{\pi}(s, a) \mid a \sim \pi'(\cdot |s)]$. Finally, the payoff of a policy $\eta_{\pi} := \mathbb{E}[V^{\pi}(s); s \sim \mu]$ is the average value over the initial states distribution of the MDP.

Probabilistic and mathematical notations. Sometimes we refer to $\int f(x)g(x)dx$ integrals as $\langle f,g \rangle_x$ Hilbert space inner products. Assuming that ζ and ν are two probabilistic densities, the Kulback-Liebler (KL) divergence is $D_{\mathrm{KL}}(\zeta|\nu) := \langle \zeta(x), \log(\frac{\zeta(x)}{\nu(x)}) \rangle_x$, the Total-Variation (TV) distance is $\mathrm{TV}(\zeta,\nu) =: \frac{1}{2} \langle |\zeta(x) - \nu(x)|, 1 \rangle_x$, and the Wasserstein distance is $W(\zeta,\nu) = \inf_{\gamma \in \Gamma(\zeta,\nu)} \langle ||x - y||, \gamma(x,y) \rangle_{x,y}$ where $\Gamma(\zeta,\nu)$ is the set of couplings for ζ and ν . We define $\mathrm{Lip}(f(x,y);x) := \sup_x ||\nabla_x f(x,y)||_2$ and assume the existence of $\mathrm{Lip}(Q^{\pi}(s,a);a)$ and $||\operatorname{Lip}(\nabla_s Q^{\pi}(s,a);a)||_2$ constants. Under this notation, the Rubinstein-Kantrovich (RK) duality states that the $|\langle \zeta(x) - \nu(x), f(x) \rangle_x| \leq W(\zeta,\nu) \cdot \mathrm{Lip}(f;x)$ bound is tight for all f. For brevity, we may abuse the notation and denote $\sup_s W(\pi_1(\cdot|s), \pi_2(\cdot|s))$ with $W(\pi_1, \pi_2)$ (and similarly for other measures). For parameterized policies, we define $\nabla_{\pi} f(\pi) := \nabla_{\theta} f(\pi)$ where π is parameterized by the vector θ . Table 1 of the Supplementary Material summarizes all these mathematical definitions.

Policy gradient preliminaries. The advantage decomposition lemma provides insight into the relationship between payoff improvements and advantages [23]. That is,

$$\eta_{\pi_2} - \eta_{\pi_1} = \frac{1}{1 - \gamma} \cdot \mathbb{E}_{s \sim \rho_{\mu}^{\pi_2}} [A^{\pi_1}(s, \pi_2)].$$
(1)

We will denote the current and the candidate next policy as π_1 and π_2 , respectively. Taking derivatives of both sides with respect to π_2 at π_1 yields

$$\nabla_{\pi_2} \eta_{\pi_2} = \frac{1}{1-\gamma} \bigg[\langle \nabla_{\pi_2} \rho_{\mu}^{\pi_2}(\cdot), A^{\pi_1}(\cdot, \pi_1) \rangle + \langle \rho_{\mu}^{\pi_1}(\cdot), \nabla_{\pi_2} A^{\pi_1}(\cdot, \pi_2) \rangle \bigg].$$
(2)

Since π_1 does not have any advantage over itself (i.e., $A^{\pi_1}(\cdot, \pi_1) = 0$), the first term is zero. Thus, the Policy Gradient (PG) theorem is derived as

$$\nabla_{\pi_2} \eta_{\pi_2} \Big|_{\pi_2 = \pi_1} = \frac{1}{1 - \gamma} \cdot \mathbb{E}_{s \sim \rho_{\mu}^{\pi_1}} [\nabla_{\pi_2} A^{\pi_1}(s, \pi_2)] \Big|_{\pi_2 = \pi_1}.$$
(3)

For policy iteration with function approximation, we assume π_2 and π_1 to be parameterized by θ_2 and θ_1 , respectively. One can view the PG theorem as a Taylor expansion of the payoff at θ_1 .

A brief introduction of the Conservative Policy Iteration (CPI) [23], the Trust Region Policy Optimization (TRPO) [47], the Proximal Policy Optimization (PPO) [48], the Deep Deterministic Policy Gradient (DDPG) [32], and the Twin-Delayed Deterministic Policy Gradient (TD3) [13] policy gradient methods is left to the Supplementary Material. Whether using deterministic policy gradients (e.g., DDPG and TD3) or stochastic policy gradients (e.g., TRPO and PPO), all these methods still perform stochastic search by adding stochastic noise to the deterministic policies to force exploration.

Reinforcement learning challenges. Non-local rewards and soft horizon scalability are two major challenges in reinforcement learning. Due to space constraints, we leave the discussion of these challenges with simple and intuitive numerical examples to the Supplementary Material. The rest of the paper assumes the reader's familiarity with these concepts.

2 Monotonic Policy Improvement Guarantee

We use the Wasserstein metric because it allows the effective measurement of distances between probability distributions or functions with non-overlapping support, such as deterministic policies, unlike the KL divergence or TV distance which are either unbounded or maximal in this case. The physical transition model's smoothness enables the use of the Wasserstein distance to regularize deterministic policies. Therefore, we make the following two assumptions about the transition model:

$$W(\mathbb{P}(\mu, \pi_1), \mathbb{P}(\mu, \pi_2)) \le L_{\pi} \cdot W(\pi_1, \pi_2), \tag{4}$$

$$W(\mathbb{P}(\mu_1, \pi), \mathbb{P}(\mu_2, \pi)) \le L_{\mu} \cdot W(\mu_1, \mu_2).$$
(5)

Also, we make the dynamics stability assumption $\sup \sum_{k=1}^{t} \hat{L}_{\mu,\pi_1,\pi_2}^{(k-1)} \prod_{i=k+1}^{t-1} \tilde{L}_{\mu,\pi_1,\pi_2}^{(i)} < \infty$, with the definitions of the new constants and further discussion of the implications deferred to the Supplementary Material where we also discuss Assumptions 4 and 5 and the existence of other Lipschitz constants which appear as coefficients in the final lower bound.

The advantage decomposition lemma can be rewritten as

$$\eta_{\pi_2} = \eta_{\pi_1} + \frac{1}{1 - \gamma} \cdot \mathbb{E}_{s \sim \rho_{\mu}^{\pi_1}} [A^{\pi_1}(s, \pi_2)] + \frac{1}{1 - \gamma} \cdot \langle \rho_{\mu}^{\pi_2} - \rho_{\mu}^{\pi_1}, A^{\pi_1}(\cdot, \pi_2) \rangle_s.$$
(6)

The $\langle \rho_{\mu}^{\pi_2} - \rho_{\mu}^{\pi_1}, A^{\pi_1}(\cdot, \pi_2) \rangle$ term has zero gradient at $\pi_2 = \pi_1$, which qualifies it to be crudely called "the second-order term". We dedicate a full section of our Supplementary Material to the theoretical derivations and proofs necessary to lower-bound this second-order term into an objective well-suited form for practical optimization. Next, we present the theoretical bottom line and the final bound:

$$\mathcal{L}_{\pi_{1}}^{\sup}(\pi_{2}) = \eta_{\pi_{1}} + \frac{1}{1 - \gamma} \mathbb{E}_{s \sim \rho_{\mu}^{\pi_{1}}} [A^{\pi_{1}}(s, \pi_{2})] - C_{2} \cdot \sup_{s} \left[W(\pi_{2}(a|s), \pi_{1}(a|s))^{2} \right] - C_{1} \cdot \sup_{s} \left[\left\| \nabla_{s'} W\left(\frac{\pi_{2}(a|s') + \pi_{1}(a|s)}{2}, \frac{\pi_{2}(a|s) + \pi_{1}(a|s')}{2} \right) \right\|_{s'=s} \right\|_{2}^{2} \right].$$
(7)

For brevity, we denote the $\|\nabla_{s'}W(\cdots)\|_{s'=s}\|_2^2$ expression as $\mathcal{L}_{G^2}(\pi_1, \pi_2; s)$ in the rest of the paper. We have $\eta_{\pi_2} \geq \mathcal{L}_{\pi_1}^{\sup}(\pi_2)$ and $\mathcal{L}_{\pi_1}^{\sup}(\pi_1) = \eta_{\pi_1}$. This facilitates the application of Theorem 2.1 as an instance of Minorization-Maximization algorithms [20].

Theorem 2.1. Successive maximization of \mathcal{L}^{sup} yields non-decreasing policy payoffs.

Proof. With
$$\pi_2 = \arg \max_{\pi} \mathcal{L}_{\pi_1}^{\mathrm{sup}}(\pi)$$
, we have $\mathcal{L}_{\pi_1}^{\mathrm{sup}}(\pi_2) \ge \mathcal{L}_{\pi_1}^{\mathrm{sup}}(\pi_1)$. Thus,
 $\eta_{\pi_2} \ge \mathcal{L}_{\pi_1}^{\mathrm{sup}}(\pi_2)$ and $\eta_{\pi_1} = \mathcal{L}_{\pi_1}^{\mathrm{sup}}(\pi_1) \Longrightarrow \eta_{\pi_2} - \eta_{\pi_1} \ge \mathcal{L}_{\pi_1}^{\mathrm{sup}}(\pi_2) - \mathcal{L}_{\pi_1}^{\mathrm{sup}}(\pi_1) \ge 0$. \Box (8)

Successive optimization of $\mathcal{L}_{\pi_1}^{\text{sup}}(\pi_2)$ generates non-decreasing payoffs. However, it is impractical due to the large number of constraints and statistical estimation of maximums. To mitigate this, we take a similar approach to TRPO and replace the maximums with expectations over the observations.

The coefficients C_1 and C_2 are dynamics-dependent. In the *basic variant* of our method, we used constant coefficients and a trust region. This yields the Truly Deterministic Policy Optimization (TDPO) as given in Algorithm 1. See the Supplementary Material for practical notes on the manual choice of C_1 and C_2 . Alternatively, one could adopt processes similar to Schulman et al. [47] where the IS-based advantage estimator used a line search for proper step size selection, or the adaptive penalty coefficient setting in Schulman et al. [49]. In the *advanced variant* of our method, we implement such a line search procedure by collecting samples from the environment and picking the coefficient yielding the best improvement. This comes at an increase in the sample complexity, but the benefits can outweigh the added costs. Furthermore, the exploration scale in the sampling oracle is adaptively tuned using the collected payoffs in the advanced variant; by constructing an importance sampling derivative estimate for the exploration scale parameter, stochastic gradient descent can be used to tune the exploration scale individually.

2.1 On the Interpretation of the Surrogate Function

For deterministic policies, the squared Wasserstein distance $W(\pi_2(a|s), \pi_1(a|s))^2$ degenerates to the Euclidean distance over the action space. Any policy defines a sensitivity matrix at a given

Algorithm 1 Truly Deterministic Policy Optimization (TDPO)

Require: Initial policy π_0 .

Require: Advantage estimator and sample collector oracle \mathbb{A}^{π} .

- 1: for k = 1, 2, ... do
- 2: Collect trajectories and construct the advantage estimator oracle \mathbb{A}^{π_k} .
- Compute the policy gradient g at $\theta_k : g \leftarrow \nabla_{\theta'} \mathbb{A}^{\pi_k}(\pi')|_{\pi'=\pi_k}$ 3:
- Construct a surrogate Hessian vector product oracle $v \to H \cdot v$ such that for $\theta' = \theta_k + \delta \theta$, 4:

$$\mathbb{E}_{s\sim\rho_{\mu}^{\pi_{k}}}\left[W(\pi'(a|s),\pi_{k}(a|s))^{2}\right] + \frac{C_{1}}{C_{2}}\mathbb{E}_{s\sim\rho_{\mu}^{\pi_{k}}}\left[\mathcal{L}_{G^{2}}(\pi',\pi_{k};s)\right] = \frac{1}{2}\delta\theta^{T}H\delta\theta + \text{h.o.t.}, \quad (9)$$

where h.o.t. denotes higher order terms in $\delta\theta$.

- Find the optimal update direction $\delta \theta^* = H^{-1}g$ using the Conjugate Gradient algorithm. 5:
- (**Basic Variant**) Determine the best step size α^* within the trust region: 6:

$$\alpha^* = \underset{\alpha}{\arg\max} g^T(\alpha\delta\theta^*) - \frac{C_2}{2}(\alpha\delta\theta^*)^T H(\alpha\delta\theta^*)$$

s.t. $\frac{1}{2}(\alpha^*\delta\theta^*)^T H(\alpha^*\delta\theta^*) \le \delta_{\max}^2$ (10)

- 7: (Advanced Variant) Determine the best step size α^* using a line-search procedure and pick the best one; each coefficient's performance can be evaluated by sampling from the environment.
- (Advanced Variant) Update the exploration scale in \mathbb{A}^{π} using the collected samples. 8:
- Update the policy parameters: $\theta_{k+1} \leftarrow \theta_k + \alpha^* \delta \theta^*$. 9:

10: end for

Algorithm 2 Deterministic Vine (DeVine) Policy Advantage Estimator

Require: The number of parallel workers K

- **Require:** A policy π , an exploration policy q, discrete time-step distribution $\nu(t)$, initial state distribution $\mu(s)$, and the discount factor γ .
- 1: Sample an initial state s_0 from μ , and then roll out a trajectory $\tau = (s_0, a_0, s_1, a_1, \cdots)$ using π .
- 2: for $k = 1, 2, \dots, K$ do
- 3:
- 4:
- Sample the integer number $t = t_k$ from ν . Compute the value $V^{\pi_1}(s_t) = \sum_{i=t}^{\infty} \gamma^{t-i} R(s_i, a_i)$. Reset the initial state to s_t , sample the first action a'_t according to $q(\cdot|s_t)$, and use π for the 5: rest of the trajectory. This will create $\tau' = (s_t, a'_t, s'_{t+1}, a'_{t+1}, \cdots)$. Compute the value $Q^{\pi_1}(s_t, a'_t) = \sum_{i=t}^{\infty} \gamma^{t-i} R(s'_i, a'_i)$.
- 6:

7: Compute the advantage
$$A^{\pi_1}(s_t, a'_t) = Q^{\pi}(s_t, a'_t) - V^{\pi}(s_t)$$
.

8: end for

9: Define
$$\mathbb{A}^{\pi_1}(\pi_2) := \frac{1}{K} \sum_{k=1}^K \frac{\dim(\mathcal{A}) \cdot \gamma^{t_k}}{\nu(t_k)} \cdot \frac{(\pi_2(s) - a_{t_k})^T (a'_{t_k} - a_{t_k})}{(a'_{t_k} - a_{t_k})^T (a'_{t_k} - a_{t_k})} \cdot A^{\pi_1}(s_{t_k}, a'_{t_k}).$$

10: Return $\mathbb{A}^{\pi_1}(\pi_2)$ and $\nabla_{\pi_2}\mathbb{A}^{\pi_1}(\pi_2)$ as unbiased estimators for $E_{s\sim\rho_{\mu}^{\pi_1}}[A^{\pi_1}(s,\pi_2)]$ and the PG.

state s, which is the Jacobian matrix of the policy output with respect to s. The policy sensitivity term $\mathcal{L}_{G^2}(\pi_1, \pi_2; s)$ is essentially the squared Euclidean distance over the action-to-observation Jacobian matrix elements. In other words, our surrogate prefers to step in directions where the action-to-observation sensitivity is preserved within updates.

Although our surrogate uses a metric distance instead of the traditional non-metric measures for regularization, we do not consider this sole replacement a major contribution. The squared Wasserestein distance and the KL divergence of two identically-scaled Gaussian distributions are the same up to a constant (i.e., $D_{\text{KL}}(\mathcal{N}(m_1,\sigma) \| \mathcal{N}(m_2,\sigma)) = W(\mathcal{N}(m_1,\sigma), \mathcal{N}(m_2,\sigma))^2/2\sigma^2)$. On the other hand, our surrogate's compatibility with deterministic policies makes it a valuable asset for our policy gradient algorithm; both $W(\pi_2(a|s), \pi_1(a|s))^2$ and $\mathcal{L}_{G^2}(\pi_1, \pi_2; s)$ can be evaluated for two deterministic policies π_1 and π_2 numerically without any approximations to overcome singularities.

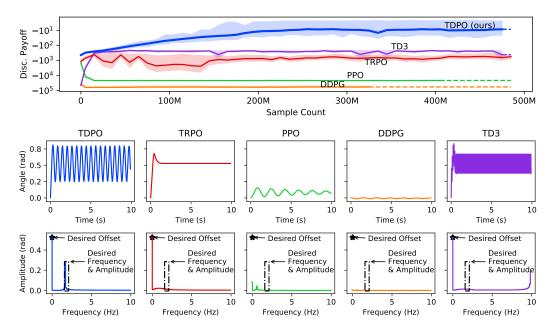


Figure 1: Results for the simple pendulum with non-local rewards. Upper panel: training curves with empirical discounted payoffs. Lower panels: trajectories in both the time domain and frequency domain, showing target values of oscillation frequency, amplitude, and offset. The basic variant of our method (non-adaptive exploration scales and update coefficients) was used in this experiment.

3 Model-Free Estimation of Policy Gradient

The DeVine advantage estimator is formally defined in Algorithm 2. Unlike DDPG and TD3, the DeVine estimator allows our method to perform *deterministic search* by not consistently injecting noise in actions for exploration. Under deterministic dynamics and policies, if DeVine samples each dimension at each time-step exactly once then in the limit of small exploration scale σ it can produce exact advantages, as stated in Theorem 3.1, whose proof is deferred to the Supplementary Material.

Theorem 3.1. Assume a finite horizon MDP with both deterministic transition dynamics P and initial distribution μ , with maximal horizon length of H. Define $K = H \cdot \dim(\mathcal{A})$, a uniform ν , and $q(s; \sigma) = \pi_1(s) + \sigma \mathbf{e}_j$ in Algorithm 2 with \mathbf{e}_j being the j^{th} basis element for \mathcal{A} . If the (j, t_k) pairs are sampled to exactly cover $\{1, \dots, \dim(\mathcal{A})\} \times \{1, \dots, H\}$, then we have

$$\lim_{\sigma \to 0} \nabla_{\pi_2} \mathbb{A}^{\pi_1}(\pi_2) \big|_{\pi_2 = \pi_1} = \nabla_{\pi_2} \eta_{\pi_2} \big|_{\pi_2 = \pi_1}.$$
 (11)

Theorem 3.1 provides a guarantee for recovering the exact policy gradient if the initial state distribution was deterministic and all time-steps of the trajectory were used to branch vine trajectories. Although this theorem sets the stage for computing a fully deterministic gradient, stochastic approximation can be used in Algorithm 2 by randomly sampling a small set of states for advantage estimation. In other words, Theorem 3.1 would use ν to deterministically sample all trajectory states, whereas this is not a practical requirement for Algorithm 2 and the gradients are still unbiased if a random set of vine branches is used.

The DeVine estimator can be advantageous in at least two scenarios. First, in the case of rewards that cannot be decomposed into summations of immediate rewards. For example, overshoot penalizations or frequency-based rewards as used in robotic systems are non-local. DeVine can be robust to non-local rewards as it is insensitive to whether the rewards were applied immediately or after a long period. Second, DeVine can be an appropriate choice for systems that are sensitive to the injection of noise, such as high-bandwidth robots with natural resonant frequencies. In such cases, using white (or colored) noise for exploration can excite these resonant frequencies and cause instability, making learning difficult. DeVine avoids the need for constant noise injection.

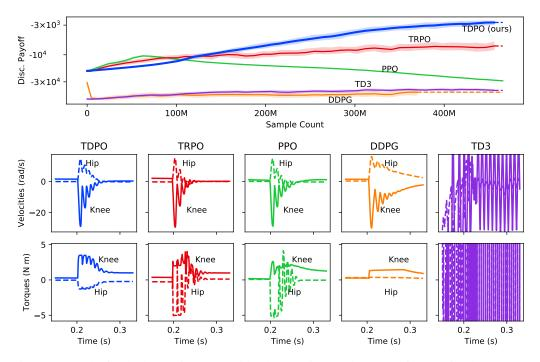


Figure 2: Results for the leg environment with a long horizon and resonant frequencies due to ground compliance. Upper panel: training curves with empirical discounted payoffs. Lower panel: partial trajectories, restricted to times shortly before and after impact with the ground. Note the oscillations at about 100 Hz that appear just after the impact at 0.2 s—these oscillations are evidence of a resonant frequency. The basic variant of our method (non-adaptive exploration scales and update coefficients) was used in this experiment.

4 Experiments

The next three subsections show challenging robotic control tasks including frequency-based nonlocal rewards, long horizons, and sensitivity to resonant frequencies. In Sections 4.1 and 4.2, we use the basic variant of our method (i.e., fixed exploration scale and update coefficient hyper-parameters throughout the training). This will facilitate a better understanding of our core method's capabilities without any additional tweaks. See the Supplementary Material for a comparison on traditional gym environments, where the basic variant of TDPO works similarly to existing methods. Section 4.3 includes the most difficult setting in our paper, where we use the advanced variant of our method (i.e., with line-search the update coefficient and adaptive exploration scales).

4.1 An Environment with Non-Local Rewards¹

The first environment that we consider is a simple pendulum. The transition function is standard—the states are joint angle and joint velocity, and the action is joint torque. The reward function is non-standard—rather than define a local reward in the time domain with the goal of making the pendulum stand upright (for example), we define a non-local reward in the frequency domain with the goal of making the pendulum oscillate with a desired frequency and amplitude about a desired offset. In particular, we compute this non-local reward by taking the Fourier transform of the joint angle signal over the entire trajectory and by penalizing differences between the resulting power spectrum and a desired power spectrum. We apply this non-local reward at the last time-step of the trajectory. Implementation details and similar results for more pendulum variants are left to the Supplementary Material.

¹Non-local rewards are reward functions of the entire trajectory whose payoffs cannot be decomposed into the sum of terms such as $\eta = \sum_{t} f_t(s_t, a_t)$, where functions f_t only depend on nearby states and actions. An example non-local reward is one that depends on the Fourier transform of the complete trajectory signal.

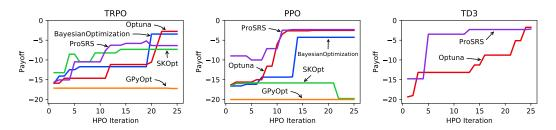


Figure 3: The best payoff vs. the Hyper-Parameter Optimization (HPO) iteration on a short-horizon variant of the legged robotic environment. The HPOs are performed for each of the TRPO, PPO, and TD3 methods in a separate panel. DDPG is a special case of TD3 with HPO. Since TD3 was considerably more expensive, we only show Optuna and ProSRS for it.

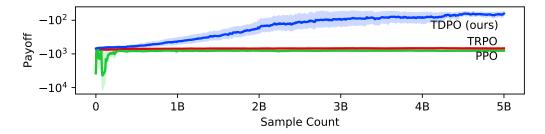


Figure 4: Post Hyper-Parameter Optimization (HPO) training curves with the best settings found for TRPO and PPO compared to the advanced variant of our method (TDPO with adaptive exploration scales and line search). TD3 had a significantly poor performance in the initial parameter sweeps. Due to resource limitations and poor initial performance, we excluded TD3 from this experiment.

Figure 1 shows training curves for TDPO (our method) as compared to TRPO, PPO, DDPG, and TD3. These results were averaged over 25 experiments in which the desired oscillation frequency was 1.7 Hz (different from the pendulum's natural frequency of 0.5 Hz), the desired oscillation amplitude was 0.28 rad, and the desired offset was 0.52 rad. Figure 1 also shows trajectories obtained by the best agents from each method. TDPO (our method) was able to learn high-reward behavior and to achieve the desired frequency, amplitude, and offset. TRPO was able to learn the correct offset but did not produce any oscillatory behavior. TD3 also learned the correct offset, but could not produce desirable oscillations. PPO and DDPG failed to learn any desired behavior.

4.2 An Environment with Long Horizon and Resonant Frequencies²

The second environment that we consider is a single leg from a quadruped robot [41]. This leg has two joints, a "hip" and a "knee," about which it is possible to exert torques. The hip is attached to a slider that confines motion to a vertical line above flat ground. We assume the leg is dropped from some height above the ground and the task is to recover from this drop and to stand upright at rest after impact. States given to the agent are the angle and velocity of each joint (slider position and velocity are hidden), and actions are the joint torques. The reward function penalizes difference from an upright posture, slipping or chattering at the contact between the foot and the ground, non-zero joint velocities, and steady-state joint torque deviations. We use the open-source MuJoCo software for simulation [52], with high-fidelity models of ground compliance, motor nonlinearity, and joint friction. The control loop rate is 4000 Hz and the rollout length is 2 s, resulting in a horizon of 8000 steps. Implementation details are left to the Supplementary Material.

²Resonant frequencies are a concept from control theory. In the frequency domain, signals of certain frequencies are excited more than others when applied to a system. This is captured by the frequency-domain transfer function of the system, which may have a peak of magnitude greater than one. The resonant frequency is the frequency at which the frequency-domain transfer function has the highest amplitude. Common examples of systems with a resonant frequency include the undamped pendulum, which oscillates at its natural frequency, and RLC circuits which have characteristic frequencies at which they are most excitable. See Chapter 8 of Kuo and Golnaraghi [31] for more information.

Figure 2 shows training curves for TDPO (our method) as compared to TRPO, PPO, DDPG and TD3. These results were averaged over 75 experiments. A discount factor of $\gamma = 0.99975$ was chosen for all methods, where $(1 - \gamma)^{-1}$ is half the trajectory length. Similarly, the GAE factors for PPO and TRPO were scaled up to 0.99875 and 0.9995, respectively, in proportion to the trajectory length. Figure 2 also shows trajectories obtained by the best agents from each method. TDPO (our method) was able to learn high-reward behavior. TRPO, PPO, DDPG, and TD3 were not.

We hypothesize that the reason for this difference in performance is that TDPO better handles the combination of two challenges presented by the leg environment—an unusually long time horizon (8000 steps) and the existence of a resonant frequency that results from compliance between the foot and the ground (note the oscillations at a frequency of about 100 Hz that appear in the trajectories after impact). Both high-speed control loops and resonance due to ground compliance are common features of real-world legged robots to which TDPO seems to be more resilient.

4.3 Practical Training and Hardware Implementation

For the most realistic setting, we take the environment from the previous section and make it highly stochastic by (a) injecting noise into the transition dynamics P, and (b) making the initial state distribution μ as random as physically possible. We also systematically perform Hyper-Parameter Optimization (HPO) on all methods to allow the most fair comparison.

The choice of the HPO method can have a significant impact on the RL agent's performance. We consider a list of five off-the-shelf HPO implementations and run them in their default settings: Optuna [2], BayesianOptimization [39], Scikit-Optimize [17], GPyOpt [15], and ProSRS [50]. These implementations include a range of HPO methods, including Gaussian processes and tree Parzen estimators. For better performance, HPO methods need a reasonable set of initial hyper-parameter guesses. For this, we perform a one-variable-ata-time parameter sweep along every hyper-parameter near the RL method's default hyper-parameters. These parameter sweep results are then input to each HPO method for full optimization. Using all HPO algorithms for all RL methods in the long-horizon environment (where each full training run takes 5 billion samples) is computationally infeasible. To pick the best HPO method, we benchmark a short-horizon environment with only 200 time-steps in a trajectory. The result is shown in Figure 3 (see the Supplementary Material for full details on the HPO methods). Overall, we found that Optuna and




Figure 5: The simulation-toreal transfer of the best TDPO agent to perform a successful drop test at 4 kHz control rate.

ProSRS are the best HPO methods on the test problem. Since Optuna is widely-tested and arguably the most popular HPO library, we pick it as the main HPO method for our long-horizon environment.

We repeat the same HPO procedure on the long-horizon environment using Optuna, and pick the best hyper-parameters found in the course of HPO for a final training. Figure 4 shows this final training. TDPO shows superior performance in this highly stochastic environment, and such benefits cannot be obtained by merely performing HPO on other methods. To showcase the practicality of our method, we picked the best TDPO trained agent, and implemented it on the physical hardware. The transferred agent was able to successfully perform drop-and-catch tests on the robot system at 4 kHz, with both global control and suppression of high-frequency transients. Figure 5 shows a glimpse of this test, and a short video is also included in the code repository.

5 Discussion

We proposed a deterministic policy gradient method (TDPO: Truly Deterministic Policy Optimization) based on the use of a deterministic Vine (DeVine) gradient estimator and the Wasserstein metric. We proved monotonic payoff guarantees for our method, and defined a novel surrogate for policy optimization. We showed numerical evidence for superior performance with non-local rewards defined in the frequency domain and a realistic long-horizon resonant environment. This method enables applications of policy gradient to customize frequency response characteristics of agents. Our work assumed continuous environments, and future work should include the adaptation of our method to environments with discrete state and action spaces.

References

- Mohammed Amin Abdullah, Hang Ren, Haitham Bou Ammar, Vladimir Milenkovic, Rui Luo, Mingtian Zhang, and Jun Wang. Wasserstein robust reinforcement learning. *arXiv preprint* arXiv:1907.13196, 2019.
- [2] Takuya Akiba, Shotaro Sano, Toshihiko Yanase, Takeru Ohta, and Masanori Koyama. Optuna: A next-generation hyperparameter optimization framework. In *Proceedings of the 25rd ACM SIGKDD International Conference on Knowledge Discovery and Data Mining*, 2019.
- [3] Dario Amodei, Chris Olah, Jacob Steinhardt, Paul Christiano, John Schulman, and Dan Mané. Concrete problems in ai safety. *arXiv preprint arXiv:1606.06565*, 2016.
- [4] Martin Arjovsky, Soumith Chintala, and Léon Bottou. Wasserstein gan. *arXiv preprint arXiv:1701.07875*, 2017.
- [5] Kavosh Asadi, Dipendra Misra, and Michael L Littman. Lipschitz continuity in model-based reinforcement learning. *arXiv preprint arXiv:1804.07193*, 2018.
- [6] Vahid Behzadan and Arslan Munir. Vulnerability of deep reinforcement learning to policy induction attacks. In *International Conference on Machine Learning and Data Mining in Pattern Recognition*, pages 262–275. Springer, 2017.
- [7] Shalabh Bhatnagar, Doina Precup, David Silver, Richard S Sutton, Hamid R Maei, and Csaba Szepesvári. Convergent temporal-difference learning with arbitrary smooth function approximation. In Advances in neural information processing systems, pages 1204–1212, 2009.
- [8] Christoph Dann and Emma Brunskill. Sample complexity of episodic fixed-horizon reinforcement learning. In Advances in Neural Information Processing Systems, pages 2818–2826, 2015.
- [9] Prafulla Dhariwal, Christopher Hesse, Oleg Klimov, Alex Nichol, Matthias Plappert, Alec Radford, John Schulman, Szymon Sidor, Yuhuai Wu, and Peter Zhokhov. Openai baselines. https://github.com/openai/baselines, 2017.
- [10] Barzin Doroodgar, Yugang Liu, and Goldie Nejat. A learning-based semi-autonomous controller for robotic exploration of unknown disaster scenes while searching for victims. *IEEE Transactions on Cybernetics*, 44(12):2719–2732, 2014.
- [11] Yan Duan, Xi Chen, Rein Houthooft, John Schulman, and Pieter Abbeel. Benchmarking deep reinforcement learning for continuous control. In *International Conference on Machine Learning*, pages 1329–1338, 2016.
- [12] Norman Ferns, Prakash Panangaden, and Doina Precup. Metrics for markov decision processes with infinite state spaces. *arXiv preprint arXiv:1207.1386*, 2012.
- [13] Scott Fujimoto, Herke Van Hoof, and David Meger. Addressing function approximation error in actor-critic methods. *arXiv preprint arXiv:1802.09477*, 2018.
- [14] Xavier Glorot and Yoshua Bengio. Understanding the difficulty of training deep feedforward neural networks. In *Proceedings of the thirteenth international conference on artificial intelligence and statistics*, pages 249–256, 2010.
- [15] Javier González, Zhenwen Dai, Philipp Hennig, and Neil Lawrence. Batch bayesian optimization via local penalization. In *Artificial intelligence and statistics*, pages 648–657. PMLR, 2016.
- [16] Tuomas Haarnoja, Aurick Zhou, Pieter Abbeel, and Sergey Levine. Soft actor-critic: Offpolicy maximum entropy deep reinforcement learning with a stochastic actor. *arXiv preprint arXiv:1801.01290*, 2018.
- [17] Tim Head, MechCoder, Gilles Louppe, Iaroslav Shcherbatyi, fcharras, Zé Vinícius, cmmalone, Christopher Schröder, nel215, Nuno Campos, Todd Young, Stefano Cereda, Thomas Fan, rene rex, Kejia (KJ) Shi, Justus Schwabedal, carlosdanielcsantos, Hvass-Labs, Mikhail Pak, SoManyUsernamesTaken, Fred Callaway, Loïc Estève, Lilian Besson, Mehdi Cherti, Karlson

Pfannschmidt, Fabian Linzberger, Christophe Cauet, Anna Gut, Andreas Mueller, and Alexander Fabisch. scikit-optimize/scikit-optimize: v0.5.2, March 2018. URL https://doi.org/10.5281/zenodo.1207017.

- [18] Ashley Hill, Antonin Raffin, Maximilian Ernestus, Adam Gleave, Anssi Kanervisto, Rene Traore, Prafulla Dhariwal, Christopher Hesse, Oleg Klimov, Alex Nichol, Matthias Plappert, Alec Radford, John Schulman, Szymon Sidor, and Yuhuai Wu. Stable baselines. https: //github.com/hill-a/stable-baselines, 2018.
- [19] Karl Hinderer. Lipschitz continuity of value functions in markovian decision processes. Mathematical Methods of Operations Research, 62(1):3–22, 2005.
- [20] David R Hunter and Kenneth Lange. A tutorial on mm algorithms. *The American Statistician*, 58(1):30–37, 2004.
- [21] Jemin Hwangbo, Joonho Lee, Alexey Dosovitskiy, Dario Bellicoso, Vassilios Tsounis, Vladlen Koltun, and Marco Hutter. Learning agile and dynamic motor skills for legged robots. *Science Robotics*, 4(26):eaau5872, 2019.
- [22] Nan Jiang and Alekh Agarwal. Open problem: The dependence of sample complexity lower bounds on planning horizon. In *Conference On Learning Theory*, pages 3395–3398, 2018.
- [23] Sham Kakade and John Langford. Approximately optimal approximate reinforcement learning. In *ICML*, volume 2, pages 267–274, 2002.
- [24] Sham M Kakade. A natural policy gradient. In *Advances in neural information processing systems*, pages 1531–1538, 2002.
- [25] Sham Machandranath Kakade et al. *On the sample complexity of reinforcement learning*. PhD thesis, University of London London, England, 2003.
- [26] Nathan Kallus and Masatoshi Uehara. Efficiently breaking the curse of horizon in off-policy evaluation with double reinforcement learning. *arXiv*, pages arXiv–1909, 2019.
- [27] Nathan Kallus and Masatoshi Uehara. Statistically efficient off-policy policy gradients. *arXiv* preprint arXiv:2002.04014, 2020.
- [28] Michael Kearns, Yishay Mansour, and Andrew Y Ng. A sparse sampling algorithm for nearoptimal planning in large markov decision processes. *Machine learning*, 49(2-3):193–208, 2002.
- [29] Michael J Kearns, Yishay Mansour, and Andrew Y Ng. Approximate planning in large pomdps via reusable trajectories. In Advances in Neural Information Processing Systems, pages 1001– 1007, 2000.
- [30] Diederik P Kingma and Jimmy Ba. Adam: A method for stochastic optimization. *arXiv preprint arXiv:1412.6980*, 2014.
- [31] Benjamin C. Kuo and Farid Golnaraghi. Automatic Control Systems. John Wiley & Sons, Inc., USA, 8th edition, 2002. ISBN 0471134767.
- [32] Timothy P Lillicrap, Jonathan J Hunt, Alexander Pritzel, Nicolas Heess, Tom Erez, Yuval Tassa, David Silver, and Daan Wierstra. Continuous control with deep reinforcement learning. arXiv preprint arXiv:1509.02971, 2015.
- [33] Qiang Liu, Lihong Li, Ziyang Tang, and Dengyong Zhou. Breaking the curse of horizon: Infinite-horizon off-policy estimation. In Advances in Neural Information Processing Systems, pages 5356–5366, 2018.
- [34] Hongzi Mao, Mohammad Alizadeh, Ishai Menache, and Srikanth Kandula. Resource management with deep reinforcement learning. In *Proceedings of the 15th ACM Workshop on Hot Topics in Networks*, pages 50–56, 2016.
- [35] Leonard Meirovitch. *Elements of vibration analysis*. McGraw-Hill Science, Engineering & Mathematics, 1975.

- [36] Volodymyr Mnih, Koray Kavukcuoglu, David Silver, Andrei A Rusu, Joel Veness, Marc G Bellemare, Alex Graves, Martin Riedmiller, Andreas K Fidjeland, Georg Ostrovski, et al. Human-level control through deep reinforcement learning. *Nature*, 518(7540):529–533, 2015.
- [37] Ngoc Duy Nguyen, Thanh Nguyen, Saeid Nahavandi, Asim Bhatti, and Glenn Guest. Manipulating soft tissues by deep reinforcement learning for autonomous robotic surgery. In 2019 IEEE International Systems Conference (SysCon), pages 1–7. IEEE, 2019.
- [38] Farzad Niroui, Kaicheng Zhang, Zendai Kashino, and Goldie Nejat. Deep reinforcement learning robot for search and rescue applications: Exploration in unknown cluttered environments. *IEEE Robotics and Automation Letters*, 4(2):610–617, 2019.
- [39] Fernando Nogueira. Bayesian Optimization: Open source constrained global optimization tool for Python, 2014–. URL https://github.com/fmfn/BayesianOptimization.
- [40] Aldo Pacchiano, Jack Parker-Holder, Yunhao Tang, Anna Choromanska, Krzysztof Choromanski, and Michael Jordan. Learning to score behaviors for guided policy optimization. arXiv preprint arXiv:1906.04349, 2019.
- [41] Hae-Won Park, Patrick M Wensing, and Sangbae Kim. High-speed bounding with the mit cheetah 2: Control design and experiments. *The International Journal of Robotics Research*, 36 (2):167–192, 2017.
- [42] Matteo Pirotta, Marcello Restelli, and Luca Bascetta. Policy gradient in lipschitz markov decision processes. *Machine Learning*, 100(2-3):255–283, 2015.
- [43] Mariya Popova, Olexandr Isayev, and Alexander Tropsha. Deep reinforcement learning for de novo drug design. *Science advances*, 4(7):eaap7885, 2018.
- [44] André Preumont and Kazuto Seto. Active control of structures. John Wiley & Sons, 2008.
- [45] Emmanuel Rachelson and Michail G. Lagoudakis. On the locality of action domination in sequential decision making. In 11th International Symposium on Artificial Intelligence and Mathematics (ISIAM 2010), pages 1–8, Fort Lauderdale, US, 2010. URL https://oatao. univ-toulouse.fr/17977/.
- [46] David Rohde, Stephen Bonner, Travis Dunlop, Flavian Vasile, and Alexandros Karatzoglou. Recogym: A reinforcement learning environment for the problem of product recommendation in online advertising. arXiv preprint arXiv:1808.00720, 2018.
- [47] John Schulman, Sergey Levine, Pieter Abbeel, Michael Jordan, and Philipp Moritz. Trust region policy optimization. In *International conference on machine learning*, pages 1889–1897, 2015.
- [48] John Schulman, Philipp Moritz, Sergey Levine, Michael Jordan, and Pieter Abbeel. Highdimensional continuous control using generalized advantage estimation. *arXiv preprint arXiv:1506.02438*, 2015.
- [49] John Schulman, Filip Wolski, Prafulla Dhariwal, Alec Radford, and Oleg Klimov. Proximal policy optimization algorithms. *arXiv preprint arXiv:1707.06347*, 2017.
- [50] Chenchao Shou and Matthew West. A tree-based radial basis function method for noisy parallel surrogate optimization. *arXiv preprint arXiv:1908.07980*, 2019.
- [51] David Silver, Guy Lever, Nicolas Heess, Thomas Degris, Daan Wierstra, and Martin Riedmiller. Deterministic policy gradient algorithms. In *ICML*, 2014.
- [52] Emanuel Todorov, Tom Erez, and Yuval Tassa. Mujoco: A physics engine for model-based control. In 2012 IEEE/RSJ International Conference on Intelligent Robots and Systems, pages 5026–5033. IEEE, 2012.
- [53] Cédric Villani. *Optimal transport: old and new*, volume 338. Springer Science & Business Media, 2008.

- [54] Ruosong Wang, Simon S Du, Lin F Yang, and Sham M Kakade. Is long horizon reinforcement learning more difficult than short horizon reinforcement learning? *arXiv preprint arXiv:2005.00527*, 2020.
- [55] Ronald J Williams. Simple statistical gradient-following algorithms for connectionist reinforcement learning. *Machine learning*, 8(3-4):229–256, 1992.
- [56] Yuhuai Wu, Elman Mansimov, Roger B Grosse, Shun Liao, and Jimmy Ba. Scalable trust-region method for deep reinforcement learning using kronecker-factored approximation. In *Advances in neural information processing systems*, pages 5279–5288, 2017.
- [57] Sangdoo Yun, Jongwon Choi, Youngjoon Yoo, Kimin Yun, and Jin Young Choi. Action-decision networks for visual tracking with deep reinforcement learning. In *Proceedings of the IEEE conference on computer vision and pattern recognition*, pages 2711–2720, 2017.
- [58] Zhenpeng Zhou, Xiaocheng Li, and Richard N Zare. Optimizing chemical reactions with deep reinforcement learning. *ACS central science*, 3(12):1337–1344, 2017.

A Appendix

A.1 Tables of Notation

The same mathematical definitions and notations used in the paper were re-introduced and summarized in two tables; Table 1 describes the mathematical functions and operators used throughout the paper, and Table 2 describes the notations needed to define the Markov Decision Process (MDP). The tables consist of two columns; one showing or defining the notation, and the other includes the name in which the same notation was called in the paper.

| Name | Mathematical Definition or Description | | |
|---------------------------------------|---|--|--|
| Value function | $\begin{vmatrix} V^{\pi}(s) := \frac{1}{1 - \gamma} \mathbb{E}_{\substack{s_t \sim \rho_{\mu}^{\pi} \\ a_t \sim \pi(s_t)}} [R(s_t, a_t)] \\ = \mathbb{E}[\sum_{t=1}^{\infty} \gamma^{t-1} R(s_t, a_t) s_1 = s, a_t \sim \pi(s_t), s_{t+1} \sim P(s_t, a_t)]. \end{aligned}$ | | |
| Q-Value function | $Q^{\pi}(s,a) := R(s,a) + \gamma \cdot \mathbb{E}_{s' \sim P(s,a)}[V^{\pi}(s')]$ | | |
| Advantage function | $A^{\pi}(s,a) := Q^{\pi}(s,a) - V^{\pi}(s).$ | | |
| Advantage function | $A^{\pi}(s,\pi') := \mathbb{E}_{a \sim \pi'(s)}[A^{\pi}(s,a)].$ | | |
| Arbitrary functions | f and g are arbitrary functions used next. | | |
| Arbitrary distributions | ν and ζ are arbitrary probability distributions used next. | | |
| Hilbert inner product | $\langle f,g \rangle_x := \int f(x)g(x) \mathrm{d}x$ | | |
| Kulback-Liebler (KL) divergence | $D_{\mathrm{KL}}(\zeta \nu) := \langle \zeta(x), \log(\frac{\zeta(x)}{\nu(x)}) \rangle_x = \int \zeta(x) \log(\frac{\zeta(x)}{\nu(x)}) \mathrm{d}x$ | | |
| Total Variation (TV) distance | $TV(\zeta,\nu) := \frac{1}{2} \langle \zeta(x) - \nu(x) , 1 \rangle_x = \frac{1}{2} \int \zeta(x) - \nu(x) dx.$ | | |
| Coupling set | $\Gamma(\zeta,\nu)$ is the set of couplings for ζ and ν . | | |
| Wasserstein distance | $W(\zeta,\nu) = \inf_{\gamma \in \Gamma(\zeta,\nu)} \langle \ x - y\ , \gamma(x,y) \rangle_{x,y}.$ | | |
| Policy Wasserstein dis- tance | $W(\pi_1, \pi_2) := \sup_{s \in \mathcal{S}} W(\pi_1(\cdot s), \pi_2(\cdot s)).$ | | |
| Lipschitz Constant | $\operatorname{Lip}(f(x,y);x) := \sup_{x} \ \nabla_{x} f(x,y)\ _{2}.$ | | |
| Rubinstein-Kantrovich (RK) duality | $ \langle \zeta(x) - \nu(x), f(x) \rangle_x \le W(\zeta, \nu) \cdot \operatorname{Lip}(f; x).$ | | |

Table 1: The mathematical notations used throughout the paper.

| Mathematical Notation | Name and Description |
|--|--|
| S | This is the state space of the MDP. |
| \mathcal{A} | This is the action space of the MDP. |
| γ | This is the discount factor of the MDP. |
| $R:\mathcal{S}\times\mathcal{A}\to\mathbb{R}$ | This is the reward function of the MDP. |
| μ | This is the initial state distribution of the MDP over the state space. |
| Δ | $\Delta(\mathcal{F})$ is the set of all probability distributions over the arbitrary set \mathcal{F} (otherwise known as the Credal set of \mathcal{F}). |
| π | In general, π denotes the policy of the MDP. However, the output argument type could vary in the text. See the next lines. |
| $\pi: \mathcal{S} \to \Delta(\mathcal{A})$ | Given a state $s \in S$, $\pi(s)$ and $\pi(\cdot s)$ denote the action distribution suggested by the policy π . |
| | In other words, $a \sim \pi(s)$ and $a \sim \pi(\cdot s)$. |
| $\pi_{	ext{det}}:\mathcal{S} ightarrow\mathcal{A}$ | For a deterministic policy π_{det} , the unique action <i>a</i> suggested by the policy given the state <i>s</i> can be denoted by $\pi(s)$ specially. |
| | In other words, $a = \pi_{det}(s)$. |
| <u>П</u> | Π is the set of all policies (i.e., $\forall \pi : \pi \in \Pi$). |
| Р | In general, P denotes the transition dynamics model of the MDP. However, the input argument types could vary throughout the text. See the next lines for more clarification. |
| $P:\mathcal{S}\times\mathcal{A}\to\Delta(\mathcal{S})$ | Given a particular state s and action a, $P(s, a)$ will be the next state distribution of the transition dynamics (i.e. $s' \sim P(s, a)$ where s' denotes the next state after applying s, a to the transition P). |
| $P:\Delta(\mathcal{S})\times\mathcal{A}\to\Delta(\mathcal{S})$ | This is a generalization of the transition dynamics to accept state distributions as input. In other words, $P(\nu_s, a) := \mathbb{E}_{s \sim \nu_s}[P(s, a)].$ |
| $P: \mathcal{S} \times \Delta(\mathcal{A}) \to \Delta(\mathcal{S})$ | This is a generalization of the transition dynamics to accept action distributions as input. In other words, $P(s, \nu_a) := \mathbb{E}_{a \sim \nu_a}[P(s, a)].$ |
| $\mathbb{P}: \Delta(\mathcal{S}) \times \Pi \to \Delta(\mathcal{S})$ | This is a generalization of the transition dynamics to accept a state distribution and a policy as input. Given an arbitrary state distribution ν_s and a policy π , and $\mathbb{P}(\nu_s, \pi)$ will be the next state distribution given that the state is sampled from ν_s and the action is sampled from the $\pi(s)$ distribution. |
| | In other words, we have $\mathbb{P}(\nu_s, \pi) := \mathbb{E}_{\substack{s \sim \nu_s \\ a \sim \pi(s)}} [P(s, a)].$ |
| $\mathbb{P}^t: \Delta(\mathcal{S}) \times \Pi \to \Delta(\mathcal{S})$ | This is the <i>t</i> -step transition dynamics generalization. Given an arbitrary state distribution ν_s and a policy π and non-negative integer <i>t</i> , one can define \mathbb{P}^t recursively as $\mathbb{P}^0(\nu_s, \pi) := \nu_s$ and $\mathbb{P}^t(\nu_s, \pi) := \mathbb{P}(\mathbb{P}^{t-1}(\nu_s, \pi), \pi)$. |
| $ ho_{\mu}^{\pi}$ | The discounted visitation frequency ρ_{μ}^{π} is a distribution over S , and can be defined as $\rho_{\mu}^{\pi} := (1 - \gamma) \sum_{t=0}^{\infty} \gamma^{t} \mathbb{P}^{t}(\mu, \pi)$. |
| Table | 2: The MDP notations used throughout the paper. |

Table 2: The MDP notations used throughout the paper.

A.2 Brief Introduction to Policy Gradient Methods

Conservative Policy Iteration (CPI) [23] was one of the early dimensionally consistent methods with a surrogate of the form $\mathcal{L}_{\pi_1}(\pi_2) = \eta_{\pi_1} + \frac{1}{1-\gamma} \cdot \mathbb{E}_{s \sim \rho_{\mu}^{\pi_1}} [A^{\pi_1}(s, \pi_2)] - \frac{C}{2} \operatorname{TV}^2(\pi_1, \pi_2)$. The *C* coefficient guarantees non-decreasing payoffs. However, CPI is limited to linear function approximation classes due to the update rule $\pi_{\text{new}} \leftarrow (1 - \alpha)\pi_{\text{old}} + \alpha\pi'$. This lead to the design of the Trust Region Policy Optimization (TRPO) [47] algorithm.

TRPO exchanged the bounded squared TV distance with the KL divergence by lower bounding it using the Pinsker inequality. This made TRPO closer to the Natural Policy Gradient algorithm[24], and for Gaussian policies, the modified terms had similar Taylor expansions within small trust regions. Confined trust regions are a stable way of making large updates and avoiding pessimistic coefficients. For gradient estimates, TRPO used Importance Sampling (IS) with a baseline shift:

$$\nabla_{\theta_2} \mathbb{E}_{s \sim \rho_{\mu}^{\pi_1}} [A^{\pi_1}(s, \pi_2)] \Big|_{\theta_2 = \theta_1} = \nabla_{\theta_2} \mathbb{E}_{\substack{s \sim \rho_{\mu}^{\pi_1} \\ a \sim \pi_1(\cdot|s)}} \left[Q^{\pi_1}(s, a) \frac{\pi_2(a|s)}{\pi_1(a|s)} \right] \Big|_{\theta_2 = \theta_1}.$$
 (12)

While empirical $\mathbb{E}[A^{\pi_1}(s, \pi_2)]$ and $\mathbb{E}[Q^{\pi_1}(s, \pi_2)]$ estimates yield identical variances in principle, the importance sampling estimator in (12) imposes larger variances. Later, Proximal Policy Optimization (PPO) [48] proposed utilizing the Generalized Advantage Estimation (GAE) method for variance reduction and incorporated first-order smoothing like ADAM [30]. GAE employed Temporal-Difference (TD) learning [7] for variance reduction. Although TD-learning was not theoretically guaranteed to converge and could add bias, it improved the estimation accuracy.

As an alternative to IS, deterministic policy gradient estimators were also utilized in an actor-critic fashion. Deep Deterministic Policy Gradient (DDPG) [32] generalized deterministic gradients by employing Approximate Dynamic Programming (ADP) [36] for variance reduction. Twin Delayed Deterministic Policy Gradient (TD3) [13] improved DDPG's approximation to build an even better policy optimization method. Although both methods used deterministic policies, they still performed stochastic search by adding stochastic noise to the deterministic policies to force exploration.

Other lines of stochastic policy optimization were later proposed. Wu et al. [56] used a Kroneckerfactored approximation for curvatures. Haarnoja et al. [16] proposed a maximum entropy actor-critic method for stochastic policy optimization.

A.3 Reinforcement Learning Challenges

We will briefly describe a few challenges in modern reinforcement learning: (a) the problem of non-local rewards, (b) scalability to longer horizons, and (c) observation or action delay.

A.3.1 Non-local Rewards

An underlying assumption in the MDP framework is that the desired payoff can be decomposed into a (discounted) sum of time-step rewards. This leaves out practical payoff functions that cannot be expressed in this form. Non-local rewards are reward functions of the entire trajectory whose payoffs cannot be decomposed into the sum of terms such as $\eta = \sum_t f_t(s_t, a_t)$, where functions f_t only depend on nearby states and actions. An example non-local reward is one that depends on the Fourier transform of the complete trajectory signal. Other examples include trajectory statistics (e.g., the median or maximum observation in a trajectory). In both examples, the reward cannot be determined without collecting the entire trajectory. While approximating non-local rewards with local ones is possible, such approximations usually come at significant reward engineering costs and undesired behavior in the policy. Although policy gradient methods are designed under the MDP framework and theoretically under-equipped for such challenges, being resilient to them is a desired property.

A.3.2 Scalability to Longer Horizons

In its simplified and un-discounted form, reinforcement learning aims at optimizing the $\eta = \sum_{t=1}^{T} r_t$ payoff by determining the proper actions. It is insightful to contemplate the difficulty of this goal relative to the time-horizon T. With T = 1 the optimal policy is to take the greedy action at each time-step. However, with larger T finding the optimal policy becomes more challenging.

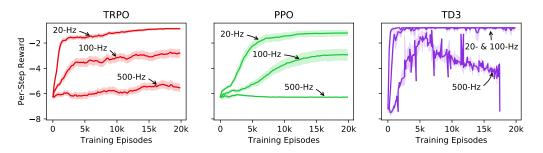


Figure 6: The effect of soft horizon scaling on the typical pendulum continuous control task. Three environments are defined at different control frequencies. All environments try to achieve the same goal of making the same pendulum stand up-right within 10 seconds. The original environment runs at 20 Hz control frequency. We also show two similar environments running at 100 Hz and 500 Hz control frequency. To make the tasks comparable, the horizontal axis shows the training episodes and the vertical axis shows the normalized reward per time-step. The environment and training hyper-parameters are given in Table 3. Evidently, all methods suffer from the curse of horizon.

| General | ontrol Frequency | TD3 | Control Frequency | |
|----------------------------|------------------|----------------------|-------------------|--------|
| Hyper-Parameters 20 hz | 100 hz 500 hz | Hyper-Parameters | 20 hz 100 hz | 500 hz |
| Control Time-step 50 ms | 10 ms 2 ms | MDP Discount | 0.99 0.998 | 0.9996 |
| Trajectory Duration 10 s | 10 s 10 s | Replay Buffer Size | 50K 250K | 1.25M |
| Parallel Workers 4 | 4 4 | Initial Random Steps | 100 500 | 2500 |
| Training Episodes 20K | 20K 20K | Training Interval | 100 500 | 2500 |
| Episode Time-steps 200 | 1000 5000 | Opt. Batch Size | 128 640 | 3200 |

| TRPO | Control Frequency | PPO | Control Frequency |
|---------------------|-------------------------|---------------------|-------------------------|
| Hyper-Parameters | 20 hz 100 hz 500 hz | Hyper-Parameter | 20 hz 100 hz 500 hz |
| Sampling Batch Size | 1024 5120 25600 | Sampling Batch Size | 256 1280 6400 |
| MDP Discount | 0.99 0.998 0.9996 | MDP Discount | 0.99 0.998 0.9996 |
| GAE Discount | 0.98 0.996 0.9992 | GAE Discount | 0.95 0.99 0.998 |
| Value Batch Size | 128 640 3200 | Opt. Batch Size | 64 320 1600 |

Table 3: The settings and hyper-parameters used to produce Figure 6. The top-left table shows the common settings used to define the environment and the run the training. The scaled hyper-parameters for each of the TD3, TRPO, and PPO methods are given in the top-right, bottom-left, and bottom-right corner, respectively. Other hyper-parameters were set to their default value in all methods.

In infinite-horizon discounted MDPs, $1/(1 - \gamma)$ plays the same effect as T. In particular, we have $\sum_{i=1}^{T} \gamma^i / \sum_{i=1}^{\infty} \gamma^i = 1 - \gamma^T \simeq 1 - e^{-T(1-\gamma)}$. In other words, although the framework optimizes over infinite time-steps, the cumulative weight of time-steps after T decays exponentially with a time constant of $1/(1 - \gamma)$. For instance, with $\gamma = 0.99$ the first 200 steps constitute 87% of the infinite-length trajectory payoff, whereas with $\gamma = 0.999$ the first 2000 steps constitute the same portion of the payoff. This is why $1/(1 - \gamma)$ appears in most theoretical sample-complexity analyses and higher bounds in an exponential capacity [25, 29, 28]. Practically, longer horizons can appear in at least two forms: (a) preserving the task complexity but increasing the decision-making frequency, and (b) increasing the task complexity. We call these forms *soft* and *hard* horizon scalability, respectively.

Soft Horizon Scalability: In physical systems, one can preserve the task complexity but increase the control frequency. This increases the policy's agility in adapting to changes in the observation. Each time-step can be divided into k smaller time-steps, resulting in a k-fold increase of time-steps per trajectory. This is what we call *soft horizon scalability*. Intuitively, soft horizon scaling should only improve the optimal policy's performance; the smaller time-step policy can be faster in response to observation changes, and it has the freedom to choose different actions in the k smaller time-

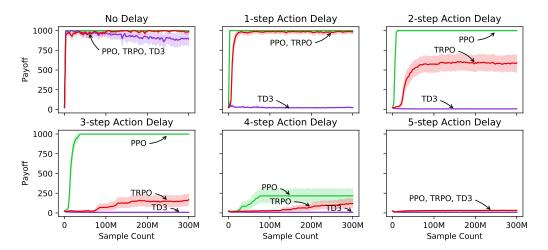


Figure 7: The effect of action delay on the inverted pendulum continuous control task. The top left plot shows each method's performance on the original problem, and the rest simulate different amounts of action delay time-steps. All methods' lose performance with 5 time-steps of action delay.

steps rather than being constrained to apply the same action during the entire k smaller time-steps. Unfortunately, that's not the case for existing policy optimization methods.

To showcase this effect, we consider a typical pendulum benchmark problem. Existing methods can solve this task with their default settings in less than a million serial time-steps. By making the control time-steps 5 or 25 times smaller, one may hope to achieve better per-step rewards. Of course, some hyper-parameters (e.g., the sampling batch-size) must be scaled proportionally. Table 3 summarizes such scalings. Figure 6 shows the training curves for each method and control frequency. Evidently, all methods suffer from the curse of horizon. In particular, on-policy methods (TRPO and PPO) are most vulnerable to soft-horizon scaling. TD3, on the other hand, is closer to TD(0) algorithms. This problem has usually been addressed with the *frame-skip* trick, where same action is zero-held for multiple time-steps. However, this trick reduces the policy's agility or impacts the optimal behavior negatively. The performance deterioration with soft horizon scaling can be attributed to the higher variance of estimated gradients in reinforcement learning methods with longer horizons.

Hard Horizon Scalability When multiple tasks are stacked in the time horizon and are conditioned upon the completion of each other, *hard horizon scalability* is achieved. Consider a treasure hunt game where the next clue is conditioned upon solving the current task. Stacking more tasks makes winning the game exponentially more difficult; a single mistake in any step can result in failure. Reinforcement learning methods can suffer the same way with composite tasks. It is difficult to resolve hard horizon scalability without being resilient to soft horizon scalability in the first place. Overall, hard horizon scalability is a difficult challenge and beyond the scope of our work.

A.3.3 Action or Observation Delay

Delay in sensing the observation or applying the desired actuation is a challenging artifact in physical systems. Such delays have been a favorite topic of research in traditional control theory Kuo and Golnaraghi [31]. Such delays are most influential in high-bandwidth control systems, where such delays are non-negligible compared to the high-frequency control rate. Although the MDP framework does not address observation or action delays, being resilient to them is a desirable feature for all reinforcement learning methods. To show the effect of delay on PG methods, we simulated a typical inverted pendulum task and delayed the proposed actions by the agent for different numbers of time-steps. The training curves are shown in Figure 7. With no action delay, all methods produce high-performance agents. However, at 5 time-steps of action delay, the resulting agents are almost indistinguishable from the initial policies. In particular, TD3 is most vulnerable to delay, while PPO and TRPO could tolerate a few time-steps of delay. We speculate that this is due to TD3 being closely related to the TD(0) methods, whereas PPO and TRPO are closer to TD(1) when estimating the state values in their training processes. Overall, observation and action delays are unresolved topics in modern reinforcement learning.

B Theoretical Proofs and Derivations

Two theoretical results from the main paper were left to be discussed here. The bulk of our theoretical derivations (Sections B.1-B.6) belongs to the payoff improvement lower-bound of Theorem B.7, which was used in Algorithm 1 of the main paper to regulate the policy updates. Figure 8 shows a flow-chart of the theoretical steps necessary to prove Theorem B.7, and Section B.8 discusses the assumptions used in the theoretical derivations. On a separate note, Section B.7 is dedicated to proving Theorem 3.1, which shows that the DeVine advantage estimator (Algorithm 2 of the main paper) can provide exact policy gradient estimates under certain conditions.

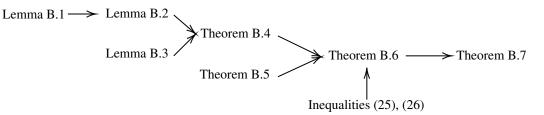


Figure 8: The theoretical derivations flow-chart to prove Theorem B.7.

B.1 Bounding $W(\mathbb{P}^t(\mu, \pi_1), \mathbb{P}^t(\mu, \pi_2))$

To review, the dynamical smoothness assumptions were

$$W(\mathbb{P}(\mu, \pi_1), \mathbb{P}(\mu, \pi_2)) \leq L_{\pi} \cdot W(\pi_1, \pi_2),$$

$$W(\mathbb{P}(\mu_1, \pi), \mathbb{P}(\mu_2, \pi)) \leq L_{\mu} \cdot W(\mu_1, \mu_2).$$

The following lemma states that these two assumptions are equivalent to a more concise assumption. This will be used to bound the *t*-step visitation distance and prove Lemma B.2.

Lemma B.1. Assumptions (4) and (5) are equivalent to having

$$W(\mathbb{P}(\mu_1, \pi_1), \mathbb{P}(\mu_2, \pi_2)) \le L_{\mu} \cdot W(\mu_1, \mu_2) + L_{\pi} \cdot W(\pi_1, \pi_2).$$
(13)

Proof. To prove the $(4), (5) \Rightarrow (13)$ direction, the triangle inequality for the Wasserstein distance gives

$$W(\mathbb{P}(\mu_1, \pi_1), \mathbb{P}(\mu_2, \pi_2)) \le W(\mathbb{P}(\mu_1, \pi_1), \mathbb{P}(\mu_2, \pi_1)) + W(\mathbb{P}(\mu_2, \pi_1), \mathbb{P}(\mu_2, \pi_2))$$
(14)
sing (4) (5) and (14) then implies

$$W(\mathbb{P}(\mu_1, \pi_1), \mathbb{P}(\mu_2, \pi_2)) \le L_{\mu} \cdot W(\mu_1, \mu_2) + L_{\pi} \cdot W(\pi_1, \pi_2).$$
(15)

The other direction is trivial.

Lemma B.2. Under Assumptions (4) and (5) we have the bound

$$W(\mathbb{P}^{t}(\mu, \pi_{1}), \mathbb{P}^{t}(\mu, \pi_{2})) \leq L_{\pi} \cdot (1 + L_{\mu} + \dots + L_{\mu}^{t-1}) \cdot W(\pi_{1}, \pi_{2}),$$
(16)

where $\mathbb{P}^t(\mu, \pi)$ denotes the state distribution after running the MDP for t time-steps with the initial state distribution μ and policy π .

Proof. For t = 1, the lemma is equivalent to Assumption (4). This paves the way for the lemma to be proved using induction. The hypothesis is

$$W(\mathbb{P}^{t-1}(\mu,\pi_1),\mathbb{P}^{t-1}(\mu,\pi_2)) \le L_{\pi} \cdot (1+L_{\mu}+\dots+L_{\mu}^{t-2}) \cdot W(\pi_1,\pi_2), \tag{17}$$

and for the induction step we write

$$W(\mathbb{P}^{t}(\mu,\pi_{1}),\mathbb{P}^{t}(\mu,\pi_{2})) = W(\mathbb{P}(\mathbb{P}^{t-1}(\mu,\pi_{1}),\pi_{1}),\mathbb{P}(\mathbb{P}^{t-1}(\mu,\pi_{2}),\pi_{2})).$$
(18)

Using Assumption (13), which according to Lemma B.1 is equivalent to Assumptions (4) and (5), we can combine (17) and (18) into

$$W(\mathbb{P}^{t}(\mu, \pi_{1}), \mathbb{P}^{t}(\mu, \pi_{2})) \leq L_{\pi} \cdot W(\pi_{1}, \pi_{2}) + L_{\mu} \cdot W(\mathbb{P}^{t-1}(\mu, \pi_{1}), \mathbb{P}^{t-1}(\mu, \pi_{2})).$$
(19)
Thus, by applying the induction Hypothesis (17), we have

 $W(\mathbb{P}^t(\mu, \pi_1), \mathbb{P}^t(\mu, \pi_2)) \leq L_{\pi} \cdot W(\pi_1, \pi_2) + L_{\mu} \cdot L_{\pi} \cdot (1 + L_{\mu} + \dots + L_{\mu}^{t-2}) \cdot W(\pi_1, \pi_2),$ (20) which can be simplified into the lemma statement (i.e., Inequality (16)).

B.2 Bounding $W(\rho_{\mu}^{\pi_1}, \rho_{\mu}^{\pi_2})$

Lemma B.2 suggests making the $\gamma L_{\mu} < 1$ assumption and paves the way for Theorem B.4. The $\gamma L_{\mu} < 1$ assumption is overly restrictive and unnecessary but makes the rest of the proof easier to follow. This assumption can be relaxed by a general transition dynamics stability assumption which is discussed in more detail later in section B.8.3, and an equivalent $\gamma \bar{L}_{\mu} < 1$ assumption is introduced to replace $\gamma L_{\mu} < 1$.

First, we need to introduce Lemma B.3 first, which will be used in the proof of Theorem B.4.

Lemma B.3. The Wasserstein distance between linear combinations of distributions can be bounded as $W(\beta \cdot \mu_1 + (1 - \beta) \cdot \nu_1, \beta \cdot \mu_2 + (1 - \beta) \cdot \nu_2) \le \beta \cdot W(\mu_1, \mu_2) + (1 - \beta) \cdot W(\nu_1, \nu_2).$

Proof. Plugging $\gamma = \beta \cdot \gamma_{(\mu_1,\mu_2)} + (1-\beta) \cdot \gamma_{(\nu_1,\nu_2)}$ in the Wasserstein definition yields the result. \Box

Theorem B.4. Assuming (4), (5), and $\gamma L_{\mu} < 1$, we have the inequality

$$W(\rho_{\mu}^{\pi_{1}}, \rho_{\mu}^{\pi_{2}}) \leq \frac{\gamma L_{\pi}}{1 - \gamma L_{\mu}} \cdot W(\pi_{1}, \pi_{2}).$$
(21)

Proof. Using Lemma B.3 and the definition of ρ_{μ}^{π} , we can write

$$W(\rho_{\mu}^{\pi_{1}},\rho_{\mu}^{\pi_{2}}) \leq (1-\gamma) \sum_{t=0}^{\infty} \gamma^{t} \cdot W(\mathbb{P}^{t}(\mu,\pi_{1}),\mathbb{P}^{t}(\mu,\pi_{2})).$$
(22)

Using Lemma B.2, we can take another step to relax the inequality (22) and write

$$W(\rho_{\mu}^{\pi_{1}},\rho_{\mu}^{\pi_{2}}) \leq \frac{L_{\pi}(1-\gamma)W(\pi_{1},\pi_{2})}{(L_{\mu}-1)} \sum_{t=0}^{\infty} ((\gamma L_{\mu})^{t} - \gamma^{t}).$$
(23)

Due to the $\gamma L_{\mu} < 1$ assumption, the right-hand summation in (23) is convergent. This leads us to

$$W(\rho_{\mu}^{\pi_{1}},\rho_{\mu}^{\pi_{2}}) \leq \frac{L_{\pi}(1-\gamma)W(\pi_{1},\pi_{2})}{(L_{\mu}-1)} (\frac{1}{1-\gamma L_{\mu}} - \frac{1}{1-\gamma}).$$
(24)

Inequality (24) can then be simplified to give the result.

B.3 Steps to Bound the Second-order Term

The RK duality yields the following bound:

$$|\langle \rho_{\mu}^{\pi_{2}} - \rho_{\mu}^{\pi_{1}}, A^{\pi_{1}}(\cdot, \pi_{2}) \rangle_{s}| \leq W(\rho_{\mu}^{\pi_{1}}, \rho_{\mu}^{\pi_{2}}) \cdot \sup_{s} \|\nabla_{s} A^{\pi_{1}}(s, \pi_{2})\|_{2}.$$
 (25)

To facilitate the further application of the RK duality, any advantage can be rewritten as the following inner product: $A^{\pi_1}(s, \pi_2) = \langle \pi_2(a|s) - \pi_1(a|s), Q^{\pi_1}(s, a) \rangle_a$. Taking derivatives of both sides with respect to the state variable and applying the triangle inequality produces the bound

$$\sup_{s} \|\nabla_{s} A^{\pi_{1}}(s, \pi_{2})\|_{2} \leq \sup_{s} \|\langle \nabla_{s}(\pi_{2}(a|s) - \pi_{1}(a|s)), Q^{\pi_{1}}(s, a) \rangle_{a}\|_{2} + \sup_{s} \|\langle \pi_{2}(a|s) - \pi_{1}(a|s), \nabla_{s} Q^{\pi_{1}}(s, a) \rangle_{a}\|_{2}.$$
(26)

The second term of the RHS in (26) is compatible with the RK duality. However, the form of the first term does not warrant an easy application of RK. For this, we introduce Theorem B.5.

Theorem B.5. Assuming the existence of $Lip(Q^{\pi_1}(s, a); a)$, we have the bound

$$\left\| \left\langle \nabla_{s}(\pi_{2}(a|s) - \pi_{1}(a|s)), Q^{\pi_{1}}(s,a) \right\rangle_{a} \right\|_{2}$$

$$\leq 2 \cdot \operatorname{Lip}(Q^{\pi_{1}}(s,a);a) \cdot \left\| \nabla_{s'} W\left(\frac{\pi_{2}(a|s') + \pi_{1}(a|s)}{2}, \frac{\pi_{2}(a|s) + \pi_{1}(a|s')}{2} \right) \right\|_{s'=s} \right\|_{2}.$$

$$(27)$$

Proof. By definition, we have

$$\left\| \left\langle \nabla_{s}(\pi_{2}(a|s) - \pi_{1}(a|s)), Q^{\pi_{1}}(s,a) \right\rangle_{a} \right\|_{2}$$

$$= \sqrt{\sum_{j=1}^{\dim(S)} \left(\left\langle \frac{\partial}{\partial s^{(j)}}(\pi_{2}(a|s) - \pi_{1}(a|s)), Q^{\pi_{1}}(s,a) \right\rangle_{a} \right)^{2}}.$$
(28)

For better insight, we will write the derivative using finite differences:

$$\left\langle \frac{\partial}{\partial s^{(j)}} (\pi_2(a|s) - \pi_1(a|s)), Q^{\pi_1}(s, a) \right\rangle_a$$

$$= \lim_{\delta s \to 0} \frac{1}{\delta s} \left[\left\langle (\pi_2(a|s + \delta s \cdot \mathbf{e}_j) - \pi_1(a|s + \delta s \cdot \mathbf{e}_j) - \pi_1(a|s + \delta s \cdot \mathbf{e}_j) - \left\langle (\pi_2(a|s) - \pi_1(a|s) \right\rangle_a \right].$$

$$(29)$$

We can rearrange the finite difference terms to get

$$\left\langle \frac{\partial}{\partial s^{(j)}} (\pi_2(a|s) - \pi_1(a|s)), Q^{\pi_1}(s, a) \right\rangle_a$$

$$= \lim_{\delta s \to 0} \frac{1}{\delta s} \left[\left\langle (\pi_2(a|s + \delta s \cdot \mathbf{e}_j) + \pi_1(a|s)), Q^{\pi_1}(s, a) \right\rangle_a$$

$$- \left\langle (\pi_2(a|s) + \pi_1(a|s + \delta s \cdot \mathbf{e}_j)), Q^{\pi_1}(s, a) \right\rangle_a \right].$$
(30)

Equivalently, we can divide and multiply the inner products by a factor of 2, to make the inner product arguments resemble mixture distributions:

$$\left\langle \frac{\partial}{\partial s^{(j)}} (\pi_2(a|s) - \pi_1(a|s)), Q^{\pi_1}(s, a) \right\rangle_a$$

=
$$\lim_{\delta s \to 0} \frac{2}{\delta s} \left[\left\langle \frac{\pi_2(a|s + \delta s \cdot \mathbf{e}_j) + \pi_1(a|s)}{2}, Q^{\pi_1}(s, a) \right\rangle_a - \left\langle \frac{\pi_2(a|s) + \pi_1(a|s + \delta s \cdot \mathbf{e}_j)}{2}, Q^{\pi_1}(s, a) \right\rangle_a \right].$$
(31)

The RK duality can now be used to bound this difference as

$$\left|\left\langle \frac{\partial}{\partial s^{(j)}} (\pi_2(a|s) - \pi_1(a|s)), Q^{\pi_1}(s,a) \right\rangle_a\right| \tag{32}$$

$$\leq \lim_{\delta s \to 0} \frac{2}{\delta s} \left[W\left(\frac{\pi_2(a|s+\delta s \cdot \mathbf{e}_j) + \pi_1(a|s)}{2}, \frac{\pi_2(a|s) + \pi_1(a|s+\delta s \cdot \mathbf{e}_j)}{2} \right) \cdot \operatorname{Lip}(Q^{\pi_1}(s,a);a) \right],$$

which can be simplified as

$$\left| \left\langle \frac{\partial}{\partial s^{(j)}} (\pi_2(a|s) - \pi_1(a|s)), Q^{\pi_1}(s, a) \right\rangle_a \right| \\
\leq 2 \cdot \operatorname{Lip}(Q^{\pi_1}(s, a); a) \cdot \frac{\partial}{\partial s^{\prime(j)}} W \left(\frac{\pi_2(a|s') + \pi_1(a|s)}{2}, \frac{\pi_2(a|s) + \pi_1(a|s')}{2} \right) \right|_{s'=s}.$$
(33)

Combining Inequality (33) and Equation (28), we obtain the bound in the theorem.

B.4 The Preliminary Payoff Improvement Bound

Combining the results of Inequality (26) and Theorems B.5 and B.4 leads us to define the regularization terms and coefficients:

$$C_1' := \sup_s \frac{2 \cdot \operatorname{Lip}(Q^{\pi_1}(s, a); a) \cdot \gamma \cdot L_{\pi}}{(1 - \gamma)(1 - \gamma L_{\mu})}, \qquad C_2' := \sup_s \frac{\|\operatorname{Lip}(\nabla_s Q^{\pi_1}(s, a); a)\|_2 \cdot \gamma \cdot L_{\pi}}{(1 - \gamma)(1 - \gamma L_{\mu})},$$

$$\mathcal{L}_{WG}(\pi_1, \pi_2; s) := W(\pi_2(a|s), \pi_1(a|s)) \\ \times \left\| \nabla_{s'} W\left(\frac{\pi_2(a|s') + \pi_1(a|s)}{2}, \frac{\pi_2(a|s) + \pi_1(a|s')}{2} \right) \right|_{s'=s} \right\|_2.$$
(34)

This gives us the following novel lower bound for payoff improvement.

Theorem B.6. Defining C'_1 , C'_2 , and $\mathcal{L}_{WG}(\pi_1, \pi_2; s)$ as in (34), we have $\eta_{\pi_2} \geq \mathcal{L}^{\sup'}_{\pi_1}(\pi_2)$, where

$$\mathcal{L}_{\pi_{1}}^{\sup'}(\pi_{2}) := \eta_{\pi_{1}} + \frac{1}{1 - \gamma} \mathbb{E}_{s \sim \rho_{\mu}^{\pi_{1}}} [A^{\pi_{1}}(s, \pi_{2})] - C_{1}' \cdot \sup_{s} \left[\mathcal{L}_{WG}(\pi_{1}, \pi_{2}; s) \right] - C_{2}' \cdot \sup_{s} \left[W(\pi_{2}(a|s), \pi_{1}(a|s))^{2} \right].$$
(35)

Proof. By first inserting Theorem B.5 into Inequality (26), and then applying it to Inequality (25) along with Theorem B.4, one can obtain the result according to the advantage decomposition lemma given in Equation (6) of the main paper. \Box

B.5 Quadratic Modeling of Policy Sensitivity Regularization

First, we will build insight into the nature of the

$$\mathcal{L}_{WG}(\pi_1, \pi_2; s) = W(\pi_2(a|s), \pi_1(a|s)) \times \left\| \nabla_{s'} W\left(\frac{\pi_2(a|s') + \pi_1(a|s)}{2}, \frac{\pi_2(a|s) + \pi_1(a|s')}{2} \right) \right\|_{s'=s} \right\|_2$$
(36)
foirly obvious that

term. It is fairly obvious that

$$W(\pi_2(a|s), \pi_1(a|s))\big|_{\pi_2=\pi_1} = 0.$$
(37)

If $\pi_2 = \pi_1$, then the two distributions $\frac{\pi_2(a|s') + \pi_1(a|s)}{2}$ and $\frac{\pi_2(a|s) + \pi_1(a|s')}{2}$ will be the same no matter what s' is. In other words,

$$\pi_1 = \pi_2 \Rightarrow \forall s' : W\left(\frac{\pi_2(a|s') + \pi_1(a|s)}{2}, \frac{\pi_2(a|s) + \pi_1(a|s')}{2}\right) = 0.$$
(38)

This means that

$$\left\|\nabla_{s'}W\left(\frac{\pi_2(a|s') + \pi_1(a|s)}{2}, \frac{\pi_2(a|s) + \pi_1(a|s')}{2}\right)\right|_{s'=s} \left\|_2\right|_{\pi_2=\pi_1} = 0.$$
(39)

The Taylor expansion of the squared Wasserestein distance can be written as

$$W(\pi_2(a|s), \pi_1(a|s))^2 \big|_{\theta_2 = \theta_1 + \delta\theta} = \frac{1}{2} \delta\theta^T H_2 \delta\theta + \text{h.o.t.}.$$
(40)

Considering (38) and similar to the previous point, one can write the following Taylor expansion

$$\left\|\nabla_{s'}W\left(\frac{\pi_2(a|s') + \pi_1(a|s)}{2}, \frac{\pi_2(a|s) + \pi_1(a|s')}{2}\right)\right\|_{s'=s}\right\|_2^2\Big|_{\theta_2=\theta_1+\delta\theta} = \delta\theta^T H_1\delta\theta + \text{h.o.t.} \quad (41)$$

According to above, \mathcal{L}_{WG} is the geometric mean of two functions of quadratic order. Although this makes \mathcal{L}_{WG} of quadratic order (i.e., $\lim_{\delta\theta\to 0} \frac{\mathcal{L}_{WG}(\alpha\delta\theta)}{\mathcal{L}_{WG}(\delta\theta)} = \alpha^2$ holds for any constant α), this does not guarantee that \mathcal{L}_{WG} is twice continuously differentiable w.r.t. the policy parameters, and may not have a defined Hessian matrix (e.g., $f(x_1, x_2) = |x_1x_2|$ is of quadratic order, yet is not twice differentiable). To avoid this issue, we compromise on the local model. According to the arithmetic mean and geometric mean inequality, for all $x_1, x_2 \geq 0$ and any non-zero α , we have

$$x_1 x_2 \le \frac{\alpha^2 x_1^2 + \alpha^{-2} x_2^2}{2}.$$
(42)

Therefore, we can bound the \mathcal{L}_{WG} term into two quadratic terms:

$$\mathcal{L}_{WG}(\pi_1, \pi_2; s) \le \frac{1}{2} \left(\alpha^2 \cdot \left\| \nabla_{s'} W\left(\frac{\pi_2(a|s') + \pi_1(a|s)}{2}, \frac{\pi_2(a|s) + \pi_1(a|s')}{2} \right) \right\|_{s'=s} \right\|_2^2 + \alpha^{-2} \cdot W(\pi_2(a|s), \pi_1(a|s))^2 \right).$$
(43)

B.6 The Final Payoff Improvement Guarantee

Inequality (43) paves the way for our final payoff lower bound theorem.

Theorem B.7. By defining $C_1 := \frac{C'_1 \cdot \alpha^2}{2}$, $C_2 := (C'_2 + \frac{C'_1}{2\alpha^2})$ with any non-zero α , and $\mathcal{L}_{G^2}(\pi_1, \pi_2; s) := \left\| \nabla_{s'} W\left(\frac{\pi_2(a|s') + \pi_1(a|s)}{2}, \frac{\pi_2(a|s) + \pi_1(a|s')}{2} \right) \right\|_{s'=s} \right\|_2^2, \quad (44)$

we have $\eta_{\pi_2} \geq \mathcal{L}^{\sup}_{\pi_1}(\pi_2)$, where

$$\mathcal{L}_{\pi_{1}}^{\sup}(\pi_{2}) := \frac{1}{1 - \gamma} \cdot \mathbb{E}_{s \sim \rho_{\mu}^{\pi_{1}}} [A^{\pi_{1}}(s, \pi_{2})] - C_{1} \cdot \sup_{s} \left[\mathcal{L}_{G^{2}}(\pi_{1}, \pi_{2}; s) \right] - C_{2} \cdot \sup_{s} \left[W(\pi_{2}(a|s), \pi_{1}(a|s))^{2} \right].$$

$$(45)$$

Proof. Applying Inequality (43) into Theorem B.6 gives the result.

 C_1 and C_2 will be the corresponding regularization coefficients to the ones defined in Theorem B.6. Due to the arbitrary α used in the bounding process, no constrain governs the C_1 and C_2 coefficients. Therefore, C_1 and C_2 can be chosen without constraining each other.

B.7 Proof of Theorem 3.1

Essentially, DeVine rolls out a trajectory and computes the values of each state. Since the transition dynamics and the policy are deterministic, these values are exact. Then, it picks a perturbation state s_t according to the visitation frequencies using importance sampling. A state-reset to s_t is made, a σ -perturbed action is applied for a single time-step, followed by π_1 policy. This exactly produces $Q^{\pi_1}(s_t, a_t + \sigma)$. Then, $A^{\pi_1}(s_t, a_t + \sigma)$ can be computed by subtracting the value baseline. Finally, $A^{\pi_1}(s_t, a_t) = 0$ and $A^{\pi_1}(s_t, a_t + \sigma)$ define a two-point linear $A^{\pi_1}(s_t, a)$ model with respect to the action. Parallelization can be used to have as many states of the first roll-out included in the estimator as desired. The parameter σ acts as an exploration parameter and a finite difference to establish derivatives. While $\sigma \simeq 0$ can produce exact gradients, larger σ can build stabler interpolations.

We restate Theorem 3.1 below for reference and now prove it.

Theorem 4.1. Assume a finite horizon MDP with both deterministic transition dynamics P and initial distribution μ , with maximal horizon length of H. Define $K = H \cdot \dim(\mathcal{A})$, a uniform ν , and $q(s; \sigma) = \pi_1(s) + \sigma \mathbf{e}_j$ in Algorithm 2 with \mathbf{e}_j being the j^{th} basis element for \mathcal{A} . If the (j, t_k) pairs are sampled to exactly cover $\{1, \ldots, \dim(\mathcal{A})\} \times \{1, \ldots, H\}$, then we have

$$\lim_{\sigma \to 0} \nabla_{\pi_2} \mathbb{A}^{\pi_1}(\pi_2) \big|_{\pi_2 = \pi_1} = \nabla_{\pi_2} \eta_{\pi_2} \big|_{\pi_2 = \pi_1}.$$
(46)

Proof. According to the advantage decomposition lemma, we have

$$\nabla_{\pi_2} \eta_{\pi_2} \big|_{\pi_2 = \pi_1} = \frac{1}{1 - \gamma} \mathbb{E}_{s \sim \rho_{\mu}^{\pi_1}} [\nabla_{\pi_2} A^{\pi_1}(s, \pi_2)] \big|_{\pi_2 = \pi_1}.$$
(47)

Due to the fact that the transition dynamics, policies π_1 and π_2 , and initial state distribution are all deterministic, we can simplify Equation (47) to

$$\nabla_{\pi_2} \eta_{\pi_2} \big|_{\pi_2 = \pi_1} = \sum_{t=0}^{H-1} \gamma^t \cdot \nabla_{\pi_2} A^{\pi_1}(s_t, \pi_2) \big|_{\pi_2 = \pi_1},$$
(48)

where s_t is the state after applying the policy π_1 for t time-steps. We can use the chain rule to write

$$\nabla_{\pi_2} A^{\pi_1}(s_t, \pi_2) \Big|_{\pi_2 = \pi_1} = \nabla_{\pi_2} A^{\pi_1}(s_t, a_t) \Big|_{\substack{a_t = \pi_2(s_t) \\ \pi_2 = \pi_1}} \\ = \sum_{j=1}^{\dim(\mathcal{A})} \nabla_{\pi_2} a_t^{(j)} \cdot \frac{\partial}{\partial a_t^{(j)}} A^{\pi_1}(s_t, a_t) \Big|_{\substack{a_t = \pi_2(s_t) \\ \pi_2 = \pi_1}}.$$
(49)

To recap, Equations (48), (48), and (49) can be summarized as

$$\nabla_{\pi_2} \eta_{\pi_2} \big|_{\pi_2 = \pi_1} = \sum_{t=0}^{H-1} \gamma^t \sum_{j=1}^{\dim(\mathcal{A})} \nabla_{\pi_2} a_t^{(j)} \cdot \frac{\partial}{\partial a_t^{(j)}} A^{\pi_1}(s_t, a_t) \big|_{\substack{a_t = \pi_2(s_t) \\ \pi_2 = \pi_1}}.$$
 (50)

Under the assumption that the (j, t) pairs are sampled to exactly cover $\{1, \ldots, \dim(A)\} \times \{1, \ldots, H\}$, we can simplify the DeVine oracle to

$$\mathbb{A}^{\pi_1}(\pi_2) = \frac{1}{K} \sum_{t=0}^{H-1} \sum_{j=1}^{\dim(\mathcal{A})} \left[\frac{\dim(\mathcal{A}) \cdot \gamma^t}{\nu(t)} \cdot \frac{(\pi_2(s_t) - \pi_1(s_t))^T (q(s_t; j, \sigma) - \pi_1(s_t))}{(q(s_t; j, \sigma) - \pi_1(s_t))^T (q(s_t; j, \sigma) - \pi_1(s_t))} \cdot A^{\pi_1}(s_t, q(s_t; j, \sigma)) \right].$$
(51)

From the q definition, we have $q(s_t; j, \sigma) - \pi_1(s_t) = \sigma \mathbf{e}_j$ and $(q(s_t; j, \sigma) - \pi_1(s_t))^T (q(s_t; j, \sigma) - \pi_1(s_t)) = \sigma^2$. Since ν is uniform (i.e., $\nu(t) = \frac{1}{H}$) and $K = H \cdot \dim(\mathcal{A})$, we can take the policy gradient of Equation (51) and simplify it into

$$\nabla_{\pi_2} \mathbb{A}^{\pi_1}(\pi_2) \Big|_{\pi_2 = \pi_1} = \sum_{t=0}^{H-1} \sum_{j=1}^{\dim(\mathcal{A})} \left[\gamma^t \cdot \nabla_{\pi_2}(\pi_2(s_t) - \pi_1(s_t))^T \mathbf{e}_j \cdot \frac{A^{\pi_1}(s_t, q(s_t; j, \sigma))}{\sigma} \right].$$
(52)

Since, $A^{\pi_1}(s_t, \pi_1(s_t)) = 0$, we can write

$$\lim_{\sigma \to 0} \frac{A^{\pi_1}(s_t, q(s_t; j, \sigma))}{\sigma} = \lim_{\sigma \to 0} \frac{A^{\pi_1}(s_t, \pi_1(s_t) + \sigma \mathbf{e}_j) - A^{\pi_1}(s_t, \pi_1(s_t))}{\sigma} = \frac{\partial}{\partial a_t^{(j)}} A^{\pi_1}(s_t, a_t) \big|_{a_t = \pi_1(s_t)}.$$
(53)

Also, by the definition of the gradient, we can write

$$\nabla_{\pi_2} (\pi_2(s_t) - \pi_1(s_t))^T \mathbf{e}_j = \nabla_{\pi_2} a_t^{(j)}.$$
(54)

Combining Equations (53) and (54), and applying them to Equation (52), yields

$$\lim_{\sigma \to 0} \nabla_{\pi_2} \mathbb{A}^{\pi_1}(\pi_2) \big|_{\pi_2 = \pi_1} = \sum_{t=0}^{H-1} \sum_{j=1}^{\dim(\mathcal{A})} \gamma^t \cdot \nabla_{\pi_2} a_t^{(j)} \cdot \frac{\partial}{\partial a_t^{(j)}} A^{\pi_1}(s_t, a_t) \big|_{\substack{a_t = \pi_2(s_t) \\ \pi_2 = \pi_1}}.$$
 (55)

Finally, the theorem can be obtained by comparing Equations (55) and (50).

B.8 The Discussion of Assumptions

There are three key groups of assumptions made in the derivation of our policy improvement lower bound. First is the existence of Q^{π} -function Lipschitz constants. Second is the transition dynamics Lipschitz-continuity assumptions. Finally, we make an assumption about the stability of the transition dynamics. Next, we will discuss the meaning and the necessity of these assumptions.

B.8.1 On the Existence of the $Lip(Q^{\pi}, a)$ Constant

The Lip (Q^{π}, a) constant may be undefined when either the reward function or the transition dynamics are discontinuous. Examples of known environments with undefined Lip (Q^{π}, a) constants include those with grazing contacts which define a discontinuous transition dynamics. In practice, even for environments that do not satisfy Lipschitz continuity assumptions, there are mitigating factors; practical Q^{π} functions are reasonably narrow-bounded in a small trust-region neighborhood, and since we use non-vanishing exploration scales and trust regions, a bounded interpolation slope can still model the Q-function variation effectively. We should also note that a slightly stronger version of this assumption is frequently used in the context of Lipschitz MDPs [42, 45, 5]. In practice, we have not found this to be a substantial limitation.

B.8.2 The Transition Dynamics Lipschitz Continuity Assumption

Assumptions 4 and 5 of the main paper essentially represent the Lipschitz continuity assumptions of the transition dynamics with respect to actions and states, respectively. If the transition dynamics and the policy are deterministic, then these assumptions are exactly equivalent to the Lipschitz continuity assumptions. Assumptions 4 and 5 only generalize the Lipschitz continuity assumptions in a distributional sense.

The necessity of these assumptions is a consequence of using metric measures for bounding errors. Traditional non-metric bounds force the use of full-support stochastic policies where all actions have non-zero probabilities (e.g., for the KL-divergence of two policies to be defined, TRPO needs to operate on full-support policies such as the Gaussian policies). In those analyses, since all policies share the same support, the next state distribution automatically becomes smooth and Lipschitz continuous with respect to the policy measure even if the transition dynamics were not originally smooth with respect to the input actions. However, metric measures are also defined for policies of non-overlapping support. To be able to provide closeness bounds for future state visitations of two similar policies with non-overlapping support, it becomes necessary to assume that close-enough actions or states must be yielding close-enough next states. In fact, this is a very common assumption in the framework of Lipschitz MDPs (See Section 2.2 of Rachelson and Lagoudakis [45], Section 3 of Asadi et al. [5], and Assumption 1 of Pirotta et al. [42]).

B.8.3 The Transition Dynamics Stability Assumption

Before moving to relax the $\gamma L_{\mu} < 1$ assumption, we will make a few definitions and restate the previous lemmas and theorems under these definitions. We define $L_{\mu_1,\mu_2,\pi}$ to be the infimum non-negative value that makes the equation $W(\mathbb{P}(\mu_1,\pi),\mathbb{P}(\mu_2,\pi)) = L_{\mu_1,\mu_2,\pi}W(\mu_1,\mu_2)$ hold. Similarly, $L_{\mu_1,\mu_2,\pi}$ is defined as the infimum non-negative value that makes the equation $W(\mathbb{P}(\mu,\pi_1),\mathbb{P}(\mu,\pi)) = L_{\mu,\pi_1,\pi_2}W(\pi_1(\cdot|\mu),\pi_2(\cdot|\mu))$ hold. For notation brevity, we will also denote $L_{\mathbb{P}^t(\mu,\pi_1),\mathbb{P}^t(\mu,\pi_2),\pi_2}$ and $L_{\mathbb{P}^t(\mu,\pi_1),\pi_1,\pi_2}$ by $\tilde{L}_{\mu,\pi_1,\pi_2}^{(t)}$ and $\hat{L}_{\mu,\pi_1,\pi_2}^{(t)}$, respectively.

Under these definitions, Lemma B.1 evolves into

$$W(\mathbb{P}(\mu_1, \pi_1), \mathbb{P}(\mu_2, \pi_2)) \le L_{\mu_1, \mu_2, \pi} W(\mu_1, \mu_2) + L_{\mu_1, \pi_1, \pi_2} W(\pi_1, \pi_2).$$
(56)

We can apply a time-point recursion to this lemma and have

$$W(\mathbb{P}(\mathbb{P}^{t}(\mu,\pi_{1}),\pi_{1}),\mathbb{P}(\mathbb{P}^{t}(\mu,\pi_{2}),\pi_{2}))$$

$$\leq L_{\mathbb{P}^{t}(\mu,\pi_{1}),\pi_{1},\pi_{2}}W(\pi_{1},\pi_{2}) + L_{\mathbb{P}^{t}(\mu,\pi_{1}),\mathbb{P}^{t}(\mu,\pi_{2}),\pi_{2}}W(\mathbb{P}^{t}(\mu,\pi_{1}),\mathbb{P}^{t}(\mu,\pi_{2}))$$
(57)

, which can be notationally simplified to

$$W(\mathbb{P}^{t}(\mu,\pi_{1}),\mathbb{P}^{t}(\mu,\pi_{2})) \leq \hat{L}_{\mu,\pi_{1},\pi_{2}}^{(t-1)}W(\pi_{1},\pi_{2}) + \tilde{L}_{\mu,\pi_{1},\pi_{2}}^{(t-1)}W(\mathbb{P}^{t-1}(\mu,\pi_{1}),\mathbb{P}^{t-1}(\mu,\pi_{2})).$$
(58)

These modifications lead Lemma B.2 to be updated accordingly into

$$W(\mathbb{P}^{t}(\mu, \pi_{1}), \mathbb{P}^{t}(\mu, \pi_{2})) \leq C_{L;\mu,\pi_{1},\pi_{2}}^{(t)} \cdot W(\pi_{1}, \pi_{2})$$
(59)

, where we have

$$C_{L;\mu,\pi_1,\pi_2}^{(t)} := \sum_{k=1}^{t} \hat{L}_{\mu,\pi_1,\pi_2}^{(t-k)} \prod_{i=1}^{k-1} \tilde{L}_{\mu,\pi_1,\pi_2}^{(t-i)}.$$
(60)

By a simple change of variables, we can have the equivalent definition of

$$C_{L;\mu,\pi_1,\pi_2}^{(t)} := \sum_{k=1}^{t} \hat{L}_{\mu,\pi_1,\pi_2}^{(k-1)} \prod_{i=k+1}^{t-1} \tilde{L}_{\mu,\pi_1,\pi_2}^{(i)}.$$
(61)

Now, we would replace the $\gamma L_{\mu} < 1$ assumption with the following assumption.

The Transition Dynamics Stability Assumption: A transition dynamics P is called stable if and only if the induced $\{\tilde{L}_{\mu,\pi_1,\pi_2}^{(t)}\}_{t\geq 0}$ and $\{\hat{L}_{\mu,\pi_1,\pi_2}^{(t)}\}_{t\geq 0}$ sequences satisfy

$$C_L := \sup_{\mu, \pi_1, \pi_2, t} C_{L;\mu, \pi_1, \pi_2}^{(t)} = \sup_{\mu, \pi_1, \pi_2, t} \sum_{k=1}^t \hat{L}_{\mu, \pi_1, \pi_2}^{(k-1)} \prod_{i=k+1}^{t-1} \tilde{L}_{\mu, \pi_1, \pi_2}^{(i)} < \infty.$$
(62)

To help understand which $\{\tilde{L}_{\mu,\pi_1,\pi_2}^{(t)}\}_{t\geq 0}$ and $\{\hat{L}_{\mu,\pi_1,\pi_2}^{(t)}\}_{t\geq 0}$ sequences can satisfy this assumption, we will provide some examples:

- Having $\forall t: \tilde{L}_{\mu,\pi_1,\pi_2}^{(t)} = c_1 > 1$, $\hat{L}_{\mu,\pi_1,\pi_2}^{(t)} = c_2$ violates the dynamics stability assumption.
- Having $\forall t: \tilde{L}_{\mu,\pi_1,\pi_2}^{(t)} \leq 1, \hat{L}_{\mu,\pi_1,\pi_2}^{(t)} = O(\frac{1}{t^2})$ sequences satisfy the dynamics stability assumption.
- Having $\sup_t \tilde{L}^{(t)}_{\mu,\pi_1,\pi_2} < 1$ guarantees the dynamics stability assumption.
- Having ∀t ≥ t₀ : L
 ^(t)
 _{μ,π1,π2} < 1 guarantees the dynamics stability assumption no matter (1) how big t₀ is (as long as it is finite), or (2) how big the members of the finite set {L
 ^(t)
 _{μ,π1,π2} |t < t₀} are.

If the dynamics stability assumption holds with a constant C_L , one can define a \bar{L}_{μ} constant such that $C_L = L_{\pi} \sum_{t=0}^{\infty} (\gamma \bar{L}_{\mu})^t$. Then, we can replace all the L_{μ} instances in the rest of the proof with the corresponding \bar{L}_{μ} constant, and the results will remain the same without any change of format.

The $\tilde{L}_{\mu,\pi_1,\pi_2}^{(t)}$ and $\hat{L}_{\mu,\pi_1,\pi_2}^{(t)}$ constants can be thought as tighter versions of L_{μ} and L_{π} , but with dependency on π_1 , π_2 , μ and the time-point of application. Having $\gamma L_{\mu} < 1$ is a sufficient yet unnecessary condition for this dynamics stability assumption to hold. Vaguely speaking, L_{μ} is an expansion rate for the state distribution distance; it tells you how much the divergence in the state distribution will expand after a single application of the transition dynamics. Having effective expansion rates that are larger than one throughout an infinite horizon trajectory is a sign of the system instability; some change in the initial state's distribution could cause the observations to diverge exponentially. While controlling unstable systems is an important and practical challenge, none of the existing reinforcement learning methods is capable of learning effective policies in such environments. Roughly speaking, having the dynamics stability assumption guarantees that the expansion rates cannot be consistently larger than one for infinite time-steps.

C Implementation Details and Supplementary Results

C.1 Implementation Details for the Environment with Non-local Rewards

We used the stable-baselines implementation [18], which has the same structure as the original OpenAI baselines [9] implementation. We used the "ppo1" variant since no hardware acceleration was necessary for automatic differentiation and MPI parallelization was practically efficient. TDPO, TRPO, and PPO used the same function approximation architecture with two hidden layers, 64 units in each layer, and the tanh activation. TRPO, PPO, DDPG, and TD3 used their default hyperparameter settings. We used the same method of network initialization as TRPO and PPO (Xavier initialization [14] with default gains for the inner layers, and smaller gain for the output layer). TD3's baseline implementation was amended to support MPI parallelization just like TRPO, PPO, and DDPG. To produce the results for DDPG and TD3, we used hyper-parameter optimization both with and without the tanh final activation function that is common for DDPG and TD3 (this causes the difference in initial payoff in the figures). However, under no conditions were DDPG and TD3 able to solve these environments effectively, suggesting that the deterministic search used by TDPO is operating in a qualitatively different way than the stochastic policy optimization used by DDPG and TD3. Note that we made a thorough attempt to compare DDPG and TD3 fairly, including trying different initializations, different final layer scalings/activations, different network architectures, and performing hyperparameter optimization. Mini-batch selection was unnecessary for TDPO since optimization for samples generated by DeVine was fully tractable. The confidence intervals in all figures were generated using 1000 samples of the statistics of interest.

For designing the environment, we used Dhariwal et al. [9]'s pendulum dynamics and relaxed the torque thresholds to be as large as 40 N m. The environment also had the same episode length of 200 time-steps. We used the reward function described by the following equations:

$$R(s_{t}, a_{t}) = C_{R} \cdot R(\tau) \cdot \mathbf{1}\{t = 200\}$$

$$R(\tau) = R_{\text{Freq}}(\tau) + R_{\text{Offset}}(\tau) + R_{\text{Amp}}(\tau)$$

$$R_{\text{Freq}}(\tau) = 0.1 \cdot \left[\sum_{f=f_{\min}}^{f_{\max}} \Theta_{\text{std}}^{+}(f)^{2} - 1\right]$$

$$R_{\text{Offset}}(\tau) = -\left|\frac{\Theta(f=0)}{200} - \theta_{\text{Target Offset}}\right| = -\left|\left(\frac{1}{200}\sum_{t=0}^{199} \theta_{t}\right) - \theta_{\text{Target Offset}}\right|$$

$$R_{\text{Amp}}(\tau) = h_{\text{piecewise}}\left(\frac{\Theta_{\text{AC}}}{\theta_{\text{Target Amp.}}} - 1\right)$$
(63)

where

- θ is the pendulum angle signal in the time domain.
- Θ is the magnitude of the Fourier transform of θ .
- Θ^+ is the same as Θ only for the positive frequency components.
- Θ_{AC} is the normalized oscillatory spectrum of Θ :

$$\Theta_{\rm AC} = \frac{\sqrt{\Theta^+{}^T\Theta^+}}{200}.\tag{64}$$

• $h_{\text{piecewise}}$ is a piece-wise linear error penalization function:

$$h_{\text{piecewise}}(x) = -x \cdot \mathbf{1}\{x \ge 0\} + 10^{-4}x \cdot \mathbf{1}\{-x \ge 0\}.$$
(65)

• Θ_{std}^+ is the standardized positive amplitudes vector:

$$\Theta_{\rm std}^+ = \frac{\Theta^+}{\sqrt{\Theta^+{}^T\Theta^+} + 10^{-6}}.$$
(66)

• $C_R = 1.3 \times 10^4$ is a reward normalization coefficient and was chosen to yield approximately the same payoff as a null policy would yield in the typical pendulum environment of Dhariwal et al. [9].

• $\theta_{\text{Target Offset}}$ is the target offset, $\theta_{\text{Target Amp.}}$ is the target amplitude, and $[f_{\min}, f_{\max}]$ is the target frequency range of the environment.

All methods used 48 parallel workers. The machines used Xeon E5-2690-v3 processors and 256 GB of memory. Each experiment was repeated 25 times for each method, and each run was given 6 hours or 500 million samples to finish.

C.2 Implementation Details for the Environment with Long Horizon and Resonant Frequencies

For the robotic leg, we used exactly the same algorithms with the same parameters as described in Section C.1 above.

We used the reward function described by the following equations:

 $R = R_{\text{posture}} + R_{\text{velocity}} + R_{\text{foot offset}} + R_{\text{foot height}} + R_{\text{ground force}} + R_{\text{knee height}} + R_{\text{on-air torques}}$ (67) with

$$R_{\text{posture}} = -1 \times \left[\left| \theta_{\text{knee}} + \frac{\pi}{2} \right| + \left| \theta_{\text{hip}} + \frac{\pi}{4} \right| \right]$$

$$R_{\text{velocity}} = -0.08 \times \left[\left| \omega_{\text{knee}} \right| + \left| \omega_{\text{hip}} \right| \right]$$

$$R_{\text{foot offset}} = -10 \times \left[\left| x_{\text{foot}} \right| \cdot \mathbf{1} \{ z_{\text{knee}} < 0.2 \} \right]$$

$$R_{\text{ground force}} = -1 \times \left[\left| f_z - mg \right| \cdot \mathbf{1} \{ f_z < mg \} \cdot \mathbf{1}_{\text{touchdown}} \right]$$

$$R_{\text{foot height}} = -1 \times \left[\left| z_{\text{foot}} \right| \cdot \mathbf{1}_{\text{touchdown}} \right]$$

$$R_{\text{knee height}} = -15 \times \left[\left| z_{\text{knee}} - z_{\text{knee}}^{\text{target}} \right| \cdot \mathbf{1}_{\text{touchdown}} \right]$$

$$R_{\text{on-air torques}} = -10^{-4} \times \left[\left(\tau_{\text{knee}}^2 + \tau_{\text{hip}}^2 \right) \cdot \left(1 - \mathbf{1}_{\text{touchdown}} \right) \right]$$
(68)

where

- θ_{knee} and θ_{hip} are the knee and hip angles in radians, respectively.
- $\omega_{\rm knee}$ and $\omega_{\rm hip}$ are the knee and hip angular velocities in radians per second, respectively.
- x_{foot} and z_{foot} are the horizontal and vertical foot offsets in meters from the desired standing point on the ground, respectively.
- x_{knee} and z_{knee} are the horizontal and vertical knee offsets in meters from the desired standing point on the ground, respectively.
- f_z is the vertical ground reaction force on the robot in Newtons.
- m is the robot weight in kilograms (i.e., m = 0.76 kg).
- g is the gravitational acceleration in meters per second squared.
- $\mathbf{1}_{touchdown}$ is the indicator function of whether the robot has ever touched the ground.
- $z_{\text{knee}}^{\text{target}}$ is a target knee height of 0.1 m.
- $\tau_{\rm knee}$ and $\tau_{\rm hip}$ are the knee and hip torques in Newton meters, respectively.

All methods used 72 full trajectories between each policy update, and each run was given 16 hours of wall time, which corresponded to almost 500 million samples. This experiment was repeated 75 times for each method. The empirical means of the discounted payoff values were reported without any performance or seed filtration. The same hardware as the non-local rewards experiments (i.e., Xeon E5-2690-v3 processors and 256 GB of memory) was used.

C.3 Gym Suite Benchmarks

While it is clear that our deterministic policy gradient performs well on the new control environments we consider, one may naturally wonder about its performance on existing RL control benchmarks. To show our method's core capability, we ran the basic variant of our method on a suite of Gym environments and include four representative examples in Figure 9. Broadly speaking, our method (TDPO) performs similar to others, but occasionally performs much better as seen in the Swimmer-v3

environment. Such an improvement is quite surprising since (a) we used the basic variant of our method without any line-search for the update coefficient or adaptively tuning the exploration scale, and (b) we did not perform any hyper-parameter optimization on our method. On the other hand, TRPO, PPO, and TD3 have been highly optimized in the prior work, and include many tuned adaptive processes internally. We speculate that many of these gym environments are reasonably robust to any injected noise, and this may mean that stochastic policy gradients can more rapidly and efficiently explore the policy space than in our new control environments. The experiments granted each method 72 parallel MPI workers for about 144 million steps (i.e., 2 million sequential steps), and the returns were averaged over 100 different seeds for each method. Since the computational cost of running both DDPG and TD3 was high, we only included TD3 since it was shown to outperform DDPG in earlier benchmarks.

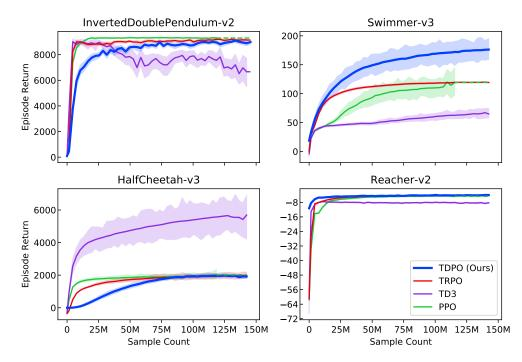


Figure 9: Results for the gym suite benchmarks. The basic variant of our method (TDPO with no line search processes or adaptive exploration scale parameters) with no hyper-parameter optimization was used in this experiment. Nevertheless, TRPO, PPO, and TD3 have many code-level optimizations and were meticulously tuned in the prior work. Still, TDPO managed to perform similar to other methods and even outperform the other methods in the Swimmer-v3 environment. While using the advanced variant of our method or performing hyper-parameter optimization can certainly improve our method further, we avoided them to showcase our core policy gradient method's capabilities.

C.4 Running Time Comparison

Figure 10 depicts a comparison of each method's running time per million steps. These plots show the combination of both the simulation (i.e., environment sampling) and the optimization (i.e., computing the policy gradient and running the conjugate gradient solver) time. It is clear that our method (TDPO) is generally faster than the other algorithms. This is mainly due to the computational efficiency of the DeVine gradient estimator, which summarizes two full trajectories in a single state-action-advantage tuple which can significantly reduce the optimization time. That being said, these relative comparisons could vary to a large extent (1) under different processor architectures, (2) with more (or less) efficient implementations, or (3) when running environments whose simulation time constitutes a significantly larger (or smaller) portion of the total running time.

C.5 Other Swinging Pendulum Variants

Multiple variants of the pendulum with non-local rewards were used, each with different frequency targets and the same reward structure. Table 4 summarizes the target characteristics of each variant.

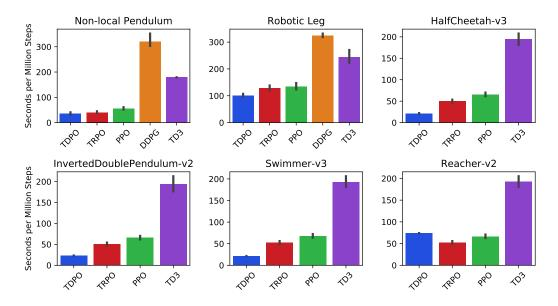


Figure 10: Training time comparison in different environments. The lower the bar, the faster the method. The vertical axis shows the time in seconds needed to consume one million state-action pairs for training. Each environment was shown separately in a different subplot.

The main variant was shown in the paper. Figures 11, 12, 13, 14, 15, 17, 18, and 19 show similar results for the second to ninth variants. To focus on our method's ability to solve all these variants efficiently, we only show the performance of our method (TDPO) on all variants in Figure 16. Overall, we found TRPO, PPO, DDPG, and TD3 to occasionally find the correct offset. They either excited the natural or the maximum (not the desired) frequency of the pendulum, but they were not able to drive the desired frequency and amplitude. TDPO was able to achieve the desired oscillations (and thus high rewards) in all variants.

| Pendulum Variant | Desired Frequency | Desired Offset | Desired Amplitude |
|------------------|-------------------|----------------|-------------------|
| Main | 1.7–2 Hz | 0.524 rad | 0.28 rad |
| Second | 0.5–0.7 Hz | 1.571 rad | 1.11 rad |
| Third | 2.5–3 Hz | 0.524 rad | 0.28 rad |
| Fourth | 2–2.4 Hz | 0.785 rad | 0.28 rad |
| Fifth | 2–2.4 Hz | 1.571 rad | 0.74 rad |
| Sixth | 2–2.4 Hz | 0.524 rad | 0.28 rad |
| Seventh | 2–2.4 Hz | 1.047 rad | 0.28 rad |
| Eighth | 2–2.4 Hz | 0.785 rad | 0.74 rad |
| Ninth | 2–2.4 Hz | 1.309 rad | 0.28 rad |

Table 4: The target oscillation characteristics defining different pendulum swinging environments.

C.6 Notes on How to Implement TDPO

In short, our method (TDPO) is structured in the same way TRPO was structured; both TDPO and TRPO use policy gradient estimation, and a conjugate-gradient solver utilizing a Hessian-vector product machinery. On the other hand, there are some algorithmic differences that distinguish the basic variant of TDPO from TRPO. First of all, TRPO uses line-search heuristics to adaptively find the update scale; no such heuristics are applied in the basic variant of TDPO. Second, TDPO uses the DeVine advantage estimator, which requires storing and reloading pseudo-random generator states. Finally, the Hessian-vector product machinery used in TDPO computes Wasserstein-vector products, which is slightly different from those used in TRPO. The hyper-parameter settings and notes on how to choose them were discussed in Sections C.1, C.7, and C.2. We will describe how to implement TDPO, and focus on the subtle differences between TDPO and TRPO next.

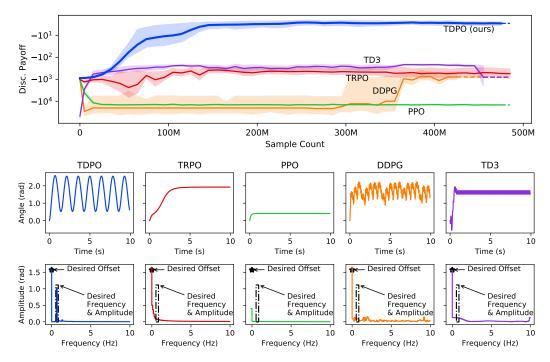


Figure 11: Results for the second variant of the simple pendulum with non-local rewards. Upper panel: training curves with empirical discounted payoffs. Lower panels: trajectories in both the time domain and frequency domain, showing target values of oscillation frequency, amplitude, and offset.

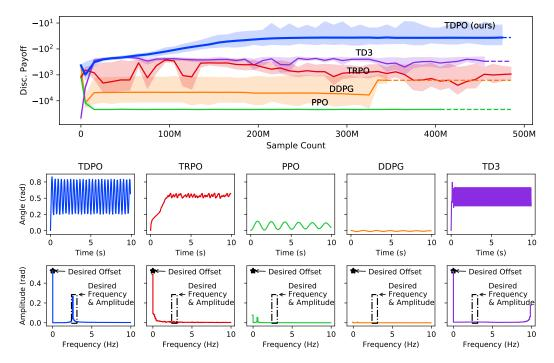


Figure 12: Results for the third variant of the simple pendulum with non-local rewards. Upper panel: training curves with empirical discounted payoffs. Lower panels: trajectories in both the time domain and frequency domain, showing target values of oscillation frequency, amplitude, and offset.

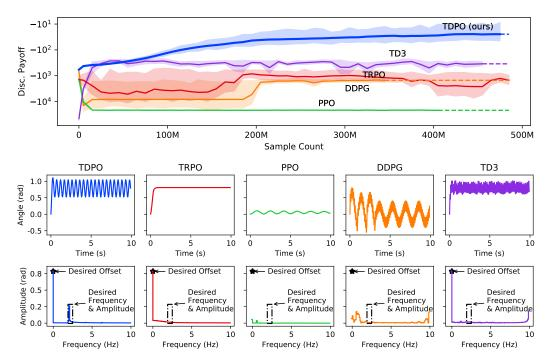


Figure 13: Results for the fourth variant of the simple pendulum with non-local rewards. Upper panel: training curves with empirical discounted payoffs. Lower panels: trajectories in both the time domain and frequency domain, showing target values of oscillation frequency, amplitude, and offset.

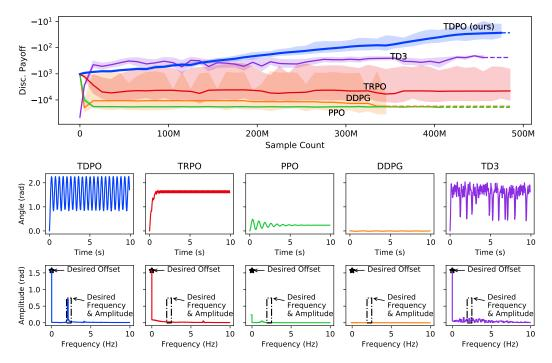


Figure 14: Results for the fifth variant of the simple pendulum with non-local rewards. Upper panel: training curves with empirical discounted payoffs. Lower panels: trajectories in both the time domain and frequency domain, showing target values of oscillation frequency, amplitude, and offset.

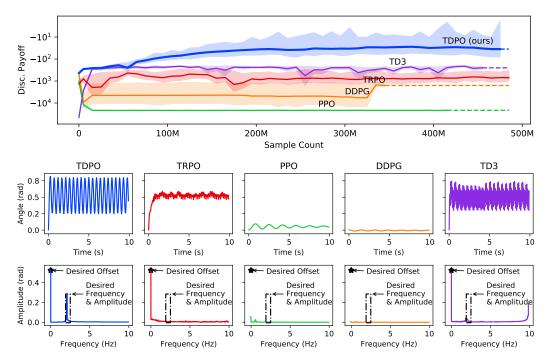


Figure 15: Results for the sixth variant of the simple pendulum with non-local rewards. Upper panel: training curves with empirical discounted payoffs. Lower panels: trajectories in both the time domain and frequency domain, showing target values of oscillation frequency, amplitude, and offset.

As for the state-reset capability, our algorithm does not require access to a reset function for arbitrary states. Instead, we only require to be able to start from the prior trajectory's initial state. Many environments, including the Gym environments, instantiate their own pseudo-random generators and only utilize that pseudo-random generator for all randomized operations. This facilitates a straightforward implementation of the DeVine oracle; in such environments, implementing an arbitrary state-reset functionality is unnecessary, and only reloading the pseudo-random generator to its configuration prior to the trajectory would suffice. In other words, the DeVine oracle can store the initial configuration of the pseudo-random generator before asking for a trajectory reset and then start sampling. Once the main trajectory is finished, the pseudo-random generator can be reloaded, thus producing the same initial state upon a reset request. Other time-step states can then be recovered by applying the same proceeding action sequence.

To optimize the quadratic surrogate, the conjugate gradient solver was used. Implementing the conjugate gradient algorithm is fairly straightforward, and is already included in many common automatic differentiation libraries. The conjugate gradient solver is perfect for situations where (1) the Hessian matrix is larger than can efficiently be stored in the memory, and (2) the Hessian matrix includes many nearly identical eigenvalues. Both of these conditions apply well for TDPO, as well as for TRPO. Instead of requiring the full Hessian matrix to be stored, the conjugate gradient solver only requires a Hessian-vector product machinery $v \rightarrow Hv$, which must be specifically implemented for TDPO. Our surrogate function can be viewed as

$$\mathcal{L}(\delta\theta) = g^T \delta\theta + \frac{C_2'}{2} \delta\theta^T H \delta\theta$$

where the Hessian matrix can be defined as

$$H = H_2 + \frac{C_1'}{C_2'} H_1, \qquad H_1 := \nabla_{\theta'}^2 \mathbb{E}_{s \sim \rho_{\mu}^{\pi_k}} \left[\mathcal{L}_{G^2}(\pi', \pi_k; s) \right],$$
$$H_2 := \nabla_{\theta'}^2 \mathbb{E}_{s \sim \rho_{\mu}^{\pi_k}} \left[W(\pi'(a|s), \pi_k(a|s))^2 \right].$$
(69)

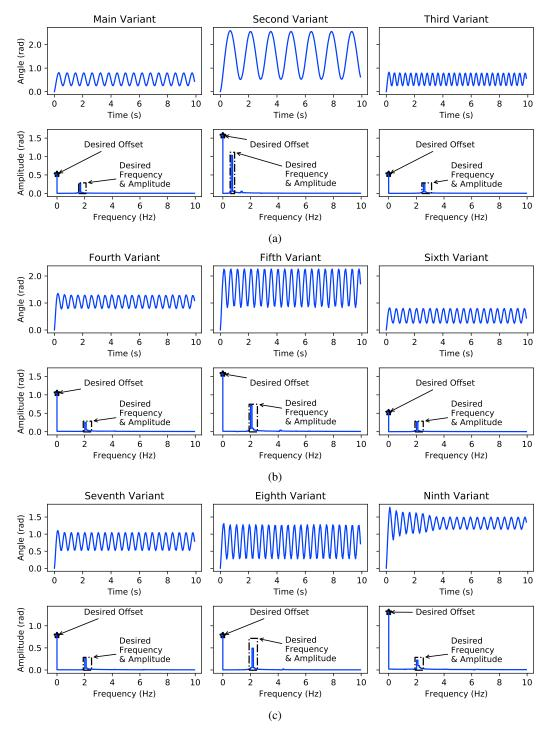


Figure 16: Time and frequency domain trajectories for our method (TDPO) on multiple variants of the simple pendulum with non-local rewards. (a) The high-reward trajectories for the first group of variants, (b) the high-reward trajectories for the second group of variants, and (c) the high-reward trajectories for the third group of variants. Target values of oscillation frequency, amplitude, and offset were annotated in the frequency domain plots.

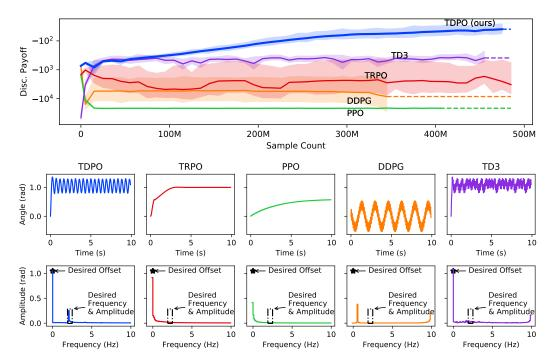


Figure 17: Results for the seventh variant of the simple pendulum with non-local rewards. Upper panel: training curves with empirical discounted payoffs. Lower panels: trajectories in both the time domain and frequency domain, showing target values of oscillation frequency, amplitude, and offset.

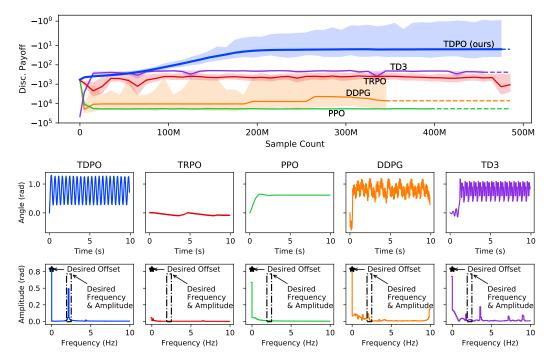


Figure 18: Results for the eighth variant of the simple pendulum with non-local rewards. Upper panel: training curves with empirical discounted payoffs. Lower panels: trajectories in both the time domain and frequency domain, showing target values of oscillation frequency, amplitude, and offset.

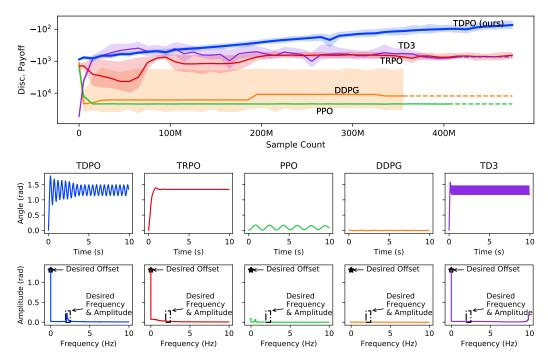


Figure 19: Results for the ninth variant of the simple pendulum with non-local rewards. Upper panel: training curves with empirical discounted payoffs. Lower panels: trajectories in both the time domain and frequency domain, showing target values of oscillation frequency, amplitude, and offset.

In order to construct a Hessian-vector product machinery $v \rightarrow Hv$, one can design an automaticdifferentiation procedure that returns the Hessian-vector product. Many automatic-differentiation packages already include functionalities that can provide a Hessian-vector product machinery of a given scalar loss function without computing the Hessian matrix. This can be used to implement the Hessian-vector product machinery in a straightforward manner; one only needs to provide the scalar quadratic terms of our surrogate and would obtain the Hessian-vector product machinery in return. On the other hand, this may not be the most computationally efficient approach, as our problem exhibits a more specific structure. Alternatively, one can implement a more elaborate and specifically designed Hessian-vector product machinery by following these three steps:

- Compute the Wasserstein-vector product $v \rightarrow H_2 v$ according to Algorithm 3.
- Compute the Sensitivity-vector product $v \to H_1 v$ according to Algorithm 4.
- Return the weighted sum of H_1v and H_2v as the final Hessian-vector product Hv.

One may also need to add a conjugate gradient damping to the conjugate gradient solver (i.e., return $\beta v + Hv$ for some small β as opposed to returning Hv purely), which is also done in the TRPO method. This may be important when the number of policy parameters is much larger than the sample size. Setting $\beta = 0$ may yield poor numerical stability if H had small eigenvalues, and setting large β will cause the conjugate gradient optimizer to mimic the gradient descent optimizer by making updates in the same direction as the gradient. The optimal conjugate gradient damping may depend on the problem and other hyper-parameters such as the sample size. However, it can easily be picked to be a small value that ensures numerical stability.

Once the conjugate gradient solver returned the optimal update direction $H^{-1}g$, it must be scaled down by a factor of C'_2 (i.e., $\delta\theta^* = H^{-1}g/C'_2$). If $\delta\theta^*$ satisfied the trust region criterion (i.e., $\frac{1}{2}\delta\theta^{*^T}H\delta\theta^* \leq \delta^2_{\max}$), then one can make the parameter update (i.e., $\theta_{new} = \theta_{old} + \delta\theta^*$) and proceed to the next iteration. Otherwise, the proposed update $\delta\theta^*$ must be scaled down further, namely by α , such that the trust region condition would be satisfied (i.e., $\frac{1}{2}(\alpha\delta\theta^*)^T H(\alpha\delta\theta^*) = \delta^2_{\max}$) before making the update $\theta_{new} = \theta_{old} + \alpha\delta\theta^*$.

Algorithm 3 Wasserstein-Vector-Product Machinery

Require: Current Policy π_1 with parameters θ_1 .

Require: The vector v with the same dimensions as θ_1 .

Require: An observation *s*.

1: Compute the action for the observation s with |A| elements.

$$a_{|A|\times 1} := \begin{bmatrix} \pi^{(1)}(s) \\ \vdots \\ \pi^{(|A|)}(s) \end{bmatrix}.$$
(70)

This vector should be capable of propagating gradients back to the policy parameters when used in automatic differentiation software.

- 2: Define *t* to be a constant vector with the same shape as *a*. It could be populated with any values such as all ones.
- 3: Define the scalar $\tilde{a} := a^T t$.
- 4: Using back-propagation, find the gradient

$$\nabla_{\theta}\tilde{a} = \sum_{i=1}^{|A|} t_i \nabla_{\theta} a_i = \sum_{i=1}^{|A|} t_i \begin{bmatrix} \frac{\partial a_i}{\partial \theta_1} & \cdots & \frac{\partial a_i}{\partial \theta_{|\Theta|}} \end{bmatrix}.$$
 (71)

5: Compute the following dot-product:

$$\langle \nabla_{\theta} \tilde{a}, v \rangle = \left(\sum_{i=1}^{|A|} t_i \cdot \frac{\partial a_i}{\partial \theta_1}\right) \cdot v_1 + \dots + \left(\sum_{i=1}^{|A|} t_i \cdot \frac{\partial a_i}{\partial \theta_{|\Theta|}}\right) \cdot v_{|\Theta|}.$$
 (72)

6: Using automatic differentiation, take the gradient w.r.t. the t vector.

$$\tilde{a}_{\theta,v} := \nabla_t \langle \nabla_\theta \tilde{a}, v \rangle = \begin{bmatrix} \frac{\partial a_1}{\partial \theta_1} \cdot v_1 + \dots + \frac{\partial a_1}{\partial \theta_{|\Theta|}} \cdot v_{|\Theta|} \\ \vdots \\ \frac{\partial a_{|A|}}{\partial \theta_1} \cdot v_1 + \dots + \frac{\partial a_{|A|}}{\partial \theta_{|\Theta|}} \cdot v_{|\Theta|} \end{bmatrix} = \begin{bmatrix} \frac{\partial a_1}{\partial \theta_1} & \dots & \frac{\partial a_1}{\partial \theta_{|\Theta|}} \\ \vdots & \vdots \\ \frac{\partial a_{|A|}}{\partial \theta_1} & \dots & \frac{\partial a^{|A|}}{\partial \theta_{|\Theta|}} \end{bmatrix} v \quad (73)$$

- 7: Compute the dot product $\langle \tilde{a}_{\theta,v}, \tilde{a} \rangle$.
- 8: Using back-propagation, take the gradient w.r.t. θ , and return it as the gain-vector-product.

$$\nabla_{\theta} \langle \tilde{a}_{\theta,v}, \tilde{a} \rangle = \begin{bmatrix} \frac{\partial a_1}{\partial \theta_1} & \cdots & \frac{\partial a_1}{\partial \theta_{|\Theta|}} \\ \vdots & & \vdots \\ \frac{\partial a_{|A|}}{\partial \theta_1} & \cdots & \frac{\partial a^{|A|}}{\partial \theta_{|\Theta|}} \end{bmatrix}^T \begin{bmatrix} \frac{\partial a_1}{\partial \theta_1} & \cdots & \frac{\partial a_1}{\partial \theta_{|\Theta|}} \\ \vdots & & \vdots \\ \frac{\partial a_{|A|}}{\partial \theta_1} & \cdots & \frac{\partial a^{|A|}}{\partial \theta_{|\Theta|}} \end{bmatrix} v$$
(74)

C.7 Manual Choice of C_1 and C_2

Since the TDPO algorithm operates using the metric Wasserstein distance, thinking about how normalizing actions and rewards affect the corresponding optimization objective builds insight into how to set these coefficients properly. Say we use the same dynamics, only the new actions are scaled up by a factor of β , and the rewards are scaled up by a factor of α :

$$a_{\text{new}} = \beta \cdot a_{\text{old}} \qquad r_{\text{new}} = \alpha \cdot r_{\text{old}}.$$
 (81)

If the policy function approximation class remained the same, the policy gradient would be scaled by a factor of $\frac{\alpha}{\beta}$ (i.e., $\frac{\partial \eta_{\text{new}}}{\partial a_{\text{new}}} = \frac{\alpha}{\beta} \cdot \frac{\partial \eta_{\text{old}}}{\partial a_{\text{old}}}$). Therefore, one can easily show that the corresponding new regularization coefficient and trust region sizes can be obtained by

$$C_{\rm new} = \frac{\alpha}{\beta^2} \cdot C_{\rm old} \tag{82}$$

and

$$\delta_{\max}^{\text{new}} = \beta \cdot \delta_{\max}^{\text{old}}.$$
(83)

Algorithm 4 Sensitivity-Vector-Product Machinery

Require: Current Policy π_1 with parameters θ_1 .

Require: The vector v with the same dimensions as θ_1 .

Require: An observation *s*.

1: Compute the action to observation Jacobian matrix

$$J_{|A|\times|S|} := \begin{bmatrix} \frac{\partial \pi^{(1)}(s)}{\partial s^1} & \cdots & \frac{\partial \pi^{(1)}(s)}{\partial s^{(|S|)}} \\ \vdots & & \vdots \\ \frac{\partial \pi^{(|A|)}(s)}{\partial s^{(1)}} & \cdots & \frac{\partial \pi^{(|A|)}(s)}{\partial s^{|S|}} \end{bmatrix}.$$
(75)

This can either be done using finite-differences in the observation using

$$\frac{\partial \pi^{(i)}(s)}{\partial s^{(j)}} \simeq \frac{\pi^{(i)}(s + ds \cdot \mathbf{e_j}) - \pi^{(i)}(s)}{ds} \tag{76}$$

(which may be a bit numerically inaccurate), or using automatic differentiation. In any case, this matrix should be a parameter tensor capable of propagating gradients back to the parameters when used in automatic differentiation software.

- 2: Define \tilde{J} to be the vectorized (i.e., reshaped into a column) J matrix, with $|AS| = |A| \times |S|$ rows and one column.
- 3: Define t to be a constant vector with the same shape as \tilde{J} . It could be populated with any values such as all ones.
- 4: Define the scalar $J_t := \tilde{J}^T t$.
- 5: Using back-propagation, find the gradient

$$\nabla_{\theta} J_t = \sum_{i=1}^{|A|} \sum_{j=1}^{|S|} t_{i,j} \nabla_{\theta} J_{i,j} = \sum_{i=1}^{|A|} \sum_{j=1}^{|S|} t_{i,j} \begin{bmatrix} \frac{\partial J_{i,j}}{\partial \theta_1} & \cdots & \frac{\partial J_{i,j}}{\partial \theta_{|\Theta|}} \end{bmatrix}.$$
 (77)

6: Compute the following dot-product.

$$\langle \nabla_{\theta} J_t, v \rangle = \left(\sum_{i=1}^{|A|} \sum_{j=1}^{|S|} t_{i,j} \cdot \frac{\partial J_{i,j}}{\partial \theta_1}\right) \times v_1 + \dots + \left(\sum_{i=1}^{|A|} \sum_{j=1}^{|S|} t_{i,j} \cdot \frac{\partial J_{i,j}}{\partial \theta_{|\Theta|}}\right) \times v_{|\Theta|}$$
(78)

7: Using automatic differentiation, take the gradient w.r.t. the t vector.

$$(\nabla_{\theta}J)v := \nabla_{t} \langle \nabla_{\theta}J_{t}, v \rangle = \begin{bmatrix} \frac{\partial J_{1,1}}{\partial \theta_{1}} \cdot v_{1} + \dots + \frac{\partial J_{1,1}}{\partial \theta_{|\Theta|}} \cdot v_{|\Theta|} \\ \vdots \\ \frac{\partial J_{|A|,|S|}}{\partial \theta_{1}} \cdot v_{1} + \dots + \frac{\partial J_{|A|,|S|}}{\partial \theta_{|\Theta|}} \cdot v_{|\Theta|} \end{bmatrix}$$
$$= \begin{bmatrix} \frac{\partial J^{(1,1)}}{\partial \theta_{1}} & \dots & \frac{\partial J^{(1,1)}}{\partial \theta_{|\Theta|}} \\ \vdots & \vdots \\ \frac{\partial J^{(|A|,|S|)}}{\partial \theta_{1}} & \dots & \frac{\partial J^{(|A|,|S|)}}{\partial \theta_{|\Theta|}} \end{bmatrix} v$$
(79)

- 8: Reshape $(\nabla_{\theta} J)v$ into a column vector and name it $\tilde{J}_{\theta,v}$.
- 9: Compute the dot product $\langle J_{\theta,v}, J \rangle$.
- 10: Using back-propagation, take the gradient w.r.t. θ , and return it as the gain-vector-product.

$$\nabla_{\theta} \langle \tilde{J}_{\theta,v}, \tilde{J} \rangle = \begin{bmatrix} \frac{\partial J^{(1,1)}}{\partial \theta_1} & \cdots & \frac{\partial J^{(1,1)}}{\partial \theta_{|\Theta|}} \\ \vdots & & \vdots \\ \frac{\partial J^{(|A|,|S|)}}{\partial \theta_1} & \cdots & \frac{\partial J^{(|A|,|S|)}}{\partial \theta_{|\Theta|}} \end{bmatrix}^T \begin{bmatrix} \frac{\partial J^{(1,1)}}{\partial \theta_1} & \cdots & \frac{\partial J^{(1,1)}}{\partial \theta_{|\Theta|}} \\ \vdots & & \vdots \\ \frac{\partial J^{(|A|,|S|)}}{\partial \theta_1} & \cdots & \frac{\partial J^{(|A|,|S|)}}{\partial \theta_{|\Theta|}} \end{bmatrix} v$$
(80)




Figure 20: The frame sequence of a physical drop-and-catch test from a height of 0.7 m using the best agent trained by our method (TDPO) at 4 kHz control frequency. A short video of multiple drops from different heights is also included in our code repository. This unique simulation-to-real transfer is evidence of the practicality of our method, and the high-fidelity simulated dynamics in our environments. It is worth noting that TRPO, PPO, and TD3 could not produce any agents safe enough for physical tests neither at 4 kHz nor at 100 Hz control frequencies; the long-horizon agents could not land safely in simulation, and the best short-horizon agents failed at controlling the resonant oscillations due to the slow control frequency leading to physical damage to the hardware. On the other hand, TDPO's agent was capable of landing smoothly with no over- or under-shoots, resonant oscillations, or physical damage to the hardware.

We used equal regularization coefficients (i.e., $C_1 = C_2 = C$), and the process to choose them can be summarized as follows: (1) Define $C = 3600 \cdot \alpha \cdot \beta^{-2}$, $\delta_{\max} = \beta/600$ and $\sigma_q = \beta/60$ (where σ_q is the action disturbance parameter used for DeVine), (2) using prior knowledge or by trial and error determine appropriate action and reward normalization coefficients. The reward normalization coefficient α was sought to be approximately the average per-step discounted reward difference between a null policy and an optimal policy. We used a reward scaling value of $\alpha = 5$ and an action scaling value of $\beta = 5$ for the non-locally rewarded pendulum and $\beta = 1.5$ for the long-horizon legged robot. Both environments had a per-step discounted reward of approximately -5 for a null policy and non-positive rewards, justifying the choice of α .

C.8 Implementation Details for the Practical Training of the Robotic Leg

Section C.8.1 details the one variable at a time parameter sweep experiments which served as the initial guess set for HPO and defined the hyper-parameter search domain. Section C.8.2 details the individual training settings for each set of proposed hyper-parameters. Section C.8.3 discusses the HPO and the log-space search details. Finally, Section C.8.4 describes the specifications of the transition dynamics, the reward definition, and the imposed stochasticity in the observations and the initial state distribution. We used the advanced variant of our method (TDPO) in this experiment, and did not perform any HPO on it due to the computational resource limitations and since the initial choice of the hyper-parameters was already outperforming the other methods. Although TD3 was included as a candidate method for HPO on the final long-horizon environment, the one variable at a time parameter sweep experiments revealed extremely poor performance on its behalf, and performing a few HPO iterations did not improve its performance significantly. Considering our computational resource limitations, we excluded TD3 from further HPO analysis due to its poor initial performance.

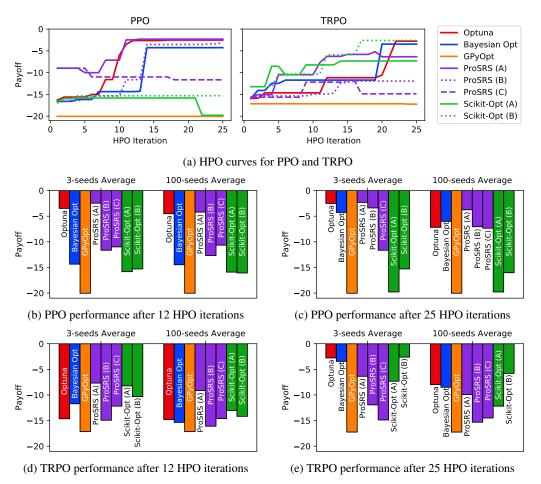


Figure 21: The top line-plots show the HPO payoff curves for PPO and TRPO. For each iteration, the best agent obtained so far was evaluated using the 3 HPO seeds. In the top-left bar plot, the best agent after 12 iterations of HPO was selected and evaluated twice for each method; once only with the 3 HPO seeds, and once with 100 different random seeds. The shorter the bars, the better the agent's performance. Three ProSRS and two Scikit-Opt variants were considered. The A variants made 30 parallel proposals per iteration, where each proposal was evaluated with a single seed randomly chosen from the 3 HPO seeds. The B Variants made 10 parallel proposals per iteration, where each proposal was evaluated with all 3 seeds. Variant C made 30 parallel proposals per iteration, where each proposal was evaluated with a single seed randomly chosen between 1 and 100. Similarly, Sub-figures the top-right, bottom-left, and bottom-right bar plots were drawn for PPO after 25 iterations, TRPO after 12 iterations, and TRPO after 25 iterations, respectively. Overall, Variant A offers the best balance between the number of proposals and the induced stochasticity. The bar plots suggest a high ordering correlation between the evaluations on 3 seeds and 100 seeds, which further validates the "optimize the hyper-parameters for 3-seeds and finally evaluate on many seeds" approach.

C.8.1 One Variable at a Time Parameter Sweeps

For better performance, HPO methods need a reasonable set of initial hyper-parameter guesses. For this, we perform a one-variable-at-a-time parameter sweep around the central (default) setting of the reinforcement learning method. The central HP values, the search domain, and the sweep values are shown in Tables 5, 6, and 7 for the PPO, TRPO, and TD3 methods, respectively. Each HP was swept with the candidate values while keeping all the other HPs fixed at their central value. The benchmarking problem for determining the best HPO method had a short horizon, so the default HPs of each method were used as the central value. The only exception for this was the entropy coefficient, which was set to zero due to the default value causing significant instability and performance deterioration in the central setting for both TRPO and PPO. For TD3, we implemented two common exploration noise types: the Ornstein-Uhlenbeck noise and the pink noise. Each of these noises was

| Hyper-Param. | Center | Domain | Parameter Sweep Values |
|-----------------|-------------|-------------------------|---|
| MDP Discount | 0.99 | $[0.36, \\ 0.99984375]$ | $\begin{array}{c c} 0.36, 0.68, 0.84, 0.92, 0.96, 0.98, 0.99, 0.995, 0.9975, \\ 0.99875, 0.999375, 0.9996875, 0.99984375 \end{array}$ |
| GAE Discount | 0.98 | $[0.36, \\ 0.99984375]$ | $\begin{array}{c c} 0.36, 0.68, 0.84, 0.92, 0.96, 0.98, 0.99, 0.995, 0.9975, \\ 0.99875, 0.999375, 0.9996875, 0.99984375 \end{array}$ |
| Sampling BS | 256 | [64, 16384] | $64, 128, 256, 512, 1024, 2048, 4096, 8192, 16384 \\ \begin{tabular}{ c c c c c c c c c c c c c c c c c c c$ |
| Clip Param. | 0.2 | [0.02, 200] | 0.02, 0.06, 0.2, 0.6, 2.0, 6, 20, 60, 200 |
| Entropy Coef. | 0 | [0, 0.1] | 0,0.001,0.01,0.1 |
| Opt. Epochs | 4 | [1, 128] | 1, 2, 4, 8, 16, 32, 64, 128 |
| Opt. MBs | 4 | [1, 64] | 1, 2, 4, 8, 16, 32, 64 |
| Opt. LR | $ 10^{-3}$ | $[10^{-5}, 10^{-1}]$ | $\begin{array}{c c} 10^{-5}, 3 \times 10^{-5}, 10^{-4}, 3 \times 10^{-4}, 10^{-3}, \\ 3 \times 10^{-3}, 10^{-2}, 3 \times 10^{-2}, 10^{-1} \end{array}$ |
| ADAM ϵ | $ 10^{-5}$ | $[10^{-8}, 10^{-4}]$ | $\begin{array}{c c} 10^{-8}, 3 \times 10^{-8}, 10^{-7}, 3 \times 10^{-7}, 10^{-6}, \\ 3 \times 10^{-6}, 10^{-5}, 3 \times 10^{-5}, 10^{-4} \end{array}$ |
| LR Schedule | Linear | - | Constant, Linear |

Table 5: The one-variable-at-a-time parameter sweep details for the PPO method on the short-horizon leg benchmark environment. BS, MB, and LR are short for batch-size, mini-batch, and learning rate, respectively. See Section C.8.1 for more information.

parametrized by their relative bandwidth, where the relative bandwidth lies within [0, 1]. This relative bandwidth was treated as a hyper-parameter for TD3. Since the Ornstein-Uhlenbeck noise with a relative bandwidth of 1 is the same as the white Gaussian noise (TD3's default exploration noise), we set it as the default. All settings were repeated with 3 random seeds, and the best agent's return during each individual training was reported as the performance metric for HPO. The parameter sweep values were extended on both ends until a clear peek in performance was detected. These parameter sweeps created an initial set of HPs with their corresponding performances, which were initially input to all HPO methods.

Since there was a 40-fold increase in the number of time-steps per trajectory between the short- and long-horizon environments, relevant HPs were proportionally scaled in the long-horizon. In particular, the central value, domain, and parameter sweep values for all (a) batch-sizes, (b) initial pre-training samples, and (c) training intervals in samples were multiplied by 40. Due to computational resource limitations, TD3's default optimization batch-size was not scaled proportional to the horizon, since such scaling would make the optimization costs alone more than 100 times the sampling costs. We still used the same number of parallel workers for TD3, and the HPO methods were still allowed to propose optimization batch-sizes tens of times larger than the default value. We also adjusted the MDP and GAE discount factors so that their respective horizon lengths are multiplied by 40.

C.8.2 Individual Training Details

Our experiments in the short-horizon test environment showed that the TD3-specific architecture (i.e., using ReLU activations and a tanh output activation and normalizing the actions) resulted in harming the performance of the TD3 method, and was worse than using the neural architecture of other methods. We speculate that this is due to the robotic leg being high-powered making initial attempts at exploring the full actuation amplitude futile and thus resulting in poor performance. Therefore, we used the same neural architecture (a 3-layer MLP with 64 units in the hidden layers and tanh activation) for all methods. As shown in Figure 3, using this architecture, TD3 managed to outperform the other methods upon full HPO on the short-horizon test benchmark.

The short-horizon test environment: We used four parallel workers in all trainings. Therefore, all the relevant batch-sizes in Tables 5, 6, and 7 must be quadrupled to reveal the collective values. Each training was performed for one million time-steps per worker (i.e., four million collective training steps). Since (a) some HPO methods were intolerant of evaluation stochasticity and (b) performing HPO with many seeds was intractable, the HPO's metric was defined as the average performance on

| Hyper-Param. | Center | Domain | Parameter Sweep Values |
|---------------|--------|--|---|
| Sampling BS | 1024 | [64, 16384] | 64, 128, 256, 512, 1024, 2048, 4096, 8192, 16384 |
| MDP Discount | 0.99 | [0.36, 0.99984375] | $\begin{array}{c c} 0.36, 0.68, 0.84, 0.92, 0.96, 0.98, 0.99, 0.995, \\ 0.9975, 0.99875, 0.999375, 0.9996875, 0.99984375 \end{array}$ |
| GAE Discount | 0.98 | $[0.36, \\ 0.99984375]$ | $\begin{array}{ c c c c c c c c c c c c c c c c c c c$ |
| Max KL | 0.01 | $[\begin{array}{c} 0.00125, \\ 0.64 \end{array}]$ | $\begin{array}{c} 0.00125, 0.0025, 0.005, 0.01, 0.02, \\ 0.04, 0.08, 0.16, 0.32, 0.64 \end{array}$ |
| CG Iterations | 10 | [1, 20] | 1, 2, 5, 10, 20 |
| Entropy Coef. | 0 | $[0.0, 10^{-3}]$ | $0.0, 10^{-5}, 10^{-4}, 10^{-3}$ |
| CG Damping | 0.01 | $[10^{-4}, 1]$ | $10^{-4}, 10^{-3}, 10^{-2}, 10^{-1}, 1$ |
| VF LR | 0.0003 | $\begin{array}{c} [3 \times 10^{-6}, \\ 3 \times 10^{-2}] \end{array}$ | $\begin{array}{ c c c c c c c c c c c c c c c c c c c$ |
| VF Iterations | 3 | [1, 24] | 1, 3, 6, 12, 24 |
| VF MBs | 8 | [1, 64] | 1, 2, 4, 8, 16, 32, 64 |

Table 6: The one variable at a time parameter sweep details for TRPO on the short-horizon leg benchmark environment. BS, MB, LR, VF, and CG are short for batch-size, mini-batch, learning-rate, value function, and conjugate gradient, respectively. See Section C.8.1 for more information.

3 pre-determined random seeds. This environment defined trajectories with a duration of 2 seconds and a control frequency of 100 Hz, corresponding to a total of 200 time-steps per trajectory.

The long-horizon leg environment: We used a large number of parallel workers in this problem to make the training as stable as possible. In particular, we used 144 parallel workers, which means that the collective batch-sizes can be obtained by multiplying the values in Table 8 by 144. We trained each set of proposed hyper-parameters for 5 billion collective time-steps. Similar to the short-horizon environment, the HPO's metric was defined as the average performance on 3 pre-determined random seeds. However, the final set of best hyper-parameters for each method was trained with 25 random seeds to be shown in Figure 4 of the main paper. This environment defined rollout durations of 2 s and a control frequency of 4 kHz, corresponding to a total of 8000 time-steps per trajectory.

C.8.3 The HPO Details

We used the default settings with each implementation. These default settings were specifically as follows: Optuna used a Tree Parzen Estimation (TPE) method, Bayesian Optimization used a Gaussian Process (GP) with Upper Confidence Bound (UCB) acquisitions and the Mattern kernel, Scikit-Opt used a GP with a hedge acquisition function (i.e., automatically determining the acquisition function from a pre-defined set), ProSRS used a GP with Radial Basis Function (RBF) acquisitions, and GPyOpt used a GP with Local Penalization (LP), UCB acquisitions, and a white noise kernel. All HPO methods parameters were left as their default values.

ProSRS and Scikit-Opt HPO implementations could tolerate evaluation noise. That is, these implementations were programmed to handle stochasticity in their evaluation metric (according to their documentation). On the other hand, Optuna, Bayesian Optimization, and GPyOpt's documentation suggested running them on non-noisy evaluation functions only. Since each HPO training in the long-horizon environment could take 10 hours, running thousands of sequential HPO iterations is impractical. Therefore, we used the HPO implementations in a "batched" capacity, where each HPO method proposed multiple sets of HPs for parallel evaluation and then received their performance values simultaneously. We allowed all HPO methods to ask for 30 parallel trainings in each proposal.

The noise-tolerant HPO implementations (ProSRS and Scikit-Opt) were allowed to propose 30 different HPs. We ran each of these 30 with one of the 3 pre-determined random seeds (picked at random) and returned the result to the HPO method. We experimentally validated that this is a practical choice leading to the best results for the noise-tolerant HPO implementations, as shown in Figure 21. On the other hand, the noise-intolerant HPO implementations (Optuna, Bayesian

| Hyper-Param. | Center | Domain | Parameter Sweep Values |
|----------------------------|----------|---|--|
| MDP Discount | 0.99 | $\begin{bmatrix} 0.36, \\ 0.99984375 \end{bmatrix}$ | $\begin{array}{c} 0.36, 0.68, 0.84, 0.92, 0.96, 0.98, 0.99, 0.995, 0.9975, \\ 0.99875, 0.999375, 0.9996875, 0.99984375 \end{array}$ |
| Buffer Size | 50000 | [3125, 800000] | $\begin{array}{c} 3125, 6250, 12500, 25000, 50000, 100000, \\ 200000, 400000, 800000 \end{array}$ |
| Pre-training | 100 | [25, 6400] | $25, 50, 100, 200, 400, 800, 1600, 3200, 6400 \\[1ex]$ |
| Train Interval | 100 | [25, 6400] | $25, 50, 100, 200, 400, 800, 1600, 3200, 6400 \\[1ex]$ |
| Opt. BS | 128 | [8, 2048] | $8, 16, 32, 64, 128, 256, 512, 1024, 2048 \\[1ex]$ |
| Opt. LR | 0.0003 | $\begin{bmatrix} 3 \times 10^{-6}, \\ 3 \times 10^{-2} \end{bmatrix}$ | $\begin{array}{c c} 3 \times 10^{-6}, 10^{-5}, 3 \times 10^{-5}, 10^{-4}, \\ 3 \times 10^{-4}, 10^{-4}, 3 \times 10^{-4}, 10^{-2}, 3 \times 10^{-2} \end{array}$ |
| GD Iterations | 100 | [6,400] | $6, 12, 24, 50, 100, 200, 400 \\[1ex]$ |
| Soft Update Coefficient | 0.005 | $\begin{bmatrix} 0.000625, \\ 0.08 \end{bmatrix}$ | $\begin{array}{c c} 0.000625, 0.00125, 0.0025, 0.005, \\ 0.01, 0.02, 0.04, 0.08 \end{array} $ |
| Policy Delay | 2 | [1,16] | 1, 2, 4, 8, 16 |
| Noise Type | Ornstein | - | Ornstein, Pink |
| Noise RFB | 1 | $[2^{-8},1]$ | $2^{-8}, 2^{-7}, 2^{-6}, 2^{-5}, 2^{-4}, 2^{-3}, 2^{-2}, 2^{-1}, 1$ |
| Noise std | 0.1 | [0.00625, 0.8] | 0.00625, 0.0125, 0.025, 0.05, 0.1, 0.2, 0.4, 0.8 |
| Target Noise std | 0.2 | [0.00625, 3.2] | $\begin{array}{c} 0.00625, 0.0125, 0.025, 0.05, 0.1, \\ 0.2, 0.4, 0.8, 1.6, 3.2 \end{array}$ |
| Target Noise Clipping | 0.5 | [0.0625, 4] | 0.0625, 0.125, 0.25, 0.5, 1, 2, 4 |

Table 7: The one-variable-at-a-time parameter sweep details for the TD3 method on the short-horizon robotic leg test environment. BS, LR, GD, and RFB are short for batch-size, learning rate, gradient descent, and relative frequency bandwidth, respectively. See Section C.8.1 for more information.

Optimization, and GPyOpt) could only propose 10 HP sets, since each set needed to be trained on all 3 pre-determined random seeds, and their average would have to be reported to the HPO method. This "batched" HPO approach allowed us to effectively optimize TRPO, PPO, and TD3 on the short horizon benchmark in 25 HPO iterations as shown in Figure 4. Due to resource limitations, we only ran 11 HPO iterations for PPO and TRPO on the long-horizon environment.

Hyper-parameter pre-processing transformations: Performing HPO on the original HP space uniformly can make (a) the search domain narrow, and (B) the HP landscape difficult to navigate. The results suggested that PPO, TRPO, and TD3 needed the HPO to go beyond merely fine-tuning, so we performed the HP search in the log-space to cover as large a domain as possible and make the search landscape smoother. Therefore, the natural log of all numeric hyper-parameters was taken before passing them to the HPO method. We made two exceptions to this rule. Instead of searching for the MDP and GAE discount factors in the log-space, we transformed them into their respective horizons and then searched for the horizons logarithmically. In other words, instead of searching for $\log(\gamma)$, we searched for $\log(1/(1 - \gamma))$. Since we wanted the HPO method to be able to set the entropy coefficient C_{entropy} to zero, we searched for $\log(C_{\text{entropy}} + 10^{-5})$ instead of searching for $\log(C_{\text{entropy}})$. This allowed the HPO method to be able to disable the entropy regularization without having to stretch the search domain to negative infinity. The search domains for all HPs were identical to the one variable at a time parameter sweep domains in Section C.8.1, where the domain bounds were extended until a clear peek in performance was detected.

C.8.4 The Environment Specification

For the dynamics, we used the same physical model as the one in Sections 4.2 and C.2. For the initial state distribution, the hip and knee angles were uniformly chosen from the $[-180^{\circ}, -30^{\circ}]$ and $[-155^{\circ}, -35^{\circ}]$ intervals, respectively. The initial drop height of the robotic leg was uniformly chosen between 0.4 and 0.8 meters. To make the physical model realistically stochastic, we extracted

| Method | Hyper-Param. | Center | Domain | Parameter Sweep Values |
|----------------------|---------------------------------|---------|--------------------------|---|
| PPO, TRPO, TD3 | MDP Discount | 0.99975 | $[0.488, \\ 0.99996875]$ | $\begin{array}{c} 0.488, 0.744, 0.872, 0.936, 0.968, 0.984, \\ 0.992, 0.996, 0.998, 0.999, 0.9995, 0.99975, \\ 0.999875, 0.9999375, 0.99996875 \end{array}$ |
| PPO, TRPO | GAE Discount | 0.9995 | $[0.488, \\ 0.9999375]$ | $\begin{array}{c} 0.488, 0.744, 0.872, 0.936, 0.968, 0.984, \\ 0.992, 0.996, 0.998, 0.999, 0.9995, 0.9995, \\ 0.99975, 0.999875, 0.9999375 \end{array}$ |
| PPO, TRPO | Sampling BS | 40000 | [19, 160000] | $\begin{array}{c c}19, 39, 78, 156, 312, 625, 1250, 2500, 5000, \\10000, 20000, 40000, 80000, 160000\end{array}$ |
| TD3 | Buffer Size | 2000000 | $[62500, \\ 8000000]$ | 62500, 125000, 250000, 500000, 1000000, 2000000, 4000000, 8000000 |
| TD3 | Pre-training, Train Interval | 4000 | [500, 64000] | 500, 1000, 2000, 4000, 8000, 16000, 32000, 64000 |
| TD3 | Opt. BS | 128 | [8, 2048] | $8, 16, 32, 64, 128, 256, 512, 1024, 2048 \\[1ex]$ |

Table 8: The one-variable-at-a-time parameter sweep details for the long-horizon robotic leg environment. Only the HPs in need of horizon-scaling were given here, and the rest of the HPs used the same settings as Tables 5, 6, and 7. 144 parallel workers were used in the long-horizon environment trainings, so the collective batch-sizes are 144 times the values in this table.

physical sensing noises from the hardware and used them as a template for generating stochastic observation noise in our simulated model. Since the agent was to be implemented on physical hardware, we modified the reward definition to penalize non-optimal behavior, such as violating the physical constraints, more severely. In particular, we used the reward function described by the following equations:

$$R = R_{\text{torque sm.}} + R_{\text{foot offset}} + R_{\text{posture}} + R_{\text{velocity}} + R_{\text{torque}} + R_{\text{constraints}}$$
(84)

with

$$R_{\text{torque sm.}} = -2 \times \left[(\tau_{\text{knee}} - \tau_{\text{knee}}^{\text{old}})^2 + (\tau_{\text{hip}} - \tau_{\text{hip}}^{\text{old}})^2 \right]$$

$$R_{\text{foot offset}} = -1 \times x_{\text{foot}}^2$$

$$R_{\text{posture}} = -0.1 \times \left[(z_{\text{hip}} - z_{\text{foot}}) - z_{\text{posture}}^{\text{target}} \right]^2$$

$$R_{\text{torque}} = -10^{-7} \times \left[\tau_{\text{knee}}^2 + \tau_{\text{hip}}^2 \right]$$

$$R_{\text{velocity}} = -10^{-4} \times \left[\omega_{\text{knee}}^2 + \omega_{\text{hip}}^2 \right]$$

$$R_{\text{constraints}} = -0.1 \times \mathbf{1}_{\text{phys. violation}}$$
(85)

where

- $\omega_{\rm knee}$ and $\omega_{\rm hip}$ are the knee and hip angular velocities in radians per second, respectively.
- $\tau_{\rm knee}$ and $\tau_{\rm hip}$ are the knee and hip torques in Newton meters, respectively.
- x_{foot} and z_{foot} are the horizontal and vertical foot offsets in meters from the desired standing point on the ground, respectively.
- $z_{\rm hip}$ is the vertical hip offset in meters from the desired standing point on the ground.
- $z_{\text{posture}}^{\text{target}}$ is a target posture height of 0.1 m.
- $\tau_{\rm knee}^{\rm old}$ and $\tau_{\rm hip}^{\rm old}$ are the values of $\omega_{\rm knee}$ and $\omega_{\rm hip}$ from the previous time-step, respectively.
- 1_{phys. violation} is an indicator variable only being one when the agent violates the physical safety bounds of the robotic leg hardware. This involves exceeding the limits of allowed hip or knee angles and angular velocities, or the vertical offsets of the hip and knee. Such violations could result in physical damage to the hardware and were penalized during the training.

D Broader Impact

This work provides foundational theoretical results and builds upon reinforcement learning techniques within the area of machine learning. Reinforcement learning methods can provide stable control and decision-making processes for a range of challenging applications in robotics [21], computer vision [57], advertisement and recommendation systems [46], human search and rescue in natural disasters [38, 10], automated resource management [34], chemistry [58], computational biology [43], and even clinical surgeries [37].

Although many implications could result from the application of reinforcement learning, in this work we focused especially on settings where intelligence, precision, and speed are required for controlling robotic movements. Our work particularly investigated methods for controlling oscillation characteristics using reinforcement learning agents. Such improvements could help stabilize high-bandwidth robotic environments and may facilitate the training of intelligent agents for robotic hardware where safety is of concern [3]. The negative consequences of this work could include the removal of human decision-making from the controller design loop, the unknown existence of unforeseen loopholes in the engineered behavior, and vulnerability to policy induction attacks [6].

To mitigate the risks, we encourage further research to develop methods to provide guarantees and definitive answers about agent behavior. In other words, a general framework for making guaranteed statements about the behavior of the trained agents is missing. For instance, one cannot currently guarantee that the agent would act safely under all circumstances and perturbations even if it achieves high performances in practice. Understanding exploitation techniques of such reinforcement learning agents and designing processes to prevent such abuses could be of paramount societal concern.