METRIZING FAIRNESS

YVES RYCHENER, BAHAR TAŞKESEN, AND DANIEL KUHN

ABSTRACT. We study supervised learning problems that have significant effects on individuals from two demographic groups, and we seek predictors that are fair with respect to a group fairness criterion such as statistical parity (SP). A predictor is SP-fair if the distributions of predictions within the two groups are close in Kolmogorov distance, and fairness is achieved by penalizing the dissimilarity of these two distributions in the objective function of the learning problem. In this paper, we showcase conceptual and computational benefits of measuring unfairness with integral probability metrics (IPMs) other than the Kolmogorov distance. Conceptually, we show that the generator of any IPM can be interpreted as a family of utility functions and that unfairness with respect to this IPM arises if individuals in the two demographic groups have diverging expected utilities. We also prove that the unfairness-regularized prediction loss admits unbiased gradient estimators, which are constructed from random mini-batches of training samples, if unfairness is measured by the squared \mathcal{L}^2 -distance or by a squared maximum mean discrepancy. In this case, the fair learning problem is susceptible to efficient stochastic gradient descent (SGD) algorithms. Numerical experiments on synthetic and real data show that these SGD algorithms outperform state-of-the-art methods for fair learning in that they achieve superior accuracy-unfairness trade-offs—sometimes orders of magnitude faster. Finally, we identify conditions under which unfairness penalties can improve prediction accuracy.

1. Introduction

The last decade has witnessed a surge of algorithms that have a consequential impact on our daily lives. Machine learning methods are increasingly used, for example, to decide whom to grant or deny loans, college admission, bail or parole. Even though it would be natural to expect that algorithms are free of prejudice, it turns out that cutting-edge AI techniques can learn or even amplify human biases and may thus be far from fair [15, 22, 40]. The necessity to correct algorithmic biases has propelled the growing field of fair machine learning; see, e.g., the recent surveys [5, 9, 16, 19, 50]. As of today, there exist several mathematical definitions of algorithmic fairness. All of these definitions fall into one of three main categories: (i) notions of group fairness ask that different demographic groups have equal chances of securing beneficial outcomes [4, 30, 37, 60, 84, 90, 91], (ii) notions of individual fairness demand that individuals with similar covariates should be treated similarly [28, 71, 89], and (iii) causality-based fairness notions require that protected attributes such as gender or race have no causal effect on outcomes [33, 39, 45, 55, 95, 96]. This paper focuses on notions of group fairness, which are widely used in various applications. Prominent group fairness criteria include statistical parity (also known as demographic parity) [13, 30, 91], equal opportunity [37] and equalized odds [37] as well as their probabilistic counterparts [60]. All of these criteria quantify fairness in terms of the distributions of the algorithms' outputs conditional on the attributes of different demographic groups.

Contributions. We study supervised learning problems whose solutions critically impact individuals of two demographic groups, and we seek predictors that are fair with respect to one of several group fairness criteria. For ease of exposition, we will focus on statistical parity, but we will show that most of our main results readily extend to other group fairness notions. A predictor is fair with respect to statistical parity if the distributions of the predictions within the two groups are close in Kolmogorov distance, which constitutes an IPM. Fairness can thus be enforced by penalizing the dissimilarity of the two distributions in the objective function of the learning problem. In this paper we first prove that if membership in a certain demographic group provides no information about the distribution of the learning target conditional on the features, then the optimal

1

The authors are with the Risk Analytics and Optimization Laboratory, EPFL Lausanne (yves.rychener,bahar.taskesen,daniel.kuhn@epfl.ch).

predictor satisfies statistical parity even if it is not explicitly enforced. We then argue that if training is based on a biased target, fairness constraints can have a regularizing effect and improve accuracy in view of an ideal target, for which there is no data. This reasoning provides a theoretical justification for enforcing statistical parity and may help to identify learning tasks in which fairness penalties produce desirable outcomes. Next, we flesh out conceptual and computational benefits of measuring unfairness with IPMs other than the Kolmogorov distance. On the one hand, we show that the generator of any IPM can be interpreted as a family of utility functions and that unfairness with respect to this IPM arises if individuals in the two demographic groups have diverging expected utilities. This establishes a utilitarian perspective on unfairness measures. On the other hand, we prove that unfairness-regularized learning problems are susceptible to efficient SGD algorithms if unfairness is measured by the squared \mathcal{L}^2 -distance or by a squared maximum mean discrepancy. Unbiased gradient estimators, which are necessary for SGD to converge, are difficult to obtain because the unfairness penalty is non-linear in the distribution of the training samples. Focusing on IPMs related to U-statistics and constructing random batches of training samples, we can eliminate the systematic bias of the naïve empirical unfairness penalty. However, debiasing the unfairness penalty in this manner introduces a bias in the empirical prediction loss. We thus also need to derive a bias correction term for the empirical prediction loss. In summary, these techniques allow us to obtain unbiased gradient estimators for the overall learning objective at a low computational cost. Numerical experiments on real data show that our SGD-based approach to solve fair learning problems outperforms state-of-the-art methods in that it achieves a superior accuracy-fairness trade-off—sometimes at significantly reduced runtimes.

Related work. Fair supervised learning models can be categorized into three main groups: (i) preprocessing methods correct biased data before the training process [30, 41, 87, 94, 25], (ii) in-processing methods incorporate fairness requirements into the training process [24, 31, 42, 90, 91, 66], and (iii) post-processing methods adjust a trained predictor to obey some desired fairness requirement [18, 37, 60, 58]. The methods proposed in this paper add an unfairness regularizer in the form of an IPM to the training objective, and thus they belong to the in-processing methods. More specific regularization schemes for incentivizing fairness are described in [8, 38, 56, 76]. The possibility to quantify unfairness via generic IPMs was informally mentioned in [59] but not systematically investigated. Fairness can also be enforced rigidly via hard constraints on the predictors [24, 86, 91, 92]. As the resulting constrained optimization problems are often non-convex and unsuitable for gradient descent algorithms, however, hard fairness constraints are typically relaxed in practice [24, 56, 76, 86, 91]. The extent to which the solutions of these relaxed problems comply with the original fairness constraints is discussed in [47]. Unfairness penalties based on maximum mean deviations are used in [56] to enforce statistical parity at an intermediate layer of a neural network predictor. As no unbiased gradient estimators are derived, however, the corresponding learning problems cannot be addressed with scalable SGD methods, which are indispensible for latent variable models [77], unrolled computations [80], federated learning [88], distributionally robust optimization [35] and generative adversarial networks [6].

This paper is structured as follows. Section 2 reviews and unifies various group fairness criteria, whereas Section 3 formalizes the connections between unfairness measures and IPMs. Section 4 then addresses the numerical solution of learning problems with unfairness penalties, and Section 5 reports on numerical results. Finally, Section 6 concludes. Proofs and additional background material are relegated to the appendix.

Notation. All random vectors are defined on a probability space $(\Omega, \mathcal{F}, \mathbb{P})$, and the expectation with respect to \mathbb{P} is denoted by $\mathbb{E}[\cdot]$. Random vectors are denoted by capital letters (e.g., X), and their realizations are denoted by the corresponding lower-case letters (e.g., x). The cumulative distribution function (CDF) of a random vector $X \in \mathbb{R}$ is denoted by F_X and satisfies $F_X(x) = \mathbb{P}[X \leq x]$ for all $x \in \mathbb{R}$. Similarly, the probability distribution of X is denoted by \mathbb{P}_X and satisfies $\mathbb{P}_X[\mathcal{B}] = \mathbb{P}[X \in \mathcal{B}]$ for all Borel sets $\mathcal{B} \subseteq \mathbb{R}^d$. We write $X \perp Y$ to indicate that the random vectors X and Y are independent under \mathbb{P} . For any Borel sets $\mathcal{X} \subseteq \mathbb{R}^{d_X}$ and $\mathcal{Y} \subseteq \mathbb{R}^{d_{\mathcal{Y}}}$ we denote by $\mathcal{L}(\mathcal{X}, \mathcal{Y})$ the space of all Borel-measurable functions from \mathcal{X} to \mathcal{Y} . Given a norm $\|\cdot\|$ on \mathbb{R}^d , the Lipschitz modulus of $f: \mathbb{R}^d \to \mathbb{R}$ is defined as $\operatorname{Lip}(f) = \sup_{x,x' \in \mathbb{R}^d} \{|f(x) - f(x')|/||x - x'|| : x \neq x'\}$. The indicator function $\mathbb{1}_{\mathcal{S}}$ of a logical statement \mathcal{S} evaluates to 1 if \mathcal{S} is true and to 0 otherwise.

Fairness criterion	$S(\hat{y}, y)$	\mathcal{C}
Statistical parity [1]	\hat{y}	$\{\mathcal{X} \times \mathcal{Y}\}$
Equal opportunity [37, 60]	\hat{y}	$\{\mathcal{X} \times \{1\}\}$
Equalized odds [37, 60]	\hat{y}	$\{\mathcal{X} \times \{y\}\}_{y \in \mathcal{Y}}$
Risk parity [24, 48]	$L(\hat{y}, y)$	$\{\mathcal{X} imes \mathcal{Y}\}$
Conditional statistical parity [19]	\hat{y}	$\{\mathcal{X}_s \times \mathcal{Y}\}$ for some $\mathcal{X}_s \subseteq \mathcal{X}$
Probabilistic predictive equality [19, 60]	\hat{y}	$\{\mathcal{X} \times \{0\}\}$

Table 1. Group fairness criteria induced by different scoring functions and conditioning sets.

2. Fairness in Supervised Learning

We study regression and classification problems of the form

$$\min_{h \in \mathcal{H}} \mathbb{E}[L(h(X), Y)] \tag{1}$$

that aim to predict a property $Y \in \mathcal{Y} \subseteq \mathbb{R}$ (the output) of a human being characterized by a feature vector $X \in \mathcal{X} \subseteq \mathbb{R}^d$ (the input). Here, \mathcal{H} represents a family of Borel-measurable hypotheses $h: \mathcal{X} \to \mathbb{R}$, and $L: \mathbb{R} \times \mathbb{R} \to \mathbb{R}_+$ represents a lower semi-continuous loss function that quantifies the discrepancy between the predicted output h(X) and the actual output Y. Throughout the paper we assume that individuals have a protected attribute $A \in \mathcal{A} = \{0,1\}$ that encodes their race, religion, age or sex etc. Note that the protected attribute A may impact the feature vector X or even be one of the features. If discrimination with respect to A is undesired or legally forbidden, however, one should seek classifiers and regressors h(X) that make no use of A. Unfortunately, deleting A from the list of features (which is sometimes referred to as 'fairness by unawareness' [5]) is not enough to make h fair because the entirety of data collected about a person typically provides enough information to infer A with high reliability. Instead of ignoring A, we require the classifiers and regressors to satisfy formal statistical notions of fairness, which are defined in terms of conditional probability distributions. The following definition unifies several popular group fairness criteria.

Definition 2.1 (Group-fairness). A hypothesis $h \in \mathcal{H}$ is fair at the level $\varepsilon \geq 0$ with respect to some scoring function $S : \mathbb{R} \times \mathcal{Y} \to \mathbb{R}$ and family of conditioning sets $\mathcal{C} = \{\mathcal{C}_j\}_{j \in \mathcal{J}}$ with $\mathcal{C}_j \subseteq \mathcal{X} \times \mathcal{Y}$ for all $j \in \mathcal{J} \subseteq \mathbb{N}$ if

$$\left| \mathbb{P} \Big[S(h(X), Y) \leq \tau | A = 0, (X, Y) \in \mathcal{C}_j \Big] - \mathbb{P} \Big[S(h(X), Y) \leq \tau | A = 1, (X, Y) \in \mathcal{C}_j \Big] \right| \leq \varepsilon \ \forall \tau \in \mathbb{R}, \ \forall j \in \mathcal{J}.$$

Table 1 shows that different choices of the scoring function and the family of conditioning sets \mathcal{C} imply different group fairness criteria from the literature. Note that a hypothesis h is fair at level $\varepsilon = 0$ if and only if the conditional CDFs $F_{S(h(X),Y)|A=0,(X,Y)\in\mathcal{C}_j}$ and $F_{S(h(X),Y)|A=1,(X,Y)\in\mathcal{C}_j}$ match for all $j \in \mathcal{J}$, which means that S(h(X),Y) is independent of A conditional on the event $(X,Y)\in\mathcal{C}_j$. Accordingly, fairness at level $\varepsilon > 0$ implies similarity of the conditional CDFs $F_{S(h(X),Y)|A=0,(X,Y)\in\mathcal{C}_j}$ and $F_{S(h(X),Y)|A=1,(X,Y)\in\mathcal{C}_j}$ for all $j \in \mathcal{J}$.

All methods to be developed in this paper are compatible with all fairness notions of Table 1. For ease of exposition, however, we will explain these methods without loss of generality under the assumption that fairness is quantified by statistical parity (SP) [1], which is the group fairness criterion obtained by setting $S(\hat{y}, y) = \hat{y}$ and $C = \{X \times Y\}$. SP is also called demographic parity [28] or disparate impact [30]. By construction, a hypothesis h satisfies SP at level $\varepsilon = 0$ if and only if the conditional CDFs $F_{h(X)|A=0}$ and $F_{h(X)|A=1}$ match, which means that h(X) is independent of A. SP at level $\varepsilon > 0$ implies similarity of the conditional CDFs $F_{h(X)|A=0}$ and $F_{h(X)|A=1}$. From a conceptual point of view, SP is arguably the easiest of all fairness criteria listed in Table 1. SP is enforced, for example, via the US Equal Employment Opportunities Commission's 80% rule [78], which requires that the selection rate for any race, sex, or ethnic group be at least 80% of the rate for the group with the highest rate.

Fair hypotheses can be constructed by solving the statistical learning problem (1) subject to the extra constraint that h must be ε -fair with respect to SP (or any other desired group fairness notion). Clearly, the

optimal value of problem (1) decreases if we restrict its feasible set, that is, increasing the fairness of the optimal hypothesis comes at the expense of reducing its predictive power. This accuracy-fairness trade-off is well-documented empirically [12, 19, 51]. If the in-sample distribution of (X, Y, A) used for training differs from the out-of-sample distribution used for testing, however, then imposing fairness constraints can have a regularizing effect and improve predictive power. In other words, imposing fairness constraints in sample can increase the fairness as well as the predictive power of the optimal hypothesis out of sample. For example, it can be shown that equal opportunity-fairness constraints can help to learn the Bayes optimal classifier (which maximizes the correct classification rate) even if the training samples are subject to label bias [10] or feature bias [27]. Similarly, disparate mistreatment-fairness constraints can help to learn the Bayes optimal classifier in the target domain even in the presence of a subpopulation shift [48]. The following new proposition suggests that enforcing SP—arguably a more basic group fairness criterion than equal opportunity or disparate mistreatment—can also improve prediction accuracy. Specifically, it shows that if A carries no information about the distribution of Y conditional on X, then there exists an SP-fair optimal solution of problem (1).

Proposition 2.2 (Optimality implies SP). Suppose that Ω is finite, $\mathcal{F} = 2^{|\Omega|}$, $\mathcal{H} = \mathcal{L}(\mathcal{X}, \mathbb{R})$, and (1) has a minimizer h^* that is \mathbb{P} -almost surely unique. If $\mathbb{P}_{Y|X} \perp A$, then $h^*(X) \perp A$.

Note that if Ω is finite, then X and Y can adopt only finitely many values x_{ω} and y_{ω} for $\omega \in \Omega$, respectively. Similarly, the conditional distribution $\mathbb{P}_{Y|X}$ is fully determined by the finite random vector consisting of the conditional probabilities $\mathbb{P}_{Y|X}[Y=y_{\omega}]$, $\omega \in \Omega$. Proposition 2.2 should not be surprising. One can easily see that, in order to predict Y from X, all one needs to know is the distribution of Y conditional on X. Thus, the optimal prediction $h^*(X)$ depends on X only indirectly through the conditional distribution $\mathbb{P}_{Y|X}$. If this conditional distribution is independent of X, then clearly X is independent of X, too. Hence, the condition $\mathbb{P}_{Y|X} \perp X$ formalizes the idea that X is irrelevant for predicting X. We expect it to hold in many cases of suspected algorithmic bias that made it into the news.

Proposition (2.2) implies that if the optimizer of (1) is unique, then SP-fairness provides a necessary optimality condition for problem (1). This result implies that if we had unlimited training data, which would enable us to infer the exact distribution of (X,Y) and thus allow us to optimize over all measurable hypotheses without overfitting, then minimizing the prediction error would implicitly ensure fairness. In practice, however, the target Y (e.g., college GPA) may be a noisy or biased proxy for the ideal target Y^* (e.g., intellectual potential), and Y is only used for classification because there is no data for Y^* . In this case we may have $\mathbb{P}[Y=1|X] \not\perp A$ (e.g., GPA may depend on ethnicity) even though $\mathbb{P}[Y^*=1|X] \perp A$ (e.g., intellectual potential is independent of ethnicity). In addition, there may not be enough training data to infer the distribution of (X,Y) exactly. For these reasons, the optimizer of problem (1) may violate SP even though the ideal hypothesis that minimizes the ideal prediction loss satisfies SP. Restricting the feasible set of problem (1) to hypotheses that satisfy SP thus amounts to enforcing a known property of the inaccessible ideal hypothesis. This regularization can lead to optimizers that have smaller prediction loss with respect to the ideal target; see Example 2.3 below. Empirical evidence supporting this theoretical insight is provided in [83].

	$X_1 = 0$	$X_1 = 1$			$X_1 = 0$	$X_1 = 1$
$X_2 = 1$	0.3	0.7		$X_2 = 1$	0	1
$X_2 = 0$	0.4	0.4		$X_2 = 0$	0	0
$(A) \mathbb{P}[Y=1 X]$			((B) $h^{\star}(X)$		

Table 2. Success probabilities and optimal decisions for Example 2.3

Example 2.3 (SP increases accuracy). Consider a classification problem of the form (1) with feature space $\mathcal{X} = \{0,1\}^2$, label space $\mathcal{Y} = \{0,1\}$, 0-1 loss function $L(\hat{y},y) = \mathbb{1}_{\hat{y}\neq y}$ and hypothesis space $\mathcal{H} = \mathcal{L}(\mathcal{X},\mathcal{Y})$,

where $X_2 = A$ is a protected attribute. We assume that X_1 and X_2 are independent and uniformly distributed on $\{0,1\}$ and that the goal is to predict the true target Y^* , which satisfies

$$\mathbb{P}[Y^* = 1|X] = \begin{cases} 0.3 & \text{if } X_1 = 0, \\ 0.7 & \text{if } X_1 = 1. \end{cases}$$

This implies that $\mathbb{E}[Y^*|X] \perp A$. By Proposition 2.2, the optimal predictor of Y^* thus satisfies SP. Next, assume that Y is a biased target that approximates Y^* , and let the conditional distribution of Y given X be determined by the success probabilities in Table 2a. As $\mathbb{E}[Y|X] = \mathbb{P}[Y=1|X] \not\perp A$, Proposition 2.2 does not rule out the existence of an optimal predictor of Y that violates SP. Assume now that we have infinitely many training samples for the biased target Y but none for the true target Y^* . Hence, the optimal predictor of Y can be computed, whereas the one of Y^* is inaccessible. A simple calculation shows that the unique optimal solution h^* of problem (1) with target Y is completely characterized by the information in Table 2b.

Note that $\mathbb{P}[h^*(X) = 1|A = 0] = 0$ but $\mathbb{P}[h^*(X) = 1|A = 1] = 0.5$, which confirms that h^* violates SP. Next, we solve a 'fair' variant of (1) with a constraint enforcing SP at level $\varepsilon = 0$, which restricts attention to hypotheses that are perfectly fair with respect to the SP criterion. A tedious but routine calculation reveals that the optimal SP-fair hypothesis is $h_{\mathrm{SP}}^*(x) = x_1$. Clearly, enforcing fairness must deteriorate the accuracy of the optimal predictor in view of the biased target Y. A direct calculation shows indeed that $\mathbb{E}[L(h_{\mathrm{SP}}^*(X),Y)] = 0.4 > 0.35 = \mathbb{E}[L(h^*(X),Y)]$. However, enforcing fairness improves the accuracy of the optimal predictor in view of the true target Y^* . Another direct calculation shows indeed that $\mathbb{E}[L(h_{\mathrm{SP}}^*(X),Y^*)] = 0.3 < 0.4 = \mathbb{E}[L(h^*(X),Y^*)]$. In summary, if (non-statistical) domain knowledge suggests that the protected attribute A carries no information about the distribution of Y^* conditional on X, then we know that the true optimal prediction must satisfy SP. If we are forced to train in view of a biased target Y because we have no training samples for Y^* , we can obtain a better prediction of Y^* by enforcing SP. This is plausible because enforcing SP amounts to enforcing a known property of the true optimal (but inaccessible) predictor. We emphasize that fairness constraints and unfairness penalties do not always improve accuracy in view of Y^* . However, empirical evidence suggests that this is often the case [83].

The following example shows that Proposition 2.2 ceases to hold if the assumption $\mathbb{P}_{Y|X} \perp A$ is replaced with the simpler assumption $Y \perp A$.

Example 2.4 $(Y \perp A \text{ does not imply SP})$. Consider a classification problem of the form (1) with feature space $\mathcal{X} = \{0,1\}^2$, label space $\mathcal{Y} = \{0,1\}$, 0-1 loss function $L(\hat{y},y) = \mathbb{1}_{\hat{y}\neq y}$ and hypothesis space $\mathcal{H} = \mathcal{L}(\mathcal{X},\mathcal{Y})$, where $X_2 = A$ is a protected attribute. Assume that X_1 is independent of A and that its marginal distribution is given by $\mathbb{P}[X_1 = 0] = 0.8$ and $\mathbb{P}[X_1 = 1] = 0.2$. The distribution of A is irrelevant for this example. Finally, the conditional distribution of Y given X is completely determined by the success probabilities in Table 3a. Based on this information, it is easy to verify that

$$\mathbb{P}[Y=1|A=a] = \sum_{x_1 \in \{0,1\}} \mathbb{P}[Y=1|X_1=x_1,\, A=a] \, \mathbb{P}[X_1=x_1] = 0.5 \quad \forall a \in \mathcal{A},$$

and thus we have $Y \perp A$. Similarly, we find

$$\mathbb{P}[\,\mathbb{P}[Y=1|X]=0.4\,|\,A=a] = \left\{ \begin{array}{ll} 0.2 & \text{if } a=1,\\ 0 & \text{if } a=0, \end{array} \right.$$

which is sufficient to imply that $\mathbb{P}[Y=1|X] \not\perp A$. Thus, Proposition 2.2 does not apply. Thanks to its simplicity, problem (1) can be solved analytically, and its unique optimal solution h^* is fully characterized by the information in Table 3b. Next, one readily verifies that

$$\mathbb{P}[h^*(X) = 1 | A = a] = \mathbb{P}[X_1 = a] = \begin{cases} 0.2 & \text{if } a = 1, \\ 0.8 & \text{if } a = 0, \end{cases}$$

which reveals that $h^*(X) \not\perp A$. Hence, h^* fails to satisfy SP even though Y is independent of A.

	$X_1 = 0$	$X_1 = 1$			$X_1 = 0$	$X_1 = 1$
$X_2 = 1$	0.4	0.9		$X_2 = 1$	0	1
$X_2 = 0$	0.55	0.3		$X_2 = 0$	1	0
(A) $\mathbb{P}[Y=1 X]$			((B) $h^{\star}(X)$		

Table 3. Success probabilities and optimal decisions for Example 2.4

While $Y \perp A$ does not induce SP, we know from Proposition 2.2 that the condition $\mathbb{P}[Y=1|X] \perp A$ ensures the existence of an SP-fair optimizer. From Example 2.4 it is thus clear that $Y \perp A$ does not imply $\mathbb{P}[Y=1|X] \perp A$. Conversely, $\mathbb{P}[Y=1|X] \perp A$ does also not imply $Y \perp A$ in general. To see this, just assume that Y=A and that X is independent of Y. In this case $\mathbb{P}[Y=1|X] \perp A$ is satisfied, but $Y \perp A$ is not.

We highlight that, if used naïvely, group fairness constraints can have grossly detrimental effects on the optimal classifiers. Specifically, the following example reveals that if the assumptions of Proposition 2.2 are violated, then enforcing SP can reduce both accuracy and fairness by any reasonable standard.

Example 2.5 (Enforcing SP can reduce accuracy and fairness). Consider a least squares regression problem of the form (1) with $L(\hat{y}, y) = (\hat{y} - y)^2$ that aims to predict the skill level $Y \in [0, 1]$ of a job candidate based on a feature vector $X = (X_1, X_2)$, where $X_1 \in [0, 1]$ and $X_2 = A \in \{0, 1\}$ represent the candidate's normalized college GPA and age group, respectively. For example, suppose that $X_2 = 1$ if the candidate's age is at most 40 years and that $X_2 = 0$ otherwise. The hypothesis space \mathcal{H} comprises all Borel-measurable functions h from $\mathcal{X} = [0, 1] \times \{0, 1\}$ to $\mathcal{Y} = [0, 1]$. A correct and fair prediction of the skill level is critical because it will determine the candidate's salary. In the following, we set $p_a = \mathbb{P}[A = a]$ for all $a \in \mathcal{A}$, and we assume that the skill level satisfies $Y = AX_1 + (1 - A)S$, where S denotes the candidate's work experience, which is not observed. Thus, the skill level matches the GPA for junior candidates and the work experience for senior candidates. We also assume that both X_1 and S are uniformly distributed on [0, 1] and that X_1 , S and A are mutually independent. Hence, the distribution of Y conditional on A = a coincides with the uniform distribution on [0, 1] irrespective of $a \in \mathcal{A}$, that is, Y is independent of A. Moreover, one can show that the optimal value of (1) amounts to $p_0/12$, which is uniquely attained by the hypothesis

$$h^*(x) = \mathbb{E}[Y|X = x] = \begin{cases} \frac{1}{2} & \text{if } x_2 = a = 0, \\ x_1 = y & \text{if } x_2 = a = 1. \end{cases}$$

This confirms that, even though the protected attribute A is independent of Y, the optimal hypothesis may display a non-trivial dependence on A. As the conditional distributions of $h^*(X)$ differ across the two age groups, the SP criterion is violated. This observation is consistent with the natural extension of Proposition 2.2 to regression problems. Indeed, one can show that $\mathbb{P}[Y \leq y|X] \not\perp A$ for all $y \in [0,1)$. Next, we solve a 'fair' variant of (1) with the extra SP constraint for $\varepsilon = 0$, which restricts attention to hypotheses that are perfectly SP-fair. A tedious but routine calculation reveals that the optimal SP-fair hypothesis is

$$h_{\text{SP}}^{\star}(x) = \mathbb{E}[Y|X_1 = x_1] = \frac{1}{2} + p_1(x_1 - \frac{1}{2}),$$

whose objective function value in (1) exceeds that of h^* because

$$\mathbb{E}[L(h_{\mathrm{SP}}^{\star}(X),Y)] = \tfrac{p_0}{12} \cdot \tfrac{1}{p_1} \left[1 + 10p_1 - 9p_1^2 + 4p_1^3 \right] + \tfrac{p_0^2p_1}{12} > \tfrac{p_0}{12} = \mathbb{E}[L(h^{\star}(X),Y)].$$

Note that under $h_{\rm SP}^{\star}$ the predicted skill level grows with the GPA independent of the protected attribute. Thus, the distribution of $h_{\rm SP}^{\star}(X)$ conditional on A=a coincides with the uniform distribution on the interval $[\frac{1}{2}(1-p_1),\frac{1}{2}(1+p_1)]$ irrespective of $a\in\mathcal{A}$, indicating that the representatives of the two age groups have the same prospects of being hired into a particular salary band. This confirms that $h_{\rm SP}^{\star}(X)$ is indeed SP-fair. However, the prediction $h_{\rm SP}^{\star}(X)$ is not more fair than $h^{\star}(X)$ by any reasonable standard. While $h_{\rm SP}^{\star}(X)$ is perfectly correlated with the skill level of junior candidates, it is independent of the skill level of senior applicants. Hence, $h_{\rm SP}^{\star}$ enforces SP by making purely random predictions that have no bearing on the actual

qualifications of senior applicants, which suggests that their earning a high salary is tantamount to winning a lottery. Under the hypothesis h^* that minimizes the prediction loss without constraints, on the other hand, all senior candidates are treated equally, which seems more 'fair' than affording them a random salary.

3. Unfairness Measures and Integral Probability Metrics

Recall that a hypothesis $h \in \mathcal{H}$ satisfies SP at level ε if and only if the absolute difference between the CDFs of h(X) conditional on A = 0 and A = 1 is uniformly bounded by ε . Equivalently, the Kolmogorov distance [72] between $\mathbb{P}_{h(X)|A=0}$ and $\mathbb{P}_{h(X)|A=1}$ is at most ε [18]. Hence, the Kolmogorov distance between $\mathbb{P}_{h(X)|A=0}$ and $\mathbb{P}_{h(X)|A=1}$ quantifies the degree of unfairness of h. The Kolmogorov distance is an example of an integral probability metric (IPM) [54, 73].

Definition 3.1 (Integral probability metric). Let $w \in \mathcal{L}(\mathbb{R}^n, [1, \infty))$ be a weight function, define $\mathcal{L}_w(\mathbb{R}^n, \mathbb{R})$ as the set of all functions $\psi \in \mathcal{L}(\mathbb{R}^n, \mathbb{R})$ with $\sup_{z \in \mathbb{R}^n} |\psi(z)|/w(z) < \infty$, and define $\mathcal{Q}_w(\mathbb{R}^n)$ as the set of all probability measures \mathbb{Q} on \mathbb{R}^n with $\int_{\mathbb{R}^n} w(z) \mathbb{Q}(\mathrm{d}z) < \infty$. The integral probability metric on $\mathcal{Q}_w(\mathbb{R}^n)$ with generator $\Psi \subseteq \mathcal{L}_w(\mathbb{R}^n, \mathbb{R})$ is then given by

$$\mathcal{D}_{\Psi}(\mathbb{Q}_1, \mathbb{Q}_2) = \sup_{\psi \in \Psi} \left| \int_{\mathbb{R}^n} \psi(z) \, \mathbb{Q}_1(\mathrm{d}z) - \int_{\mathbb{R}^n} \psi(z) \, \mathbb{Q}_2(\mathrm{d}z) \right| \quad \forall \mathbb{Q}_1, \mathbb{Q}_2 \in \mathcal{Q}_w(\mathbb{R}^n).$$

Note that \mathcal{D}_{Ψ} is a pseudo-metric for any $\Psi \subseteq \mathcal{L}_w(\mathbb{R}^n, \mathbb{R})$. Indeed, $\mathcal{D}_{\Psi}(\mathbb{Q}_1, \mathbb{Q}_2)$ is non-negative, symmetric in \mathbb{Q}_1 and \mathbb{Q}_2 , vanishes if $\mathbb{Q}_1 = \mathbb{Q}_2$ and satisfies the triangle inequality. Moreover, \mathcal{D}_{Ψ} is a metric if Ψ separates points in $\mathcal{Q}_w(\mathbb{R}^n)$, in which case $\mathcal{D}_{\Psi}(\mathbb{Q}_1, \mathbb{Q}_2)$ vanishes only if $\mathbb{Q}_1 = \mathbb{Q}_2$. The Kolmogorov distance is indeed an IPM as it is generated by the family of step-functions of the form $\psi(y) = \mathbb{1}_{y \leq \tau}$ parametrized by $\tau \in \mathbb{R}$. We emphasize, however, that other IPMs have previously been used to quantify unfairness [28]. A prominent example is the 1-Wasserstein distance.

Definition 3.2 (Wasserstein distance). If w(z) = 1 + ||z|| for some norm $||\cdot||$ on \mathbb{R}^n , then the 1-Wasserstein distance (or Kantorovich distance) between $\mathbb{Q}_1, \mathbb{Q}_2 \in \mathcal{Q}_w(\mathbb{R}^n)$ is

$$\mathcal{W}(\mathbb{Q}_1, \mathbb{Q}_2) = \inf_{\pi \in \Pi(\mathbb{Q}_1, \mathbb{Q}_2)} \int_{\mathbb{R}^n \times \mathbb{R}^n} \|z - z'\| \, \pi(\mathrm{d}z, \mathrm{d}z'),$$

where $\Pi(\mathbb{Q}_1, \mathbb{Q}_2)$ denotes the set of all joint distributions or couplings of the random vectors $Z \in \mathbb{R}^n$ and $Z' \in \mathbb{R}^n$ with marginal distributions \mathbb{Q}_1 and \mathbb{Q}_2 , respectively.

By the classical Kantorovich-Rubinstein theorem, the 1-Wasserstein distance is indeed an IPM.

Lemma 3.3 (Kantorovich-Rubinstein theorem [81, Remark 6.5]). The 1-Wasserstein distance \mathcal{W} coincides with the IPM \mathcal{D}_{Ψ} generated by the set $\Psi = \{\psi \in \mathcal{L}(\mathbb{R}^n, \mathbb{R}) : \text{Lip}(\psi) \leq 1\}$ of all Lipschitz continuous test functions with Lipschitz modulus of at most 1.

For univariate distributions, the Wasserstein distance reduces to the \mathcal{L}^1 -distance [67].

Definition 3.4 (\mathcal{L}^p -distance). If n = 1 and w(z) = 1 + |z|, then the \mathcal{L}^p -distance of $\mathbb{Q}_1, \mathbb{Q}_2 \in \mathcal{Q}_w(\mathbb{R})$ is given by the \mathcal{L}^p -norm distance of their CDFs $F_{\mathbb{Q}_1}$ and $F_{\mathbb{Q}_2}$, respectively, that is,

$$d_p(\mathbb{Q}_1, \mathbb{Q}_2) = \|F_{\mathbb{Q}_1} - F_{\mathbb{Q}_2}\|_{\mathcal{L}^p} = \left(\int_{\mathbb{R}} |F_{\mathbb{Q}_1}(z) - F_{\mathbb{Q}_2}(z)|^p dz\right)^{1/p}$$

for $p \in [1, \infty)$ and $d_{\infty}(\mathbb{Q}_1, \mathbb{Q}_2) = \|F_{\mathbb{Q}_1} - F_{\mathbb{Q}_2}\|_{\mathcal{L}^{\infty}} = \sup_{z \in \mathbb{R}} |F_{\mathbb{Q}_1}(z) - F_{\mathbb{Q}_2}(z)|$ for $p = \infty$.

It can be shown that any \mathcal{L}^p -distance on a space of univariate distributions is in fact an IPM.

Lemma 3.5 (Duals of \mathcal{L}^p -distances [23, Lemma 1]). For any pair of conjugate exponents $p, q \in [1, \infty)$ with 1/p + 1/q = 1, the \mathcal{L}^p -distance d_p on $\mathcal{Q}_w(\mathbb{R}^1)$ coincides with the IPM \mathcal{D}_{Ψ} generated by the set $\Psi = \{\psi \in W_0^{1,q}(\mathbb{R}) : \|\psi'\|_{\mathcal{L}^q} \leq 1\}$, where $W_0^{1,q}(\mathbb{R})$ denotes the Sobolev space of all absolutely continuous functions $\psi : \mathbb{R} \to \mathbb{R}$ whose derivative ψ' has a finite \mathcal{L}^q -norm.

For $p = \infty$, the \mathcal{L}^p -distance collapses to the Kolmogorov distance. The squared \mathcal{L}^2 -distance is sometimes called the Cramér distance [21], which can violate the triangle inequality and is thus only a semi-metric. The two-fold multiple of the squared \mathcal{L}^2 -distance is also known as the energy distance [3, 75]. Hence, the square root of the (univariate) energy distance is an IPM. The square root of the (multivariate) energy distance is also an instance of a maximum mean discrepancy (MMD).

Definition 3.6 (Maximum mean discrepancy). If $K \in \mathcal{L}(\mathbb{R}^n \times \mathbb{R}^n, \mathbb{R})$ is a positive definite symmetric kernel and $w \in \mathcal{L}(\mathbb{R}^n, [1, \infty))$ satisfies $\sup_{z \in \mathbb{R}^n} K(z, z')/w(z) < \infty$ for all $z' \in \mathbb{R}^n$, then the maximum mean discrepancy between $\mathbb{Q}_1, \mathbb{Q}_2 \in \mathcal{Q}_w(\mathbb{R}^n)$ relative to K is given by

$$d_{\text{MMD}}(\mathbb{Q}_1, \mathbb{Q}_2) = \left(\int_{\mathbb{R}^n \times \mathbb{R}^n} K(z, z') \, \mathbb{Q}_1(\mathrm{d}z) \mathbb{Q}_1(\mathrm{d}z') + \int_{\mathbb{R}^n \times \mathbb{R}^n} K(z, z') \, \mathbb{Q}_2(\mathrm{d}z) \mathbb{Q}_2(\mathrm{d}z') - 2 \int_{\mathbb{R}^n \times \mathbb{R}^n} K(z, z') \, \mathbb{Q}_1(\mathrm{d}z) \mathbb{Q}_2(\mathrm{d}z') \right)^{\frac{1}{2}}.$$

Lemma 3.7 ([73]). The MMD distance d_{MMD} induced by K matches the IPM \mathcal{D}_{Ψ} induced by the unit ball $\Psi = \{ \psi \in \mathbb{H}_K : \|\psi\|_{\mathbb{H}_K} \leq 1 \}$ in the reproducing kernel Hilbert space \mathbb{H}_K corresponding to K.

If K is any kernel satisfying ||z-z'|| = K(z,z) + K(z',z') - 2K(z,z'), e.g., if K is a distance-induced kernel (see Appendix C.1), then $2 \cdot d_{\text{MMD}}^2$ reduces to the energy distance [68, Theorem 22]. Another popular IPM is the total variation distance.

Definition 3.8 (Total variation distance). The total variation distance of $\mathbb{Q}_1, \mathbb{Q}_2 \in \mathcal{Q}_1(\mathbb{R}^n)$ is $\mathcal{TV}(\mathbb{Q}_1, \mathbb{Q}_2) = \sup_{B \in \mathcal{B}(\mathbb{R}^n)} |\mathbb{Q}_1(B) - \mathbb{Q}_2(B)|$, where $\mathcal{B}(\mathbb{R}^n)$ is the Borel σ -algebra on \mathbb{R}^n .

By construction, the total variation distance is an IPM generated by the indicator functions of the Borel sets $B \in \mathcal{B}(\mathbb{R}^n)$. One can thus show that its maximal generator [54, Definition 3.1] is given by $\Psi = \{\psi \in \mathcal{L}(\mathbb{R}^n, \mathbb{R}) : \|\psi\|_{\mathcal{L}^{\infty}} \leq 1\}$. A summary of the discussed IPMs is given in Table 4.

$\overline{\text{IPM } \mathcal{D}_{\Psi}}$	Generator Ψ
Kolmogorov distance	$\{\psi \in \mathcal{L}(\mathbb{R}, \mathbb{R}) : \exists \tau \in \mathbb{R} \text{ s.t. } \psi(y) = \mathbb{1}_{y \le \tau} \ \forall y \in \mathbb{R} \}$
Wasserstein distance	$\{\psi \in \mathcal{L}(\mathbb{R}^n, \mathbb{R}) : \operatorname{Lip}(\psi) \le 1\}$
\mathcal{L}^p -distance	$\{\psi \in W_0^{1,q}(\mathbb{R}) : \ \psi'\ _{\mathcal{L}^q} \le 1\}, \text{ where } 1/p + 1/q = 1$
$\sqrt{\text{Cram\'er distance}}$	$\{\psi \in W_0^{1,2}(\mathbb{R}) : \ \psi'\ _{\mathcal{L}^2} \le 1\}$
$\sqrt{\text{Energy distance}}$	$\{\psi \in W_0^{1,2}(\mathbb{R}) : \ \psi'\ _{\mathcal{L}^2} \le \sqrt{2}\}$
Maximum mean discrepancy	$\{\psi \in \mathbb{H}_K : \ \psi\ _{\mathbb{H}_K} \le 1\}$
Total variation distance	$\{\psi \in \mathcal{L}(\mathbb{R}^n, \mathbb{R}) : \ \psi\ _{\mathcal{L}^{\infty}} \le 1\}$

Table 4. Generators of commonly used IPMs

Different IPMs induce different unfairness measures. Observe first that each IPM \mathcal{D}_{Ψ} of Table 4 satisfies the identity of indiscernibles. This means that $\mathcal{D}_{\Psi}(\mathbb{P}_{h(X)|A=0},\mathbb{P}_{h(X)|A=1})=0$ if and only if $\mathbb{P}_{h(X)|A=0}$ coincides with $\mathbb{P}_{h(X)|A=1}$ or, put differently, if and only if h satisfies SP at level 0. Hence, all IPMs agree on what it means for a hypothesis to be perfectly fair. However, they attribute different levels of unfairness to hypotheses with $\mathbb{P}_{h(X)|A=0} \neq \mathbb{P}_{h(X)|A=1}$. Fix now an IPM \mathcal{D}_{Ψ} defined on \mathcal{Q}_w , and assume that $\mathbb{P}_{h(X)} \in \mathcal{Q}_w$ for all $h \in \mathcal{H}$. In this case, the test functions $\psi \in \Psi$ can be viewed as utility functions, which are routinely used to model preferences under uncertainty [82]. Specifically, if the prediction h(X) impacts the well-being of a person with feature vector X, e.g., if h(X) determines the person's salary, then the expected utility $\mathbb{E}[\psi(h(X))|A=a]$ quantifies the person's expected satisfaction with the prediction h(X) if that person belongs to class $a \in \mathcal{A}$. We can now use a hypothetical experiment to introduce a notion of utilitarian fairness. Imagine that you are asked to assess a hypothesis h before birth, that is, before knowing any of your own personal traits such

as your feature vector X, class A or utility function ψ . In this situation, it is natural to call h ε -fair if the expected utilities conditional on A=0 and A=1 differ at most by ε for any $\psi \in \Psi$, *i.e.*, if

$$|\mathbb{E}[\psi(h(X))|A = 0] - \mathbb{E}[\psi(h(X))|A = 1]| \le \varepsilon \quad \forall \psi \in \Psi. \tag{2}$$

This utilitarian perspective gives a physical interpretation to unfairness measures induced by IPMs.

Lemma 3.9 (Utilitarian fairness). For any given hypothesis $h \in \mathcal{H}$ and any given IPM \mathcal{D}_{Ψ} on \mathcal{Q}_w such that $\mathbb{P}_{h(X)} \in \mathcal{Q}_w$, we have that $\mathcal{D}_{\Psi}(\mathbb{P}_{h(X)|A=0}, \mathbb{P}_{h(X)|A=1}) \leq \varepsilon$ if and only if (2) holds.

In summary, any IPM \mathcal{D}_{Ψ} can be used to measure the deviation from perfect statistical parity, and its generator Ψ can be viewed as a family of utility functions. The degree of unfairness that \mathcal{D}_{Ψ} assigns to any given hypothesis thus always has a utilitarian interpretation. In addition, using an IPM to measure fairness implies simple generalization bounds (see Theorem A.2 in Appendix A). We conclude that, conceptually, there is no objective reason for preferring the Kolmogorov metric (which is used in the standard definition of SP in [1], for example) over other IPMs. In the remainder of the paper we will argue, however, that other IPMs have distinct computational advantages over the Kolmogorov metric.

4. Numerical Solution of Fair Learning Problems

From now on we assume that L is convex and that $\mathcal{H} = \{h_{\theta} : \theta \in \Theta\}$, where Θ is an open subset of a Euclidean space, while the parametric hypothesis $h_{\theta}(x)$ is Lipschitz continuous in x for every fixed θ and Lipschitz continuous in θ for every fixed x. For example, h_{θ} could be a linear hypothesis with gradient θ or a multi-layer neural network whose weight matrices are encoded by θ . To find an optimal trade-off between prediction loss and unfairness, we can solve the fair learning problem

$$\min_{\theta \in \Theta} \mathbb{E}[L(h_{\theta}(X), Y)] + \mathcal{U}(h_{\theta}), \tag{3}$$

which differs from (1) only in that its objective function involves an unfairness penalty in the form of $\mathcal{U}(h_{\theta}) = \rho(\mathcal{D}_{\Psi}(\mathbb{P}_{h_{\theta}(X)|A=0}, \mathbb{P}_{h_{\theta}(X)|A=1}))$, where \mathcal{D}_{Ψ} is an IPM and $\rho: \mathbb{R}_{+} \to \mathbb{R}_{+}$ is a smooth and non-decreasing regularization function. Below we will discuss how to solve problem (3) to local optimality when the distribution $\mathbb{P}_{(X,Y,A)}$ of X, Y and A is only indirectly observable through training samples.

4.1. Empirical Risk Minimization. Assume that $(\hat{X}_i, \hat{Y}_i, \hat{A}_i)$, $i \in \mathbb{N}$, is a stochastic process of independent and identically distributed (i.i.d.) training samples, all of which follow the probability distribution $\mathbb{P}_{(X,Y,A)}$. Define now $\tau_t^a \in \mathbb{N}$ for each $t \in \mathbb{N}$ and $a \in \mathcal{A}$ via the recursion $\tau_t^a = \inf\{i > \tau_{t-1}^a : \hat{A}_i = a\}$ initialized with $\tau_0^a = 0$. Thus, τ_t^a represents the index of the t-th sample in class a. Note that τ_t^a is a stopping time in the sense that the event $\{\tau_t^a = i\}$ belongs to the σ -algebra generated by $\hat{X}_1, \ldots, \hat{X}_i$ for any $i \in \mathbb{N}$. To exclude trivialities, we assume from now on that $\mathbb{P}[A = a] > 0$ for all $a \in \mathcal{A}$, which implies that τ_t^a is \mathbb{P} -almost surely finite. Next, define $\hat{X}_t^a = \hat{X}_{\tau_t^a}$ as the feature vector of the t-th sample in class a. By [17, Lemma 5.3.4], the random vectors \hat{X}_t^a , $t \in \mathbb{N}$, are i.i.d. for all $a \in \mathcal{A}$. A simple generalization of the same argument shows that these random vectors are independent across all $t \in \mathbb{N}$ and $a \in \mathcal{A}$. In addition, \hat{X}_t^a follows the probability distribution $\mathbb{P}_{X|A=a}$ of X conditional on A = a because

$$\begin{split} \mathbb{P}\left[\hat{X}_{t}^{a} \leq x\right] &= \mathbb{P}\left[\hat{X}_{1}^{a} \leq x\right] = \sum_{i \in \mathbb{N}} \mathbb{P}\left[\hat{X}_{i} \leq x, \, \tau_{1}^{a} = i\right] \\ &= \sum_{i \in \mathbb{N}} \mathbb{P}\left[\hat{X}_{i} \leq x, \, \hat{A}_{1} \neq a, \dots, \hat{A}_{i-1} \neq a, \hat{A}_{i} = a\right] \\ &= \sum_{i \in \mathbb{N}} \mathbb{P}\left[X \leq x, \, A = a\right] \mathbb{P}\left[A \neq a\right]^{i-1} = \frac{\mathbb{P}\left[X \leq x, \, A = a\right]}{1 - \mathbb{P}[A \neq a]} = \mathbb{P}\left[X \leq x | A = a\right] \end{split}$$

for all $x \in \mathcal{X}$, where the second equality exploits the law of total probability, the fourth equality holds because the training samples are i.i.d., and the sixth equality follows from the observation that $1 - \mathbb{P}[A \neq a] = \mathbb{P}[A = a]$. Next, for any fixed $N \in \mathbb{N}$ define $T_N^a = \max_{t \geq 0} \{t : \tau_t^a \leq N\}$, which counts how many out of the first N

training samples belong to class a. One can show that the random counters T_N^0 and T_N^1 are independent of \hat{X}_t^a for all $t \in \mathbb{N}$ and $a \in \mathcal{A}$. Using these notational conventions, we introduce conditional empirical distributions

$$\hat{\mathbb{P}}_{N,\theta}^{a} = \frac{1}{T_{N}^{a}} \sum_{t=1}^{T_{N}^{a}} \delta_{h_{\theta}(\hat{X}_{t}^{a})} \quad \forall a \in \mathcal{A},$$

where δ_z denotes the Dirac measure at $z \in \mathbb{R}$, and the empirical risk minimization problem

$$\min_{\theta \in \Theta} \frac{1}{N} \sum_{i=1}^{N} L(h_{\theta}(\hat{X}_i), \hat{Y}_i) + \rho \left(\mathcal{D}_{\Psi}(\hat{\mathbb{P}}_{N,\theta}^0, \hat{\mathbb{P}}_{N,\theta}^1) \right). \tag{ERM}$$

Problem (ERM) is generically non-convex even if the hypotheses depend linearly on θ , and even if L and ρ are convex. Indeed, if \mathcal{D}_{Ψ} is an MMD distance and ρ is quadratic, for example, then one can show that the unfairness penalty in (ERM) represents a sum of convex and concave functions of θ . The lack of convexity is of little concern if the hypotheses represent multi-layer neural networks, which already display a non-trivial dependence on θ . We therefore propose to solve problem (ERM) to local optimality via gradient descent-type algorithms. Problem (ERM) is indeed amenable to such algorithms for commonly used hypothesis classes (e.g. linear hypotheses or neural networks with piecewise linear activation functions) and standard loss functions provided that $\rho(\mathcal{D}_{\Psi}(\mathbb{Q}_1, \mathbb{Q}_2))$ is piecewise differentiable with respect to the support points of any discrete distributions \mathbb{Q}_1 and \mathbb{Q}_2 . The computational complexity of a gradient step critically depends on the choice of ρ and \mathbb{D}_{ψ} . For example, when \mathbb{D}_{ψ} is an MMD distance, evaluating the gradient of the unfairness penalty in (ERM) requires $\Omega(N^2)$ arithmetic operations, which is prohibitive for large training sets.

4.2. Stochastic Approximation. The state-of-the-art method for solving empirical risk minimization problems over large datasets and complex hypothesis spaces is the stochastic gradient descent (SGD) algorithm [64] or its variants such as Adam [44, 62, 97] or Adadelta [93]. In their simplest form, these algorithms mimic ordinary gradient descent but approximate each gradient using a single training sample. Thus, SGD uses far less memory and time per iteration than gradient descent at the cost of noisy updates. Unfortunately, it is not evident how SGD can be applied to problem (3) because there is no meaningful way to estimate the unfairness penalty from one sample. Additionally, SGD is not parallelizable and thus cannot exploit the full power of multicore CPUs and GPUs. Mini-batch SGD uses gradient estimators constructed from several training samples and thus interpolates between gradient descent and plain vanilla SGD. A key advantage of mini-batch SGD is that it is amenable to efficient implementations. In order to guarantee converge, mini-batch SGD requires unbiased estimators for the gradients of the objective function of problem (3). Unfortunately, the empirical risk itself, that is, the objective function of (ERM), constitutes a biased estimator for the objective function of (3). This is a direct consequence of the following lemma.

Lemma 4.1 (The empirical unfairness penalty is biased). For all $N \in \mathbb{N}$ and $\theta \in \Theta$ we have

$$\mathbb{E}\left[\rho\left(\mathcal{D}_{\Psi}(\hat{\mathbb{P}}_{N,\theta}^{0},\hat{\mathbb{P}}_{N,\theta}^{1})\right)\middle|\,T_{N}^{0},T_{N}^{1}\geq1\right]\geq\rho\left(\mathcal{D}_{\Psi}(\mathbb{P}_{h_{\theta}(X)|A=0},\mathbb{P}_{h_{\theta}(X)|A=1})\right).$$

The inequality is strict if ρ increases strictly and $\mathbb{P}_{h_{\theta}(X)|A=0} = \mathbb{P}_{h_{\theta}(X)|A=1}$ is no Dirac distribution.

Conditioning on $T_N^a \geq 1$ ensures that the empirical distribution $\hat{\mathbb{P}}_{N,\theta}^a$ is well-defined. Lemma 4.1 shows that the empirical risk provides a biased estimator for the true risk, which suggests that the gradients of the empirical risk provide biased estimators for the gradients of the true risk. Nevertheless, the fair statistical learning problem (3) is amenable to efficient SGD-type algorithms when $\mathcal{D}_{\Psi} = d_{\text{MMD}}$ is an MMD metric and $\rho(z) = \lambda z^2$ is a quadratic penalty function with $\lambda \geq 0$. We will now show that, in this special case, one can construct unbiased gradient estimators by using random batches of training samples. To this end, we set $\tau_1 = 1$ and define τ_b for $b \geq 2$ recursively as the smallest integer satisfying $\tau_b - \tau_{b-1} \geq \bar{N}$ such that the set $\mathcal{I}_b = \{\tau_b, \dots, \tau_{b+1} - 1\}$ contains the indices of at least two training samples of each class $a \in \mathcal{A}$. By construction, $|\mathcal{I}_b|$ is not smaller than a given target batch size \bar{N} . Defining $\mathcal{I}_b^a = \{i \in \mathcal{I}_b : \hat{A}_i = a\}$, we further have $|\mathcal{I}_b^a| \geq 2$ for each $a \in \mathcal{A}$. Using a similar reasoning as in Section 4.1, one can show that the index τ_b of

the first sample in the b-th batch is \mathbb{P} -almost surely finite and constitutes a stopping time for every $b \in \mathbb{N}$. Conditional on $|\mathcal{I}_b^a| = N^a$, one can also show that $\{\hat{X}_i : i \in \mathcal{I}_b^a\}$ is a family of N^a i.i.d. training features governed by $\mathbb{P}_{X|A=a}$ for every $a \in \mathcal{A}$. By construction, both the cardinality $|\mathcal{I}_b|$ of the b-th batch and the cardinality $|\mathcal{I}_b^a|$ of its subfamily corresponding to any class $a \in \mathcal{A}$ are random. Then,

$$\hat{U}_b(\theta) = \sum_{a \in \mathcal{A}} \sum_{i,j \in \mathcal{I}_b^a, i \neq j} \frac{K(h_{\theta}(\hat{X}_i), h_{\theta}(\hat{X}_j))}{|\mathcal{I}_b^a|(|\mathcal{I}_b^a| - 1)} - 2 \sum_{i \in \mathcal{I}_b^0, j \in \mathcal{I}_b^1} \frac{K(h_{\theta}(\hat{X}_i), h_{\theta}(\hat{X}_j))}{|\mathcal{I}_b^0||\mathcal{I}_b^1|}$$

is an unbiased estimator for the squared MMD distance between $\mathbb{P}_{h_{\theta}(X)|A=0}$ and $\mathbb{P}_{h_{\theta}(X)|A=1}$; see Proposition B.1. Note that if the number of training samples in each class $a \in \mathcal{A}$ was deterministic and not smaller than 2, then $\hat{U}_b(\theta)$ would reduce to a classical U-statistic and thus constitute the minimum variance unbiased estimator for the squared MMD distance [69, § 5]. Given a stream of i.i.d. training samples $(\hat{X}_i, \hat{Y}_i, \hat{A}_i)$, $i \in \mathbb{N}$, however, there is always a positive probability that a batch of deterministic cardinality contains less than two samples of one class, in which case $\hat{U}_b(\theta)$ is not defined. Hence, working with batches of random cardinality seems unavoidable to correct the bias in the empirical unfairness penalty. Unfortunately, this randomness introduces a bias in the empirical prediction error $|\mathcal{I}_b|^{-1} \sum_{i \in \mathcal{I}_b} L(h_{\theta}(\hat{X}_i), \hat{Y}_i)$; see Proposition B.3. While one could construct an unbiased estimator for the prediction error using only the first \bar{N} training samples in the b-th batch, this would amount to sacrificing the last $|\mathcal{I}_b| - \bar{N}$ training samples and thus be data-inefficient. We circumvent this problem by introducing bias correction terms defined via the auxiliary function

$$\Delta(N,n) = \mathbbm{1}_{N=\bar{N}} + \frac{N}{2(N-1)} \mathbbm{1}_{(N>\bar{N}) \wedge (n=2)} + \frac{N}{N-1} \mathbbm{1}_{(N>\bar{N}) \wedge (n=N-2)},$$

where $N \in \{\bar{N}, \bar{N}+1, \ldots\}$ and $n \in \{2, \ldots, N-2\}$. Using this definition, we can prove that

$$\hat{R}_b(\theta) = \frac{1}{|\mathcal{I}_b|} \sum_{a \in \mathcal{A}} \sum_{i \in \mathcal{I}_b^a} \Delta(|\mathcal{I}_b|, |\mathcal{I}_b^a|) L(h_\theta(\hat{X}_i), \hat{Y}_i)$$

constitutes an unbiased estimator for $\mathbb{E}[L(h_{\theta}(X), Y)]$; see Proposition B.5. In summary, Propositions B.1 and B.5 imply that $\hat{R}_b(\theta) + \lambda \hat{U}_b(\theta)$ is an unbiased estimator for the objective function of the fair learning problem (3). Unbiased gradient estimators are available under the following assumption.

Assumption 4.2 (Uniform integrability). The loss function L as well as the kernel function K are piecewise differentiable, and every $\theta \in \Theta$ has a neighborhood $\Theta_0 \subseteq \Theta$ such that

$$\mathbb{E}\left[\sup_{\theta\in\Theta_0'}\left\|\nabla_{\theta}K(h_{\theta}(\hat{X}_1),h_{\theta}(\hat{X}_2))\right\|_2\right]<\infty\quad\text{and}\quad\mathbb{E}\left[\sup_{\theta\in\Theta_0'}\left\|\nabla_{\theta}L(h_{\theta}(\hat{X}_1),\hat{Y}_1)\right\|_2\right]<\infty,$$

where Θ'_0 is the subset of Θ_0 on which the gradients exist.

Theorem 4.3 (Unbiased gradient estimators). If $\mathcal{D}_{\Psi} = d_{\text{MMD}}$ is an MMD metric, $\rho(z) = \lambda z^2$ is a quadratic penalty function with $\lambda \geq 0$ and Assumption 4.2 holds, then $\nabla_{\theta} \hat{R}_b(\theta) + \lambda \nabla_{\theta} \hat{U}_b(\theta)$ constitutes an unbiased estimator for the gradient of the objective function of problem (3).

In practice, one may use automatic differentiation to evaluate the gradient estimators of Theorem 4.3 (e.g., using Autograd in PyTorch or GradientTape in TensorFlow). Mini-batch SGD algorithms using these unbiased estimators are guaranteed to converge, in expectation, to a stationary point of problem (3) provided that the learning rates are chosen appropriately [34, 52].

5. Numerical Experiments

Our approach to fair learning consists in solving problem (3), where the unfairness penalty is constructed from the \mathcal{L}^2 -distance $\mathcal{D}_{\Psi} = d_2$ and the quadratic regularization function $\rho(z) = 2\lambda z^2$ with regularization weight $\lambda \geq 0$. Hence, the unfairness penalty is proportional to the energy distance. Moreover, as the \mathcal{L}^2 -distance is a special case of an MMD metric with a distance-induced kernel, we can use the techniques developed

in Section 4 to obtain unbiased batch gradients (see Theorem 4.3) and solve problem (3) with the Adam optimizer [44]. In the following we refer to the procedure outlined above as *metrized fair learning* (MFL). MFL is implemented in PyTorch [57], and all experiments are run on an Intel i7-10700 CPU (2.9GHz) computer with 32GB RAM. The corresponding codes are available at https://github.com/RAO-EPFL/Metrizing-Fairness.

5.1. **Online Learning.** In the first experiments we use synthetic and real data to show that even slightly biased gradient estimators can have a detrimental effect on the performance of SGD-type algorithms.

5.1.1. Regression. Consider first a fair regression problem with d=10 features, where the feature vector X follows the uniform distribution on $[0,1]^9 \times \{0,1\}$, the protected attribute A coincides with the last component of X, and the target satisfies $Y = \max_{j \in [5]} \langle s_j, X \rangle$ for some independent random vectors s_j that follow the uniform distribution on $[-2,2]^{10}$. The training samples $(\hat{X}_i,\hat{Y}_i,\hat{A}_i)$, $i \in \mathbb{N}$, are drawn independently from $\mathbb{P}_{(X,Y,A)}$, where the vectors s_j are re-sampled only when i is a multiple of 2,000 and kept constant otherwise. We solve the resulting regression problem with the proposed MFL method, where the loss function and the regularization weight are set to $L(\hat{y},y) = (\hat{y}-y)^2$ and $\lambda=2$, respectively, while the hypothesis space \mathcal{H} is identified with the family of all neural networks with one hidden layer accommodating 20 nodes, ReLU (Rectified Linear Unit) activation functions at the hidden layer and linear activation functions at the output layer. The target batch size \bar{N} is either set to 4 or to 50, and the choice of all other hyperparameters is detailed in Appendix D.2. To showcase the merits of unbiased gradient estimators, we solve the regression problem at hand also with a variant of MFL, which uses the gradient of the empirical risk corresponding to a given batch of \bar{N} training samples as a biased estimator for the gradient of the true risk.

Figure 1 visualizes the out-of-sample risk of the optimal regressor output by the original unbiased MFL approach and its biased variant as a function of the target batch size $\bar{N} \in \{4, 50\}$ and the number of training samples. The out-of-sample risk is evaluated on 1,000 test samples that follow the same distribution as the last seen training sample. The solid lines represent averages and the shaded areas visualize standard errors corresponding to five independent replications of the same experiment. Choosing the larger target batch size $\bar{N} = 50$ slows down convergence of both methods because a gradient step can only be implemented once at least 50 training samples have been accumulated. However, if the gradient estimators are biased, then a large target batch size is needed to ensure convergence to a low out-of-sample risk. Indeed, the out-of-sample risk of the biased MFL method with $\bar{N} = 4$ saturates already after about 500 samples at a relatively high level, while the out-of-sample risk corresponding to $\bar{N} = 50$ continues to decrease at a steady rate even after 4,000 training samples. Since standard MFL works with unbiased gradient estimators, it does not suffer from such a trade-off, that is, smaller values of \bar{N} are preferable both in terms of convergence speed and in terms of the out-of-sample risk at equilibrium. Hence, increasing \bar{N} only reduces the variance of the gradient estimators.

The key insights of this first experiment can be summarized as follows. Methods that use biased gradient estimators either converge quickly to a low-quality solution (if \bar{N} is small) or converge slowly to a high-quality solution (if \bar{N} is large). Methods that use *un*biased gradient estimators, on the other hand, converge quickly to a high-quality solution (if \bar{N} is small). Quick convergence to equilibrium is particularly desirable when the distribution of the samples changes over time, *e.g.*, due to occasional regime shifts as in our experiment.

5.1.2. Classification. Consider now the fair classification problem based on the drug dataset [29] described in Appendix D.1. An infinite stream of training samples $(\hat{X}_i, \hat{Y}_i, \hat{A}_i)$, $i \in \mathbb{N}$, is generated by repeatedly concatenating shuffled copies of the training set. Note, however, that the resulting data stream is only approximately i.i.d. We then solve the fair classification problem with our MFL approach, where the loss function and the regularization weight are set to the cross entropy loss [53, § 16.5.4] and $\lambda = 1$, respectively, while the hypothesis space \mathcal{H} is identified with the family of all neural networks with one hidden layer accommodating 16 nodes, ReLU activation functions at the hidden layer and sigmoid activation functions at the output layer. The target batch size \bar{N} is treated as a free parameter, and the choice of all other hyperparameters is detailed in Appendix D.2. To showcase the merits of unbiased gradient estimators, we solve

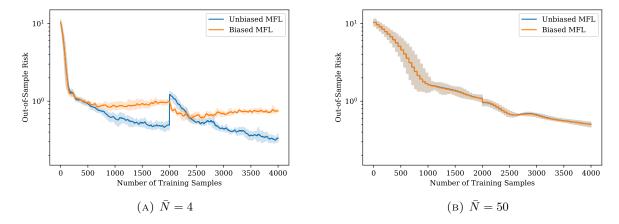
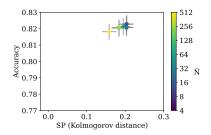


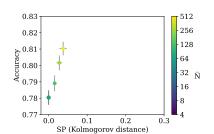
FIGURE 1. Test loss of the optimal regressors output by the biased and unbiased MFL methods for target batch sizes $\bar{N} \in \{4, 50\}$ as a function of the number of training samples

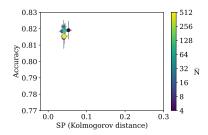
the classification problem at hand also with a variant of MFL, which uses the gradient of the empirical risk corresponding to a given batch of \bar{N} training samples as a biased estimator for the gradient of the true risk. Finally, we use the biased variant of MFL to solve an 'unfair' version of the classification problem with $\lambda = 0$. This is tantamount to solving the classification problem without an unfairness penalty via empirical risk minimization. In this case, the gradient estimators cease to be biased even though they are constructed from deterministic data batches that are not guaranteed to contain at least two samples of each class $a \in \mathcal{A}$.

Figure 2 visualizes the accuracy-fairness trade-off of the optimal classifiers for various target batch sizes N(color-coded), where SP-unfairness is measured by the Kolmogorov metric. The training of all classifiers is stopped after passing through 500 shuffled copies of the training set (which contains 1,413 samples), and their accuracy and SP-unfairness are evaluated on the test set (which contains 472 samples). Dots represent averages and error bars represent standard errors corresponding to ten independent replications of the same experiment. Figure 2A shows that classical empirical risk minimization without an unfairness penalty yields classifiers with an accuracy of at least 80% and a relatively high level of SP-unfairness of about 20%. We also observe that the algorithm's performance is insensitive to the batch size \bar{N} . Next, Figure 2B shows that including an unfairness penalty with weight $\lambda = 1$ and solving the classification problem via biased MFL significantly reduces unfairness at the expense of slightly reducing accuracy. Using biased gradient estimators ostensibly renders the performance highly sensitive to the batch size \tilde{N} . This is in stark contrast to standard MFL with unbiased gradient estimators, which outputs classifiers that are largely independent of the target batch size and display a consistently high accuracy and low unfairness; see Figure 2C. Since MFL uses the squared \mathcal{L}^2 -distance (that is, the energy distance) to penalize unfairness, one can show that the per-iteration memory usage of the Adam optimizer scales as $\Theta(\bar{N}^2)$. Hence, even though MFL with large mini-batches is susceptible to parallel implementations, its memory consumption poses a challenge as \bar{N} increases. It has also been observed that small batch sizes improve the generalization performance of the trained classifiers and speed up convergence [43, 46, 49, 85]. We thus conclude that small batch sizes are preferable from a computational perspective. However, their computational benefits can only be harnessed when unbiased gradient estimators are available.

5.2. Offline Learning. Oftentimes we have no access to an infinite stream of independent training samples but are only given a finite training dataset in tabular form. In this offline setting, the best we can hope for is to solve the empirical risk minimization problem (ERM). This problem can be interpreted as an instance of (3), where $\mathbb{P}_{(X,A,Y)}$ corresponds to the discrete empirical distribution on the given training samples, and thus the methods of Section 4 can readily be applied to find a local minimizer. Specifically, an infinite stream of







- (A) Training w/o unfairness penalty
- mators and with unfairness penalty
- (B) Training with biased gradient esti- (C) Training with unbiased gradient estimators and with unfairness penalty

FIGURE 2. Impact of the target batch size N (color-coded) on the means (dots) and std. errors (error bars) of the accuracy and the SP-unfairness of the trained classifiers on test data

independent training samples can be generated by sampling from the given dataset. However, problem (ERM) can also be solved with a simpler offline MFL method that uses batches of a fixed deterministic size. This is possible because the given dataset can be used to generate two separate (finite) data streams, each containing independent samples from only one class $a \in \mathcal{A}$. Note that the class probabilities $p_a = \mathbb{P}[A = a]$ for $a \in \mathcal{A}$ are easy to compute if $\mathbb{P}_{(X,A,Y)}$ represents the empirical distribution. Using the two data streams, we can then construct batches that contain exactly $[p_0\bar{N}]$ samples of class 0 and $\bar{N} - [p_0\bar{N}]$ samples of class 1. In this case, the batch cardinalities $|\mathcal{I}_b|$, $|\mathcal{I}_b^0|$ and $|\mathcal{I}_b^1|$ become deterministic, and one readily verifies that the gradient estimator derived in Section 4 remains unbiased. The only restriction is that one must choose a sufficiently large batch size \tilde{N} to ensure that $|\mathcal{I}_b^a| \geq 2$ for every $a \in \mathcal{A}$. All experiments in this section are based on tabular datasets and thus use offline MFL to solve the empirical risk minimization problem (ERM). More precisely, below we assess the accuracy-fairness trade-offs and runtimes of offline MFL on five standard datasets (Drug [29], Communities&Crime (CC) [63, 26], Compas [40], Adult [26] and Student Grades [20]).

5.2.1. Regression. In all regression experiments, we solve an instance of (ERM), where L is the squared error. In linear regression, \mathcal{H} is set to the family of all linear hypotheses. In neural network regression, on the other hand, \mathcal{H} comprises all neural networks with one hidden layer accommodating 20 nodes, ReLU activation functions at the hidden layer and linear activation functions at the output layer. For further details see Appendix D.2. We compare offline MFL against two methods by Berk et al. [8], which train a linear regressor by solving a convex optimization problem implemented in CVXPY [2]. We sweep the unfairness penalty parameter λ of the MFL method from 10^{-5} to 10^{3} for the Student Math and Student Portugese datasets, and from 10^{-5} to 10^2 for the CC dataset, all in 50 equal steps on a log scale. Similarly, we sweep the unfairness penalty parameter λ of the methods by Berk et al. [8] from 10^{-2} to 10^{5} in 50 equal steps on a log scale.

Figure 3 visualizes the trade-off between the goodness-of-fit (measured by the coefficient of determination \mathbb{R}^2) and SP-unfairness (measured by the Kolmogorov metric) of the trained hypotheses on test data averaged over 10 independent replications of the same experiment with randomly permuted data. Table 5 reports the average areas under the respective goodness-of-fit-unfairness curves (AUC; see Appendix D.3 for a precise definition) as well as the average training times. We observe that MFL consistently attains superior AUC values and is at least one order of magnitude faster than the baseline methods on the large Communities and Crime dataset. On the smaller Student Math and Student Portugese datasets the runtimes of MFL remain competitive.

5.2.2. Classification. In all classification experiments, we solve an instance of (ERM), where L is the cross entropy loss [53, \S 16.5.4]. As in Section 5.2.1, we work with two different hypothesis spaces \mathcal{H} . In linear classification, we set \mathcal{H} to the family of all linear hypotheses. In neural network classification, on the other hand, we set it to the family of all neural networks with one hidden layer accommodating 16 nodes, ReLU (Rectified Linear Unit) activation functions at the hidden layer and sigmoid activation functions at the output layer. For further details see Appendix D.2. We compare offline MFL against three baselines: (i) a

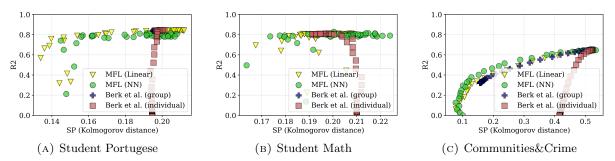


FIGURE 3. R^2 vs SP-unfairness on test data for regression tasks averaged over 10 simulations

Table 5. AUC values (mean \pm std. error) and training times (mean) for regression tasks

Dataset	Performance	Berk et al. [8] (individual)	Berk et al. [8] (group)	MFL (Linear)	MFL (NN)
Student Math	AUC Time	0.531 ± 0.042 1.48 secs	0.430 ± 0.055 0.21 secs	0.624 ± 0.029 4.07 secs	0.634 ± 0.034 4.69 secs
Student Portugese	AUC Time	0.679 ± 0.013 4.67 secs	0.642 ± 0.029 1.10 secs	0.733 ± 0.012 6.12 secs	0.704 ± 0.016 7.06 secs
CC	AUC Time	0.357 ± 0.008 710.23 secs	0.503 ± 0.009 168.49 secs	0.517 ± 0.007 11.39 secs	0.541 ± 0.005 16.54 secs

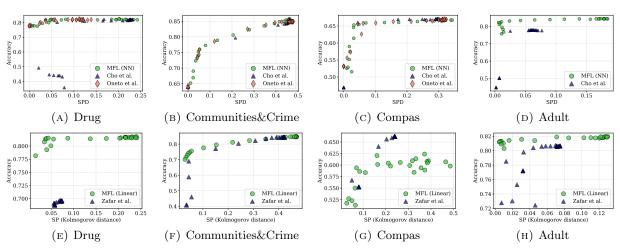


FIGURE 4. Accuracy vs SP-unfairness on test data for neural network-based (4A-4D) and linear (4E-4H) classification tasks averaged over 10 simulations

convexified empirical logistic regression model with relaxed fairness constraints proposed by Zafar et al. [91], (ii) an instance of (ERM) with cross entropy loss proposed by Cho et al. [14], which is solved with the Adam optimizer using biased gradient estimators, and (iii) an instance of (ERM) with cross entropy loss and a Sinkhorn divergence-based unfairness penalty proposed by Oneto et al. [56], which is solved via gradient descent. Detailed information on these baselines is also provided in Appendix D.2. In all models we sweep the unfairness penalty parameter λ from 10^{-5} to 10 in 25 equal steps on a log scale.

Figure 4 visualizes the accuracy-fairness trade-off of the trained hypotheses on test data, where SP-unfairness is measured by the Kolmogorov metric, averaged over 10 independent replications of the same experiment with randombly permuted data. Note that the methods by Cho et al. [14] and Oneto et al. [56] allow for neural network classifiers, while the method by Zafar et al. [91] can only handle linear classifiers and is thus

Dataset	Performance	Cho et al. [14]	Oneto et al. [56]	MFL (NN)	Zafar et al. [91]	MFL (Linear)
Drug	AUC	0.786 ± 0.008	$0.825 {\pm} 0.005$	0.823 ± 0.005	0.668 ± 0.013	$0.814{\pm}0.004$
Drug	Time	10.54 secs	416.18 secs	6.66 secs	$0.35 \mathrm{\ secs}$	$5.89 \mathrm{secs}$
CC	AUC	0.817 ± 0.004	$0.829 {\pm} 0.004$	$0.829{\pm}0.003$	0.787 ± 0.004	$0.812 {\pm} 0.003$
CC	Time	13.52 secs	217.27 secs	8.39 secs	81.05 secs	5.93 secs
Commag	AUC	$0.667{\pm}0.004$	$0.666 {\pm} 0.003$	0.661 ± 0.003	$0.625{\pm}0.006$	0.605 ± 0.004
Compas	Time	17.33 secs	$2299.37~{\rm secs}$	$9.99~{ m secs}$	$0.44~\mathrm{secs}$	$9.87 \mathrm{secs}$
A -11+	AUC	0.769 ± 0.002	-	$0.842{\pm}0.000$	0.799 ± 0.000	$0.820{\pm}0.001$
Adult	Time	141.35 secs	-	149.61 secs	29.45 secs	159.80 secs

Table 6. AUC values (mean \pm std. error) and training times (mean) for classification tasks

at a disadvantage. Therefore, we compare the methods by Cho et al. [14] and Oneto et al. [56] only against MFL with neural network classifiers (Figures 4A-4D) and the method by Zafar et al. [91] only against MFL with linear hypotheses (Figures 4E-4H). Table 6 reports the corresponding average AUC values as well as the average training times. The method by Oneto et al. [56] failed to train on the Adult dataset due to memory constraints. Note that MFL performs favorably vis-à-vis its competitors in that it often attains the highest AUC values, while training faster than the other neural network-based methods. The method by Zafar et al. [91] relies on convex optimization and thus provides fast computation when the input dimension d is low, but it cannot learn non-linear input-output relations. In addition, even when restricted to linear classifiers, MFL usually outperforms the method by Zafar et al. [91] with regard to AUC. As Oneto et al. [56] do not use unbiased gradient estimators, they resort to classical gradient descent algorithms to solve their empirical risk minimization models. For large training datasets, the time necessary for training is thus no longer competitive.

5.2.3. Alternative Fairness Criteria. We now abandon our standard assumption that fairness is measured by SP and show that the methods developed in this paper extend to other group fairness criteria such as equal opportunity (EO) [37, 60]; see also Table 1. By definition, a hypothesis $h \in \mathcal{H}$ is EO-fair if the conditional distributions $\mathbb{P}_{h(X) \leq \tau|A=0,Y=1}$ and $\mathbb{P}_{h(X) \leq \tau|A=1,Y=1}$ match. Moreover, EO-unfairness can again be quantified by any IPM \mathcal{D}_{Ψ} from Table 4, that is, a natural unfairness penalty to be included in the fair learning model (3) is $\mathcal{U}(h_{\theta}) = \rho(\mathcal{D}_{\Psi}(\mathbb{P}_{h_{\theta}(X)|A=0,Y=1},\mathbb{P}_{h_{\theta}(X)|A=1,Y=1}))$, where ρ is a smooth and non-decreasing regularization function. All techniques developed so far readily apply to this generalized setting with obvious modifications.

We now rerun all offline classification experiments from Section 5.2.2 with the exact same parameter choices but use EO instead of SP as the fairness criterion. To ensure that each batch contains sufficiently many training samples with $\hat{A}_i = a$ as well as $\hat{Y}_i = 1$ for every $a \in \mathcal{A}$, we simply increase the batch size to 512 in the experiments based on the Drug and Communities and Crime datasets. Table 7 reports the AUC values and the training times of the different methods, where EO-unfairness is measured by the Kolmogorov metric. All results are averaged over 10 independent replications of the same experiment. We find that MFL once again compares favorably against the three benchmark methods. Regarding AUC, MFL outperforms most of the benchmarks and is highly competitive with the rest of the methods. Moreover, MFL with neural networks trains multiple orders of magnitude faster than all other neural network-based methods.

6. Concluding Remarks

In this paper, we show that the generator of an IPM can be identified with a family of utility functions, which implies that IMPs have intuitive appeal as fairness regularizers that promote statistical parity or other notions of group fairness. We also demonstrate that particular IPMs such as the \mathcal{L}^2 -distance, the square root of the energy distance or any MMD metric are computationally attractive because they lead to fair learning models that are susceptible to efficient batch SGD-type algorithms. These algorithms often outperform

Dataset	Performance	Cho et al. [14]	Oneto et al. [56]	MFL (NN)	Zafar et al. [91]	MFL (Linear)
Drug	AUC	0.789 ± 0.013	$0.823 {\pm} 0.005$	$0.815 {\pm} 0.005$	0.653 ± 0.021	$0.795{\pm}0.004$
	Time	12.29 secs	57.78 secs	$1.97 \mathrm{secs}$	0.10 secs	1.63 secs
CC	AUC	0.821 ± 0.006	$0.829 {\pm} 0.01$	$0.830{\pm}0.008$	0.749 ± 0.006	$0.812{\pm}0.004$
CC	Time	16.38 secs	152.36 secs	$2.41 \mathrm{\ secs}$	26.12 secs	2.09 secs
Common	AUC	0.656 ± 0.004	$0.666{\pm}0.004$	0.660 ± 0.004	$0.616 {\pm} 0.008$	0.599 ± 0.004
Compas	Time	18.71 secs	$1703.84~{\rm secs}$	3.14 secs	$0.12 \mathrm{\ secs}$	$2.89 \mathrm{\ secs}$
Adult	AUC	0.765 ± 0.004	-	$0.841{\pm}0.001$	0.740±0.000	$0.788 {\pm} 0.004$
	Time	154.44 secs	-	29.93 secs	$7.94 \mathrm{secs}$	26.60 secs

Table 7. AUC values (mean \pm std. error) and training times (mean) for classification tasks

state-of-the-art methods for fair learning on standard datasets. We believe that our intuitive and scalable approach to fair learning is easy to use, thus hopefully boosting the adoption of fair learning models. At the same time, we acknowledge certain risks and limitations of the results and methods presented in this paper. More research is required to design fair learning processes that are immunized against adversarial attacks and missing data. This research might benefit from the observation that the severity of adversarial attacks can also be quantified by IPMs [70]. In addition, our numerical experiments revealed that the performance of a fair predictor can be highly sensitive to the choice of the unfairness penalty parameter λ . For a nuanced discussion on how to tune λ via a two-step validation process we refer to [24]. Finally and most importantly, it should be kept in mind that not every application may require fairness constraints or that the imposed fairness constraints may have undesirable effects. Example 2.5 in Section 2 describes a scenario in which the imposition of statistical parity does not improve the well-being of the members of the protected group and even deteriorates the well-being of most people. Therefore, before deploying fair learning models in the real world, one should carefully assess all potential impacts of the chosen fairness regularizer. Our results of Section 2 suggest that enforcing SP-fairness is generally desirable if it is known that the protected attribute A carries no information about the distribution of the output Y conditional on the input X. For a critical assessment of arguments for and against statistical parity we refer to [61]. We stress again that the methods developed in this paper readily extend to most group fairness notions such as equal opportunity [37] or equalized odds [37]. We further expect that the unbiased gradient estimators developed in Section 4 are not only useful for SGD algorithms but also for other subsample-based methods such as stochastic gradient boosting [32].

Appendix

This appendix is organized as follows. Appendix A provides an auxiliary generalization bound, Appendix B contains all proofs omitted from the main text and provides several auxiliary results, Appendix C provides background information on distance-induced kernels and highlights several generalizations of our main results, and Appendix D details the datasets as well as the training processes used in the numerical experiments and reports on additional simulation results.

APPENDIX A. GENERALIZATION BOUNDS

We show that, for all sufficiently large sample sizes N, the empirical prediction accuracy and the empirical unfairness approximate the population accuracy and the population unfairness, respectively. This result exploits Vapnik's classic generalization bound, which we restate below for convenience, and which depends on the error function $\mathcal{E}: \mathbb{N} \times \mathbb{N} \times (0,1) \to \mathbb{R}$ defined through $\mathcal{E}(\mathcal{V}, N, \delta) = \frac{4}{N}(\mathcal{V}(\log(2N/\mathcal{V}) + 1) - \log(\delta/4))$.

Theorem A.1 (Generalization bound [79]). Consider binary functions $Q_{\theta} \in \mathcal{L}(\mathcal{X} \times \mathcal{Y}, \{0, 1\})$ indexed by $\theta \in \Theta$, and assume that $\{(\hat{X}_i, \hat{Y}_i)\}_{i=1}^N$ are N i.i.d. samples from $\mathbb{P}_{(X,Y)}$, where N strictly exceeds the

Vapnik-Chervonenkis (VC) dimension \mathcal{V} of the function class $\{Q_{\theta}\}_{{\theta}\in\Theta}$. For any $\delta\in(0,1)$, we then have

$$\frac{1}{N}\sum_{i=1}^{N}Q_{\theta}(\hat{X}_{i},\hat{Y}_{i}) - \frac{1}{2}\sqrt{\mathcal{E}(\mathcal{V},N,\delta)} \ \leq \ \mathbb{E}[Q_{\theta}(X,Y)] \ \leq \ \frac{1}{N}\sum_{i=1}^{N}Q_{\theta}(\hat{X}_{i},\hat{Y}_{i}) + \frac{1}{2}\sqrt{\mathcal{E}(\mathcal{V},N,\delta)} \quad \forall \theta \in \Theta$$

with probability at least $1 - \delta$.

Theorem A.2 (Generalization bounds for accuracy and unfairness). Assume that $\mathcal{Y} = \{0, 1\}$, and consider binary hypotheses $h_{\theta} \in \mathcal{L}(\mathcal{X}, \mathcal{Y})$ indexed by $\theta \in \Theta$. Define $Q_{\theta} \in \mathcal{L}(\mathcal{X} \times \mathcal{Y}, \{0, 1\})$ through $Q_{\theta}(x, y) = \mathbb{1}_{h_{\theta}(x) = y}$ for all $x \in \mathcal{X}$ and $y \in \mathcal{Y}$, and denote the VC dimension of the function class $\{Q_{\theta}\}_{\theta \in \Theta}$ by \mathcal{V} . Assume also that $\{(\hat{X}_i, \hat{Y}_i, \hat{A}_i)\}_{i=1}^N$ are N i.i.d. samples from $\mathbb{P}_{(X,Y,A)}$, and select $\delta \in (0,1)$. Then, conditional on the event $T_N^0, T_N^1 > \mathcal{V}$, the prediction accuracy and the unfairness induced by some IPM \mathcal{D}_{Ψ} simultaneously satisfy

$$\mathbb{P}\left[h_{\theta}(X) = Y\right] \ge \frac{1}{N} \sum_{i=1}^{N} Q_{\theta}(\hat{X}_{i}, \hat{Y}_{i}) - \frac{1}{2} \sqrt{\mathcal{E}(\mathcal{V}, N, \delta/3)} \quad \forall \theta \in \Theta$$

and

$$\mathcal{D}_{\Psi}(\mathbb{P}_{h_{\theta}(X)|A=0}, \mathbb{P}_{h_{\theta}(X)|A=1}) \leq \mathcal{D}_{\Psi}(\hat{\mathbb{P}}_{N,\theta}^{0}, \hat{\mathbb{P}}_{N,\theta}^{1}) + \frac{\alpha}{2}\sqrt{\mathcal{E}(\mathcal{V}, T_{N}^{0}, \delta/3)} + \frac{\alpha}{2}\sqrt{\mathcal{E}(\mathcal{V}, T_{N}^{1}, \delta/3)} \quad \forall \theta \in \Theta$$

with probability at least $1 - \delta$, where $\alpha = \sup_{\psi \in \Psi} |\psi(0) - \psi(1)|$.

Proof of Theorem A.2. Assume first that there are t_0 i.i.d. samples from class 0 and $t_1 = N - t_0$ i.i.d. samples from class 1 for some deterministic $t_0, t_1 > \max \mathcal{V}$. By Theorem A.1, the population accuracy thus satisfies

$$\mathbb{P}[h_{\theta}(X) = Y] \ge \frac{1}{N} \sum_{i=1}^{N} Q_{\theta}(\hat{X}_i, \hat{Y}_i) - \frac{1}{2} \sqrt{\mathcal{E}(\mathcal{V}, N, \delta/3)} \quad \forall \theta \in \Theta$$
(A.4)

with probability at least $1 - \delta/3$. To analyze the unfairness, we temporarily use \mathbb{P}^a as a shorthand for the distribution $\hat{\mathbb{P}}_{h_{\theta}(X)|A=a}^a$ and $\hat{\mathbb{P}}^a$ as a shorthand for the distribution $\hat{\mathbb{P}}_{N,\theta}^a$ for all $a \in \mathcal{A}$. As \mathcal{D}_{Ψ} is a semi-metric and thus satisfies the triangle inequality, the population unfairness satisfies

$$\mathcal{D}_{\Psi}(\mathbb{P}^0, \mathbb{P}^1) \le \mathcal{D}_{\Psi}(\hat{\mathbb{P}}^0, \hat{\mathbb{P}}^1) + \mathcal{D}_{\Psi}(\mathbb{P}^0, \hat{\mathbb{P}}^0) + \mathcal{D}_{\Psi}(\mathbb{P}^1, \hat{\mathbb{P}}^1). \tag{A.5}$$

For any fixed $a \in \mathcal{A}$, the definition of the IPM \mathcal{D}_{Ψ} then implies that

$$\mathcal{D}_{\Psi}(\mathbb{P}^{a}, \hat{\mathbb{P}}^{a}) = \sup_{\psi \in \Psi} \left| \int_{\mathbb{R}} \psi(\hat{y}) \, \mathbb{P}^{a}(\mathrm{d}\hat{y}) - \int_{\mathbb{R}} \psi(\hat{y}) \, \hat{\mathbb{P}}^{a}(\mathrm{d}\hat{y}) \right|$$

$$= \sup_{\psi \in \Psi} \left| \psi(0) \, \mathbb{P}^{a}[\{0\}] + \psi(1) \, \mathbb{P}^{a}[\{1\}] - \psi(0) \, \hat{\mathbb{P}}^{a}[\{0\}] - \psi(1) \, \hat{\mathbb{P}}^{a}[\{1\}] \right|$$

$$\leq \sup_{\psi \in \Psi} \left| \psi(0) - \psi(1) \right| \cdot \left| \mathbb{P}^{a}[\{1\}] - \hat{\mathbb{P}}^{a}[\{1\}] \right| = \alpha \cdot \left| \mathbb{P}^{a}[\{1\}] - \hat{\mathbb{P}}^{a}[\{1\}] \right|,$$

where the second equality holds because h_{θ} is a binary function, which implies that \mathbb{P}^a and $\hat{\mathbb{P}}^a$ are supported on $\{0,1\}$, and the inequality holds because $\mathbb{P}^a[\{0\}] = 1 - \mathbb{P}^a[\{1\}]$ and $\hat{\mathbb{P}}^a[\{0\}] = 1 - \hat{\mathbb{P}}^a[\{1\}]$. By the definitions of $\hat{\mathbb{P}}^a = \hat{\mathbb{P}}^a_{N,\theta}$ and $Q_{\theta}(x,1)$, one can verify that $\hat{\mathbb{P}}^a[\{1\}] = t_a^{-1} \sum_{t=1}^{t_a} Q_{\theta}(\hat{X}^a_t,1)$. By Theorem A.1, we thus find

$$\left|\mathbb{P}^a[\{1\}] - \hat{\mathbb{P}}^a[\{1\}]\right| = \left|\mathbb{P}^a[\{1\}] - \frac{1}{t_a} \sum_{t=1}^{t_a} Q_{\theta}(\hat{X}^a_t, 1)\right| \leq \frac{1}{2} \sqrt{\mathcal{E}(\mathcal{V}, t_a, \delta/3)} \quad \forall \theta \in \Theta,$$

which in turn implies via (A.5) that $\mathcal{D}_{\Psi}(\mathbb{P}^a, \hat{\mathbb{P}}^a) \leq \frac{\alpha}{2} \sqrt{\mathcal{E}(\mathcal{V}, t_a, \delta/3)}$ for all $\theta \in \Theta$, with probability $1 - \delta/3$. Next, using the union bound to combine the above estimates for a = 0 and a = 1, we then obtain

$$\mathcal{D}_{\Psi}(\mathbb{P}^{0}, \mathbb{P}^{1}) \leq \mathcal{D}_{\Psi}(\hat{\mathbb{P}}^{0}, \hat{\mathbb{P}}^{1}) + \frac{\alpha}{2} \sqrt{\mathcal{E}(\mathcal{V}, T_{N}^{0}, \delta/3)} + \frac{\alpha}{2} \sqrt{\mathcal{E}(\mathcal{V}, T_{N}^{1}, \delta/3)} \quad \forall \theta \in \Theta$$
(A.6)

with probability at least $1 - 2\delta/3$. Applying the union bound once again reveals that (A.4) and (A.6) are simultaneously satisfied with probability at least $1 - \delta$. In the remainder we abandon the assumption that

the number of samples in each class is known deterministically. Instead, we only assume that the random number T_N^a of samples in class a strictly exceeds \mathcal{V} for all $a \in \mathcal{A}$. We thus have

$$\mathbb{P}\big[(\mathbf{A}.4) \text{ and } (\mathbf{A}.6) \text{ hold } \big| \, T_N^0, T_N^1 > \mathcal{V} \big] = \sum_{t_0 = \mathcal{V} + 1}^{N - \mathcal{V} - 1} \mathbb{P}\big[(\mathbf{A}.4) \text{ and } (\mathbf{A}.6) \text{ hold } \big| \, T_N^0 = t_0 \, \big| \, T_N^0 = t_0 \, \big| \, T_N^0, T_N^1 > \mathcal{V} \big] \\
\geq (1 - \delta) \sum_{t_0 = \mathcal{V} + 1}^{N - \mathcal{V} - 1} \mathbb{P}\big[T_N^0 = t_0 \, \big| \, T_N^0, T_N^1 > \mathcal{V} \big] = 1 - \delta,$$

where the inequality follows from the first part of the proof. Hence, the claim follows.

Appendix B. Proofs

Proof of Proposition 2.2. By the law of iterated conditional expectations, problem (1) is equivalent to

$$\min_{h \in \mathcal{H}} \mathbb{E}[\mathbb{E}[L(h(X), Y)|X]].$$

Recall now that the loss function L is lower semi-continuous, which implies via Fatou's Lemma that the conditional expectation $\mathbb{E}[L(\hat{y},Y)|X=x]$ is lower semi-continuous in $\hat{y} \in \mathbb{R}$. Recall also that the hypothesis space $\mathcal{H} = \mathcal{L}(\mathcal{X}, \mathbb{R})$ contains all real-valued Borel-measurable functions and that problem (1) is assumed to be solvable. Therefore, [65, Theorem 14.60] implies that problem (1) is equivalent to

$$\mathbb{E}\left[\min_{\hat{y}\in\mathbb{R}}\mathbb{E}[L(\hat{y},Y)|X]\right]$$

and that it admits an optimal solution $h^* \in \mathcal{H}$ that satisfies

$$h^{\star}(X) = \arg\min_{\hat{y} \in \mathbb{R}} \mathbb{E}[L(\hat{y}, Y)|X] \quad \mathbb{P}\text{-a.s.}$$
 (A.7)

As Ω is finite, the objective function the parametric optimization problem (A.7) can be represented as

$$\mathbb{E}[L(\hat{y},Y)|X] = \sum_{\omega \in \Omega} \mathbb{P}_{Y|X}[Y = y_{\omega}] \, L(\hat{y},y_{\omega}).$$

That is, the conditional expectation reduces to a sum, which depends on X only indirectly through the conditional probability distribution $\mathbb{P}_{Y|X} = (\mathbb{P}_{Y|X}[Y = y_{\omega}])_{\omega \in \Omega}$, which is assumed to be independent of the protected attribute A. Thus, the optimal prediction $h^*(X)$ depends on X only indirectly through $\mathbb{P}_{Y|X}$, too. Using I(Z; Z') to denote the mutual information between two random variables Z and Z', we then find

$$0 \le \mathrm{I}(h^{\star}(X); A) \le \mathrm{I}(\mathbb{P}_{Y|X}; A) = 0,$$

where the second inequality exploits the data processing inequality, and the equality holds because $\mathbb{P}_{Y|X}$ and A are independent. Thus, we may conclude that $I(h^*(X); A) = 0$, which implies that $h^*(X)$ and A are also independent. This observation completes the proof.

Proof of Lemma 3.9. The claim is an immediate consequence of Definition 3.1 and the relation

$$\mathbb{E}[\psi(h(X))|A=a] = \int_{\mathbb{R}} \psi(\hat{y}) \, \mathbb{P}_{h(X)|A=a}(\mathrm{d}\hat{y}) \quad \forall a \in \mathcal{A},$$

which follows from the variable transformation $\hat{y} \leftarrow f(\omega)$, where $f: \Omega \to \mathbb{R}$ is defined through $f(\omega) = h(X(\omega))$ for all $\omega \in \Omega$, and the observation that $\mathbb{P}_{h(X)|A=a}$ is the pushforward measure of the conditional probability measure $\mathbb{P}[\cdot|A=a]$ under the transformation f.

Proof of Lemma 4.1. To avoid clutter, we use \mathbb{P}^a_{θ} as a shorthand for $\mathbb{P}_{h_{\theta}(X)|A=a}$, $a \in \mathcal{A}$. As the penalty function ρ is convex and non-decreasing, a repeated application of Jensen's inequality yields

$$\mathbb{E}\left[\rho\left(\mathcal{D}_{\Psi}(\hat{\mathbb{P}}_{N,\theta}^{0},\hat{\mathbb{P}}_{N,\theta}^{1})\right)\middle|T_{N}^{0},T_{N}^{1}\geq1\right]\geq\rho\left(\mathbb{E}\left[\left.\mathcal{D}_{\Psi}(\hat{\mathbb{P}}_{N,\theta}^{0},\hat{\mathbb{P}}_{N,\theta}^{1})\middle|T_{N}^{0},T_{N}^{1}\geq1\right]\right)$$

$$=\rho\left(\mathbb{E}\left[\sup_{\psi\in\Psi}\left|\int_{\mathbb{R}}\psi(z)\,\hat{\mathbb{P}}_{N,\theta}^{0}(\mathrm{d}z)-\int_{\mathbb{R}}\psi(z)\,\hat{\mathbb{P}}_{N,\theta}^{1}(\mathrm{d}z)\middle|\left|T_{N}^{0},T_{N}^{1}\geq1\right]\right)\right]$$

$$\begin{split} & \geq \rho \left(\sup_{\psi \in \Psi} \left| \mathbb{E} \left[\left. \int_{\mathbb{R}} \psi(z) \, \hat{\mathbb{P}}^0_{N,\theta}(\mathrm{d}z) - \int_{\mathbb{R}} \psi(z) \, \hat{\mathbb{P}}^1_{N,\theta}(\mathrm{d}z) \right| T^0_N, T^1_N \geq 1 \right] \right| \right) \\ & = \rho \left(\sup_{\psi \in \Psi} \left| \mathbb{E} \left[\left. \frac{1}{T^0_N} \sum_{t=1}^{T^0_N} \psi(h_\theta(\hat{X}^0_t)) - \frac{1}{T^1_N} \sum_{t=1}^{T^1_N} \psi(h_\theta(\hat{X}^0_t)) \right| T^0_N, T^1_N \geq 1 \right] \right| \right) \\ & = \rho \left(\sup_{\psi \in \Psi} \left| \int_{\mathbb{R}} \psi(z) \, \mathbb{P}^0_\theta(\mathrm{d}z) - \int_{\mathbb{R}} \psi(z) \, \mathbb{P}^1_\theta(\mathrm{d}z) \right| \right) = \rho \left(\mathcal{D}_{\Psi}(\mathbb{P}^0_\theta, \mathbb{P}^1_\theta) \right), \end{split}$$

where the first two equalities follow from the definitions of the IPM \mathcal{D}_{Ψ} and the empirical distributions $\hat{\mathbb{P}}_{N,\theta}^0$ and $\hat{\mathbb{P}}_{N,\theta}^1$, respectively, while the third equality exploits the independence of \hat{X}_t^a and T_N^a for every $t \in \mathbb{N}$ and $a \in \mathcal{A}$. Thus, the desired inequality follows. It remains to be shown that this inequality is strict if ρ is strictly increasing and if $\mathbb{P}_{\theta}^1 = \mathbb{P}_{\theta}^0$ and is *not* a Dirac distribution. In this case, as $T_N^0 + T_N^1 = N$, the law of total expectation implies that

$$\mathbb{E}\left[\left.\mathcal{D}_{\Psi}(\hat{\mathbb{P}}_{N,\theta}^{0},\hat{\mathbb{P}}_{N,\theta}^{1})\right|T_{N}^{0},T_{N}^{1}\geq1\right]$$

$$=\sum_{t_{0}=1}^{N-1}\mathbb{E}\left[\left.\mathcal{D}_{\Psi}(\hat{\mathbb{P}}_{N,\theta}^{0},\hat{\mathbb{P}}_{N,\theta}^{1})\right|T_{N}^{0}=t_{0}\right]\mathbb{P}[T_{N}^{0}=t_{0}]>0=\mathcal{D}_{\Psi}(\mathbb{P}_{\theta}^{0},\mathbb{P}_{\theta}^{1}),$$

where the inequality holds because all terms in the sum on the second line are strictly positive. Indeed, we have $\mathbb{P}[T_N^0 = t_0] > 0$ for every $t_0 = 1, \dots, N-1$ because of our assumption that $\mathbb{P}[A = a] > 0$ for all $a \in \mathcal{A}$. Similarly, as the support of the data-generating distributions $\mathbb{P}^1_{\theta} = \mathbb{P}^0_{\theta}$ is not a singleton, the distance between the empirical distributions $\hat{\mathbb{P}}^0_{N,\theta}$ and $\hat{\mathbb{P}}^1_{N,\theta}$ conditional on $T_N^0 = t_0$ is strictly positive with a strictly positive probability for every $t_0 = 1, \dots, N-1$. The second equality in the above expression holds because $\mathbb{P}^1_{\theta} = \mathbb{P}^0_{\theta}$. The claim now follows because ρ is strictly increasing.

To prove Theorem 4.3, we first show that $\hat{U}_b(\theta)$ constitutes an unbiased estimator for the unfairness regularizer in the objective function of problem (3) (Proposition B.1). This result critically relies on the randomized construction of the b-th batch of training samples. Next, we demonstrate that the empirical prediction loss $|\mathcal{I}_b|^{-1} \sum_{i \in \mathcal{I}_b} L(h_{\theta}(\hat{X}_i), \hat{Y}_i)$ constitutes a biased estimator for the true expected prediction loss in the objective function of problem (3) (Lemma B.2 and Proposition B.3). This is another (yet undesirable) consequence of the randomized construction of the b-th batch of training samples. Finally, we prove that $\hat{R}_b(\theta)$ constitutes an unbiased estimator for the expected prediction loss (Lemma B.4 and Proposition B.5). This result critically relies on the construction of the bias correction term $\Delta(|\mathcal{I}_b|, |\mathcal{I}_b^a|)$, which is needed to counteract the effects of the randomness of the b-th batch. Theorem 4.3 is finally proved by combining Proposition B.1 and Proposition B.5.

Proposition B.1. The statistic $\hat{U}_b(\theta)$ constitutes an unbiased estimator for $d^2_{\text{MMD}}(\mathbb{P}_{X|A=0},\mathbb{P}_{X|A=1})$.

Proof. As in the proof of Lemma 4.1, we use \mathbb{P}^a_{θ} as a shorthand for $\mathbb{P}_{h_{\theta}(X)|A=a}$ for every $a \in \mathcal{A}$ in order to avoid clutter. To prove that $\hat{U}_b(\theta)$ is an unbiased estimator for $d^2_{\text{MMD}}(\mathbb{P}^0_{\theta}, \mathbb{P}^1_{\theta})$, first note that

$$\begin{split} \mathbb{E} & \left[\frac{1}{|\mathcal{I}_{b}^{a}|(|\mathcal{I}_{b}^{a}|-1)} \sum_{i,j \in \mathcal{I}_{b}^{a}, i \neq j} K(h_{\theta}(\hat{X}_{i}), h_{\theta}(\hat{X}_{j})) \right] \\ & = \mathbb{E} \left[\mathbb{E} \left[\frac{1}{|\mathcal{I}_{b}^{a}|(|\mathcal{I}_{b}^{a}|-1)} \sum_{i,j \in \mathcal{I}_{b}^{a}, i \neq j} K(h_{\theta}(\hat{X}_{i}), h_{\theta}(\hat{X}_{j})) \middle| |\mathcal{I}_{b}^{a}| \right] \right] \\ & = \int_{\mathbb{R}^{n} \times \mathbb{R}^{n}} K(h_{\theta}(x), h_{\theta}(x')) \, \mathbb{P}_{\theta}^{a}(\mathrm{d}x) \, \mathbb{P}_{\theta}^{a}(\mathrm{d}x') \quad \forall a \in \mathcal{A}, \end{split}$$

where the second equality holds because, conditional on $|\mathcal{I}_b^a|$, the samples \hat{X}_i , $i \in \mathcal{I}_b^a$, are independent and governed by the distribution \mathbb{P}_{θ}^a . Similarly, we have

$$\mathbb{E}\left[\frac{2}{|\mathcal{I}_{b}^{0}||\mathcal{I}_{b}^{1}|} \sum_{i \in \mathcal{I}_{b}^{0}, j \in \mathcal{I}_{b}^{1}} K(h_{\theta}(\hat{X}_{i}), h_{\theta}(\hat{X}_{j}))\right]$$

$$= \mathbb{E}\left[\mathbb{E}\left[\frac{2}{|\mathcal{I}_{b}^{0}||\mathcal{I}_{b}^{1}|} \sum_{i \in \mathcal{I}_{b}^{0}, j \in \mathcal{I}_{b}^{1}} K(h_{\theta}(\hat{X}_{i}), h_{\theta}(\hat{X}_{j})) \middle| |\mathcal{I}_{b}^{0}|, |\mathcal{I}_{b}^{1}|\right]\right]$$

$$= 2 \int_{\mathbb{R}^{n} \times \mathbb{R}^{n}} K(h_{\theta}(x), h_{\theta}(x')) \,\mathbb{P}_{\theta}^{0}(\mathrm{d}x) \,\mathbb{P}_{\theta}^{1}(\mathrm{d}x').$$

The claim then follows directly from the definitions of $\hat{U}_b(\theta)$ and $d^2_{\text{MMD}}(\mathbb{P}^0_{\theta}, \mathbb{P}^1_{\theta})$.

In the following we use p_a as a shorthand for the marginal probability $\mathbb{P}[A=a]$ for each $a \in \mathcal{A}$ in order to avoid clutter. The next lemma is needed to prove that the empirical prediction loss is biased.

Lemma B.2. Fix any $a \in \mathcal{A} = \{0,1\}$, and define a' = 1 - a. Then, the statistic $|\mathcal{I}_b^a|/|\mathcal{I}_b|$ constitutes a biased estimator for the class probability p_a , that is, we have $\mathbb{E}[|\mathcal{I}_b^a|/|\mathcal{I}_b|] = p_a(1 + \beta_a)$, where

$$\beta_a = p_{a'}^{\bar{N}-1} - p_{a'} p_a^{\bar{N}-2} + \frac{2p_a}{p_{a'}^2} \left(\log(p_a) + \sum_{N=1}^{\bar{N}} \frac{p_{a'}^N}{N} \right) - \frac{2p_{a'}^2}{p_a^3} \left(\log(p_{a'}) + \sum_{N=1}^{\bar{N}} \frac{p_a^N}{N} \right).$$

Proof. We first characterize the joint distribution of the two random variables $|\mathcal{I}_b|$ and $|\mathcal{I}_b^a|$. As the batch \mathcal{I}_b must contain at least \bar{N} samples in total, it is clear that its cardinality $|\mathcal{I}_b|$ may only adopt an integer value $N \geq \bar{N}$. In addition, as \mathcal{I}_b contains at least two samples of each class, it is also clear that $|\mathcal{I}_b^a|$ may only adopt an integer value $n = 2, \ldots, N-2$. The probabilities $\mathbb{P}[|\mathcal{I}_b| = N, |\mathcal{I}_b^a| = n]$ of the possible scenarios (N, n) can be calculated as follows. If $N = \bar{N}$, then we have

$$\mathbb{P}[|\mathcal{I}_b| = \bar{N}, \mathcal{I}_b^a = n] = \begin{cases} \binom{\bar{N}}{n} p_a^n p_{a'}^{\bar{N}-n} & \text{if } n = 2, \dots, \bar{N} - 2, \\ 0 & \text{otherwise.} \end{cases}$$
(A.8a)

Indeed, the probability that the batch \mathcal{I}_b contains n samples of class a and $\bar{N}-n$ samples of class a' in a particular order is $p_a^n p_{a'}^{\bar{N}-n}$, and there are $\binom{\bar{N}}{n}$ possibilities of ordering these samples. Assume next that the batch \mathcal{I}_b contains $N > \bar{N}$ samples. In this case we have

$$\mathbb{P}[|\mathcal{I}_b| = N, \mathcal{I}_b^a = n] = \begin{cases} (N-1) \, p_a^2 \, p_{a'}^{N-2} & \text{if } n = 2, \\ (N-1) \, p_a^{N-2} \, p_{a'}^2 & \text{if } n = N-2, \\ 0 & \text{otherwise.} \end{cases}$$
(A.8b)

Note that the batch cardinality $N = |\mathcal{I}_b|$ can only exceed \bar{N} if the first \bar{N} samples do not include at least two representatives of each class. If there is none or only one sample of class a among the first \bar{N} samples, for example, we continue to add samples until the batch includes exactly two samples of class a. Thus, the last (i.e., the N-th) sample of the batch must belong to class a, and there must be exactly one other sample belonging to class a. This other sample can reside in any of the first N-1 positions in the batch. Thus, the probability of the event $|\mathcal{I}_b^a| = 2$ is $(N-1)p_a^2p_{a'}^{N-2}$. If there is none or only one sample of class a' among the first \bar{N} samples, then a similar reasoning applies.

We are now ready to calculate the expected value of the estimator $|\mathcal{I}_b^a|/|\mathcal{I}_b|$. By (A.8), we have

$$\mathbb{E}\left[\frac{|\mathcal{I}_{b}^{a}|}{|\mathcal{I}_{b}|}\right] = \sum_{N=\bar{N}}^{\infty} \sum_{n=2}^{N-2} \frac{n}{N} \mathbb{P}[|\mathcal{I}_{b}| = N, |\mathcal{I}_{b}^{a}| = n]$$

$$= \sum_{n=2}^{\bar{N}-2} \frac{n}{\bar{N}} \mathbb{P}\left[|\mathcal{I}_{b} = \bar{N}|, |\mathcal{I}_{b}^{a}| = n\right] + \sum_{N=\bar{N}+1}^{\infty} \frac{2}{N} \mathbb{P}\left[|\mathcal{I}_{b} = N|, |\mathcal{I}_{b}^{a}| = 2\right]$$
(A.9)

+
$$\sum_{N=\bar{N}+1}^{\infty} \frac{N-2}{N} \mathbb{P}[|\mathcal{I}_b = N|, |\mathcal{I}_b^a| = N-2].$$

Next, we may use (A.8a) to reformulate the first sum in (A.9) as

$$\begin{split} \sum_{n=2}^{\bar{N}-2} \frac{n}{\bar{N}} \, \mathbb{P} \left[|\mathcal{I}_b = \bar{N}|, \, |\mathcal{I}_b^a| = n \right] &= \sum_{n=2}^{\bar{N}-2} \frac{n}{\bar{N}} \cdot \frac{\bar{N}!}{n!(\bar{N}-n)!} \, p_a^n p_{a'}^{\bar{N}-n} \\ &= p_a \sum_{n=2}^{\bar{N}-2} \binom{\bar{N}-1}{n-1} p_a^{n-1} p_{a'}^{\bar{N}-n} = p_a \sum_{n=1}^{\bar{N}-3} \binom{\bar{N}-1}{n} p_a^n p_{a'}^{\bar{N}-1-n} \\ &= p_a \left(1 - p_a^{\bar{N}-1} - p_{a'}^{\bar{N}-1} - (\bar{N}-1) p_a^{\bar{N}-2} p_{a'} \right), \end{split}$$

where the last equality follows from the binomial expansion of $(p_a + p_{a'})^{\bar{N}-1} = 1$. Smilarly, we may then use (A.8b) to reformulate the second sum in (A.9) as

$$\sum_{N=\bar{N}+1}^{\infty} \frac{2}{N} \mathbb{P}\left[|\mathcal{I}_{b}=N|, |\mathcal{I}_{b}^{a}|=2\right] = \sum_{N=\bar{N}+1}^{\infty} \frac{2(N-1)}{N} p_{a}^{2} p_{a'}^{N-2}$$

$$= \frac{2p_{a}^{2}}{p_{a'}^{2}} \left(\sum_{N=\bar{N}+1}^{\infty} p_{a'}^{N} - \sum_{N=\bar{N}+1}^{\infty} \frac{p_{a'}^{N}}{N}\right)$$

$$= \frac{2p_{a}^{2}}{p_{a'}^{2}} \left(\frac{p_{a'}^{\bar{N}+1}}{1-p_{a'}} - \left(\sum_{N=1}^{\infty} \frac{p_{a'}^{N}}{N} - \sum_{N=1}^{\bar{N}} \frac{p_{a'}^{N}}{N}\right)\right)$$

$$= \frac{2p_{a}^{2}}{p_{a'}^{2}} \left(\frac{p_{a'}^{\bar{N}+1}}{1-p_{a'}} + \log(1-p_{a'}) + \sum_{N=1}^{\bar{N}} \frac{p_{a'}^{N}}{N}\right)$$

$$= \frac{2p_{a}^{2}}{p_{a'}^{2}} \left(\frac{p_{a'}^{\bar{N}+1}}{1-p_{a'}} + \log(p_{a}) + \sum_{N=1}^{\bar{N}} \frac{p_{a'}^{N}}{N}\right),$$
(A.10)

where the third equality exploits the standard formula for infinite geometric series, which applies because $p_{a'} < 1$, while the fourth equality follows from power series representation of $\log(1 - p_{a'})$ (i.e., the Newton-Mercator series). The last equality holds because $p_a = 1 - p_{a'}$. Finally, we may use (A.8a) once again to reformulate the third sum in (A.9) as

$$\sum_{N=\bar{N}+1}^{\infty} \frac{N-2}{N} \mathbb{P}\left[|\mathcal{I}_b = N|, |\mathcal{I}_b^a| = N-2\right] = \sum_{N=\bar{N}+1}^{\infty} \frac{N-2}{N} (N-1) p_a^{N-2} p_{a'}^2$$

$$= \sum_{N=\bar{N}+1}^{\infty} (N-1) p_a^{N-2} p_{a'}^2 - \sum_{N=\bar{N}+1}^{\infty} \frac{2}{N} (N-1) p_a^{N-2} p_{a'}^2. \tag{A.11}$$

The first sum in (A.11) is equivalent to

$$\sum_{N=\bar{N}+1}^{\infty} (N-1)p_a^{N-2}p_{a'}^2 = p_{a'}^2 \frac{\mathrm{d}}{\mathrm{d}p_a} \left(\sum_{N=\bar{N}+1}^{\infty} p_a^{N-1} \right) = p_{a'}^2 \frac{\mathrm{d}}{\mathrm{d}p_a} \left(\sum_{N=\bar{N}}^{\infty} p_a^N \right)$$
$$= p_{a'}^2 \frac{\mathrm{d}}{\mathrm{d}p_a} \left(\frac{p_a^{\bar{N}}}{1 - p_a} \right) = \bar{N} p_{a'} p_a^{\bar{N}-1} + p_a^{\bar{N}},$$

where we use again the standard formula for the geometric series. By swapping the roles of a and a' and then repeating the derivations in (A.10), one can further show that the second term in (A.11) equals

$$\sum_{N=\bar{N}+1}^{\infty} \frac{2}{N} (N-1) p_a^{N-2} p_{a'}^2 = \frac{2 p_{a'}^2}{p_a^2} \left(\frac{p_a^{\bar{N}+1}}{p_{a'}} + \log(p_{a'}) + \sum_{N=1}^{\bar{N}} \frac{p_a^N}{N} \right).$$

Substituting the formulas for the different sums into (A.9) finally yields

$$\mathbb{E}\left[\frac{|\mathcal{I}_{b}^{a}|}{|\mathcal{I}_{b}|}\right] = p_{a}\left(1 - p_{a}^{\bar{N}-1} - p_{a'}^{\bar{N}-1} - (\bar{N}-1)p_{a}^{\bar{N}-2}p_{a'}\right) + \frac{2p_{a}^{2}}{p_{a'}^{2}}\left(\frac{p_{a'}^{\bar{N}+1}}{p_{a}} + \log(p_{a}) + \sum_{N=1}^{\bar{N}} \frac{p_{a'}^{N}}{N}\right) + \bar{N}p_{a'}p_{a}^{\bar{N}-1} + p_{a}^{\bar{N}} - \frac{2p_{a'}^{2}}{p_{a}^{2}}\left(\frac{p_{a}^{\bar{N}+1}}{p_{a'}} + \log(p_{a'}) + \sum_{N=1}^{\bar{N}} \frac{p_{a}^{N}}{N}\right) = p_{a}(1 + \beta_{a}),$$

where β_a is defined as in the statement of the lemma.

Armed with Lemma B.2, we are now prepared to show that the empirical prediction loss with respect to all the samples in the (random) batch \mathcal{I}_b constitutes a biased estimator for the true expected loss.

Proposition B.3. The empirical prediction loss $|\mathcal{I}_b|^{-1} \sum_{i \in \mathcal{I}_b} L(h_{\theta}(\hat{X}_i), \hat{Y}_i)$ constitutes a biased estimator for the true expected loss $\mathbb{E}[L(h_{\theta}(X), Y)]$, that is, defining β_a as in Lemma B.2, we have

$$\mathbb{E}\left[\frac{1}{|\mathcal{I}_b|}\sum_{i\in\mathcal{I}_b}L(h_\theta(\hat{X}_i),\hat{Y}_i)\right] = \mathbb{E}[L(h_\theta(X),Y)] + \sum_{a\in\mathcal{A}}\beta_a \cdot p_a \cdot \mathbb{E}[L(h_\theta(X),Y)|A=a].$$

Proof. The expected empirical loss can be reformulated as

$$\mathbb{E}\left[\frac{1}{|\mathcal{I}_b|}\sum_{i\in\mathcal{I}_b}L(h_{\theta}(\hat{X}_i),\hat{Y}_i)\right] = \mathbb{E}\left[\frac{1}{|\mathcal{I}_b|}\mathbb{E}\left[\sum_{i\in\mathcal{I}_b}L(h_{\theta}(\hat{X}_i),\hat{Y}_i)\Big||\mathcal{I}_b^0|,|\mathcal{I}_b^1|\right]\right]$$

$$= \mathbb{E}\left[\sum_{a\in\mathcal{A}}\frac{|\mathcal{I}_b^a|}{|\mathcal{I}_b|}\mathbb{E}\left[\sum_{i\in\mathcal{I}_b^a}\frac{1}{|\mathcal{I}_b^a|}L(h_{\theta}(\hat{X}_i),\hat{Y}_i)\Big||\mathcal{I}_b^a|\right]\right]$$

$$= \sum_{a\in\mathcal{A}}\mathbb{E}\left[\frac{|\mathcal{I}_b^a|}{|\mathcal{I}_b|}\right]\mathbb{E}[L(h_{\theta}(X),Y)|A=a],$$

where the first equality follows from law of iterated conditional expectations, whereas the second equality holds because the sets \mathcal{I}_b^a , $a \in \mathcal{A}$, form a partition of \mathcal{I}_b . The third equality exploits our earlier insight that, conditional on fixing the number $|\mathcal{I}_b^a|$ of samples from class a in the current batch, $\{(\hat{X}_i, \hat{Y}_i)\}_{i \in \mathcal{I}_b^a}$ represent independent samples from $\mathbb{P}_{(X,Y)|A=a}$, implying that the sample average $|\mathcal{I}_b^a|^{-1} \sum_{i \in \mathcal{I}_b^a} L(h_{\theta}(\hat{X}_i), \hat{Y}_i)$ constitutes an unbiased estimator for $\mathbb{E}[L(h_{\theta}(X), Y)|A=a]$. Recall now from Lemma B.2 that $\mathbb{E}[|\mathcal{I}_b^a|/|\mathcal{I}_b|] = p_a(1+\beta_a)$. Thus, we have

$$\mathbb{E}\left[\frac{1}{|\mathcal{I}_b|}\sum_{i\in\mathcal{I}_b}L(h_{\theta}(\hat{X}_i),\hat{Y}_i)\right] = \sum_{a\in\mathcal{A}}p_a\left(1+\beta_a\right)\mathbb{E}[L(h_{\theta}(X),Y)|A=a],$$

and this observation completes the proof.

Next, we show that the empirical class probability $|\mathcal{I}_b^a|/|\mathcal{I}_b|$ admits an explicit correction term that eliminates the bias identified in Lemma B.2. To this end, we define $\Delta(N, n)$ as in the main paper.

Lemma B.4. For any fixed $a \in \mathcal{A}$, the adjusted empirical class probability $\Delta(|\mathcal{I}_b|, |\mathcal{I}_b^a|) \frac{|\mathcal{I}_b^a|}{|\mathcal{I}_b|}$ constitutes an unbiased estimator for the class probability p_a .

Proof. Recall from the proof of Lemma B.2 that $|\mathcal{I}_b|$ can adopt any integer value $N \geq \bar{N}$. In addition, recall that if $N = \bar{N}$, then $|\mathcal{I}_b^a|$ can adopt any integer value $n \in \{2, \dots, \bar{N} - 2\}$ and that if $N > \bar{N}$, then $|\mathcal{I}_b^a|$ can adopt only one of the two integer values $n \in \{2, \bar{N} - 2\}$. By the definition of $\Delta(N, n)$, the expected value of the adjusted empirical class probability thus satisfies

$$\mathbb{E}\left[\Delta(|\mathcal{I}_b|,|\mathcal{I}_b^a|)\frac{|\mathcal{I}_b^a|}{|\mathcal{I}_b|}\right] = \sum_{n=2}^{N-2} \frac{n}{\bar{N}} \mathbb{P}\left[|\mathcal{I}_b = \bar{N}|,|\mathcal{I}_b^a| = n\right] + \sum_{N=\bar{N}+1}^{\infty} \frac{1}{N-1} \mathbb{P}\left[|\mathcal{I}_b = N|,|\mathcal{I}_b^a| = 2\right]$$

$$+\sum_{N=\bar{N}+1}^{\infty} \frac{N-2}{N-1} \mathbb{P}\left[|\mathcal{I}_b = N|, |\mathcal{I}_b^a| = N-2 \right]. \tag{A.12}$$

For ease of notation, we henceforth use a' as a shorthand for 1-a. From the proof of Lemma B.2 we already know that the first sum in (A.12) evaluates to $p_a(1-p_a^{\bar{N}-1}-p_{a'}^{\bar{N}-1}-(\bar{N}-1)p_a^{\bar{N}-2}p_{a'})$. By (A.8b), we may then reformulate the second sum in (A.12) as

$$\sum_{N=\bar{N}+1}^{\infty} \frac{1}{N-1} \mathbb{P}\left[|\mathcal{I}_b = N|, |\mathcal{I}_b^a| = 2 \right] = p_a^2 \sum_{N=\bar{N}+1}^{\infty} p_{a'}^N = p_a^2 \frac{p_{a'}^{\bar{N}-1}}{1 - p_{a'}} = p_a p_{a'}^{\bar{N}-1},$$

where the second equality exploits the formula for infinite geometric series, which applies because $p_{a'} < 1$, and the third equality follows from the observation that $p_{a'} = 1 - p_a$. Using (A.8b) once again, the third sum in (A.12) can be re-expressed as

$$\begin{split} \sum_{N=\bar{N}+1}^{\infty} \frac{N-2}{N-1} \, \mathbb{P} \left[|\mathcal{I}_b = N|, |\mathcal{I}_b^a| = N-2 \right] &= p_{a'}^2 \sum_{N=\bar{N}+1}^{\infty} (N-2) p_a^{N-2} \\ &= p_{a'}^2 \, p_a \frac{\mathrm{d}}{\mathrm{d} p_a} \bigg(\sum_{N=\bar{N}+1}^{\infty} p_a^{N-2} \bigg) \\ &= p_{a'}^2 \, p_a \frac{\mathrm{d}}{\mathrm{d} p_a} \left(\sum_{N=\bar{N}+1}^{\infty} p_a^{N-2} \right) \\ &= p_{a'}^2 \, p_a \frac{\mathrm{d}}{\mathrm{d} p_a} \left(\sum_{N=\bar{N}+1}^{\infty} p_a^{N-2} \right) \\ &= p_{a'}^2 \, p_a \frac{\mathrm{d}}{\mathrm{d} p_a} \left(\sum_{N=\bar{N}+1}^{\infty} p_a^{N-2} \right) \\ &= p_{a'}^2 \, p_a \frac{\mathrm{d}}{\mathrm{d} p_a} \left(\sum_{N=\bar{N}+1}^{\infty} p_a^{N-2} \right) \\ &= p_{a'}^2 \, p_a \frac{\mathrm{d}}{\mathrm{d} p_a} \left(\sum_{N=\bar{N}+1}^{\infty} p_a^{N-2} \right) \\ &= p_{a'}^2 \, p_a \frac{\mathrm{d}}{\mathrm{d} p_a} \left(\sum_{N=\bar{N}+1}^{\infty} p_a^{N-2} \right) \\ &= p_{a'}^2 \, p_a \frac{\mathrm{d}}{\mathrm{d} p_a} \left(\sum_{N=\bar{N}+1}^{\infty} p_a^{N-2} \right) \\ &= p_{a'}^2 \, p_a \frac{\mathrm{d}}{\mathrm{d} p_a} \left(\sum_{N=\bar{N}+1}^{\infty} p_a^{N-2} \right) \\ &= p_{a'}^2 \, p_a \frac{\mathrm{d}}{\mathrm{d} p_a} \left(\sum_{N=\bar{N}+1}^{\infty} p_a^{N-2} \right) \\ &= p_{a'}^2 \, p_a \frac{\mathrm{d}}{\mathrm{d} p_a} \left(\sum_{N=\bar{N}+1}^{\infty} p_a^{N-2} \right) \\ &= p_{a'}^2 \, p_a \frac{\mathrm{d}}{\mathrm{d} p_a} \left(\sum_{N=\bar{N}+1}^{\infty} p_a^{N-2} \right) \\ &= p_{a'}^2 \, p_a \frac{\mathrm{d}}{\mathrm{d} p_a} \left(\sum_{N=\bar{N}+1}^{\infty} p_a^{N-2} \right) \\ &= p_{a'}^2 \, p_a \frac{\mathrm{d}}{\mathrm{d} p_a} \left(\sum_{N=\bar{N}+1}^{\infty} p_a^{N-2} \right) \\ &= p_a^2 \, p_a \frac{\mathrm{d}}{\mathrm{d} p_a} \left(\sum_{N=\bar{N}+1}^{\infty} p_a^{N-2} \right) \\ &= p_a^2 \, p_a \frac{\mathrm{d}}{\mathrm{d} p_a} \left(\sum_{N=\bar{N}+1}^{\infty} p_a^{N-2} \right) \\ &= p_a^2 \, p_a \frac{\mathrm{d}}{\mathrm{d} p_a} \left(\sum_{N=\bar{N}+1}^{\infty} p_a^{N-2} \right) \\ &= p_a^2 \, p_a \frac{\mathrm{d}}{\mathrm{d} p_a} \left(\sum_{N=\bar{N}+1}^{\infty} p_a^{N-2} \right) \\ &= p_a^2 \, p_a \frac{\mathrm{d}}{\mathrm{d} p_a} \left(\sum_{N=\bar{N}+1}^{\infty} p_a^{N-2} \right) \\ &= p_a^2 \, p_a \frac{\mathrm{d}}{\mathrm{d} p_a} \left(\sum_{N=\bar{N}+1}^{\infty} p_a^{N-2} \right) \\ &= p_a^2 \, p_a \frac{\mathrm{d}}{\mathrm{d} p_a} \left(\sum_{N=\bar{N}+1}^{\infty} p_a^{N-2} \right) \\ &= p_a^2 \, p_a \frac{\mathrm{d}}{\mathrm{d} p_a} \left(\sum_{N=\bar{N}+1}^{\infty} p_a^{N-2} \right) \\ &= p_a^2 \, p_a \frac{\mathrm{d}}{\mathrm{d} p_a} \left(\sum_{N=\bar{N}+1}^{\infty} p_a^{N-2} \right) \\ &= p_a^2 \, p_a \frac{\mathrm{d}}{\mathrm{d} p_a} \left(\sum_{N=\bar{N}+1}^{\infty} p_a^{N-2} \right) \\ &= p_a^2 \, p_a \frac{\mathrm{d}}{\mathrm{d} p_a} \left(\sum_{N=\bar{N}+1}^{\infty} p_a^{N-2} \right) \\ &= p_a^2 \, p_a \frac{\mathrm{d}}{\mathrm{d} p_a} \left(\sum_{N=\bar{N}+1}^{\infty} p_a^{N-2} \right) \\ &= p_a^2 \, p_a \frac{\mathrm{d}}{\mathrm{d} p_a} \left(\sum_{N=\bar{N}+1}^{\infty} p_a^{N-2} \right) \\ &= p_a^2 \, p_a \frac{\mathrm{d}}{\mathrm{d} p_a} \left(\sum_{N=\bar{N$$

where the third equality follows again from the formula for geometric series. Substituting the formulas for the different sums into (A.12) finally shows that $\mathbb{E}[\Delta(|\mathcal{I}_b|, |\mathcal{I}_b^a|)|\mathcal{I}_b^a|/|\mathcal{I}_b|] = p_a$.

Using Lemma B.4, we can now show that the adjusted empirical prediction loss with respect to all the samples in the (random) batch \mathcal{I}_b constitutes an unbiased estimator for the true expected loss.

Proposition B.5. The statistic $\hat{R}_b(\theta)$ constitutes an unbiased estimator for $\mathbb{E}[L(h_\theta(X), Y)]$.

Proof. The expectation of the adjusted empirical prediction loss satisfies

$$\mathbb{E}\left[\sum_{a\in\mathcal{A}}\Delta(|\mathcal{I}_b|,|\mathcal{I}_b^a|)\frac{1}{|\mathcal{I}_b|}\sum_{i\in\mathcal{I}_b^a}L(h_{\theta}(\hat{X}_i),\hat{Y}_i)\right]$$

$$=\mathbb{E}\left[\sum_{a\in\mathcal{A}}\Delta(|\mathcal{I}_b|,|\mathcal{I}_b^a|)\frac{|\mathcal{I}_b^a|}{|\mathcal{I}_b|}\,\mathbb{E}\left[\frac{1}{|\mathcal{I}_b^a|}\sum_{i\in\mathcal{I}_b^a}L(h_{\theta}(\hat{X}_i),\hat{Y}_i)\bigg||\mathcal{I}_b^0|,|\mathcal{I}_b^1|\right]\right]$$

$$=\mathbb{E}\left[\sum_{a\in\mathcal{A}}\Delta(|\mathcal{I}_b|,|\mathcal{I}_b^a|)\frac{|\mathcal{I}_b^a|}{|\mathcal{I}_b|}\,\mathbb{E}[L(h_{\theta}(X),Y)|A=a]\right]$$

$$=\sum_{a\in\mathcal{A}}\mathbb{P}[A=a]\,\mathbb{E}[L(h_{\theta}(X),Y)|A=a]=\mathbb{E}[L(h_{\theta}(X),Y)],$$

where the first equality follows from law of iterated conditional expectations and the observation that the sets \mathcal{I}_b^a , $a \in \mathcal{A}$, form a partition of \mathcal{I}_b . The second equality exploits our earlier insight that, conditional on fixing the number $|\mathcal{I}_b^a|$ of samples from class a in the current batch, $\{(\hat{X}_i, \hat{Y}_i)\}_{i \in \mathcal{I}_b^a}$ represent independent samples from $\mathbb{P}_{(X,Y)|A=a}$, implying that the sample average $|\mathcal{I}_b^a|^{-1} \sum_{i \in \mathcal{I}_b^a} L(h_{\theta}(\hat{X}_i), \hat{Y}_i)$ constitutes an unbiased estimator for $\mathbb{E}[L(h_{\theta}(X), Y)|A=a]$. Finally, the forth equality holds thanks to Lemma B.4. Thus, the claim follows.

We are now ready to prove Theorem 4.3.

Proof of Theorem 4.3. Propositions B.1 and B.5 imply that $\hat{R}_b(\theta) + \lambda \hat{U}_b(\theta)$ represents an unbiased estimator for the objective function of the fair learning problem (3). To prove the theorem statement, it thus remains to be shown that gradients and expectations can be interchanged. However, this follows immediately from [36, Lemma 1], which applies thanks to Assumption 4.2.

APPENDIX C. DISCUSSIONS

This section contains useful background information on kernels and discusses possible extensions of our main results. Specifically, in Section C.1 we briefly elucidate the connection between the energy distance and the family of MMD metrics, and in Section C.2 we sketch extensions of the proposed IPM-based fairness regularizers to other fairness criteria beyond statistical parity.

C.1. **Distance-Induced Kernel.** Fix any norm $\|\cdot\|$ on \mathbb{R}^n , and set $w(z) = 1 + \|z\|$. The energy distance with respect to $\|\cdot\|$ between two probability distributions $\mathbb{Q}_1, \mathbb{Q}_2 \in \mathcal{Q}_w(\mathbb{R}^n)$ is defined as [3, 75]

$$\mathcal{E}(\mathbb{Q}_1, \mathbb{Q}_2) = 2 \int_{\mathbb{R} \times \mathbb{R}} \|z - z'\| \, \mathbb{Q}_1(\mathrm{d}z) \, \mathbb{Q}_2(\mathrm{d}z') - \int_{\mathbb{R} \times \mathbb{R}} \|z - z'\| \, \mathbb{Q}_1(\mathrm{d}z) \, \mathbb{Q}_1(\mathrm{d}z')$$
$$- \int_{\mathbb{R} \times \mathbb{R}} \|z - z'\| \, \mathbb{Q}_2(\mathrm{d}z) \, \mathbb{Q}_2(\mathrm{d}z').$$

Recall that the univariate energy distance (for n = 1) is intimately connected to the \mathcal{L}^2 -distance through the relation $\mathcal{E}(\mathbb{Q}_1, \mathbb{Q}_2) = 2d_2^2(\mathbb{Q}_1, \mathbb{Q}_2)$ [74, Theorem 1]. In addition, the multivariate energy distance (for $n \geq 1$) can also be expressed in terms of an MMD for a suitable choice of the underlying kernel [68, Theorem 2]. To keep this paper self-contained, we derive this expression below.

Definition C.1 (Distance-induced kernel [68]). The distance-induced kernel $K \in \mathcal{L}(\mathbb{R}^n \times \mathbb{R}^n, \mathbb{R})$ corresponding to the norm $\|\cdot\|$ on \mathbb{R}^n and the anchor point $z_0 \in \mathbb{R}^n$ is given by

$$K(z, z') = \frac{1}{2} (\|z - z_0\| + \|z' - z_0\| - \|z - z'\|).$$

The distance-induced kernel is positive definite if and only if the norm $\|\cdot\|$ is of negative type ([7, Lemma 2.1]), such as the Euclidean norm [68, Proposition 3]. In addition, it satisfies the identity $\|z - z'\| = K(z, z) + K(z', z') - 2K(z, z')$ irrespective of the anchor point z_0 . This implies that

$$\begin{split} \mathcal{E}(\mathbb{Q}_{1},\mathbb{Q}_{2}) &= 2 \int_{\mathbb{R}^{n} \times \mathbb{R}^{n}} K(z,z) + K(z',z') - 2K(z,z') \, \mathbb{Q}_{1}(\mathrm{d}z) \, \mathbb{Q}_{2}(\mathrm{d}z') \\ &- \int_{\mathbb{R}^{n} \times \mathbb{R}^{n}} K(z,z) + K(z',z') - 2K(z,z') \, \mathbb{Q}_{1}(\mathrm{d}z) \, \mathbb{Q}_{1}(\mathrm{d}z') \\ &- \int_{\mathbb{R}^{n} \times \mathbb{R}^{n}} K(z,z) + K(z',z') - 2K(z,z') \, \mathbb{Q}_{2}(\mathrm{d}z) \, \mathbb{Q}_{2}(\mathrm{d}z') \\ &= 2 \int_{\mathbb{R}^{n} \times \mathbb{R}^{n}} K(z,z') \, \mathbb{Q}_{1}(\mathrm{d}z) \, \mathbb{Q}_{1}(\mathrm{d}z') + 2 \int_{\mathbb{R}^{n} \times \mathbb{R}^{n}} K(z,z') \, \mathbb{Q}_{2}(\mathrm{d}z) \, \mathbb{Q}_{2}(\mathrm{d}z') \\ &- 4 \int_{\mathbb{R}^{n} \times \mathbb{R}^{n}} K(z,z') \, \mathbb{Q}_{1}(\mathrm{d}z) \, \mathbb{Q}_{2}(\mathrm{d}z') \\ &= 2 \cdot d_{\mathrm{MMD}}^{2}(\mathbb{Q}_{1},\mathbb{Q}_{2}), \end{split}$$

where d_{MMD} is the MMD corresponding to K. This derivation shows that the distance-induced kernel corresponding to any fixed anchor point and, in fact, any mixture of distance-induced kernels corresponding to different anchor points generates the energy distance.

C.2. Extensions to other Fairness Criteria. The ideas of this paper can be generalized along several dimensions. For example, SP-fairness may be enforced at the level of the losses instead of the output distributions. In this case, the conditional loss distributions $\mathbb{P}_{L(h(X),Y)|A=a}$ must be similar across all $a \in \mathcal{A}$. As explained in Section 2, our techniques for solving fair learning problems readily extend to popular group fairness notions other than SP such as equal opportunity [37], probabilistic equal opportunity [60] or log-probabilistic equal opportunity [76]. In the context of classification, these fairness criteria enforce similarity of the distributions $\mathbb{P}_{h(X)|Y=1,A=a}$ across all $a \in \mathcal{A}$. Conditioning on Y=1 requires no new ideas but means that only the positive training samples are used to estimate the fairness of a hypothesis. Another fairness criterion used in classification is equalized odds [37], which requires the distributions $\mathbb{P}_{h(X)|Y=u,A=a}$ to be

similar across all $a \in \mathcal{A}$ and $y \in \mathcal{Y}$. This criterion can be accommodated by introducing separate unfairness penalties for all $y \in \mathcal{Y}$. Last but not least, our methods remain applicable if the protected attribute has more than two realizations or if there is more than one protected attribute. In this case it is again expedient to introduce multiple unfairness penalties. Details are omitted for brevity of exposition.

APPENDIX D. EXPERIMENTS

We now describe all datasets underlying our numerical experiments (Section D.1), provide implementation details (Section D.2) and define the AUC metric used to quantify the accuracy-fairness trade-off (Section D.3).

D.1. Datasets.

- Drug: This dataset contains records for 1885 respondents. Each respondent is described by 12 features including personality type, level of education, age, gender, country of residence and ethnicity. Additionally, each respondent's self-declared drug usage history is recorded. That is, for each drug the respondents declare the time of the last consumption (possible responses are: never, over a decade ago, in the last decade/year/month/week, or on the last day). The classification task is to predict the response 'never used' versus 'others' (i.e., 'used') for heroin, and we treat race as the protected attribute. For more details see [29].
- Communites&Crime (CC): This dataset contains socio-economic, law enforcement, and crime data for 1,994 different communities in the US described by 99 attributes. We use this dataset both for regression and classification experiments. The regression task is to predict the number of violent crimes per 100,000 residents, and the classification task is to predict whether the incidence of violent crime in a community exceeds the national average. As in [13], we create a binary protected attribute by thresholding the percentage of black residents at the median across all communities.
- Compas:³ This dataset contains records on 10,000 criminal defendants in Broward County, Florida. The features correspond to the information used by the popular COMPAS (Correctional Offender Management Profiling for Alternative Sanctions) algorithm to predict recidivism within 2 years of the original offense. Specifically, each defendant is described by 7 features including age, gender and prior offenses as well as race, which we use as the protected attribute. The classification task is to predict whether a defendant will reoffend. The full dataset consists of three subsets, and we only use the one that focuses on violent recividism, which comprises 6,172 records.
- Adult: ⁴ This dataset comprises 45,222 records for different individuals described by 14 features including age, work class, education, marital status, gender, race and yearly income. The classification task is to predict whether or not a person's income exceeds 50,000\$ per year. We use gender as the protected attribute. The dataset is split into fixed training and test sets that contain 32,561 and 12,661 records, respectively. We use these prescribed training and test sets for our experiments.
- Student Grades:⁵ This dataset contains information about the academic performance and about demographic, social and school-related features of students of two Portuguese high schools. After converting all categorical features into binary variables via one-hot encoding, each student is described by 40 features including gender as the protected attribute. The regression task is to predict the final grade (on a scale from 0 to 20). From the full dataset we extract two partial datasets used to predict the final grade in Portuguese language (Student Portuguese, comprising 649 records) and in Mathematics (Student Math, comprising 395 records), respectively.

 $^{^{1}} https://archive.ics.uci.edu/ml/datasets/Drug+consumption+ \%28 quantified \%29$

²http://archive.ics.uci.edu/ml/datasets/Communities+and+Crime

³https://www.kaggle.com/danofer/compass

⁴http://archive.ics.uci.edu/ml/datasets/Adult

 $^{^{5}}$ https://archive.ics.uci.edu/ml/datasets/student+performance

All datasets are randomly partitioned into training and test sets containing 75% and 25% of the samples using the function sklearn.model_selection.train_test_split from the Scikit-learn toolbox in Python [11] with different seeds. The only exception is the Adult dataset, where this partition is predefined.

D.2. **Implementation Details.** This section provides additional information on the implementation of the MFL method and the various baseline methods.

Online Learning. The MFL method and its biased variant solve problem (3) with the Adam optimizer using the default Adam parameters $\beta_1 = 0.9$ and $\beta_2 = 0.999$. In the regression experiment, we set the learning rate to 1e-2 without decay, and in the classification experiment, we set the initial learning rate and its decay factor to 5e-4 and 0.9, respectively. The infinite data stream underlying the classification experiment repeatedly outputs a limited number of training samples that differ form the test samples, which can lead to overfitting. To mitigate this effect, we add an ℓ_2 -regularization term with weight 5e-3 to the objective function of the fair leaning problem. This is achieved by using the weight_decay option of the Adam optimizer in PyTorch. All codes are available from https://github.com/RAO-EPFL/Metrizing-Fairness.

Offline Learning. We first provide additional information on the training processes of the MFL method used in the regression experiment as well as the two baseline methods by Berk et al. [8].

Dataset	Communities & Crime	Math	Portugese
Batch size \bar{N}	128	128	128
(β_1, β_2) (Adam)	(0.9, 0.999)	(0.9, 0.999)	(0.9, 0.999)
Learning rate (LR)	1e-4	1e-3	1e-3
LR decay factor	None	None	None
Number of epochs	1,000	2,000	2,000

Table A.8. Hyperparameters of the MFL method used in the regression experiments

- The code of the proposed MFL method is available from https://github.com/RAO-EPFL/Metrizing-Fairness. Table A.8 lists all hyperparameters.
- Since there is no publicly available code for the two methods by Berk et al. [8], we reimplemented and calibrated them ab initio using CVXPY [2]. To ensure a fair comparison with MFL, which uses no regualizers in addition to the unfairness penalty, we set the weight of the Tikhonov regularization term to 0. Full implementation details can be found in our GitHub repository https://github.com/RAO-EPFL/Metrizing-Fairness.

Next, we provide additional information on the training processes of the MFL method used in the classification experiment as well as the three baseline methods by Zafar et al. [91], Cho et al. [14] and Oneto et al. [56]. For all datasets, we use thresholding at 0.5 for converting scores to labels.

Dataset Communities&Crime Adult Drug Compas Batch size \bar{N} 128 128 2,048 2,048 (β_1, β_2) (Adam) (0.9, 0.999)(0.9, 0.999)(0.9, 0.999)(0.9, 0.999)Learning rate (LR) 5e-45e-45e-45e-4

0.99

500

0.99

500

0.99

500

0.99

500

LR decay factor

Number of epochs

Table A.9. Hyperparameters of the MFL method used in the classification experiments

• The code of the MFL method is available from https://github.com/RAO-EPFL/Metrizing-Fairness.

Table A.9 lists all hyperparameters.

- The code of the method by Zafar et al. [91] can be downloaded from https://github.com/mbilalzafar/fair-classification. This method can only optimize over linear hypotheses.
- The code of the method by Cho et al. [14] is available from https://proceedings.neurips.cc/paper/2020/file/ac3870fcad1cfc367825cda0101eee62-Supplemental.zip. The underlying hypothesis space is the class of all neural networks with one hidden layer accommodating 16 nodes with ReLU activation functions. Note that our MFL method relies on the exact same hypothesis space. For the Adult and Compas datasets, we adopt the hyperparameters proposed in [14, Supplementary Material, § 5.2]. For the Adult dataset, we thus set the learning rate to 1e-1 with a decay rate of 0.98, the batch size to 512 and the number of epochs to 200, and for the Compas dataset we set the learning rate to 5e-4 without decay, the batch size to 2,048 and the number of epochs to 500. For all other datasets not considered in [14], we use the default hyperparameters predefined in the code, that is, we set the learning rate to 2e-4 without decay, the batch size to 2,048 and the number of epochs to 500. Throughout all experiments, we use the default Adam parameters ($\beta_1 = 0.9$, $\beta_2 = 0.999$). All of these parameters are chosen to ensure best comparability with MFL.
- Since there is no publicly available code of the method by Oneto et al. [56], we implemented and calibrated it ab initio. As in the MFL method, we define the hypothesis space as the class of neural networks with one hidden layer accommodating 16 nodes with ReLU activation functions, and we use the cross-entropy loss for training. In addition, we set the regularization parameter of the Sinkhorn divergence to 0.1. To ensure a fair comparison with MFL, which uses no regularizers in addition to the unfairness penalty, we further set the weight of the Tikhonov regularization term to 0. Finally, we set the total number of iterations of the gradient descent algorithm to 500, initialize the learning rate as 0.1 and set the decay factor of the learning rate to 0.99. For full implementation details see https://github.com/RAO-EPFL/Metrizing-Fairness.

D.3. AUC Metric. Each method for fair statistical learning considered in this paper involves an accuracy-fairness trade-off parameter. The accuracy versus SP-unfairness plots shown in Section 5 are obtained by sweeping this parameter in equal steps on a logarithmic scale. The most appropriate search grid may depend on the method and the dataset at hand (concrete specifications are given in the main paper). At each grid point we compute an optimal hypothesis on the training set and evaluate its accuracy (correct classification rate for classification tasks or coefficient of determination for regression tasks) as well as its SP-unfairness measure (using the Kolmogorov distance) on the test set. The resulting tuples are conveniently represented as points in the unfairness-accuracy plane; see the gray dots in Figure A.5 for a schematic. By the definitions of the correct

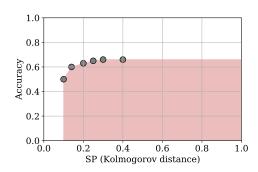


FIGURE A.5. Construction of the AUC

classification rate, the coefficient of determination and the SP-unfairness measure based on the Kolmogorov distance, all of these points must reside inside the unit box $[0,1]^2$. The red area visualizes all Pareto-dominated points, which attain a smaller accuracy as well as a higher unfairness than at least one of the gray dots, and its boundary can be interpreted as the corresponding Pareto frontier. The area under the curve (AUC) is then defined as the size of the red area, which is necessarily a number in [0,1]. For an ideal classifier, the red area would span the whole graph, which corresponds to an AUC value of 1. Such a classifier would attain perfect accuracy at zero unfairness. We use the function sklearn.metrics.auc from the Scikit-learn toolbox in Python [11] to compute the AUC values.

References

[1] A. Agarwal, M. Dudik, and Z. S. Wu. Fair regression: Quantitative definitions and reduction-based algorithms. In *International Conference on Machine Learning*, pages 120–129, 2019.

- [2] A. Agrawal, R. Verschueren, S. Diamond, and S. Boyd. A rewriting system for convex optimization problems. *Journal of Control and Decision*, 5(1):42–60, 2018.
- [3] L. Baringhaus and C. Franz. On a new multivariate two-sample test. *Journal of Multivariate Analysis*, 88(1):190–206, 2004.
- [4] S. Barocas and A. D. Selbst. Big data's disparate impact. California Law Review, 104(3):671–732, 2016.
- [5] S. Barocas, M. Hardt, and A. Narayanan. Fairness and Machine Learning. http://www.fairmlbook.org, 2019.
- [6] M. G. Bellemare, I. Danihelka, W. Dabney, S. Mohamed, B. Lakshminarayanan, S. Hoyer, and R. Munos. The Cramer distance as a solution to biased Wasserstein gradients. arXiv:1705.10743, 2017.
- [7] C. Berg, J. P. R. Christensen, and P. Ressel. Harmonic Analysis on Semigroups: Theory of Positive Definite and Related Functions. Springer, 1984.
- [8] R. Berk, H. Heidari, S. Jabbari, M. Joseph, M. Kearns, J. Morgenstern, S. Neel, and A. Roth. A convex framework for fair regression. *arXiv:1706.02409*, 2017.
- [9] R. Berk, H. Heidari, S. Jabbari, M. Kearns, and A. Roth. Fairness in criminal justice risk assessments: The state of the art. *Sociological Methods & Research*, 50(1):3–44, 2021.
- [10] A. Blum and K. Stangl. Recovering from biased data: Can fairness constraints improve accuracy? In Symposium on Foundations of Responsible Computing, pages 3:1–3:20, 2020.
- [11] L. Buitinck, G. Louppe, M. Blondel, F. Pedregosa, A. Mueller, O. Grisel, V. Niculae, P. Prettenhofer, A. Gramfort, J. Grobler, R. Layton, J. VanderPlas, A. Joly, B. Holt, and G. Varoquaux. API design for machine learning software: Experiences from the scikit-learn project. In *The European Conference on Machine Learning and Principles and Practice of Knowledge Discovery in Databases Workshop: Languages for Data Mining and Machine Learning*, pages 108–122, 2013.
- [12] T. Calders, F. Kamiran, and M. Pechenizkiy. Building classifiers with independency constraints. In IEEE International Conference on Data Mining Workshops, pages 13–18, 2009.
- [13] T. Calders, A. Karim, F. Kamiran, W. Ali, and X. Zhang. Controlling attribute effect in linear regression. In *IEEE International Conference on Data Mining*, pages 71–80, 2013.
- [14] J. Cho, G. Hwang, and C. Suh. A fair classifier using kernel density estimation. In Advances in Neural Information Processing Systems, pages 15088–15099, 2020.
- [15] A. Chouldechova. Fair prediction with disparate impact: A study of bias in recidivism prediction instruments. *Big Data*, 5(2):153–163, 2017.
- [16] A. Chouldechova and A. Roth. A snapshot of the frontiers of fairness in machine learning. *Communications of the ACM*, 63(5):82–89, 2020.
- [17] Y.-S. Chow and H. Teicher. Probability Theory: Independence, Interchangeability, Martingales. Springer, 1997.
- [18] E. Chzhen, C. Denis, M. Hebiri, L. Oneto, and M. Pontil. Fair regression with Wasserstein barycenters. In Advances in Neural Information Processing Systems, pages 7321–7331, 2020.
- [19] S. Corbett-Davies, E. Pierson, A. Feller, S. Goel, and A. Huq. Algorithmic decision making and the cost of fairness. In *International Conference on Knowledge Discovery and Data Mining*, pages 797–806, 2017.
- [20] P. Cortez and A. M. G. Silva. Using data mining to predict secondary school student performance. In FUture BUsiness TEChnology Conference, pages 5–12, 2008.
- [21] H. Cramér. On the Composition of Elementary Errors: Statistical Applications. Almqvist and Wiksell, 1928.
- [22] J. Dastin. Amazon scraps secret AI recruiting tool that showed bias against women. https://reut.rs/ 20d9fPr, 2018.
- [23] J. Dedecker and F. Merlevède. The empirical distribution function for dependent variables: Asymptotic and nonasymptotic results in \mathbb{L}_p . ESAIM: Probability and Statistics, 11:102–114, 2007.
- [24] M. Donini, L. Oneto, S. Ben-David, J. S. Shawe-Taylor, and M. Pontil. Empirical risk minimization under fairness constraints. In *Advances in Neural Information Processing Systems*, pages 325–333, 2018.

- [25] M. Du, S. Mukherjee, G. Wang, R. Tang, A. Awadallah, and X. Hu. Fairness via representation neutralization. In *Advances in Neural Information Processing Systems*, pages 12091–12103, 2021.
- [26] D. Dua and C. Graff. UCI machine learning repository. http://archive.ics.uci.edu/ml, 2017.
- [27] S. Dutta, D. Wei, H. Yueksel, P.-Y. Chen, S. Liu, and K. Varshney. Is there a trade-off between fairness and accuracy? A perspective using mismatched hypothesis testing. In *International Conference on Machine Learning*, pages 2803–2813, 2020.
- [28] C. Dwork, M. Hardt, T. Pitassi, O. Reingold, and R. Zemel. Fairness through awareness. In *Innovations in Theoretical Computer Science*, pages 214–226, 2012.
- [29] E. Fehrman, A. K. Muhammad, E. M. Mirkes, V. Egan, and A. N. Gorban. The five factor model of personality and evaluation of drug consumption risk. In *Data Science*, pages 231–242, 2017.
- [30] M. Feldman, S. A. Friedler, J. Moeller, C. Scheidegger, and S. Venkatasubramanian. Certifying and removing disparate impact. In *International Conference on Knowledge Discovery and Data Mining*, pages 259–268, 2015.
- [31] B. Fish, J. Kun, and Á. D. Lelkes. A confidence-based approach for balancing fairness and accuracy. In SIAM International Conference on Data Mining, pages 144–152, 2016.
- [32] J. H. Friedman. Stochastic gradient boosting. Computational Statistics & Data Analysis, 38(4):367–378, 2002.
- [33] S. Garg, V. Perot, N. Limtiaco, A. Taly, E. H. Chi, and A. Beutel. Counterfactual fairness in text classification through robustness. In AAAI/ACM Conference on AI, Ethics, and Society, pages 219–226, 2019.
- [34] S. Ghadimi and G. Lan. Stochastic first-and zeroth-order methods for nonconvex stochastic programming. SIAM Journal on Optimization, 23(4):2341–2368, 2013.
- [35] S. Ghosh and M. Squillante. Unbiased gradient estimation for distributionally robust learning. arXiv:2012.12367, 2020.
- [36] P. Glasserman. Performance continuity and differentiability in Monte Carlo optimization. In Winter Simulation Conference, pages 518–524, 1988.
- [37] M. Hardt, E. Price, E. Price, and N. Srebro. Equality of opportunity in supervised learning. In Advances in Neural Information Processing Systems, pages 3315–3323, 2016.
- [38] R. Jiang, A. Pacchiano, T. Stepleton, H. Jiang, and S. Chiappa. Wasserstein fair classification. In *Uncertainty in Artificial Intelligence*, pages 862–872, 2020.
- [39] K. D. Johnson, D. P. Foster, and R. A. Stine. Impartial predictive modeling: Ensuring fairness in arbitrary models. arXiv:1608.00528, 2016.
- [40] S. M. Julia Angwin, Jeff Larson and L. Kirchner. Machine bias. https://www.propublica.org/article/machine-bias-risk-assessments-in-criminal-sentencing, 2016.
- [41] F. Kamiran and T. Calders. Data preprocessing techniques for classification without discrimination. Knowledge and Information Systems, 33(1):1–33, 2012.
- [42] T. Kamishima, S. Akaho, H. Asoh, and J. Sakuma. Fairness-aware classifier with prejudice remover regularizer. In *Joint European Conference on Machine Learning and Knowledge Discovery in Databases*, pages 35–50, 2012.
- [43] N. S. Keskar, D. Mudigere, J. Nocedal, M. Smelyanskiy, and P. T. P. Tang. On large-batch training for deep learning: Generalization gap and sharp minima. In *International Conference on Learning Representations*, 2017.
- [44] D. P. Kingma and J. Ba. Adam: A method for stochastic optimization. In *International Conference on Learning Representations*, 2015.
- [45] M. J. Kusner, J. Loftus, C. Russell, and R. Silva. Counterfactual fairness. In Advances in Neural Information Processing Systems, pages 4066–4076, 2017.
- [46] Y. A. LeCun, L. Bottou, G. B. Orr, and K.-R. Müller. Efficient backprop. In Neural networks: Tricks of the trade, pages 9–48. Springer, 2012.

- [47] M. Lohaus, M. Perrot, and U. von Luxburg. Too relaxed to be fair. In *International Conference on Machine Learning*, pages 6360–6369, 2020.
- [48] S. Maity, D. Mukherjee, M. Yurochkin, and Y. Sun. Does enforcing fairness mitigate biases caused by subpopulation shift? In *Advances in Neural Information Processing Systems*, pages 25773–25784, 2021.
- [49] D. Masters and C. Luschi. Revisiting small batch training for deep neural networks. arXiv:1804.07612, 2018.
- [50] N. Mehrabi, F. Morstatter, N. Saxena, K. Lerman, and A. Galstyan. A survey on bias and fairness in machine learning. *ACM Computing Surveys*, 54(6):1–35, 2021.
- [51] A. K. Menon and R. C. Williamson. The cost of fairness in binary classification. In *Conference on Fairness, Accountability and Transparency*, pages 107–118, 2018.
- [52] P. Mertikopoulos, N. Hallak, A. Kavis, and V. Cevher. On the almost sure convergence of stochastic gradient descent in non-convex problems. In *Advances in Neural Information Processing Systems*, pages 1117–1128, 2020.
- [53] K. P. Murphy. Machine Learning: A probabilistic Perspective. MIT Press, 2012.
- [54] A. Müller. Integral probability metrics and their generating classes of functions. Advances in Applied Probability, 29(2):429–443, 1997.
- [55] R. Nabi and I. Shpitser. Fair inference on outcomes. In AAAI Conference on Artificial Intelligence, pages 1931–1940, 2018.
- [56] L. Oneto, M. Donini, G. Luise, C. Ciliberto, A. Maurer, and M. Pontil. Exploiting MMD and Sinkhorn divergences for fair and transferable representation learning. In *Advances in Neural Information Processing* Systems, pages 15360–15370, 2020.
- [57] A. Paszke, S. Gross, F. Massa, A. Lerer, J. Bradbury, G. Chanan, T. Killeen, Z. Lin, N. Gimelshein, L. Antiga, A. Desmaison, A. Kopf, E. Yang, Z. DeVito, M. Raison, A. Tejani, S. Chilamkurthy, B. Steiner, L. Fang, J. Bai, and S. Chintala. PyTorch: An imperative style, high-performance deep learning library. In Advances in Neural Information Processing Systems, pages 8024–8035, 2019.
- [58] F. Petersen, D. Mukherjee, Y. Sun, and M. Yurochkin. Post-processing for individual fairness. In Advances in Neural Information Processing Systems, pages 25944–25955, 2021.
- [59] S. R. Pfohl, A. Foryciarz, and N. H. Shah. An empirical characterization of fair machine learning for clinical risk prediction. *Journal of Biomedical Informatics*, 113:103621, 2021.
- [60] G. Pleiss, M. Raghavan, F. Wu, J. Kleinberg, and K. Q. Weinberger. On fairness and calibration. In Advances in Neural Information Processing Systems, pages 5680–5689, 2017.
- [61] T. Räz. Group fairness: Independence revisited. In ACM Conference on Fairness, Accountability, and Transparency, pages 129–137, 2021.
- [62] S. Reddi, S. Kale, and S. Kumar. On the convergence of Adam and beyond. In *International Conference on Learning Representations*, 2018.
- [63] M. Redmond and A. Baveja. A data-driven software tool for enabling cooperative information sharing among police departments. *European Journal of Operational Research*, 141(3):660–678, 2002.
- [64] H. Robbins and S. Monro. A stochastic approximation method. The Annals of Mathematical Statistics, 22(3):400–407, 1951.
- [65] R. T. Rockafellar and R. J.-B. Wets. Variational analysis. Springer Science & Business Media, 2009.
- [66] Y. Roh, K. Lee, S. E. Whang, and C. Suh. Fairbatch: Batch selection for model fairness. In *International Conference on Learning Representations*, 2021.
- [67] T. Salvemini. Sul calcolo degli indici di concordanza tra due caratteri quantitativi. Atti della VI Riunione della Società Italiana di Statistica, 1943.
- [68] D. Sejdinovic, B. Sriperumbudur, A. Gretton, and K. Fukumizu. Equivalence of distance-based and RKHS-based statistics in hypothesis testing. *The Annals of Statistics*, 41(5):2263–2291, 2013.
- [69] R. J. Serfling. Approximation Theorems of Mathematical Statistics. John Wiley & Sons, 2009.
- [70] S. Shafieezadeh-Abadeh, P. Mohajerin Esfahani, and D. Kuhn. Distributionally robust logistic regression. In Advances in Neural Information Processing Systems, pages 1576–1584, 2015.

- [71] S. Sharifi-Malvajerdi, M. Kearns, and A. Roth. Average individual fairness: Algorithms, generalization and experiments. In *Advances in Neural Information Processing Systems*, pages 8242–8251, 2019.
- [72] G. R. Shorack and G. Shorack. Probability for Statisticians. Springer, 2000.
- [73] B. K. Sriperumbudur, K. Fukumizu, A. Gretton, B. Schölkopf, and G. R. G. Lanckriet. On the empirical estimation of integral probability metrics. *Electronic Journal of Statistics*, 6:1550–1599, 2012.
- [74] G. Székely. *E*-statistics: The energy of statistical samples. Technical Report 02-16, Bowling Green State University, Department of Mathematics and Statistics, 2002.
- [75] G. J. Székely and M. L. Rizzo. Testing for equal distributions in high dimension. *InterStat*, 11(5):1–16, 2004.
- [76] B. Taskesen, V. A. Nguyen, D. Kuhn, and J. Blanchet. A distributionally robust approach to fair classification. arXiv:2007.09530, 2020.
- [77] G. Tucker, A. Mnih, C. J. Maddison, J. Lawson, and J. Sohl-Dickstein. REBAR: Low-variance, unbiased gradient estimates for discrete latent variable models. In *Advances in Neural Information Processing* Systems, pages 2624–2633, 2017.
- [78] US Equal Employment Opportunity Commission. Questions and answers to clarify and provide a common interpretation of the uniform guidelines on employee selection procedures. *EEOC: Washington, DC, USA*, 1979.
- [79] V. Vapnik. The Nature of Statistical Learning Theory. Springer, 1999.
- [80] P. Vicol, L. Metz, and J. Sohl-Dickstein. Unbiased gradient estimation in unrolled computation graphs with persistent evolution strategies. In *International Conference on Machine Learning*, pages 10553–10563, 2021.
- [81] C. Villani. Optimal Transport: Old and New. Springer, 2008.
- [82] J. von Neumann and O. Morgenstern. *Theory of Games and Economic Behavior*. Princeton University Press, 2007.
- [83] M. Wick, S. Panda, and J.-B. Tristan. Unlocking fairness: A trade-off revisited. In Advances in Neural Information Processing Systems, pages 8780–8789, 2019.
- [84] R. Williamson and A. Menon. Fairness risk measures. In *International Conference on Machine Learning*, pages 6786–6797, 2019.
- [85] D. R. Wilson and T. R. Martinez. The general inefficiency of batch training for gradient descent learning. Neural networks, 16(10):1429–1451, 2003.
- [86] Y. Wu, L. Zhang, and X. Wu. On convexity and bounds of fairness-aware classification. In *The World Wide Web Conference*, pages 3356–3362, 2019.
- [87] D. Xu, S. Yuan, L. Zhang, and X. Wu. Fairgan: Fairness-aware generative adversarial networks. In IEEE International Conference on Big Data, pages 570–575, 2018.
- [88] X. Yao, T. Huang, R.-X. Zhang, R. Li, and L. Sun. Federated learning with unbiased gradient aggregation and controllable meta updating. arXiv:1910.08234, 2019.
- [89] M. Yurochkin, A. Bower, and Y. Sun. Training individually fair ML models with sensitive subspace robustness. In *International Conference on Learning Representations*, 2020.
- [90] M. B. Zafar, I. Valera, M. Gomez Rodriguez, and K. P. Gummadi. Fairness beyond disparate treatment & disparate impact: Learning classification without disparate mistreatment. In *International Conference* on World Wide Web, pages 1171–1180, 2017.
- [91] M. B. Zafar, I. Valera, M. G. Rogriguez, and K. P. Gummadi. Fairness constraints: Mechanisms for fair classification. In Artificial Intelligence and Statistics, pages 962–970, 2017.
- [92] M. B. Zafar, I. Valera, M. Gomez-Rodriguez, and K. P. Gummadi. Fairness constraints: A flexible approach for fair classification. *Journal of Machine Learning Research*, 20(75):1–42, 2019.
- [93] M. D. Zeiler. Adadelta: An adaptive learning rate method. arXiv:1212.5701, 2012.
- [94] R. Zemel, Y. Wu, K. Swersky, T. Pitassi, and C. Dwork. Learning fair representations. In *International Conference on Machine Learning*, pages 325–333, 2013.

- [95] J. Zhang and E. Bareinboim. Equality of opportunity in classification: A causal approach. In *Advances in Neural Information Processing Systems*, pages 3671–3681, 2018.
- [96] J. Zhang and E. Bareinboim. Fairness in decision-making—the causal explanation formula. In AAAI Conference on Artificial Intelligence, pages 2037–2045, 2018.
- [97] Z. Zhang. Improved Adam optimizer for deep neural networks. In *International Symposium on Quality of Service*, pages 1–2, 2018.