GMML is All you Need

Sara Atito

Muhammad Awais

Josef Kittler

Centre for Vision, Speech and Signal Processing (CVSSP) University of Surrey, Guildford, United Kingdom {s.a.ahmed,m.a.rana,j.kittler}@surrey.ac.uk

Abstract—Vision transformers have generated significant interest in the computer vision community because of their flexibility in exploiting contextual information, whether it is sharply confined local, or long range global. However, they are known to be data hungry. This has motivated the research in self-supervised transformer pretraining, which does not need to decode the semantic information conveyed by labels to link it to the image properties, but rather focuses directly on extracting a concise representation of the image data that reflects the notion of similarity, and is invariant to nuisance factors. The key vehicle for the self-learning process used by the majority of self-learning methods is the generation of multiple views of the training data and the creation of pretext tasks which use these views to define the notion of image similarity, and data integrity. However, this approach lacks the natural propensity to extract contextual information. We propose group masked model learning (GMML), a self-supervised learning (SSL) mechanism for pretraining vision transformers with the ability to extract the contextual information present in all the concepts in an image. GMML achieves this by manipulating randomly groups of connected tokens, ensuingly covering a meaningful part of a semantic concept, and then recovering the hidden semantic information from the visible part of the concept. GMML implicitly introduces a novel data augmentation process. Unlike most of the existing SSL approaches, GMML does not require momentum encoder, nor rely on careful implementation details such as large batches and gradient stopping, which are all artefacts of most of the current self-supervised learning techniques. Since its conception at the beginning of 2021, GMML maintains itself as unbeaten SSL method with several desirable benefits and marked a significant milestone in computer vision by being one of the first self-supervised pretraining methods which outperform supervised pretraining consistently with large margin. GMML is simple, elegant and currently the best mechanism to extract information from a given dataset and instil this information into transformer's weights. The source code is publicly available for the community to train on bigger corpora: https://github.com/Sara-Ahmed/GMML. Impact of GMML: We proposed GMML at the beginning of 2021 in [1] using masked autoencoder with reconstruction loss, however the idea is generally applicable [2], [3], [4]. The merits of GMML were shown employing small models and small/medium scale datasets, like tinyImageNet, due to extremely restricted computational resources. Since then, GMML has been widely adopted in computer vision and other related fields. Towards the end of 2021, SIMMIM [5] and MAE [6] applied GMML with reconstruction loss using huge vision transformers on large scale datasets, like ImageNet-1K [7]. GMML is now the leading SSL framework on multiple application areas, giving state-of-the-art results for image classification [3], segmentation [5], audio analysis [8], medical image analysis [9], [10], video

Index Terms—Vision Transformer, Self-supervised Learning, Group Masked Model Learning, Image Classification, Transformer-based Autoencoders.

representation [11] and others [12]. In this paper, we provide more analysis and insights of GMML.

1 INTRODUCTION

Vision transformers (ViT) [13] have shown tremendous potential due to self-attention mechanism which is able to model global context. Borrowing idea from natural language processing (NLP) [14], [15] the ViT also treat an image as 1D sequence of visual tokens. This induces lack of intrinsic inductive bias to model local visual structure. Therefore, ViT requires orders of magnitude more data to model this inductive bias [13]. Very recently, vision transformers have been shown to perform well on ImageNet-1K [7] without external data [16]. However, they need distillation approaches and guidance from CNNs counterparts. Another hindrance preventing a wide spread adoption of vision transformers (ViTs) is their tremendous computational demand [13] despite the improvements in vision transformers architecture design [17], [18]. These drawback particularly affect AI researchers with a smaller resource budget.

An alternative to data hungry supervised pretraining (SP) of the ViTs can be self-supervised pretraining (SSP). SSP of transformers is the defacto standard for natural language processing (NLP) [15] due to its success. However,

SP is still the default due to its superiority over SSP. A tremendous progress in SSL for visual data has been marked by recent methods [19], [20], [21], [22] prior to GMML. A common theme to these non-GMML based methods is the learning of invariant representations for different views (distortions/augmentations) of the visual data by maximising the similarity between these different views. However, most of these approaches suffer from trivial constant solutions. To avoid trivial solution these SSL approaches rely on careful implementation details such as large batches, gradient stopping, weight updates by moving average, asymmetric projection head. In contrast to existing unsupervised learning approaches, GMML exploits information redundancy and complementarity in the image data by learning to reconstruct local contentby linking it to context. In this paper, this is achieved by three principles: i) learning to reconstruct the input stimulus by a mechanism akin to autoencoding, implemented by means of random data perturbation using masking of groups of connected tokens, etc. ii) a perception-action mechanism [23], which learns to recognise an action from its impact on perception, and iii)

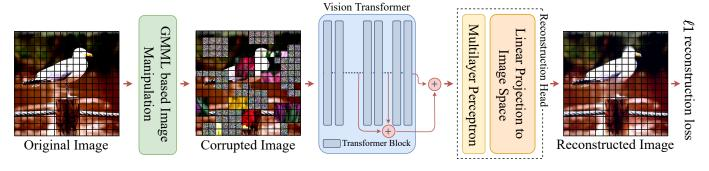


Fig. 1: Group Masked Model Learning (GMML)

learning the notion of similarity of content from the preservation of content identity in the data. The proposed SSL approach is instrumental in extracting an intrinsic data model and is admirably able to adapt to downstream tasks by fine tuning.

The GMML addresses the issues of data-efficiency of ViT by investigating how to train vision transformers from scratch, using limited data, by means of self-supervised pretraining, without using any external data. The proposed methodology of transformer pretraining by self-supervision is expected to have a significant impact on the advancement of science by enabling the wider research community starved of resources to contribute to deep learning. The main contributions and remarkable findings of this study are summarised as follows:

- We propose GMML, a novel method for selfsupervised learning of visual representations.
- We endow the GMML architecture with a decoder and demonstrate that it can be implemented by essentially a couple of pointwise convolutional (linear) layers, thanks to the intrinsic characteristics of the transformer. This transformer based autoencoder avoids the need for a whole decoder block which is typically present in CNNs based encoder-decoder.
- The amount of labelled training data required for finetuning to learn a downstream task is two orders of magnitude lower than the supervised pretraining and finetuning.
- Total amount of training data (labelled and unlabelled) is also orders of magnitude lower.
- GMML outperforms state-of-the-art supervised/selfsupervised methods in small, medium and large datasets with large margins reaching +35% improvement.
- To best of our knowledge GMML marked a milestone in computer vision by being first self-supervised pretraining method which outperformed supervised pretraining. We hope that this will set the new trend for transfer learning as NLP.
- GMML is one of two family of SSL methods proposed in parallel which do not suffer from trivial solutions and does not need careful implementation details, others being Barlowtwin [22] and VICReg [24]. Barlowtwin and VICReg perform on par with stateof-the-art, while GMML produce much better results than state-of-the-art.

2 METHOD

Unlike recent SSL based methods [19], [20], [21], [22], [24], [25], [26], [27], GMML does not rely on maximising similarity between different views of the image. Instead, GMML is motivated by a successful NLP pretext task masked language modelling (MLM) [15]. There are several considerations when designing MLM alternative, masked image modelling (MIM), for image domain. These considerations are discussed in this section. The system diagram of GMML is shown is Figure 1.

2.1 Construction of GMML

Journey from MLM to GMML/MIM: Data-tokens in NLP, i.e. words, most often represent semantic concepts. Consequently, randomly masking a small percentage of tokens and recovering them from context in NLP can induce semantic understanding in the transformer. On the contrary, individual data-tokens in an image, i.e. small visual patches, often do not represent a semantic concept. Therefore, randomly masking a small percentage of tokens is not as fruitful as in NLP.

Instead, we propose to randomly mask groups of connected tokens. These randomly defined groups of connected tokens are more likely to represent meaningful parts of different semantic concepts in an image. Hence, recovering these meaningful parts from the local and global contextual semantic information can induce learning of higher level concepts in the vision transformers. We note that the groups of randomly masked tokens will fall on different semantic concepts present in the image.

The Key hypothesis is that if the transformers are able to model missing information from groups of masked tokens on different objects, then they will implicitly learn the semantic representations of these objects in the image. This form the basis of the thesis that GMML is able to learn information from all the concepts. We refer to this mechanism of modelling missing information from groups of masked tokens as group masked model learning (GMML). The intuition is that by modelling all semantic concepts, GMMLbased transformer will generalise better for unseen tasks, whether they are related to an object, a distributed object, or to the whole visual signal.

Realisation of GMML via autoencoder: The next question is to model learning of transformer weights via some self-supervised loss function. To realise the generic concept of GMML into a specific instance, the key idea of transformer based masked autoencoder was proposed. Although the idea of GMML is generic, we will mainly discuss the evolution of masked autoencoder via GMML.

The words in NLP have unique indices in the vocabulary (which correspond to class indices), hence, cross-entropy can be used to calculate the loss corresponding to masked tokens and update the network. However, due to the continuous nature of visual signal, there is no unambiguous notion of classes corresponding to patches which can be used for SSL. Therefore, the cross entropy loss cannot be used out of the box to pretrain GMML based self-supervised vision transformers. One option is to extract representations of patches from a pretrained network and then cluster them into k cluster. The cluster index can represent the class index for each patch enabling the use of cross entropy loss to recover masked patches. Another option can be quantisation of colour space to define classes, hence, enabling the use of cross entropy for recovering masked tokens. These kind of approaches will inherit issues of visual vocabulary, like, number of visual words in vocabulary, the quantisation error, visual ambiguity when assigning to cluster centres, etc.

Instead of following these lines for masked model learning, we prefer autoencoder based reconstruction loss. More specifically we use $\ell_1 - loss$ between the reconstructed image from GMML manipulated images and the original image. The reconstruction loss does not have the aforementioned issues associated with the quantisation-based approaches. The reconstruction loss suits more the continuous nature of the data by covering the dynamic range rather then quantising it. Beside, the reconstruction loss has the advantage of end-to-end self-supervised trainable system.

The proposed masked autoencoder has key differences from the vanilla autoencoders which are used commonly in computer vision. The existing autoencoder consists of usually convolutional encoders with non-linearity and pooling operations for downsampling a bottleneck representation and a decoder which consists of transposed convolutions or upsampling and convolutions. These decoders are usually expensive in terms of parameters as well as storage of feature maps. Due to the isotropic architecture design of vision transformers and their ability to exploit contextual local or global information, we employ a very light decoder. Our decoder consisting of two point-wise convolution layers (aka MLP layers in transformers) with ReLU non-linearity and a transposed convolution layer to return back to image space. Since the GMML architecture including both the transformers blocks as well as point-wise convolution is isotropic, therefore, some of the transformer blocks may act as decoder.

Working insights: There can be several variations to manipulate the images using GMML. Some are basic, others introduce the notion of alien concepts. The GMML enforces that initial blocks of the transformers have to model the alien concepts and then gradually defuse the native concepts present in the image via a mechanism similar to diffusion of information (Refer to Section 4). In the process the transformer will gain the understanding of the concepts present in the image. In depth analysis of encoder and decoder separation in transformers blocks, detailed analysis of roles of transformers blocks at different stages and the visualisation of transformers blocks are not the main focus of the paper and will be presented in a later study. However, we will provide the supporting analysis and visualisation wherever it is necessary. The baseline is to pretrain the transformer based autoencoder without any masking. We noticed that the transformers are able to reconstruct the images perfectly after only a few epochs. More importantly transformer need only first couple of blocks to do so, therefore, the rest of transformer blocks are mapping the identity. During the finetuning stage the transformers got marginally better results compared to initialisation starting from random initialisation. We attributed this to the fact that without proper choice of constraints, i.e., mechanism of group masked model learning, autoencoders are unable to learn semantic concepts and learn identity mapping.

2.2 Choice of GMML based Image Manipulation:

The amount and variation of alien concepts have different impact on performance. These choices are discussed below. i) Masking with zeros: The most straightforward approach to introduce an alien concept is to mask the groups of connected tokens with zeros. We found empirically that it works well, however, it is not the most effective way as it is less difficult for the GMML to model the region masked with zeros. Only a couple of blocks are needed to model the masking with zero alien concept (refer to Section 4). ii) Masking with **noise:** A slightly more complex alien concept is to mask the connected tokens with random noise. Empirically it works marginally better than masking with zeros. It is slightly more challenging for the network to model noise based alien concept. Therefore, it take more transformer blocks to model the masking with noise alien concept (refer to Section 4). iii) Replace with visually plausible alien concept: Most interesting manipulation is to introduce alien concepts, from another image in the batch, instead of masking group of connected token with noise. This manipulation challenges the transformers because now the network has to first model the visually plausible alien concepts which are injected at random locations via GMML. After modelling the visually plausible alien concepts in initial blocks the transformers will use a few blocks to gradually diffuse the information from the native concepts into the regions distorted by alien concepts by taking into account the local and global context of the image (refer to Section 4). Specifically, when introducing the plausible alien concept into an image we select a random image from the batch which can act as a negative image and use all the injected plausible alien concept from the same image. This may induce further regularisation into initial blocks of transformers when modelling the alien concepts which are coming from the same environment/context. Due to the introduction, modelling and recovery from visually plausible alien concept, the network will learn more meaningful semantic information. iv) Combinations of alien concepts: We can combine any of the three strategies of GMML based manipulation described above. Combining masking with noise and replacement with plausible alien concept is the best performing method (refer to Section 3.3. A minor observation is that the speed convergence and generalisation of pretraining improves when the masking of tokens is not aligned to patch boundaries.

2.3 Architecture:

Vision Transformer [13] receives as input a sequence of patches obtained by tokenizing the input image $\mathbf{x} \in \mathbb{R}^{H \times W \times C}$ into n flattened 2D patches of size $p \times p \times C$ pixels, where H, W, and C are the height, width, and number of channels of the input image and n is the total number of patches. Each patch is then projected with a linear layer to d hidden dimensions. In order to retain the relative spatial relation between the patches, a learnable position embeddings is added to the patch embeddings as an input to the transformer encoder. The transformer encoder E(.) consists of L consecutive multi-head self-attention (MSA) and multi-layer perceptron (MLP) blocks.

The objective of the image reconstruction is to restore the original image **x** from the GMML manipulated image $\hat{\mathbf{x}}$. For this task, we use the ℓ 1-loss between the original and the reconstructed image as shown in Equation 3. Although, ℓ 2-loss generally converges faster than ℓ 1-loss, ℓ 2-loss is prone to over-smooth the edges for image restoration [28]. Therefore, ℓ 1-loss is commonly used for image-to-image processing more than ℓ 2-loss.

$$\mathcal{L}(\mathbf{W}) = \sum_{k}^{N} \left(\sum_{i}^{H} \sum_{j}^{W} \mathbf{M}_{i,j}^{k} \times |\mathbf{x}_{i,j}^{k} - \bar{\mathbf{x}}_{i,j}^{k}| \right)$$
(1)

$$\mathbf{M}_{i,j} = \begin{cases} 1, & \text{if } \mathbf{x}_{i,j} \text{ is manipulated} \\ 0, & \text{otherwise} \end{cases}$$
(2)

Where **W** denotes the parameters to be learned during training, *N* is the batch size, **M** is a binary mask with 1 indicating the manipulated pixels, and $\bar{\mathbf{x}}$ is the reconstructed image.

To improve the performance of the autoencoder, we introduce skip connections from several intermediate transformer blocks to the decoder. These additional connections can directly send the feature maps from the earlier layers of the transformers to the decoder which helps to use finegrained details learned in the early layers to construct the image. Besides, skip connections in general make the loss landscape smoother which is leading to faster convergence. Following, the reconstructed image $\bar{\mathbf{x}}$ is obtained by averaging the output features from intermediate blocks from the transformer encoder E(.) and feeding the output to a light decoder D(.) as shown below:

$$\bar{\mathbf{x}} = D\left(\sum_{b \in \mathcal{B}} E_b(\hat{\mathbf{x}})\right) \tag{3}$$

Where $E_b(.)$ is the output features from block *b* and *B* is a pre-defined index set of transformer blocks that are included in the decoding process. In this work, we set *B* to $\{6, 8, 10, 12\}$.

3 EXPERIMENTAL RESULTS

The common evaluation to demonstrate the generalisation of the learnt features by self-supervised methods is to pretrain the model in an unsupervised fashion, followed by fine-tuning the model on a downstream task like image classification, object detection, segmentation, etc. In this work, we conduct several experiments on 7 well-known multi-class and multi-label datasets (Table 1) to show the effectiveness of our proposed self-supervised vision transformer. In Section 3.1, we provide the implementation details of the proposed GMML self-supervised training approach. Next, we explain the evaluation metrics and the results for the multi-class classification task in Section 3.2 employing ViT-S. We demonstrate the effectiveness of our proposed model when transferring the knowledge from a large-scale dataset. Furthermore, we conduct several ablation studies to investigate the effect of different recipes of the proposed approach in Section 3.3.

TABLE 1: Statistics of the employed datasets.

Dataset	# Classes	#Training	# Testing			
	Multi-class datasets					
MNIST [29]	10	60,000	10,000			
Flowers [30]	102	2040	6149			
Pets [31]	37	3680	3669			
CUB200 [32]	200	5994	5794			
Aircraft [33]	100	6667	3333			
Cars [34]	196	8144	8041			
ImageNet-1K [7]	1000	1.28M	50,000			

3.1 Implementation Details

In our experiments, we implement the self-supervised architecture using the ViT transformer [13]. We employed the Tiny (ViT-T) and Small (ViT-S) variants of ViT with 224×224 input image size, 16×16 patch size, 12 consecutive MSA and MLP blocks. ViT-T and ViT-S have 192 and 384 hidden dimensions and 3 and 6 heads on each multi-head self-attention layer, respectively.

For the optimisation of the self-supervised training, the model is trained using the Adam optimiser [38] with a momentum of 0.9. The weight decay follows a cosine schedule [39] from 0.04 to 0.4, and the base learning rate is $5e^{-4}$. All the models are trained employing 4 Nvidia Tesla V100 32GB GPU cards with 64 batch size per GPU.

During the self-supervised training, simple data augmentation techniques are applied. We found that to learn lowlevel features as well as higher-level semantic information, aggressive data augmentation like MixUp [40] and Auto-Augment [41] hurts the training. Therefore, we used only cropping, colour jittering, as well as horizontal flipping by selecting a random patch from the image and resizing it to 224×224 with a random horizontal flip.

The augmented image is then corrupted using GMML based image manipulation. Specifically, we start by randomly replacing patches from the image with noise or zeros. The width and height of the corrupted patches varies from 5% to 25% of the input image size with the overall replacement rate of up to 35% of the image pixels. Next, we randomly replace patches in the image with patches from another image using the same aforementioned parameters. Furthermore, one patch of the image of width and height varying from 5% to 100% is converted to grey scale. Similarly, one patch from the image is blurred with a Gaussian Kernel with $\sigma \in [0.1, 1.1]$ and kernel size varying from 3×3 to 15×15 . Note that the corruption is applied successively, which may result in an overlap on the corrupted patches.

For the finetuning step, the class head is embedded to the transformer with an output layer of c nodes corresponding

TABLE 2: Comparison with the SSL state-of-the-art methods. Both pretraining and fine-tuning are performed on the target dataset. * is reported by IDMM [35].

Method	Backbone	# parama	Dataset				
Method	DackDone	# params	Flowers	Pets	CUB	Aircraft	Cars
random init.*			58.1	31.8	23.8	14.6	12.3
SimCLR* [19]			71.1	52.1	36.2	43.2	64.3
SupCon* [36]			72.3	50.3	37.8	29.4	66.2
MoCov2* [37]			61.8	41.5	31.6	37.7	44.0
MoCov3* [20]	ViT-T	5M	67.0	52.9	20.5	32.0	53.7
DINO* [27]			64.1	51.3	41.8	45.7	65.3
IDMM* [35]			79.9	56.7	43.1	43.2	66.4
GMML (ours) [800 ep]			81.2	74.1	66.3	78.4	90.1
GMML (ours) [3K ep]			90.4	86.0	71.2	85.1	92.7
GMML (ours) [3K ep]	ViT-S	22M	94.7	87.0	73.4	85.1	93.3
88 86 84 82 ,00 ⁰ ,50 ⁰	0	70 68 66 - 50 - 50 - 50	1,50° 200° 250° 300°	84 82 80 78	Page of one	93 92 91 90 , S ^R , S ^R , S ^R , S ^R	Presson
(a) Flowers	(b) Pets		(c) CUB		Aircraft	(e) C	

Fig. 2: Effect of longer pretraining on small datasets employing ViT-T variant of transformers. The x-axis represents number of pretraining epochs and y-axis represents the top-1 accuracy on the employed dataset.

to the number of classes in the task in hand. The model is optimised following the protocol used in Touvron et al. [16]. For the data augmentation, we applied random cropping, random horizontal flipping, MixUp and Auto-Augment during training.

3.2 Results

It is well known that transformers are data-hungry which make them hard to train, mostly, due to the lack of the typical convolutional inductive bias. Consequently, the common protocol for self-supervised learning with transformers is to pretrain the model on a large scale dataset, such as ImageNet or even larger datasets. The compute and data demand of the vision transformers limit their adoption, particularly by AI researchers with smaller resource budget. Therefore, in the first set of experiments we investigate the applicability of training transformers from scratch with limited data. Particularly, we compare our proposed GMML approach with the state-of-the-art SSL methods when the pretraining and fine-tuning are performed only on the target dataset. Table 2 shows that our method outperforms the state-of-the-art with a large margin with an improvement of +1.3%, +17.4%, +23.2%, +35.2%, and +23.7% on Flowers, Pets, CUB, Aircraft, and Cars datasets, respectively. To have a fair comparison with the state-of-the-art, all models are pretrained for 800 epochs employing the ViT-T variant of transformers followed by finetuning for 200 epochs.

Moreover, we show that a longer training epoch tends to achieve better performance rates. By comparing the pretrained model at 3000 epochs, we can see that, in terms of accuracy, the 800 epoch model increased +9.2%, +11.9%, +4.9%, +6.7%, and +2.6% on the Flowers, Pets, CUB, Aircraft, and Cars datasets, respectively. Figure 2 shows the increase in the top1-accuracy when the models are pretrained for longer training epochs which an evident that GMML greatly benefits from longer pretraining where the performance is steadily improving even after 3,000 epochs of pretraining.

Additionally, in order to study the effectiveness of GMML on bigger models, we pretrain GMML employing ViT-S variant of vision transformers for 3000 epochs on the small datasets. As shown in Table 2, we find that using a bigger transformer for self-supervised pretraining using GMML further improve the accuracy where we obtain an improvement of +4.3%, +1.0%, +2.2%, +0.6% on Flowers, Pets, CUB, and Cars datasets, respectively, as to pretraining on ViT-T variant of transformers.

3.2.1 Transfer Learning

After demonstrating the applicability of training transformers from scratch with limited data, we study the transfer ability of the representations learnt using GMML. In Table 3 and Table 4, we report the top-1 accuracy of the cross domain experiments employing ViT-T and ViT-S variants of transformer. Particularly, the on-diagonal cells indicate the performance when the models are pretrained and finetuned on the same dataset and the off-diagonal cells evaluate transfer performance across different datasets. We observe that the proposed approach generalise well across different datasets even if the pretrained dataset and the target dataset are not in the same domain, e.g. CUB and Cars. This is attributed to the fact that GMML approach leverages unlabelled data in a task-agnostic way during the pretraining stage, hence the representations are not directly tailored to a specific classification task.

The second observation is that the number of images in the pretrained dataset matters. The more data the model sees

TABLE 3: Domain Transfer. Fine-tuning self-supervised pretrained models on different datasets employing ViT-T variant of transformers.

Pretraining -		Fine-tuning							
MNI	MNIST	Flowers	Pets	ČUB	Aircraft	Cars			
random init.	_	58.1	31.8	23.8	14.6	12.3			
Transfer learning from toy dataset.									
MNIST	99.6	74.8	67.9	52.3	57.2	70.2			
Transfer learnin	Transfer learning from small datasets.								
Flowers	99.6	90.6	78.7	61.8	67.4	80.2			
Pets	99.5	88.8	86.0	61.7	69.1	82.7			
CUB	99.5	89.1	84.8	71.2	77.79	88.7			
Aircraft	99.5	89.2	84.4	68.7	85.1	89.7			
Cars	99.6	89.2	85.7	69.4	81.1	92.7			

TABLE 4: Domain Transfer. Fine-tuning self-supervised pretrained models on different datasets employing ViT-S.

Pretraining -	Fine-tuning							
Fretraining -	Flowers	Pets	CUB	Aircraft	Cars			
Transfer learning from toy dataset.								
MNIST	77.7	61.5	41.8	48.1	48.4			
Transfer learning from small datasets.								
Flowers	94.7	84.4	67.7	74.9	89.3			
Pets	92.5	88.1	70.9	78.0	89.7			
CUB	92.2	84.4	73.4	78.9	90.7			
Aircraft	90.5	82.5	69.8	85.1	90.9			
Cars	92.6	86.9	71.1	83.7	93.3			

TABLE 5: Transfer Learning From a Large-Scale dataset (ImageNet-1K) on different datasets employing ViT-T. GMML is pretrained for 400 epochs on ImageNet-1K due to limited resources. Further improvement is expected with longer training (refer to Figure 8). * is reported by IDMM [35].

Pretraining	Fine-tuning						
Tiettanning	Flowers	Pets	Pets CUB		Cars	ImageNet-1K	
Training using only the given	ı dataset						
Random Init*	58.1	31.8	23.8	14.6	12.3	_	
Self-Supervised (GMML)	90.4	86.0	71.2	85.1	92.7	76.4	
Transfer learning from Image	Net-1K.						
Supervised (DeiT) [16]	97.3*	88.6*	76.8*	78.7*	90.3*	72.2	
Self-Supervised (GMML)	97.9	89.2	81.9	86.2	93.2	76.36	

during the pretraining, the better the accuracy, except for MNIST dataset.

MNIST is a toy dataset which has only 10 concepts, i.e. the digits, without any sort of variations in the background. In fact, it was expected that the pretrained model on MNIST dataset would not transfer well to other datasets. Yet, we note that the performance of the pretrained model on MNIST is much better than the performance when the model is trained from scratch with an improvement of 16.7%, 36.1%, 28.5%, 42.6%, and 57.9% on Flowers, Pets, CUB, Aircraft, and Cars datasets, respectively. These results demonstrate that pre-training the model with GMML mitigate the vision transformer's lack of inductive bias issue which is also evident from Figure 9 where the native concepts from the image are gradually diffused into the area which are manipulated by introduction of alien concepts. This may reflect the introduction of inductive bias by the GMML. Visualisation of learnt self-attentions after GMML-based pretraining are shown in Figure 3. Note that the block diagonal dominant lines which reflect the induction on induction bias specially in the shallow blocks of transformers ¹.

We further show the benefits of transfer learning from large-scale dataset like ImageNet-1K. As shown in Table 5, we show that pre-training the model in self-supervised fashion using GMML on ImageNet-1K outperforms supervised pretraining with a large margin, with an improvement of +0.6% +0.6% +5.1% +7.5% +2.9% +4.2% on Flowers, Pets, CUB, Aircraft, Cars, and Imagenet-1K datasets, respectively. An important characteristic of GMML is the ability of train transformers from scratch on the tiny datasets. This is reflected in Table 5. Notice, the reduction in performance gap between GMML pretraining on Imagenet-1K and GMML pretraining on the tiny dataset itself without any external information.

3.3 Ablation Studies

For the ablation studies, all the models are pretrained on 5% of ImageNet-1K for 400 epochs and then finetuned for 400 epochs employing the small variant of the vision transformer (ViT-S/16) [16]. The performance is assessed on the full validation set of ImageNet-1K. To set a baseline, we trained ViT-S/16 on 5% of ImageNet-1K from scratch for 800 epochs where we obtained 30.38% top-1 accuracy and 52.54% top-5 accuracy on the validation set of ImageNet-1K.

^{1.} The detailed visualisation and analysis of introduction of inductive bias by GMML will be presented in a future study

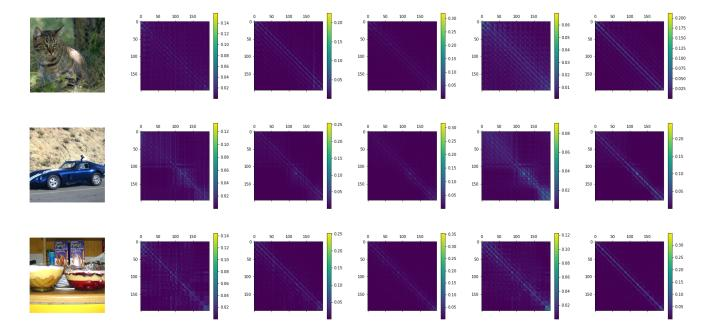


Fig. 3: Visualization of average attention from block 2, 4, 6, 8, and 10 after GMML pretraining on 5% of ImageNet-1K.

The poor performance is expected, in line with the previous observations, i.e. the performance of the pure transformer structure is poor when trained on small datasets from scratch due to the vision transformer's lack of inductive bias [13]

In the following, several ablation studies are conducted to investigate the effect of the type of image corruption, percentage of image corruption, and the influence of the Pretraining schedule length.

3.3.1 The Effect of the Type of Image Corruption

In this set of experiments, we investigate the effect of different types of image corruption during the Pretraining step.

We start with a vanilla transformer autoencoder where the model is pretrained as an autoencoder to reconstruct the input image, i.e. D(E(x)) = x, where x is the input image, E is the encoder which is ViT-S/16 in our case, and D is a lightweight reconstruction decoder.

By visualizing the reconstructed images during the Pretraining step, we found that the model is able to perfectly reconstruct the input image after a few training epochs. As expected, after finetuning, the performance was similar to the performance of a model trained from scratch. Indeed, this is attributed to the fact that without a proper choice of constraints, autoencoders are capable of learning identity mapping, i.e. memorizing the input without learning any useful discriminative features.

To regularize the transformer-based autoencoder, we investigate the effect of applying different types of image inpainting including the following: randomly replacing a group of connected patches from the image with zeros, noise, or replacing the connected patches from the image with patches from another image. Further, we performed two more experiments with a combination of noise and replace (i.e. comb1 in Figure 5) and a combination of zeros, noise, and replace (i.e. comb2 in Figure 5). In all the scenarios, upto 70% of the input image is corrupted during the Pretraining

step. Samples of the different types of corruption are shown in Figure 5.

From Figure 5, we found that the best individual inpainting task is "replace" where connected patches are randomly replaced with patches from another image. Further, we obtained a better performance when "replace" is combined with "noise" (i.e. "comb1"). On the other hand, the accuracy dropped when "zeros", "noise", and "replace" are combined together (i.e. "comb2"). The drop in performance might be attributed to the overly-constrained network, and reducing the drop percentage might help. We left the investigation of this point to the future work.




Fig. 4: Samples of different types of corruption.

3.3.2 The Effect of the extent of Image Corruption

In this set of experiments, we show the impact of the masking ratio during the Pretraining step. Figure 6 shows the top-1 and top-5 validation accuracy when Pretraining the ViT-S/16 with different levels of corruption percentages from upto 10% to upto 100% corruption per image. We found that the optimal ratio for vision is between 40% to 70% which is much higher than the masking ratio for NLP tasks [15], i.e. 15%. The masking encourages the network to learn semantic information from the uncorrupted patches surrounding the groups of masked tokens in order to recover

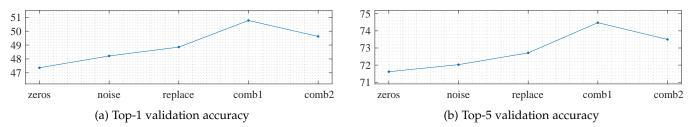


Fig. 5: The effect of different types of image corruption. The x-axis represents the drop type where comb1 is a combination of noise and replace and comb2 is a combination of zeros, noise, and replace.

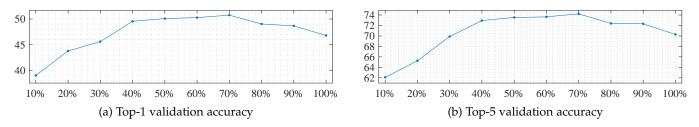


Fig. 6: The effect of the extent of image corruption. The x-axis represents the masking ratio.

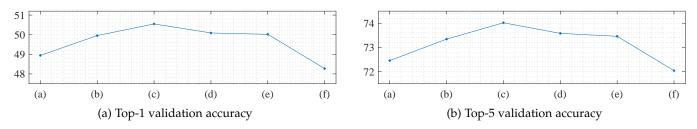


Fig. 7: The effect of multi-level feature fusion on reconstruction. The x-axis represents the blocks whose output features are fused for reconstruction as follows: (a) 2-4-6-8-10-12, (b) 4-6-8-10-12, (c) 6-8-10-12, (d) 8-10-12, (e) 10-12, and(f) 12.

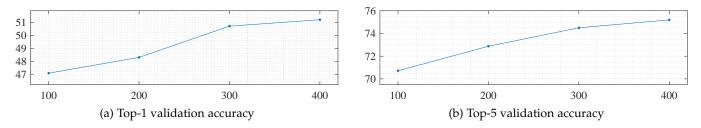


Fig. 8: The effect of longer Pretraining. The x-axis represents number of Pretraining epochs and y-axis represents the top-1 accuracy on the ImageNet-1K validation set.

the missing information where high masking ratio is required to challenge the model to learn useful salient features.

3.3.3 The effect of Multi-level Feature Fusion for Reconstruction

The original GMML was proposed by attaching a simple reconstruction head (decoder) after block 12 of the vision transformer. In this section we study the effect of involving signal from the lower blocks of the vision transformers in reconstruction head. The main intuition of utilising the feature from multiple blocks is to provide enriched signal to the reconstruction head. Lower blocks may carry low level colour and texture information while the higher blocks may carry contextual information. Additionally, relatively easier concepts maybe modelled by fewer blocks and more complex concepts may require more blocks. Inline with the broader aim of utilising contextual information present in all the concept it is intuitive to combine signal from multiple levels for reconstruction.

The reconstruction head consists of two pointwise convolution layer with ReLU non-linearity and a transposed convolution to go back to image space. In addition to feeding the feature maps from the block 12 of ViT to the reconstruction head we also investigated fusion of feature maps from different blocks of the transformers before feeding them to reconstruction head. We investigated simple fusion by addition of the feature maps from different blocks and leave more complex fusion strategies for further studies. Please note that fusion of features for reconstruction is only used during the pretraining stage of the network. During the supervised finetuning stage the pretrained model is used without fusion of multilevel features and the self-supervised tasks are not included. Figure 7 shows the accuracy for different fusion settings of reconstruction on downstream task of classification on 5% of the Imagenet-1K. Setting (a) consists of combining the features maps from blocks 2, 4, 6, 8, 10 and 12. Setting (b) consists of combining the features maps from all the even blocks except block 2. Similarly, setting (c) combines blocks 6, 8, 10, 12 setting (d) combines blocks 8, 10, 12 and setting (e) combines block 10, 12. Lastly, setting (f) shows the original reconstruction effect from block 12 only.

We observe that feature fusion of blocks 6, 8, 10 and 12 gives the best results. This is inline with the visualisation shown in Section 4. We note that the first four to six blocks of the transformer are used for modelling of introduced alien concepts. Therefore, adding features maps from first four blocks may not be beneficial.

3.3.4 The Effect of Longer Pretraining

As shown in Figure 8, Pretraining vision transformers with GMML leads to systematic performance gains in image classification.

4 **RECONSTRUCTION VISUALIZATION**

Figure 9 shows the reconstruction visualisation from different blocks corresponding to random noise alien concepts and visually structured alien concepts. We note that the first four to six blocks of the transformer are used for modelling of introduced alien concepts. Intermediate blocks model the contextual information present in different concepts and last blocks maybe used for refining the reconstruction ². Also note that GMML uses more transformers blocks when it comes to modelling of information which is introduced by visually structured alien concepts.

5 DISCUSSION

GMML is a self-supervised learning mechanism for pretraining vision transformers with the ability to extract the information present in all the concepts in an image. GMML achieves this by manipulating randomly groups of connected tokens, contiguously covering a meaningful part of a semantic concept, and then recovering the hidden semantic information from the visible part of the concept. Unlike leading SSL approaches, GMML does not suffer from trivial solution, hence, it does not require tricky implementation mechanisms, which are commonly associated with modern SSL approaches. The transformers are unable to match the performance of CNNs on small and medium scale datasets due to the lack of so called inductive bias and require pretraining on huge datasets. GMML alleviate the problem of inductive bias by introducing, modelling and suppressing the alien concepts by local as well global context. Hence, GMML based pretraining makes the vision transformers data-efficient. To our knowledge GMML is the first self-supervised pretraining work which consistently outperformed supervised pretraining for any pretraining and finetuning dataset, regardless of their sizes.

Limitations: Even though GMML establishes itself as stateof-the-art SSL and outperforms supervised pretraining with significant margin, it is merely a step towards the bigger goal of unsupervised semantic understanding of visual representation learning. Although GMML is aware of different concepts, it does not build an explicit representation for each concept in an image.

5.1 Comparison with Prior Art

A large body of prior work is based on contrastive learning where the model is trained to discriminate between images considering each of them as a different class. Such approaches require a large number of negative samples [19], [20] or memory banks [37], [42] to perform well which is often computationally expensive. Another recent line of work [21], [22], [24], [25], [26], [27] has shown the feasibility to learn feature representations that are invariant to different augmented views without requiring negative samples, but yet achieving competitive performance. Without negative samples, such approaches are prone to learn trivial embeddings. Grill et al. [21] prevent a mode collapse by employing a momentum encoder with an asymmetric predictor including batch normalization. Barlow Twins [22] and VICREG [24] employ a covariance constraint. In particular, in Barlow Twins, the model is trained to obtain an identity cross-correlation matrix between the outputs of two identical networks fed with the augmented versions of a given image. In contrast, Caron et al. [27] proposed the centering/sharpening tricks of the momentum encoder. Despite the impressive results achieved by contrastive learning methods, they often disregard the learning of contextual representations.

5.2 Comparison with Post Art

There are several methods which have adopted the principles outlined in GMML at the beginning of 2021. In this section we briefly introduce these methods and discuss their similarities with and differences from GMML.

The two notable post arts are SIMMIM [5] and MAE [6]. Similar to GMML, both SIMMIM and MAE use the principle of transformer based masked autoencoder. Both of them mask a high proportion of data-tokens randomly. However, we note that masking a very high proportion of data-tokens essentially defines groups of connected tokens. As can be seen in the ablation studies, their optimal masking proportion is very similar to GMML. Therefore, we can consider SIM-MIM and MAE as essentially variants/subsets of GMML, evaluated on a large dataset using large and huge vision transformers (ViT) models. The typical masking strategy used by SIMMIM and MAE is masking by zero, GMML, in addition, uses random noise, as well more structured alien visual concept randomly sampled from another image in the batch. The ablation in Section 3.3 showed on 5% of Imagenet-1K that using a combination of random noise and structured alien concepts randomly gives better performance. Other than the masking strategy SIMMIM has minimal difference from GMML as they allow interaction between masked tokens from the beginning and use light decoder similar to GMML. MAE has two implementation differences which are interaction between tokens and so called decoder in transformers. MAE does not allow interaction between masked tokens for a number of layers in transformers. This allows faster processing due to less numbers of token during

^{2.} The detail analysis of role of different blocks in GMML based self-supervised transformers will be presented in another study




Fig. 9: Reconstructed images from different transformer blocks after GMML-based pre-training employing two different alien concepts, Noise and Replace. For simplicity, we only corrupt the images by 30%.

the multihead self attention. However, observing the number of epochs for pretraining between SIMMIM and MAE, it seems like SIMMIM is converging faster. Both SIMMIM and MAE used ViT-B [13] model for pretraining using Imagenet-1K and finetuned on Imagenet-1K using classification labels. SIMMIM achieved 83.8% by pretraining for 800 epochs while MAE obtained marginally lower performance of 83.6% while requiring twice as many epochs ³. Another difference is the so called decoder for transformers. MAE emphasise that a slightly more complex decoder is needed for reconstruction. While SIMMIM demonstrated that simple decoder as proposed by GMML is enough for pretraining

3. Due to resource limitation we did not conduct a comparative study and we understand there can be implementation differences, hyper parameter selection, training strategies and other factors which may have contributed to faster convergence of SIMMIM. Therefore, we just note the faster convergence of SIMMIM and do not assert this finding transformers without supervision. In fact SIMMIM while deploying simple decoder marginally outperformed MAE.

Another notable method in post art is BeIT [2]. BeIT uses external knowledge captured by an encoder trained without supervision, to group visual patches in order to define a visual vocabulary. This enables the use of cross entropy as a loss function, like in BERT [15]. However, unlike BERT the classes are coming from the external knowledge source, albeit trained without supervision. This can be considered as an expensive and extreme case of patch level distillation assisted by a supervised or unsupervised encoder, which is expensive. In addition, the approach will inevitably inherit issues of visual vocabulary (a fixed number of visual words), a quantisation issue, visual ambiguity when assigning to cluster centres etc. Both SIMMIM and MAE demonstrate that the GMML via a masked autoencoder outperforms BeIT, which is hindered by these limitations.

Two notable extensions of GMML are MC-SSL [3] and iBOT [4]. Both are generalisations of the notion of GMML to non-autoencoder based learning tasks and achieved remarkable performance. MC-SSL in particular is attempting to make a step from contextual learning towards semantic learning.

6 CONCLUSION

In this work we presented a self-supervised vision transformer, trained with unlabelled data to perform pre-text tasks. It is used as an autoencoder, exhibiting innovative architectural features comprising a light two-layer decoder, with a nonlinearity and transposed convolution to return the image representation back to the image space. The autoencoder enables the transformer to be trained using a Group Masked Machine Learning (GMML) strategy, which is instrumental in modelling contextual information present in all the concepts in the image. The GMML training involves corrupting each training image, and then attempting to reconstruct it from its visible parts. A reconstruction loss function is used to guide the learning process. GMML implicitly introduces a novel data augmentation technique. The key impact of the proposed GMML is that it makes it possible for transformers to train on small and medium size datasets. It is not only data efficient, but its outstanding information extraction ability enables it to outperform stateof-the-art supervised and self-supervised methods with large margins. The additional advantages include the simplicity and elegance of training, without the need to use large batches, momentum encoders, gradient stopping and other tricks to avoid solution collapse. GMML is currently the best mechanism to extract information from a given dataset and instil this information into transformer's weights. The source code will be made publicly available for the community to train on bigger corpora.

REFERENCES

- [1] S. Atito, M. Awais, and J. Kittler, "Sit: Self-supervised vision transformer," *arXiv preprint arXiv:2104.03602*, 2021.
- [2] H. Bao, L. Dong, and F. Wei, "Beit: Bert pre-training of image transformers," arXiv preprint arXiv:2106.08254, 2021.
- [3] S. Atito, M. Awais, A. Farooq, Z. Feng, and J. Kittler, "Mc-ssl0. 0: Towards multi-concept self-supervised learning," arXiv preprint arXiv:2111.15340, 2021.

- [4] J. Zhou, C. Wei, H. Wang, W. Shen, C. Xie, A. Yuille, and T. Kong, "ibot: Image bert pre-training with online tokenizer," arXiv preprint arXiv:2111.07832, 2021.
- [5] Z. Xie, Z. Zhang, Y. Cao, Y. Lin, J. Bao, Z. Yao, Q. Dai, and H. Hu, "Simmim: A simple framework for masked image modeling," arXiv preprint arXiv:2111.09886, 2021.
- [6] K. He, X. Chen, S. Xie, Y. Li, P. Dollár, and R. Girshick, "Masked autoencoders are scalable vision learners," arXiv preprint arXiv:2111.06377, 2021.
- [7] J. Deng, W. Dong, R. Socher, L.-J. Li, K. Li, and L. Fei-Fei, "Imagenet: A large-scale hierarchical image database," in 2009 IEEE conference on computer vision and pattern recognition. Ieee, 2009, pp. 248–255.
- [8] Y. Gong, C.-I. J. Lai, Y.-A. Chung, and J. Glass, "Ssast: Self-supervised audio spectrogram transformer," arXiv preprint arXiv:2110.09784, 2021.
- [9] L. Zhou, H. Liu, J. Bae, J. He, D. Samaras, and P. Prasanna, "Self pre-training with masked autoencoders for medical image analysis," arXiv preprint arXiv:2203.05573, 2022.
- [10] Z. Chen, D. Agarwal, K. Aggarwal, W. Safta, M. M. Balan, V. Sethuraman, and K. Brown, "Masked image modeling advances 3d medical image analysis," arXiv preprint arXiv:2204.11716, 2022.
- [11] Z. Tong, Y. Song, J. Wang, and L. Wang, "Videomae: Masked autoencoders are data-efficient learners for self-supervised video pre-training," arXiv preprint arXiv:2203.12602, 2022.
- [12] R. Bachmann, D. Mizrahi, A. Atanov, and A. Zamir, "Multimae: Multi-modal multi-task masked autoencoders," arXiv preprint arXiv:2204.01678, 2022.
- [13] A. Dosovitskiy, L. Beyer, A. Kolesnikov, D. Weissenborn, X. Zhai, T. Unterthiner, M. Dehghani, M. Minderer, G. Heigold, S. Gelly *et al.*, "An image is worth 16x16 words: Transformers for image recognition at scale," *arXiv preprint arXiv:2010.11929*, 2020.
- [14] A. Vaswani, N. Shazeer, N. Parmar, J. Uszkoreit, L. Jones, A. N. Gomez, L. Kaiser, and I. Polosukhin, "Attention is all you need," arXiv preprint arXiv:1706.03762, 2017.
- [15] J. Devlin, M.-W. Chang, K. Lee, and K. Toutanova, "Bert: Pretraining of deep bidirectional transformers for language understanding," arXiv preprint arXiv:1810.04805, 2018.
- [16] H. Touvron, M. Cord, M. Douze, F. Massa, A. Sablayrolles, and H. Jégou, "Training data-efficient image transformers & distillation through attention," arXiv preprint arXiv:2012.12877, 2020.
- [17] Z. Liu, Y. Lin, Y. Cao, H. Hu, Y. Wei, Z. Zhang, S. Lin, and B. Guo, "Swin transformer: Hierarchical vision transformer using shifted windows," in *Proceedings of the IEEE/CVF International Conference* on Computer Vision, 2021, pp. 10012–10022.
- [18] A. Farooq, M. Awais, S. Ahmed, and J. Kittler, "Global interaction modelling in vision transformer via super tokens," arXiv preprint arXiv:2111.13156, 2021.
- [19] T. Chen, S. Kornblith, M. Norouzi, and G. Hinton, "A simple framework for contrastive learning of visual representations," in *International conference on machine learning*. PMLR, 2020, pp. 1597– 1607.
- [20] X. Chen, S. Xie, and K. He, "An empirical study of training selfsupervised vision transformers," in *Proceedings of the IEEE/CVF International Conference on Computer Vision*, 2021, pp. 9640–9649.
- [21] J.-B. Grill, F. Strub, F. Altché, C. Tallec, P. H. Richemond, E. Buchatskaya, C. Doersch, B. A. Pires, Z. D. Guo, M. G. Azar et al., "Bootstrap your own latent: A new approach to self-supervised learning," arXiv preprint arXiv:2006.07733, 2020.
- [22] J. Zbontar, L. Jing, I. Misra, Y. LeCun, and S. Deny, "Barlow twins: Self-supervised learning via redundancy reduction," arXiv preprint arXiv:2103.03230, 2021.
- [23] G. H. Granlund, "Special issue on perception, action and learning," *Image Vis. Comput.*, vol. 27, no. 11, pp. 1639–1640, 2009.
- [24] A. Bardes, J. Ponce, and Y. LeCun, "Vicreg: Variance-invariancecovariance regularization for self-supervised learning," arXiv preprint arXiv:2105.04906, 2021.
- [25] M. Caron, I. Misra, J. Mairal, P. Goyal, P. Bojanowski, and A. Joulin, "Unsupervised learning of visual features by contrasting cluster assignments," arXiv preprint arXiv:2006.09882, 2020.
- [26] X. Chen and K. He, "Exploring simple siamese representation learning," in Proceedings of the IEEE/CVF Conference on Computer Vision and Pattern Recognition, 2021, pp. 15750–15758.
- [27] M. Caron, H. Touvron, I. Misra, H. Jégou, J. Mairal, P. Bojanowski, and A. Joulin, "Emerging properties in self-supervised vision transformers," in *Proceedings of the IEEE/CVF International Conference* on Computer Vision, 2021, pp. 9650–9660.

- [28] H. Zhao, O. Gallo, I. Frosio, and J. Kautz, "Loss functions for image restoration with neural networks," *IEEE Transactions on computational imaging*, vol. 3, no. 1, pp. 47–57, 2016.
- [29] Y. LeCun, L. Bottou, Y. Bengio, and P. Haffner, "Gradient-based learning applied to document recognition," *Proceedings of the IEEE*, vol. 86, no. 11, pp. 2278–2324, 1998.
- [30] M.-E. Nilsback and A. Zisserman, "Automated flower classification over a large number of classes," in 2008 Sixth Indian Conference on Computer Vision, Graphics & Image Processing. IEEE, 2008, pp. 722–729.
- [31] O. M. Parkhi, A. Vedaldi, A. Zisserman, and C. Jawahar, "Cats and dogs," in 2012 IEEE conference on computer vision and pattern recognition. IEEE, 2012, pp. 3498–3505.
- [32] C. Wah, S. Branson, P. Welinder, P. Perona, and S. Belongie, "The caltech-ucsd birds-200-2011 dataset," 2011.
- [33] S. Maji, E. Rahtu, J. Kannala, M. Blaschko, and A. Vedaldi, "Fine-grained visual classification of aircraft," arXiv preprint arXiv:1306.5151, 2013.
- [34] J. Krause, M. Stark, J. Deng, and L. Fei-Fei, "3d object representations for fine-grained categorization," in 4th International IEEE Workshop on 3D Representation and Recognition (3dRR-13), Sydney, Australia, 2013.
- [35] Y.-H. Cao, H. Yu, and J. Wu, "Training vision transformers with only 2040 images," arXiv preprint arXiv:2201.10728, 2022.
- [36] P. Khosla, P. Teterwak, C. Wang, A. Sarna, Y. Tian, P. Isola, A. Maschinot, C. Liu, and D. Krishnan, "Supervised contrastive learning," *Advances in Neural Information Processing Systems*, vol. 33, pp. 18661–18673, 2020.
 [37] K. He, H. Fan, Y. Wu, S. Xie, and R. Girshick, "Momentum contrast
- [37] K. He, H. Fan, Y. Wu, S. Xie, and R. Girshick, "Momentum contrast for unsupervised visual representation learning," in *Proceedings of the IEEE/CVF Conference on Computer Vision and Pattern Recognition*, 2020, pp. 9729–9738.
- [38] I. Loshchilov and F. Hutter, "Fixing weight decay regularization in adam," ArXiv, vol. abs/1711.05101, 2017.
- [39] —, "Sgdr: Stochastic gradient descent with warm restarts," arXiv preprint arXiv:1608.03983, 2016.
- [40] H. Zhang, M. Cisse, Y. N. Dauphin, and D. Lopez-Paz, "mixup: Beyond empirical risk minimization," arXiv preprint arXiv:1710.09412, 2017.
- [41] E. D. Cubuk, B. Zoph, D. Mane, V. Vasudevan, and Q. V. Le, "Autoaugment: Learning augmentation strategies from data," in Proceedings of the IEEE/CVF Conference on Computer Vision and Pattern Recognition, 2019, pp. 113–123.
- [42] M. Caron, P. Bojanowski, A. Joulin, and M. Douze, "Deep clustering for unsupervised learning of visual features," in *Proceedings of the European Conference on Computer Vision (ECCV)*, 2018, pp. 132–149.