Neural Shape Mating: Self-Supervised Object Assembly with Adversarial Shape Priors

Yun-Chun Chen^{1,2} Haoda Li^{1,2} Dylan Turpin^{1,2} Alec Jacobson^{1,4} Animesh Garg^{1,2,3} ¹University of Toronto ²Vector Institute ³NVIDIA ⁴Adobe Research, Toronto

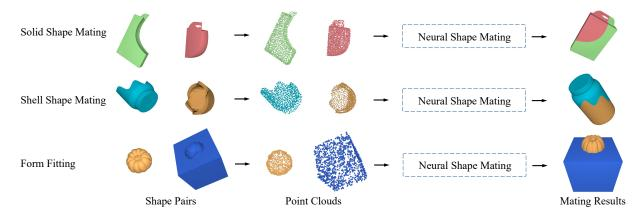


Figure 1. **Pairwise 3D geometric shape mating.** Neural Shape Mating (NSM) takes as input the point clouds of a pair of shapes and predicts the mating configuration as output. NSM learns to mate shapes together with self-supervision and does not require semantic information or target shapes as guidance at test time. Our method can be applied to various shape mating settings, including solid shape mating (*top row*), shell shape mating (*middle row*), and form fitting (*bottom row*).

Abstract

Learning to autonomously assemble shapes is a crucial skill for many robotic applications. While the majority of existing part assembly methods focus on correctly posing semantic parts to recreate a whole object, we interpret assembly more literally: as mating geometric parts together to achieve a snug fit. By focusing on shape alignment rather than semantic cues, we can achieve across-category generalization. In this paper, we introduce a novel task, pairwise 3D geometric shape mating, and propose Neural Shape Mating (NSM) to tackle this problem. Given the point clouds of two object parts of an unknown category, NSM learns to reason about the fit of the two parts and predict a pair of 3D poses that tightly mate them together. We couple the training of NSM with an implicit shape reconstruction task to make NSM more robust to imperfect point cloud observations. To train NSM, we present a self-supervised data collection pipeline that generates pairwise shape mating data with ground truth by randomly cutting an object mesh into two parts, resulting in a dataset that consists of 200K shape mating pairs from numerous object meshes with diverse cut types. We train NSM on the collected dataset and

compare it with several point cloud registration methods and one part assembly baseline. Extensive experimental results and ablation studies under various settings demonstrate the effectiveness of the proposed algorithm. Additional material is available at: https://neural-shape-mating.github.io/.

1. Introduction

The human-built world is filled with objects that are shaped to fit, snap, connect, or mate together. Reassembling a broken object and inserting a plug into a socket are both instances of shape mating. This kind of geometric mating has many practical applications and appears in domains ranging from computer graphics [29], 3D design [7, 18], robotics [9, 47, 54, 55], and biology [42].

There have been many attempts that learn shape-to-shape matching algorithms in application-specific domains: furniture assembly [16, 28, 30], object assembly [1, 31], and object packing [47]. Most of these assembly algorithms operate under the assumption that each shape corresponds to a recognizable semantic object part [16, 28, 30]. While these results are promising, they rely heavily on semantic information (e.g., part segmentation), target shapes [30] as guidance, and ground-truth part pose annotations [16, 30]. This reliance makes these methods application-specific, hard to scale, and difficult to generalize.

In this paper, we consider shape mating from a geometric perspective, without relying on semantic information or prespecified target shapes as guidance. Specifically, we study the *pairwise* 3D geometric shape mating task, where shape mating is done based solely on geometric cues. To achieve this, we propose Neural Shape Mating (NSM). As shown in Figure 1, given a pair of shapes in the form of point clouds with random initial poses, NSM predicts a plausible mating configuration for them by reasoning about geometric fits. The proposed task is challenging yet practical with applications in robotics such as object kitting [9] and form fitting [54] and in biology such as protein binding [42] (where the binding between proteins requires reasoning about the geometric fit between two proteins), and can also be seen as an integral subroutine in the broader problem of multi-part geometric assembly including applications in robotics [28] and AR/VR [43].

We formulate the proposed task as a pose prediction problem and develop a Transfomer-based network [45] that takes as input the point clouds of the two shapes, reasons about the fit by attending to asymmetric correlations between local geometric cues, and predicts respective poses that bring them together. In addition, we adopt an adversarial learning scheme that learns shape priors for evaluating the plausibility of the predicted shape mating configurations. To account for imperfect point cloud observations (e.g., noisy point clouds), we couple the training of NSM with an implicit shape reconstruction task [36, 41].

To train NSM, we present a self-supervised data collection pipeline that generates pairwise shape mating data with ground truth by randomly cutting an object mesh into two parts with different types of cuts. We collect object meshes from the Thingi10K [57], Google Scanned Objects [14], and ShapeNet [6] datasets and apply our data generation algorithm to each object mesh. The resulting geometric shape mating dataset covers a diverse set of cut types applied to numerous object instances of 11 categories, combining a total of 200K shape pairs suitable for studying the proposed task. We train NSM on the collected dataset in a self-supervised fashion and compare our method with several point cloud registration algorithms and one part assembly baseline approach. Extensive experimental results and ablation studies under various settings demonstrate the effectiveness of the proposed algorithm.

Summary of contributions:

- 1. We introduce a novel task of pairwise geometric shape mating and propose Neural Shape Mating that predicts mating configurations based on geometric cues.
- 2. We collect a large-scale geometric shape mating dataset for studying the proposed task.

- 3. We compare NSM with several point cloud registration methods and one part assembly baseline approach.
- 4. Experimental results and analysis support our design choices and demonstrate the robustness of NSM when presented with realistically noisy observations.

2. Related Work

3D shape assembly. A distinct, but related, line of work investigates generative models that learn to represent objects as concatenations of simple 3D shapes. [44] trains per-class models that generate objects by assembling volumetric primitives (cuboids). [24] trains a single model that can generate cuboid primitives across all classes. [22] models objects with ShapeAssembly programs, learned by a variational autoencoder (VAE) [26], which can be executed to generate 3D shapes as concatenations of cuboids. These methods provide powerful abstractions and reveal correspondences between objects by abstracting away details of local geometry. In contrast, we consider the problem of discovering plausible fits between shapes with complex geometry that do not correspond to any semantic part or natural object decomposition. The validity of a fit relies on the alignment of detailed local geometric features, which provide cues for shape mating.

The task that comes closest to our own is part assembly [15, 16, 21, 30, 51, 52], which aims at making a complete object from a set of parts. [30] learns to predict translations and rotations for part point clouds to assemble a target object specified by an image. [15, 16] frame the part assembly task as graph learning and learn to assemble parts into complete objects by iterative message passing. These methods use the PartNet [35] dataset, and thus the parts to assemble are always a reasonable semantic decomposition of the target object. Shape is important in part assembly, but cues can also be taken from part semantics directly, bypassing the geometric cues. In contrast, we consider the problem of learning to fit together pieces with no particular semantics and without a provided target.

Pose estimation. Existing pose estimation methods predict poses for known objects by aligning a provided model with an observation [4, 56]. Learning-based approaches predict poses for novel objects as bounding box corners [27] or semantic keypoints [46, 53] or mappings to a normalized coordinate space [48]. Rather than independently estimating the current pose of a single observed object, our method leverages cross-shape information to predict a new pose for each observed shape that assembles them into a whole object.

Learning shape priors. Our model includes an adversarial prior implemented by a discriminator that learns to distinguish between ground-truth assembled shape pairs and the predicted ones. Conditional generative adversarial networks [13, 34] have achieved impressive results on image generation tasks even when the paired ground truth is unavailable, as in unpaired image-to-image translation [59], or when the ground truth is available but multiple plausible outputs exist, as in MUNIT [17]. Even when the ground truth is available and a unimodal correct output exists, adversarial losses lead to enhanced detail and more realistic outputs, e.g., for super-resolution [32]. In our problem, we learn shape priors with an adversarial loss that encourages our model to generate plausible shape mating configurations.

Implicit shape reconstruction. A core problem in computer vision is reconstructing 3D shapes from 2D observations. Rather than representing the reconstructed shapes as finite sets of points, voxels, or meshes, a recent line of work aims to represent them as implicit functions parameterized by neural networks. These encode shapes by their signed distance functions (SDFs) [36, 41] or the indicator functions [33], which are continuous, differentiable, and can be queried at arbitrary resolution. DeepSDF [36] learns SDFs for many shape classes with a feedforward neural network. Further work [10, 11] adds an additional structure to improve reconstruction accuracy and memory efficiency. We follow a similar approach to [20, 23, 60], which take inspiration from implicit reconstruction to improve performance on a pose prediction task. Specifically, as in [20, 60], we include implicit shape reconstruction as an auxiliary task and show, through ablation, that this improves performance on our main shape mating task, suggesting significant synergies between shape mating and shape reconstruction.

Point cloud registration. If we had access to additional information, our problem would reduce to point cloud registration [4, 5, 58]. Specifically, if we had a segmentation of the interface of each piece (the subset of its surface that contacts the other piece in the assembled pose), computing the assembled pose would reduce to aligning the paired interfaces. If we were given correspondences between these interfaces, alignment would become a well-characterized optimization problem solvable with Procrustes. Without correspondences, we would be left with a registration problem. Feature-free methods such as Iterative Closest Point (ICP) [4] approximate correspondences simply as pairs of closest points. Sparse ICP [5] improves robustness to noise by distinguishing between inliers and outliers. Learningbased methods seek to approximate correspondences in a learned feature space [8, 12, 49]. Unlike registration methods which aim to align two point clouds with (partial) overlap, our method is designed to predict paired poses that bring two *disjoint* shapes together to form a single whole object.

3. Pairwise 3D Geometric Shape Mating

We formulate the pairwise 3D geometric shape mating task as a pose prediction problem. In this task, we assume we are given the point clouds P_A and P_B of the two shapes

 S_A and S_B , where $P_A = \{p_i^A\}_{i=1}^N$, $p_i^A \in \mathbb{R}^3$ is a point in P_A , $P_B = \{p_j^B\}_{j=1}^M$, $p_j^B \in \mathbb{R}^3$ is a point in P_B , and N and M denote the number of points in point clouds P_A and P_B , respectively. Shape S_A and shape S_B are the two parts of a whole object S. We aim to learn a model that takes as input the two point clouds P_A and P_B and predicts a canonical SE(3) pose $\{(R_k, T_k) \mid R_k \in \mathbb{R}^{3\times3}, T_k \in \mathbb{R}^3\}$ for each point cloud P_k , where R_k denotes the rotation matrix, T_k is the translation vector, and $k \in \{A, B\}$.¹ The predicted SE(3) poses will then be applied to transform the pose of each respective input point clouds $\bigcup_{k \in \{A, B\}} R_k P_k + T_k$ forms the shape mating result.

4. Method: Neural Shape Mating

We describe Neural Shape Mating and the loss functions used to train our model in this section.

4.1. Algorithmic overview

Given two point clouds P_A and P_B , our goal is to learn a model that predicts an SE(3) pose for each input point cloud. We propose Neural Shape Mating, which comprises four components: 1) a point cloud encoder, 2) a pose estimation network, 3) an adversarial shape prior module, and 4) an implicit shape reconstruction network.

As shown in Figure 2, we first apply the point cloud encoder E to point clouds P_A and P_B to extract point features $f_A = E(P_A) = \{f_i^A\}_{i=1}^N$ and $f_B = E(P_B) = \{f_j^B\}_{j=1}^M$, respectively, where $f_i^A \in \mathbb{R}^d$ and $f_i^B \in \mathbb{R}^d$. Next, the point features f_A and f_B are passed to the pose estimation network to reason about the fit between the two point clouds P_A and P_B and predict SE(3) poses $\{R_k, T_k\}$ for $k \in \{A, B\}$ for them. The point features f_A and f_B are also passed to the SDF network F for learning implicit shape reconstruction. The predicted SE(3) poses are then applied to transform the pose of the respective input point clouds. The union of the two pose-transformed point clouds forms the shape mating result P_{pred} . To learn plausible shape mating configurations, we have a discriminator that takes as input the predicted mating configuration P_{pred} and the ground truth P_{GT} and distinguishes whether the mating configurations look visually realistic or not.

Point cloud encoder. There are several point cloud models such as PointNet [39], PointNet++ [40], and DGCNN [50] that are applicable for learning point features. In this work, we follow DCP [49] and adopt DGCNN as our point cloud encoder E. The dimension d of the point features f_i^A and f_j^B is 1,024 (i.e., $f_i^A \in \mathbb{R}^{1024}$ and $f_j^B \in \mathbb{R}^{1024}$). We refer the reader to [50] for more details of DGCNN.

¹We follow recent methods [16, 30] and perform canonical pose estimation to ensure that the model is symmetric.

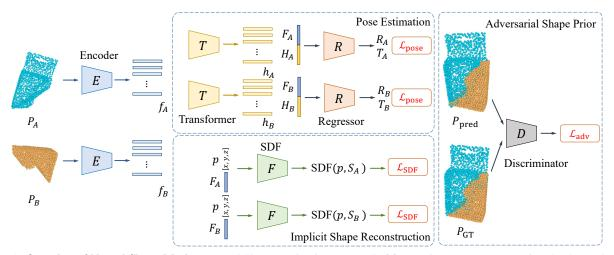


Figure 2. Overview of Neural Shape Mating. Neural Shape Mating is composed of four main components: a point cloud encoder E, a pose estimation module that consists of a Transformer network T and a regressor network R, an implicit shape reconstruction module that learns signed distance functions (SDFs), and a discriminator D for learning shape priors.

Rotation representation. We follow prior work [30] and use quaternion to represent rotations.

4.2. Pose estimation for shape assembly

To achieve shape mating, we predict an SE(3) pose for each input point cloud. Unlike existing object pose estimation methods [46, 53] that independently predict a pose for each object, our task requires reasoning about the fit between the two input point clouds for pose prediction. To achieve this, we have a feature correlation module T that captures cross-shape information for providing geometric cues and a regressor R for predicting poses.

We adopt a Transformer network [45] as our feature correlation module T, as it allows the model to learn asymmetric cross-shape information. Given the point features $f_A = \{f_i^A\}_{i=1}^N$ and $f_B = \{f_j^B\}_{j=1}^M$ as input, the feature correlation module T computes pairwise feature correlation between each point feature $f_i^A \in f_A$ and each point feature $f_j^B \in f_B$ to obtain feature $h_A = \{h_i^A\}_{i=1}^N$ for point cloud P_A and feature $h_B = \{h_j^B\}_{j=1}^M$ for point cloud P_B , where $h_i^A \in \mathbb{R}^d$ and $h_j^B \in \mathbb{R}^d$. The details of the Transformer network are provided in Appendix B.

To predict SE(3) poses, we aggregate all features h_i^A in h_A to obtain the feature $H_A \in \mathbb{R}^d$ and all features h_j^B in h_B to obtain the feature $H_B \in \mathbb{R}^d$. Similarly, we aggregate all point features f_i^A in f_A to obtain the feature $F_A \in \mathbb{R}^d$ and all point features f_j^B in f_B to obtain the feature $F_B \in \mathbb{R}^d$. We use max pooling for feature aggregation as in PointNet [39]. The features F_A and H_A are concatenated (resulting in a feature of dimension 2d) and passed to the regressor R to predict a unit quaternion q_A (which can be converted to a rotation matrix R_A) and a translation vector T_A . The prediction of q_B (or R_B) and T_B can be similarly derived.²

To guide the learning of the pose estimation network, we have a pose prediction loss \mathcal{L}_{pose} , which is defined as

$$\mathcal{L}_{\text{pose}} = \sum_{k \in \{A, B\}} \| R_k^\top R_k^{\text{GT}} - I \| + \| T_k - T_k^{\text{GT}} \|, \quad (1)$$

where R_k^{GT} and T_k^{GT} denote the ground-truth rotation and translation, respectively, and I is the identity matrix.

4.3. Adversarial learning of shape priors

To encourage NSM to predict plausible shape mating results, we propose to learn global shape priors to further constrain the prediction space. We exploit the idea that when the two point clouds are mated together using the predicted poses, the mating configuration should look visually realistic like an object. We cast this as an adversarial learning problem and introduce a discriminator Dthat takes as input the predicted mating result $P_{\text{pred}} = \bigcup_{k \in \{A,B\}} R_k P_k + T_k$ and the ground-truth mating configuration $P_{\text{GT}} = \bigcup_{k \in \{A,B\}} R_k^{\text{GT}} P_k + T_k^{\text{GT}}$ and distinguishes whether the input mating configurations look visually realistic like an object or not.

To achieve this, we have a loss \mathcal{L}_G for training the generator (i.e., the point cloud encoder and the pose prediction network), which is defined as

$$\mathcal{L}_{G} = \mathbb{E} \left[\| D(P_{\text{pred}}) - 1 \| \right], \tag{2}$$

and an adversarial loss \mathcal{L}_{adv} for training the discriminator D, which is defined as

$$\mathcal{L}_{adv} = \mathbb{E}\left[\|D(P_{pred})\|\right] + \mathbb{E}\left[\|D(P_{GT}) - 1\|\right].$$
 (3)

Having this adversarial training scheme allows NSM to pre-

 $||q_k||_2 = 1 \text{ for } k \in \{A, B\}.$

²We normalize the predicted quaternion q_k by its length so that

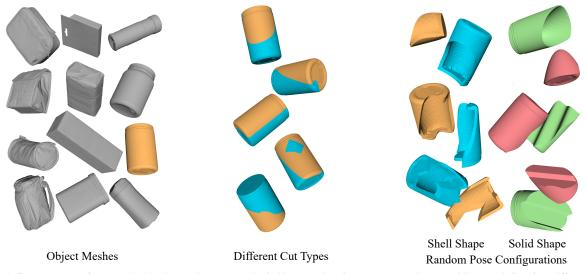


Figure 3. **Dataset overview.** (*Left*) Our dataset is composed of object meshes from 11 categories. (*Middle*) We define five different types of cut functions. Each object mesh can then be cut with many different ways using varying parametric cut functions. (*Right*) Each pair of parts can be randomized with an initial SE(3) pose. In our dataset, we also generate solid and shell variations of each shape when cutting a mesh to create different mating interfaces for the same problem instance.

dict poses that result in plausible mating results. The details of adversarial learning are provided in Appendix C.

4.4. Implicit shape reconstruction

Since the same object can be described by different point clouds, we couple the training of NSM with an implicit shape reconstruction task to account for the noise in point cloud sampling. This is motivated by recent advances in implicit shape modeling [33, 37], where learning SDFs allows the model to learn more robust shape representations. Specifically, we have an SDF network F that takes as input the aggregated features F_A and F_B , respectively, and a point $p \in \mathbb{R}^3$, and predicts the signed distances between point p and shape S_A .

To train the SDF network, we have an SDF regression loss \mathcal{L}_{SDF} , which is defined as

$$\mathcal{L}_{\text{SDF}} = \sum_{k \in \{A, B\}} \|\text{SDF}(p, S_k) - \text{SDF}_{\text{GT}}(p, S_k)\|, \quad (4)$$

where $\text{SDF}(p, S_k)$ and $\text{SDF}_{\text{GT}}(p, S_k)$ denote the predicted and the ground-truth signed distances between the point pand the shape S_k , respectively.

5. The Geometric Shape Mating Dataset

To train NSM, we present a self-supervised method that generates pairwise geometric shape mating data with ground truth by randomly cutting an object mesh into two parts.

Mesh cutting. We normalize each object mesh by the longest bounding box length such that the object mesh has a maximum bounding box length of 1 and the aspect ra-

tio remains the same. To cut the object, we use the mesh boolean functions provided by libig1 [19]. We construct a heightfield that will be used to intersect the object mesh for mesh cutting. The heightfield can be parameterized by different functions. In our work, we define five different types of functions, including a planar function, a sine function, a parabolic function, a square function, and a pulse function (see Appendix D for more details). Each of these functions will result in a type of cut. We generate two types of shapes when performing cutting: the solid shape and the shell shape. To generate solid shape data, we use the heightfield to intersect with each object mesh. To generate shell shape data, we first construct an offset surface at the -0.05 level set of an object. We then compute the difference between the original object mesh and the generated offset surface and use the heightfield to intersect with it. We set the cut-off ratio to be no less than 25% (each object part mesh has a volume of at least 25% of the uncut mesh). Figure 3 presents example data generated by applying different types of cuts. More visual examples are provided in Appendix E.

Point cloud sampling. We uniformly sample 1,024 points on each object part mesh (i.e., N = 1,024 and M = 1,024).

Signed distance ground truth. We use the Fast Winding Numbers method [3] for computing ground-truth signed distances. For each part mesh, we sample 40,000 points that are close to the mesh surface.

Pose transformation. Each point cloud is zero-centered. During training, we sample two rotation matrices on the fly and apply them to transform the pose of the two input point clouds, respectively.

Table 1. Experimental results of geometric shape mating. R and T denote rotation and translation, respectively. Lower is better on all metrics. It is worth noting that many methods can get reasonably close in position, but be completely off in orientation as demonstrated by the RMSE error in rotation. NSM outperforms the best baseline in predicting the correct orientation by up to $4 \times$ in MAE.

Method	Shape Matching Type	MSE(R)	RMSE (R)	MAE(R)	MSE(T)	$\operatorname{RMSE}\left(T\right)$	MAE(T)
Solid Shape Mating					$(\times 10^{-3})$	$(\times 10^{-3})$	$(\times 10^{-3})$
ICP (point-to-point) [4] ICP (point-to-plane) [4] Sparse ICP (point-to-point) [5] Sparse ICP (point-to-plane) [5]	Local	9108.79 6748.62 4751.34 3267.27	$95.44 \\ 82.15 \\ 68.93 \\ 57.16$	$\begin{array}{c} 83.31 \\ 74.31 \\ 65.44 \\ 53.27 \end{array}$	$211.76 \\ 82.15 \\ 33.89 \\ 39.30$	$\begin{array}{c} 460.18 \\ 286.61 \\ 184.09 \\ 198.23 \end{array}$	$381.03 \\ 203.17 \\ 152.63 \\ 178.35$
DCP [49] GNN Assembly [30] Neural Shape Mating (NSM)	Global	$3400.06 \\ 1087.68 \\ 94.67$	$58.31 \\ 32.98 \\ 9.73$	$56.17 \\ 30.42 \\ 7.61$	$55.26 \\ 19.23 \\ 15.48$	$235.08 \\ 138.67 \\ 124.40$	$227.41 \\ 125.08 \\ 110.44$
Shell Shape Mating							
ICP (point-to-point) [4] ICP (point-to-plane) [4] Sparse ICP (point-to-point) [5] Sparse ICP (point-to-plane) [5]	Local	8725.43 6696.15 5099.39 3517.68	93.41 81.83 71.41 59.31	89.07 79.63 69.93 56.62	608.81 463.88 395.74 327.91	780.26 681.09 629.08 572.63	747.32 658.13 601.44 556.74
DCP [49] GNN Assembly [30] Neural Shape Mating (NSM)	Global	$3861.38 \\ 1662.19 \\ 290.02$	$62.14 \\ 40.77 \\ 17.03$	59.03 38.49 14.52	$336.53 \\ 113.69 \\ 107.60$	580.11 337.18 328.03	653.02 320.01 301.19



Figure 4. **Visual results of pairwise geometric shape mating.** NSM predicts poses to accurately mate the two shapes together to make a bag. ICP, Sparse ICP and DCP methods estimate a pose for the yellow point cloud that aligns with the blue one. Both GNN Assembly and NSM (our method) predict poses for both the yellow and the blue point clouds.

Statistics. We use 11 shape categories: bag, bowl, box, hat, jar, mug, plate, shoe, sofa, table, and toy in initial dataset version due to computational reasons. We note that the proposed procedural data generation can be extended naively to other shape categories. The object meshes are collected from the Thingi10K [57], Google Scanned Objects [14], and ShapeNet [6] datasets. The dataset statistics are provided in Appendix D.

6. Experiments

We perform evaluations and analysis of NSM to answer the following questions:

- 1. How well does NSM perform when compared to point cloud registration methods and graph network-based assembly baseline approaches?
- 2. Can NSM generalize to unseen object categories and unseen cut types?
- 3. How does NSM perform when presented with more realistic, noisy point clouds?
- 4. How much do the adversarial, reconstruction and pose losses contribute to final performance?

6.1. Experimental setup

Evaluation metrics. We follow the evaluation scheme from DCP [49]. We compute the mean squared error (MSE),

root mean squared error (RMSE), and mean absolute error (MAE) between the predicted rotation and translation values and the ground truth values. The unit of rotation is degree.

Baselines. We compare our model with several point cloud registration methods: ICP [4], Sparse ICP [5] and DCP [49] as well as a graph-based part assembly approach adapted from [30], denoted as GNN Assembly. The three registration methods are all correspondence-based. That is, they approximate correspondences between point clouds and then find poses that minimize an energy based on those correspondences. ICP estimates correspondences as closest points and proceeds to iterate between updating poses (from the latest correspondences) and updating correspondences (from the latest poses). Since ICP weighs all correspondences equally, it can be thrown off by a few bad points. Sparse ICP improves robustness to noise by downweighting outliers. We include two variants of ICP and Sparse ICP, one computing distances point-to-point and the other point-to-plane (using ground-truth normals). DCP is a learning-based method, which learns to compute correspondences from which a final pose is generated with SVD. GNN Assembly is another learning-based method, but predicts rotations and translations with a message passing algorithm without correspondences (see Section 2 for more details). In each experiment, DCP, GNN Assembly, and NSM (our method) are all trained Table 2. Experimental results of model generalization. (a) Results of unseen category geometric shape mating. The test set contains shape pairs from the box and bag category. The training set contains shape pairs from the remaining 9 categories. (b) Results of unseen cut type geometric shape mating. The training set contains the planar, sine, square and pulse cut types. The test set contains the parabolic cut type. Results reported are in the solid shape mating setting.

	Method	MSE(R)	RMSE (R)	MAE(R)	MSE(T)	$\operatorname{RMSE}\left(T\right)$	MAE(T)
	Solid Shape Mating				$(\times 10^{-3})$	$(\times 10^{-3})$	$(\times 10^{-3})$
-	DCP [49]	6567.48	81.04	78.92	108.67	329.65	305.44
	GNN Assembly [30]	2413.76	49.13	46.52	55.30	235.16	214.96
	Neural Shape Mating (NSM)	266.34	16.32	13.74	55.22	234.98	212.57
		(b) Unsee	n cut type geor	metric shape	mating.		
	Method	MSE(R)	RMSE (R)	MAE(R)	MSE(T)	$\operatorname{RMSE}\left(T\right)$	$\mathrm{MAE}\left(T\right)$
	Solid Shape Mating				$(\times 10^{-3})$	$(\times 10^{-3})$	$(\times 10^{-3})$
	DCP [49]	5905.92	76.85	74.02	88.90	298.16	274.32
	GNN Assembly [30]	2143.69	46.30	43.91	58.33	241.51	220.49
	Neural Shape Mating (NSM)	251.54	15.86	13.46	53.34	230.96	207.58
** - Ty					C		
Input	Ground Truth	ICP	Sparse	ICP	DCP	GNN	Assembly
mpar	Ground Truth	101	opuise		DCI	0111	. 1350 mory

(a) Unseen category geometric shape mating.

Figure 5. Visual results of noisy point cloud pairwise geometric shape mating. The two part meshes are obtained by applying a planar cut to a nut mesh. Gaussian noise with mean 0.0 and standard deviation 0.05 is added to each point. When noisy point clouds are presented, our method is still able to predict plausible mating configurations.

on the same training data.

Implementation details. We implement NSM using Py-Torch [38]. We use the ADAM [25] optimizer for training. The learning rate is set to 1×10^{-3} with a learning rate decay of 1×10^{-6} . We train NSM for 5,000 epochs using four NVIDIA P100 GPUs with 12GB memory each. The network details are provided in Appendix A. We use the Open3D implementation for ICP. The implementations of Sparse ICP³ and DCP⁴ are from their official GitHub repositories. We use the codebase from [30] for GNN Assembly and remove the part segmentation network branch.⁵

6.2. Performance evaluation and comparisons

6.2.1 Comparison to existing approaches

We compare the performance of our method with existing approaches on pairwise 3D geometric shape mating. In this evaluation, we use 80% of the shape pairs for training, 10% for validation and the remaining 10% for testing (metrics are reported on this holdout set). Table 1 presents results for both solid and shell shape mating settings. Figure 4 presents a visual comparison between methods. Figure 8 presents more visual comparisons.

Quantiatively, results in both settings follow a similar pattern. NSM achieves the best rotation MSE by an order of magnitude. For translation prediction, NSM and GNN Assembly both achieve strong results.

Point cloud registration methods. NSM outperforms registration methods by a large margin in rotation prediction. This may be surprising as shape mating and point cloud registration are similar problems. In fact, shape mating reduces to point cloud alignment given an interface segmentation. Despite this, these results suggest that existing point cloud registration methods are insufficient for the shape mating task. In our qualitative results, we can see registration methods often attempt to overlay pieces rather than mating them together and this matches our hypothesis that the inferior performance of registration methods is due to their correspondence assumptions. In point cloud registration, it is assumed that the inputs correspond usually to a rigid transformation and some observation noise. Even with outlier handling, they are unable to leave the non-interface portion of the surface out of correspondence in order to precisely align the interface portions. More surprisingly, this may be true even for learning-based methods like DCP, where the interpolation of correspondences may force consideration of non-interface points. These results highlight that shape mating is a distinct problem from registration, requiring more specialized method design.

³Sparse ICP: https://github.com/OpenGP/sparseicp.

⁴DCP: https://github.com/WangYueFt/dcp.

⁵GNN Assembly: https://github.com/AntheaLi/3DPartAssembly.

Method	MSE(R)	RMSE (R)	MAE (R)	MSE(T)	RMSE(T)	MAE(T)				
Solid Shape Mating			·		$(\times 10^{-3})$					
$\begin{array}{c} \text{NSM} \\ \text{NSM w/o } \mathcal{L}_{adv} \text{ and } \mathcal{L}_{G} \\ \text{NSM w/o } \mathcal{L}_{SDF} \\ \text{NSM w/o } \mathcal{L}_{pose} \end{array}$	$94.67 \\ 324.36 \\ 185.78 \\ 7826.94$	9.73 18.01 13.63 88.47	$7.61 \\ 15.04 \\ 11.42 \\ 85.09$	$15.48 \\ 22.76 \\ 20.18 \\ 710.75$	$124.40 \\ 150.87 \\ 142.06 \\ 843.06$	$110.44 \\135.41 \\128.90 \\776.43$				
Shell Shape Mating										
$\begin{array}{c} \text{NSM} \\ \text{NSM w/o } \mathcal{L}_{adv} \text{ and } \mathcal{L}_{G} \\ \text{NSM w/o } \mathcal{L}_{SDF} \\ \text{NSM w/o } \mathcal{L}_{pose} \end{array}$	$\begin{array}{c} 290.02 \\ 446.90 \\ 418.61 \\ 9374.11 \end{array}$	$17.03 \\ 21.14 \\ 20.46 \\ 96.82$	$14.52 \\18.63 \\17.44 \\93.02$	107.60 133.83 111.74 593.90	328.03 365.83 334.27 770.65	$301.19 \\ 341.07 \\ 311.07 \\ 689.44$				

Table 3. Ablation study on Neural Shape Mating model design choices. Testing performance with each loss removed. The training and test sets remain the same as in the main experiment (as presented in Table 1).

Part assembly. NSM outperforms GNN Assembly on rotation prediction and performs similarly on translation prediction. The GNN Assembly architecture is designed for the part assembly task where semantic cues are available and fine-grained geometric details are not as important for alignment. We hypothesize that our adversarial loss for learning shape priors and the Transformer architecture for capturing cross-shape information are better suited to the *geometric* shape mating task which relies on these details.

These results support our conviction that the proposed task is distinct from point cloud registration and part assembly, and that progress will require further investigation into the *geometric* shape mating problem specifically.

6.2.2 Generalization to unseen categories and cut types

Unseen category evaluations. To test the generalization across categories, we test on the box and bag categories and train on the remaining 9 categories. Table 2a presents the results of the solid shape mating setting. Notably, NSM is category agnostic and relies mainly on aligning surface geometry details rather than class-specific semantic cues. We expect strong generalization. Compared to in-category testing, while the performance degrades slightly, NSM still performs favorably against existing methods.

Unseen cut type evaluations. To test the generalization across different cut types, we test on the parabolic cuts and train on the remaining 4 cut types. Table 2b presents the results of the solid shape mating setting. As with unseen cut types, the performance degrades for all methods, while NSM still achieves the best results.

6.2.3 Evaluation on noisy point clouds

Real-world point cloud data, e.g., captured by depth cameras, contains measurement error that the point clouds in our training set do not. For our framework to be applicable to real-world problems, it must be robust to noise in the point cloud observations. To test robustness to noise, we train and test each model on a noise-augmented version of our dataset. Gaussian noise with mean 0.0 and standard deviation 0.05 is added to each point. As can be seen in Figure 5, while the performance of all methods, including ours, does decline, NSM is still able to predict reasonable mating poses. The performance of correspondence-based methods (ICP, Sparse ICP, and even learning-based DCP) all show large drops in performance.

6.2.4 Ablation study: Contribution of loss functions

To evaluate our design choices, we conduct an ablation study by removing one loss function at a time. Table 3 presents the results of both solid and shell shape mating settings. The training and test sets remain the same as in the main experiment (as presented in Table 1). Performance declines significantly without adversarial learning (i.e., without \mathcal{L}_{adv} and \mathcal{L}_{G}), confirming our hypothesis that adversarial learning can serve as a pose refinement or regularizer and improve predictions even when ground truth is available. Performance also declines without learning implicit shape reconstruction (i.e., without \mathcal{L}_{SDF}), suggesting that there are useful synergies between shape mating and geometry reconstruction. Without the pose loss \mathcal{L}_{pose} , the model does not learn shape mating at all, which suggests adversarial training with implicit shape reconstruction alone is not sufficient.

7. Conclusions

This paper introduces a new problem with broad applications, an insightful procedural data generation method, and an algorithmic architecture designed for the proposed task. The self-supervised data generation pipeline allows NSM to learn shape mating without ground truth. Since NSM learns to align geometric features rather than semantic ones, it is able to generalize across categories and across surface cut types. Experimental results show that NSM predicts plausible mating configurations and outperforms all competing methods. An ablation study suggests that the novel adversarial training scheme significantly improves performance (even though ground truth is available) and the performance benefits of an auxiliary implicit shape reconstruction task suggest synergies between shape reconstruction and shape mating. We hope that this paper can convincingly establish geometric shape mating as a meaningful task, distinct from semantic part assembly. Pairwise geometric shape mating is a core task to solve multi-step reasoning required for assembling parts to form an object. Natural extensions of NSM would go beyond pairwise shape mating to consider the problem of mating multiple parts.

Acknowledgments. We thank Ziyi Wu, Yuliang Zou, Shih-Yang Su and Tsun-Yi Yang for providing feedback to early draft. Alec Jacobson is supported by Canada Research Chairs Program and gifts by Adobe Systems. Animesh Garg is supported by CIFAR AI Chair, NSERC Discovery Award, University of Toronto XSeed award, and gifts from LG.

Appendix

A. Neural Shape Mating Model Details

Point cloud encoder. We follow DCP [49] and adopt DGCNN [50] as our point cloud encoder E. The point cloud encoder E consists of one k nearest neighbor layer and five convolution layers. In our work, k is set to 20 as in DCP [49]. The numbers of channels for each convolution layer are 64, 64, 128, 256, and 1, 024. Each convolution layer is followed by a batch normalization layer and a LeakyReLU activation function with a negative solpe of 0.2.

Transformer network. The Transformer network consists of an encoder and a decoder. Both the encoder and the decoder consist of one attention module, respectively. Each attention module is composed of three fully connected layers Q, K and V for encoding the input feature to the query q, the key k, and the value v, respectively. Each fully connected layer has an output size of 1,024 and is followed by a ReLU activation and a layer normalization layer [2].

Regressor. Our regressor consists of one fully connected layer shared between the quaternion (rotation) prediction head and the translation prediction head, and two fully connected layers, one for predicting quaternion and the other for predicting translation. The shared fully connected layer has an output size of 256 and is followed by a batch normalization layer and a LeakyReLU activation function with a negative slope of 0.2. The fully connected layer in the quaternion prediction head has an output size of 3. We apply an L2 normalization to the output of the quaternion prediction head. The fully connected layer in the translation prediction head has an output size of 3.

Discriminator. Our discriminator D contains a DGCNN [50] network (the same as that in the point cloud encoder E) and a fully connected layer. The fully connected layer has an output size of 1 and is followed by a sigmoid activation function. We first pass the predicted mating configuration P_{pred} and the ground-truth mating configuration P_{GT} to the DGCNN network to encode point features, respectively. We then apply a max pooling

layer to aggregate the point features of P_{pred} to derive the shape feature F_{pred} . The shape feature F_{GT} for P_{GT} can be similarly derived. Next, the fully connected layer takes as input the shape features and predicts whether the input shape features look visually realistic like an object or not.

SDF network. We follow DeepSDF [37] and use eight fully connected layers for our SDF network. The first seven fully connected layers have an output size of 256 and are all followed by a batch normalization layer and a ReLU activation function. The last fully connected layer has an output size of 1. Same as DeepSDF [37], we also use a skip connection that bypasses the input to the fifth layer. The bypassed feature and the output of the fourth layer are concatenated and then become the input to the fifth layer.

B. Details of Transformer

Since our task requires reasoning about the fit between the two input point clouds for pose estimation, we adopt a Transformer network [45] as our feature correlation module, as it allows our model to learn asymmetric cross-shape information. Figure 6 and Figure 7 present the overview of the Transformer network and the attention module, respectively.

Given the point feature $f_A = \{f_A^A\}_{i=1}^N$ of point cloud P_A and the point feature $f_B = \{f_j^B\}_{j=1}^M$ of point cloud P_B as input, we first encode intra-shape information for each point cloud by passing the point features f_A and f_B to the encoder in the Transformer network, respectively. Specifically, we first compute the query q_A , the key k_A , and the value v_A for point cloud P_A by

$$q_A = Q_E(f_A),\tag{5}$$

$$k_A = K_E(f_A)$$
, and (6)

$$v_A = V_E(f_A),\tag{7}$$

where Q_E , K_E and V_E denote the fully connected layers in the attention module of the encoder in the Transformer network for computing the query, the key, and the value, respectively. The query q_B , the key k_B , and the value v_B for point cloud P_B can be similarly derived.

Then, to encode intra-shape information, we compute the feature s_A for point cloud P_A by

$$s_A = \operatorname{Attention}(q_A, k_A, v_A) = \operatorname{softmax}(\frac{q_A k_A^{\top}}{\sqrt{d}})v_A, \quad (8)$$

where d is the dimension of the point features f_i^A and f_j^B (which is 1,024 in this work). Similarly, the feature s_B for point cloud P_B can be computed by $s_B = \text{Attention}(q_B, k_B, v_B)$.

The attention module in the encoder of the Transformer network allows the model to capture intra-shape information, which is encoded in the feature s_A for point cloud P_A and

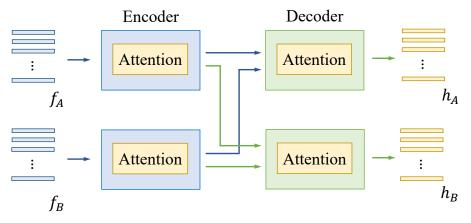


Figure 6. Overview of Transformer. The Transformer network consists of an encoder and a decoder.

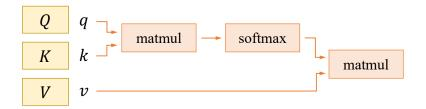


Figure 7. Overview of the attention module. The attention module consists of three fully connected layers Q, K and V for encoding the input to the quert q, the key k, and the value v, respectively.

in the feature s_B for point cloud P_B .

Next, we have a decoder in the Transformer network that takes as input features s_A and s_B and outputs features h_A and h_B for point clouds P_A and P_B , which encode cross-shape information for pose estimation, respectively. Specifically, we first compute the query q_{s_A} , the key k_{s_A} , and the value v_{s_A} for point cloud P_A by

$$q_{s_A} = Q_D(s_A), \tag{9}$$

$$k_{s_A} = K_D(s_A), \text{ and} \tag{10}$$

$$v_{s_A} = V_D(s_A),\tag{11}$$

where Q_D , K_D and V_D denote the fully connected layers in the attention module of the decoder in the Transformer network for computing the query, the key, and the value, respectively. The query q_{s_B} , the key k_{s_B} , and the value v_{s_B} for point cloud P_B can be similarly derived.

To encode cross-shape information, we compute the feature h_A for point cloud P_A by

$$h_A = \text{Attention}(q_{s_A}, k_{s_B}, v_{s_B}) = \text{softmax}(\frac{q_{s_A} k_{s_B}^{\top}}{\sqrt{d}}) v_{s_B},$$
(12)

where d is the dimension of the point features f_i^A . Similarly, the feature h_B for point cloud P_B can be derived by $h_B = \text{Attention}(q_{s_B}, k_{s_A}, v_{s_A})$.

The attention module in the decoder jointly considers the

feature s_A from point cloud P_A and the feature s_B from point cloud P_B and outputs features h_A and h_B that encode cross-shape information for point clouds P_A and P_B , respectively.

The features h_A and h_B are then passed to the regressor R for predicting poses for point clouds P_A and P_B , respectively.

C. Details of Adversarial Training

We adopt an adversarial training scheme to train our model. Specifically, the model training process consists of two alternating phases: 1) training the generator (i.e., the point cloud encoder E, the pose estimation network and the SDF network F) with the parameters of the discriminator being fixed and 2) training the discriminator D with the parameters of the generator being fixed.

Training the generator. In this phase, we train the generator with the parameters of the discriminator being fixed. Specifically, we use the pose prediction loss \mathcal{L}_{pose} (Equation (1)), the loss \mathcal{L}_G (Equation (2)), and the SDF regression loss \mathcal{L}_{SDF} (Equation (4)) to train the generator.

Training the discriminator. In this phase, we train the discriminator D with the parameters of the generator being fixed. Specifically, we use the adversarial loss \mathcal{L}_{adv} (Equation (3)) to train the discriminator.

Category Number of	Number of	Solid shape pairs				Shell shape pairs							
	objects	Plane	Parabola	Sine	Square	Pulse	All	Plane	Parabola	Sine	Square	Pulse	All
Bag	28	500	500	500	500	500	2,500	480	480	480	480	480	2,400
Bowl	157	2,800	2,800	2,400	2,400	2,400	12,800	2,100	2,100	2,100	2,100	2,100	10,500
Box	191	3,600	3,750	2,750	2,800	3,150	16,050	5,200	4,600	4,800	4,200	4,200	23,000
Hat	16	320	320	320	320	320	1,600	280	320	320	280	280	1,480
Jar	106	2,800	3,200	3,000	2,800	2,800	14,600	2,400	2,600	2,600	1,800	1,800	11,200
Mug	71	1,800	2,200	1,900	1,900	1,600	9,400	2,100	2,200	1,800	1,600	1,500	9,200
Plate	35	980	980	960	960	920	4,800	840	860	860	780	750	4,090
Shoe	168	3,100	3,200	2,800	2,800	3,200	15,100	2,400	2,800	2,400	2,100	1,800	11,500
Sofa	200	2,100	1,800	2,150	1,620	1,780	9,450	1,200	1,600	2,100	1,750	1,900	8,550
Table	196	2,500	2,200	2,100	1,600	1,800	10,200	2,200	1,600	1,550	1,350	1,750	8,450
Тоу	78	1,650	1,650	1,650	1,450	1,450	7,850	1,520	1,350	1,480	1,260	1,260	6,870
All	1,246	22,150	22,600	20,530	19,150	19,920	104,350	20,720	20,510	20,490	17,700	17,820	97,240

Table 4. **Dataset statistics.** We summarize the number of shape pairs of the Geometric Shape Mating dataset. Our dataset contains a large number shape pairs, covering a diverse combination of different shape types, object categories, and cut types.

D. Dataset Details

Planar function.

$$z = ax + by + c.$$

For each shape pair, we randomly sample a set of numbers for coefficients a, b, and c, subject to

$$10 \ge a \ge -10,$$

$$10 \ge b \ge -10, \text{ and}$$

$$1 \ge c \ge -1.$$

Sine function.

$$z = h\sin(ax + by + c) + k.$$

For each shape pair, we randomly sample a set of numbers for coefficients a, b, c, h, and k, subject to

$$100 \ge a \ge -100,$$

$$100 \ge b \ge -100,$$

$$1 \ge c \ge -1,$$

$$1 \ge h \ge -1,$$
 and

$$1 > k > -1.$$

Parabolic function.

$$z = ax^2 + by^2 + c.$$

For each shape pair, we randomly sample a set of numbers for coefficients a, b, and c, subject to

$$10 \ge a \ge -10,$$

$$10 \ge b \ge -10, \text{ and}$$

$$1 \ge c \ge -1.$$

Square function.

$$z = \begin{cases} h, \text{ if } t \ge x \ge -t, \\ 0, \text{ otherwise.} \end{cases}$$

For each shape pair, we randomly sample a set of numbers for coefficients t and h, subject to

$$1 \ge t > 0$$
 and
 $1 \ge h > 0$.

Pulse function.

$$z = \begin{cases} h, \text{ if } t \ge x \ge -t \text{ and } t \ge y \ge -t, \\ 0, \text{ otherwise.} \end{cases}$$

For each shape pair, we randomly sample a set of numbers for coefficients t and h, subject to

$$1 \ge t > 0$$
 and
 $1 \ge h > 0.$

Mesh cutting time. The average time for generating a solid shape pair is around 18 seconds. The average time for generating a shell/hollow shape pair is around 24 seconds. We note that while our data generation scheme can be applied at each training iteration to generate new shape pairs, for the sake of efficiency, we choose to collect a dataset and train the model on the generated dataset with random poses applied on the fly at each training iteration.

Dataset statistics. We summarize the statistics of the Geometric Shape Mating dataset in Table 4.

E. Dataset Visual Examples

We present visual examples of the Geometric Shape Mating dataset in Figure 9 (bag), Figure 10 (bowl), Figure 11 (box), Figure 12 (hat), Figure 13 (jar), Figure 14 (mug), Figure 15 (plate), Figure 16 (shoe), Figure 17 (sofa), Figure 18 (table), and Figure 19 (toy).

F. Limitations and Future Work

While pairwise geometric shape mating is a core task to solve multi-part assembly, our current method is designed for mating two object parts. Future work can be extending pairwise shape mating to multi-part shape mating. On the other hand, our method currently assumes access to full point clouds. A limitation of our method is mating two shapes given only partial point clouds. Furthermore, if there are multiple possible mating configurations for a given pair of shapes, our model will only predict one solution. Future work can be developing methods that learn the distribution of all possible solutions and predict shape mating configurations conditioned on an input signal (i.e., conditional shape mating).

References

- Maneesh Agrawala, Doantam Phan, Julie Heiser, John Haymaker, Jeff Klingner, Pat Hanrahan, and Barbara Tversky. Designing effective step-by-step assembly instructions. ACM TOG, 2003. 1
- [2] Jimmy Lei Ba, Jamie Ryan Kiros, and Geoffrey E Hinton. Layer normalization. *arXiv*, 2016. 9
- [3] Gavin Barill, Neil G Dickson, Ryan Schmidt, David IW Levin, and Alec Jacobson. Fast winding numbers for soups and clouds. ACM TOG, 2018. 5
- [4] Paul J Besl and Neil D McKay. Method for registration of 3-d shapes. *TPAMI*, 1992. 2, 3, 6
- [5] Sofien Bouaziz, Andrea Tagliasacchi, and Mark Pauly. Sparse iterative closest point. *Computer Graphics Forum*, 2013. 3, 6
- [6] Angel X Chang, Thomas Funkhouser, Leonidas Guibas, Pat Hanrahan, Qixing Huang, Zimo Li, Silvio Savarese, Manolis Savva, Shuran Song, Hao Su, et al. Shapenet: An informationrich 3d model repository. arXiv, 2015. 2, 6
- [7] Xuelin Chen, Hao Zhang, Jinjie Lin, Ruizhen Hu, Lin Lu, Qi-Xing Huang, Bedrich Benes, Daniel Cohen-Or, and Baoquan Chen. Dapper: decompose-and-pack for 3d printing. ACM TOG, 2015. 1
- [8] Haowen Deng, Tolga Birdal, and Slobodan Ilic. Ppfnet: Global context aware local features for robust 3d point matching. In CVPR, 2018. 3
- [9] Shivin Devgon, Jeffrey Ichnowski, Michael Danielczuk, Daniel S Brown, Ashwin Balakrishna, Shirin Joshi, Eduardo MC Rocha, Eugen Solowjow, and Ken Goldberg. Kitnet: Self-supervised learning to kit novel 3d objects into novel 3d cavities. In *CASE*, 2021. 1, 2
- [10] Kyle Genova, Forrester Cole, Avneesh Sud, Aaron Sarna, and Thomas Funkhouser. Local deep implicit functions for 3d shape. In *CVPR*, 2020. 3
- [11] Kyle Genova, Forrester Cole, Daniel Vlasic, Aaron Sarna, William T Freeman, and Thomas Funkhouser. Learning shape templates with structured implicit functions. In *ICCV*, 2019.
 3
- [12] Zan Gojcic, Caifa Zhou, Jan D Wegner, and Andreas Wieser.

The perfect match: 3d point cloud matching with smoothed densities. In *CVPR*, 2019. 3

- [13] Ian Goodfellow, Jean Pouget-Abadie, Mehdi Mirza, Bing Xu, David Warde-Farley, Sherjil Ozair, Aaron Courville, and Yoshua Bengio. Generative adversarial nets. In *NeurIPS*, 2014. 2
- [14] GoogleResearch. Google scanned objects, 2021. 2, 6
- [15] Abhinav Narayan Harish, Rajendra Nagar, and Shanmuganathan Raman. Rgl-net: A recurrent graph learning framework for progressive part assembly. In WACV, 2022. 2
- [16] Jialei Huang, Guanqi Zhan, Qingnan Fan, Kaichun Mo, Lin Shao, Baoquan Chen, Leonidas Guibas, and Hao Dong. Generative 3d part assembly via dynamic graph learning. In *NeurIPS*, 2020. 1, 2, 3
- [17] Xun Huang, Ming-Yu Liu, Serge Belongie, and Jan Kautz. Multimodal unsupervised image-to-image translation. In ECCV, 2018. 3
- [18] Alec Jacobson. Generalized matryoshka: Computational design of nesting objects. *Computer Graphics Forum*, 2017.
- [19] Alec Jacobson, Daniele Panozzo, et al. libigl: A simple C++ geometry processing library, 2018. 5
- [20] Zhenyu Jiang, Yifeng Zhu, Maxwell Svetlik, Kuan Fang, and Yuke Zhu. Synergies between affordance and geometry: 6dof grasp detection via implicit representations. In *RSS*, 2021. 3
- [21] Benjamin Jones, Dalton Hildreth, Duowen Chen, Ilya Baran, Vladimir G Kim, and Adriana Schulz. Automate: A dataset and learning approach for automatic mating of cad assemblies. ACM TOG, 2021. 2
- [22] R Kenny Jones, Theresa Barton, Xianghao Xu, Kai Wang, Ellen Jiang, Paul Guerrero, Niloy J Mitra, and Daniel Ritchie. Shapeassembly: Learning to generate programs for 3d shape structure synthesis. ACM TOG, 2020. 2
- [23] Korrawe Karunratanakul, Jinlong Yang, Yan Zhang, Michael Black, Krikamol Muandet, and Siyu Tang. Grasping field: Learning implicit representations for human grasps. In *3DV*, 2020. 3
- [24] Salman H Khan, Yulan Guo, Munawar Hayat, and Nick Barnes. Unsupervised primitive discovery for improved 3d generative modeling. In *CVPR*, 2019. 2
- [25] Diederik P Kingma and Jimmy Ba. Adam: A method for stochastic optimization. In *ICLR*, 2014. 7
- [26] Diederik P Kingma and Max Welling. Auto-encoding variational bayes. In *ICLR*, 2014. 2
- [27] Hei Law, Yun Teng, Olga Russakovsky, and Jia Deng. Cornernet-lite: Efficient keypoint based object detection. In *BMVC*, 2020. 2
- [28] Youngwoon Lee, Edward S Hu, Zhengyu Yang, Alex Yin, and Joseph J Lim. Ikea furniture assembly environment for long-horizon complex manipulation tasks. In *ICRA*, 2021. 1, 2
- [29] Honghua Li, Ibraheem Alhashim, Hao Zhang, Ariel Shamir, and Daniel Cohen-Or. Stackabilization. ACM TOG, 2012. 1
- [30] Yichen Li, Kaichun Mo, Lin Shao, Minhyuk Sung, and Leonidas Guibas. Learning 3d part assembly from a single image. In ECCV, 2020. 1, 2, 3, 4, 6, 7
- [31] Or Litany, Emanuele Rodolà, Alexander M Bronstein, Michael M Bronstein, and Daniel Cremers. Non-rigid puzzles. *Computer Graphics Forum*, 2016. 1

- [32] Alice Lucas, Santiago Lopez-Tapia, Rafael Molina, and Aggelos K Katsaggelos. Generative adversarial networks and perceptual losses for video super-resolution. *TIP*, 2019. 3
- [33] Lars Mescheder, Michael Oechsle, Michael Niemeyer, Sebastian Nowozin, and Andreas Geiger. Occupancy networks: Learning 3d reconstruction in function space. In *CVPR*, 2019. 3, 5
- [34] Mehdi Mirza and Simon Osindero. Conditional generative adversarial nets. *arXiv*, 2014. 2
- [35] Kaichun Mo, Shilin Zhu, Angel X. Chang, Li Yi, Subarna Tripathi, Leonidas J. Guibas, and Hao Su. PartNet: A largescale benchmark for fine-grained and hierarchical part-level 3D object understanding. In CVPR, 2019. 2
- [36] Jeong Joon Park, Peter Florence, Julian Straub, Richard Newcombe, and Steven Lovegrove. Deepsdf: Learning continuous signed distance functions for shape representation. In *CVPR*, 2019. 2, 3
- [37] Jeong Joon Park, Peter Florence, Julian Straub, Richard Newcombe, and Steven Lovegrove. Deepsdf: Learning continuous signed distance functions for shape representation. In *CVPR*, 2019. 5, 9
- [38] Adam Paszke, Sam Gross, Francisco Massa, Adam Lerer, James Bradbury, Gregory Chanan, Trevor Killeen, Zeming Lin, Natalia Gimelshein, Luca Antiga, Alban Desmaison, Andreas Köpf, Edward Yang, Zach DeVito, Martin Raison, Alykhan Tejani, Sasank Chilamkurthy, Benoit Steiner, Lu Fang, Junjie Bai, and Soumith Chintala. Pytorch: An imperative style, high-performance deep learning library. In *NeurIPS*, 2019. 7
- [39] Charles R Qi, Hao Su, Kaichun Mo, and Leonidas J Guibas. Pointnet: Deep learning on point sets for 3d classification and segmentation. In *CVPR*, 2017. 3, 4
- [40] Charles R Qi, Li Yi, Hao Su, and Leonidas J Guibas. Pointnet++: Deep hierarchical feature learning on point sets in a metric space. In *NeurIPS*, 2017. 3
- [41] Vincent Sitzmann, Eric R Chan, Richard Tucker, Noah Snavely, and Gordon Wetzstein. Metasdf: Meta-learning signed distance functions. In *NeurIPS*, 2020. 2, 3
- [42] Freyr Sverrisson, Jean Feydy, Bruno E Correia, and Michael M Bronstein. Fast end-to-end learning on protein surfaces. In *CVPR*, 2021. 1, 2
- [43] Anna Syberfeldt, Oscar Danielsson, Magnus Holm, and Lihui Wang. Visual assembling guidance using augmented reality. *Procedia Manufacturing*, 2015. 2
- [44] Shubham Tulsiani, Hao Su, Leonidas J. Guibas, Alexei A. Efros, and Jitendra Malik. Learning shape abstractions by assembling volumetric primitives. In CVPR, 2017. 2
- [45] Ashish Vaswani, Noam Shazeer, Niki Parmar, Jakob Uszkoreit, Llion Jones, Aidan N Gomez, Łukasz Kaiser, and Illia Polosukhin. Attention is all you need. In *NeurIPS*, 2017. 2, 4, 9
- [46] Chen Wang, Roberto Martín-Martín, Danfei Xu, Jun Lv, Cewu Lu, Li Fei-Fei, Silvio Savarese, and Yuke Zhu. 6-pack: Category-level 6d pose tracker with anchor-based keypoints. In *ICRA*, 2020. 2, 4
- [47] Fan Wang and Kris Hauser. Stable bin packing of non-convex 3d objects with a robot manipulator. In *ICRA*, 2019. 1
- [48] He Wang, Srinath Sridhar, Jingwei Huang, Julien Valentin, Shuran Song, and Leonidas J Guibas. Normalized object

coordinate space for category-level 6d object pose and size estimation. In *CVPR*, 2019. 2

- [49] Yue Wang and Justin M Solomon. Deep closest point: Learning representations for point cloud registration. In *ICCV*, 2019. 3, 6, 7, 9
- [50] Yue Wang, Yongbin Sun, Ziwei Liu, Sanjay E Sarma, Michael M Bronstein, and Justin M Solomon. Dynamic graph cnn for learning on point clouds. ACM TOG, 2019. 3, 9
- [51] Karl DD Willis, Pradeep Kumar Jayaraman, Hang Chu, Yunsheng Tian, Yifei Li, Daniele Grandi, Aditya Sanghi, Linh Tran, Joseph G Lambourne, Armando Solar-Lezama, et al. Joinable: Learning bottom-up assembly of parametric cad joints. In CVPR, 2022. 2
- [52] Kangxue Yin, Zhiqin Chen, Siddhartha Chaudhuri, Matthew Fisher, Vladimir G Kim, and Hao Zhang. Coalesce: Component assembly by learning to synthesize connections. In *3DV*, 2020. 2
- [53] Yang You, Yujing Lou, Chengkun Li, Zhoujun Cheng, Liangwei Li, Lizhuang Ma, Cewu Lu, and Weiming Wang. Keypointnet: A large-scale 3d keypoint dataset aggregated from numerous human annotations. In CVPR, 2020. 2, 4
- [54] Kevin Zakka, Andy Zeng, Johnny Lee, and Shuran Song. Form2fit: Learning shape priors for generalizable assembly from disassembly. In *ICRA*, 2020. 1, 2
- [55] Andy Zeng, Pete Florence, Jonathan Tompson, Stefan Welker, Jonathan Chien, Maria Attarian, Travis Armstrong, Ivan Krasin, Dan Duong, Vikas Sindhwani, et al. Transporter networks: Rearranging the visual world for robotic manipulation. In *CoRL*, 2020. 1
- [56] Andy Zeng, Kuan-Ting Yu, Shuran Song, Daniel Suo, Ed Walker, Alberto Rodriguez, and Jianxiong Xiao. Multi-view self-supervised deep learning for 6d pose estimation in the amazon picking challenge. In *ICRA*, 2017. 2
- [57] Qingnan Zhou and Alec Jacobson. Thingi10k: A dataset of 10,000 3d-printing models. In SGP, 2021. 2, 6
- [58] Qian-Yi Zhou, Jaesik Park, and Vladlen Koltun. Fast global registration. In ECCV, 2016. 3
- [59] Jun-Yan Zhu, Taesung Park, Phillip Isola, and Alexei A Efros. Unpaired image-to-image translation using cycle-consistent adversarial networks. In *ICCV*, 2017. 3
- [60] Minghan Zhu, Maani Ghaffari, and Huei Peng. Correspondence-free point cloud registration with so (3)-equivariant implicit shape representations. In *CoRL*, 2022.
 3




Figure 8. Qualitative results of pairwise shape mating. NSM predicts poses that accurately mate the two shapes together.

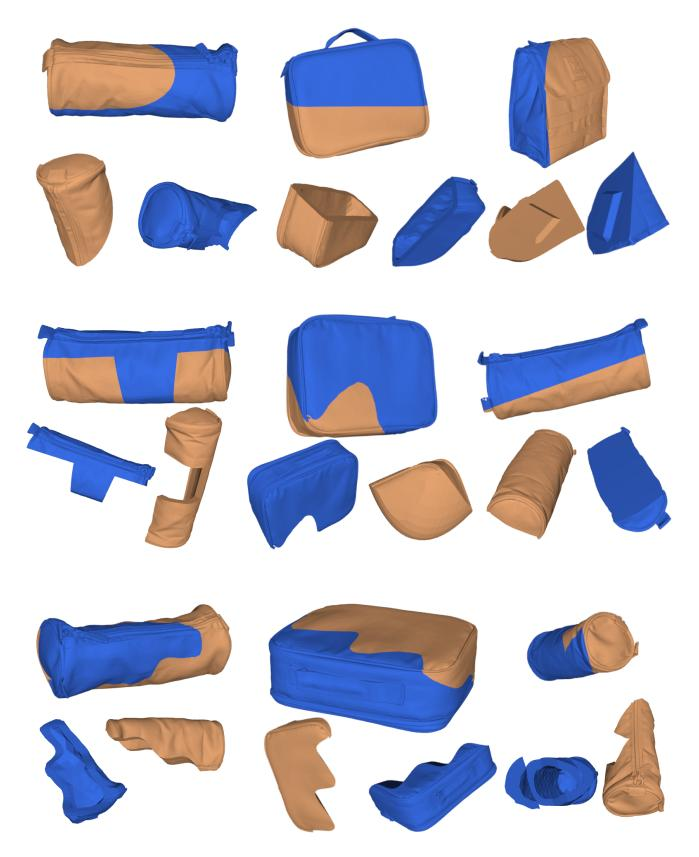


Figure 9. Dataset visual examples. We present visual examples of the shape pairs in the bag category.

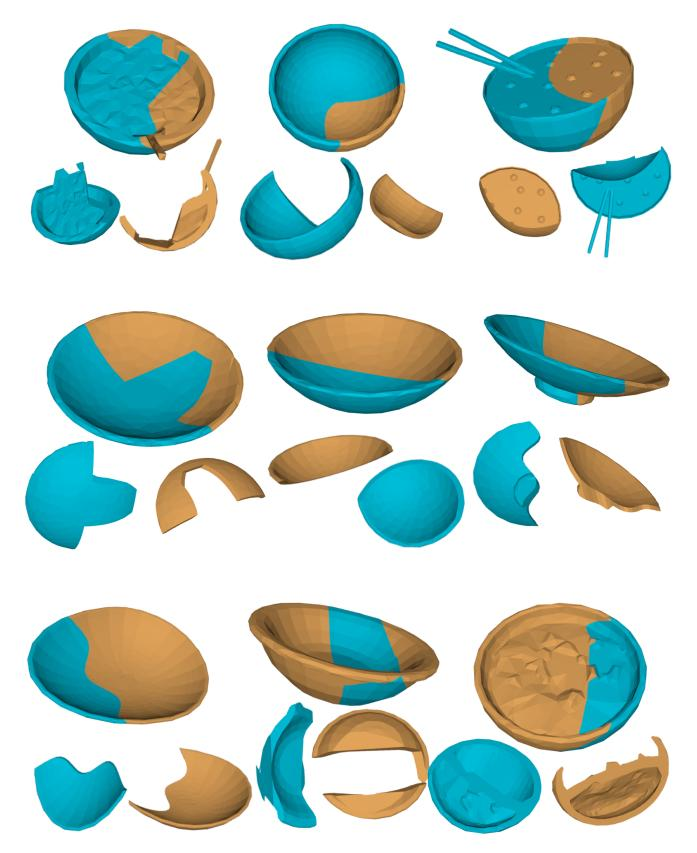


Figure 10. Dataset visual examples. We present visual examples of the shape pairs in the bowl category.




Figure 11. Dataset visual examples. We present visual examples of the shape pairs in the box category.




Figure 12. Dataset visual examples. We present visual examples of the shape pairs in the hat category.




Figure 13. Dataset visual examples. We present visual examples of the shape pairs in the jar category.




Figure 14. Dataset visual examples. We present visual examples of the shape pairs in the mug category.




Figure 15. Dataset visual examples. We present visual examples of the shape pairs in the plate category.

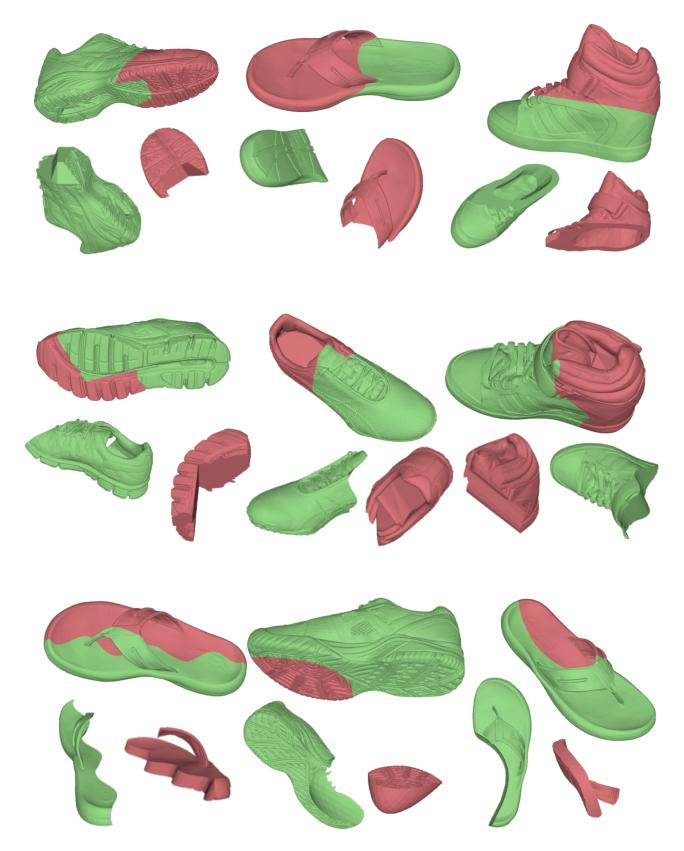


Figure 16. Dataset visual examples. We present visual examples of the shape pairs in the shoe category.



Figure 17. Dataset visual examples. We present visual examples of the shape pairs in the sofa category.




Figure 18. Dataset visual examples. We present visual examples of the shape pairs in the table category.

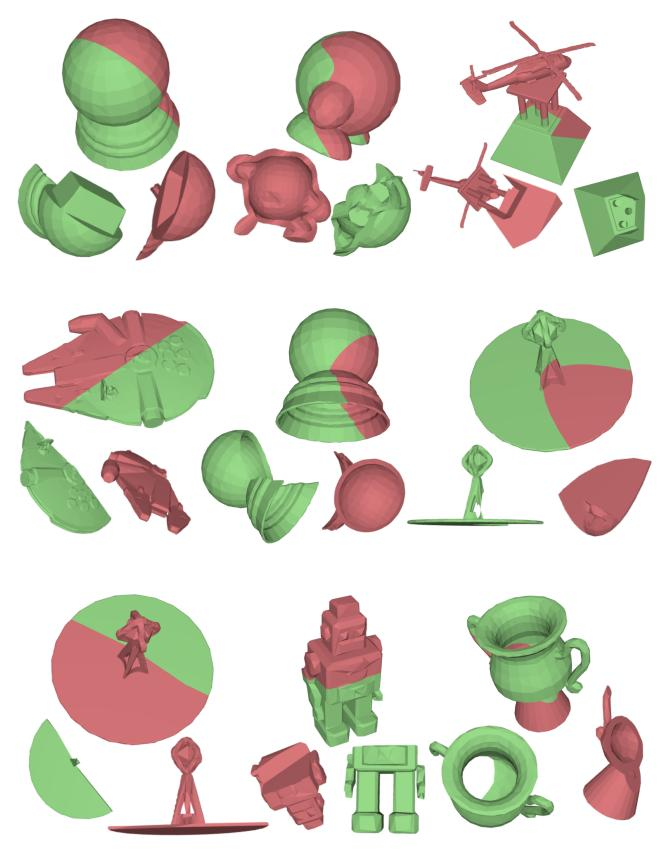


Figure 19. Dataset visual examples. We present visual examples of the shape pairs in the toy category.