Image super-resolution with an enhanced group convolutional neural network

Chunwei Tian^{a,b,c}, Yixuan Yuan^{c,*}, Shichao Zhang^d, Chia-Wen Lin^{e,*}, Wangmeng Zuo^{f,g}, David Zhang^{h,i}

^aSchool of Software, Northwestern Polytechnical University, Xi'an, Shaanxi, 710129, China ^bNational Engineering Laboratory for Integrated Aero-Space-Ground-Ocean Big Data Application Technology, Xi'an, Shaanxi, 710129, China

^cDepartment of Electrical Engineering, City University of Hong Kong, Hong Kong SAR, China

^dSchool of Computer Science and Engineering, Central South University, Changsha, Hunan, 410083, China

^eDepartment of Electrical Engineering and the Institute of Communications Engineering, National Tsing Hua University, Hsinchu, Taiwan.

^fSchool of Computer Science and Technology, Harbin Institute of Technology, Harbin, Heilongjiang, 150001, China ^gPeng Cheng Laboratory, Shenzhen, Guangdong, 518055, China.

^hSchool of Data Science, The Chinese University of Hong Kong (Shenzhen), Shenzhen, Guangdong, 518172, China ⁱShenzhen Institute of Artificial Intelligence and Robotics for Society, Shenzhen, China

Abstract

CNNs with strong learning abilities are widely chosen to resolve super-resolution problem. However, CNNs depend on deeper network architectures to improve performance of image superresolution, which may increase computational cost in general. In this paper, we present an enhanced super-resolution group CNN (ESRGCNN) with a shallow architecture by fully fusing deep and wide channel features to extract more accurate low-frequency information in terms of correlations of different channels in single image super-resolution (SISR). Also, a signal enhancement operation in the ESRGCNN is useful to inherit more long-distance contextual information for resolving long-term dependency. An adaptive up-sampling operation is gathered into a CNN to obtain an image super-resolution model with low-resolution images of different sizes. Extensive experiments report that our ESRGCNN surpasses the state-of-the-arts in terms of SISR performance, complexity, execution speed, image quality evaluation and visual effect in SISR. Code is found at https://github.com/hellloxiaotian/ESRGCNN.

Keywords: Group convolution, CNN, Signal processing, Image super-resolution

1. Introduction

Image super-resolution (SR) technique devotes to recover a clearer image from an unclear observation through a classical equation $y = x_{\downarrow s}$, where x is a high-definition (also treated high-resolution, HR) image, y denotes a unclear (also regraded as low-resolution, LR) image and s

*Corresponding author

Email addresses: yxyuan.ee@cityu.edu.hk (Yixuan Yuan), cwlin@ee.nthu (Chia-Wen Lin)

denotes a given scale factor. Specifically, the same LR image can be obtained from numerous HR images by a down-sampling operation, according to the mentioned equation. That is, SISR problem does not have unique solution, which can be known as an ill-posed inverse problem [25, 59]. To address this problem, scholars present a lot of single image SR (SISR) methods [9]. For instance, Hong et al. divided LR-HR pairs of patches into different clusters, then made a fuzzy rule in image super-resolution, according to these clusters[48]. Liu et al. improved a weighted random forest model with rotation in image super-resolution [43]. There are some effective in image super-resolution methods, i.e., interpolation-based techniques [26], sparse based dictionary learning techniques [70], neighbor embedding techniques [4] and Bayesian technique [69]. Although these methods have obtained excellent performance of image super-resolution, some of these methods may drop detailed information, which limited effect in SISR performance [63, 67]. Also, due to manual tuning, most of these methods are not flexible. Additionally, they usually rely to complex optimization algorithms for boosting SISR performance, which would decrease efficiency of SISR.

Recently, due to plug-in network architectures and flexible training mechanisms, deep networks have strong self-learning ability to gain better restoration performance [24, 39, 76]. For instance, Cui et al. used multiple stacked auto-encoders with non-local self-similarity in image super-resolution [7]. Dong et al. presented a 3-layer CNN model known as SRCNN via pixel mapping strategy to recover a high-quality image [10]. Although the SRCNN obtained more effective super-resolution (SR) results in comparison with traditional SR methods, it had slow convergence speed and large training cost. To overcome this problem, deeper network architectures are designed to pursue excellent SR effect. For instance, Kim et al. designed a deeper network architecture named VDSR through stacking a series of convolutional layers, residual learning (RL) techniques and gradient clipping operation to accelerate training of SR model [29]. Since then, enhancing the effect of local information from different layers by multiple use of RL techniques becomes popular to further ease training difficulty and promote the SR performance. A deep recursive residual network (DRRN) fused RL and recursive learning strategies to improve the generalization ability of a SR method [55]. Specifically, this RL technique can mitigate training difficulty of SR model and the recursive learning technique can make a trade-off between network depth and parameters. Alternatively, a residual encoder-decoder network (RED) connected convolutional and deconvolutional layers through utilizing RL techniques to construct symmetrical CNN for predicting HR images [46]. Besides, a deeper memory network (MemNet) used RL technique to mine different level features for enhancing the influence of prior layer in SISR [56]. Using signal processing idea (i.e., wavelet transform) into CNN can achieve prominent performance for SISR [42]. The combination of a deep CNN and wavelet idea can obtain more detailed information to improve quality of predicted images [16]. Although these methods can recover high-definition images, they had a high computational costs by using bicubic operation for constructing input of SR network [60]. To overcome the mentioned drawback, scholars directly used LR images as input of SR network to predict a relation from given unclear images to high-definition images. As the pioneer, Dong et al. [11] firstly used an up-sampling operation to amplify the resolution of obtained low-frequency features, which can accelerate training speed with degrading visual effect.

Making full use of hierarchical features from different network layers can enhance robustness of low-frequency features to enhance the resolution of predicting SR images. For instance, Lim

et al. presented an enhanced deep network known enhanced deep SR network (EDSR) through utilizing multi-scale techniques to fuse different low-frequency features for improving visual results [40]. Besides, Zhang et al. exploited different filter sizes to mine different features, then fused these features to generate more accurate features in SR [74]. Although these methods have achieved excellent SR results, their deeper network architectures suffered from bigger computational costs. Additionally, these SR models only dealt with a single scale by one model, which cannot satisfy requirements of real applications. In this paper, we present an enhanced superresolution group CNN (ESRGCNN) through mainly stacking six group enhanced convolutional blocks (GEBs), connecting a combination of a convolution and an activation function, an adaptive up-sampling mechanism and a single convolutional layer. Specifically, the GEB uses group convolutions and RL techniques to enhance expressive ability of obtained low-frequency information in terms of correlations of different channels for balancing SISR performance and complexity. Also, this combination can prevent over enhancement of obtained low-frequency information. A signal enhancement operation in GEB can inherit long-distance contextual information from shallow layers via skip connection operation to offer complementary information for deep layers, which is useful to deal with long-term dependence ability. Also, an adaptive up-sampling mechanism is utilized to obtain a super-resolution feature mapping from LR frequency features to HR frequency features for different scales, which satisfies requirement of SR technique on digital devices. Additionally, the final convolutional layer is used to construct a HR image.

This main contributions of our ESRGCNN can be reported as follows.

(1) The proposed 40-layer ESRGCNN uses group convolutions and residual operations to enhance deep and wide correlations of different channels to implement an efficient SR network.

(2) An adaptive up-sampling mechanism is used to obtain a flexible SR model, which is very beneficial to real applications.

(3) Shallow ESRGCNN only uses the number of parameters to 5.6% of 134-layer RDN and 9.6% of 384-layer CSFM to obtain excellent visual effects, which also takes the running time to 3% of popular RDN and CSFM in recovering a HR image of 1024×1024 .

The remaining parts of this paper have the following introduce. The second section lists related work. The third section gives ESRGCNN. The fourth section describes experimental results. The final section summaries the whole paper.

2. Related work

2.1. Deep CNNs based group convolutions for SISR

Numerous deep learning methods with strong self-learning ability have been used in SISR [73, 57]. Since most of these methods are treated equally across channels to enhance the effect of hierarchical features for SISR, that hinders expressive ability of CNN [74]. To resolve this issue, deep CNNs based group convolutions are developed in SISR. That roughly includes two kinds in general, such as attention based channels and features fusion based channels.

The first category used attention techniques to strengthen the effect of key channels for boosting the SISR performance and speed. For instance, Hu et al. merged channel-wise attention and spatial attention into deeper network to extract prominent low-frequency information for promoting SISR performance [21]. Besides, Dai et al. exploited second-order feature statistics to obtain more accurate features and more discriminative representations for SISR [8].

The second category fused hierarchical channel features by using RL or concatenation operations to obtain abundant low-frequency information for SISR. For instance, Jain et al. removed useless connections via group convolutions to accelerate the speed of training SR model [28]. Since then, to obtain more robust features, Zhao et al. relied two sub-networks channels-based to expend diversity for offering complementary features in SISR [75]. To further reduce the complexity of the SR model, feature fusion based channel via group convolutions was presented [23]. For instance, Yang et al. utilized softmax feature fusion mechanism and spindle block to reduce parameters for constructing a lightweight blind SR network [66]. Alternatively, cascading several group convolutional networks with several convolutions can reduce complexity of SR network [65]. To address complex scenes, a multimodal deep learning technique uses multi-modal images of a same scene into two sub-networks to extract complementary features for improving performance of image processing task [18]. Additionally, to extract sequence attributes of spectral signatures, a sequential perspective with transformers is developed to learn spectrally local sequence information. Also, a cross-layer skip connection is used to enhance memory ability of a designed network for improving performance in image classification [19]. The above two methods have an important reference value for image super-resolution.

All the mentioned methods illustrate the effectiveness of performance and complexity in SISR. Therefore, we use group convolutions in this paper for SISR. Specifically, differ from other group convolutional SR methods, our method enhances correlations of different channels via two adjacent layers rather than using the current layer as inputs of later layers to extract more accurate low-frequency features and reduce complexity in SISR.

2.2. Multilevel feature fusion for SISR

According to previous illustrations, it is known that single feature learning methods cannot guarantee robustness of learned features for complex screens. Inspired by that, feature fusion method is developed [18, 53]. Due to its good performance, this method is popular for high-level computer vision tasks [17]. Besides, it is known that a network with a big depth may keep poorer memory ability of shallow layers. To overcome this challenge, multilevel feature fusion method in the CNNs is presented to enlarge the effect of local features for a SR task [63, 36]. That includes two kinds in general: low-frequency feature fusion and high-frequency feature fusion.

The first category uses a bicubic method to amplify LR images for inputting the deep network and makes full use of hierarchical high-frequency features to obtain a SR model. For instance, a deeply-recursive convolutional network (DRCN) combined recursive-supervision and skip connection operations to enhance effect of obtained hierarchical information for relieving difficulty of training [30]. Besides, the MemNet [56] exploited recursive unit and gate unit to enhance power of the current layer for improving expressive ability of deep network in SISR. Although these methods can obtain high-quality images, they had high complexity.

The second category directly utilizes LR image as input of deep network and fully exploits hierarchical low-frequency features to obtain more accurate information with fast processing speed. Finally, this method uses up-sampling operation in the deep layer of network to magnify obtained information to construct a HR image. That is, a cascading residual network (CARN) utilized cascading block and RL operation to strength local obtained features for extracting more abundant information in SISR [2]. Alternatively, an enhanced SR CNN (LESRCNN) fused RL technique into heterogeneous convolutional structure to reinforce low-frequency features from deep layers for achieving significant SR performance and fast speed [60].

According to mentioned illustrations, it is known that multilevel feature fusion method is useful to obtain a clearer image. Because the first category method has high complexity, we use idea of the second method into this paper as Fig.1.

3. The proposed method

Our proposed ESRGCNN contains three convolutional layers, six group convolutional blocks known GEBs and an adaptive upsampling mechanism as shown in Fig.1. Specifically, the GEB based group convolutions and RL techniques fuse wide and deep channel features to heighten representation ability of low-frequency features for boosting SISR performance and reducing complexity, according to correlations of different channels. Also, a signal enhancement in each GEB can obtain long-distance contextual information to address long-term dependence problem of ES-RGCNN. Due to shallow architecture, ESRGCNN has fast execution speed for SISR. Besides, the adaptive upsampling mechanism exploits a flexible valve to deal with LR images of different scales for achieving a flexible SR model. Thus, the proposed ESRGCNN may be better applied on real digital devices. More information of ESRGCNN is given in latter sections.

3.1. Network architecture

As reported in Fig.1, a 40-layer ESRGCNN mainly comprises four parts: 2-layer combination of convolutional layer and ReLU [33], 36-layer GEBs, 1-layer upsampling mechanism and single convolution layer. Each combination of a convolutional layer and a ReLU is that a convolutional layer connects a ReLU, which acts head and intermediate of the whole ESRGCNN, respectively. And they are symboled as Conv+ReLU in Fig.1. Specifically, the first Conv+ReLU uses a convolutional layer to obtain key information of a given unclear image, then it connects an activation function, ReLU [33] to covert obtained linear features into non-linearity, where its input channel number, output channel number and filter size denote 3, 64 and 3×3 , respectively. Since then, six GEBs are used to strengthen expressive ability of low-frequency features by correlations of different channels for achieving impressive results and competitive complexity of SISR, where input channel number, output channel number and filter size of each GEB are 64, 64 and 3×3 , respectively. Also, a signal enhancement operation is used into each GEB to extract long-distance contextual information for tackling long-term dependence problem of deep SR network. Next, the second combination of a convolutional layer and a ReLU is used to prevent of over-enhanced of obtained feature point pixels from the mentioned operation. Specifically, its channel number, output channel number and filter size are the same as each GEB. Then, this adaptive upsampling operation uses a flexible threshold to covert extracted low-frequency information to high-frequency information for achieving a flexible SR model. Finally, the single convolutional layer as the final layer of ESRGCNN constructs a predicted SR image via obtained high-frequency features, where its channel number, output channel number and filter size are 64, 3 and 3×3 , respectively. To intuitively express the mentioned process, we define some symbols as follows. We assume that given I_{LR} and I_{SR} denote input and output of ESRGCNN, respectively. Let C and R be a convolutional function and a ReLU function, respectively. 6GEB stands for functions of six group enhanced convolutional blocks. And UP represents an upsampling operation. Therefore, the mentioned illustrations can be formulated as

$$I_{SR} = C(UP(R(C(6GEB(R(C(I_{LR})))))))$$

= ESRGCNN(I_{LR}), (1)

where ESRGCNN stands for the function of ESRGCNN, which is optimized via loss function of Section 3.2.

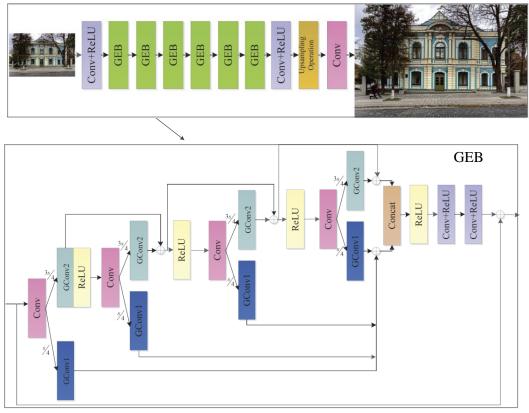


Figure 1: Network architecture of ESRGCNN.

3.2. Loss function

This paper chooses public mean squared error (MSE) [12, 60] as a loss function to determine optimal parameters of ESRGCNN for predicting SR images. That is, a set of pairs $\{I_{LR}^k, I_{HR}^k\}_{k=1}^T$ from training dataset in Section 4.1 is used into the MSE to train a SR model, where I_{LR}^k and I_{HR}^k express the *kth* low- and high-resolution image patches from training dataset, respectively. T

denotes the total of training image patches. The process can be shown in Eq.(2):

$$l(p) = \frac{1}{2T} \sum_{k=1}^{T} \left\| f_{ESRGCNN}(I_{LR}^k) - I_{HR}^k \right\|^2,$$
(2)

where l is used to represent loss function, MSE. And p stands for the set of parameters in ES-RGCNN model.

3.3. Group enhanced convolutional block

A 6-layer group enhanced convolutional block is used to strength representation ability of low-frequency features for boosting performance and speed in SISR, according to correlations of different channels. Also, taking network design principle into consideration, a signal enhancement idea is used to inherit long-distance features for handling poorer memory ability problem of shallow layers in a deep network. Detailed information of the GEB is listed as follows.

It is known that some of existing SR networks directly enhanced deep hierarchical features rather than fully using correlation information of different channels to improve SISR performance, which had higher computational cost. Taking this factor above into account, we use group convolutions to split obtained features from first four convolutional layers in each GEB as two groups: GConv1 known a distilling part (Quarter of channel number of obtained features from current convolutional layer) and GConv2 (Three quarters of channel number of obtained features from current convolutional layer) known a remaining part, as shown in Fig.1. In this paper, the GConv1 is a group convolution of input channel number of 16, output channel number of 16 and filter size of 3×3 . The GConv2 is a group convolution of input channel number of 48, output channel number of 48 and filter size of 3×3 . Specifically, only chosen the remaining part as the input of next convolutional layer in main network is used to extract more deep features, where can boost the training efficiency of a SR model. Also, differ from most of SR methods, only fusing two adjacent GConv2 in the GEB can enhance the effect of deep neighborhood information for improving the expressive ability of low-frequency features. Besides, the distilling parts besides the first distilling part indirectly rely on the previous remaining parts and fusing these obtained features can offer complementary wide information for the remaining part of deep layer to improve the SISR performance. To vividly describe the mentioned implementations of each GConv1 and GConv2, we formulated the process above as follows.

Simultaneously learning these features of each groups and fusing them to strengthen their connections for improving expressive ability of low-frequency features as the following steps.

First step fuses obtained features of two adjacent GConv2 via the RL technique as the input of next convolutional layer to facilitate more accurate deep features of from different channels in terms of enhancing features of adjacent layers in SISR. Specifically, the outputs of the first GConv2 from different GEBs can be represented as

$$O_{-}GConv2_{j}^{1} = \begin{cases} \frac{3s}{4}(C(R(C(I_{LR})))), j = 1\\ \frac{3s}{4}(C(O_{-}GEB_{j-1})), j = 2, 3, 4, 5, 6, \end{cases}$$
(3)

where $O_{-}GEB_{j-1}$ denotes output of the j - 1th GEB. Also, $O_{-}GConv2_{j}^{1}$ is output of the first GConv2 from the *jth* GEB. $\frac{3s}{4}$ expresses remaining channel number of a convolutional layer,

where s is 64. Additionally, outputs of other GConv2 from different GEBs can be expressed as:

$$O_{-}GConv2_{j}^{i} = O_{-}GConv2_{j}^{i-1} + \frac{3s}{4}(C(R(O_{-}GConv2_{j}^{i-1}))),$$
(4)

where $O_{-GConv2_{j}^{i}}$ stands for the output of the *i*th GConv2 in the *j*th GEB. Also, i = 2, 3, 4 and j = 1, 2, 3, 4, 5, 6. Specifically, plus denotes the RL operation, which is also expressed as \oplus in Fig.1.

Differ from the GConv2, output of the first GConv1 in the GEB can be obtained by the last quarter of output channel from the first convolutional layer. Outputs of other GConv1 in the GEB are obtained by upper GConv2. That is, the upper GConv2 connects a ReLU to convert linear features into non-linearity. Then, the non-linearity acts as a convolutional layer to further learn low-frequency features. Last quarter channels of output information of obtained features from the mentioned convolutional layer are as input of GConv1. That can be shown as Eqs.(5) and (6).

$$O_{-}GConv1_{j}^{1} = \begin{cases} \frac{s}{4}(C(R(C(I_{LR})))), j = 1\\ \frac{s}{4}(C(O_{-}GEB_{j-1})), j = 2, 3, 4, 5, 6, \end{cases}$$
(5)

$$O_{-}GConv1_{j}^{i} = \frac{s}{4}(C(R(O_{-}GConv2_{j-1}^{i}))),$$
(6)

where $O_{-GConv1_{j}^{i}}$ and $O_{-GConv1_{j}^{i}}$ represent the outputs of the *i*th GConv1 and 1 - th GConv1 from the *j*th GEB, respectively.

Second step uses a RL technique to merge obtained features from all the GConv1 for strengthening the connection of different distilling parts as follows.

$$O_{-}TGConv1_{j}^{4} = \sum_{i=1}^{4} O_{-}GConv1_{j}^{i},\tag{7}$$

where $O_TGConv1_i$ is output of all the GConv1 of the *jth* GEB.

Third step utilizes concatenation operation to integrate obtained feature from the last GConv1 and GConv2 in terms of channels for obtaining more complementary features, which uses Eq. (8) to express the process above.

$$O_EF_j = R(Concat(O_GConv2_j^4, O_TGConv1_j^4)), \tag{8}$$

where $O_{-}EF_{j}$ is the output of enhanced features from the *jth* GEB. Its output channel number is 64. Also, *Concat* denotes a concatenation operation in Eq.(8) and Fig.1. Additionally, $O_{-}EF_{j}$ acts two layers of Conv+ReLU, where Conv+ReLU expresses a convolutional layer connects an activation function of ReLU. Also, input channel number, output channel number, filter size of each layer are 64, 64 and 3×3 , respectively. That can be formulated as

$$O_{-}DF_{i} = R(C(R(C(O_{-}EF_{i})))), \tag{9}$$

where O_DF_j is the output of two layers of Conv+ReLU in the *jth* GEB and j = 1, 2, 3, 4, 5, 6.

Due to deeper network architecture, effect of shallow layers on deep layers may weaken. Inspired by that, we use a signal enhancement idea to inherit long-distance features for handling memory ability problem of shallow layers for the whole network. That is, obtained features of a shallow layer are overlaid on obtained features of a deep layer through a RL technique to improve the importance of shallow layers in SISR. The mentioned illustrations can be shown as Eq.(10).

$$O_{-}GEB_{j} = O_{-}DF_{j} + O_{-}GEB_{j-1}, \tag{10}$$

where $O_{-}GEB_{j}$ stands for output of the *jth* GEB and j = 2, 3, 4, 5, 6. Specifically, $O_{-}GEB_{1}=O_{-}DF_{1}+R(C(I_{LR}))$. Additionally, the $O_{-}GEB_{6}$ acts a Conv+ReLU as shown in Eq.(11), which is used to prevent transition enhancement of Eq.(10).

$$O_{CR} = R(C(O_GEB_6)), \tag{11}$$

where O_{CR} denotes output of the last Conv+ReLU and is input of the upsampling layer, which is given in Section 3.4.

3.4. Adaptive upsampling mechanism

It is known that some popular SR methods use a model for single certain scale. However, LR images in practice are unknown corruption [1]. Motivated by that, we use an adaptive upsampling mechanism with a flexible valve [60, 2] to achieve high-quality images from LR images of different scales for achieving a flexible SR model as follows.

The adaptive upsampling mechanism is composed of three modes from different scales (i.e., $\times 2$, $\times 3$ and $\times 4$). The mentioned three modes include one Conv+Shuffle $\times 2$ (regarded as mode $\times 2$), one Conv+Shuffle $\times 3$ (regarded as $\times 3$ mode) and two Conv+Shuffle $\times 2$ (regarded as $\times 4$ mode), where Conv+Shuffle $\times 2$ and Conv+Shuffle $\times 3$ express a convolution of 3×3 acts a Shuffle $\times 2$ and Shuffle $\times 3$, respectively. The $\times 4$ mode is composed of two stacked $\times 2$ modes. Also, input channel number of input and output from these convolutions are 64. Specifically, these modes rely on a valve to implement a blind SR model. When the valve is set as 0, three modes work in parallel to train a SR model for $\times 2$, $\times 3$ and $\times 4$ as shown in Fig.2. When the valve is only set as one of among 2, 3 and 4, one of three modes is chosen to test a blind SR model in Fig.3. Further, the function of upsampling technique can use Eq. (12) to stand for the mentioned process.

$$O_{UP} = \begin{cases} UP(O_{CR}) \\ S_2(C(O_{CR}^2)) \odot S_3(C(O_{CR}^3)) \odot S_2(C(S_2(C(O_{CR}^4))))), \end{cases}$$
(12)

where O_{UP} expresses output of the upsampling layer. S_2 , S_3 and S_4 represent the functions of Shuffle $\times 2$, Shuffle $\times 3$ and Shuffle $\times 4$, respectively. O_{CR}^2 , O_{CR}^3 and O_{CR}^4 are outputs of obtained low-frequency information from $\times 2$, $\times 3$ and $\times 4$, respectively. Also, let \odot stands for a splicing operation of tensor in Pytorch. Besides, O_{UP} is input of the last convolutional layer in Eq. (13), which is used to construct the predicted SR image. Also, its input number, output number and filter size are 64, 3 and 3 \times 3, respectively.

$$I_{SR} = C(O_{UP}). \tag{13}$$

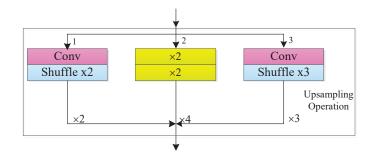


Figure 2: A parallel upsampling operation for training a blind SR model.

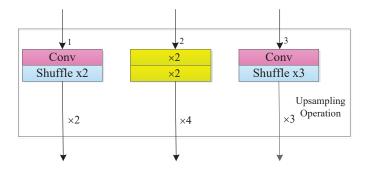


Figure 3: A upsampling operation for testing a blind SR model.

4. Experiments and analysis

4.1. Training dataset

Following popular SR methods in [59, 60, 2], the known SR dataset, DIV2K [1] is chosen to train a ESRGCNN model. Specifically, the DIV2K dataset is composed of 800 training color images, 100 validation color images and 100 test color images from three scales (i.e., $\times 2$, $\times 3$, and $\times 4$). Besides, due to shortage of training samples, obtained SR model is not robust. To prevent this phenomenon, we utilize the following data augment way [59] to expand the training dataset. First step incorporates color images of the same scale from training dataset and validation dataset to make up of a new training dataset of ESRGCNN model. Also, taking efficiency of ESRGCNN into account, we crop each given LR image from this new training dataset as patches of 83×83 . Second step exploits random horizontal flips and rotation operation of 90° to enhance mentioned patches.

4.2. Test datasets

To fairly test the performance of ESRGCNN in SISR, four benchmark datasets, including Set5 [3], Set14 [3], BSD100 [47] and Urban100 [22] of three scales (i.e., $\times 2$, $\times 3$, and $\times 4$) are used as test datasets in this paper. Specifically, the Set5 and Set14 are composed of five and fourteen color nature images of three different scales, respectively. The BSD100 (abbreviated as B100) and Urban100 (abbreviated as U100) contain 100 different color images with $\times 2$, $\times 3$, and $\times 4$, respectively.

Following the state-of-the-art SR methods, such as MemNet [46] and LESRCNN [60], Y channel of YCbCr space is used to design comparative experiments in this paper. That is, the obtained RGB images from the ESRGCNN are required to transform as the Y channel images to valid the performance of image super-resolution.

4.3. Experimental Settings

The following initial parameters are utilized to train a SR model of ESRGCNN. Specifically, original learning rate is 1e-4, which halves every 4e+5 steps in all the 6e+5 steps. Also, batch size of 32, epsilon of 1e-8, beta_1 of 0.9, beta_2 of 0.999 and other initial parameters of Refs. [59, 60, 2] are used to learn ESRGCNN model. Besides, parameters of ESRGCNN in the training process are updated by optimizer of Adam [32].

The ESRGCNN model is conducted through Pytorch of 0.41 and Python of 2.7 on Ubuntu of 16.04. Besides, the supplementary PC with RAM of 16G is composed of one GPU of Inter Core i7-7800 and two GPUs of Nvidia GeForce GTX 1080Ti, where these GPUs can accelerate the running speed by Nvidia CUDA of 9.0 and cuDNN of 7.5.

4.4. Network analysis

It is known that diversity of expanding network can boost the expressive ability of deep network [58]. Also, most of existing SR methods enhance the SR performance via treating all information of different channels, which may cause huge computational cost. Inspired by that, we propose an enhanced super-resolution group CNN (ESRGCNN) by splitting channels to expand the network width for enhancing expressive ability of low-frequency information in SISR. A signal enhancement operation in this ESRGCNN is used to transfer long-distance contextual information to solve long-term dependency problem, according to signal process idea and network design principle. Additionally, an adaptive up-sampling mechanism is fused into the ESRGCNN to train a SR model. More details of network design principle are shown as follows.

ESRGCNN is composed of two Conv+ReLU, several group enhanced convolutional blocks (GEBs), an up-sampling operation mechanism and a Conv. Specifically, the first Conv+ReLU is used to covert LR image into non-linear low-frequency features. It is known that deep layer can learn more accurate features, according to VGG architecture [52]. Motived by that, the first Conv+ReLU acts six stacked GEBs to mine more robust low-frequency features. The design of each GEB breaks the rules of promoting SR performance and reducing complexity.

In terms of SR performance, a GEB uses correlation information of different channels to obtain more accurate low-frequency features as follows. Firstly, first four convolutional layers in each GEB can be split as two groups via group convolutions: GConv1 and GConv2. The GConv1 (also called distilling part) and GConv2 (also called remaining part) take quarter and three quarters of channel number of obtained features from current convolutional layer, respectively. To extract richer deep features, we only choose GConv2 as input of next convolutional layer in main network. Also, it can improve the training speed of SR model and reduce the complexity of SR network. Additionally, most of existing SR networks only fuse hierarchical features of each layer or width features of different sub-networks to improve the SR effect. For example, some of existing SR methods only use current layer to act each latter layer in deep network for addressing long-term dependency problem of deep network and promoting SR performance. However, this method may increase execution time in recovering high-quality image. Taking design principle of deep network and efficiency in SISR into account, we combine deep feature enhancement and wide feature fusion way to address problem above.

For the deep feature enhancement, we present a two-step mechanism to mine more accurate low-frequency features. First step only fuses two adjacent GConv2 via residual learning operation to enhance the correlation of deep neighborhood context for improving the expressive ability of low-frequency features, where its effectiveness is proved as illustrated in Table 1. That is, ES-RGCNN without last CR and wide feature fusion (WFF) is superior to ESRGCNN without the last CR, WFF and distilling parts in Peak signal-to-noise ratio (PSNR) [20] and structural similarity index (SSIM) [20] on U100 for \times 2 upscaling, where CR denotes Conv+ReLU.

Methods	PSNR (dB)	SSIM
ESRGCNN without last CR, WFF, distilling parts and remaining parts	12.86	0.3788
ESRGCNN without the last CR, WFF and distilling parts	31.20	0.9182
ESRGCNN without the last CR, WFF and group convolutions	31.23	0.9180
ESRGCNN without last CR and wide feature fusion (WFF)	31.31	0.9192
ESRGCNN without the last Conv+ReLU (CR)	31.97	0.9266
ESRGCNN	32.02	0.9268

Table 1: PSNR and SSIM of different SR methods on U100 for $\times 2$.

Second step merges obtained features of each GConv1 through residual operation to enhance the effect of deep hierarchical channel features. Specifically, GConv1 besides the first GConv1 indirectly by the previous GConv2, which can be shown in details in Section 3.3. Thus, the second step is complementary with the first step, which can be introduced in wide feature fusion. The mentioned fact is tested that ESRGCNN without the last CR, WFF and distilling parts outperforms ESRGCNN without last CR, WFF, distilling parts and remaining parts on U100 for ×2 upscaling as shown in Table 1. According to the previous section, it is known that ESRGCNN uses correlations of different channels to strengthen effect of part channels rather than full channels for improving SR performance, where its effectiveness and complexity are shown in Tables 2 and 3. We can see that ESRGCNN without the last CR and WFF outperforms ESRGCNN without the last CR, WFF and group convolutions in both of PSNR and SSIM of recovering high-quality images of different sizes in Table 2, and complexity, i.e., parameters and flops in Table 3. Specifically, red and blue lines are defined as the highest and second PSNR and SSIM values in Tables 1, 2 and 3, respectively.

Table 2: PSNR and SSIM of different SR methods for recovering high-quality images with different sizes.

Methods	256×256	512×512
Methods	PSNR(dB)/SSIM	PSNR(dB)/SSIM
ESRGCNN without the last CR, WFF and group convolutions	28.90/0.8576	30.41/0.8943
ESRGCNN without the last CR and WFF	28.90/0.8584	30.44/0.8952

Table 3: Complexity of different SR networks.

Methods	Parameters	Flops
ESRGCNN without the last CR, WFF and group convolutions	1,367K	10.21G
ESRGCNN without the last CR and WFF	1,202K	9.08G

It is known that different views can extract diverse information for image processing applications [73]. Inspired by that, we fuse features from different branches of one network to obtain more complementary low-frequency features in Eq.(8). That is, using a concatenation operation

Table 4: Average PSNR/SSIM results of different SR methods for three different upscaling ($\times 2$, $\times 3$ and $\times 4$) on Set5.

Dataset	Methods	$\times 2$	$\times 3$	×4
Dataset	Methods	PSNR/SSIM	PSNR/SSIM	PSNR/SSIM
	Bicubic	33.66/0.9299	30.39/0.8682	28.42/0.8104
	A+[61]	36.54/0.9544	32.58/0.9088	30.28/0.8603
	RFL [50]	36.54/0.9537	32.43/0.9057	30.14/0.8548
	SelfEx[22]	36.49/0.9537	32.58/0.9093	30.31/0.8619
	CSCN[64]	36.93/0.9552	33.10/0.9144	30.86/0.8732
	RED30[46]	37.56/0.9595	33.70/0.9222	31.33/0.8847
	DnCNN[71]	37.58/0.9590	33.75/0.9222	31.40/0.8845
	TNRD[5]	36.86/0.9556	33.18/0.9152	30.85/0.8732
	FDSR[44]	37.40/0.9513	33.68/0.9096	31.28/0.8658
	SRCNN[10]	36.66/0.9542	32.75/0.9090	30.48/0.8628
	FSRCNN[11]	37.00/0.9558	33.16/0.9140	30.71/0.8657
	RCN[51]	37.17/0.9583	33.45/0.9175	31.11/0.8736
	VDSR[29]	37.53/0.9587	33.66/0.9213	31.35/0.8838
	DRCN[30]	37.63/0.9588	33.82/0.9226	31.53/0.8854
	CNF[49]	37.66/0.9590	33.74/0.9226	31.55/0.8856
	LapSRN[34]	37.52/0.9590	-	31.54/0.8850
Set5	IDN[25]	37.83/0.9600	34.11/0.9253	31.82/0.8903
5015	DRRN[55]	37.74/0.9591	34.03/0.9244	31.68/0.8888
	BTSRN[13]	37.75/-	34.03/-	31.85/-
	MemNet[56]	37.78/0.9597	34.09/0.9248	31.74/0.8893
	CARN-M[2]	37.53/0.9583	33.99/0.9236	31.92/0.8903
	EEDS+[62]	37.78/ <mark>0.9609</mark>	33.81/0.9252	31.53/0.8869
	DRFN[68]	37.71/0.9595	34.01/0.9234	31.55/0.8861
	MADNet- $L_1[35]$	37.85/0.9600	34.16/0.9253	31.95/0.8917
	MSDEPC[41]	37.39/0.9576	33.37/0.9184	31.05/0.8797
	MADNet- $L_F[35]$	37.85/0.9600	34.14/0.9251	32.01/0.8925
	LESRCNN[60]	37.57/0.9582	34.05/0.9238	31.88/0.8907
	DIP-FKP[38]	30.16/0.8637	28.82/0.8202	27.77/0.7914
	DIP-FKP+USRNet[38]	32.34/0.9308	30.78/0.8840	29.29/0.8508
	KOALAnet[31]	33.08/0.9137	-	30.28/0.8658
	FALSR-C[6]	37.66/0.9586	-	-
	SRCondenseNet[28]	37.79/0.9594	-	-
	SPSR[45]	30.40/0.8627	-	-
	DWSR[16]	37.43/0.9568	33.82/0.9215	31.39/0.8833
	S-BayeSR [14]	31.50/0.8805	-	-
	ESRGCNN (Ours)	37.79/0.9589	34.24/0.9252	32.02/0.8920

fuses wide features of the first and second steps to obtain more robust features for SISR, where the effectiveness of wide feature fusion is proved by ESRGCNN without last CR and wide feature fusion (WFF) and ESRGCNN without the last CR, WFF and distilling parts in Table 1.

To prevent obtained features with redundant information of the mentioned operation, a twolayer stacked convolutional layers are used to extract more accurate low-frequency features. Additionally, due to deeper network architecture, memory ability of shallow layers gets poorer on the whole network. Motivated by that, a signal enhancement idea is presented to extract long-distance features for resolving long-term dependency problem in deep network. That is, this signal enhancement is implemented by using a RL technique to merge input and output of GEB as the whole output of GEB, where its good result is validated ESRGCNN without the last Conv+ReLU (CR) and ESRGCNN without last CR and wide feature fusion (WFF) as illustrated in Table 1. To

 $\times 2$ $\times 3$ $\times 4$ Dataset Methods PSNR/SSIM PSNR/SSIM PSNR/SSIM Bicubic 30.24/0.8688 27.55/0.7742 26.00/0.7027 A+[61] 32.28/0.9056 29.13/0.8188 27.32/0.7491 RFL[50] 32.26/0.9040 29.05/0.8164 27.24/0.7451 SelfEx[22] 32.22/0.9034 29.16/0.8196 27.40/0.7518 CSCN[64] 32.56/0.9074 29.41/0.8238 27.64/0.7578 RED30 [46] 32.94/0.9144 29.61/0.8341 27.86/0.7718 DnCNN[71] 33.03/0.9128 29.81/0.8321 28.04/0.7672 TNRD[5] 32.51/0.9069 29.43/0.8232 27.66/0.7563 FDSR[44] 33.00/0.9042 29.61/0.8179 27.86/0.7500 SRCNN[10] 32.42/0.9063 27.49/0.7503 29.28/0.8209 FSRCNN[11] 32.63/0.9088 29.43/0.8242 27.59/0.7535 RCN[51] 32.77/0.9109 29.63/0.8269 27.79/0.7594 VDSR[29] 33.03/0.9124 29.77/0.8314 28.01/0.7674 DRCN[30] 29.76/0.8311 33.04/0.9118 28.02/0.7670 **CNF[49]** 33.38/0.9136 29.90/0.8322 28.15/0.7680 29.63/0.8269 LapSRN[34] 33.08/0.9130 28.19/0.7720 IDN[25] 33.30/0.9148 29.99/0.8354 28.25/0.7730 Set14 29.96/0.8349 28.21/0.7720 DRRN[55] 33.23/0.9136 BTSRN[13] 33.20/-29.90/-28.20/-MemNet[56] 33.28/0.9142 30.00/0.8350 28.26/0.7723 CARN-M[2] 33.26/0.9141 30.08/0.8367 28.42/0.7762 EEDS+[62] 33.21/0.9151 29.85/0.8339 28.13/0.7698 **DRFN[68]** 33.29/0.9142 30.06/0.8366 28.30/0.7737 MADNet- $L_1[35]$ 33.38/0.9161 30.21/0.8398 28.44/0.7780 MSDEPC[41] 32.94/0.9111 29.62/0.8279 27.79/0.7581 MADNet- $L_F[35]$ 30.20/0.8395 33.39/0.9161 28.45/0.7781 LESRCNN[60] 33.30/0.9145 30.16/0.8384 28.43/0.7776 26.27/0.6922 DIP-FKP[38] 27.06/0.7421 25.65/0.6764 DIP-FKP+USRNet[38] 27.76/0.7750 26.70/0.7383 28.18/0.8088 KOALAnet[31] 27.20/0.7541 30.35/0.8568 _ FALSR-C[6] 33.26/0.9140 _ SRCondenseNet[28] 33.23/0.9137 SPSR[45] 26.64/0.7930 29.83/0.8308 28.04/0.7669 DWSR[16] 33.07/0.9106 S-BayeSR [14] 28.08/0.7561 30.29/0.8413 ESRGCNN (Ours) 33.48/0.9166 28.57/0.7801

Table 5: Average PSNR/SSIM results of different SR methods for three different upscaling ($\times 2$, $\times 3$ and $\times 4$) on Set14.

make obtained low-frequency features from six GEBs smoother, we choose a CR to extract more accurate low-frequency features. The good performance of last CR is tested by ESRGCNN and ESRGCNN without the last CR in Table 1. Subsequently, to deal with varying scales, an adaptive upsampling operation with a flexible valve in Eq.(12) is presented to train a blind model. Also, it can transform obtained low-frequency features into high-frequency features. It acts a convolutional layer, which is used to construct a high-quality image.

Dataset	Methods	×2	$\times 3$	$\times 4$
Databet	wiethous	PSNR/SSIM	PSNR/SSIM	PSNR/SSIM
	Bicubic	29.56/0.8431	27.21/0.7385	25.96/0.6675
	A+[61]	31.21/0.8863	28.29/0.7835	26.82/0.7087
	RFL[50]	31.16/0.8840	28.22/0.7806	26.75/0.7054
	SelfEx[22]	31.18/0.8855	28.29/0.7840	26.84/0.7106
	CSCN[64]	31.40/0.8884	28.50/0.7885	27.03/0.7161
	RED30[46]	31.98/0.8974	28.92/0.7993	27.39/0.7286
	DnCNN[71]	31.90/0.8961	28.85/0.7981	27.29/0.7253
	TNRD[5]	31.40/0.8878	28.50/0.7881	27.00/0.7140
	FDSR[44]	31.87/0.8847	28.82/0.7797	27.31/0.7031
	SRCNN[10]	31.36/0.8879	28.41/0.7863	26.90/0.7101
	FSRCNN[11]	31.53/0.8920	28.53/0.7910	26.98/0.7150
	VDSR[29]	31.90/0.8960	28.82/0.7976	27.29/0.7251
	DRCN[30]	31.85/0.8942	28.80/0.7963	27.23/0.7233
	CNF[49]	31.91/0.8962	28.82/0.7980	27.32/0.7253
	LapSRN[34]	31.80/0.8950	-	27.32/0.7280
D 100	IDN[25]	32.08/0.8985	28.95/0.8013	27.41/0.7297
B100	DRRN[55]	32.05/0.8973	28.95/0.8004	27.38/0.7284
	BTSRN[13]	32.05/-	28.97/-	27.47/-
	MemNet[56]	32.08/0.8978	28.96/0.8001	27.40/0.7281
	CARN-M[2]	31.92/0.8960	28.91/0.8000	27.44/0.7304
	EEDS+[62]	31.95/0.8963	28.88/0.8054	27.35/0.7263
	DRFN[68]	32.02/0.8979	28.93/0.8010	27.39/0.7293
	MADNet- $L_1[35]$	32.04/0.8979	28.98/0.8023	27.47/0.7327
	MSDEPC[41]	31.64/0.8961	28.58/0.7918	27.10/0.7193
	MADNet- $L_F[35]$	32.05/0.8981	28.98/0.8023	27.47/0.7327
	LESRCNN[60]	31.95/0.8964	28.94/0.8012	27.47/0.7321
	DIP-FKP[38]	26.72/0.7089	25.96/0.6660	25.15/0.6354
	DIP-FKP+USRNet[38]	28.61/0.8206	27.29/0.7484	25.97/0.6902
	KOALAnet[31]	29.70/0.8248	-	26.97/0.7172
	FALSR-C[6]	31.96/0.8965	-	-
	SPSR[45]	25.51/0.6576	-	-
	DWSR[16]	31.80/0.8940	-	27.25/0.7240
	S-BayeSR [14]	27.21/0.7091	-	-
	ESRGCNN (Ours)	32.08/0.8978	29.05/0.8036	27.57/0.7348

Table 6: Average PSNR/SSIM results of different SR methods for three different upscaling ($\times 2$, $\times 3$ and $\times 4$) on B100.

4.5. Comparisons with state-of-the-arts

To comprehensively test the performance of ESRGCNN, quantitative and qualitative analysis are chosen to conduct experiments in this paper. Specifically, the quantitative analysis uses SR results both of average PSNR and SSIM, running time of recovering high-quality image, model complexities and perceptual quality, i.e., feature similarity index (FSIM) [72] of popular SR methods, including Bicubic [54], A+ [61], RFL [50], self-exemplars super-resolution (SelfEx) [22], 30-layer residual encoder-decoder network (RED30) [46], the cascade of sparse coding based networks (CSCN) [64], trainable nonlinear reaction diffusion (TNRD) [5], a denoising convolutional neural network (DnCNN) [71], fast dilated super-resolution convolutional network (FDSR) [44], SRCNN [10], residue context network (RCN) [51], VDSR [29], context-wise network fusion (CNF) [49], Laplacian super-resolution network (LapSRN) [34], information distillation network (IDN) [25], DRRN [55], balanced two-stage residual networks (BTSRN) [13], MemNet

	×2	×3	$\times 4$
Model			PSNR/SSIM
Bicubic			23.14/0.6577
			24.32/0.7183
			24.19/0.7096
			24.79/0.7374
			25.35/0.7587
			25.20/0.7521
			24.61/0.7291
			25.27/0.7417
			24.52/0.7221
			24.62/0.7280
E 4			25.18/0.7524
		27.15/0.8276	25.14/0.7510
		-	25.21/0.7560
			25.41/0.7632
			25.44/0.7638
2 3			25.74-
			25.50/0.7630
CARN-M[2]	30.83/0.9233	26.86/0.8263	25.63/0.7688
DRFN[68]	31.08/0.9179	27.43/0.8359	25.45/0.7629
MADNet- $L_1[35]$	31.62/0.9233	27.77/0.8439	25.76/0.7746
MADNet- L_F [35]	31.59/0.9234	27.78/0.8439	25.77/0.7751
LESRCNN[60]	31.45/0.9207	27.76/0.8424	25.78/0.7739
DIP-FKP[38]	24.33/0.7069	23.47/0.6588	22.89/0.6327
DIP-FKP+USRNet[38]	26.46/0.8203	24.84/0.7510	23.89/0.7078
KOALAnet[31]	27.19/0.8318	-	24.71/0.7427
FALSR-C[6]	31.24/0.9187	-	-
SRCondenseNet[28]	31.24/0.9190	-	-
	24.80/0.9481	-	-
		-	25.26/0.7548
	25.50/0.7528	-	-
ESRGCNN (Ours)	32.02/0.9222	28.14/0.8512	26.10/0.7850
	$\begin{array}{c} \text{MADNet-}L_1[35]\\ \text{MADNet-}L_F[35]\\ \text{LESRCNN[60]}\\ \text{DIP-FKP[38]}\\ \text{DIP-FKP+USRNet[38]}\\ \text{KOALAnet[31]}\\ \text{FALSR-C[6]}\\ \text{SRCondenseNet[28]}\\ \text{SPSR[45]}\\ \text{DWSR[16]}\\ \text{S-BayeSR [14]} \end{array}$	BicubicPSNR/SSIMBicubic $26.88/0.8403$ A+[61] $29.20/0.8938$ RFL[50] $29.11/0.8904$ SelfEx[22] $29.54/0.8967$ RED30[46] $30.91/0.9159$ DnCNN[71] $30.74/0.9139$ TNRD[5] $29.70/0.8994$ FDSR[44] $30.91/0.9088$ SRCNN[10] $29.50/0.8946$ FSRCNN[11] $29.88/0.9020$ VDSR[29] $30.76/0.9140$ DRCN[30] $30.75/0.9133$ LapSRN[34] $30.41/0.9100$ IDN[25] $31.23/0.9188$ BTSRN[13] $31.63/-$ MemNet[56] $31.31/0.9195$ CARN-M[2] $30.83/0.9233$ DRFN[68] $31.08/0.9179$ MADNet- L_F [35] $31.59/0.9234$ LESRCNN[60] $31.45/0.9207$ DIP-FKP[38] $24.33/0.7069$ DIP-FKP[38] $24.33/0.7069$ DIP-FKP[38] $24.33/0.7069$ DIP-FKP+USRNet[38] $26.46/0.8203$ KOALAnet[31] $27.19/0.8318$ FALSR-C[6] $31.24/0.9187$ SRCondenseNet[28] $31.24/0.9187$ SRCondenseNet[28] $31.24/0.9187$ SRCondenseNet[28] $31.24/0.9187$ SRCondenseNet[28] $31.24/0.9187$ SRCondenseNet[28] $31.24/0.9162$ S-BayeSR [14] $25.50/0.7528$	ModelPSNR/SSIMPSNR/SSIMBicubic $26.88/0.8403$ $24.46/0.7349$ A+[61] $29.20/0.8938$ $26.03/0.7973$ RFL[50] $29.11/0.8904$ $25.86/0.7900$ SelfEx[22] $29.54/0.8967$ $26.44/0.8088$ RED30[46] $30.91/0.9159$ $27.31/0.8303$ DnCNN[71] $30.74/0.9139$ $27.15/0.8276$ TNRD[5] $29.70/0.8994$ $26.42/0.8076$ FDSR[44] $30.91/0.9088$ $27.23/0.8190$ SRCNN[10] $29.50/0.8946$ $26.24/0.7989$ FSRCNN[11] $29.88/0.9020$ $26.43/0.8080$ VDSR[29] $30.76/0.9140$ $27.14/0.8279$ DRCN[30] $30.75/0.9133$ $27.15/0.8276$ LapSRN[34] $30.41/0.9100$ -IDN[25] $31.27/0.9196$ $27.42/0.8359$ DRRN[55] $31.23/0.9188$ $27.53/0.8378$ BTSRN[13] $31.63/ 27.75/-$ MemNet[56] $31.10.9195$ $27.56/0.8376$ CARN-M[2] $30.83/0.9233$ $26.86/0.8263$ DRFN[68] $31.08/0.9179$ $27.43/0.8359$ MADNet- $L_F[35]$ $31.59/0.9234$ $27.78/0.8439$ LESRCNN[60] $31.45/0.9207$ $27.76/0.8424$ DIP-FKP[38] $24.33/0.7069$ $23.47/0.6588$ DIP-FKP+USRNet[38] $26.46/0.8203$ $24.84/0.7510$ KOALAnet[31] $27.19/0.8318$ -SRCondenseNet[28] $31.24/0.9187$ -SPSR[45] $24.80/0.9481$ -DWSR[16] $30.46/0.9162$ -S-BayeSR [14] $25.50/0.7528$ -

Table 7: Average PSNR/SSIM results of different SR methods for three different upscaling ($\times 2$, $\times 3$ and $\times 4$) on U100.

[56], cascading residual network mobile (CARN-M) [2], end-to-end deep and shallow network (EEDS+) [62], deep recurrent fusion network (DRFN) [68], multiscale a dense lightweight network with L1 loss (MADNet- L_1) [35], multiscale a dense lightweight network with enhanced LF loss (MADNet- L_F) [35], multi-scale deep encoder-decoder with phase congruency (MSDEPC) [41], LESRCNN [60], DIP-FKP[38], DIP-FKP+USRNet[38], kernel-oriented adaptive local adjustment network (KOALAnet)[31], fast, accurate and lightweight super-resolution architectures and models (FALSR-C)[6], SRCondenseNet[28], structure-preserving super resolution method (SPSR)[45], residual dense network (RDN) [74], channel-wise and spatial feature modulation (CSFM) [21], super-resolution feedback network (SRFBN) [37], deep wavelet super-resolution (DWSR)[16], S-BayeSR [14], coarse-to-fine super-resolution CNN (CFSRCNN) [59] on four benchmark datasets, i.e., Set5 [3], Set14 [3], B100 [47] and U100 [22] to verify the SISR performance of the ESRGCNN. Quantitative analysis uses predicted SR images of different methods

Methods	PSNR(dB)	SSIM
RDN [74]	27.72	0.7419
CSFM [21]	27.76	0.7432
SRFBN [37]	27.72	0.7409
CFSRCNN [59]	27.53	0.7333
ESRGCNN (Ours)	27.57	0.7348

Table 8: Average PSNR/SSIM results of different SR methods for $\times 4$ upscaling on B100.

to visually test the SR effect of ESRGCNN.

Quantitative analysis: We select indexes of PSNR and SSIM on Set5, Set14, B100 and U100 to verify the SR performance of different techniques in Tables 4-7, where red and blue lines are symbolized as the highest and second SISR results, respectively.

In Table 4, we see that ESRGCNN is superior to other popular SR methods, i.e., CARN-M, MADNet- L_F and LESRCNN in terms of PSNR on Set5 for $\times 3$ and $\times 4$ upscaling, respectively. Also, as illustrated in Tables 4-7, ESRGCNN almost achieves the best performance for all the three scales (i.e., $\times 2$, $\times 3$ and $\times 4$). For instance, the ESRGCNN obtains a notable gain of 0.12dB in PSNR and 0.0020 in SSIM on Set14 than that of the second MADNet- L_F for $\times 4$ upscaling in Table 5. Also, ESRGCNN implements an excellent PSNR gain over the second MADNet- L_F by 0.36dB and a significant SSIM gain over the second MADNet- L_F by 0.0073 on U100 for $\times 3$ upscaling as reported in Table 7. Besides, the proposed ESRGCNN outperforms the state-of-thearts, including RDN, CSFM, SRFM and CFSRCNN on large dataset of B100 for SISR as given in Table 8, where the best and second SISR performance are remarked as red line and blue line, respectively. To verify validity of our ESRGCNN, we choose deep network cascade (DNC) [37], fuzzy deep CNN (FDCNN)[15], adaptive network based fuzzy inference system (ANFIS) [27] and image super-resolution method via a weighted random forest model (SWRF) [43] as comparative methods for an image super-resolution with a certain scene. As shown in Tables 9 and 10, our proposed method is superior to other popular super-resolution methods in certain scene. These materials above prove that the proposed ESRGCNN has good robustness for recovering LR images of different background.

It is known that execution time and complexity are important metrics for digital devices [59]. Inspired by that, using six popular SR methods, i.e., VDSR, DRRN, MemNet, RDN, SRFBN and CRAN-M to predict high-quality images of different sizes (i.e., 256×256 , 512×512 and 1024×1024) with $\times 2$ upscaling for testing running time of these methods. From Table 11, we can see that the ESRGCNN obtains the fastest recovering speed in SISR. Also, eight SR networks (i.e., VDSR, DnCNN, DRCN, MemNet, CSFM, RDN, SRFBN and CFSRCNN) are used to conduct experiments for comparing complexity of ESRGCNN. Specifically, total parameters and flops [57] in Table 12 are denoted as complexity of computational cost and memory consumption for predicting SR images of size 166×166 . Table 10 reports the ESRGCNN takes the fewest number of flops for restoring HR images. Besides, FSIM value of perceptual quality is used to evaluate the visual effect of different SR. Table 13 shows that our ESRGCNN achieves better effects in FSIM values in comparison with other SR methods on B100 for $\times 2$, $\times 3$ and $\times 4$, respectively. Besides, the best and second performance are listed by red line and blue line in Tables 11-13, respectively.



Figure 4: Visual effect of different methods for ×3 upscaling on U100. Also, obtained PSNR and SSIM of these methods are given as follows. (a) Bicubic (26.19 dB/0.7295), (b) VDSR (28.44 dB/0.8077), (c) DRCN (28.40 dB/0.8074), (d) CARN-M (28.90 dB/0.8171), (e) LESRCNN (29.06 dB/0.8199), (f) CFSRCNN (29.55 dB/0.8298), (g) ACNet (29.53 dB/0.8289) and (h) ESRGCNN (Ours) (29.58 dB/0.8303).

Table 9: Performance of different SR methods on a parrot image for ×3 upscaling.

Methods	PSNR	SSIM
DNC [7]	30.18	0.913
FDCNN [15]	35.47	0.957
ESRGCNN (Ours)	37.69	0.969

Table 10: Performance of different SR methods on a butterfly image for $\times 2$ upscaling.

Methods	PSNR	SSIM
ANFIS [27]	29.94	0.942
SWRF [43]	32.19	-
ESRGCNN (Ours)	39.80	0.981

Qualitative analysis: Four SR methods (i.e., Bicubic, CARN-M, LESRCNN and ESRGCNN) on U100 for $\times 3$ upscaling and B100 for $\times 2$ upscaling are used to construct high-quality images,




Figure 5: Visual effect of different methods for $\times 2$ upscaling on B100. Also, obtained PSNR and SSIM of these methods are given as follows. (a) Bicubic (27.63 dB/0.8220), (b) VDSR (30.50 dB/0.8956), (c) DRCN (30.47 dB/0.8938), (d) CARN-M (30.60 dB/0.8967), (e) LESRCNN (30.94 dB/0.8987), (f) CFSRCNN (31.43 dB/0.9067), (g) ACNet (31.24 dB/0.9036) and (h) ESRGCNN (Ours) (31.56 dB/0.9085).

Table 11: Running time (s) of different SR methods on recovering HR images of sizes 256×256 , 512×512 and 1024×1024 for $\times 2$ upcaling.

Single image super-resolution					
Size	256×256	256×256 512×512 102			
VDSR[29]	0.0172	0.0575	0.2126		
DRRN[55]	3.063	8.050	25.23		
MemNet[56]	0.8774	3.605	14.69		
RDN [74]	0.0553	0.2232	0.9124		
SRFBN [37]	0.0761	0.2508	0.9787		
CARN-M[2]	0.0159	0.0199	0.0320		
ESRGCNN (Ours)	0.0157	0.0185	0.0294		

Table 12: Complexities of different SR methods for $\times 2$ upscaling.

Methods	Parameters	Flops
VDSR[29]	665K	18.32G
DnCNN[71]	556K	15.32G
DRCN[30]	1,774K	48.88G
MemNet[56]	677K	18.66G
CSFM [21]	12,841K	89.26G
RDN [74]	21,937K	151.92G
SRFBN [37]	3,631K	26.57G
CFSRCNN [59]	1,200K	13.64G
ESRGCNN (Ours)	1,238K	9.33G

Dataset	Methods	$\times 2$	$\times 3$	$\times 4$
	A+[61]	0.9851	0.9734	0.9592
	SelfEx[22]	0.9976	0.9894	0.9760
B100	SRCNN[10]	0.9974	0.9882	0.9712
DIOU	CARN-M[2]	0.9979	0.9898	0.9765
	LESRCNN[60]	0.9979	0.9903	0.9774
	ESRGCNN (Ours)	0.9980	0.9905	0.9777

Table 13: FSIM values of different SR methods for $\times 2$, $\times 3$ and $\times 4$ upscaling on B100.

respectively. To easier observe definition of predicted SR images of different methods, one area of the predicted SR image is amplified as observation area. It is known that the observation area has higher clarity, the corresponding SR method has better SR effect. Figs. 4-5 show that selected regions by ESRGCNN are clearer than that of other SR methods, which show the ESRGCNN is very competitive in visual effect of SISR. According to mentioned quantitative analysis and qualitative analysis, we can see that the proposed ESRGCNN is very suitable to SISR on digital devices.

5. Conclusion

This paper presents an enhanced super-resolution group CNN (ESRGCNN) for SISR. ES-RGCNN enhances the effect of deep and wide channel features by correlations of different channels to extract more accurate low-frequency information for SISR. Also, taking long-term dependence problem of deep network into consideration, a signal enhancement operation is fused into ESRGCNN for inheriting more long-distance contextual information. Besides, to deal with low-resolution images of different sizes, an adaptive up-sampling operation is applied to achieve a SR model. Comprehensive experiments on several benchmark datasets prove that ESRGCNN achieves an excellent effect among SISR results, SISR efficiency, SR model complexity and visual quality. We will use signal processing techniques, math ideas and deep learning theory to design lightweight CNNs for blind image super-resolution in the future.

Acknowledgments

This work was supported in part by the Fundamental Research Funds for the Central Universities, China under Grant D5000210966, Shenzhen-Hong Kong Innovation Circle Category D Project, China SGDX2019081623300177 (CityU 9240008), and in part by Ministry of science and Technology, Taiwan, under Grant 110-2634-F-007-015-.

References

- Agustsson, E., Timofte, R., 2017. Ntire 2017 challenge on single image super-resolution: Dataset and study, in: Proceedings of the IEEE Conference on Computer Vision and Pattern Recognition Workshops, pp. 126–135.
- [2] Ahn, N., Kang, B., Sohn, K.A., 2018. Fast, accurate, and lightweight super-resolution with cascading residual network, in: Proceedings of the European Conference on Computer Vision (ECCV), pp. 252–268.
- [3] Bevilacqua, M., Roumy, A., Guillemot, C., Alberi-Morel, M.L., 2012. Low-complexity single-image superresolution based on nonnegative neighbor embedding .

- [4] Chang, H., Yeung, D.Y., Xiong, Y., 2004. Super-resolution through neighbor embedding, in: Proceedings of the 2004 IEEE Computer Society Conference on Computer Vision and Pattern Recognition, 2004. CVPR 2004., IEEE. pp. I–I.
- [5] Chen, Y., Pock, T., 2016. Trainable nonlinear reaction diffusion: A flexible framework for fast and effective image restoration. IEEE transactions on pattern analysis and machine intelligence 39, 1256–1272.
- [6] Chu, X., Zhang, B., Ma, H., Xu, R., Li, Q., 2021. Fast, accurate and lightweight super-resolution with neural architecture search, in: 2020 25th International Conference on Pattern Recognition (ICPR), IEEE. pp. 59–64.
- [7] Cui, Z., Chang, H., Shan, S., Zhong, B., Chen, X., 2014. Deep network cascade for image super-resolution, in: European Conference on Computer Vision, Springer. pp. 49–64.
- [8] Dai, T., Cai, J., Zhang, Y., Xia, S.T., Zhang, L., 2019. Second-order attention network for single image superresolution, in: Proceedings of the IEEE/CVF Conference on Computer Vision and Pattern Recognition, pp. 11065–11074.
- [9] Deng, L.J., Guo, W., Huang, T.Z., 2015. Single-image super-resolution via an iterative reproducing kernel hilbert space method. IEEE Transactions on Circuits and Systems for Video Technology 26, 2001–2014.
- [10] Dong, C., Loy, C.C., He, K., Tang, X., 2015. Image super-resolution using deep convolutional networks. IEEE transactions on pattern analysis and machine intelligence 38, 295–307.
- [11] Dong, C., Loy, C.C., Tang, X., 2016. Accelerating the super-resolution convolutional neural network, in: European conference on computer vision, Springer. pp. 391–407.
- [12] Douillard, C., Jézéquel, M., Berrou, C., Electronique, D., Picart, A., Didier, P., Glavieux, A., 1995. Iterative correction of intersymbol interference: turbo-equalization. European transactions on telecommunications 6, 507–511.
- [13] Fan, Y., Shi, H., Yu, J., Liu, D., Han, W., Yu, H., Wang, Z., Wang, X., Huang, T.S., 2017. Balanced two-stage residual networks for image super-resolution, in: Proceedings of the IEEE Conference on Computer Vision and Pattern Recognition Workshops, pp. 161–168.
- [14] Gao, S., Zhuang, X., 2022. Bayesian image super-resolution with deep modeling of image statistics. IEEE Transactions on Pattern Analysis and Machine Intelligence.
- [15] Greeshma, M., Bindu, V., 2017. Single image super resolution using fuzzy deep convolutional networks, in: 2017 International Conference on Technological Advancements in Power and Energy (TAP Energy), IEEE. pp. 1–6.
- [16] Guo, T., Seyed Mousavi, H., Huu Vu, T., Monga, V., 2017. Deep wavelet prediction for image super-resolution, in: Proceedings of the IEEE conference on computer vision and pattern recognition workshops, pp. 104–113.
- [17] Han, H., Ren, Z., Li, L., Zhu, Z., 2021. Automatic modulation classification based on deep feature fusion for high noise level and large dynamic input. Sensors 21, 2117.
- [18] Hong, D., Gao, L., Yokoya, N., Yao, J., Chanussot, J., Du, Q., Zhang, B., 2020. More diverse means better: Multimodal deep learning meets remote-sensing imagery classification. IEEE Transactions on Geoscience and Remote Sensing 59, 4340–4354.
- [19] Hong, D., Han, Z., Yao, J., Gao, L., Zhang, B., Plaza, A., Chanussot, J., 2021. Spectralformer: Rethinking hyperspectral image classification with transformers. IEEE Transactions on Geoscience and Remote Sensing.
- [20] Hore, A., Ziou, D., 2010. Image quality metrics: Psnr vs. ssim, in: 2010 20th international conference on pattern recognition, IEEE. pp. 2366–2369.
- [21] Hu, Y., Li, J., Huang, Y., Gao, X., 2019. Channel-wise and spatial feature modulation network for single image super-resolution. IEEE Transactions on Circuits and Systems for Video Technology 30, 3911–3927.
- [22] Huang, J.B., Singh, A., Ahuja, N., 2015. Single image super-resolution from transformed self-exemplars, in: Proceedings of the IEEE conference on computer vision and pattern recognition, pp. 5197–5206.
- [23] Hui, Z., Gao, X., Yang, Y., Wang, X., 2019. Lightweight image super-resolution with information multidistillation network, in: Proceedings of the 27th ACM International Conference on Multimedia, pp. 2024–2032.
- [24] Hui, Z., Li, J., Gao, X., Wang, X., 2021. Progressive perception-oriented network for single image superresolution. Information Sciences 546, 769–786.
- [25] Hui, Z., Wang, X., Gao, X., 2018. Fast and accurate single image super-resolution via information distillation network, in: Proceedings of the IEEE conference on computer vision and pattern recognition, pp. 723–731.
- [26] Ismail, M., Shang, C., Yang, J., Shen, Q., 2021. Sparse data-based image super-resolution with anfis interpola-

tion. Neural Computing and Applications, 1–13.

- [27] Ismail, M., Yang, J., Shang, C., Shen, Q., 2020. Image super resolution with sparse data using anfis interpolation, in: 2020 IEEE International Conference on Fuzzy Systems (FUZZ-IEEE), IEEE. pp. 1–7.
- [28] Jain, V., Bansal, P., Singh, A.K., Srivastava, R., 2018. Efficient single image super resolution using enhanced learned group convolutions, in: International Conference on Neural Information Processing, Springer. pp. 466– 475.
- [29] Kim, J., Lee, J.K., Lee, K.M., 2016a. Accurate image super-resolution using very deep convolutional networks, in: Proceedings of the IEEE conference on computer vision and pattern recognition, pp. 1646–1654.
- [30] Kim, J., Lee, J.K., Lee, K.M., 2016b. Deeply-recursive convolutional network for image super-resolution, in: Proceedings of the IEEE conference on computer vision and pattern recognition, pp. 1637–1645.
- [31] Kim, S.Y., Sim, H., Kim, M., 2021. Koalanet: Blind super-resolution using kernel-oriented adaptive local adjustment, in: Proceedings of the IEEE/CVF Conference on Computer Vision and Pattern Recognition, pp. 10611–10620.
- [32] Kingma, D.P., Ba, J., 2014. Adam: A method for stochastic optimization. arXiv preprint arXiv:1412.6980.
- [33] Krizhevsky, A., Sutskever, I., Hinton, G.E., 2012. Imagenet classification with deep convolutional neural networks. Advances in neural information processing systems 25, 1097–1105.
- [34] Lai, W.S., Huang, J.B., Ahuja, N., Yang, M.H., 2017. Deep laplacian pyramid networks for fast and accurate super-resolution, in: Proceedings of the IEEE conference on computer vision and pattern recognition, pp. 624– 632.
- [35] Lan, R., Sun, L., Liu, Z., Lu, H., Pang, C., Luo, X., 2020a. Madnet: a fast and lightweight network for singleimage super resolution. IEEE transactions on cybernetics.
- [36] Lan, R., Sun, L., Liu, Z., Lu, H., Su, Z., Pang, C., Luo, X., 2020b. Cascading and enhanced residual networks for accurate single-image super-resolution. IEEE transactions on cybernetics.
- [37] Li, Z., Yang, J., Liu, Z., Yang, X., Jeon, G., Wu, W., 2019. Feedback network for image super-resolution, in: Proceedings of the IEEE/CVF Conference on Computer Vision and Pattern Recognition, pp. 3867–3876.
- [38] Liang, J., Zhang, K., Gu, S., Van Gool, L., Timofte, R., 2021. Flow-based kernel prior with application to blind super-resolution, in: Proceedings of the IEEE/CVF Conference on Computer Vision and Pattern Recognition, pp. 10601–10610.
- [39] Liang, M., Du, J., Li, L., Xue, Z., Wang, X., Kou, F., Wang, X., 2020. Video super-resolution reconstruction based on deep learning and spatio-temporal feature self-similarity. IEEE Transactions on Knowledge and Data Engineering.
- [40] Lim, B., Son, S., Kim, H., Nah, S., Mu Lee, K., 2017. Enhanced deep residual networks for single image superresolution, in: Proceedings of the IEEE conference on computer vision and pattern recognition workshops, pp. 136–144.
- [41] Liu, H., Fu, Z., Han, J., Shao, L., Hou, S., Chu, Y., 2019. Single image super-resolution using multi-scale deep encoder-decoder with phase congruency edge map guidance. Information Sciences 473, 44–58.
- [42] Liu, P., Zhang, H., Zhang, K., Lin, L., Zuo, W., 2018. Multi-level wavelet-cnn for image restoration, in: Proceedings of the IEEE conference on computer vision and pattern recognition workshops, pp. 773–782.
- [43] Liu, Z.S., Siu, W.C., Huang, J.J., 2017. Image super-resolution via weighted random forest, in: 2017 IEEE International Conference on Industrial Technology (ICIT), IEEE. pp. 1019–1023.
- [44] Lu, Z., Yu, Z., Yali, P., Shigang, L., Xiaojun, W., Gang, L., Yuan, R., 2018. Fast single image super-resolution via dilated residual networks. IEEE Access 7, 109729–109738.
- [45] Ma, C., Rao, Y., Cheng, Y., Chen, C., Lu, J., Zhou, J., 2020. Structure-preserving super resolution with gradient guidance, in: Proceedings of the IEEE/CVF Conference on Computer Vision and Pattern Recognition, pp. 7769–7778.
- [46] Mao, X.J., Shen, C., Yang, Y.B., 2016. Image restoration using very deep convolutional encoder-decoder networks with symmetric skip connections. arXiv preprint arXiv:1603.09056.
- [47] Martin, D., Fowlkes, C., Tal, D., Malik, J., 2001. A database of human segmented natural images and its application to evaluating segmentation algorithms and measuring ecological statistics, in: Proceedings Eighth IEEE International Conference on Computer Vision. ICCV 2001, IEEE. pp. 416–423.
- [48] Purkait, P., Pal, N.R., Chanda, B., 2014. A fuzzy-rule-based approach for single frame super resolution. IEEE

Transactions on Image processing 23, 2277–2290.

- [49] Ren, H., El-Khamy, M., Lee, J., 2017. Image super resolution based on fusing multiple convolution neural networks, in: Proceedings of the IEEE Conference on Computer Vision and Pattern Recognition Workshops, pp. 54–61.
- [50] Schulter, S., Leistner, C., Bischof, H., 2015. Fast and accurate image upscaling with super-resolution forests, in: Proceedings of the IEEE conference on computer vision and pattern recognition, pp. 3791–3799.
- [51] Shi, Y., Wang, K., Chen, C., Xu, L., Lin, L., 2017. Structure-preserving image super-resolution via contextualized multitask learning. IEEE transactions on multimedia 19, 2804–2815.
- [52] Simonyan, K., Zisserman, A., 2014. Very deep convolutional networks for large-scale image recognition. arXiv preprint arXiv:1409.1556.
- [53] Song, H., Xu, W., Liu, D., Liu, B., Liu, Q., Metaxas, D.N., 2021. Multi-stage feature fusion network for video super-resolution. IEEE Transactions on Image Processing 30, 2923–2934.
- [54] Sun, J., Xu, Z., Shum, H.Y., 2008. Image super-resolution using gradient profile prior, in: 2008 IEEE Conference on Computer Vision and Pattern Recognition, IEEE. pp. 1–8.
- [55] Tai, Y., Yang, J., Liu, X., 2017a. Image super-resolution via deep recursive residual network, in: Proceedings of the IEEE conference on computer vision and pattern recognition, pp. 3147–3155.
- [56] Tai, Y., Yang, J., Liu, X., Xu, C., 2017b. Memnet: A persistent memory network for image restoration, in: Proceedings of the IEEE international conference on computer vision, pp. 4539–4547.
- [57] Tian, C., Fei, L., Zheng, W., Xu, Y., Zuo, W., Lin, C.W., 2020a. Deep learning on image denoising: An overview. Neural Networks .
- [58] Tian, C., Xu, Y., Zuo, W., 2020b. Image denoising using deep cnn with batch renormalization. Neural Networks 121, 461–473.
- [59] Tian, C., Xu, Y., Zuo, W., Zhang, B., Fei, L., Lin, C.W., 2020c. Coarse-to-fine cnn for image super-resolution. IEEE Transactions on Multimedia .
- [60] Tian, C., Zhuge, R., Wu, Z., Xu, Y., Zuo, W., Chen, C., Lin, C.W., 2020d. Lightweight image super-resolution with enhanced cnn. Knowledge-Based Systems 205, 106235.
- [61] Timofte, R., De Smet, V., Van Gool, L., 2014. A+: Adjusted anchored neighborhood regression for fast superresolution, in: Asian conference on computer vision, Springer. pp. 111–126.
- [62] Wang, Y., Wang, L., Wang, H., Li, P., 2019. End-to-end image super-resolution via deep and shallow convolutional networks. IEEE Access 7, 31959–31970.
- [63] Wang, Z., Chen, J., Hoi, S.C., 2020. Deep learning for image super-resolution: A survey. IEEE transactions on pattern analysis and machine intelligence.
- [64] Wang, Z., Liu, D., Yang, J., Han, W., Huang, T., 2015. Deep networks for image super-resolution with sparse prior, in: Proceedings of the IEEE international conference on computer vision, pp. 370–378.
- [65] Yang, A., Yang, B., Ji, Z., Pang, Y., Shao, L., 2020. Lightweight group convolutional network for single image super-resolution. Information Sciences 516, 220–233.
- [66] Yang, W., Wang, W., Zhang, X., Sun, S., Liao, Q., 2019a. Lightweight feature fusion network for single image super-resolution. IEEE Signal Processing Letters 26, 538–542.
- [67] Yang, W., Zhang, X., Tian, Y., Wang, W., Xue, J.H., Liao, Q., 2019b. Deep learning for single image superresolution: A brief review. IEEE Transactions on Multimedia 21, 3106–3121.
- [68] Yang, X., Mei, H., Zhang, J., Xu, K., Yin, B., Zhang, Q., Wei, X., 2018. Drfn: Deep recurrent fusion network for single-image super-resolution with large factors. IEEE Transactions on Multimedia 21, 328–337.
- [69] Zhang, H., Zhang, Y., Li, H., Huang, T.S., 2012a. Generative bayesian image super resolution with natural image prior. IEEE Transactions on Image processing 21, 4054–4067.
- [70] Zhang, J., Zhao, C., Xiong, R., Ma, S., Zhao, D., 2012b. Image super-resolution via dual-dictionary learning and sparse representation, in: 2012 IEEE international symposium on circuits and systems (ISCAS), IEEE. pp. 1688–1691.
- [71] Zhang, K., Zuo, W., Chen, Y., Meng, D., Zhang, L., 2017. Beyond a gaussian denoiser: Residual learning of deep cnn for image denoising. IEEE transactions on image processing 26, 3142–3155.
- [72] Zhang, L., Zhang, L., Mou, X., Zhang, D., 2011. Fsim: A feature similarity index for image quality assessment. IEEE transactions on Image Processing 20, 2378–2386.

- [73] Zhang, Y., Li, K., Li, K., Wang, L., Zhong, B., Fu, Y., 2018a. Image super-resolution using very deep residual channel attention networks, in: Proceedings of the European conference on computer vision (ECCV), pp. 286– 301.
- [74] Zhang, Y., Tian, Y., Kong, Y., Zhong, B., Fu, Y., 2018b. Residual dense network for image super-resolution, in: Proceedings of the IEEE conference on computer vision and pattern recognition, pp. 2472–2481.
- [75] Zhao, X., Zhang, Y., Zhang, T., Zou, X., 2019. Channel splitting network for single mr image super-resolution. IEEE Transactions on Image Processing 28, 5649–5662.
- [76] Zhou, Y., Du, X., Wang, M., Huo, S., Zhang, Y., Kung, S.Y., 2021. Cross-scale residual network: A general framework for image super-resolution, denoising, and deblocking. IEEE Transactions on Cybernetics .