# GALOIS: Boosting Deep Reinforcement Learning via Generalizable Logic Synthesis

Yushi Cao<sup>2</sup>,\* Zhiming Li<sup>2</sup>,\*, Tianpei Yang<sup>1,3,†</sup>, Hao Zhang<sup>1</sup>, Yan Zheng<sup>1,†</sup>

Yi Li<sup>2</sup> Jianye Hao<sup>1</sup> Yang Liu<sup>2</sup>

<sup>1</sup>Tianjin University, Tianjin, China

<sup>2</sup>Nanyang Technological University, Singapore

<sup>3</sup>University of Alberta, Canada

### **Abstract**

Despite achieving superior performance in human-level control problems, unlike humans, deep reinforcement learning (DRL) lacks high-order intelligence (e.g., logic deduction and reuse), thus it behaves ineffectively than humans regarding learning and generalization in complex problems. Previous works attempt to directly synthesize a white-box logic program as the DRL policy, manifesting logic-driven behaviors. However, most synthesis methods are built on imperative or declarative programming, and each has a distinct limitation, respectively. The former ignores the cause-effect logic during synthesis, resulting in low generalizability across tasks. The latter is strictly proof-based, thus failing to synthesize programs with complex hierarchical logic. In this paper, we combine the above two paradigms together and propose a novel Generalizable Logic Synthesis (GALOIS) framework to synthesize hierarchical and strict cause-effect logic programs. GA-LOIS leverages the program sketch and defines a new sketch-based hybrid program language for guiding the synthesis. Based on that, GALOIS proposes a sketchbased program synthesis method to automatically generate white-box programs with generalizable and interpretable cause-effect logic. Extensive evaluations on various decision-making tasks with complex logic demonstrate the superiority of GALOIS over mainstream baselines regarding the asymptotic performance, generalizability, and great knowledge reusability across different environments.

# 1 Introduction

Deep reinforcement learning (DRL) has achieved great breakthroughs in various domains like robotics control [24], video game [21], finance trading [43], etc. Despite its sheer success, DRL models still perform less effective learning and generalization abilities than humans in solving long sequential decision-making problems, especially those requiring complex logic to solve [13, 35]. For example, a seemingly simple task for a robot arm to put an object into a drawer is hard to solve due to the complex intrinsic logic (e.g., open the drawer, pick the object, place the object, close the drawer) [30]. Additionally, DRL policies are also hard to interpret since the result-generating processes of the neural network remain opaque to humans due to its black-box nature [13, 25].

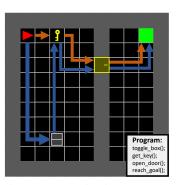
To mitigate the above challenges, researchers seek the programming language, making the best of both connectionism [27] and symbolism [38], to generate white-box programs as the policy to execute logic-driven and explainable behaviors for task-solving. Logic contains explainable task-solving knowledge that naturally can generalize across similar tasks. Therefore, attempts have

<sup>\*</sup>Equal contribution.

<sup>†</sup>Corresponding authors: Yan Zheng (yanzheng@tju.edu.cn) and Tianpei Yang (tpyang@tju.edu.cn).

been made to introduce human-defined prior logic into the DRL models [42]. Human written logic programs is found to be an effective way to improve the learning performance and zeroshot generalization [35]. However, such a manner requires manually written logic programs beforehand for each new environment, motivating an urgent need of automatic program synthesis.

Existing program synthesis approaches can be categorized into two major paradigms: imperative and declarative programming [5, 32, 26], each has its distinct limitation. The imperative programming aims to synthesize multiple sub-programs, each has a different ability to solve the problem, and combine them sequentially as a whole program [39, 12, 14]. However, programs synthesized in such a way has limited generalizability and interpretability since the imperative programming only specify the post-condition (effect) while ignores the pre-condition (cause) of each sub-program, which is regarded as a flawed reflection of causation [7] that is prone to aliasing. In other words, the agent will arbitrarily follow the synthesized program sequentially without knowing why (i.e., cause-effect logic). For example, assume a task in Figure 1 that requires the agent to open the box, get the key, Figure 1: A motivating example. open the door, then reach the goal. The synthesized imperative pro-



gram would contain sub-programs: toggle\_box(); get\_key(); open\_door(); reach\_goal(), each should be executed sequentially (the blue path). However, when applying such a program to another similar task with minor logical differences: the key is placed outside the box, meaning the agent does not need to open the box. The synthesized program becomes sub-optimal as the agent will always follow the program to open the box first. However, the optimal policy should directly head for the key and ignores the box (denoted as the orange path).

On the other side, declarative programming aims to synthesize programs with explicit cause-effect logic [13, 9] in the form of first-order logic (FOL) [23], requiring the programs to be built on the proof system (i.e., verify the trigger condition given the facts, then decide which rule should be activated) [4]. However, due to the trait of FOL, programs synthesized in this way lack hierarchical logic and thus are ineffective in solving complex tasks [1].

To combine the advantages of both paradigms and synthesize program with hierarchical cause-effect logic, we propose a novel Generalizable Logic Synthesis (GALOIS) framework<sup>3</sup> for further boosting the learning ability, generalizability and interpretability of DRL. First, GALOIS introduces the concept of the program sketch [34] and defines a new hybrid sketch-based domain-specific language (DSL), including the syntax and semantic specifications, allowing synthesizing programs with hierarchical logic and strict cause-effect logic at the same time. Beyond that, GALOIS propose a sketch-based program synthesis method extended from the differentiable inductive logic programming [10], constructing a general way to synthesize hierarchical logic program given the program-sketch. In this way, GALOIS can not only generate hierarchical programs with multiple sub-program synergistic cooperation for task-solving but also can achieve strict cause-effect logic with high interpretability and generalizability across tasks. Furthermore, the synthesized white-box program can be easily extended with expert knowledge or tuned by humans to efficiently adapt to different downstream tasks. Our contributions are threefold: (1) a new sketch-based hybrid program language is proposed for allowing hierarchical logic programs for the first time, (2) a general and automatic way is proposed to synthesize programs with generalizable *cause-effect* logic, (3) extensive evaluations on various complex tasks demonstrate the superiority of GALOIS over mainstream DRL and program synthesis baselines regarding the learning ability, generalizability, interpretability, and knowledge (logic) reusability across tasks.

# **Preliminary**

# 2.1 Markov Decision Process

The sequential decision-making problem is commonly modeled as a Markov decision process (MDP), which is formulated as a 5-tuple  $(S, A, R, P, \lambda)$ , where S is the state space, A is the action space,  $R: S \times A \to \mathbb{R}$  is the reward function,  $P: S \times A \to S$  is the transition function, and  $\lambda$  is the

<sup>&</sup>lt;sup>3</sup>The implementation is available at: https://sites.google.com/view/galois-drl

discount factor. The agent interacts with the environment following a policy  $\pi(a_t|s_t)$  to collect experiences  $\{(s_t, a_t, r_t)\}_{t=0}^T$ , where T is the terminal time step. The goal is to learn the optimal policy  $\pi^*$  that maximizes the expected discounted return:  $\pi^* = \arg\max_{\pi} \mathbb{E}_{a \sim \pi}[\sum_{t=0}^T \lambda^t r_t]$ .

#### 2.2 Inductive Logic Programming

Logic programming is a programming paradigm that requires programs to be written in a definite clause, which is of the form:  $H:-A_1,...,A_n$ , where H is the head atom and  $A_1,...,A_n,n\geq 0$  is called the body that denotes the conjunction of n atoms, :— denotes logical entailment: H is true if  $A_1\wedge A_2...\wedge A_n$  is true. An atom is a function  $\psi(\omega_1,...,\omega_n)$ , where  $\psi$  is a n-ary predicate and  $\omega_i,i\in [1,n]$  are terms. A predicate defined based on ground atoms without deductions is called an extensional predicate. Otherwise, it is called an intensional predicate. An atom whose terms are all instantiated by constants is called a ground atom. The ground atoms whose propositions are known in prior without entailment are called facts. Note that a set composed of all the concerning ground atoms is called a Herbrand base.

Inductive Logic Programming (ILP) [17] is a logic program synthesis model which synthesizes a logic program that satisfies the pre-defined specification. In the supervised learning setting, the specification is to synthesize a logic program C such that  $\forall \zeta, \lambda : F, C \models \zeta, F, C \not\models \lambda$ , where  $\zeta, \lambda$  denotes positive and negative samples, F is the set of background facts given in prior; and for the reinforcement learning setting, the specification is to synthesize C such that  $C = \operatorname{argmax}_C R$ , where R is the average return of each episode. Specifically, ILP is conducted based on the valuation vector  $\mathbf{e} \in \{0,1\}^{|G|}$ , G denotes the Herbrand base of the ground atoms. Each scalar of  $\mathbf{e}$  represents the true value of the corresponding ground atom. During each deduction step,  $\mathbf{e}$  is recursively updated with the forward chaining mechanism, such that the auxiliary atoms and target atoms would be grounded.

# 3 Methodology

## 3.1 Motivation

As aforementioned, solving real decision-making problems, e.g., robot navigation and control [39, 31, 41], commonly requires complicated logic. As humans, we use the "divide-and-conquer" concept to dismantle problems into sub-problems and solve them separately. It is natural to think of generating a hierarchical logic program to solve complex problems. This intuition, however, has hardly been adopted in program synthesis since the strict *cause-effect* logic program is intrinsically non-trivial to generate, let alone the one with hierarchical logic [32, 26].

In this work, we propose a generalized logic synthesis (GALOIS) framework for synthesizing a white-box hierarchical logic program (as the policy) to execute logically interpretable behaviors in complex problems. Figure 2 shows the overview of GALOIS, comprised of two key components: a sketch-based DSL, and a sketch-based program synthesis method. It is noteworthy that GALOIS uses a white-box program as the policy to interact with the environment and collect data for policy optimization. Here, a new DSL is defined for creating hierarchical logic programs; and the sketch-based program synthesis method based on differentiable ILP is adopted for generating effective logic for the policy synthesis. In this way, GALOIS can synthesize white-box programs with generalizable logic more efficiently and automatically.

## 3.2 Sketch-based Program Language

To synthesize logic programs with both hierarchical logic and explicit *cause-effect* logic, we design a novel sketch-based DSL, namely  $\mathcal{L}_{hybrid}$ , absorbing both the advantages of imperative and declarative programming. Figure 3 shows the detail syntax and semantic specifications of  $\mathcal{L}_{hybrid}$ . It is noteworthy that  $\mathcal{L}_{hybrid}$  ensures the synthesized program follow strict *cause-effect* logic. Beyond that, following  $\mathcal{L}_{hybrid}$ , we synthesize programs using program sketches, allowing generating hierarchical logic programs. In the following, we describe the formal syntactic and semantic specifications first, and illustrate how the program sketch derives hierarchical logic programs.

**Syntactic Specification:** The formal syntactic specifications of  $\mathcal{L}_{hybrid}$  are defined using elements from both the declarative and imperative language (shown in Figure 3(a)). Intuitively, the declarative

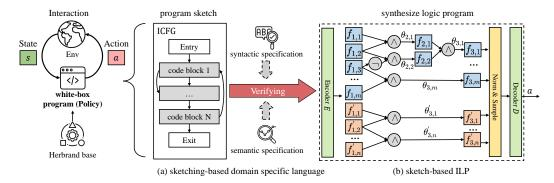


Figure 2: Overview of GALOIS, where the (a) sketch-based DSL defines what program can be synthesized, and (b) sketch-based ILP synthesizes programs with logic.

Figure 3: The (a) syntactic and (b) semantic specifications of DSL  $\mathcal{L}_{hybrid}$ .

language demands the synthesized program follow strict *cause-effect* logic, while the imperative language enables programs with hierarchical logic. In specific, imperative language elements are expression e and command e. Term e can be instantiated as constant e or function call e, and e can be assignment statement e := e, sequential execution e; e or control flow (**while** loop). Declarative language elements are function e and clause e. To expose *cause-effect* relations, we constrains functions to be implemented declaratively: e := e | e | e | e | e | e | e | e | e | e | e | e | e | e | e | e | e | e | e | e | e | e | e | e | e | e | e | e | e | e | e | e | e | e | e | e | e | e | e | e | e | e | e | e | e | e | e | e | e | e | e | e | e | e | e | e | e | e | e | e | e | e | e | e | e | e | e | e | e | e | e | e | e | e | e | e | e | e | e | e | e | e | e | e | e | e | e | e | e | e | e | e | e | e | e | e | e | e | e | e | e | e | e | e | e | e | e | e | e | e | e | e | e | e | e | e | e | e | e | e | e | e | e | e | e | e | e | e | e | e | e | e | e | e | e | e | e | e | e | e | e | e | e | e | e | e | e | e | e | e | e | e | e | e | e | e | e | e | e | e | e | e | e | e | e | e | e | e | e | e | e | e | e | e | e | e | e | e | e | e | e | e | e | e | e | e | e | e | e | e | e | e | e | e | e | e | e | e | e | e | e | e | e | e | e | e | e | e | e | e | e | e | e | e | e | e | e | e | e | e | e | e | e | e | e | e | e | e | e | e | e | e | e | e | e | e | e | e | e | e | e | e | e | e | e | e | e

It is noteworthy that, to implement the *program sketch*, we introduce a novel language element called *hole function*, denoted as ??. This hole function denotes an unimplemented logic sub-program (i.e., code block in Figure 2) to be synthesized given the constraints specified by the program sketch and its corresponding semantic specification.

Semantic Specification: Having the syntactic specification, any syntactically valid program sketch can be derived. However, without semantic guidance (e.g., lack of task-related semantics), the synthesized program may lack sufficient hierarchical logic to efficiently solve tasks [44]. Hence, we propose leveraging the program sketch [34] and defining associated semantic specifications to guide the synthesis to generate hierarchical logic programs. In the following, we illustrate the details of the program sketch used in this work and its formal semantic specifications, based on which sketching-based inductive logic programs.

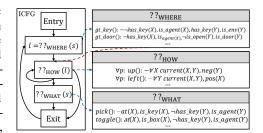


Figure 4: (left) A program sketch represented as ICFG and (right) the synthesized logic.

gramming is performed. Specifically, as shown in the inter-procedural control flow graph (ICFG) illustration Figure 4, the program sketch contains three major basic blocks of *hole functions* (denoted as  $\rho$ ) to be synthesized: ??<sub>WHERE</sub>, ??<sub>HOW</sub> and ??<sub>WHAT</sub>.

During each round of recursion, the program first executes and checks whether termination condition is satisfied, if not, an assignment statement is executed:  $l := ??_{\text{WHERE}}(s)$  by calling a *hole function*:  $??_{\text{WHERE}}$ . We define the meaning of *hole function* following the formalism of standard denotational semantics [29] in Figure 3(b). Concretely, for  $??_{\text{WHERE}}$ , the body of the synthesized clause  $\mathcal{A}_{\text{WHERE}}(s)$ 

is constructed from the Herbrand base representation of the current state s, namely objects' states and agent's attributes:  $G_{\text{WHERE}} = \{ \psi_j(obj_i) : i \in [1, m], j \in [1, n] \} \cup \{ \psi_y(attr_x) : x \in [1, u], y \in [1, m] \} \cup \{ \psi_y(attr_x) : x \in [1, u], y \in [1, m] \} \cup \{ \psi_y(attr_x) : x \in [1, u], y \in [1, m] \} \cup \{ \psi_y(attr_x) : x \in [1, u], y \in [1, m] \} \cup \{ \psi_y(attr_x) : x \in [1, u], y \in [1, m] \} \cup \{ \psi_y(attr_x) : x \in [1, u], y \in [1, u] \} \cup \{ \psi_y(attr_x) : x \in [1, u], y \in [1, u] \} \cup \{ \psi_y(attr_x) : x \in [1, u], y \in [1, u] \} \cup \{ \psi_y(attr_x) : x \in [1, u], y \in [1, u] \} \cup \{ \psi_y(attr_x) : x \in [1, u], y \in [1, u] \} \cup \{ \psi_y(attr_x) : x \in [1, u], y \in [1, u] \} \cup \{ \psi_y(attr_x) : x \in [1, u], y \in [1, u] \} \cup \{ \psi_y(attr_x) : x \in [1, u], y \in [1, u] \} \cup \{ \psi_y(attr_x) : x \in [1, u], y \in [1, u] \} \cup \{ \psi_y(attr_x) : x \in [1, u], y \in [1, u] \} \cup \{ \psi_y(attr_x) : x \in [1, u], y \in [1, u] \} \cup \{ \psi_y(attr_x) : x \in [1, u], y \in [1, u] \} \cup \{ \psi_y(attr_x) : x \in [1, u], y \in [1, u] \} \cup \{ \psi_y(attr_x) : x \in [1, u], y \in [1, u] \} \cup \{ \psi_y(attr_x) : x \in [1, u], y \in [1, u] \} \cup \{ \psi_y(attr_x) : x \in [1, u], y \in [1, u] \} \cup \{ \psi_y(attr_x) : x \in [1, u], y \in [1, u] \} \cup \{ \psi_y(attr_x) : x \in [1, u], y \in [1, u] \} \cup \{ \psi_y(attr_x) : x \in [1, u], y \in [1, u], y \in [1, u] \} \cup \{ \psi_y(attr_x) : x \in [1, u], y \in$ [1, v]. The clause body entails the head atom g, which denotes an abstract object within the environment (i.e., a subgoal that agent shall arrive during this round of recursion, e.g., key, box, etc.). The semantic function  $\mathbb{C}[\![\cdot]\!]$  evaluates the clause and returns the relative coordinates between the agent and the subgoal. The return value is passed to the logic sub-program ??HOW (shown as the red dashed arrow).  $??_{HOW}$  deduces the direction d of next time step the agent shall move to:  $pos \mapsto \mathcal{C}[A_{HOW}(@) \models d]s$ , where pos is the agent's next-time-step position after execution,  $\mathcal{A}_{HOW}(@)$  is constructed from Herbrand base which consists of ground atoms that applies predicates regarding numerical feature on the relative coordinates:  $G_{HOW} = \{\psi_i(x), \psi_i(y) : i = [1, n]\}$ . ??<sub>HOW</sub> executes recursively until the subgoal specified by ??where is achieved. Finally, ??what deduces the action a to take to interact with the object at the subgoal position:  $o \mapsto \mathcal{C}[A_{WHAT}(s) \models a]s$ , where o denotes the updated state of the interacted object. Note that the program sketch we used is generalizable and can be applied to environments with different logic (see details in Section 4). For tasks whose environments are significantly different from the ones evaluated in this work, modifying or redesigning the sketch is also effortless.

#### 3.3 Sketch-based Program Synthesis

GALOIS interacts with the environment to collect experiences to synthesize white-box program with hierarchical and *cause-effect* logic following  $\mathcal{L}_{hybrid}$ . As shown in Figure 2(b), in the following, we illustrate how the program interacts with the environment, what is the structure of the program and how it is trained.

Practically, different from the black-box model, GALOIS requires different types of input and output. Therefore, GALOIS maintains an encoder  $E(\cdot)$  and a decoder  $D(\cdot)$  to interact with the environment. E(s) maps the state s to a set of ground atoms (formatted as valuation vector  $\mathbf{e}_{\rho}$ ) with the verification from  $\mathcal{L}_{\mathrm{hybrid}}$ , i.e.,  $\mathbf{e} = E(s, \mathcal{L}_{\mathrm{hybrid}})$ ). As shown in Figure 2(b), the leftmost squares with different color represents the atoms from different hole functions (e.g., blue squares  $\{f_{1,t}\}_{t=1}^m$  denotes the ground atoms for  $??_{\mathrm{WHERE}}$ ). Based on  $\mathbf{e}_{\rho}$ , GALOIS outputs a predicate and  $a = D(p(\mathbf{e}_{\rho}))$  decodes it into the corresponding action in the environment, where  $p(\cdot)$  denotes the deduction process.

In this way, the program is executable, and the program synthesis can be performed. Guided by the semantics of the hole functions, GALOIS performs deduction using the weights  $\theta$  assigned to each candidate clauses of the specific atom. This process is shown in Figure 2(b). The rightmost squares represent the final atom deduced in the corresponding hole function. GALOIS combines all the ground atoms to perform a complex program. For example,  $f_{2,1}$  is performed using the conjection operation between  $f_{1,1}$  and  $f_{1,2}$ . A learnable weight is assigned to each logic operation (e.g.,  $\theta_{2,1}$  is assigned to  $f_{2,1}$ ) and different weights represent different clauses (e.g.,  $f_{3,1}$  represents the clause :  $f_{2,1}$ ) and different weights represent different clauses (e.g.,  $f_{3,1}$  represents the clause :  $f_{2,1}$ ) and  $f_{3,1}$  represents the clause :  $f_{2,1}$ 0 and  $f_{3,1}$ 1 represents the clause :  $f_{2,1}$ 2 and  $f_{3,1}$ 3 represents the clause :  $f_{2,1}$ 3 and  $f_{3,1}$ 4 represents the clause :  $f_{2,1}$ 4 represents the clause :  $f_{2,1}$ 5 represents the clause :  $f_{2,1}$ 6 represents the clause :  $f_{2,1}$ 8 represents the clause :  $f_{2,1}$ 9 represents the clause :  $f_{2,1}$ 

Now we explain in detail how a certain predicate is deduced. Given valuation vector  $\mathbf{e}_{\rho}$ , the deductions of the predicates are:

$$p(\mathbf{e}_{\rho}^{\tau};\theta) = \mathbf{e}_{\rho}^{\tau-1} \oplus (\sum_{\psi} \mathrm{softmax}(\theta_{\rho}^{\psi}) \odot \mathbf{e}_{\rho}^{\tau-1,\psi}), \psi \in \Psi^{h(t)},$$

where  $e^{\tau}_{\rho}$  denotes valuation vector for all the ground atoms in hole function  $\rho$  and deduction step  $\tau$ , which is essentially a vector that stores the inferred truth values for all the corresponding ground atoms.  $\oplus$  denotes the probabilistic sum:  $\mathbf{x} \oplus \mathbf{y} = \mathbf{x} + \mathbf{y} - \mathbf{x} \cdot \mathbf{y}$ . Specifically, given the normalized weight vector  $\theta^{\psi}_{\rho}$  for the predicate  $\psi$  in hole function  $\rho$ , to perform a single-step deduction, we take the Hadamard product  $\odot$  of  $\theta^{\psi}_{\rho}$  and the valuation vector of last forward-chaining step. We then obtain the deductive result by taking the sum of all the intentional predicates. Finally, the valuation vector is updated to be  $e^{\tau}_{\rho}$  by taking the probabilistic sum  $\oplus$  of the deductive result and last step valuation vector. Intuitively, this process is similar to the forward propagation of a neural network, while GALOIS uses logic deduction to generate results.

Based on the experiences  $\{(s_t, a_t, r_t)\}_{t=0}^T$  collected when interacting with the environment, GALOIS can thus synthesis the optimal hierarchical logic program to get the maximum expected cumulative return:  $\pi_{\theta^*} = \arg\max_{\theta} \mathbb{E}_{a \sim \pi_{\theta}} \left[ \sum_{t=0}^T \gamma^t r(s_t, a_t) \right]$ , where  $\theta$  denotes the learnable parameters in

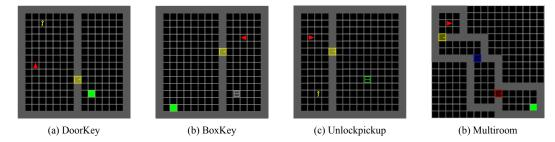


Figure 5: Visualization of various tasks in MiniGrid, each requires different logic to accomplish: (a) the (red triangle) agent aims to pick up the (yellow) key to open the door (yellow box) and move to the goal (in green); (b) the agent needs to open the (gray) box to get the key first, then open the door to reach the goal; (c) the agent has to pick up the key to open the door, and then drop the key to pick up the (green) box; (d) the agent need to open multiple (yellow, blue, and red) doors to reach the goal.

GALOIS. We train it with the Monte-Carlo policy gradient [37]:

$$\theta' = \theta + \alpha \nabla_{\theta} \log \pi_{\theta} Q_{\pi_{\theta}}(s_t, a_t) + \gamma_{\epsilon} \nabla_{\theta} H(\pi_{\theta}).$$

where  $H(\pi_{\theta})$  is the entropy regularization to improve exploration [19], the  $\gamma_{\epsilon}$  is the hyperparameter to control the decrease rate of the entropy with time.

# 4 Experiments

To evaluate the effectiveness of GALOIS, we study the following research questions (RQs):

**RQ1** (**Performance**): How effective is GALOIS regarding the performance and learning speed?

**RQ2** (Generalizability): How is the generalizability of GALOIS across environments?

RQ3 (Reusability): Does GALOIS show great knowledge reusability across different environments?

# 4.1 Setup

**Environments:** We adopt the MiniGrid environments [6], which contains various tasks that require different abilities (i.e., navigation and multistep logical reasoning) to accomplish. We consider four representative tasks with incremental levels of logical difficulties as shown in Figure 5.

**Baselines:** Various baseline are used for comparisons, including mainstream DRL approaches, i.e., value-based (DQN [20]), policy-based (PPO [28]), actor-critic (SAC [11]), hierarchical (h-DQN [18]) algorithms, and the program synthesis guided methods (MPPS [40]). To avoid unfair comparison, we use the same training settings for all methods (see Appendix B for more details).

# 4.2 Performance Analysis (RQ1).

To answer RQ1, we evaluate the performance of GALOIS and other baseline methods in the training environment. The results in Figure 6 show that GALOIS outperforms all other mainstream baselines in terms of performance in environments that require complex logic, showing that GALOIS can learn the comprehensive task-solving logic, leading to the highest performance. Note that in the DoorKey environment, all baseline methods can reach optimal training performance, and DQN converges the fastest. This is because the DoorKey environment is relatively simpler, whose intrinsic logic is easy to learn, and hierarchical models have more parameters than the DQN model, leading to a slower convergence speed. Moreover, we observe that MPPS, hDQN, and GALOIS converge faster than the methods without hierarchy in environments that require more complex logic (e.g., UnlockPickup, BoxKey). We can thus conclude that introducing hierarchy contributes to more efficient learning. Besides, unlike other pure neural network baselines, GALOIS and MPPS present steadier asymptotic performance during training with also smaller variance. This result demonstrates the effectiveness of introducing program synthesis for steady policy learning.

Specifically, MPPS theoretically fails on MultiRoom as there exists no deterministic imperative program description (denoted as N/A in Table 2). The reason is that the sequence of colored doors that the agent should cross differs for each episode (e.g., ep1: red\_door->yellow\_door->blue\_door,




Figure 6: Comparisons of GALOIS and related baselines regarding the asymptotic performance and learning speed (all the results are averaged over 5 random seeds).

Table 1: Average return on the training environment and corresponding test environments with different sizes, (v) denotes agent trained with valuation vectors, (tr) denotes the training environment.

alli ol olli	01200	, ( , ) ====	v) denotes agent trained with variation vectors, (ii) denotes the training envir					Cillinoit				
	Size (n)	DQN	DQN(v)	SAC	SAC(v)	PPO	PPO(v)	hDQN	hDQN(v)	MPPS	MPPS(v)	Ours(v)
DoorKey	8*8 (tr)	0.473±0.130	0.919±0.071	0.966±0.019	0.938±0.052	0.919±0.017	0.958±0.008	0.979±0.002	0.928±0.114	0.861±0.046	0.949±0.021	0.963 ±0.008
	10*10	0.166±0.072	0.794±0.170	0.791±0.133	0.818±0.136	0.717±0.024	0.871±0.028	0.452±0.496	0.834±0.335	0.894±0.022	0.941±0.033	0.963 ±0.007
	12*12	0.050±0.035	0.730±0.175	0.527±0.066	0.829±0.184	0.494±0.021	0.800±0.014	0.152±0.263	0.769±0.232	0.906±0.029	0.950±0.040	0.963 ±0.007
	14*14	0.028±0.022	0.698±0.109	0.362±0.044	0.787±0.132	0.403±0.056	0.726±0.008	$0.000\pm0.000$	0.734±0.251	0.904±0.027	0.952±0.040	0.965 ±0.006
	16*16	0.006±0.005	0.877±0.109	0.161±0.081	0.886±0.065	0.269±0.035	0.750±0.008	0.000±0.000	0.755±0.235	0.910±0.047	0.944±0.045	0.963 ±0.007
	18*18	$0.000\pm0.000$	0.680±0.238	0.149±0.071	0.734±0.173	0.139±0.032	0.543±0.021	0.000±0.000	0.799±0.214	0.911±0.050	0.932±0.033	0.964 ±0.005
	20*20	0.000±0.000	0.746±0.184	0.099±0.042	0.690±0.185	0.211±0.062	0.768±0.034	0.000±0.000	0.729±0.256	0.929±0.028	0.963±0.007	0.966 ±0.005
BoxKey	8*8 (tr)	0.241±0.166	0.305±0.112	0.608±0.046	0.711±0.041	0.643±0.029	0.714±0.051	0.488±0.273	0.541±0.056	0.864±0.069	0.949±0.003	0.975 ±0.001
	10*10	0.072±0.012	0.262±0.091	0.610±0.098	0.767±0.064	0.564±0.076	0.769±0.015	0.359±0.285	0.478±0.028	0.882±0.065	0.946±0.010	0.981 ±0.001
	12*12	0.007±0.012	0.256±0.035	0.411±0.084	0.830±0.014	0.470±0.117	0.844±0.044	0.302±0.227	0.604±0.042	0.881±0.088	0.950±0.000	0.985 ±0.000
	14*14	0.000±0.000	0.237±0.035	0.235±0.054	0.844±0.040	0.340±0.074	0.816±0.052	0.231±0.132	0.507±0.084	0.893±0.090	0.952±0.008	0.987 ±0.000
	16*16	0.007±0.012	0.290±0.045	0.206±0.062	0.846±0.052	0.254±0.054	0.835±0.027	0.198±0.124	0.607±0.014	0.861±0.155	0.958±0.001	0.988 ±0.000
	18*18	0.000±0.000	0.224±0.023	0.131±0.042	0.863±0.005	0.155±0.084	0.846±0.075	0.099±0.105	0.568±0.014	0.879±0.120	0.963±0.002	0.990 ±0.000
	20*20	0.000±0.000	0.251±0.046	0.071±0.035	0.844±0.022	0.124±0.038	0.874±0.042	0.093±0.011	0.463±0.127	0.905±0.097	0.957±0.013	0.987 ±0.009
	6*6 (tr)	0.236±0.240	0.428±0.164	0.222±0.069	0.510±0.145	0.763±0.014	0.826±0.054	0.496±0.346	0.824±0.233	0.645±0.104	0.813±0.039	0.901 ±0.021
	8*8	0.008±0.017	0.324±0.159	0.164±0.059	0.457±0.196	0.578±0.094	0.869±0.023	0.187±0.225	0.820±0.257	0.747±0.143	0.872±0.025	0.933 ±0.014
UnlockPickup	10*10	$0.000\pm0.000$	0.307±0.122	0.080±0.020	0.460±0.252	0.364±0.112	0.908±0.010	0.097±0.164	0.843±0.208	0.765±0.115	0.935±0.012	0.953 ±0.007
Опюскыскир	12*12	$0.000\pm.0.000$	0.263±0.216	0.042±0.012	0.488±0.253	0.198±0.045	0.902±0.009	0.051±0.102	0.822±0.271	0.802±0.080	0.936±0.002	0.957 ±0.011
	14*14	$0.000\pm0.000$	0.277±0.233	0.021±0.019	0.472±0.318	0.176±0.039	0.919±0.014	0.024±0.053	0.869±0.192	0.834±0.075	0.962±0.003	0.969 ±0.004
	16*16	$0.000\pm0.000$	0.231±0.171	0.018±0.022	0.496±0.305	0.128±0.053	0.876±0.030	0.012±0.026	0.800±0.318	0.841±0.122	0.961±0.010	0.973 ±0.005
	18*18	0.000±0.000	0.205±0.146	0.003±0.005	0.470±0.317	0.032±0.032	0.899±0.049	0.000±0.000	0.827±0.273	0.870±0.062	0.963±0.009	0.977 ±0.000
Multiroom	8*8 (tr)	0.000±0.000	0.014±0.008	0.000±0.000	0.007±0.007	0.002±0.003	0.236±0.036	0.000±0.000	0.000±0.000	N/A	N/A	0.663 ±0.018
	10*10	0.000±0.000	0.000±0.000	0.000±0.000	0.000±0.000	0.000±0.000	0.166±0.026	0.000±0.000	0.000±0.000	N/A	N/A	0.622 ±0.017
	12*12	0.000±0.000	0.000±0.000	0.000±0.000	0.000±0.000	0.000±0.000	0.115±0.050	0.000±0.000	0.000±0.000	N/A	N/A	0.607 ±0.012
	14*14	$0.000\pm0.000$	$0.000\pm0.000$	$0.000\pm0.000$	$0.000\pm0.000$	$0.000\pm0.000$	0.072±0.030	$0.000\pm0.000$	$0.000\pm0.000$	N/A	N/A	0.529 ±0.020
	16*16	$0.000\pm0.000$	$0.000\pm0.000$	$0.000\pm0.000$	$0.000\pm0.000$	0.000±0.001	0.100±0.009	$0.000\pm0.000$	$0.000\pm0.000$	N/A	N/A	0.596 ±0.015
	18*18	$0.000\pm0.000$	$0.000\pm0.000$	$0.000\pm0.000$	$0.000\pm0.000$	$0.000\pm0.000$	0.074±0.028	$0.000\pm0.000$	$0.000\pm0.000$	N/A	N/A	0.529 ±0.029
	20*20	$0.000\pm0.000$	$0.000\pm0.000$	$0.000\pm0.000$	$0.000\pm0.000$	0.001±0.003	0.078±0.037	$0.000\pm0.000$	$0.000\pm0.000$	N/A	N/A	0.519 ±0.023

ep2: blue\_door \red\_door \red\_door), thus the program on solving this task is dynamically changing, which fails the imperative program synthesizer. This further indicates the importance of synthesizing declarative programs with *cause-effect* logic instead of merely finding the ordered sequence of subprograms for solving tasks. More details are discussed in the following sections.

# 4.3 Generalizability Analysis (RQ2).

To answer RQ2, we evaluate models' performance on test environments with different sizes and task-solving logic (i.e., semantic modifications). Concretely, as shown in Table 1, GALOIS outperforms all the other baseline methods (highest average returns are highlighted in gray) and maintains near-optimal performance. Furthermore, we also observe that all other baseline methods maintain acceptable generalizability. This contradicts the conclusion in [13] that neural network-based agents fail to generalize to environments with size changes. We hypothesize that this attributes to the use of different types of representations. To evaluate the effectiveness of using the valuation vector representation, we conduct experiments using the observations directly obtained from environments (e.g., the status and locations of objects). Surprisingly, though achieving decent performance on the training environment, all the vanilla neural network-based baselines perform poorly on test environments of different sizes. Therefore, we conclude that by introducing logic expression as state representation (in the form of valuation vectors), better generalizability can be obtained. However, as illustrated by the results, the valuation vector itself is not enough to achieve supreme generalizability, GALOIS manages to achieve even better generalizability due to explicit use of *cause-effect* logic with a hierarchical structure.

We then evaluate models' generalizability on two test environments with minor semantic modifications, namely BoxKey (*sem-mod*) and UnlockPickup (*sem-mod*), as shown in Figure 7 (left). Specifically, for UnlockPickup (*sem-mod*), different from the training environment, there is no key

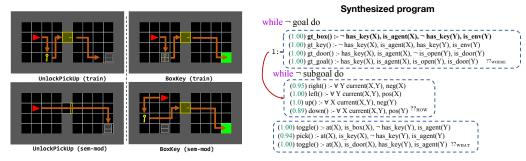


Figure 7: (left) shows the original and semantic-modified environments of UnlockPickup and BoxKey. The optimal traces are marked in orange; (right) shows the synthesized program.

Table 2: Average retu		

		DQN	SAC	PPO	hDQN	MPPS	Ours
BoxKey	8*8(tr)	0.241±0.166	0.608±0.046	0.714±0.042	0.541±0.056	0.949±0.003	0.975 ±0.001
Doniely	sem-mod	$0.040\pm0.040$	$0.098 \pm 0.005$	0.126±0.008	0.476±0.091	0.119±0.020	0.976 ±0.001
UnlockPickup	12*6(tr)	0.236±0.240	0.222±0.069	0.826±0.054	0.824±0.233	0.813±0.039	0.901 ±0.021
	sem-mod	0.007±0.012	$0.040 \pm 0.005$	0.098±0.004	0.434±0.390	$0.000\pm0.000$	0.983 ±0.003

in the environment, and the door is already open. Thus agent should head for the target location directly. For BoxKey (*sem-mod*), the key is placed outside the box. Thus, optimally, the agent should directly head for the key and ignore the existence of the box. The results in Table 2 indicate that all the baselines are severely compromised while GALOIS retains near-optimal generalizability. This attributes to its explicit use of *cause-effect* logic.

Figure 7 (right) shows an example synthesized program of GALOIS (we include more synthesized program examples in Appendix A). *E.g.* The program specifies the cause of gt\_box() (marked in bold) as agent has no key and there exists no visible key in the environment. Thus when placed under BoxKey(sem-mod), GALOIS agent would skip gt\_box() and head directly for the key since gt\_box() is grounded as false by the logic clause body. The result indicates that the explicit use of effect-effect logic is not only verifiable for human but allows GALOIS model perform robustly on environments with different task-solving logic. Additionally, for MPPS, since it only learns a fixed sequence of sub-programs it fails to generalize. *E.g.* the synthesized program of MPSS trained on BoxKey is: toggle\_box();get\_key();open\_door();reach\_goal(), thus when the key is placed under BoxKey(sem-mod), the agent would still strictly follow the learned program and redundantly toggle the box first.

#### 4.4 Knowledge Reusability Analysis (RQ3)

To answer RQ3, we initialize a GA-LOIS model's weights with the knowledge base learned from other tasks (e.g., DoorKey→BoxKey) and finetune the entire model continuously. Figure 9 shows the detailed results of knowledge reusability among three different environments. Apparently, the learning efficiency can be significantly increased by warm-starting the weights of the GALOIS model with knowledge learned from differ-

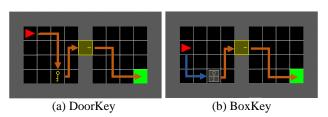


Figure 8: The illustration of knowledge reused from DoorKey to BoxKey. The orange path represents the reusable knowledge (learned from DoorKey and directly reused in BoxKey).

ent tasks with overlapped logic compared with the one that is learned from scratch. Furthermore, we demonstrate the reusability of knowledge from each sub-program, respectively. The results show that a considerable boost in learning efficiency can already be obtained by reusing knowledge from each sub-program respectively (e.g., BoxKey(DoorKey-where)) agent is only warm-started with the sub-




Figure 9: Knowledge reusability across different environments. full denotes warm-starting policy with the full program, {where, how, what} denotes warm-starting with only the sub-program from the corresponding hole function (e.g., ??WHERE), none means learning from scratch.

program of ??<sub>WHERE</sub>), which is an advantage brought by GALOIS's hierarchical and *cause-effect* logic. Figure 8 shows an example of knowledge reusing from DoorKey to BoxKey environments (*BoxKey(DoorKey-full)*). By reusing the logic learned from the DoorKey environment (the orange path in Figure 8), agent only needs to learn the *cause-effect* logic of toggle\_box() from scratch, which greatly boosts the learning efficiency.

## 5 Related Work

Neural Program Syntheis: Given a set of program specifications (e.g., I/O examples, natural language instructions, etc.), program synthesis aims to induce an explicit program that satisfies the given specification. Recent works illustrate that neural networks are effective in boosting both the synthesis accuracy and efficiency [8, 5, 3, 10, 15]. Devlin et al. [8] propose using a recurrent neural network to synthesize programs for string transformation. Chen et al. [5] further propose incorporating intermediate execution results to augment the model's input state, which significantly improves performance for imperative program synthesis.  $\partial$ ILP [10] proposes modeling the forward chaining mechanism with a statistical model to achieve synthesis for Datalog programs.

**Program Synthesis by Sketching:** Many real-world synthesis problems are intractable, posing a great challenge for the synthesis model. *Sketching* [34, 44, 33] is a novel program synthesis paradigm that proposes establishing the synergy between the human expert and the synthesizer by embedding domain expert knowledge as general program sketches (i.e., a program with unspecified fragments to be synthesized), based on which the synthesis is conducted. Singh et al. [33] propose a feedback generation system that automatically synthesizes program correction based on a general program sketch. Nye et al. [22] propose a two-stage neural program synthesis framework that first generates a coarse program sketch using a neural model, then leverages symbolic search for second-stage fine-tuning based on the generated sketch.

**Program Synthesis for Reinforcement Learning:** Leveraging program synthesis for the good of reinforcement learning has been increasingly popular as it is demonstrated to improve performance and interpretability significantly. Jiang et al. [13] introduce using  $\partial$ ILP model for agent's policy, which improves downstream generalization by expressing policy as explicit functional programs. Imperative programs are used as a novel implementation of hierarchical reinforcement learning in which the agent's policy is guided by high-level programs [35, 39, 12]. In addition, program synthesis has also been used as a post hoc interpretation method for neural policies [36, 2].

# 6 Conclusion

In this work, we propose a novel generalizable logic synthesis framework GALOIS that can synthesize programs with hierarchical and *cause-effect* logic. A novel sketch-based DSL is introduced to allow hierarchical logic programs. Based on that, a hybrid synthesis method is proposed to synthesize programs with generalizable *cause-effect* logic. Experimental results demonstrates that GALOIS can significantly ourperforms DRL and previous prorgam-synthesis-based methods in terms of learning ability, generalizablility and interpretability.

Regarding limitation, as it is general for all program synthesis-based methods, the input images need to be pre-processed into Herbrand base for the synthesis model, which is required to be done once for each domain. Therefore, automatic Herbrand base learning would be an important future direction. We state that our work would not produce any potential negative societal impacts.

# References

- [1] Chitta Baral and Michael Gelfond. Logic programming and knowledge representation. *The Journal of Logic Programming*, 19:73–148, 1994.
- [2] Osbert Bastani, Yewen Pu, and Armando Solar-Lezama. Verifiable reinforcement learning via policy extraction. *Advances in neural information processing systems*, 31, 2018.
- [3] Rudy Bunel, Matthew Hausknecht, Jacob Devlin, Rishabh Singh, and Pushmeet Kohli. Leveraging grammar and reinforcement learning for neural program synthesis. arXiv preprint arXiv:1805.04276, 2018.
- [4] Samuel R Buss. An introduction to proof theory. Handbook of proof theory, 137:1–78, 1998.
- [5] Xinyun Chen, Chang Liu, and Dawn Song. Execution-guided neural program synthesis. In *International Conference on Learning Representations*, 2018.
- [6] Maxime Chevalier-Boisvert, Lucas Willems, and Suman Pal. Minimalistic gridworld environment for openai gym. https://github.com/maximecb/gym-minigrid, 2018.
- [7] Francis Macdonald Cornford et al. The republic of Plato. CUP Archive, 1976.
- [8] Jacob Devlin, Jonathan Uesato, Surya Bhupatiraju, Rishabh Singh, Abdel-rahman Mohamed, and Pushmeet Kohli. Robustfill: Neural program learning under noisy i/o. In *International conference on machine learning*, pages 990–998. PMLR, 2017.
- [9] Honghua Dong, Jiayuan Mao, Tian Lin, Chong Wang, Lihong Li, and Denny Zhou. Neural logic machines. In 7th International Conference on Learning Representations, ICLR 2019, New Orleans, LA, USA, May 6-9, 2019. OpenReview.net, 2019.
- [10] Richard Evans and Edward Grefenstette. Learning explanatory rules from noisy data. *Journal of Artificial Intelligence Research*, 61:1–64, 2018.
- [11] Tuomas Haarnoja, Aurick Zhou, Pieter Abbeel, and Sergey Levine. Soft actor-critic: Off-policy maximum entropy deep reinforcement learning with a stochastic actor. In *International conference on machine learning*, pages 1861–1870. PMLR, 2018.
- [12] Mohammadhosein Hasanbeig, Natasha Yogananda Jeppu, Alessandro Abate, Tom Melham, and Daniel Kroening. Deepsynth: Automata synthesis for automatic task segmentation in deep reinforcement learning. In Thirty-Fifth AAAI Conference on Artificial Intelligence, AAAI 2021, Thirty-Third Conference on Innovative Applications of Artificial Intelligence, IAAI 2021, The Eleventh Symposium on Educational Advances in Artificial Intelligence, EAAI 2021, Virtual Event, February 2-9, 2021, pages 7647–7656. AAAI Press, 2021.
- [13] Zhengyao Jiang and Shan Luo. Neural logic reinforcement learning. In *International Conference on Machine Learning*, pages 3110–3119. PMLR, 2019.
- [14] Kishor Jothimurugan, Rajeev Alur, and Osbert Bastani. A composable specification language for reinforcement learning tasks. Advances in Neural Information Processing Systems, 32, 2019.
- [15] Armand Joulin and Tomas Mikolov. Inferring algorithmic patterns with stack-augmented recurrent nets. *Advances in neural information processing systems*, 28, 2015.
- [16] Diederik P Kingma and Jimmy Ba. Adam: A method for stochastic optimization. arXiv preprint arXiv:1412.6980, 2014.
- [17] Daphne Koller, Nir Friedman, Sašo Džeroski, Charles Sutton, Andrew McCallum, Avi Pfeffer, Pieter Abbeel, Ming-Fai Wong, Chris Meek, Jennifer Neville, et al. *Introduction to statistical relational learning*. MIT press, 2007.
- [18] Tejas D Kulkarni, Karthik Narasimhan, Ardavan Saeedi, and Josh Tenenbaum. Hierarchical deep reinforcement learning: Integrating temporal abstraction and intrinsic motivation. Advances in neural information processing systems, 29, 2016.
- [19] Volodymyr Mnih, Adria Puigdomenech Badia, Mehdi Mirza, Alex Graves, Timothy Lillicrap, Tim Harley, David Silver, and Koray Kavukcuoglu. Asynchronous methods for deep reinforcement learning. In International conference on machine learning, pages 1928–1937. PMLR, 2016.
- [20] Volodymyr Mnih, Koray Kavukcuoglu, David Silver, Alex Graves, Ioannis Antonoglou, Daan Wierstra, and Martin Riedmiller. Playing atari with deep reinforcement learning. arXiv preprint arXiv:1312.5602, 2013.

- [21] Volodymyr Mnih, Koray Kavukcuoglu, David Silver, Andrei A Rusu, Joel Veness, Marc G Bellemare, Alex Graves, Martin Riedmiller, Andreas K Fidjeland, Georg Ostrovski, et al. Human-level control through deep reinforcement learning. *nature*, 518(7540):529–533, 2015.
- [22] Maxwell Nye, Luke Hewitt, Joshua Tenenbaum, and Armando Solar-Lezama. Learning to infer program sketches. In *International Conference on Machine Learning*, pages 4861–4870. PMLR, 2019.
- [23] Judea Pearl et al. Models, reasoning and inference. Cambridge, UK: CambridgeUniversityPress, 19, 2000.
- [24] Athanasios S Polydoros and Lazaros Nalpantidis. Survey of model-based reinforcement learning: Applications on robotics. *Journal of Intelligent & Robotic Systems*, 86(2):153–173, 2017.
- [25] Erika Puiutta and Eric Veith. Explainable reinforcement learning: A survey. In *International cross-domain conference for machine learning and knowledge extraction*, pages 77–95. Springer, 2020.
- [26] Mukund Raghothaman, Jonathan Mendelson, David Zhao, Mayur Naik, and Bernhard Scholz. Provenance-guided synthesis of datalog programs. Proc. ACM Program. Lang., 4(POPL):62–1, 2020.
- [27] Frank Rosenblatt. The perceptron: a probabilistic model for information storage and organization in the brain. Psychological review, 65(6):386, 1958.
- [28] John Schulman, Filip Wolski, Prafulla Dhariwal, Alec Radford, and Oleg Klimov. Proximal policy optimization algorithms. arXiv preprint arXiv:1707.06347, 2017.
- [29] Dana S Scott and Christopher Strachey. Toward a mathematical semantics for computer languages, volume 1. Oxford University Computing Laboratory, Programming Research Group Oxford, 1971.
- [30] Dhruv Shah, Alexander T Toshev, Sergey Levine, and brian ichter. Value function spaces: Skill-centric state abstractions for long-horizon reasoning. In *International Conference on Learning Representations*, 2022.
- [31] Dhruv Shah, Peng Xu, Yao Lu, Ted Xiao, Alexander T Toshev, Sergey Levine, et al. Value function spaces: Skill-centric state abstractions for long-horizon reasoning. In *Deep RL Workshop NeurIPS 2021*, 2021.
- [32] Xujie Si, Woosuk Lee, Richard Zhang, Aws Albarghouthi, Paraschos Koutris, and Mayur Naik. Syntax-guided synthesis of datalog programs. In Proceedings of the 2018 26th ACM Joint Meeting on European Software Engineering Conference and Symposium on the Foundations of Software Engineering, pages 515–527, 2018.
- [33] Rishabh Singh, Sumit Gulwani, and Armando Solar-Lezama. Automated feedback generation for introductory programming assignments. In *Proceedings of the 34th ACM SIGPLAN conference on Programming language design and implementation*, pages 15–26, 2013.
- [34] Armando Solar-Lezama. Program synthesis by sketching. University of California, Berkeley, 2008.
- [35] Shao-Hua Sun, Te-Lin Wu, and Joseph J Lim. Program guided agent. In *International Conference on Learning Representations*, 2019.
- [36] Abhinav Verma, Vijayaraghavan Murali, Rishabh Singh, Pushmeet Kohli, and Swarat Chaudhuri. Programmatically interpretable reinforcement learning. In *International Conference on Machine Learning*, pages 5045–5054. PMLR, 2018.
- [37] Ronald J Williams. Simple statistical gradient-following algorithms for connectionist reinforcement learning. *Machine learning*, 8(3):229–256, 1992.
- [38] Patrick Henry Winston. Artificial intelligence. Addison-Wesley Longman Publishing Co., Inc., 1992.
- [39] Yichen Yang, Jeevana Priya Inala, Osbert Bastani, Yewen Pu, Armando Solar-Lezama, and Martin Rinard. Program synthesis guided reinforcement learning for partially observed environments. Advances in Neural Information Processing Systems, 34, 2021.
- [40] Yichen Yang, Jeevana Priya Inala, Osbert Bastani, Yewen Pu, Armando Solar-Lezama, and Martin Rinard. Program synthesis guided reinforcement learning for partially observed environments. Advances in Neural Information Processing Systems, 34, 2021.
- [41] Philipp Zech, Simon Haller, Safoura Rezapour Lakani, Barry Ridge, Emre Ugur, and Justus Piater. Computational models of affordance in robotics: a taxonomy and systematic classification. *Adaptive Behavior*, 25(5):235–271, 2017.
- [42] Peng Zhang, Jianye Hao, Weixun Wang, Hongyao Tang, Yi Ma, Yihai Duan, and Yan Zheng. Kogun: accelerating deep reinforcement learning via integrating human suboptimal knowledge. *arXiv* preprint *arXiv*:2002.07418, 2020.
- [43] Zihao Zhang, Stefan Zohren, and Stephen Roberts. Deep reinforcement learning for trading. *The Journal of Financial Data Science*, 2(2):25–40, 2020.
- [44] He Zhu, Zikang Xiong, Stephen Magill, and Suresh Jagannathan. An inductive synthesis framework for verifiable reinforcement learning. In *Proceedings of the 40th ACM SIGPLAN Conference on Programming Language Design and Implementation*, pages 686–701, 2019.

# **A Synthesized Programs**

```
while ¬ goal do
                                                                                                               while ¬ goal do
                                                                                                                   \begin{array}{l} & \{(1.00) \text{ gt\_bx}() : \neg \text{ has\_key}(X), \text{ is\_agent}(X), \neg \text{ has\_key}(Y), \text{ is\_env}(Y) \\ \mid & \{(1.00) \text{ gt\_key}() : \neg \text{ has\_key}(X), \text{ is\_agent}(X), \text{ has\_key}(Y), \text{ is\_env}(Y) \\ 1 : \neg \\ \mid & \{(1.00) \text{ gt\_door}() : - \text{ has\_key}(X), \text{ is\_agent}(X), \neg \text{ is\_open}(Y), \text{ is\_door}(Y) \\ \end{array} 
           (1.00) gt kev():-\neghas_key(X), is_agent(X), \negis_open(Y), is_door(Y)
            (1.00) gt_door() :- has_key(X), is_agent(X), \neg is_open(Y), is_door(Y)
        (1.00) gt_goal():- has_key(X), is_agent(X), is_open(Y), is_door(Y) ??<sub>WHERE</sub>
                                                                                                                       (1.00) gt_goal():- has_key(X), is_agent(X), is_open(Y), is_door(Y)?
    while ¬ subgoal do
                                                                                                                   while ¬ subgoal do
         (0.95) right():- \forall Y current(X,Y), neg(X)
                                                                                                                      (0.95) right() :- \forall Y current(X,Y), neg(X)
           (1.00) left():- \forall Y current(X,Y), pos(X)
(1.0) up():- \forall X current(X,Y), neg(Y)
                                                                                                                       (1.00) left() :- ∀ Y current(X,Y), pos(X)
                                                                                                                       (1.0) up() :- ∀ X current(X,Y), neg(Y)
           (0.89) down():- ∀ X current(X,Y), pos(Y) ??<sub>HOW</sub>
                                                                                                                       (0.89) down():- ∀ X current(X,Y), pos(Y)
                                                                                                                   (1.00) toggle():- at(X), is_box(X), \neg has_key(Y), is_agent(Y)
       (0.94) pick() :- at(X), is_key(X), \neg has_key(Y), is_agent(Y)
      (1.00) toggle():- at(X), is_door(X), has_key(Y), is_agent(Y) ??<sub>WHAT</sub>
                                                                                                                     (0.94) pick():- at(X), is_key(X), \neg has_key(Y), is_agent(Y)
                                                                                                                   (1.00) toggle():- at(X), is_door(X), has_key(Y), is_agent(Y) ??what
                                       (a) DoorKey
                                                                                                                                                 (b) BoxKey
while ¬ goal do
                                                                                                         while ¬ goal do
         (1.00) gt_key() :- ¬ has_key(X), is_agent(X), has_key(Y), is_env(Y)
                                                                                                                    (0.99) gt_yellow():- reachable(X), is_yellow(X), \neg is_open(X)
          (1.00) \ gt\_door() :- has\_key(X), \ is\_agent(X), \ \neg \ is\_open(Y), \ is\_door(Y)
    1:= (1.00) gt_drop():- has_key(X), is_agent(X), is_open(Y), is_door(Y) (1.00) gt_box():- ¬ has_key(X), is_agent(X), is_open(Y), is_door(Y) ??where
                                                                                                                      (0.99) gt_blue() :- reachable(X), is_blue(X), \neg is_open(X)
                                                                                                                      (0.98) \; gt\_red() :- \; reachable(X), \; is\_red(X), \; \neg \; is\_open(X)
    while ¬ subgoal do
                                                                                                                      (1.00) gt_goal() :- reachable(X), is_goal(X)
         (0.95) right():- ∀ Y current(X,Y), neg(X)
                                                                                                               while ¬ subgoal do
           (1.00) left() :- ∀ Y current(X,Y), pos(X)
           (1.0) up() :- ∀ X current(X.Y), neo(Y)
                                                                                                                       (0.95) right() :- \forall Y current(X,Y), neg(X)
          (0.89) down() :- \forall X current(X,Y), pos(Y) ??<sub>How</sub>
                                                                                                                       (1.00) left():- \forall Y current(X,Y), pos(X)
                                                                                                                       (1.0) up():- \forall X current(X,Y), neg(Y)
     (0.95) pick():- at(X), is_key(X), \neg has_key(Y), is_agent(Y)
                                                                                                                       (0.89) down():- \forall X current(X,Y), pos(Y) ??<sub>HOW</sub>
     (0.94) drop():- at(X), is drop(X), has key(Y), is agent(Y)
      (1.00) toggle() :- at(X), is_door(X), has_key(Y), is_agent(Y)
     (0.99) pick() :- at(X), is_box(X), \neg has_key(Y), is_agent(Y) ??<sub>WHAT</sub>
                                                                                                               (1.00) toggle() :- at(X), is_door(X), \neg is_open(X) ??<sub>WHAT</sub>
                                  (c) UnlockPickup
                                                                                                                                              (d) MultiRoom
```

Figure 10: Detailed synthesized programs.

In this section, we present the detailed synthesized programs for the four evaluated environments in Figure 10.

**DoorKey** As shown in Figure 10a, regarding the hole function ??<sub>WHERE</sub>, agent goes to key if it verifies that the grounded fact to be true: agent has no key and the door is closed; goes to door if is has key and the door is closed; goes to target location if it has key and the door is already open. And for hole function ??<sub>WHAT</sub>, agent picks up key if it is adjacent to the key and it has no key; toggles the door if it is adjacent to the door and it has key.

**BoxKey** As shown in Figure 10b, different form DoorKey, it has to open the box to get the key. Thus the newly learnt sub-program for hole function ??<sub>WHERE</sub> would be: agent should go to the box if there is no key in the environment and the agent does not have key. Accordingly, for ??<sub>WHAT</sub>, the agent would toggle (open) the box when it arrives at the box.

**UnlockPickup** As shown in Figure 10c, since it has to pick up an object located at the target location to accomplish the task, the newly learned sub-program  $??_{WHERE}$  would be: agent would drop the key when it has the key and the door is already open. And for  $??_{WHAT}$ , whenever agent arrives at the goal position, it would pick up the box if it does not has key and the door is already open.

**MultiRoom** As shown in Figure 10d, regarding ??<sub>WHERE</sub>, agent would head for a door of a specific color if it is reachable and closed, e.g., gt\_red():-reachable(X),is\_red(X), ¬is\_open(X). Thus the learned program is color-agnostic (i.e., the agent's policy would remain robust no matter how the colored doors sequence changes).

# **B** Implementation Details

In this section we present the implementation details of all the baseline methods and our approach<sup>4</sup>, along with the information of the hardware on which these models are trained.

**Environment settings.** The valuation vector representations are fed to all the methods as input. Specifically, for the MPPS model, we directly provide the oracle program to save the time for synthesizing program, which could be considered as the upper bound performance of MPPS [40]. For the h-DQN method, we keep the

<sup>&</sup>lt;sup>4</sup>The code is available at: https://github.com/caoysh/GALOIS

high-level goal the same as MPPS and GALOIS, (i.e., {key, door, goal} for DoorKey; {box, key, door, goal} for BoxKey; {box, key, door, drop} for UnlockPickup; {red door, yellow door, blue door, goal} for MultiRoom).

The reward from the MiniGrid environment is sparse (i.e., only a positive reward will be given after completing the task), thus in order to motivate the agent to learn to solve the task using the least amount of actions, we follow previous works [13, 39] and apply the reward shaping mechanism. For every action taken, a negative reward of -0.01 will be given, a small positive reward of +0.20 will be given for achieving each sub-task (e.g., picking up the key), and a reward of +1.00 will be given for completing the task.

**Training settings.** For all DNN-based baseline methods, we use a 2-layer multilayer perceptron (MLP) with 128 neurons in each layer. We train all the baseline methods and GALOIS with the Adam optimizer [16] with 0.001 learning rate. We use a batch size of 256. The entropy coefficient  $\gamma_{\epsilon}$  starts at 5 and decays at a factor of 10 for every 50 episodes. We conducted all experiments on a Ubuntu 16.04 server with 24 cores of Intel(R) Xeon(R) Silver 4214 2.2GHz CPU, 251GB RAM and an NVIDIA GeForce RTX 3090 GPU.

# C Knowledge Reusability

In this section, we illustrate how the programs are reused from one environment to another in details.

# C.1 DoorKey to BoxKey

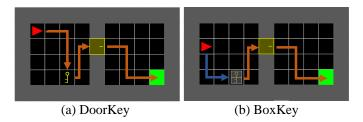


Figure 11: The illustration of knowledge reused from DoorKey to BoxKey. The orange path in (b) represents the reusable knowledge from (a). The blue path in (b) denotes the new knowledge need to learn for BoxKey.

```
while ¬ goal do
                                                                                                               while ¬ goal do
          (1.00) gt_key():-\neghas_key(X), is_agent(X), has_key(Y), is_env(Y)
         (1.00) gt_door():- has_key(X), is_agent(X), \neg is_open(Y), is_door(Y)
                                                                                                                        \begin{cases} (1.00) \text{ gt\_box}() : \neg \text{ has\_key}(X), \text{ is\_agent}(X), \neg \text{ has\_key}(Y), \text{ is\_env}(Y) \\ (1.00) \text{ gt\_key}() : \neg \text{ has\_key}(X), \text{ is\_agent}(X), \text{ has\_key}(Y), \text{ is\_env}(Y) \end{cases} 
         (1.00) gt_goal() :- has_key(X), is_agent(X), is_open(Y), is_door(Y)
                                                                                                                        (1.00) gt door():- has key(X), is agent(X), ¬ is open(Y), is door(Y)
    while ¬ subgoal do

(0.95) right():- ∀ Y current(X,Y), neg(X)
                                                                                                                       (1.00) gt_goal() :- has_key(X), is_agent(X), is_open(Y), is_door(Y)?
                                                                                                                   while ¬ subgoal do
                                                                                                                       (0.95) right():- ∀ Y current(X,Y), neg(X)
          (1.00) left():- \forall Y current(X,Y), pos(X)
                                                                                                                       (1.00) left():- \forall Y current(X,Y), pos(X)

(1.0) up():- \forall X current(X,Y), neg(Y)
          (1.0) up():- \forall X current(X,Y), neg(Y)
         (0.89) down():- ∀ X current(X,Y), pos(Y)??HOV
                                                                                                                    (0.89) down():- \forall X current(X,Y), pos(Y) (1.00) toggle():- at(X), is_box(X), \sigma has_key(Y), is_agent(Y)
    (0.94) pick() :- at(X), is_key(X), \neg has_key(Y), is_agent(Y)
    (1.00) toggle():- at(X), is_door(X), has_key(Y), is_agent(Y) ??what
                                                                                                                     (0.94) pick() :- at(X), is_key(X), \neg has_key(Y), is_agent(Y)
                                                                                                                    (1.00) toggle():- at(X), is_door(X), has_key(Y), is_agent(Y) ??what
                                      (a) DoorKey
                                                                                                                                                  (b) BoxKev
```

Figure 12: Reused program from DoorKey to BoxKey. The subprograms marked in blue (in (b)) need to be learned for BoxKey, while other subprograms are directly reused from (a).

Figure 11 illustrates the DoorKey and BoxKey environments and their optimal policies, respectively. Different from DoorKey, to complete the BoxKey, the agent has to open the box to get the key first, while the agent in DoorKey is able to get the key directly. Afterwards, the optimal policies would be the same, i.e., pickup the key, open the door and then go to the goal. Concretely, the BoxKey agent will only need to learn how to go to the box and open it, and thus all the knowledge can be reusable from DoorKey. As shown in Figure 12b, the subprograms marked in blue are the new knowledge to learn to solve the BoxKey while other sub-programs can be directly reused from DoorKey.

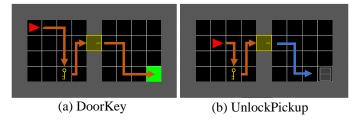


Figure 13: The illustration of knowledge reused from DoorKey to UnlockPickup. The orange path in (a) means knowledge learnt from scratch. The orange path in (b) represents the reusable knowledge. The blue path in (b) means the new knowledge learnt for UnlockPickup.

```
while ¬ goal do
                                                                                                                while ¬ goal do
         (1.00) gt_key():- \neg has_key(X), is_agent(X), has_key(Y), is_env(Y)
                                                                                                                      (1.00) gt_key() :- ¬ has_key(X), is_agent(X), has_key(Y), is_env(Y)
    1:\frac{1}{7} (1.00) gt_door():- has_key(X), is_agent(X), \neg is_open(Y), is_door(Y)
                                                                                                                      (1.00) \ gt\_goal() :- has\_key(X), is\_agent(X), is\_open(Y), is\_door(Y)
    while ¬ subgoal do
                                                                                                                   while ¬ subgoal do
       (0.95) \text{ right() :-} \forall Y \text{ current(X,Y), neg(X)}
(1.00) \text{ left() :-} \forall Y \text{ current(X,Y), pos(X)}
                                                                                                                         (0.95) right():- \(\forall \) Y current(X,Y), neg(X)
(1.00) left():- \(\forall \) Y current(X,Y), pos(X)
(1.0) up():- \(\forall \) X current(X,Y), neg(Y)
          (1.0) up():- \forall X current(X,Y), neg(Y)
                                                                                                                       (0.89) down():- ∀ X current(X,Y), pos(Y)??<sub>HOW</sub>
         (0.89) down() :- \forall X current(X,Y), pos(Y)??how
                                                                                                                     (0.95) pick() :- at(X), is_key(X), \neg has_key(Y), is_agent(Y)
    (0.94) pick() :- at(X), is_key(X), \neg has_key(Y), is_agent(Y)
                                                                                                                      0.94) drop() :- at(X), is_drop(X), has_key(Y), is_agent(Y 1.00) toggle() :- at(X), is_door(X), has_key(Y), is_agent(Y)
    (1.00) toggle() :- at(X), is_door(X), has_key(Y), is_agent(Y) ??<sub>what</sub>
                                                                                                                    (0.99) pick() :- at(X), is_box(X), \neg has_key(Y), is_agent(Y) ??<sub>what</sub>
                                     (a) DoorKey
                                                                                                                                          (b) UnlockPickup
```

Figure 14: Reused program from DoorKey to UnlockPickup. The sub-programs marked in blue (in (b)) are needed to be learnt for UnlockPickup while other sub-programs are directly reused from (a).

## C.2 DoorKey to UnlockPickup

Figure 13 shows the DoorKey and UnlockPickup environments and their respective optimal policies. After opening the door, to solve UnlockPickup, the agent has to drop the key and then pick up the box. Specifically, the knowledge before dropping the key is reusable and the UnlockPickup agent continues to learn the rest. Due to the white-box nature of GALOIS, instead of reusing all the knowledge, the sub-program learnt in DoorKey (i.e., gt\_goal():- has\_key(X), is\_agent(X), is\_open(Y), is\_door(Y)) can be removed when reusing. As shown in Figure 14, the sub-programs marked in blue are the new knowledge to learn while others are directly reused from DoorKey.

#### C.3 BoorKey to UnlockPickup

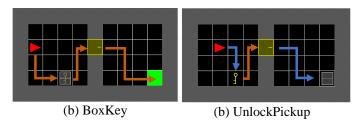


Figure 15: The illustration of knowledge reused from BoorKey to UnlockPickup. The orange path in (a) means knowledge learnt from scratch. The orange path in (b) represents the reusable knowledge. The blue path in (b) means the new knowledge learnt for UnlockPickup.

Figure 15 shows the BoorKey and UnlockPickup environments and their respective optimal policies. In specific, the agent in BoxKey learns the clause: toggle():- at(X), is\_box(X), ¬has\_key(Y), is\_agent(Y) while in UnlockPickup, the clause should be: pick():- at(X), is\_box(X), ¬has\_key(Y), is\_agent(Y), as shown in Figure 16. This leads to a negative impact of reusing knowledge as in UnlockPickup environment, the box will disappear if toggled and the task will never be completed. The experiments demonstrated to the speciments of the speciments demonstrated to the speciment of the s

```
while ¬ goal do

((1.00) gt_box(): ¬ has_key(X), is_agent(X), ¬ has_key(Y), is_env(Y)
| (1.00) gt_box(): ¬ has_key(X), is_agent(X), ¬ has_key(Y), is_env(Y)
| (1.00) gt_box(): ¬ has_key(X), is_agent(X), ¬ has_key(Y), is_env(Y)
| (1.00) gt_door(): ¬ has_key(X), is_agent(X), i
```

Figure 16: Reused program from BoorKey to UnlockPickup. The sub-programs marked in blue (in (b)) are needed to be learnt for UnlockPickup while other sub-programs are directly reused from (a).

strate the ability of GALOIS to handle nonreusable knowledge. Additionally, thanks to its white-box nature, this rule can also be identified and removed manually to avoid negative effect.