Tight Lower Bounds on Worst-Case Guarantees for Zero-Shot Learning with Attributes

Alessio Mazzetto* Brown University

Brown University

Andrew Yuan Brown University **Eli Upfal** Brown University Stephen H. Bach Brown University

Cristina Menghini*

Abstract

We develop a rigorous mathematical analysis of zero-shot learning with attributes. In this setting, the goal is to label novel classes with no training data, only detectors for attributes and a description of how those attributes are correlated with the target classes, called the class-attribute matrix. We develop the first non-trivial lower bound on the worst-case error of the best map from attributes to classes for this setting, even with perfect attribute detectors. The lower bound characterizes the theoretical intrinsic difficulty of the zero-shot problem based on the available information—the class-attribute matrix—and the bound is practically computable from it. Our lower bound is tight, as we show that we can always find a randomized map from attributes to classes whose expected error is upper bounded by the value of the lower bound. We show that our analysis can be predictive of how standard zero-shot methods behave in practice, including which classes will likely be confused with others.

1 Introduction

Labeled training data is often scarce or unavailable, and it can be very costly to obtain. For this reason, there is a growing interest in developing methods that can exploit source of information other than labeled data, such as zero-shot learning (ZSL). In ZSL, we want to recognize items of *unseen classes*, for which labeled data is not available. A ZSL model is trained on a disjoint set of similar classes, called *seen classes*, for which labeled data is available instead. The model is trained to map examples to auxiliary information describing the seen classes. Then, at test time, predictions can be made using only descriptions of the unseen classes. While ZSL is increasingly common in practice, from a theoretical perspective ZSL is a hard problem that defies analysis, because in the worst case there can be an arbitrary shift between the distributions of the seen and unseen classes. In this work, we take a step towards a better theoretical understanding of ZSL. We investigate the question: *Given only auxiliary information in the form of attributes describing unseen classes, what is the smallest worst-case error than* **any** *method can guarantee*? We provide the first non-trivial answer to this question by developing a framework based on adversarial optimization. We also show that this framework has practical application as a method for identifying when the predictions of ZSL methods on certain unseen classes are more likely to be incorrect.

ZSL models have obtained impressive accuracy in practice, both for vision (Xian et al., 2018a) and language domains (Sanh et al., 2022; Wei et al., 2022), but they come with no theoretical characterization of their accuracy. To address this gap, we analyze the attribute-based ZSL setting

^{*} Equal contribution.

that includes a large portion of the classic methods proposed in the literature (Romera-Paredes & Torr, 2015; Lampert et al., 2014; Akata et al., 2015, 2016), as well as more recent end-to-end deep learning approaches (Kodirov et al., 2017; Xian et al., 2018a; Huynh & Elhamifar, 2020). While this setting does not include all varieties of ZSL (discussed further in Section 2), we view this work as a critical first step towards building up a broader theory of ZSL. In attribute-based ZSL, an attribute is a property of a item to be classified. Each item can either exhibit a given attribute or not. For example, an image of a lion would often exhibit the attribute tail, while the image of a sheep would not. Attribute-based ZSL models are trained using *attribute representations* of the items of the seen classes, and a *class-attribute* matrix that describes pairwise relations between the seen classes and each attribute. At test time, predictions are made for the unseen classes given the items' attribute representation and a new class-attribute matrix.

Romera-Paredes & Torr (2015) is one of the few works to address theoretical questions related to ZSL. Studying attribute-based ZSL, they show a pair of basic bounds that characterize sufficient conditions for either learning or impossibility: (1) if there is no shift from the seen to the unseen classes, then learning is trivial, and (2) if the vectors of attributes of the seen classes are mutually orthogonal with those of the unseen classes, then the error can be arbitrarily large in the worst case. In this paper, we provide the first non-trivial lower bound for ZSL with attributes, addressing the open problem posed by Romera-Paredes & Torr (2015).

We analyze ZSL with attributes by first observing that it is a two stage process consisting of a training phase and an inference phase. In the training phase, we learn a map from the items to the attribute space using the seen classes, while in the inference phase we use the class-attribute matrix to infer the correct class given the item-attribute representation. Based on this two-stage decomposition, we can identify two kinds of errors. The first kind, related to the training phase, is due to domain shift. The map from items to the attribute space that is trained on the seen classes might not generalize accurately to the unseen classes. This contribution to the error can be arbitrarily large without introducing strong assumptions, as no labeled data is available for the unseen classes. Thus it is impossible to characterize the domain shift between seen and unseen classes. The second kind, related to the inference phase, is due to the fact that the class-attribute matrix might not fully differentiate among the unseen classes. In particular, there can be an item of the unseen classes with a set of attributes that according to the class-attribute matrix relation conforms with the description of two different classes. The first kind of error, domain shift, has been extensively studied both in the theory and the experimental literature (Mansour et al., 2009; Ben-David et al., 2010; Sener et al., 2016; Pinheiro, 2018; Luo et al., 2019). In this work, for the first time, we theoretically characterize the contribution of the second kind of error. It is important to understand and characterize this error for specific ZSL tasks because it corresponds to an inherent information gap in the problem setting that cannot be circumvented with a smarter algorithm.

We provide tight lower and upper bounds on the worst-case error of the best map from attribute representations to classes based on the class-attribute matrix. Our analysis gives a lower bound in the sense that it bounds from below the minimum error that any method can guarantee given only the information of the class-attribute matrix. The class-attribute matrix specifies the fraction of items in each class that exhibit each attribute. There is a range of class-attribute distributions that satisfy the constrains defined by a given matrix. We give a lower bound on the error of the best possible method for the worst case distribution in that range. This distribution represents a worst case correlation between attribute-representation of items belonging to distinct classes. Our analysis also gives an upper bound in the sense that we show a randomized classifier that achieves at most the error of the lower bound, assuming perfect item-to-attribute mapping. This also shows that the lower bound is tight. Interestingly, the value of the lower bound can also be interpreted as the quality of the information provided by the class-attribute matrix. To the best of our knowledge, this is the first work to quantify such information.

Contributions. Our main contributions are the following:

- 1. We show the first non-trivial lower bound for attribute-based ZSL (Section 4).
- 2. We formulate the lower bound given a class-attribute matrix as a linear program (Section 4.1).
- 3. We show a closed form expression for the lower bound for binary classification (Section 4.2).
- 4. We show that the lower bound is tight: we exhibit a randomized classifier whose expected error is upper bounded by the value of the lower bound (Section 4.3).

5. We run extensive experiments comparing the theoretical results with the error of popular attribute-based ZSL methods, on benchmark datasets. We show that information given by the bound can be predictive of how standard methods behave, including which classes will likely be confused with others (Section 5).

2 Background and Related Work

Much early work on ZSL focused on using logical descriptions of the classes as auxiliary information, including attributes (Chang et al., 2008; Lampert et al., 2009). Since then, an increasing number of ZSL methods have been proposed, which differ in methodology and the auxiliary information they use. Examples of auxiliary information are symbolic descriptions of classes (Chang et al., 2008; Lampert et al., 2009), pre-trained embedding of the classes (Frome et al., 2013), natural language descriptions (Obeidat et al., 2019; Brown et al., 2020), and knowledge graphs (Wang et al., 2018; Kampffmeyer et al., 2019; Nayak & Bach, 2020). Recent ZSL methods can be grouped into two main categories: embedding-based and generation-based (Pourpanah et al., 2020). Seminal embedding-based works used two-layer neural networks to link the image feature space to the semantic one (Socher et al., 2013). Later, they evolved into deep neural networks that either map semantic features into the visual space (Ba et al., 2015; Zhang et al., 2017; Changpinyo et al., 2017) or project both the image and semantic features into the same space (Zhang & Saligrama, 2015; Radford et al., 2021). Generative-based approaches employ various kind of Generative Adversarial Networks (GANs) (Mirza & Osindero, 2014) to synthesize the features of the unseen classes, and use them to train a ZSL classifier in a supervised fashion (Felix et al., 2018; Li et al., 2019; Xian et al., 2018b, 2019; Narayan et al., 2020).

ZSL with attributes generally consists of learning a linear map from the item to the attribute space, in the first stage. Then, we use the class-attribute matrix to infer the correct class given the item-attribute representation (Xian et al., 2018a). ZSL with attributes can be seen as a special case of embedding-based ZSL, in which the class embeddings are the rows of the class-attribute matrix. Analyzing more general embedding-based or generation-based ZSL methods is challenging because they rely on deep neural networks for which relatively little theory is available.

Inspired by previous work to describe classes using error-correcting output codes (Dietterich & Bakiri, 1994), Palatucci et al. (2009) were the first to propose a ZSL algorithm for which they can provide a theoretical analysis. The algorithm learns linear classifiers individually for each binary attribute, and the attributes are mapped to the closest class-attribute representation. While they are able to provide a PAC bound, their analysis relies on several strong assumptions that limit the problem setting. First, they assume that they can learn each attribute independently, but attribute dependency is a widely recognized problem for attribute detection (Jakulin & Bratko, 2003). Second, they assume that each class has a unique attribute representation, i.e. each attribute must be either present or not in all the items of a given class. Finally, they also assume that they are able to sample classes from a given distribution, and they are able to generalize to the non-sampled classes. That is, they do not separate beforehand between seen and unseen classes, which is the common scenario observed in ZSL settings. Conversely, our lower bound does not assume a unique binary representation for each class, as we are given a class-attribute matrix that provides the probabilities to observe an attribute given an item of a class. Also, our lower bound takes into account the possible correlation between attributes, and it is computed based on the information provided on the given unseen classes.

In more recent work, Romera-Paredes & Torr (2015) draw a connection between transfer learning (Ben-David et al., 2010) and ZSL to provide a novel theoretical result. In particular, they show that their model is not able to generalize if the attribute representations of the seen classes are orthogonal to the one of the unseen classes. Intuitively, if those representations are orthogonal, the attribute map learned for the seen classes would fail to provide information for the unseen classes. This is an impossibility result, and it is not able to arbitrarily quantify the information given for the unseen classes. Unfortunately, transfer learning or domain adaptation like-bounds are challenging to estimate in a ZSL setting. In fact, a term of those bounds require access to labeled data for the unseen classes, which is unavailable in ZSL. Another term, the discrepancy, depends on the difference between the attribute representations of the classes and the distribution of the items between seen and unseen. While it would be theoretically possible to compute the discrepancy based on the information available, its computation is very challenging and it has been possible only in very specific cases (Mansour et al., 2009).

Our novel lower bound is developed using adversarial techniques that describe the worst-case scenario with respect to the information available. It is inspired by recent work on semi-supervised learning, where the goal is to use the information provided by weak supervision sources (Balsubramani & Freund, 2015; Arachie & Huang, 2021; Mazzetto et al., 2021b,a). The adversarial approach allows us to handle the possible dependencies between the attributes.

3 Preliminaries

We denote scalar and generic items using lowercase letters, vectors using lowercase bold letters, and matrices using bold uppercase letters. Given two vectors v and v', we denote with vv' the concatenation of the two vectors. For any $n \in \mathbb{N}$, we denote with [n] the set $\{1, \ldots, n\}$. Due to space constraints, all proofs are deferred to the appendix.

Let \mathcal{D} be a distribution defined over the classification domain \mathcal{X} . A multiclass classification task is specified by a labeling function $y: \mathcal{X} \to \mathcal{Y} = [k]$ that maps each *item* $x \in \mathcal{X}$ to a class j in the label space \mathcal{Y} , where $k \geq 2$. We say that a multiclass classification task is *balanced* if for each $j \in [k]$, it holds that $\mathbb{P}_{x \sim \mathcal{D}}[y(x) = j] = 1/k$. Unless otherwise stated, we assume that the classification task is balanced. This assumption is not restrictive, and as we will observe later, it can be changed if a different prior is known on the class probabilities. We will show that our lower bound holds even if we do not assume balanced classes. We also assume to have access to *n* attribute functions ψ_1, \ldots, ψ_n , where $\psi_i: \mathcal{X} \to \{0, 1\}$ for $i \in [n]$. We say that a classification item $x \in \mathcal{X}$ has attribute $i \in [n]$ if $\psi_i(x) = 1$. For ease of notation, we define $\psi(x) \doteq (\psi_1(x), \ldots, \psi_n(x))^T$. The codomain of ψ is $\{0, 1\}^n$, and it is referred to as attribute space. All the information about the target unseen classes available to the algorithm is encoded in a class-attribute matrix $\mathbf{A} \in [0, 1]^{k \times n}$. The matrix provides information on the relations between classes and attributes. In particular for a class $j \in [k]$, and an attribute $i \in [n], A_{j,i}$ is the probability that $\psi_i(x) = 1$ given that y(x) = j, i.e.,

$$A_{j,i} = \Pr_{x \in \mathcal{D}}[\psi_i(x) = 1 | y(x) = j] \quad .$$
(1)

An *attribute-class classifier* g is a map from vectors in the attribute space to classes, i.e., $g : \{0, 1\}^n \to [k]$. The error of g is $\varepsilon(g) \doteq \mathbb{P}_{x \sim \mathcal{D}}[g \circ \psi(x) \neq y(x)]$. Let \mathcal{G} be a collection of all the possible deterministic maps $\{0, 1\}^n \to [k]$ from the attribute space to the k classes. We are interested in evaluating $\min_{g \in \mathcal{G}} \varepsilon(g)$. As we focus on the contribution of the information provided by the class-attribute matrix, we assume access to the attribute functions ψ_1, \ldots, ψ_n . In practice, the map to the attribute space is learned on the available labeled data for the seen classes (Lampert et al., 2014; Romera-Paredes & Torr, 2015), and it is likely noisy, and can be cause of additional error.

Let p^* be the (unknown) probability mass function (PMF) of the random vector $(\psi_1(x), \ldots, \psi_n(x), y(x))$ where $x \sim \mathcal{D}$. The support of p^* is $\{0, 1\}^n \times [k]$. For $v \in \{0, 1\}^n$, and $j \in [k]$, let $p^*(v, j) \doteq \mathbb{P}_{x \sim \mathcal{D}}[\psi(x) = v \land y(x) = j]$. The error of g is a function of p^* :

$$\varepsilon(g) = \varepsilon(g, p^*) \doteq 1 - \sum_{\boldsymbol{v} \in \{0,1\}^n} p^*(\boldsymbol{v}, g(\boldsymbol{v}))$$
(2)

A function $g^* \in \mathcal{G}$ that attains minimum error $\varepsilon(g^*) = \min_{g \in \mathcal{G}} \varepsilon(g)$ is a Bayes optimal classifier with respect to p^* , i.e. for each $v \in \{0,1\}^n$, we have that $g^*(v) = \arg \max_{j \in [k]} p^*(v, j)$. Thus,

$$\min_{g \in \mathcal{G}} \varepsilon(g) = 1 - \sum_{\boldsymbol{v} \in \{0,1\}^n} \max_{j \in [k]} p^*(\boldsymbol{v}, j) \quad .$$
(3)

We do not have access to labeled data for the unseen classes, so we cannot estimate p^* . Instead, we construct a lower bound with respect to the set of all distributions that fit the available information.

4 Lower Bounds for Zero-Shot Learning with Attributes

In this section, we formally define our lower bound. Consider a PMF p with support over $\{0, 1\}^n \times [k]$. We say that p satisfies the class-attribute matrix A if (as constraints (1)) for each $i \in [n]$ and $j \in [k]$,

$$\sum_{\substack{\boldsymbol{v} \in \{0,1\}^n: \\ v_i = 1}} p(\boldsymbol{v}, j) = A_{j,i} \sum_{\boldsymbol{v} \in \{0,1\}^n} p(\boldsymbol{v}, j) \quad .$$
(4)

Recall that p is balanced if for each $j \in [k]$, it holds that $\sum_{v} p(v, j) = 1/k$. Let $\mathcal{P}(\mathbf{A})$ be the set of all possible PMFs p with support over $\{0, 1\}^n \times [k]$ that satisfy (4) and are balanced. Clearly, the unknown true distribution, $p^* \in \mathcal{P}(\mathbf{A})$. The set $\mathcal{P}(\mathbf{A})$ can be interpreted as the collection of all the PMFs of the random vector $(\psi_1, \ldots, \psi_n, y)$ that satisfy the constraints imposed by the information available on the prediction task and on the attribute functions. While the matrix \mathbf{A} provides precise information on the correlation between any pair of attribute function and class, it fails to provide information on the correlation between attribute functions, i.e., it does not fully specify the distribution p^* . Without additional information, any PMF in $\mathcal{P}(\mathbf{A})$ could be equal to p^* . Similarly to (2), given a PMF $p \in \mathcal{P}(\mathbf{A})$ and an attribute-class classifier $g \in \mathcal{G}$, we can define the error of g with respect to the distribution p as

$$\varepsilon(g,p) \doteq 1 - \sum_{\boldsymbol{v} \in \{0,1\}^n} p(\boldsymbol{v}, g(\boldsymbol{v})) \quad .$$
(5)

Following the computation in (3), the error of the best map from attributes to classes with respect to $p \in \mathcal{P}(\mathbf{A})$ is computed as

$$Q(p) \doteq \min_{g \in \mathcal{G}} \varepsilon(g, p) = 1 - \sum_{\boldsymbol{v} \in \{0, 1\}^n} \max_{j \in [k]} p(\boldsymbol{v}, j) \quad .$$
(6)

We are interested in the quantity

$$Q \doteq \max_{p \in \mathcal{P}(\boldsymbol{A})} Q(p) \tag{7}$$

i.e., Q is the maximum over all distributions $p \in \mathcal{P}(\mathbf{A})$ of the error of the best algorithm for distribution p. In other words, Q is the worst Bayes error with respect to all the distributions that satisfy the constraints imposed by the class-attribute matrix and on the class probabilities. Since p^* can be any vector in $\mathcal{P}(\mathbf{A})$, the value Q represents a lower bound to the best error rate that an algorithm can guarantee. In fact, without further information on the attribute functions or the prediction task, it is possible that p^* attains the maximum of (7), that is in the worst-case we have that

$$\varepsilon(g, p^*) = \varepsilon(g) \ge Q \quad \forall g \in \mathcal{G}$$

In other words, the quantity Q reflects a worst-case scenario where the attribute functions are correlated in such a way that it is hard to distinguish between the classes, even if the attribute functions still satisfy the constraints (1) given by the class-attribute matrix A. In Section 4.3, we show that this lower bound is tight. In particular, we prove that there exists a randomized classifier from the attribute space $\{0, 1\}^n$ to the classes [k] whose expected error is at most Q with respect to any distribution $p \in \mathcal{P}(A)$.

Example. Consider a balanced binary classification task with two attributes. The class-attribute matrix $A \in \mathbb{R}^{2\times 2}$ is such that $A_{i,j} = 1/2$ for $i, j \in \{1, 2\}$. Based on this class-attribute matrix, we consider two different scenario. In the first scenario (*best-case*), we have that items from the first class have either both attributes or none with probability 1/2, and items from the second class have only either the first attribute or the second attribute with probability 1/2. In this case, we can simply count the number of attributes that an item has to assign it to the correct class. In the second scenario (*worst-case*), each item has either both attributes or none with probability 1/2 independently from the item class. In this case, any mapping from the attributes to the class is going to incur an error of 1/2.

4.1 Computing the Lower Bound

In this subsection, we show how to compute Q as in (7) through a Linear Program (LP). To describe a generic PMF p, we introduce $2^n \times k$ variables $q_{v,j}$ with $v \in \{0,1\}^n$ and $j \in [k]$. We use additional 2^n auxiliary variables λ_v , for $v \in \{0,1\}^n$, to denote the maximums of (6), i.e. $\lambda_v = \max_{j \in [k]} q_{v,j}$. The LP is formulated as follows.

$$1 - Q = \min \sum_{\boldsymbol{v}} \lambda_{\boldsymbol{v}}$$

$$(a) \sum_{\substack{\boldsymbol{v} \in \{0,1\}^n: \\ v_i = 1}} q_{\boldsymbol{v},j} = A_{j,i} \sum_{\boldsymbol{v} \in \{0,1\}^n} q_{\boldsymbol{v},j}$$

$$\forall j \in [k], i \in [n]$$

$$(b) \sum_{\substack{\boldsymbol{v} \in \{0,1\}^n}} q_{\boldsymbol{v},j} = \frac{1}{k}$$

$$\forall j \in [k]$$

$$(c) \ \lambda_{\boldsymbol{v}} \ge q_{\boldsymbol{v},j} \ge 0$$

$$\forall \boldsymbol{v} \in \{0,1\}^n, j \in [k]$$

$$(b) \sum_{\substack{\boldsymbol{v} \in \{0,1\}^n \\ \boldsymbol{v} \in \{0,1\}^n}} q_{\boldsymbol{v},j} = \frac{1}{k}$$

Theorem 4.1. The optimal value of the LP (8) is equal to 1 - Q, with Q is as in (6).

By removing or modifying constraint (b) of the LP, it is possible to remove the assumption that the classes are balanced or provide different class weights. All the previous results still hold by changing the definition of $\mathcal{P}(\mathbf{A})$ accordingly. It is important to point out that since we are computing a worst-case lower bound, the class weights provide significant information. Without constraints on the class weights, the worst-case distribution could concentrate all the probability mass on few classes that are hard to differentiate using the available class-attribute matrix \mathbf{A} .

The LP has $O(k \cdot 2^n)$ variables and constraints, and therefore it is computationally expensive for large number of attributes. The dependency on 2^n is required to describe all the possible correlations between the output of the *n* attribute functions. Nevertheless, we present an efficient computation for the binary case in the next subsection, and an efficient approximation for the general case in Appendix C.

4.2 Lower Bound for Binary Classification

In this subsection, we show how to efficiently compute Q as in (7) in the case of a binary classification task, i.e. k = 2 and $\mathbf{A} = [0, 1]^{2 \times n}$. For ease of notation, let

$$\boldsymbol{A} = \begin{bmatrix} \alpha_1 & \dots & \alpha_n \\ \beta_1 & \dots & \beta_n \end{bmatrix} .$$
(9)

Theorem 4.2. Consider a balanced binary classification task and let A be as in (9). Let Q be as in (7). It holds that $Q = \frac{1}{2} (1 - \max_{i \in [n]} |\beta_i - \alpha_i|)$. Moreover, let g_a be the attribute-class classifier

$$g_a(v) = 1 + \begin{cases} v_{i^*} & \text{if } \alpha_{i^*} < \beta_{i^*} \\ 1 - v_{i^*} & \text{if } \alpha_{i^*} \ge \beta_{i^*} \end{cases}$$

for each $v \in \{0,1\}^n$, where $i^* = \arg \max_i |\beta_i - \alpha_i|$ and v_i is the *i*-th component of the vector v. Then $\varepsilon(g_a, p) = Q$ for all $p \in \mathcal{P}(\mathbf{A})$, i.e. the lower bound Q is tight.

The theorem shows that in the worst-case, the attributes could be correlated in such a way that it is not possible to do better than deciding solely based on the attribute with the largest gap between its probabilities in the two classes. This result also formally proves that for binary classification, the worst-case is determined by a single attribute, and there is no compounded benefit in having multiple attributes in the case of perfect attribute detectors. This result is in line with other worst-case analyses in the context of weak supervision. In Mazzetto et al. (2021b), it is noted that while combining the output of different weak supervision sources to obtain a noisy label of a given input item, in the worst-case one cannot do better than just using the most accurate weak supervision source without additional information. In Appendix C, we show how to approximate the lower bound in the multiclass setting by using Theorem 4.2.

4.3 Lower Bound is Tight

In this subsection, we prove that the worst-case lower bound (7) is tight. We show a randomized attribute-class classifier whose expected error is upper bounded by Q with respect to any distribution $p \in \mathcal{P}(\mathbf{A})$. This classifier can be computed only based on the class-attribute matrix, and it provides an upper bound to the error of the best map from attributes to classes that matches the lower bound.

We consider the family \mathcal{G}_R of all randomized attribute-class classifiers, where each $g \in \mathcal{G}_R$ is a random map from $\{0,1\}^n$ to [k]. A attribute-class classifier in \mathcal{G}_R is described with a right-stochastic matrix $\mathbf{W} \in [0,1]^{2^n \times k}$, where the rows are indexed by binary vectors $\mathbf{v} \in \{0,1\}^n$, and the columns are indexed by the classes $j \in [k]$. The entry $W_{\mathbf{v},j}$ represents the probability of the randomized classifier to output j given that the input is \mathbf{v} . We will use $g_{\mathbf{W}}$ to denote the randomized classifier in \mathcal{G}_R that is described with the right-stochastic matrix \mathbf{W} . Given a PMF p over $\{0,1\}^n \times [k]$, we define the expected error of $g_{\mathbf{W}}$ as

$$\varepsilon(g_{\boldsymbol{W}}, p) \doteq 1 - \mathbb{P}_{(\boldsymbol{v}, j) \sim p}[g_{\boldsymbol{W}}(\boldsymbol{v}) = j] = 1 - \sum_{\boldsymbol{v} \in \{0, 1\}^n} \sum_{j \in [k]} W_{\boldsymbol{v}, j} \cdot p(\boldsymbol{v}, j) \quad .$$
(10)

We can observe that the definition above extends definition (5), in fact (10) coincides with (5) if g_W is a deterministic classifier, i.e. each row of W contains a 1.

Theorem 4.3. There exists a randomized attribute-class classifier $g_a \in \mathcal{G}_R$ such that its worst-case expected error is upper bounded by Q, i.e. $\max_{p \in \mathcal{P}(\mathbf{A})} \varepsilon(g_a, p) \leq Q$, where Q is computed as in (7). Also, it holds $\max_{p \in \mathcal{P}(\mathbf{A})} \min_{g \in \mathcal{G}_R} \varepsilon(g, p) = Q$, i.e. the lower bound Q also applies to the family of randomized functions \mathcal{G}_R .

It is possible to compute the randomized attribute-class classifier g_a that satisfies Theorem 4.3 solely based on the matrix A through Linear Programming using $O(k \cdot 2^n)$ variables and constraints. Due to space constraints, we defer this computation to Appendix B.

5 Empirical Applications

In this section we compare our novel theory with the performance of popular attribute-based ZSL methods. Our results quantify a lower bound to the lowest error rate that any attribute-based ZSL algorithm can guarantee based on the information provided by the class-attribute matrix. In practice, we show that the lower bound is still predictive of the performance and the behaviour of attribute-based ZSL algorithms. We run two set of experiments.

- 1. **Comparing the lower bound and the empirical error** (Section 5.2). We compare the error rates of ZSL models with attributes with the lower bound on the error from Section 4.1.
- 2. **Pairwise misclassification prediction** (Section 5.3). We measure the predictive power of our lower bounds to identify pairs of classes that ZSL models are likely to misclassify. This hardness is measured using the lower bound on the error for a pair of classes (Section 4.2).

5.1 Experimental Setup

In this section, we briefly describe the experimental setup. Further details about the datasets and the methods can be found in Appendix D.¹ We choose the following four datasets with attributes that are widely used benchmarks in ZSL: Animals with Attributes 2 (AwA2) (Xian et al., 2018a), aPascal-aYahoo (aPY) (Farhadi et al., 2009), Caltech-UCSD Birds-200-2011 (CUB) (Wah et al., 2011), and SUN attribute database (SUN) (Patterson et al., 2014). We focus on classic ZSL algorithms with attributes that use at most the information in the class-attribute matrix for the unseen classes: DAP (Lampert et al., 2014), ESZSL (Romera-Paredes & Torr, 2015), SAE (Kodirov et al., 2017), ALE (Akata et al., 2016), SJE (Akata et al., 2015). We choose these methods because they use the class-attribute matrix that is the focus of our theoretical analysis. Many other ZSL methods have been proposed in recent years (see Section 2), but their comparison with our lower bound would be vacuous as they often use other source of auxiliary information on the unseen classes, and thus do not fit within our novel theoretical framework. They are beyond the scope of this first analysis of ZSL. However, we also run experiments on a more recent attribute-based method DAZLE (Huynh & Elhamifar, 2020) which takes advantage of additional information, i.e., attribute semantic vectors.

5.2 Comparing Lower Bound and Empirical Error

In this section, we compare the lower bound presented in Section 4 with the actual error of the ZSL models. To this end, we run two set of experiments: a first set using the ZSL datasets mentioned in the previous subsection, and a second set using adversarially generated synthetic data that conform with the class-attribute matrices of those same ZSL datasets.

In the first set of experiments, we follow the standard way to evaluate ZSL models. We train our model on the seen classes, and then compare our lower bound with the empirical error of the ZSL models on the unseen classes. Since the computation of the lower bound is very expensive for a large number of attributes (Section 4.1), we focus on a subsets of them. We propose the following greedy strategy to ensure a selection of attributes that are informative with respect to the target classes. Starting with no attributes, we iteratively add the attribute that decreases the most the value of the lower bound, up to 15 attributes. Due to the large number of seen classes of SUN and CUB, we restrict them to a smaller random subset (see Appendix D). In the first row of Figure 1, we report results for aPY, AwA2, and CUB, due to space constraints. The results for SUN are similar and in Figure 3 in Appendix E.

¹Code is available at https://github.com/BatsResearch/mazzetto-neurips22-code.

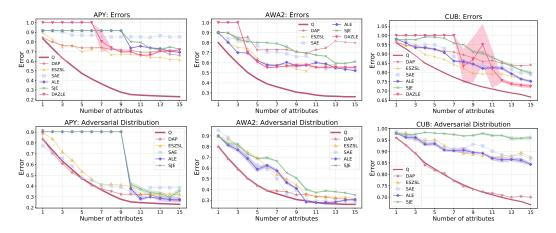


Figure 1: **Comparison of the lower bound with the empirical error.** We plot the lower bound on the error (**Q**), and the error of ZSL methods with attributes (**DAP, ESZSL, SAE, ALE**, and **DAZLE**). The first row reports these values computed on the unseen classes of the aPY, AwA2, and CUB, varying the number of available attributes. The second row reports the values for the adversarially generated synthetic data. The bands indicate the standard errors on five runs with different seeds for randomized methods. These results validate that even in the absence of domain shift, there exists a distribution of the data that satisfy the constraints imposed by the class-attribute matrix for which no method can do better than the lower bound.

We observe that the value of the lower bound can be significantly lower than the error rate of the ZSL models. This gap is most probably due to the fact that the learned map from images to attributes does not generalize perfectly to the unseen classes. In fact, in this setting we can identify two main source of error for the ZSL models: (1) the arbitrary error due to the domain shift, and (2) the error due to how discriminative is the attribute space to differentiate between the different classes. Our lower bound only addresses the latter, as no method can guarantee a smaller error than the lower bound to map from attributes to classes given only the information of the class-attribute matrix. Nonetheless, for CUB and SUN we observe that the empirical error of ZSL models roughly follow the trend of the lower bound. This suggests that the lower bound can still be used as a tool to capture how the additional information provided by an attribute leads to improvements of the ZSL models.

In the second set of experiments, we empirically demonstrate our theory by showing that even if we minimize the error due to domain shift, there exists data for which no method can do better than our lower bound. To this end, for each dataset we adversarially generate synthetic data with attribute values satisfying the dataset's class-attribute matrix. Specifically, we use the same class-attribute matrix with 15 attributes as in the previous set of experiments in order to compute the adversarial distribution p over attributes and classes according to the linear program introduced in Section 4.1. The data is generated by sampling attribute-class pairs from this distribution, and using the attribute vector as the feature vector. In order to minimize the error due to domain shift, this distribution is used to generate data for both training and testing of the ZSL methods, and the same class-attribute matrix is used for both seen and unseen classes. We report additional details on this experimental setup and synthetic data generation in Appendix D. We report the results of the experiments in the second row of Figure 1, iterating over the same attributes greedily selected in the first set of experiments for each dataset. (For this set of experiments, we do not report results for DAZLE as this method relies on the input items being images, so it does not apply to our synthetic data.) In this case, the methods are able to achieve errors that are comparable with the lower bound as we minimized the error due to domain shift. This experiment empirically validates that even in the absence of domain shift, there exists a distribution of the data that satisfy the constraints imposed by the class-attribute matrix for which no method can do better than the lower bound. This adversarial distribution represent an intrinsic error gap due to the quality of the information provided by the class-attribute matrix. This is the first work to quantify such information in ZSL.

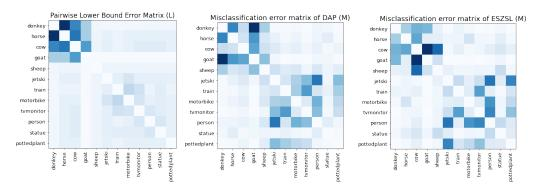


Figure 2: **Pairwise miscassification matrices.** For the unseen classes of aPY, we plot the pairwise lower bound between pair of classes L (Section 4.2), and the misclassification error matrix M of two ZSL models: DAP and ESZSL. Darker squares indicate higher values, and light blue on the diagonal is 0. High values of the lower bound indicate classes that are harder (in the worst-case) to distinguish in theory, and high values in M indicate pair of classes that are often confused by the ZSL model.

5.3 Pairwise Misclassification Prediction

Theorem 4.2 shows how to efficiently compute the lower bound on the error to distinguish between a pair of classes given the class-attribute matrix. In addition to the overall bound on error, it also gives us fine-grained information about which classes are harder to distinguish among. We define the *pairwise lower bound error matrix* L, whose entry $L_{j,j'}$ is the lower bound on the error computed as in Section 4.2, for all classes $j, j' \in [k], j \neq j'$. A large entry $L_{j,j'}$ between two classes $j \neq j'$ indicates that it is hard (in the worst-case) to distinguish between them. In this section, we compare the matrix L with the classification errors made by the ZSL models discussed in Section 5.1. In particular, we want to show if the pairwise lower bounds on the errors are predictive of the misclassification errors made by the ZSL models. Specifically, a large lower bound on the error for a pair of classes indicates that a ZSL model would likely confuse one class with the other. For a given dataset and a ZSL method, we build a *misclassification error matrix* M. The entry $M_{j,j'}$ is computed as

$$\mathbb{P}_{x \sim \mathcal{D}}(h(x) = j \land y(x) = j' | y(x) \in \{j, j'\}) + \mathbb{P}_{x \sim \mathcal{D}}(h(x) = j' \land y(x) = j | y(x) \in \{j, j'\})$$

for all $j, j' \in [k], j \neq j'$, where $h(\cdot)$ is the ZSL model. The entry $M_{j,j'}$ represents the probability of the model to misclassify an item of the class j with the class j' or vice-versa. We estimate M using test data of the unseen classes.

In Figure 2, we plot L together with the misclassification matrices M of two ZSL methods: DAP and ESZSL, computed on the unseen classes of aPY. The pairwise lower bound matrix L has large values within multiple groups of semantically similar classes, e.g., animals and transportation means. This is in line with human intuition, as we expect visually similar classes to exhibit similar attributes. Correspondingly, the misclassification matrices of DAP and ESZSL highlight the presence of many errors for classes belonging to these groups. We also note that ZSL models could misclassify other pairs of classes due to other source of errors, such as an inaccurate map from image to attributes. We report additional experimental analysis on all datasets in Appendix E.

6 Conclusions, Limitations, and Future Work

We present the first non-trivial lower bound on the best error that an attribute-based ZSL method can guarantee given the information provided—the class attribute matrix. While our method is limited to class-attribute matrices, it constitutes a first theoretical building block to quantify the auxiliary information provided in ZSL. In general, theoretical evaluation of the error of ZSL models remains a hard problem due to the arbitrary domain shift between seen and unseen classes, and the wide range of possible auxiliary information used. As a future direction, it remains an open problem to be able to quantify this information for other families of ZSL methods. However, our analysis readily extends to other variants of ZSL, such as generalized ZSL, where we simply use the class-attribute matrix of the union of both seen and unseen classes while computing our lower bound.

Broader Societal Impacts

Zero-shot learning is now a popular scenario in research, with potential application to real-world language and vision tasks. Worse-case guarantees have long been desired in ZSL. Any improvement in the rigor of claims about model performance has impact because it demonstrates both what performance can be achieved and that some solutions are invalid. However, such bounds do not cover many kinds of error, such as a generalization gap from domain shift or label errors. Further, it is important that bounds are correctly interpreted such that no false claims or confidences are drawn from our findings. An educated interpretation of the effect of these bounds upon any particular machine learning application is still required.

Acknowledgements

We thank Michael Littman and James Tompkin for many helpful and insightful discussions. This material is based on research sponsored by Defense Advanced Research Projects Agency (DARPA) and Air Force Research Laboratory (AFRL) under agreement number FA8750-19-2-1006 and by the National Science Foundation (NSF) under award IIS-1813444. The U.S. Government is authorized to reproduce and distribute reprints for Governmental purposes notwithstanding any copyright notation thereon. The views and conclusions contained herein are those of the authors and should not be interpreted as necessarily representing the official policies or endorsements, either expressed or implied, of Defense Advanced Research Projects Agency (DARPA) and Air Force Research Laboratory (AFRL) or the U.S. Government. We gratefully acknowledge support from Google and Cisco. Disclosure: Stephen Bach is an advisor to Snorkel AI, a company that provides software and services for weakly supervised machine learning.

References

- Akata, Z., Reed, S. E., Walter, D., Lee, H., and Schiele, B. Evaluation of output embeddings for fine-grained image classification. 2015 IEEE Conference on Computer Vision and Pattern Recognition (CVPR), 2015.
- Akata, Z., Perronnin, F., Harchaoui, Z., and Schmid, C. Label-embedding for image classification. *IEEE Transactions on Pattern Analysis and Machine Intelligence*, 2016.
- Arachie, C. and Huang, B. A general framework for adversarial label learning. *Journal of Machine Learning Research*, 22(118):1–33, 2021.
- Ba, J., Swersky, K., Fidler, S., and Salakhutdinov, R. Predicting deep zero-shot convolutional neural networks using textual descriptions. 2015 IEEE International Conference on Computer Vision (ICCV), 2015.
- Balsubramani, A. and Freund, Y. Optimally combining classifiers using unlabeled data. In *Conference* on Learning Theory, pp. 211–225. PMLR, 2015.
- Ben-David, S., Blitzer, J., Crammer, K., Kulesza, A., Pereira, F., and Vaughan, J. W. A theory of learning from different domains. *Machine learning*, 79(1):151–175, 2010.
- Brown, T. B., Mann, B., Ryder, N., Subbiah, M., Kaplan, J., Dhariwal, P., Neelakantan, A., Shyam, P., Sastry, G., Askell, A., Agarwal, S., Herbert-Voss, A., Krueger, G., Henighan, T., Child, R., Ramesh, A., Ziegler, D. M., Wu, J., Winter, C., Hesse, C., Chen, M., Sigler, E., Litwin, M., Gray, S., Chess, B., Clark, J., Berner, C., McCandlish, S., Radford, A., Sutskever, I., and Amodei, D. Language models are few-shot learners. In *Advances in Neural Information Processing Systems (NeurIPS) 2020*, 2020.
- Chang, M.-W., Ratinov, L.-A., Roth, D., and Srikumar, V. Importance of semantic representation: Dataless classification. In AAAI Conference on Artificial Intelligence (AAAI), 2008.
- Changpinyo, S., Chao, W.-L., and Sha, F. Predicting visual exemplars of unseen classes for zero-shot learning. 2017 IEEE International Conference on Computer Vision (ICCV), pp. 3496–3505, 2017.
- Dietterich, T. G. and Bakiri, G. Solving multiclass learning problems via error-correcting output codes. *Journal of artificial intelligence research*, 2:263–286, 1994.

Edmonds, J. Paths, trees, and flowers. Canadian Journal of mathematics, 17:449-467, 1965.

- Farhadi, A., Endres, I., Hoiem, D., and Forsyth, D. Describing objects by their attributes. In 2009 *IEEE conference on computer vision and pattern recognition*, pp. 1778–1785. IEEE, 2009.
- Felix, R., Kumar, B. V., Reid, I. D., and Carneiro, G. Multi-modal cycle-consistent generalized zero-shot learning. In *ECCV*, 2018.
- Frome, A., Corrado, G. S., Shlens, J., Bengio, S., Dean, J., Ranzato, M., and Mikolov, T. Devise: A deep visual-semantic embedding model. In Advances in Neural Information Processing Systems (NeurIPS), 2013.
- He, K., Zhang, X., Ren, S., and Sun, J. Deep residual learning for image recognition. 2016 IEEE Conference on Computer Vision and Pattern Recognition (CVPR), 2016.
- Huynh, D. and Elhamifar, E. Fine-grained generalized zero-shot learning via dense attribute-based attention. *IEEE Conference on Computer Vision and Pattern Recognition*, 2020.
- Jakulin, A. and Bratko, I. Analyzing attribute dependencies. In PKDD, 2003.
- Jayaraman, D. and Grauman, K. Zero-shot recognition with unreliable attributes. *Advances in neural information processing systems*, 27, 2014.
- Kampffmeyer, M., Chen, Y., Liang, X., Wang, H., Zhang, Y., and Xing, E. P. Rethinking knowledge graph propagation for zero-shot learning. In *Proceedings of the IEEE/CVF Conference on Computer Vision and Pattern Recognition (CVPR)*, 2019.
- Kodirov, E., Xiang, T., and Gong, S. Semantic autoencoder for zero-shot learning. 2017 IEEE Conference on Computer Vision and Pattern Recognition (CVPR), 2017.
- Lampert, C. H., Nickisch, H., and Harmeling, S. Learning to detect unseen object classes by betweenclass attribute transfer. In 2009 IEEE Conference on Computer Vision and Pattern Recognition, pp. 951–958. IEEE, 2009.
- Lampert, C. H., Nickisch, H., and Harmeling, S. Attribute-based classification for zero-shot visual object categorization. *IEEE Transactions on Pattern Analysis and Machine Intelligence*, 2014.
- Lawler, E. L. Combinatorial optimization: networks and matroids. Courier Corporation, 2001.
- Li, J., Jing, M., Lu, K., Ding, Z., Zhu, L., and Huang, Z. Leveraging the invariant side of generative zero-shot learning. 2019 IEEE/CVF Conference on Computer Vision and Pattern Recognition (CVPR), 2019.
- Luo, Y., Zheng, L., Guan, T., Yu, J., and Yang, Y. Taking a closer look at domain shift: Category-level adversaries for semantics consistent domain adaptation. 2019 IEEE/CVF Conference on Computer Vision and Pattern Recognition (CVPR), 2019.
- Mansour, Y., Mohri, M., and Rostamizadeh, A. Domain adaptation: Learning bounds and algorithms. *arXiv preprint arXiv:0902.3430*, 2009.
- Mazzetto, A., Cousins, C., Sam, D., Bach, S. H., and Upfal, E. Adversarial multi class learning under weak supervision with performance guarantees. In *International Conference on Machine Learning*, pp. 7534–7543. PMLR, 2021a.
- Mazzetto, A., Sam, D., Park, A., Upfal, E., and Bach, S. Semi-supervised aggregation of dependent weak supervision sources with performance guarantees. In *International Conference on Artificial Intelligence and Statistics*, pp. 3196–3204. PMLR, 2021b.
- Mirza, M. and Osindero, S. Conditional generative adversarial nets. ArXiv, 2014.
- Narayan, S., Gupta, A., Khan, F. S., Snoek, C. G. M., and Shao, L. Latent embedding feedback and discriminative features for zero-shot classification. *ArXiv*, 2020.
- Nayak, N. V. and Bach, S. H. Zero-shot learning with common sense knowledge graphs. arXiv:2006.10713 [cs.LG], 2020.

Neumann, J. v. Zur theorie der gesellschaftsspiele. Mathematische annalen, 100(1):295–320, 1928.

- Obeidat, R., Fern, X., Shahbazi, H., and Tadepalli, P. Description-based zero-shot fine-grained entity typing. In *Proceedings of the 2019 Conference of the North American Chapter of the Association for Computational Linguistics: Human Language Technologies (NAACL-HLT)*, 2019.
- Palatucci, M., Pomerleau, D., Hinton, G. E., and Mitchell, T. M. Zero-shot learning with semantic output codes. *Advances in neural information processing systems*, 22, 2009.
- Patterson, G., Xu, C., Su, H., and Hays, J. The sun attribute database: Beyond categories for deeper scene understanding. *International Journal of Computer Vision*, 108(1-2):59–81, 2014.
- Pinheiro, P. H. O. Unsupervised domain adaptation with similarity learning. 2018 IEEE/CVF Conference on Computer Vision and Pattern Recognition, 2018.
- Pourpanah, F., Abdar, M., Luo, Y., Zhou, X., Wang, R., Lim, C., and Wang, X. A review of generalized zero-shot learning methods. ArXiv, abs/2011.08641, 2020.
- Radford, A., Kim, J. W., Hallacy, C., Ramesh, A., Goh, G., Agarwal, S., Sastry, G., Askell, A., Mishkin, P., Clark, J., et al. Learning transferable visual models from natural language supervision. In *International Conference on Machine Learening (ICML)*, 2021.
- Romera-Paredes, B. and Torr, P. H. S. An embarrassingly simple approach to zero-shot learning. In *ICML*, 2015.
- Sanh, V., Webson, A., Raffel, C., Bach, S. H., Sutawika, L., Alyafeai, Z., Chaffin, A., Stiegler, A., Scao, T. L., Raja, A., Dey, M., Bari, M. S., Xu, C., Thakker, U., Sharma, S. S., Szczechla, E., Kim, T., Chhablani, G., Nayak, N., Datta, D., Chang, J., Jiang, M. T.-J., Wang, H., Manica, M., Shen, S., Yong, Z. X., Pandey, H., Bawden, R., Wang, T., Neeraj, T., Rozen, J., Sharma, A., Santilli, A., Fevry, T., Fries, J. A., Teehan, R., Biderman, S., Gao, L., Bers, T., Wolf, T., and Rush, A. M. Multitask prompted training enables zero-shot task generalization. In *International Conference on Learning Representations (ICLR)*, 2022.
- Sener, O., Song, H. O., Saxena, A., and Savarese, S. Learning transferrable representations for unsupervised domain adaptation. In NIPS, 2016.
- Socher, R., Ganjoo, M., Manning, C. D., and Ng, A. Zero-shot learning through cross-modal transfer. In NIPS, 2013.
- Wah, C., Branson, S., Welinder, P., Perona, P., and Belongie, S. The Caltech-UCSD Birds-200-2011 Dataset. Technical Report CNS-TR-2011-001, California Institute of Technology, 2011.
- Wang, X., Ye, Y., and Gupta, A. Zero-shot recognition via semantic embeddings and knowledge graphs. In Proceedings of the IEEE Conference on Computer Vision and Pattern Recognition (CVPR), 2018.
- Wang, Y., Kwok, J. T., Yao, Q., and Ni, L. M. Zero-shot learning with a partial set of observed attributes. In 2017 International Joint Conference on Neural Networks (IJCNN), pp. 3777–3784. IEEE, 2017.
- Wei, J., Bosma, M., Zhao, V. Y., Guu, K., Yu, A. W., Lester, B., Du, N., Dai, A. M., and Le, Q. V. Finetuned language models are zero-shot learners. In *International Conference on Learning Representations (ICLR)*, 2022.
- Xian, Y., Lampert, C. H., Schiele, B., and Akata, Z. Zero-shot learning—a comprehensive evaluation of the good, the bad and the ugly. *IEEE transactions on pattern analysis and machine intelligence*, 41(9):2251–2265, 2018a.
- Xian, Y., Lorenz, T., Schiele, B., and Akata, Z. Feature generating networks for zero-shot learning. 2018 IEEE/CVF Conference on Computer Vision and Pattern Recognition, 2018b.
- Xian, Y., Sharma, S., Schiele, B., and Akata, Z. F-vaegan-d2: A feature generating framework for any-shot learning. 2019 IEEE/CVF Conference on Computer Vision and Pattern Recognition (CVPR), 2019.

Zhang, L., Xiang, T., and Gong, S. Learning a deep embedding model for zero-shot learning. 2017 IEEE Conference on Computer Vision and Pattern Recognition (CVPR), 2017.

Zhang, Z. and Saligrama, V. Zero-shot learning via semantic similarity embedding. In *IEEE International Conference on Computer Vision (CVPR)*, 2015.

A Deferred Proofs.

Proof of Theorem 4.1. Let Q' be the optimal value of the LP.

Let $p^* \in \mathcal{P}(\mathbf{A})$ be a solution of the maximization (7). Consider the following assignment of the variables $q_{v,j} = p^*(v, j)$ for all $v \in \{0, 1\}^n$ and $j \in [k]$. Since $p^* \in \mathcal{P}(\mathbf{A})$, it is straight-forward to verify that the variables $q_{v,j}$ satisfy constraints (a) and (b) of the LP. Moreover, the objective function is minimized whenever the values λ_v are chosen as small as possible. Due to constraint (c) of the LP, we have that $\lambda_v = \max_{j \in [k]} q_{v,j}$ for each $v \in \{0, 1\}^n$. We have that

$$1 - Q = \sum_{\boldsymbol{v} \in \{0,1\}^n} \max_{\boldsymbol{v} \in \{0,1\}^n} \max_{j \in [k]} p^*(\boldsymbol{v}, j) = \sum_{\boldsymbol{v} \in \{0,1\}^n} \lambda_{\boldsymbol{v}} \ge 1 - Q'$$
(11)

By contradiction, assume the optimal solution $q_{v,j}^*$, λ_v^* is such that $1 - Q' = \sum_{v \in \{0,1\}^n} \lambda_v^* < 1 - Q$. Since $q_{v,j}^*$, λ_v^* is an optimal solution, due to constraint (c) we have that $\lambda_v^* = \max_{j \in [k]} q_{v,j}^*$. Consider a PMF \tilde{p} over $\{0,1\}^n \times [k]$ such that $\tilde{p}(v,j) = q_{v,j}^*$. It is easy to verify that $\tilde{p} \in \mathcal{P}(A)$ due to the constraint (a) and (b). Moreover, we have that $Q(\tilde{p}) = 1 - \sum_v \max \tilde{p}(v,j) = 1 - \sum_v \lambda_v^* > Q$. This is a contradiction as $\max_{p \in \mathcal{P}(A)} Q(p) = Q$. Therefore, we have that $1 - Q' \ge 1 - Q$. Combining the latter inequality with inequality (11), we can conclude that Q = Q'.

Proof of Theorem 4.2. Without loss of generality, we assume that $\alpha_i \geq \beta_i$ for each $i \in [n]$. In fact, if $\alpha_i < \beta_i$, then we can consider the attribute function $\psi'_i = 1 - \psi_i$, and the *i*-th column of the matrix A would become $(1 - \alpha_i, 1 - \beta_i)^T$, with $1 - \alpha_i \geq 1 - \beta_i$. Also, assume that the attributes are ordered such that $\alpha_1 - \beta_1 \geq \alpha_i - \beta_i$ for each $i \in [n]$.

We first prove the second part of the Theorem. Let g_a be defined as in the problem statement. It is easy to see that for any $p \in \mathcal{P}(\mathbf{A})$, we have that

$$\varepsilon(g_{a}, p) = \underset{x \sim \mathcal{D}}{\mathbb{P}}(g_{a} \circ \psi(x) \neq y(x)) =$$

$$= \mathbb{P}(\psi_{1}(x) = 0|y(x) = 1) \mathbb{P}(y(x) = 1) + \mathbb{P}(\psi_{1}(x) = 1|y(x) = 0) \mathbb{P}(y(x) = 0)$$

$$= \frac{1}{2}(1 - \alpha_{1}) + \frac{1}{2}\beta_{1}$$

$$= \frac{1}{2}(1 - |\beta_{1} - \alpha_{1}|) = Q$$
(12)

Since this holds for any $p \in \mathcal{P}(\mathbf{A})$, we have that

$$\max_{p \in \mathcal{P}(\boldsymbol{A})} \varepsilon(g_a, p) = \frac{1}{2} (1 - |\beta_1 - \alpha_1|) .$$

Now, we will prove the first part of the Theorem. The proof is by induction. For $i \in [n]$, let A_i be the matrix that consists of the first *i* columns of A. For $i \in [n]$, let \mathcal{G}_i be the set of all the functions $\{0,1\}^n \to [2]$. For $i \in [n]$, let $p^{(i)}$ be a PMF with support over $\{0,1\}^i \times [2]$ such that

$$p^{(i)} = \underset{p \in \mathcal{P}(\boldsymbol{A}_i)}{\operatorname{arg max min}} \underbrace{\left(1 - \sum_{\boldsymbol{v} \in \{0,1\}^i} p(\boldsymbol{v}, g(\boldsymbol{v}))\right)}_{\boldsymbol{\varepsilon}_{(i)}^{\underline{:}}(g,p)}$$
(13)

For ease of notation, for $i \in [n]$, we will denote $p_{v,j}^{(i)} = p^{(i)}(v, j)$ for each $v \in \{0, 1\}^i$ and $j \in [2]$. The following auxiliary proposition is crucial to prove the theorem.

Proposition A.1. Let $i \in [n]$. We have that $\min_{g \in \mathcal{G}_i} \varepsilon^{(i)}(g, p^{(i)}) = Q$ if and only if for each $v \in \{0, 1\}^{i-1}$, it holds both $p_{1v,1}^{(i)} \ge p_{1v,2}^{(i)}$ and $p_{0v,1}^{(i)} \le p_{0v,2}^{(i)}$.

Proof. Assume that for each $v \in \{0,1\}^{i-1}$, it holds both $p_{1v,1}^{(i)} \ge p_{1v,2}^{(i)}$ and $p_{0v,1}^{(i)} \le p_{0v,2}^{(i)}$. Then, we have that

$$\min_{g \in \mathcal{G}_{i}} \varepsilon^{(i)}(g, p^{(i)}) = 1 - \sum_{\boldsymbol{v} \in \{0,1\}^{i}} \max(p_{\boldsymbol{v},1}^{(i)}, p_{\boldsymbol{v},2}^{(i)}) = \\
= 1 - \sum_{\boldsymbol{v} \in \{0,1\}^{i-1}} \max(p_{0\boldsymbol{v},1}^{(i)}, p_{0\boldsymbol{v},2}^{(i)}) - \sum_{\boldsymbol{v} \in \{0,1\}^{i-1}} \max(p_{1\boldsymbol{v},1}^{(i)}, p_{1\boldsymbol{v},2}^{(i)}) \\
= 1 - \sum_{\boldsymbol{v} \in \{0,1\}^{i-1}} p_{0\boldsymbol{v},2}^{(i)} - \sum_{\boldsymbol{v} \in \{0,1\}^{i-1}} p_{1\boldsymbol{v},1}^{(i)} \\
= 1 - \frac{1}{2}(1 - \beta_1) + \frac{1}{2}\alpha_1 \\
= \frac{1}{2}\left(1 - |\alpha_1 - \beta_1|\right) = Q$$
(14)

Equality (14) is simply obtained by marginalization, since $p^{(i)} \in \mathcal{P}(\mathbf{A}_i)$, thus $\mathbb{P}_{x \sim \mathcal{D}}(\psi_1(x) = 0 \land y(x) = 2) = (1 - \beta_1)/2$ and $\mathbb{P}_{x \sim \mathcal{D}}(\psi_1(x) = 1 \land y(x) = 1) = \alpha_1/2$.

Assume that there exists $v' \in \{0,1\}^{i-1}$ such that $p_{1v',1}^{(i)} < p_{1v',2}^{(i)}$ (the case $p_{0v',1}^{(i)} > p_{0v',2}^{(i)}$ is proven with the same argument). Let $g_a^{(i)}$ be defined similarly to g_a , i.e. $g_a^{(i)} = 1$ if $\psi_1(x) = 1$, and $g_a^{(i)} = 2$ otherwise. Following the same computation of (12), we can show that $\varepsilon^{(i)}(g_a, p^{(i)}) = Q$. Consider the classifier \tilde{g} such that $\tilde{g}(v) = g_a(v)$ for all $v \in \{0,1\}^i$ such that $v \neq 1v'$, and $\tilde{g}(1v') = 2$. We have that

$$\varepsilon^{(i)}(g_a^{(i)}, p^{(i)}) - \varepsilon^{(i)}(\tilde{g}, p^{(i)}) = p^{(i)}(\boldsymbol{v}', \tilde{g}(\boldsymbol{v}')) - p^{(i)}(\boldsymbol{v}', g_a^{(i)}(\boldsymbol{v})) = p_{1\boldsymbol{v}', 2}^{(i)} - p_{1\boldsymbol{v}', 1}^{(i)} > 0$$

Therefore, $\varepsilon^{(i)}(\tilde{g}, p^{(i)}) < \varepsilon^{(i)}(g_a^{(i)}, p^{(i)}) = Q$, which directly implies that $\min_{g \in \mathcal{G}_i} \varepsilon^{(i)}(g, p^{(i)}) < Q$.

By induction, we will prove that for each $i \in [n]$, it is true that $\min_{g \in \mathcal{G}} \varepsilon^{(i)}(g, p^{(i)}) = Q$. Base case. Let i = 1. We have that

$$p_{1,1}^{(1)} = \frac{\alpha_1}{2} \qquad p_{0,1}^{(1)} = \frac{1}{2}(1 - \alpha_1)$$
$$p_{1,2}^{(1)} = \frac{\beta_1}{2} \qquad p_{0,2}^{(1)} = \frac{1}{2}(1 - \beta_1)$$

Observe that $p^{(1)} \in \mathcal{P}(A_1)$ as the classes are balanced, and we satisfy the constraints of the matrix A for the first attribute. It is easy to observe that

$$\min_{g \in \mathcal{G}} \varepsilon^{(1)}(g, p^{(1)}) = 1 - \frac{\alpha_1}{2} - \frac{1}{2}(1 - \beta_1) = Q$$

Inductive step. For $i \in 2, ..., n$, assume that $\min_{g \in \mathcal{G}_{i-1}} \varepsilon^{(i-1)}(g, p^{(i-1)}) = Q$, where $p^{(i-1)}$ is solution of (13). We will show how to construct $p^{(i)}$ from $p^{(i-1)}$ guaranteeing $\min_{g \in \mathcal{G}_i} \varepsilon^{(i)}(g, p^{(i)}) = Q$ and that $p^{(i)} \in \mathcal{P}(\mathbf{A}_i)$. Observe that in that case, $p^{(i)}$ is also a solution of (13), since the classifier $g_a^{(i)}$ (defined as in the proof of Proposition A.1) has error exactly Q with respect to any PMF $p \in \mathcal{P}(\mathbf{A}_i)$.

Our construction will be divided in three different cases, based on the ordering of the values α_1, β_1 , α_i and β_i . We will exhibit a different construction of $p^{(i)}$ for each of the case, but they all share the same proof line. In particular, we will guarantee that for each $v \in \{0, 1\}^{i-1}$ and $j \in [2]$, it holds

$$p_{\boldsymbol{v}1,j}^{(i)} + p_{\boldsymbol{v}0,j}^{(i)} = p_{\boldsymbol{v},j}^{(i-1)}$$
(15)

This immediately implies that the classes are balanced, in fact, for any $j \in [2]$, we have that

$$\sum_{\boldsymbol{v}\in\{0,1\}^{i}} p_{\boldsymbol{v},j}^{(i)} = \sum_{\boldsymbol{v}\in\{0,1\}^{i-1}} p_{\boldsymbol{v}0,j}^{(i)} + p_{\boldsymbol{v}1,j}^{(i)} = \sum_{\boldsymbol{v}\in\{0,1\}^{i-1}} p_{\boldsymbol{v},j}^{(i-1)} = \frac{1}{2} ,$$

where the last inequality is due to the assumption that $p^{(i-1)} \in \mathcal{P}(\mathbf{A}_{i-1})$. Moreover, (15) also implies that $p^{(i)}$ satisfies the constraints imposed by the matrix \mathbf{A} for the first i-1 attributes. In fact, for any $a \in [i-1]$, and $j \in [2]$, we have that

$$\begin{split} &\sum_{\boldsymbol{v} \in \{0,1\}^{i}: v_{a}=1} p_{\boldsymbol{v},j}^{(i)} = A_{j,a} \sum_{\boldsymbol{v} \in \{0,1\}^{i}} p_{\boldsymbol{v},j}^{(i)} \\ \iff &\sum_{\boldsymbol{v} \in \{0,1\}^{i-1}: v_{a}=1} \left(p_{\boldsymbol{v}0,j}^{(i)} + p_{\boldsymbol{v}1,j}^{(i)} \right) = A_{j,a} \sum_{\boldsymbol{v} \in \{0,1\}^{i-1}} \left(p_{\boldsymbol{v}0,j}^{(i)} + p_{\boldsymbol{v}1,j}^{(i)} \right) \\ \iff &\sum_{\boldsymbol{v} \in \{0,1\}^{i-1}: v_{a}=1} p_{\boldsymbol{v},j}^{(i-1)} = A_{j,a} \sum_{\boldsymbol{v} \in \{0,1\}^{i-1}} p_{\boldsymbol{v},j}^{(i-1)} \ . \end{split}$$

The latter equality is true as $p^{(i-1)} \in \mathcal{P}(\mathbf{A}_{i-1})$.

For each different case, we will show that our construction also satisfies the constraints imposed by matrix A for attribute *i*. This, together with (15), implies that our construction guarantees that $p^{(i)} \in \mathcal{P}(A)$.

Moreover, we will show that with our construction, we also guarantee that for each $v \in \{0, 1\}^{i-1}$, it holds that

$$p_{1\boldsymbol{v},1}^{(i)} \ge p_{1\boldsymbol{v},2}^{(i)} \wedge p_{0\boldsymbol{v},1}^{(i)} \le p_{0\boldsymbol{v},2}^{(i)} .$$
(16)

Using Proposition A.1, (16) immediately implies that $\min_{g \in G_i} \varepsilon^{(i)}(g, p^{(i)}) = Q$. In order to show that (16) holds in our construction, we will use the fact that for each $v \in \{0, 1\}^{i-2}$, it holds that

$$p_{1\boldsymbol{v},1}^{(i-1)} \ge p_{1\boldsymbol{v},2}^{(i-1)} \land p_{0\boldsymbol{v},1}^{(i-1)} \le p_{0\boldsymbol{v},2}^{(i-1)} .$$

$$(17)$$

This is indeed the case, as by assumption $\min_{g \in \mathcal{G}_{i-1}} \varepsilon^{(i-1)}(g, p^{(i-1)}) = Q$, hence we can apply the other direction of Proposition A.1.

We will now show our construction for the three different cases. For each case, it is straightforward to check that in our construction (15) holds, and that (17) immediately implies (16). Therefore, we omit those computations.

First Case. $[\beta_1 \ge \beta_i \land \alpha_i \le \alpha_1]$. We construct $p^{(i)}$ as follows. For each $v \in \{0, 1\}^{i-2}$, we let

$$\begin{split} p_{1\boldsymbol{v}1,2}^{(i)} &= p_{1\boldsymbol{v},2}^{(i-1)} \qquad p_{1\boldsymbol{v}0,2}^{(i)} = 0 \\ p_{1\boldsymbol{v}1,1}^{(i)} &= p_{1\boldsymbol{v},2}^{(i-1)} + \frac{\alpha_i - \beta_1}{\alpha_1 - \beta_1} \left(p_{1\boldsymbol{v},1}^{(i-1)} - p_{1\boldsymbol{v},2}^{(i-1)} \right) \\ p_{1\boldsymbol{v}0,1}^{(i)} &= \frac{\alpha_1 - \alpha_i}{\alpha_1 - \beta_1} \left(p_{1\boldsymbol{v},1}^{(i-1)} - p_{1\boldsymbol{v},2}^{(i-1)} \right) \quad . \end{split}$$

These probabilities are well defined, as $0 \leq \frac{\alpha_i - \beta_1}{\alpha_1 - \beta_1} \leq 1$ and $p_{1\boldsymbol{v},1}^{(i-1)} \geq p_{1\boldsymbol{v},2}^{(i-1)}$. By construction, we have that $p_{1\boldsymbol{v}1,2}^{(i)} + p_{1\boldsymbol{v}0,2}^{(i)} = p_{1\boldsymbol{v},2}^{(i-1)}$ and $p_{1\boldsymbol{v}1,1}^{(i)} + p_{1\boldsymbol{v}0,1}^{(i)} = p_{1\boldsymbol{v},1}^{(i-1)}$, and it is easy to see that $p_{1\boldsymbol{v}1,1}^{(i)} \geq p_{1\boldsymbol{v}1,2}^{(i)}$ and $p_{1\boldsymbol{v}0,1}^{(i)} \geq p_{1\boldsymbol{v}0,2}^{(i)}$.

For each $\boldsymbol{v} \in \{0,1\}^{i-2}$, we let

$$\begin{split} p_{0\boldsymbol{v}0,1}^{(i)} &= p_{0\boldsymbol{v},1}^{(i-1)} \qquad p_{0\boldsymbol{v},1}^{(i)} = 0 \\ p_{0\boldsymbol{v}0,2}^{(i)} &= p_{0\boldsymbol{v},1}^{(i-1)} + \frac{\alpha_1 - \beta_i}{\alpha_1 - \beta_1} \left(p_{0\boldsymbol{v},2}^{(i-1)} - p_{0\boldsymbol{v},1}^{(i-1)} \right) \\ p_{0\boldsymbol{v}1,2}^{(i)} &= \frac{\beta_i - \beta_1}{\alpha_1 - \beta_1} \left(p_{0\boldsymbol{v},2}^{(i-1)} - p_{0\boldsymbol{v},1}^{(i-1)} \right) \end{split}$$

Again, by construction we have that $p_{0\boldsymbol{v}0,2}^{(i)} + p_{0\boldsymbol{v}1,2}^{(i)} = p_{0\boldsymbol{v},2}^{(i-1)}$ and $p_{0\boldsymbol{v}0,1}^{(i)} + p_{0\boldsymbol{v}1,1}^{(i)} = p_{0\boldsymbol{v},1}^{(i-1)}$, and it is easy to see that $p_{0\boldsymbol{v}0,2}^{(i)} \ge p_{0\boldsymbol{v}0,1}^{(i)}$ and $p_{0\boldsymbol{v}1,2}^{(i)} \ge p_{0\boldsymbol{v}1,1}^{(i)}$.

The PMF $p^{(i)}$ satisfies the constraints imposed by the class-attribute matrix A for the attribute i, in fact

$$\sum_{\boldsymbol{v}\in\{0,1\}^{i-1}} p_{\boldsymbol{v}1,1}^{(i)} = \frac{\beta_1}{2} + \frac{\alpha_i - \beta_1}{\alpha_1 - \beta_1} \cdot \frac{1}{2} (\alpha_1 - \beta_1) = \frac{\alpha_i}{2}$$
$$\sum_{\boldsymbol{v}\in\{0,1\}^{i-1}} p_{\boldsymbol{v}1,2}^{(i)} = \frac{\beta_1}{2} + \frac{\beta_i - \beta_1}{\alpha_1 - \beta_1} \cdot \frac{1}{2} (\alpha_1 - \beta_1) = \frac{\beta_i}{2}$$

Second case. $[\beta_1 \leq \beta_i \land \alpha_1 \leq \alpha_i]$. We construct $p^{(i)}$ as follows. For each $v \in \{0,1\}^{i-2}$, let

$$\begin{aligned} p_{1\upsilon 1,1}^{(i)} &= p_{1\upsilon 1,1}^{(i-1)} & p_{1\upsilon 0,1}^{(i)} &= 0 \\ p_{1\upsilon 1,2}^{(i)} &= p_{1\upsilon 2}^{(i-1)} & p_{1\upsilon 0,2}^{(i)} &= 0 \end{aligned}$$

and let

$$\begin{aligned} p_{0\boldsymbol{v}1,1}^{(i)} &= \frac{\alpha_i - \alpha_1}{1 - \alpha_1} p_{0\boldsymbol{v},1}^{(i-1)} \\ p_{0\boldsymbol{v}0,1}^{(i)} &= \frac{1 - \alpha_1}{1 - \alpha_1} p_{0\boldsymbol{v},1}^{(i-1)} \\ p_{0\boldsymbol{v}1,2}^{(i)} &= \frac{\alpha_i - \alpha_1}{1 - \alpha_1} p_{0\boldsymbol{v},1}^{(i-1)} + \frac{(\alpha_1 - \beta_1) - (\alpha_i - \beta_i)}{\alpha_1 - \beta_1} \left(p_{0\boldsymbol{v},2}^{(i-1)} - p_{0\boldsymbol{v},1}^{(i-1)} \right) \\ p_{0\boldsymbol{v}0,2}^{(i)} &= \frac{1 - \alpha_1}{1 - \alpha_1} p_{0\boldsymbol{v},1}^{(i-1)} + \frac{\alpha_i - \beta_i}{\alpha_1 - \beta_1} \left(p_{0\boldsymbol{v},2}^{(i-1)} - p_{0\boldsymbol{v},1}^{(i-1)} \right) \end{aligned}$$

By construction, we can observe that for each $v \in \{0,1\}^{i-1}$, it holds that $p_{1v,1}^{(i)} \ge p_{1v,2}^{(i)}$ and that $p_{0v,2}^{(i)} \ge p_{0v,1}^{(i)}$. Moreover, for each $v \in \{0,1\}^i$ and $j \in [2]$, it holds that $p_{v1,j}^{(i)} + p_{v0,j}^{(i)} = p_{v,j}^{(i-1)}$. The PMF $p^{(i)}$ satisfies the constraints imposed by the class-attribute matrix A for the attribute i, in

The PMF $p^{(i)}$ satisfies the constraints imposed by the class-attribute matrix A for the attribute *i*, in fact

$$\sum_{\boldsymbol{v}\in\{0,1\}^{i-1}} p_{\boldsymbol{v}1,1}^{(i)} = \frac{\alpha_1}{2} + \frac{\alpha_i - \alpha_1}{1 - \alpha_1} \cdot \frac{1}{2}(1 - \alpha_1) = \frac{\alpha_i}{2}$$
$$\sum_{\boldsymbol{v}\in\{0,1\}^{i-1}} p_{\boldsymbol{v}1,2}^{(i)} = \frac{\beta_1}{2} + \frac{\alpha_i - \alpha_1}{1 - \alpha_1} \cdot \frac{1}{2}(1 - \alpha_1) + \frac{(\alpha_1 - \beta_1) - (\alpha_i - \beta_i)}{\alpha_1 - \beta_1} \cdot \frac{1}{2}(\alpha_1 - \beta_1) = \frac{\beta_i}{2}$$

Third case. $[\beta_i \leq \beta_1 \land \alpha_i \leq \alpha_1]$. We construct $p^{(i)}$ as follows. For each $v \in \{0,1\}^{i-2}$, let

$$\begin{aligned} p_{0\boldsymbol{v}0,1}^{(i)} &= p_{0\boldsymbol{v},1}^{(i-1)} & p_{0\boldsymbol{v}1,1}^{(i)} &= 0 \\ p_{0\boldsymbol{v}0,2}^{(i)} &= p_{0\boldsymbol{v},2}^{(i-1)} & p_{0\boldsymbol{v}1,2}^{(i)} &= 0 \end{aligned}$$

and let

$$\begin{split} p_{1\boldsymbol{v}1,2}^{(i)} &= \frac{\beta_i}{\beta_1} p_{1\boldsymbol{v},2}^{(i-1)} \\ p_{1\boldsymbol{v}0,2}^{(i)} &= \frac{\beta_1 - \beta_i}{\beta_1} p_{1\boldsymbol{v},2}^{(i-1)} \\ p_{1\boldsymbol{v}1,1}^{(i)} &= \frac{\beta_i}{\beta_1} p_{1\boldsymbol{v},2}^{(i-1)} + \frac{\alpha_i - \beta_i}{\alpha_1 - \beta_1} \left(p_{1\boldsymbol{v},1}^{(i-1)} - p_{1\boldsymbol{v},2}^{(i-1)} \right) \\ p_{1\boldsymbol{v}0,1}^{(i)} &= \frac{\beta_1 - \beta_i}{\beta_1} p_{1\boldsymbol{v},2}^{(i-1)} + \frac{(\alpha_1 - \beta_1) - (\alpha_i - \beta_i)}{\alpha_1 - \beta_1} \left(p_{1\boldsymbol{v},1}^{(i-1)} - p_{1\boldsymbol{v},2}^{(i-1)} \right) \end{split}$$

Again, by construction, we can observe that for each $\boldsymbol{v} \in \{0,1\}^{i-1}$, it holds that $p_{1\boldsymbol{v},1}^{(i)} \ge p_{1\boldsymbol{v},2}^{(i)}$ and that $p_{0\boldsymbol{v},2}^{(i)} \ge p_{0\boldsymbol{v},1}^{(i)}$. Moreover, for each $\boldsymbol{v} \in \{0,1\}^i$ and $j \in [2]$, it holds that $p_{\boldsymbol{v}1,j}^{(i)} + p_{\boldsymbol{v}0,j}^{(i)} = p_{\boldsymbol{v},j}^{(i-1)}$.

The PMF $p^{(i)}$ satisfies the constraints imposed by the class-attribute matrix A for the attribute i, in fact

$$\sum_{\boldsymbol{v} \in \{0,1\}^{i-1}} p_{\boldsymbol{v}1,1}^{(i)} = \frac{\beta_i}{\beta_1} \frac{\beta_1}{2} + \frac{\alpha_i - \beta_i}{\alpha_1 - \beta_1} \cdot \frac{1}{2} (\alpha_1 - \beta_1) = \frac{\alpha_i}{2}$$
$$\sum_{\boldsymbol{v} \in \{0,1\}^{i-1}} p_{\boldsymbol{v}1,2}^{(i)} = \frac{\beta_i}{\beta_1} \cdot \frac{1}{2} \beta_1 = \frac{\beta_i}{2}$$

We conclude the proof by observing that since $\alpha_1 - \beta_1 \ge \alpha_i - \beta_i$, the case $[\beta_i < \beta_1 \land \alpha_1 < \alpha_i]$ is impossible.

Proof of Theorem 4.3.

By combining (6) and (7), we can rewrite Q as

$$Q = \max_{p \in \mathcal{P}(\mathbf{A})} \min_{g \in \mathcal{G}} \varepsilon(g, p) \; .$$

Consider the maximin

$$Q' = \max_{p \in \mathcal{P}(\mathbf{A})} \min_{g_{\mathbf{W}} \in \mathcal{G}_R} \varepsilon(g_{\mathbf{W}}, p) \quad .$$
(18)

We show that Q = Q'. In fact, given $p \in \mathcal{P}(\mathbf{A})$, it is clear that the expected error (10) of a randomized attribute-class classifier $g_{\mathbf{W}} \in \mathcal{G}_R$

$$\varepsilon(g_{\boldsymbol{W}}, p) = 1 - \sum_{\boldsymbol{v} \in \{0,1\}^n} \sum_{j \in [k]} W_{\boldsymbol{v}, j} \cdot p(\boldsymbol{v}, j)$$

is minimized when $W_{v,j'} = 1$ if $j' = \arg \max_{j \in [k]} p(v, j)$ for all $v \in \{0, 1\}^n$, and such a attributeclass classifier is deterministic, i.e. it is equal with probability 1 to a properly chosen classifier in \mathcal{G} . This proves the second part of the Theorem.

Given $\alpha \in [0, 1]$ and $p_1, p_2 \in \mathcal{P}(\mathbf{A})$, we define $p_\alpha = \alpha p_1 + (1 - \alpha)p_2$ as a convex combination of p_1 and p_2 , where for each $\mathbf{v} \in \{0, 1\}^n$ and $j \in [k]$, we have that $p_\alpha(\mathbf{v}, j) = \alpha p_1(\mathbf{v}, j) + (1 - \alpha)p_2(\mathbf{v}, j)$. It is easy to verify that $p_\alpha \in \mathcal{P}(\mathbf{A})$. Moreover, for two randomized attribute-class classifiers $g_{\mathbf{W}}, g_{\mathbf{W}'}$, and $\alpha \in [0, 1]$ we define $g_\alpha = g_{\alpha \mathbf{W} + (1 - \alpha)\mathbf{W}'}$ as the convex combination of $g_{\mathbf{W}}$ and $g_{\mathbf{W}'}$, and observe that $g_\alpha \in \mathcal{G}_R$.

The sets $\mathcal{P}(\mathbf{A})$ and \mathcal{W} are closed and bounded, therefore compact, and we have shown they are also convex. Moreover, the function $\epsilon(\cdot, \cdot)$ is bilinear with respect to p and W. Therefore, by von Neumann's Minimax Theorem (Neumann, 1928), the value of the minimax is equal to the value of the maximin, i.e.

$$\min_{g \in \mathcal{G}_R} \max_{p \in \mathcal{P}(\mathbf{A})} \varepsilon(g_{\mathbf{W}}, p) = \max_{p \in \mathcal{P}(\mathbf{A})} \min_{g \in \mathcal{G}_R} \varepsilon(g_{\mathbf{W}}, p) = Q$$

B Adversarial Attribute-Class Classifier Computation

In this section of the Appendix, we show how to compute a randomized attribute-class classifier that satisfies Theorem 4.3. First, we show that the randomized attribute-class classifier

$$g_{\mathbf{W}^*} = \underset{g_{\mathbf{W}} \in \mathcal{G}_R}{\arg\min} \max_{p \in \mathcal{P}(\mathbf{A})} \varepsilon(g_{\mathbf{W}}, p)$$
(19)

satisfies the condition of the Theorem. In fact, as noted in the proof of Theorem 4.3, we have that

$$\min_{g \in \mathcal{G}_R} \max_{p \in \mathcal{P}(\mathbf{A})} \varepsilon(g_{\mathbf{W}}, p) = \max_{p \in \mathcal{P}(\mathbf{A})} \min_{g \in \mathcal{G}_R} \varepsilon(g_{\mathbf{W}}, p) = \max_{p \in \mathcal{P}(\mathbf{A})} \min_{g \in \mathcal{G}} \varepsilon(g, p) = Q$$

Now, we show how to compute W^* . The minimax (19) can be written as a bilinear problem. Let $w_{v,j}$ and $q_{v,j}$ be variables that denote respectively $W_{v,j}$ and p(v,j) for $v \in \{0,1\}^n$ and $j \in [k]$.

Inspecting (10), and using the fact that the minimax is equal to the maximin, we can compute (19) as

$$1 + \max_{\boldsymbol{q} \ge 0} \min_{\boldsymbol{w} \ge 0} \sum_{\boldsymbol{v} \in \{0,1\}^n} \sum_{j \in [k]} (-w_{\boldsymbol{v},j}) \cdot q_{\boldsymbol{v},j} \qquad s.t.$$
(20)
(a)
$$\sum_{\substack{\boldsymbol{v} \in \{0,1\}^n:\\ v_i = 1}} q_{\boldsymbol{v},j} = A_{j,i} P_j \qquad \forall j \in [k], i \in [n]$$

(b)
$$\sum_{\substack{\boldsymbol{v} \in \{0,1\}^n\\ \boldsymbol{v} \in \{0,1\}^n}} q_{\boldsymbol{v},j} = P_j \qquad \forall j \in [k]$$

(c)
$$\sum_{\substack{i \in [k]\\ i \in [k]}} w_{\boldsymbol{v},j} = 1 \qquad \forall \boldsymbol{v} \in \{0,1\}^n$$

We use P_j to denote $P_j = \mathbb{P}_{x \sim \mathcal{D}}(y(x) = j)$ for $j \in [k]$, which is equal to 1/k when the classes are balanced. We transform the maximin (20) in a minimization problem that can be easily solved using a Linear Program.

For a given q, let w^q be an assignment of the variables w that achieves the minimum. We can write the dual of the maximization problem over the variables q with respect to the fixed w^q as

$$1 + \min_{\substack{\boldsymbol{a} \in \mathbb{R}^k \\ \boldsymbol{b} \in \mathbb{R}^{k \times n}}} \left(\sum_{j \in [k]} P_j \cdot a_j + \sum_{j \in [k]} \sum_{i \in [n]} P_j \cdot M_{j,i} \cdot b_{j,i} \right) \qquad s.t.$$

(a) $a_j + \sum_{\substack{i \in [n] \\ v_i = 1}} b_{j,i} \ge -w_{\boldsymbol{v},j}^{\boldsymbol{q}} \qquad \forall \boldsymbol{v} \in \{0,1\}^n, j \in [k]$

Due to strong-duality, the optimal value of the dual problem is the same of the primal with respect to the fixed assignment w_q . By choosing w_q as the minimum over all feasible w, we finally obtain the following minimum problem whose optimal value is equal to (20).

$$1 + \min_{\substack{\boldsymbol{a} \in \mathbb{R}^{k} \\ \boldsymbol{b} \in \mathbb{R}^{k \times n} \\ \boldsymbol{w} \ge 0}} \left(\sum_{j \in [k]} P_{j} \cdot a_{j} + \sum_{j \in [k]} \sum_{i \in [n]} P_{j} \cdot M_{j,i} \cdot b_{j,i} \right) \qquad s.t. \quad (21)$$

$$(a) \ a_{j} + \sum_{\substack{i \in [n] \\ v_{i} = 1}} b_{j,i} \ge -w_{\boldsymbol{v},j} \qquad \forall \boldsymbol{v} \in \{0,1\}^{n}, j \in [k]$$

$$(b) \sum_{j \in [k]} w_{\boldsymbol{v},j} = 1 \qquad \forall \boldsymbol{v} \in \{0,1\}^{n}$$

This minimization problem is easily solved as a Linear Programming with $O(k \cdot 2^n)$ variables and constraints. We choose W^* as the optimal solution w^* of the minimum (21).

C Approximation of the Lower Bound

In this section of the Appendix, we show a computationally efficient method to compute a lower bound to the value Q in a multiclass classification setting, i.e. $k \ge 2$. We build on the results of Section 4.2, and we will approximate Q by using Theorem 4.2 between properly chosen pairs of the k classes. Consider a weighted, undirected complete graph G. Each vertex of the graph represents a class $j \in [k]$, and the edge $\{j, j'\}$ between classes $j, j' \in [k], j \ne j'$, has weight $w_{\{j,j'\}} = \frac{1}{2} \left(1 - \max_{i \in [n]} |A_{ji} - A_{j'i}|\right)$ computed as in Theorem 4.2. A matching M is a subset of edges such that no two edges of M share an endpoint, i.e. for each $e, e' \in M$, $e \ne e'$, we have that $e \cap e' = \emptyset$. The weight of a matching M is defined as the sum $\sum_{e \in M} w_e$ of the weights of the edges of M. The following theorem relates the weight of a matching to the value Q.

Theorem C.1. Let M be a matching of G, and Q be computed as in (7). Then, $Q \ge \frac{2}{k} \sum_{e \in M} w_e$.

Proof. For each edge $\{j, j'\} = e \in M$, consider the matrix A^e obtained by selecting the two rows of the classes j and j'. Let p^e be the PMF over $\{0, 1\}^n \times \{j, j'\}$ that achieves the maximum of Theorem 4.2. That is, p^e is the adversarial distribution if we were to only distinguish between the two balanced classes j and j' assuming that we need to also satisfy the constraints imposed by A^e .

Let $C = [k] \setminus (\bigcup_{e \in M} M)$ be the set of classes that do not belong to any edge of the matching M. For any $c \in C$, we let p^c be an arbitrary PMF over $\{0,1\}^n \times \{c\}$ that satisfies the constraints imposed by the c row of the matrix A. We give a simple example of such a PMF p^c , assuming independence between the attributes. For each $v \in \{0,1\}^n$, we let

$$p^{c}(\boldsymbol{v},c) = \prod_{i \in [n]} A_{c,i}^{v_{i}} \prod_{i \in [n]} (1 - A_{c,i})^{1 - v_{i}}$$
,

and it is easy to verify that this PMF satisfies the constraints imposed by the row c of matrix A.

Based on the previous PMFs, we define a PMF $\tilde{p} \in \mathcal{P}(\mathbf{A})$ over $\{0,1\}^n \times [k]$. For each $\mathbf{v} \in \{0,1\}^n$ and $j \in [k]$, we let

$$\tilde{p}(\boldsymbol{v},j) = \begin{cases} \frac{1}{k} p^{j}(\boldsymbol{v},j) & \text{if } j \in C\\ \frac{2}{k} p^{e}(\boldsymbol{v},j) & \text{for } e \in M : j \in e \end{cases}$$

Observe that this PMF is well defined, as each class is either in C or it belongs to a unique edge in the matching M. Moreover, by construction of \tilde{p} , the classes are balanced and they satisfy the constraints imposed by matrix A.

For each $\{j, j'\} = e \in M$, by construction we have that $1 - \sum_{v} \max(p^e(v, j), p^e(v, j')) = \sum_{v} \min(p^e(v, j), p^e(v, j')) = w_e$ (as p_e achieves the maximum of Theorem 4.2). We have that:

$$\begin{split} Q &\geq \min_{g \in \mathcal{G}} \varepsilon(g, \tilde{p}) = 1 - \sum_{\boldsymbol{v}} \max_{j \in [k]} \tilde{p}(\boldsymbol{v}, j) \\ &\geq \sum_{\{j, j'\}=e \in M} \sum_{\boldsymbol{v}} \min\left(\tilde{p}(\boldsymbol{v}, j), \tilde{p}(\boldsymbol{v}, j')\right) \\ &= \frac{2}{k} \sum_{\{j, j'\}=e \in M} \sum_{\boldsymbol{v}} \min\left(p^e(\boldsymbol{v}, j), p^e(\boldsymbol{v}, j')\right) \\ &= \frac{2}{k} \sum_{e \in M} w_e \end{split}$$

The first inequality is true because M is a matching, so no two edges of M share an endpoint, and the second equality is due to the definition of \tilde{p} .

In order to maximize the lower bound provided by Theorem C.1, we want to find a matching of G with maximum weight. This optimization problem can be solved in $O(k^3)$ time by using an optimized version of the blossom algorithm (Edmonds, 1965; Lawler, 2001).

D Experimental details

In this section, we provide additional details for the experiments in Section 5.

D.1 Data

We choose the following four datasets with attributes that are widely used benchmarks in ZSL.

Animals with Attributes 2 (AwA2) consists of 37,322 images of 50 animal classes that are split into 40 seen and 10 unseen classes (Xian et al., 2018a). The dataset contains 85 attributes. We normalize the provided continuous-valued class-attribute matrix, whose entries indicate the strength of the class-attribute association, which we interpret as a probability. We use this matrix as class-attribute matrix. We use the provided binary class-attribute matrix to infer image-level attribute representation for each image to learn the attribute detectors (Appendix D.2).

aPascal-aYahoo (aPY) consists of 15,339 images of 32 classes of animals and means of transportation, that are split into 20 seen and 12 unseen classes (Farhadi et al., 2009). Each image is annotated with 64 attributes.

Caltech-UCSD Birds-200-2011 (CUB) consists of 11,788 images of 200 fine-grained birds classes that are split into 150 seen and 50 unseen classes (Wah et al., 2011). Each image is annotated with 312 attributes.

SUN attribute database (SUN) consists of 14,340 images of 717 scenes, e.g., ballroom and auditorium, that are split into 645 seen and 72 unseen classes (Patterson et al., 2014). Each image is annotated with 102 attributes.

For each image, both the SUN and CUB datasets provide multiple crowdsourced attribute annotations. We average such annotations, and we obtain a continuous attribute-representation of each images. For our purposes, i.e., the training of the attribute detectors (Appendix D.2), we round the value of each attribute.

For all these datasets, we use the split between seen and unseen classes suggested by Xian et al. (2018a). Except for AwA2, we obtain the class-attribute matrices by averaging the attribute representation of the images of each class. This is the same strategy used by Romera-Paredes & Torr (2015) in their experiments. For each dataset, we use a pre-trained ResNet-101 (He et al., 2016) as an encoder to extract features from the images. The features are 2048-dimensional, and they are used as input for the ZSL models.

Synthetic Data Generation. In Section 5.2, we generate adversarial synthetic data based on a input class-attribute matrix $A \in [0, 1]^{k \times n}$. To this end, we compute the solution of the Linear Program presented in Section 4.1. The values of the variables $q_{v,j}$ that achieve the minimum value of the Linear Program denote an adversarial distribution over the attributes and (balanced) classes that satisfy the constraints imposed by the class-attribute matrix. We remind that $q_{v,j}$ denotes the probability that an image has attribute representation v and it belongs to class j. We sample classification items from this distribution as follows. We sample a class uniformly at random among the [k] classes, and then we sample a feature vector x with probability $k \cdot q_{x,j}$ with $x \in \{0,1\}^n$ (That is, the feature representation is equal to the attribute representation). It is clear that data sampled in this way satisfy the constraints imposed by the class-attribute matrix with attribute functions $\psi_i(x) = x_i$ for $i \in [n]$.

D.2 Learning Attribute Detectors

For DAP, we need to learn an attribute detector for each attribute. The attribute detectors are classifiers that given an image output either 1 or 0, if the attribute appears in the image or not, respectively. We learn the attribute detectors in a supervised fashion on the seen classes, by using the attribute annotations of the images. In AwA2, the attributes are not explicitly annotated for each image, and we use the discrete attribute description of the image's class.

D.3 ZSL models and training details

In our experiments, we compare the lower bound on the error with multiple ZSL methods. Here, we provide details about the methods how we train them.

DAP (Lampert et al., 2014). This method is the first attribute-based method to solve the ZSL problem in the visual domain. It uses attribute detectors trained on the seen classes, and then uses the class-attribute matrix to infer the a posteriori most-probable unseen class. DAP unrealistically assumes attribute independence. We train attribute detectors as explained in the previous section. As suggested by Lampert et al. (2014), we use a uniform prior on the unseen classes. The implementation of DAP is based on the code released by Lampert et al. (2014)² under the MIT License³.

ESZSL (Romera-Paredes & Torr, 2015), SAE (Kodirov et al., 2017), ALE (Akata et al., 2016), and SJE (Akata et al., 2015) learn bilinear maps from image features to the the rows of the class-attribute matrix. At training, they use the class-attribute matrix of the seen classes, while for predictions they use the one of the unseen classes. These methods differ in the definition of the learning objective and the optimization method. In particular, ESZSL and SAE have closed form solutions.

²https://github.com/zhanxyz/Animals_with_Attributes

³https://opensource.org/licenses/MIT

Method	aPY	AwA2	CUB	SUN
DAP (Lampert et al., 2014) ESZSL (Romera-Paredes & Torr, 2015)	30.32 38.56	40.44 54.82	27.99 53.95	19.65 55.69
SAE (Kodirov et al., 2017) ALE Akata et al. (2016)	$16.49 \\ 33.52 \pm 0.35$	$\begin{array}{c} 58.89 \\ 52.78 \pm 2.78 \end{array}$	$46.71 \\ 51.38 \pm 0.77$	$59.86 \\ 61.69 \pm 0.40$
SJE (Akata et al., 2015) DAZLE (Huynh & Elhamifar, 2020)	$\begin{array}{c} 31.93 \pm 0.41 \\ 31.46 \pm 1.52 \end{array}$	$\begin{array}{c} 69.17 \pm 1.89 \\ 67.57 \pm 1.33 \end{array}$	$\begin{array}{c} 52.23 \pm 0.19 \\ 57.23 \pm 0.70 \end{array}$	$\begin{array}{c} 52.94 \pm 0.70 \\ 56.15 \pm 0.57 \end{array}$

Table 1: We report the Top-1 balanced average unseen class-accuracy, and standard errors over 5 seeds, for popular attribute-based ZSL. All the metrics are obtained using the splits proposed in Xian et al. (2018a). ESZSL, SAE and DAP do not have intervals because have a closed form solution. For SAE we report results from the semantic to the feature space (Kodirov et al. (2017), Section 4.1).

ESZSL. The hyperparameters of the model are α and γ , which are the regularizer parameter for feature space and the regularizer parameter for the attributes space, respectively. The parameters α and γ for each dataset are set as follows: aPY, $\alpha = 3$ and $\gamma = -1$; AwA2, $\alpha = 3$ and $\gamma = 0$; CUB, $\alpha = 3$ and $\gamma = -1$; SUN, $\alpha = 3$ and $\gamma = 2$.

SAE. The hyperparameter of the model is λ which is a coefficient that controls the trade-off between the decoder and encoder losses. The values of λ are set as follows for each dataset: aPY, $\lambda = 4$; AwA2, $\lambda = 0.2$; CUB, $\lambda = 0.2$; SUN, $\lambda = 0.16$.

ALE. The hyperparameters of the models are the normalization strategy applied to the class-attribute matrix, and the SGD learning rate γ . For each dataset, the normalization strategy and the learning rates are: aPY, ℓ_2 and 0.04; AwA2, ℓ_2 and $\gamma = 0.01$; CUB: ℓ_2 and $\gamma = 0.3$; SUN, ℓ_2 and $\gamma = 0.1$.

SJE. The hyperparameters of the model are the normalization strategy applied to the class-attribute matrix, the SGD learning rate γ , and the margin m for the optimization of the objective. For each dataset we report these parameter, in order: aPY, no normalization, $\gamma = 0.01$, and m = 1.5; AwA2, ℓ_2 , $\gamma = 1$, and m = 2.5; CUB, mean-centering, $\gamma = 0.1$, and m = 4; SUN, mean-centering, $\gamma = 1$, and m = 2.

The chosen hyperparameters maximize the balanced accuracy on the validation classes, and lead to test errors on the unseen classes comparable with the benchmarks by Xian et al. (2018a). The implementations of ESZSL, SAE, ALE, SJE are based on a public code repository⁴ released under the MIT License. In Table 1, we report the balanced accuracy of each method when trained on the whole set of attributes and seen classes. Interestingly, we note that the accuracy of the methods on aPY is comparable to the accuracy that the methods achieve by only using 15 attributes (Figure 1).

The last ZSL method we consider is DAZLE (Huynh & Elhamifar, 2020) which (1) uses dense attribute-based attention to find local discriminative regions, and (2) embeds each attribute-based feature with the attribute semantic description. The implementation of DAZLE is based on the code released by Huynh & Elhamifar (2020)⁵ under the MIT License.

DAZLE. The hyperparameters of the model the weight of the the self-calibration loss λ , the learning rate γ , the weight decay w, and momentum m. For each dataset we report these parameter, in order: aPY, $\lambda = 0.1$, $\gamma = 0.0001$, w = 0.0001, and m = 0; AwA2, $\lambda = 0.1$, $\gamma = 0.0001$, w = 0.0001, and m = 0; CUB, $\lambda = 0.1$, $\gamma = 0.0001$, w = 0.0001, and m = 0.9; SUN, $\lambda = 0.1$, $\gamma = 0.0001$, w = 0.0001, and m = 0.9; SUN, $\lambda = 0.1$, $\gamma = 0.0001$, w = 0.0001, and m = 0.9. We used the same setting as in the released implementation of the model.

Resources. We run the experiments on an internal cluster. Most of the methods are executed on CPUs, while for DAZLE we used a GPU NVIDIA GeForce RTX 3090.

⁴https://github.com/mvp18/Popular-ZSL-Algorithms

⁵https://github.com/hbdat/cvpr20_DAZLE

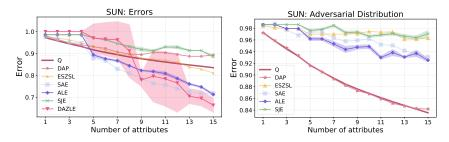


Figure 3: **Comparison of the lower bound with the empirical error.** We plot the lower bound on the error (\mathbf{Q}), and the error of ZSL methods with attributes (**DAP, ESZSL, SAE, ALE**, and **DAZLE**). The first column reports these values computed on the unseen classes of SUN dataset, varying the number of available attributes. The second column reports the values for the adversarially generated synthetic data. The bands indicate the standard errors on five runs with different seeds for randomized methods.

E Additional Experimental Results

E.1 Additional Results for Section 5.2

In Figure 3, we report the results for the experiments of Section 5.2 for the SUN dataset. The experiments are consistent with our findings. We observe that for the experiments on the SUN data, we still observe that the empirical error of ZSL models roughly follows the trend of the lower bound. This suggests that the lower bound is able to capture how the additional information provided by an attribute leads to improvements of the ZSL models. Moreover, for the adversarially generated synthetic data, we observe that no method is able to achieve errors lower than the lower bound, consistently with our theory.

In this subsection, we also report the empirical results for a method that we call **APA** (Adversarial Predicted Attributes) across all four datasets. APA is an adversarial algorithm that uses a map from attributes to classes that satisfies Theorem 4.3, computed as in Appendix B. The method uses attribute detectors trained on the seen classes (Appendix D.2), and predicts the target classes according to the output of those detectors, as specified in Section 4.3. APA is similar to DAP, except in how the attribute detectors are used to predict the target classes. In Figure 4, we report the result of the experiments for the method APA. We point out that the performance of APA is competitive to the other ZSL approaches, at least using a reduced number of attributes. We remark that this comparison is out of the scope of this paper, but we believe these results open promising direction for further development of adversarial attribute-based zero-shot learning models.

E.2 Additional Results for Section 5.3

In this subsection, we extend the experiments of Section 5.3 and we propose a way to analytically quantify the similarity between the pairwise lower bound error matrix L and the misclassification matrices. Suppose that a model makes m errors $E = \{(j_1, j'_1), \dots, (j_m, j'_m)\}$ on the data, where for each $i \in [m]$, the pair (j_i, j'_i) represents an instance where the ZSL model outputs j_i but the true class is $j'_i \neq j_i$. We compute the ratio between the empirical expected weight of the errors E according to the graph G and the expected weight of errors made uniformly at random between the classes, i.e. $\left(\frac{1}{m}\sum_{(j,j')\in E} w_{j,j'}\right) / \left(\frac{1}{k(k-1)}\sum_{j\neq j'} w_{j,j'}\right)$. We name this quantity *skeweness* (Sk), and we observe that if the ratio is greater than 1, then the misclassification errors E of the ZSL models are skewed towards pair of classes that have larger values in L, i.e., they are hard to distinguish. In Table 2, we report the skewness scores computed for all the combination of ZSL models and datasets. We observe that all these quantities are greater than 1. As noted before, this shows that the errors are skewed towards those indicated by our theoretical analysis. We can observe that the skewness is approximately 1 for SAE on the aPY dataset. This is not surprising, as the model has very low performance (16.49% accuracy, see Table 1 in Appendix D) on this ZSL task. We point out that it is very challenging to define a pairwise metric between the entries of L and the misclassification matrix M to describe their similarity. A pairwise metric would fail to capture more complex relations between classes. For instance, consider the scenario where three classes are very

Method	aPY	AwA2	CUB	SUN
DAP	3.65 ± 0.04	3.44 ± 0.04	2.96 ± 0.01	3.09 ± 0.00
ESZSL	3.94 ± 0.07	3.11 ± 0.03	3.38 ± 0.02	3.45 ± 0.00
SAE	1.20 ± 0.01	3.33 ± 0.02	3.65 ± 0.02	3.55 ± 0.00
SJE	5.09 ± 0.04	3.37 ± 0.03	3.32 ± 0.02	3.44 ± 0.00
ALE	4.89 ± 0.04	3.56 ± 0.02	3.68 ± 0.01	3.59 ± 0.00
DAZLE	3.93 ± 0.05	3.07 ± 0.05	3.87 ± 0.01	3.51 ± 0.00
		-		

Table 2: We report for each model the average *skewness* and standard deviation over class-balanced test sets. A value greater than 1 indicates that the model's misclassification error is skewed toward pairs of classes with large values in L.

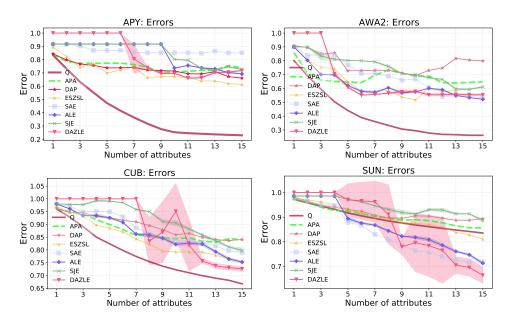


Figure 4: Comparison of the lower bound on the error with the ZSL models error on the validation classes. We plot the lower bound on the error (Q) and compare it to the error rates of the ZSL adversarial algorithm (APA) and the other ZSL models with attribute (DAP, ESZSL, SAE, ALE, and DAZLE). The bands indicate the standard error on five runs with different seeds.

hard to distinguish according to the values of their lower bound in L. A ZSL model could fail to distinguish between them, and it could always output the same class given an image of any of those three classes. This would imply that we will observe zero misclassifications between a pair of these two classes in the matrix M, which is different from the same entry in L. Contrarily, the skewness metric is not affected by this problem.

Additonal Details. As our lower bound is computed assuming balanced classes, we ensure this assumption holds by sampling the test data uniformly among the unseen classes. In Table 2, we report the skewness averaged on 10 different randomly selected subsets of test data, and the respective standard deviation. Specifically, for each class we sample a number of images equal to the minimum class-size among the unseen classes.

F Extension to Incomplete Class-Attribute Information

In this paper, we assume that we are provided a class-attribute matrix $A \in [0, 1]^{k \times n}$ such that for each $i \in [n]$ and $j \in [k]$, the entry $A_{j,i}$ provides the probability that we observe attribute i (i.e., $\psi_i(x) = 1$) given that we sample an element of class j (i.e., y(x) = j). Formally, the entries of the class-attribute matrix follow equation (1)

$$A_{j,i} = \mathop{\mathbb{P}}_{x \sim \mathcal{D}} [\psi_i(x) = 1 | y(x) = j] .$$

In some Zero-Shot Learning problems (Jayaraman & Grauman, 2014; Wang et al., 2017), we are provided a *incomplete* class-attribute matrix. That is, for each class, we are provided reliable information only for a subset of the *n* attributes. Formally, we are given a matrix $A \in ([0,1] \cup \{*\})^{k \times n}$, where the symbol '*' denotes a lack of information. That is, if $A_{j,i} = *$, then the probability of observing attribute *i* given a sample of an element of class *j* is arbitrary. Conversely, if $A_{j,i} \in [0,1]$, then we are provided the same information considered in the original setting, and we know that the relation between attribute *i* and class *j* follows equation (1).

We can easily extend the lower bound developed in Section 4 for incomplete class-attribute matrices. In fact, in the original formulation in the paper, each entry of the class-attribute matrix defines a constraint on the joint distribution p over classes and attributes. If we are not given a relation between class j and attribute i, i.e. $A_{j,i} = *$, then we simply do not specify that constraint. The lower bound can still be computed by using a Linear Program as in Section 4.1. In the case of incomplete class-attribute matrix, we specify the constraints (a) of the Linear Program only for pairs of attribute i and class j such that $A_{j,i} \in [0, 1]$.