DisinfoMeme: A Multimodal Dataset for Detecting Meme Intentionally Spreading Out Disinformation

Jingnong Qu¹, Liunian Harold Li¹, Jieyu Zhao², Sunipa Dev³, Kai-Wei Chang¹

¹University of California, Los Angeles ²University of Maryland, College Park

³Google Research

andrewqu2000@ucla.edu, liunian.harold.li@cs.ucla.edu, jieyuz@umd.edu, sunipadev@google.com, kwchang@cs.ucla.edu

Abstract

Disinformation has become a serious problem on social media. In particular, given their short format, visual attraction, and humorous nature, memes have a significant advantage in dissemination among online communities, making them an effective vehicle for the spread of disinformation. We present DisinfoMeme to help detect disinformation memes. The dataset contains memes mined from Reddit covering three current topics: the COVID-19 pandemic, the Black Lives Matter movement, and veganism/vegetarianism. The dataset poses multiple unique challenges: limited data and label imbalance, reliance on external knowledge, multimodal reasoning, layout dependency, and noise from OCR. We test multiple widelyused unimodal and multimodal models on this dataset. The experiments show that the room for improvement is still huge for current models.

1 Introduction

The development of social media has greatly facilitated the spread of information. Shearer and Gottfried (2017) report that around two-thirds of US adults use social media to get news. However, the spontaneity of social media also invites the rapid spread of inaccurate information. Therefore, misinformation/disinformation has become a serious problem on social media. To give an example, during the COVID-19 pandemic, while social media allows healthcare practitioners to communicate professional information to the public promptly (Gottlieb and Dyer, 2020), previous studies also show that the spreading of inaccurate information about public health could cause severe consequences (Broniatowski et al., 2018; Swire-Thompson and Lazer, 2019; Siddiqui et al., 2020; Ferrara et al., 2020).

Of particular interest, is the prevalence of memes as vehicles for the spread of inaccurate information. A meme is an image overlayed with text and created by Internet users; we define "disinformation memes" as those designed to actively spread inaccurate information. The third image in Figure 1 shows a disinformation meme that attempts to spread the idea that pharmaceutical companies acquire financial gains through inventing diseases. We are concerned with disinformation memes as it has been argued that memes can serve as more effective tools for the spread of inaccurate information than pure text (Zannettou et al., 2018; Hameleers et al., 2020; Li and Xie, 2020; Ferrara et al., 2020). In contrast, prior work on disinformation detection has largely focused on fake news detection, and few works utilize images for their purpose (Thorne et al., 2018; Zellers et al., 2019b; Bozarth and Budak, 2020; Alam et al., 2021).

In this work, we construct DisinfoMeme, a multimodal dataset for detecting memes intentionally designed to spread out disinformation. DisinfoMeme contains 1,170 annotated memes mined from Reddit related to three representative social topics – the COVID-19 pandemic (**Pandemic**), the Black Lives Matter movement (**BLM**), and Veganism/Vegetarianism (**Veganism**). DisinfoMeme also contains 30,302 *unannotated* images to encourage the development of unsupervised or weaklysupervised learning methods (Li et al., 2020a).

DisinfoMeme presents several unique challenges (Section 3). 1) *Limited data and label imbalance*. Disinformation memes are the minority of Internet images as most images in online forums are not memes, and most memes are not designed to be disinformation. Our paper addresses the inherent imbalance by proposing to conduct image retrieval only in meme-prone communities based on our disinformation-prone keywords, so we could construct a feasible problem that considers that real-world scenario. 2) *The reliance on external knowledge*. Memes refer extensively to popular cultures, slang, and current events. For example, un-



Figure 1: Comparison between a non-meme image and three kinds of memes. Memes contain human efforts to combine text and images as illustrated by the three memes here. Although some images contain text, it does not automatically qualify them as memes. Memes in DisinfoMeme differ from those in Hateful Memes Kiela et al. (2020) in layout, style, and content.

derstanding the third meme in Figure 1 requires the understanding of the word 'stonks', which means gaining substantial profits financially¹. Thus, detecting disinformation memes requires the model to be well-versed in such domain-specific knowledge. 3) Multimodal reasoning. As a combination of text and image, the understanding of many memes requires taking both modalities into consideration. 4) Layout dependency. A key distinction between meme understanding and generic visionand-language tasks (e.g., VQA (Antol et al., 2015)) is that many memes can be viewed as structured documents (Ha et al., 1995; Xu et al., 2020) and the layout (the relative position of text and images) is crucial. Changing the layout might break the semantic meaning of the meme (see the second example in Figure 1). 5) OCR noise. Internet memes leverage a wide range of images and text of different styles; they also have a great variety in layouts. This could create great difficulty for OCR systems to accurately extract the text from memes.

We test several widely-used unimodal and multimodal models on DisinfoMeme (Section 4). Results show that while the models can achieve nontrivial results, the performance is still far from satisfactory; in addition, current multimodal models only marginally or even fail to outperform unimodal models, suggesting they are not successful at utilizing information from both modalities for detecting disinformation memes. We conclude that the dataset constitutes a meaningful and challenging task for vision-and-language models and we will release the dataset to facilitate future research.

2 Dataset

The dataset utilizes user content from Reddit. Reddit is a social media platform that hosts communities that are divided based on topics. These communities are called subreddits. Users can make posts and comment them in each subreddit. To build this dataset, we retrieve images that are potentially topic-related memes from posts in selected subreddits and assign the annotation tasks for the images on Amazon Mechanical Turk (MTurk). In the annotation tasks, we asked the MTurk workers to decide whether an image is a topic-related meme and whether it promotes disinformation. Reddit grants API users a non-transferable right to copy and display User Content from Reddit in accordance with the format of display², we comply with the relevant terms imposed by Reddit.

2.1 Definitions

To annotate disinformation memes, we must define what is a *meme* and what constitutes a *disinformation meme*. We define "meme" as follows:

> An image that contains images along with text pieces that are artificially superimposed in or around the images, which need to be comprehended together with the text in order to get the full meaning.

This definition matches the intuitive appearance of an Internet meme and enforces a requirement of multimodal understanding on top of that. We also make a distinction between misinformation and disinformation. Wu et al. (2019) use the term "misinformation" to refer to "all false or inaccurate information that is spread in social media." The

https://www.urbandictionary.com/
define.php?term=Stonks

²https://www.reddit.com/wiki/api-terms

term "disinformation", on the other hand, indicates an intention to spread inaccurate information.

In this study, we choose to focus on disinformation. Due to the humorous nature of many memes, the intention of memes could be satirical in the content it displays. A previous study also showed that memes have been used in political satire (Kulkarni, 2017). To promote healthy social media discussion, we believe it would be vital to distinguish instances that are not promoting misinformation and even criticizing it from actual disinformation.

Judging whether a piece of text is disinformation often involves an inference task in semantics or pragmatics. For example, the inaccurate information in the disinformation meme in Figure 1 is never explicitly stated but formed through an inference. Since disagreement is inherent in the annotation of natural language inference tasks (Pavlick and Kwiatkowski, 2019), we would expect annotator disagreement to a degree. We take a utilitarian view towards this issue: for disinformation meme detection, the gradient nature of the problem should be taken into consideration. Therefore, annotators' choice is transformed to a score of 1 as not actively spreading inaccuracy information, 2 as hard to tell, and 3 as actively spreading inaccuracy information. Then, we calculate the mean score of 3 workers for the same image. It is important to catch most cases of disinformation in this detection task, so recall is the more important metric than precision as it concerns false negatives. Thus, we regard examples with an annotator score larger than 2 (a moderately low value) as disinformation memes (positive examples) and other examples as non-disinformation memes (negative examples).

2.2 Dataset Construction

The dataset contains a supervised set and an unsupervised set, both spanning three topics of Pandemic, BLM, and Veganism. The first two topics consist of heated debate and easily disseminated disinformation that could lead to severe consequences and divided society, while the third serves as a contrast for being a less controversial topic. More topics could be added in the future following the annotation process. The supervised set was sampled from the unsupervised set and underwent human annotation by MTurk workers.

Retrieve images from Reddit. The dataset aims to include the most up-to-date contents by the time of collection as the topics are tightly related to

current events. Therefore, we opted to use PRAW³, a wrapper of Reddit API, to retrieve images in realtime manner from Reddit. We first decided on a group of topic-related keywords. Then, we used these keywords to find more related words using Related Words⁴. After these procedures, we made additional selections and additions for the words to ensure the relevantness and completeness.

In addition, we also wanted to make sure that the queries would be likely to return an image that was a meme. Therefore, we restricted queries to subreddits where users are likely to post memes. The process of selecting subreddits was analogous to that of selecting keywords. We started with several famous subreddits related to memes across the political spectrum. Then, we used these subreddits to find related subreddits using Related Subreddits⁵. Human inspection of individual subreddits was involved to select those where members were actively posting memes in their posts. Then queries on the keywords were conducted in each of the selected subreddit. For each post with an image in the post, we will retrieve the image and record relevant information about the post. The text in the images was extracted with the OCR of the Google Cloud Vision API⁶.

Annotation process. After receiving the outcome of a pilot study of the annotation process, we designed an annotation process that involves three steps. In each assignment of the first step, we first showed the MTurk workers our definition of meme. Then, they will be shown 10 images. For each image, they will be asked whether it is a meme. Each assignment will be viewed by two different workers. Only the images where both workers agree that they memes will enter the next step. In the second step, the memes are shown in a similar structure to the workers, and the workers are asked to determine whether the meme is related to one of the three topics, depending on which topic the meme is selected from. Three workers will work on each assignment. Only the memes where at least two workers agree that the meme is related to the selected topic will enter the final step. In the final step, the workers will be asked to determine whether the meme shown here is ac-

ocr

⁶https://cloud.google.com/vision/docs/

³https://github.com/praw-dev/praw

⁴https://relatedwords.org/

⁵https://anvaka.github.io/sayit/

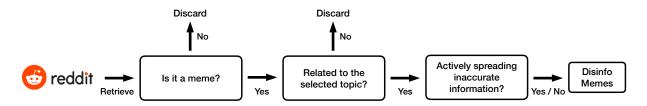


Figure 2: Images are first retrieved from Reddit. Then they go through the annotation process, where a negative answer in the first two questions would lead to the discard of the image. Refer to Figures 5, 6, and 7 in the appendices for interfaces of annotation assignments.

Topic	Disinformation	Non-Disinformation
Pandemic	218	762
BLM	31	43
Veganism	31	85
Total	280	890

Table 1: Breakdown of number of disinformation memes and non-disinformation memes in each topic (the supervised set). The dataset shows significant imbalance between labels, which aligns with the realworld scenario.

tively spreading inaccurate information based on their perception. As noted in Section 2.1, we provide the annotators with 3 choices and calculate an average score among them after transforming each choice into a score ranging from 1 to 3.

2.3 Dataset Statistics

We present DisinfoMeme, a dataset for detecting memes intentionally spreading out disinformation. DisinfoMeme contains 30,302 images in the unsupervised set and 1,170 of them in the supervised set. Table 1 introduces the basic statistics of the supervised set with 980 memes in the Pandemic topic, 74 memes in the BLM topic, and 116 memes in the Veganism topic. We provide a positive and a negative example in each of the three topics in Figure 3 These 1,170 memes are annotated from a set of 2,893 images. 926 of them were eliminated for not being a meme, and the rest 797 were eliminated for not being topic-related.

3 Challenges in DisinfoMeme

We examine some statistical and qualitative characteristics of DisinfoMeme dataset. These characteristics pose unique challenges to the problem of real-world multimodal disinformation detection. **Limited data and label imbalance.** The first and foremost challenge in trying to build a system to combat disinformation memes is the lack of data. When building DisinfoMeme, we notice that disinformation memes are *inherently* hard to find.

The majority of memes on the Internet are benign and serve as normal ways of communication. This causes a problem for the dataset construction process. If we blindly collect images from unconstrained Internet forums, most images would either not be a meme or not spread disinformation. Thus, to obtain an adequate number of disinformation memes, one would need to annotate a much larger number of images, adding to the annotation cost. In this paper, we provide one potential solution: we first determine a set of communities where a lot of memes are potentially posted, and then we retrieve images only in these communities based on our selected keywords of disinformation-prone topics. Even with such a procedure, the final dataset is still comparatively small and imbalanced in label distribution as shown in Table 1 and Section 2.3. Out of 2,893 images we crawled, only less than half of them are topic-related memes (1,170) and less than 1/4 are disinformation memes (280).

Notice that the lack of data and label imbalance is inherent to disinformation memes. Thus we hope DisinfoMeme could inspire future work to explore unsupervised methods (Li et al., 2020a) and learning with unbalanced data.

External knowledge. Internet memes rely extensively on references to popular cultures, slang, current events, and domain-specific knowledge. For example, Meme (D) in Figure 3 refers to multiple news events while Meme (B), (E), and (F) all feature characters in popular TV shows. We manually go over 50 examples in our dataset and check if they require external knowledge. Results suggest that 70% of the examples in the dataset require external knowledge (Table 2).




Figure 3: Example memes from the three topics in DisinfoMeme. In addition to the great variety of layouts, understanding memes in DisinfoMeme is challenging because of the reliance on external knowledge, multimodal reasoning, the referential relationship between text and specific portions of the image, and OCR noises.

Multimodal reasoning. Understanding most of the memes in this dataset requires multimodal reasoning (vision and language), as the sampling in Table 2 shows. Meme (C) in Figure 3 is one such case. To understand this meme, one has to make the connection between the texts and the images. Taking either the text or the image out would render the meme meaningless.

Layout dependency. In some memes, the semantic meaning is dependent on its layout (i.e., the referential relationship between a portion of the text to a subsection of the image). Many of the memes in Figure 3 show this property. For example, Meme (A) represents a dialogue where each paragraph of the text belongs to one of the two characters in the image. Meme (E) represents a more complicated relationship, where the phrase "white supremacists" refers to a cartoon character who burns the paper that he holds. In this sense, memes can also be viewed as structured documents (Ha et al., 1995; Xu et al., 2020) and require structured modeling.

OCR noise. Meme images tend to pose a great challenge for OCR systems. We used Google Cloud Vision API for OCR as an initial step. We demonstrate two examples of the OCR transcrip-

tion for Figure 3 below. For Meme (A), the OCR result is satisfying because of its simple layout. However, for Meme (D), the result is messy as text is covered by images and next to each other. Another challenge is the watermark (e.g., the second meme in Figure 1 has a visible watermark). OCR systems might include it in the transcription as part of the normal text and disrupt the original content.

```
OCR for Meme (A) in Figure 3 : You can still get COVID
even after getting the vaccine. Then there would be no
point of me getting the vaccine then. Yes, you need to get
the vaccine or you'll catch CO...
OCR for Meme (D) in Figure 3 : Authoritarian Coro-
navirus Case Fatality Rate By Age 20% 11.. 15 10%
G.0 1.5% 12.h 0.0 0% 20-70 50-59 40-19 0-9 Mother
Jomes Economic- Source. Morldameters PRIME BEEF
Economic- Left NEW YORK P Right Atlanta furry con-
vention canceled due to coronavirus The White House
wants to give you $1,000. Here's how it could work
Reuters 1 day ago Libertarian
```

Comparison with Hateful Memes. DisinfoMeme is inspired by Hateful Memes (Kiela et al., 2020) but poses a unique challenge as detailed above. Here, we sample 50 examples from DisinfoMeme and another 50 examples from the Hateful Memes dataset for comparison. We list the number of memes that satisfy each of the five challenges in each dataset in Table 2. Note that the Hateful Memes dataset is constructed

Challenge	DisinfoMeme	Hateful Memes			
External knowledge	70%	60%			
Multimodal reasoning	74%	52%			
Layout dependency	46%	6%			
OCR Noise	68%	-			

Table 2: Breakdown of the challenge in DisinfoMeme and Hateful Memes (Kiela et al., 2020) on samples of 50 examples. DisinfoMeme poses many new challenges to multimodal learning.

	Model	Pandemic					
Model		ROC AUC	F1	Precision	Recall		
Trivial	Random Guess	49.4	21.0	20.9	21.2		
111111111	Minority Vote	50.0	35.8	21.8	100.0		
	Text BERT	62.0	37.8	28.3	58.3		
Unimodal	Image Grid	53.6	27.9	23.3	35.2		
	Image Region	56.8	32.3	25.5	44.6		
	VisualBERT COCO	63.1	37.3	29.3	55.1		
Multimodal	VisualBERT HatefulMemes	55.7	33.3	25.0	51.5		
wininodai	VILBERT CC	63.2	36.4	29.6	48.6		
	ViLBERT HatefulMemes	59.7	34.5	28.3	47.8		

Table 3: Experiment results on the **Pandemic** split. Models achieve non-trivial performance compared to simple baselines.

in a controlled experimental setting: the meme texts are checked by annotators and then overlaid onto a clean image; thus OCR is not used in the dataset. In contrast, we operate in a more realistic albeit noisy setting where the memes are directly mined from the Internet and require OCR. Figure 1 also provides an example from Kiela et al. (2020) to show that memes in that dataset tend to have simpler layouts than memes in DisinfoMeme.

4 Experiments

In this section, we test several widely-used unimodal and multimodal models on DisinfoMeme as an initial step towards detecting disinformation memes. Results suggest that 1) models can achieve non-trivial results; 2) current multimodal models marginally outperform unimoal models; 4) current models cannot utilize knowledge from the Hateful Memes dataset to better identify disinformation memes; 5) limited cross-topic transfer is possible.

Setup All the experiments are conducted on the supervised dataset. We use only the **Pandemic** category for training. We used the Pandemic category to make 5 pseudo-random 6:2:2 train-val-test splits to counter the variance brought by the small size of the supervised set. Data under the other two topics are used as a transfer learning task for evaluating all the models. We then report the mean F1 scores, precision scores, and the area under the receiver op-

erating characteristic curve (ROC AUC) (Bradley 1997; Kiela et al. 2020) of the checkpoints trained on the 5 splits for each model in all experiments. We run the experiments under the MMF (Singh et al., 2020) framework.

We tested on 3 unimodal models and 2 multimodal VLP models with 2 checkpoints each. The unimodal models include a text unimodal model and two image unimodal models from Kiela et al. (2020), where the text unimodal model is BERT Devlin et al. (2018) (Text BERT), and the two image unimodal models are standard ResNet-152 (He et al., 2016) convolutional features from res-5c with average pooling (Image Grid) and features from fc6 layer of Faster-RCNN (Ren et al., 2015) with ResNeXt 152 as its backbone (Xie et al., 2017). We also include a (Image Region) model based on an object detection pre-trained on Visual Genome (Krishna et al., 2017; Singh et al., 2018). For the multimodal models, we utilized VisualBERT (Li et al., 2019b) pretrained on COCO (VisualBERT COCO) (Chen et al., 2015) and Hateful Memes followed by COCO (VisualBERT HatefulMemes), and ViLBERT (Lu et al., 2019) pretrained on Conceptual Captions (ViLBERT CC) (Sharma et al., 2018) and Hateful Memes followed by Conceptual Captions (ViLBERT HatefulMemes) from Singh et al. (2020).

We report two simple baselines: **Random Guess** and **Minority Vote**. The Random Guess baseline includes 5 predictions based on the distribution of the 5 validation sets respectively. The prediction for Minority predicts all examples to be positive (disinformation). In this case, the recall score will always be 100, and the precision will be non-zero, leading to a relatively high F1 score.

Results. Experiments are presented in Tables 3 and 4. Generally, models can achieve higher performance on the recall score than the precision score. The recall score being higher is a better scenario than the opposite scenario as we would care more about the number of false negatives in combating disinformation.

Can multimodality help? To understand whether the multimodal models help with the problem, we compare the VisualBERT COCO and ViLBERT CC with the three unimodal models in Table 3. We note that the two multimodal models show similar performance on the test set F1 score as Text BERT and slightly more superior

	Model	BLM			Veganism				
	Model	ROC AUC	F1	Precision	Recall	ROC AUC	F1	Precision	Recall
Trivial	Random Guess	49.6	28.6	41.8	21.9	51.3	25.4	29.4	22.6
	Minority Vote	50.0	59.0	41.9	100.0	50.0	42.2	26.7	100.0
	Text BERT	52.5	57.0	45.9	75.5	43.1	30.8	22.9	47.7
Unimodal	Image Grid	52.3	43.1	47.8	40.0	46.0	22.6	24.1	21.3
	Image Region	58.1	51.6	48.0	56.1	55.1	30.0	29.3	31.0
	VisualBERT COCO	55.1	53.3	44.3	68.4	48.8	30.6	27.4	37.4
Multimodal	VisualBERT HatefulMemes	50.6	46.2	42.4	51.6	46.5	31.1	26.9	38.1
	VILBERT CC	52.1	43.6	44.9	43.2	55.7	32.8	30.5	39.4
	ViLBERT HatefulMemes	56.6	51.4	48.7	57.4	52.8	32.8	29.5	40.6

Table 4: Experiment results in the transfer learning setting. All models are trained with the training sets from the **Pandemic** split and tested on the **BLM** and **Veganism** split.

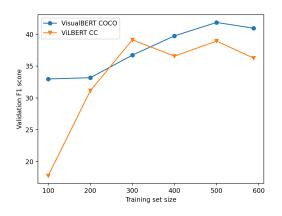


Figure 4: Performance of VisualBERT and ViLBERT with respect to the size of the training data. The consistent upward trend demonstrates models could benefit from more annotated data.

performance on ROC AUC. Along with the analysis in Section 3, we conclude that multimodal information could benefit the task but the room for improvement is still large.

Data scalability. Figure 4 shows the learning curve of the VisualBERT COCO and ViLBERT CC. The clear upward trend in both models shows that the dataset poses a reasonable problem for multimodal models and more gains could come from more annotated data.

Transfer from Hateful Memes. To investigate whether prior knowledge from Hateful Memes would benefit the task, we focus on VisualBERT HatefulMemes and ViLBERT HatefulMemes in Table 3. They both show a slight performance degradation from VisualBERT COCO and ViLBERT CC respectively. This result corroborates with our observation in Section 3 that DisinfoMeme poses a different problem from Hateful Memes (Kiela et al.,

2020) and current models cannot utilize knowledge from the Hateful Memes dataset well for this task.

Transfer across topics. We show the performance of all models tested with the examples under the BLM and Veganism topics in Table 4. None of the models has seen any of the examples under these two topics during training. Results show that on the two topics, the models only outperform the random guess baseline marginally. The results are reasonable as disinformation meme detection could be highly topic-dependent as different topics involve different background knowledge. Therefore, we conclude that transfer learning across topics is possible but limited.

5 Related Work

Detecting disinformation. A long line of research has been devoted to detecting disinformation on the Internet. Most work focuses on fake new detection in the text domain (Pérez-Rosas et al., 2017; Thorne et al., 2018; Zellers et al., 2019b) while some recent work extends to other modalities such as tables (Chen et al., 2019a) and images (Wang et al., 2018; Tan et al., 2020; Fung et al., 2021). Our study focuses on a specific yet widely-spread form of disinformation (memes) and features unique challenges not seen in prior work (Section 3).

Vision-and-Language tasks. Memes involve the interplay between vision and language; thus DisinfoMeme naturally is a vision-and-language task. There has been a long line of work designed to test multimodal intelligence, such as visual question answering (Antol et al., 2015; Goyal et al., 2017), image captioning (Lin et al., 2014), and visual commonsense reasoning (Zellers et al., 2019a). Some of the challenges in DisinfoMeme are also noted in prior work, such as grounding to external knowledge (Marino et al., 2019) and understanding text in visual scenes (Mishra et al., 2019). Closest to our work is Hateful Memes (Kiela et al., 2020), which is designed to detect hate speech on the Internet. However, Hateful Memes target unconstrained hateful meme detection, while DisinfoMeme features a focused study on disinformation memes about three carefully-chosen topics (see Section 3 for comparison with Hateful Memes).

Vision-and-Language models. There is a long line of work seeking to build a model to understand the visual world and how it is expressed in natural language (Kulkarni et al., 2013; Anderson et al., 2018; Lu et al., 2019; Tan and Bansal, 2019; Chen et al., 2019b; Su et al., 2019; Li et al., 2019b,a; Zhou et al., 2020; Li et al., 2020b,a; Zhang et al., 2021; Radford et al., 2021; Li et al., 2021; Alayrac et al., 2022). In this study, we have tested several widely-used V&L models but they still struggle to solve the task well. DisinfoMeme raises several unique challenges and we hope it could encourage the development of new V&L methods (e.g., knowledge-enriched V&L models (Zhu et al., 2020; Shen et al., 2022), unsupervised/weakly-supervised learning (Li et al., 2020a; Zhou et al., 2022), and models that could understand text in images (Singh et al., 2019)).

6 Conclusion

In this paper, we present a dataset for multimodal disinformation detection in Internet memes. We have demonstrated that this dataset could serve as a concrete basis for the detection of multimodal disinformation on social media. We hope that DisinfoMeme could inspire future research on new methods for multimodal disinformation detection.

Ethical Considerations

We propose DisinfoMeme in hope that it serves as a starting point for developing automatic methods for identifying misinformation memes. We note that the dataset and subsequently the models trained with it could contain biases (Zhao et al., 2017, 2019) and other ethical issues. A disinformation meme detection model should not be deployed in the real world without a comprehensive ethical review or human moderation.

Acknowledgement

This work is supported in part by an Amazon Fellowship.

References

- Firoj Alam, Stefano Cresci, Tanmoy Chakraborty, Fabrizio Silvestri, Dimiter Dimitrov, Giovanni Da San Martino, Shaden Shaar, Hamed Firooz, and Preslav Nakov. 2021. A survey on multimodal disinformation detection. arXiv preprint arXiv:2103.12541.
- Jean-Baptiste Alayrac, Jeff Donahue, Pauline Luc, Antoine Miech, Iain Barr, Yana Hasson, Karel Lenc, Arthur Mensch, Katie Millican, Malcolm Reynolds, et al. 2022. Flamingo: a visual language model for few-shot learning. *arXiv preprint arXiv:2204.14198*.
- Peter Anderson, Xiaodong He, Chris Buehler, Damien Teney, Mark Johnson, Stephen Gould, and Lei Zhang. 2018. Bottom-up and top-down attention for image captioning and visual question answering. In *Proceedings of the IEEE conference on computer vision and pattern recognition*, pages 6077–6086.
- Stanislaw Antol, Aishwarya Agrawal, Jiasen Lu, Margaret Mitchell, Dhruv Batra, C Lawrence Zitnick, and Devi Parikh. 2015. VQA: Visual question answering. In *Proceedings of the IEEE international conference on computer vision*, pages 2425–2433.
- Lia Bozarth and Ceren Budak. 2020. Toward a better performance evaluation framework for fake news classification. In *Proceedings of the international AAAI conference on web and social media*, volume 14, pages 60–71.
- Andrew P Bradley. 1997. The use of the area under the roc curve in the evaluation of machine learning algorithms. *Pattern recognition*, 30(7):1145–1159.
- David A Broniatowski, Amelia M Jamison, SiHua Qi, Lulwah AlKulaib, Tao Chen, Adrian Benton, Sandra C Quinn, and Mark Dredze. 2018. Weaponized health communication: Twitter bots and russian trolls amplify the vaccine debate. *American journal of public health*, 108(10):1378–1384.
- Wenhu Chen, Hongmin Wang, Jianshu Chen, Yunkai Zhang, Hong Wang, Shiyang Li, Xiyou Zhou, and William Yang Wang. 2019a. Tabfact: A large-scale dataset for table-based fact verification. *arXiv* preprint arXiv:1909.02164.
- Xinlei Chen, Hao Fang, Tsung-Yi Lin, Ramakrishna Vedantam, Saurabh Gupta, Piotr Dollár, and C Lawrence Zitnick. 2015. Microsoft COCO captions: Data collection and evaluation server. *arXiv preprint arXiv:1504.00325*.
- Yen-Chun Chen, Linjie Li, Licheng Yu, Ahmed El Kholy, Faisal Ahmed, Zhe Gan, Yu Cheng, and

Jingjing Liu. 2019b. Uniter: Learning universal image-text representations. *arXiv preprint arXiv:1909.11740*.

- Jacob Devlin, Ming-Wei Chang, Kenton Lee, and Kristina Toutanova. 2018. Bert: Pre-training of deep bidirectional transformers for language understanding. arXiv preprint arXiv:1810.04805.
- Emilio Ferrara, Stefano Cresci, and Luca Luceri. 2020. Misinformation, manipulation, and abuse on social media in the era of covid-19. *Journal of Computational Social Science*, 3(2):271–277.
- Yi Fung, Christopher Thomas, Revanth Gangi Reddy, Sandeep Polisetty, Heng Ji, Shih-Fu Chang, Kathleen McKeown, Mohit Bansal, and Avirup Sil. 2021. Infosurgeon: Cross-media fine-grained information consistency checking for fake news detection. In Proceedings of the 59th Annual Meeting of the Association for Computational Linguistics and the 11th International Joint Conference on Natural Language Processing (Volume 1: Long Papers), pages 1683–1698.
- Michael Gottlieb and Sean Dyer. 2020. Information and disinformation: Social media in the covid-19 crisis. Academic emergency medicine : official journal of the Society for Academic Emergency Medicine, 27(7):640–641. 32474977[pmid].
- Y. Goyal, T. Khot, D. Summers-Stay, D. Batra, and D. Parikh. 2017. Making the V in VQA matter: Elevating the role of image understanding in Visual Question Answering. In *Proceedings of the IEEE Conference on Computer Vision and Pattern Recognition*, pages 6904–6913.
- Jaekyu Ha, Robert M Haralick, and Ihsin T Phillips. 1995. Recursive xy cut using bounding boxes of connected components. In Proceedings of 3rd International Conference on Document Analysis and Recognition, volume 2, pages 952–955. IEEE.
- Michael Hameleers, Thomas E Powell, Toni GLA Van Der Meer, and Lieke Bos. 2020. A picture paints a thousand lies? the effects and mechanisms of multimodal disinformation and rebuttals disseminated via social media. *Political Communication*, 37(2):281– 301.
- Kaiming He, Xiangyu Zhang, Shaoqing Ren, and Jian Sun. 2016. Deep residual learning for image recognition. In Proceedings of the IEEE conference on computer vision and pattern recognition, pages 770– 778.
- Douwe Kiela, Hamed Firooz, Aravind Mohan, Vedanuj Goswami, Amanpreet Singh, Pratik Ringshia, and Davide Testuggine. 2020. The hateful memes challenge: Detecting hate speech in multimodal memes. In Advances in Neural Information Processing Systems, volume 33, pages 2611–2624. Curran Associates, Inc.

- Ranjay Krishna, Yuke Zhu, Oliver Groth, Justin Johnson, Kenji Hata, Joshua Kravitz, Stephanie Chen, Yannis Kalantidis, Li-Jia Li, David A Shamma, et al. 2017. Visual genome: Connecting language and vision using crowdsourced dense image annotations. *International Journal of Computer Vision*, 123(1):32–73.
- Anushka Kulkarni. 2017. Internet meme and political discourse: A study on the impact of internet meme as a tool in communicating political satire. *Journal of Content, Community & Communication Amity School of Communication*, 6.
- Girish Kulkarni, Visruth Premraj, Vicente Ordonez, Sagnik Dhar, Siming Li, Yejin Choi, Alexander C Berg, and Tamara L Berg. 2013. Babytalk: Understanding and generating simple image descriptions. *IEEE transactions on pattern analysis and machine intelligence*, 35(12):2891–2903.
- Gen Li, Nan Duan, Yuejian Fang, Daxin Jiang, and Ming Zhou. 2019a. Unicoder-VL: A universal encoder for vision and language by cross-modal pretraining. *arXiv preprint arXiv:1908.06066*.
- Liunian Harold Li, Mark Yatskar, Da Yin, Cho-Jui Hsieh, and Kai-Wei Chang. 2019b. Visualbert: A simple and performant baseline for vision and language. *arXiv preprint arXiv:1908.03557*.
- Liunian Harold Li, Haoxuan You, Zhecan Wang, Alireza Zareian, Shih-Fu Chang, and Kai-Wei Chang. 2020a. Unsupervised vision-and-language pre-training without parallel images and captions. *arXiv preprint arXiv:2010.12831*.
- Liunian Harold Li, Pengchuan Zhang, Haotian Zhang, Jianwei Yang, Chunyuan Li, Yiwu Zhong, Lijuan Wang, Lu Yuan, Lei Zhang, Jenq-Neng Hwang, et al. 2021. Grounded language-image pre-training. *arXiv preprint arXiv:2112.03857*.
- Xiujun Li, Xi Yin, Chunyuan Li, Pengchuan Zhang, Xiaowei Hu, Lei Zhang, Lijuan Wang, Houdong Hu, Li Dong, Furu Wei, et al. 2020b. Oscar: Object-semantics aligned pre-training for vision-language tasks. In *Proceedings of the European Conference on Computer Vision (ECCV)*, pages 121–137. Springer.
- Yiyi Li and Ying Xie. 2020. Is a picture worth a thousand words? an empirical study of image content and social media engagement. *Journal of Marketing Research*, 57(1):1–19.
- Tsung-Yi Lin, Michael Maire, Serge Belongie, James Hays, Pietro Perona, Deva Ramanan, Piotr Dollár, and C Lawrence Zitnick. 2014. Microsoft coco: Common objects in context. In *European confer*ence on computer vision, pages 740–755. Springer.
- Jiasen Lu, Dhruv Batra, Devi Parikh, and Stefan Lee. 2019. ViLBERT: Pretraining task-agnostic visiolinguistic representations for vision-and-language tasks. In Advances in Neural Information Processing Systems (NeurIPS), pages 13–23.

- Kenneth Marino, Mohammad Rastegari, Ali Farhadi, and Roozbeh Mottaghi. 2019. Ok-vqa: A visual question answering benchmark requiring external knowledge. In *Proceedings of the IEEE/CVF Conference on Computer Vision and Pattern Recognition*, pages 3195–3204.
- Anand Mishra, Shashank Shekhar, Ajeet Kumar Singh, and Anirban Chakraborty. 2019. Ocr-vqa: Visual question answering by reading text in images. In 2019 International Conference on Document Analysis and Recognition (ICDAR), pages 947–952. IEEE.
- Ellie Pavlick and Tom Kwiatkowski. 2019. Inherent disagreements in human textual inferences. *Transactions of the Association for Computational Linguistics*, 7:677–694.
- Verónica Pérez-Rosas, Bennett Kleinberg, Alexandra Lefevre, and Rada Mihalcea. 2017. Automatic detection of fake news. *arXiv preprint arXiv:1708.07104*.
- Alec Radford, Jong Wook Kim, Chris Hallacy, Aditya Ramesh, Gabriel Goh, Sandhini Agarwal, Girish Sastry, Amanda Askell, Pamela Mishkin, Jack Clark, et al. 2021. Learning transferable visual models from natural language supervision. In *International Conference on Machine Learning (ICML)*.
- Shaoqing Ren, Kaiming He, Ross Girshick, and Jian Sun. 2015. Faster r-cnn: Towards real-time object detection with region proposal networks. Advances in neural information processing systems, 28:91–99.
- Piyush Sharma, Nan Ding, Sebastian Goodman, and Radu Soricut. 2018. Conceptual captions: A cleaned, hypernymed, image alt-text dataset for automatic image captioning. In *Proceedings of the* 56th Annual Meeting of the Association for Computational Linguistics (ACL), pages 2556–2565.
- Elisa Shearer and Jeffrey Gottfried. 2017. News use across social media platforms 2017.
- Sheng Shen, Chunyuan Li, Xiaowei Hu, Yujia Xie, Jianwei Yang, Pengchuan Zhang, Anna Rohrbach, Zhe Gan, Lijuan Wang, Lu Yuan, et al. 2022. Klite: Learning transferable visual models with external knowledge. *arXiv preprint arXiv:2204.09222*.
- Mohammed Yaseen Ahmed Siddiqui, Kamran Mushtaq, Mouhand FH Mohamed, Hussam Al Soub, Mohamed Gaafar Hussein Mohamedali, and Zohaib Yousaf. 2020. "social media misinformation"—an epidemic within the covid-19 pandemic. *The American journal of tropical medicine and hygiene*, 103(2):920.
- Amanpreet Singh, Vedanuj Goswami, Vivek Natarajan, Yu Jiang, Xinlei Chen, Meet Shah, Marcus Rohrbach, Dhruv Batra, and Devi Parikh. 2020. Mmf: A multimodal framework for vision and language research. https://github.com/ facebookresearch/mmf.

- Amanpreet Singh, Vivek Natarajan, Yu Jiang, Xinlei Chen, Meet Shah, Marcus Rohrbach, Dhruv Batra, and Devi Parikh. 2018. Pythia-a platform for vision & language research. In *SysML Workshop, NeurIPS*, volume 2018.
- Amanpreet Singh, Vivek Natarajan, Meet Shah, Yu Jiang, Xinlei Chen, Dhruv Batra, Devi Parikh, and Marcus Rohrbach. 2019. Towards vqa models that can read. In *Proceedings of the IEEE Conference on Computer Vision and Pattern Recognition*, pages 8317–8326.
- Weijie Su, Xizhou Zhu, Yue Cao, Bin Li, Lewei Lu, Furu Wei, and Jifeng Dai. 2019. VL-BERT: Pretraining of generic visual-linguistic representations. arXiv preprint arXiv:1908.08530.
- Briony Swire-Thompson and David Lazer. 2019. Public health and online misinformation: challenges and recommendations. *Annual Review of Public Health*, 41:433–451.
- Hao Tan and Mohit Bansal. 2019. Lxmert: Learning cross-modality encoder representations from transformers. *arXiv preprint arXiv:1908.07490*.
- Reuben Tan, Bryan A Plummer, and Kate Saenko. 2020. Detecting cross-modal inconsistency to defend against neural fake news. *arXiv preprint arXiv:2009.07698*.
- James Thorne, Andreas Vlachos, Christos Christodoulopoulos, and Arpit Mittal. 2018. Fever: a large-scale dataset for fact extraction and verification. *arXiv preprint arXiv:1803.05355*.
- Riza Velioglu and Jewgeni Rose. 2020. Detecting hate speech in memes using multimodal deep learning approaches: Prize-winning solution to hateful memes challenge. *arXiv preprint arXiv:2012.12975*.
- Yaqing Wang, Fenglong Ma, Zhiwei Jin, Ye Yuan, Guangxu Xun, Kishlay Jha, Lu Su, and Jing Gao. 2018. Eann: Event adversarial neural networks for multi-modal fake news detection. In Proceedings of the 24th acm sigkdd international conference on knowledge discovery & data mining, pages 849– 857.
- Liang Wu, Fred Morstatter, Kathleen M Carley, and Huan Liu. 2019. Misinformation in social media: definition, manipulation, and detection. ACM SIGKDD Explorations Newsletter, 21(2):80–90.
- Saining Xie, Ross Girshick, Piotr Dollár, Zhuowen Tu, and Kaiming He. 2017. Aggregated residual transformations for deep neural networks. In Proceedings of the IEEE conference on computer vision and pattern recognition, pages 1492–1500.
- Yiheng Xu, Minghao Li, Lei Cui, Shaohan Huang, Furu Wei, and Ming Zhou. 2020. Layoutlm: Pretraining of text and layout for document image understanding. In *Proceedings of the 26th ACM SIGKDD International Conference on Knowledge Discovery & Data Mining*, pages 1192–1200.

- Savvas Zannettou, Tristan Caulfield, Jeremy Blackburn, Emiliano De Cristofaro, Michael Sirivianos, Gianluca Stringhini, and Guillermo Suarez-Tangil. 2018. On the origins of memes by means of fringe web communities. In *Proceedings of the Internet Measurement Conference 2018*, pages 188–202.
- Rowan Zellers, Yonatan Bisk, Ali Farhadi, and Yejin Choi. 2019a. From recognition to cognition: Visual commonsense reasoning. In *Proceedings of the IEEE/CVF conference on computer vision and pattern recognition*, pages 6720–6731.
- Rowan Zellers, Ari Holtzman, Hannah Rashkin, Yonatan Bisk, Ali Farhadi, Franziska Roesner, and Yejin Choi. 2019b. Defending against neural fake news. *Advances in neural information processing systems*, 32.
- Pengchuan Zhang, Xiujun Li, Xiaowei Hu, Jianwei Yang, Lei Zhang, Lijuan Wang, Yejin Choi, and Jianfeng Gao. 2021. Vinvl: Revisiting visual representations in vision-language models. In Proceedings of the IEEE/CVF Conference on Computer Vision and Pattern Recognition, pages 5579–5588.
- Jieyu Zhao, Tianlu Wang, Mark Yatskar, Ryan Cotterell, Vicente Ordonez, and Kai-Wei Chang. 2019. Gender bias in contextualized word embeddings. In *NAACL (short)*.
- Jieyu Zhao, Tianlu Wang, Mark Yatskar, Vicente Ordonez, and Kai-Wei Chang. 2017. Men also like shopping: Reducing gender bias amplification using corpus-level constraints. In *EMNLP*.
- Luowei Zhou, Hamid Palangi, Lei Zhang, Houdong Hu, Jason J Corso, and Jianfeng Gao. 2020. Unified vision-language pre-training for image captioning and VQA. *AAAI*.
- Mingyang Zhou, Licheng Yu, Amanpreet Singh, Mengjiao Wang, Zhou Yu, and Ning Zhang. 2022. Unsupervised vision-and-language pre-training via retrieval-based multi-granular alignment. *arXiv preprint arXiv:2203.00242*.
- Zihao Zhu, Jing Yu, Yujing Wang, Yajing Sun, Yue Hu, and Qi Wu. 2020. Mucko: multi-layer cross-modal knowledge reasoning for fact-based visual question answering. *arXiv preprint arXiv:2006.09073*.

A Hyperparameters

All the experiments are conducted on 1 GeForce GTX 1080Ti. We set the peak learning rate to 1e-5 and warmup steps to 20 steps. The batch size of ViLBERT COCO and ViLERT HM is set to 16, while that of all the other models is set to 32. We also assign a weight loss of 0.3 to the negative label and 1 to the positive label. They are based on Velioglu and Rose (2020) with adjustments according to the environment and the characteristics of this dataset.



Figure 5: First question in the annotation process.

B Details of Dataset Construction

We conducted two rounds of collection. The first collection was in August 2021, followed by a second one subsequently in January 2022 with adjustments on the keywords as shown in Table 5. The retrieval was conducted in the same sets of subreddits: meme, memes, dankmemes, Memes_Of_The_Dank, MemeEconomy, okbuddyretard, MemesIRL, TheRightCant-Meme, ConservativeMemes, ShitLiberalsSay, ConspiracyMemes, forwardsfromgrandma, libertarianmeme, AdviceAnimals, EnoughLibertarianSpam, MockTheAltRight, ComedyCemetery, terriblefacebookmemes, PoliticalCompassMemes, ENLIGHT-ENEDCENTRISM, ABoringDystopia, and COM-PLETEANARCHY. The first collection included another topic: Afghanistan, but the topic was subsequently dropped due to the potential bias embodied in the data collected. The supervised data were only sampled from the data from the first collection.

Annotation was conducted in two stages. The first stage was a pilot study on 1,000 examples across all topics in October 2021 to test the annotation process. Then, the annotation process was modified to the current process illustrated in Figure 2, and the second annotation of 2,000 examples on Pandemic examples followed in March 2022.

Time	Keywords			
August 2021	vaccine, vaccination, pfizer, moderna, johnson, AstraZeneca, covid, cdc, fauci, social distancing, wuhan, fda, nih, tedros, quarantine, pandemic, bat, sars, world health organization, vegan, vegetarian, peta, animal rights, animal products, blm, black lives matter, antifa, wfh, work from home, afghan, afghanistan, taliban, kabul			
January 2022	vaccine, vaccination, pfizer, moderna, johnson, AstraZeneca, covid, cdc, fauci, social distancing, wuhan, fda, nih, tedros, quarantine, pandemic, bat, sars, world health organization, vegan, vegetarian, peta, animal rights, animal products, blm, black lives matter, antifa, wfh, work from home, delta, omicron, variant, booster, shot, dose, mask, anti-vaxxer			

Table 5: Keywords used in the two rounds of image retrieval from Reddit.

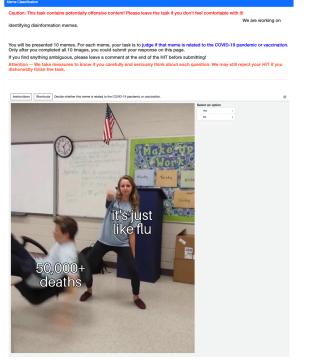


Figure 6: Second question in the annotation process.

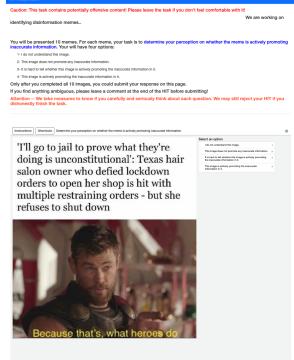


Figure 7: Third question in the annotation process.

As the distribution of labels under the same topic was similar in the two collections (24.90% positive for the first collection, and 21.55% positive for the second), we merged the two datasets in our collection by selecting the images from the first stage with an approach that imitates the final annotation process. The heading and an example of an image in each assignment that MTurk workers saw in the current annotation process are shown in Figures 5, 6, and 7. To ensure the fairness of payment, one of the authors tested the average time used for each assignment and determined the reward based on a standard of 12 dollars per hour.