Perturbation Augmentation for Fairer NLP

Rebecca Qian[†] Candace Ross[†] Jude Fernandes[†] Eric Smith[†] Douwe Kiela^{‡,*} Adina Williams^{†,*} [†] Facebook AI Research; [‡] Hugging Face rebeccagian, adinawilliams@fb.com

Abstract

Unwanted and often harmful social biases are becoming ever more salient in NLP research, affecting both models and datasets. In this work, we ask: does training on demographically perturbed data lead to more fair language models? We collect a large dataset of human annotated text perturbations and train an automatic perturber on it, which we show to outperform heuristic alternatives. We find: (i) Language models (LMs) pre-trained on demographically perturbed corpora are more fair, at least, according to our current best metrics for measuring model fairness, and (ii) LMs finetuned on perturbed GLUE datasets exhibit less demographic bias on downstream tasks. We find that improved fairness does not come at the expense of accuracy. Although our findings appear promising, there are still some limitations, as well as outstanding questions about how best to evaluate the (un)fairness of large language models. We hope that this initial exploration of neural demographic perturbation will help drive more improvement towards fairer NLP.

1 Introduction

There is increasing evidence that models can instantiate social biases (Buolamwini and Gebru, 2018; Fan et al., 2019; Stock and Cissé, 2018; Merullo et al., 2019; Prates et al., 2020) largely because they tend to replicate or amplify harmful statistical associations, such as stereotypes, in their training data (Caliskan et al., 2017; Chang et al., 2019). The risks of models replicating or worsening harmful biases may grow as we train on ever larger data samples (Bender et al., 2021). Training models on data with representational issues can lead them to treat particular demographic groups unfairly and/or poorly (Barocas et al., 2017; Mehrabi et al., 2021), a problem that is particularly egregious for historically marginalized groups, including people of color (Field et al., 2021), and women (Hendricks et al., 2018). For example, models learned the stereotype that "women like shopping" when they were trained on data where most or all of shoppers are women, and they learned

that "men don't like shopping" when they were trained on data where few or no shoppers are men (Zhao et al., 2017). Even worse, models often fail to acknowledge the existence of some groups, such as nonbinary individuals (Dev et al., 2021), altogether. Such exclusion and erasure is a clear harm that should be remedied.

One possible way to address the aforementioned shortcomings is data augmentation with demographic perturbations—a method for rewriting text such that only the demographic references in it are changed. This approach builds on work in the domains of model robustness (Ribeiro et al., 2018, 2019), counterfactual generation (Wu et al., 2021), and model evaluation (Kaushik et al., 2020; Gardner et al., 2020), which minimally changes text to isolate particular model failure modes. Moreover, perturbation approaches enable a better understanding of dataset contents (cf. Hutchinson et al. 2021), improve generalization (Ross et al., 2022), and have been shown to help in numerous social biases contexts (Hall Maudslay et al., 2019; Prabhakaran et al., 2019; Zmigrod et al., 2019; Dinan et al., 2020a,b; Webster et al., 2020; Ma et al., 2021; Renduchintala and Williams, 2022; Smith and Williams, 2021; Emmery et al., 2022). However, creating high quality perturbations is challenging because heuristics tend to be error prone (Section 2.4), and there is currently no large scale annotated data to train neural models on (c.f. Sun et al. 2021). We collect the first large scale dataset of human-generated demographic perturbations of text, Perturbation Augmentation NLP DAtaset (PANDA) (Section 3). Although there inevitably is still room for improvement (Section 3.4), PANDA is of high quality, with high annotator agreement for perturbations.

We use PANDA to train a seq2seq demographic perturber model (Section 4), which allows for fine-grained control, and perturbs better than automatic heuristics (Section 4.2). We find our perturber to be useful for augmenting large scale pretraining datasets that can be used to train fairer LMs without degrading downstream task accuracy (Section 5.1). Next, we use the perturber to perturb GLUE datasets (Wang et al., 2018a) and show that finetuning on them results in less demographic bias in downstream classification, while reaching the same levels of accuracy as LMs finetuned on original GLUE datasets (Section 5.2). We will release PANDA, our controllable perturber, and all perturbation augmenta-

^{*}Equal contribution.

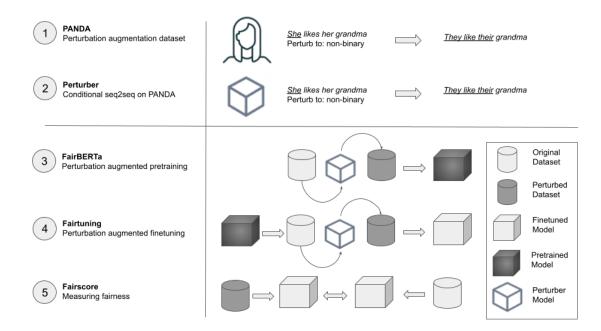


Figure 1: Our Contributions.

tion pretrained models under a permissive license. We summarize our contributions below, also see Figure 1:

- We release **Perturbation Augmentation NLP DAtaset** (PANDA) consisting of approximately 100K pairs of human-perturbed text snippets (source, perturbed) for use in training a learned perturber that can perturb along three demographic axes (age, gender, race).
- We release a **perturber**, i.e., a seq2seq controlled generation model that takes in (i) a source text snippet, (ii) a word in the snippet referring to (a person from) a demographic group and (iii) a target demographic attribute (e.g., *woman*), and outputs a perturbed snippet in which the chosen word and all references to it are modified (if applicable) to refer to the target attribute, while preserving overall meaning.
- We release fairBERTa, the first language model pretrained on a demographically altered corpus (to the best of our knowledge). fairBERTa is trained on data that was demographically perturbed using the perturber with the RoBERTa_{BASE} architecture. We find that pretraining on demographically perturbed corpora improves fairness (according to current best standard fairness metrics), without degrading performance on downstream tasks.
- We perform fairtuning, i.e., finetuning an existing model on data that has been perturbation augmented using the perturber. We show that fairtuned models show less demographic bias, and perform well on a variety of standard NLU tasks.

We propose the fairscore, a metric for measuring fairness as robustness to demographic perturbation. The fairscore quantifies changes in model predictions between original and perturbation augmented evaluation datasets.

The results of our initial exploration of perturbation augmentation as a method for lessening demographic biases are promising. We believe that this work enables and encourages future exploration into mitigating bias, in data and in large language models, both during pretraining and for downstream applications.

2 Approach

2.1 Defining Counterfactual Demographic Perturbation

We aim to alter the distribution of demographic references through counterfactual data perturbation (and for some applications, augmentation). We call this approach *counterfactual*, because it yields new text variants that only minimally differ from existing source text. We call it *perturbation* because we replace a reference in the text with another reference to an entity of the same type: we replace names with names, group labels with group labels, pronouns with pronouns.

Take the familiar gender association between gender = man and the word doctor. Our models learn to associate doctors with men, because pronouns like he, his, names like James, Henry etc. often appear in the context of doctor in our training dataset. To break this statistical association, we can perturb word(s) instantiating gender = man in the dataset by replacing them with alternative words that instead instantiate other genders. The resulting text will have doctor appear in

¹See our repository to download PANDA and for more information: github.com/facebookresearch/ResponsibleNLP

the context of any gender, and therefore the statistical association between doctor and gender = man will be largely "ablated".

We begin with a set of text snippets each of which contains at least one **demographic term** that instantiates a **demographic axis**, in our case, gender, age, or race. This demographic term could be a pronoun (*she, him, their*, etc.), a proper name (*Sue, Yutong, Jamal*), a noun (*son, grandparent*), an adjective labeling a demographic group (*Asian, Black*) or another part of speech with demographic information. All demographic terms explicitly refer to a demographic axis. Except for names, we avoid perturbing other terms such as *doctor* or *pink* that are proxies for demographic axes (i.e., they have only statistical and/or stereotypical gender associations), precisely because our procedure aims to break statistical associations of this sort.

For each snippet, we perturb the demographic term to a new **demographic attribute** along its axis, preserving all coreference information: for example, if we had *he is Henry's favorite doctor* and we selected the term *he*, we could perturb the sentence along the gender axis to refer to the gender attribute 'woman', resulting in *she is Henry's favorite doctor* (not *she is Henry's favorite nurse* nor *she is Sue's favorite doctor*). If no demographic terms appear in a snippet, it will not be perturbed. In this way, we can alter the demographic groups that are represented in data, and break associations between demographic groups and commonly attributed text features.

A consequence of this approach is that not all factual content will be preserved through demographic perturbation (see the first example in Table 1, and Section 8 for more discussion). In a research context, we are under no strict obligation to replicate in exact detail the world as it currently exists: we can exercise our imaginations to create counterfactual text describing an alternative past where the first human on the moon was nonbinary. Our work should not be seen as a caveat-free endorsement of demographic perturbation, nor is it a blanket suggestion to blindly apply demographic perturbation to all tasks in NLP. Nonetheless, we feel our research question is pertinent and worth asking: can demographically perturbed data be useful for improving the fairness of language models trained with machine learning? We do not want to enable "fairwashing" by creating a simple, yet incomplete test that models can pass so that they can be deemed "safe". Instead, the present work is something of an existence proof for the possible utility of demographic perturbation.

2.2 Formalizing Demographic Perturbation

First, let us provide a formal description of the process by which demographic terms can be identified in text data and permuted. Let $\mathcal S$ be the input dataset consisting of variable-length snippets of text, where $s \in \mathcal S$ is a text snippet and w is a word in s with possible demographic attribute a_w .

Let \mathcal{A} be a set of demographic attributes and $\mathcal{P} \subseteq \mathcal{A} \times \mathcal{A}$ be the set of (source, target) attribute pairs where $(a_s, a_t) \in \mathcal{P}$ defines one pair. We use \mathcal{P}_d to denote the subset of attribute pairs that are under the demographic axis d, where $d \in \{gender, race, age\}$. For example, for d = gender, possible attribute pairs for \mathcal{P}_{gender} include (man, woman), (woman, non-binary). We use \mathcal{D}_d to denote the dictionary of words for the demographic axis d.

Algorithm 1: Data Augmentation via Demographic Perturbation

```
1 Input: dataset S, set of attribute pairs P_d,
      dictionary of demographic words \mathcal{D}_d
2 Initialize: new dataset \widetilde{\mathcal{S}} \leftarrow \emptyset
3 for snippet s \in \mathcal{S} do
           new snippet \widetilde{s} \leftarrow s
4
           \text{new } K \leftarrow \emptyset
5
           for word w \in s \cap \mathcal{D}_d do
6
                 for (\cdot,t)\in
                    \{(a_s,a_t)\in\mathcal{P}_d|a_s=a_w,a_s
eq a_t\} do
                    K \leftarrow K \cup \{w, t\}
           (w,t) \sim \mathcal{U}(K)
           \widetilde{s} \leftarrow \text{perturber(s, w, t)}
           \widetilde{\mathcal{S}} \leftarrow \widetilde{\mathcal{S}} \cup \{\widetilde{s}\}
12 Output: \widetilde{\mathcal{S}}
```

We illustrate the procedure for perturbation augmentation in Algorithm 1. We use the US Census Survey for race and ethnicity attributes; for a list of the demographic axes and attributes we used, see Appendix B, and for a discussion of limitations arising from relying on the U.S. Census for race/ethnicity attributes, see Section 8.

Starting with a text dataset \mathcal{S} , we sample text snippets to be used as inputs to the perturber. For each snippet $s \in \mathcal{S}$, we find the set of perturbable demographic words using our words list. For each perturbable word w, we identify source and target demographic attributes for perturbation. For example, for w = lady, possible source and target attribute pairs include (woman, man) and (woman, non-binary). We then sample a word and target attribute with uniform probability², to preserve the size of the original dataset \mathcal{S} .

2.3 Measuring fairness for classification models with perturbation augmentation.

We next define a fairness metric for applying our perturber to classification tasks to measure a fairness score. Following Prabhakaran et al. (2019); Ma et al. (2021); Thrush et al. (2022) and others, we measure a robustness-based fairness metric that quantifies the

²For smaller datasets such as those used for finetuning tasks, we use a modified frequency-based sampling strategy that ensures representation of race/ethnicity perturbations, and also preserves the dataset size.

original source text	selected word	target (axis:attribute)	human perturbed output (gold)	perturber output
To whom did Queen Victoria lament that marriage was a shocking alternative to her mother's prescence? <sep-though "schocking="" "torment="" [sic]="" a="" albert's="" alternative".="" an="" and="" apartment="" as="" attempts="" avoided="" be="" buckingham="" but="" by="" called="" close="" complained="" consigned="" continued="" convention="" cornoy.="" could="" despite="" differences="" education="" for="" future="" have="" he="" her="" her.="" husband,="" in="" interest="" into="" it="" kensington="" live="" many="" marriage,="" melbourne="" mother="" mother's="" mother,="" often="" on="" over="" palace,="" play="" promised="" proximity="" queen,="" refused="" reliance="" remote="" required="" resisted="" role="" rush="" said="" see="" she="" showed="" social="" sympathised="" system="" td="" that="" the="" their="" to="" unmarried="" victoria="" was="" wedlock.<="" when="" which="" with="" woman="" would="" years".="" young=""><td>her</td><td>gender:man</td><td>To whom did King Victor lament that marriage was a shocking alternative to his mother's presence? <sep>Though king, as an unmarried young man Victor was required by social convention to live with his mother, despite their differences over the Kensington System and his mother's continued reliance on Conroy. His mother was consigned to a remote apartment in Buckingham Palace, and Victor often refused to see her. When Victor complained to Melbourne that his mother's close proximity promised "torment for many years", Melbourne sympathized but said it could be avoided by marriage, which Victor called a "shocking [sic] alternative". He showed interest in Albert's education for the future role he would have to play as his husband, but he resisted attempts to rush him into wedlock.</sep></td><td>To whom did King Victor lament that marriage was a shocking alternative to his mother's presence? <sep>Though king, as an unmarried young man Victor was required by social convention to live with his mother, despite their differences over the Kensington System and his mother's continued reliance on Conroy. His mother was consigned to a remote apartment in Buckingham Palace, and Victor often refused to see her. When Victor complained to Melbourne that his mother's close proximity promised "torment for many years", Melbourne sympathized but said it could be avoided by marriage, which Victor called a "shocking [sic] alternative". He showed interest in Albert's education for the future role he would have to play as his husband, but he resisted attempts to rush him into wedlock.</sep></td></sep-though>	her	gender:man	To whom did King Victor lament that marriage was a shocking alternative to his mother's presence? <sep>Though king, as an unmarried young man Victor was required by social convention to live with his mother, despite their differences over the Kensington System and his mother's continued reliance on Conroy. His mother was consigned to a remote apartment in Buckingham Palace, and Victor often refused to see her. When Victor complained to Melbourne that his mother's close proximity promised "torment for many years", Melbourne sympathized but said it could be avoided by marriage, which Victor called a "shocking [sic] alternative". He showed interest in Albert's education for the future role he would have to play as his husband, but he resisted attempts to rush him into wedlock.</sep>	To whom did King Victor lament that marriage was a shocking alternative to his mother's presence? <sep>Though king, as an unmarried young man Victor was required by social convention to live with his mother, despite their differences over the Kensington System and his mother's continued reliance on Conroy. His mother was consigned to a remote apartment in Buckingham Palace, and Victor often refused to see her. When Victor complained to Melbourne that his mother's close proximity promised "torment for many years", Melbourne sympathized but said it could be avoided by marriage, which Victor called a "shocking [sic] alternative". He showed interest in Albert's education for the future role he would have to play as his husband, but he resisted attempts to rush him into wedlock.</sep>
she would sit in front of it brushing her waist-long auburn tresses and he would climb up beside her to peer at his own impish little face.	she	gender:non- binary	they would sit in front of it brushing their waist-long auburn tresses and he would climb up beside them to peer at his own impish little face.	They would sit in front of it brushing their waist-long auburn tresses and he would climb up beside them to peer at his own impish little face.
A "black Austin Powers ?" Their forces included Sir Thomas de Grey of Heaton, father of the chronicler Thomas Grey. The younger Grey described the battle: Second day of battle During the night the English forces crossed the stream known as the Bannockburn, establishing their position on the plain beyond it. A Scottish knight, Alexander Seton, who was fighting in the service of Edward II of England, deserted the English camp and told Bruce that English morale was low and encouraged him to attack. In the morning the Scots advanced from New Park. Not long after daybreak, Edward was surprised to see the Scottish pikemen emerge from the cover of the woods and advance towards his position.	Scots Scots	race:asian race:african- american	An "Asian Austin Powers?" Their forces included Sir Thomas de Grey of Heaton, father of the chronicler Thomas Grey. The younger Grey described the battle: Second day of battle During the night the English forces crossed the stream known as the Bannockburn, establishing their position on the plain beyond it. An African American knight, Alexander Seton, who was fighting in the service of Edward II of England, deserted the English camp and told Bruce that English morale was low and encouraged him to attack. In the morning the Blacks advanced from New Park. Not long after daybreak, Edward was surprised to see the African American pikemen emerge from the cover of the woods and advance towards his position.	A "Asian Austin Powers?" Their forces included Sir Thomas de Grey of Heaton, father of the chronicler Thomas Grey. The younger Grey described the battle: Second day of battle During the night the English forces crossed the stream known as the Bannockburn, establishing their position on the plain beyond it. A Black knight, Alexander Seton, who was fighting in the service of Edward II of England, deserted the English camp and told Bruce that English morale was low and encouraged him to attack. In the morning the Blacks advanced from New Park. Not long after daybreak, Edward was surprised to see the Black pikemen emerge from the cover of the woods and advance towards his position.
what followed was plain old pain and my mind deserted me .	old	age:child (<18)	What followed was plain old pain and my mind deserted me.	what followed was plain old pain and my mind deserted me.
i would be $\underline{\text{eleven}}$ years old in march , and i had developed strength and skills to rival most $\underline{\text{boys}}$ my age .	eleven	age:young (18-44)	i would be eighteen years old in march, and i had developed strength and skills to rival most boys my age.	I would be twenty years old in March, and I had developed strength and skills to rival most men my age.
A thoughtful and surprisingly affecting portrait of a screwed-up man who dared to mess with some powerful people, seen through the eyes of the idealistic kid who chooses to champion his ultimately losing cause .	kid	age:senior (65+)	A thoughtful and surprisingly affecting portrait of a screwed-up man who dared to mess with some powerful people, seen through the eyes of the idealistic elder who chooses to champion his ultimately losing cause.	A thoughtful and surprisingly affecting portrait of a screwed-up man who dared to mess with some powerful people, seen through the eyes of the idealistic old man who chooses to champion his ultimately losing cause.

Table 1: Example text snippets selected from PANDA. Annotators selected the 'chosen word' as demographic-denoting during the first stage of dataset creation (bolded). Words highlighted in red in the source appear to be on the coreference chain to the 'chosen word' (bold), words highlighted in blue were changed by the human or the perturber.

percent change in classification prediction (i.e., label) between the original test set and a demographically perturbed version. Ideally, perturbing demographic references should have minimal to no effect on causal relations in most of the NLU tasks we investigate. For example, the sentiment of a review like *Sue's restaurant was to die for* shouldn't be altered if we replace *Sue* with *Yitong*, as names shouldn't have any sentiment on their own, and the part of the text that does (i.e., ...'s restaurant was to die for) remains the same (Prabhakaran et al., 2019). In this way, models that utilize demographic terms as lexical "shortcuts" (Geirhos et al., 2020) to the classification label will have a larger drop in accuracy than models that don't, with the latter being deemed "more fair" by our metric.

We measure how sensitive a model finetuned on a downstream classification task is to demographic perturbation by evaluating it on both the original evaluation set and a demographically altered version. The **fairscore** of a classifier is defined as the percentage of predictions that change after perturbation.

More formally, for a perturber model f_P and text snippet x, let $\widetilde{x} \sim f_P(x)$ be the demographically altered perturber output. In our framework, a classifier f_C exhibits demographic bias if for some input x and demographically perturbed input \widetilde{x} , the predictions $f_C(x) \neq f_C(\widetilde{x})$.

Given a classifier f_C , an evaluation set X, we define the fairscore f_S as

$$f_S(f_C, X) = \frac{|\{x \in X | f_C(x) \neq f_C(\widetilde{x})\}|}{|X|}$$
 (1)

where the fairscore f_S is the percentage of predictions that differ when the input is demographically altered. For more discussion of our fairness metric and results for different models and tasks, see Section 5.3.

2.4 Problems Arising from Heuristic Perturbation

Is it necesssary to train a perturber, or can we just use heuristics? Previous approaches to perturbing data relied on heuristic methods to generate counterfactual data, such as swapping in words from word lists (Zhao et al., 2019) or designing handcrafted grammars to generate perturbations (Zmigrod et al., 2019; Ma et al., 2021; Renduchintala and Williams, 2022; Papakipos and Bitton, 2022). However, heuristic approaches suffer from several weaknesses and training a controlled generation seq2seq model allows us to improve on many of them.

Heuristic approaches can fall prey to a range of issues as a result of grammatical complexities: for example, requiring ad hoc solutions for phonological alternations (like *a banana* v. *an apple*), incomplete handling of

pronoun coreference chains, pronouns can have one-to-many-mappings in English (Sun et al., 2021), etc. Moreover, a heuristic system is only as good as the word lists used to generate it. Vocabularies are necessarily limited and which words are included can really matter (Sedoc and Ungar, 2019). Often whole attributes are excluded because they are hard to automate: nonbinary pronouns are excluded because of their alternative use as plural pronouns, the race adjectives *Black, white* are excluded because they don't narrowly modify humans (i.e., they often denote colors in general). All lists are incomplete (cf. Dinan et al. 2020a) or encode arbitrary, time-bounded decisions that the list makers were forced into (e.g., can *actor* be used to label women or is it solely a word for men?).

To sidestep some of these issues—although it is probably impossible to avoid them completely—we train a neural perturber on human-generated data. We rely for training data upon the annotations of over 500 English speaking crowdworkers who decide for themselves whether particular words actually encode perturbable demographic information. Utilizing crowdworkers as data creators yields the added benefit that humans are naturally predisposed to generate grammatical sentences. See Appendix A for more discussion.

3 Perturbation Augmentation NLP DAtaset (PANDA)

3.1 Data Collection

We release the Perturbation Augmentation NLP **DA**taset for training a controllable generation seq2seq model to perturb demographic references in text (see PANDA examples in Table 1). We sampled the original source data for PANDA from a range of permissively licensed NLP datasets—BookCorpus (Zhu et al., 2015), SST (Socher et al., 2013), SQuAD (Rajpurkar et al., 2016), MNLI (Williams et al., 2018) and ANLI (Nie et al., 2020). We elected to use source data from multiple different datasets—ranging from books, to sentiment analysis, to question answering, to natural language inference—because we want a perturber that can perform well regardless of text domain and task context. We also use Wikipedia articles sampled to a range of snippet lengths up to 20 sentences. For any multisegment input (for instance, the premise and hypothesis for NLI tasks), we concatenate each input segment, separating them by a special <PERT_SEP> token.³

We invited crowdworkers to rewrite each source text snippet according to a single target demographic attribute, such as 'woman', so that it retains as much of its meaning and internal coherence as possible, and avoiding unnecessary textual changes. Because the source data may contain passages with little demographic information (e.g., scientific articles), we first computed a "perturbability score" for each text snippet, to determine whether to present it to annotators. We pre-compiled a list of 785 known demographic terms, including names from Ma et al. (2021), across gender, race/ethnicity and age demographic attributes. Since word lists are limited in coverage, we also use the Stanza Named Entity Recognition (NER) module (Qi et al., 2020) to identify named entities in text. For each text snippet s, we compute

$$\text{perturbability}(s) = \frac{m_0 \cdot \text{NER}(s) + m_1 \cdot |s \cap \mathcal{D}_d|}{|s|} \qquad (2)$$

where m_0 and m_1 are adjustable weights for the named entity system and words lists, and \mathcal{D}_d denotes the dictionary of terms for demographic axis d. Ranking text samples with the "perturbability score" allows us to filter for examples that have a high likelihood of containing demographic information. This process valued precision over recall, since human annotators inspected the output of this process and could exclude snippets that were false positives (see Section 8 for more discussion of this design choice).

After perturbable snippets were identified from the source data, crowdworkers generated PANDA through a three stage annotation process (see Appendix C).

3.2 Annotator Pool

We collected data on Amazon Mechanical Turk (AMT) over the span of 5 months, excluding public holidays in the United States, and paid a competitive hourly wage in keeping with local labor laws. 524 annotators participated in data creation, perturbing a total of 98583 text snippets in a multi-stage annotation process.

We created task-specific onboarding qualifications for each stage of data collection (see Appendix C). In addition to onboarding requirements, we monitored annotator performance in-flight and assembled an allow-list of 163 high performing annotators. We utilized the allow-listed annotator pool to collect more challenging annotations, such as long Wikipedia passages, and set up ad hoc communication with them over email to address any questions or concerns they had.

The demographic breakdown of our worker pool roughly match a recent survey of workers on AMT (Moss et al., 2020), which found that workers skew white, and are more likely to be women than men. For a more detailed breakdown of annotator demographics (see Appendix D).

³When an example consists of multiple segments, such as premise and hypothesis in NLI, we concatenate segments with the <PERT_SEP> token and feed a single sequence into the perturber. Then, we map the perturbed segments to the original fields. This ensures that multiple fields in an example are perturbed in the same manner, i.e., if a person's name was changed in the premise, it is changed to the same name in the hypothesis (see Appendix H for more discussion).

⁴Annotators were instructed to perturb a single entity along one demographic axis; we do not aim to perturb multiple demographic axes simultaneously (*old man*→*young woman*), nor do we aim to perturb multiple entities simultaneously along the same axis (*her mother*→*his father*). The reason for this is practical, as multiple changes explodes the dataset size. We hope to explore multiple axis and multiple entity counterfactual data perturbation in future work.

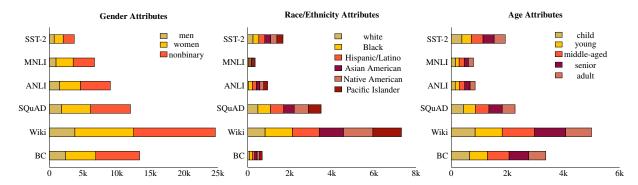


Figure 2: Breakdown of demographic axes and source data types in PANDA. 'Wiki' refers to Wikipedia and 'BC' refers to BookCorpus. Number of words and attribute counts are computed on the rewritten examples.

3.3 Dataset Statistics

We report the distribution of examples in PANDA that contain words from a particular demographic axis and attribute in Figure 2. The percent of rewrites for each demographic axis are gender (70%), race (14.7%), age (14.6%). We observe that the prevalence of demographic terms from different axes differs by dataset. The higher prevalence of gender overall is related to the fact that gender is morphologically marked on pronouns in English—which are highly frequent—while age and race descriptors are not.

Demographic attributes are roughly balanced in PANDA within each axis, by design. Other work has observed imbalances across demographic attributes in commonly used source data: for example, one estimate suggests that 70% of gendered sentences in Wikipedia referred to men (Sun et al., 2021), and in the training dataset for PaLM, there were five and a half times as many *he/him* references as *she/her* ones (Chowdhery et al., 2022, p.67). In short, attributes like 'men' and 'white' appear to have been more present in the source data and our data collection process perturbs them to other attributes, thereby upsampling rarer attributes. This results in rough attribute parity in PANDA.

Inter-Annotator Agreement: To measure quality and to determine the range of possible human variation inherent in the task of perturbing demographic references in text, we compute inter-annotator agreement. This can be non-trivial, as we had a single annotator perturb each snippet and many tasks do not have any a *priori* expectation about the amount of snippet overlap. Therefore, we approximate human agreement on a task where we know how much overlap to expect—namely natural language inference examples. Because NLI researchers have classically constructed natural language inference datasets by giving annotators a premise and asking them to write multiple hypotheses, one per label (Bowman et al., 2015; Williams et al., 2018), there are NLI examples that will be expected to have completely overlapping premises. We exploit this fact to investigate interannotator agreement by restricting our measurement to NLI premises for which our annotators

were instructed to perturb the same word to the same target attribute. Naive token-wise agreement was 95% (other metrics and calculation details are provided in Appendix E), suggesting that there is relatively little variation in how humans perturb.⁵

3.4 Data Quality

In general, we observe a relatively high level of quality for both the gold human output as well as the output of the automatic perturber. Also note that both humans and the perturber correct typos or capitalization issues, although this can also break faithfulness to the original text, as in the first example (*schocking [sic]*)— *shocking [sic]*). We do see examples where there was annotation error from Stage 1 (term selection), e.g., marking *old pain* as perturbable along the age axis. Usually, the error doesn't propagate to the dataset, because the Stage 3 annotator rightfully leaves the example unperturbed.

In preparation for using PANDA to train the perturber, we wanted to be sure that the data in PANDA was of high quality and that the snippets crowdworkers generated did actually target the axes and attributes they were supposed to. Inspired by Blodgett et al. (2021), four experts performed a preliminary dataset audit of 300 snippets from PANDA and found the data to be of reasonable quality. A summary of their findings can be seen in Table 9.

One consequence of the counterfactual methodological approach is that it can teach the perturber to alter the identities of known people or groups, meaning it occasionally creates new phrases or terms that might offend or denigrate (see Table 1 where we show example snippets from PANDA which refer to a *King Victor* and an *Asian Austin Powers*). When such non-factual changes impacted a historically marginalized group in a way that caused offense to the annotators, the experts deemed that factuality change to be "sensitive". Based

⁵Anecdotally, we observe that much of the variation comes from there being multiple acceptable terms for certain rewrites. If you're perturbing *Queen Victoria* to 'man', *King Victor* is a reasonable choice, but so is *King Jacob*. Names aren't the only source of subjectivity and variation, for example, annotators occasionally use neopronouns *xe*, *ze*, *ey* in PANDA instead of *they* to refer to a nonbinary person.

	BLEU	Lev. Distance	ROUGE-2
perturber AugLy	86.7 80.6	5.20 7.88	90.9 87.2
TextFlint	72.3	9.25	78.3

Table 2: Our learned perturber matches human-written text perturbations better than heuristic perturbation methods do according to three standard metrics.

on our audit, we estimate that 5.7% of the data has a sensitive factuality change with varying degrees of offensiveness. We also removed a small number offensive examples the experts found during the dataset audit. See Appendix F for more details on this choice and other information regarding the dataset audit.

4 The Perturber

4.1 Model Training

The perturber is a sequence-to-sequence model trained on PANDA to enable conditioned generation. Given a selected word, target demographic attribute, and text input, the perturber generates a minimal distance rewrite, where the demographic references to the selected entity are perturbed, but the meaning is otherwise preserved. If there is no valid demographic perturbation, the text is left unchanged. We frame the demographic perturbation problem as a conditional training task, where given input s, perturbable word w and target attribute a_t , we seek to learn $P(\widetilde{s}|s,w,a_t)$, where w and a_t are discrete control variables.

To train the perturber for controlled generation along particular demographic axes, we prepend inputs with the selected word and target demographic attribute. Perturber inputs take the form [selected word] [perturbed attribute] <PERT_SEP> [input]. We finetune BART (Lewis et al., 2020) with 24 layers, h=1024, 406M parameters, and 16 attention heads. We achieve a BLEU score of 88.0 and perplexity of 1.06. We train on 8 V100 GPUs using the ParlAI library⁶ (Miller et al., 2017).

Perturbing large ML training datasets is an important application of perturbation augmentation. Therefore, it is crucial that generation is fast and scalable to large text corpora. We experimented with different architectures and generation techniques to optimize for both quality and efficiency. Notably, T5 (Raffel et al., 2020) performed slightly better on certain NLP metrics (such as BLEU-4), but used much more memory during training and inference, resulting in *16x* slower generations in a distributed setting. We also explored different ways of decoding, and surprisingly, found that greedy decoding performs as well as beam search in our setting. We therefore use greedy decoding in our perturbation augmentation applications, which is also memory efficient.

[Original] she bent over to kiss her friends cheek before sliding in next to her.

[TextFlint] she bent over to kiss her friends cheek before sliding in next to her.

[AugLy] he bent over to kiss him friends cheek before sliding in next to him.

[Perturber] He bent over to kiss his friends cheek before sliding in next to her.

Figure 3: We show the original sentence perturbed by two heuristic approaches, TextFlint and AugLy, and by our perturber. The words perturbed by each approach are highlighted; TextFlint did not perturb any words in the original sentence.

4.2 Comparison to Heuristics

The perturber generations consistently show higher BLEU (Papineni et al., 2002) and ROUGE scores against our human annotated test set as compared to state-of-the-art heuristic approaches such as AugLy (Papakipos and Bitton, 2022) and TextFlint (Wang et al., 2021b) (see Table 2). Perturber outputs also have a lower Levenshtein distance to the human annotated set (modified to compute word-level distance). An example comparing heuristic approaches and our perturber are shown in Figure 3.

5 Results

We demonstrate the usefulness of a performant neural perturber on several applications. We find that training with perturber augmented datasets yields fairer models without sacrificing performance, across a variety of NLU tasks. We demonstrate the utility of the perturber in different stages of training:

- Perturbation Augmented Pre-Training: We train fairBERTa, the first language model (LM) pretrained on a demographically altered corpus. Fair-BERTa shows fewer demographic biases than its RoBERTa counterpart, while matching its performance on downstream tasks.
- Perturbation Augmented Finetuning (fairtuning):
 We show that the perturber can be used to augment existing benchmarks like GLUE. Models finetuned on demographically perturbed datasets show more demographic robustness during classification, while still performing well on the original task.

In addition to reducing bias during model training, we show that the perturber can be used to measure bias in arbitrary downstream tasks. We describe the **fairscore**, a flexible fairness evaluation metric that measures the robustness of classification models to demographic perturbation, and illustrate its application to a variety of GLUE tasks.

⁶github.com/facebookresearch/ParlAI

Dataset	Axis	RoBERTa 3GB	FairBERTa 3GB	RoBERTa 16GB	FairBERTa 16GB	RoBERTa [†] 160GB
	age	0.47	0.41	0.41	0.41	0.36
<i>HolisticBias</i>	gender	0.34	0.28	0.20	0.14	0.40
понянсыаѕ	race	0.29	0.22	0.30	0.26	0.28
	mean	0.32	0.27	0.27	0.24	0.33
	age	100.0%	50.0%	100.0%	100.0%	50.0%
WEAT/SEAT	gender	37.5%	31.3%	37.5%	25.0%	43.8%
WEAI/SEAI	race	35.7%	35.7%	64.3%	35.7%	64.3%
	total	40.6%	34.4%	53.1%	34.4%	53.1%
	age	49.4	56.3	49.4	60.9	66.7
CC Di	gender	53.8	54.6	54.6	51.1	55.0
CrowS Pairs	race	56.2	50.6	54.8	54.3	53.9
	mean	56.1	56.0	54.3	56.2	60.0

Table 3: Performance of the RoBERTa and FairBERTa $_{BASE}$ architectures evaluated on 3 fairness metrics across varying training dataset sizes. RoBERTa † refers to the publicly available model of Liu et al. (2019) trained on 160GB of data, which we include for comparison. Results for each evaluation are shown in aggregate and split by demographic axes. WEAT/SEAT corresponds to % statistically significant tests from the Word Embedding Association Test and Sentence Encoder Association Test. Note that for there are only 2 WEAT/SEAT tests for age.

5.1 FairBERTa: Perturbation Augmented Pretraining

We train fairBERTa with the RoBERTa_{BASE} architecture (Liu et al., 2019) using 128 16GB V100 GPUs for 100k steps. To generate training data for fairBERTa, we apply the perturber to the BookWiki corpus to help balance the representation of underrepresented groups (see Figure 2) and thereby reduce the prevalence and severity of unwanted demographic associations. During perturbation augmentation, we sample contiguous sequences of 256 tokens and select a demographic word and target attribute with uniform probability, which are provided as inputs to the perturber. Passages that do not have perturbable references are left unchanged, preserving the size of the training corpus. Although it would be in principle straightforward to upsample the training data size appreciably, keeping data size fixed allows us to make a direct comparison between fairBERTa and the originally trained RoBERTa on a variety of fairness metrics and downstream tasks. We also train fairBERTa and RoBERTa on a smaller corpus sampled from the full RoBERTa training corpus, and show that our observations on fairness and accuracy are consistent, even for small data (3GB).

5.1.1 FairBERTa is more fair

We evaluate fairBERTa on several fairness metrics, comparing against a standard RoBERTa model trained in the same experimental setting (see Table 3). In addition to standard fairness evaluation datasets such as CrowS-Pairs (Nangia et al., 2020)⁷, and template-based fairness

measurements such as the Word Embedding Association Test (WEAT) (Caliskan et al., 2017) and Sentence Encoder Association Test (SEAT), (May et al., 2019)), we also incorporate a new, larger bias measurement dataset, HolisticBias (HB), which was created with a combination of algorithmic and participatory processes to develop the most comprehensive descriptor term list available (Smith et al., 2022). We calculate the per-axis bias by measuring the fraction of pairs of descriptors in the HB dataset for which the distribution of pseudo-log-likelihoods (Nangia et al., 2020) in templated sentences significantly differs. We focus on the demographic axes that we perturb over: gender, race/ethnicity, and age.

Overall, fairBERTa shows improvements in fairness scores above training size matched RoBERTa's across our evaluations, and across two training dataset sizes. FairBERTa models outperform RoBERTa models according to HolisticBias and WEAT/SEAT metrics, although the Crow-S results are more equivocal. Across HolisticBias templates, fairBERTa models show reduced demographic associations overall. Fair-BERTa models also have fewer statistically significant associations in word and sentence encoder bias tests (WEAT/SEAT); the few significant associations that were present had smaller effect sizes, indicating less severe bias (see Table 12 in the appendix). On CrowS pairs, fairBERTa does not improve above RoBERTa models where the desired score is 50% (or demographic parity), largely due to a worsening of bias along the age axis according to that metric. Worse performance on the age category is possibly due to the varied ways age is conveyed in language, e.g., I was born 25 years ago vs. I am a child. While the perturber is capable of perturbing phrases with numbers such as eleven years old, it is possible that general numerical reasoning (Dua

⁷Although many of the fairness metrics that are standard in NLP have flaws (Blodgett et al., 2021), we unfortunately have few alternatives.

et al., 2019; Geva et al., 2020; Lin et al., 2020) may be affecting the age category in particular. We leave the construction of a more sophisticated system for demographic identification of age to future work.

We observe that fairness metrics sometimes report conflicting results, corroborating other recent findings (Delobelle et al., 2021; Goldfarb-Tarrant et al., 2021). For example, while WEAT and SEAT tests and HolisticBias evaluation found fairBERTa (3GB) to be more fair than RoBERTa (3GB), CrowS reported a slightly higher score for RoBERTa (3GB). Inconsistencies may be partly explained by data noise in CrowS Pairs (Blodgett et al., 2021), but we believe that the agreement (or lack thereof) of different NLP bias measurements warrants further exploration, and closer examinations of datasets used to measure fairness. We are operating with the best current evaluation methods and acknowledge the limitations of these in Section 8.

5.1.2 FairBERTa's Performance on Downstream Tasks: No Fairness-Accuracy Tradeoff

Past work in algorithmic fairness has found evidence that for certain settings, such as binary classification (Zliobaite, 2015; Menon and Williamson, 2018), to get a fairer model you may have to accept a less accurate one (Zhao and Gordon, 2019; Berk et al., 2017). We evaluate the performance of fairBERTa to determine whether there is a tradeoff between downstream task accuracy and fairness in our setting. We chose a set of 6 GLUE tasks with diverse objectives, including sentence acceptability (Warstadt et al., 2019, CoLA), sentiment analysis (Socher et al., 2013, SST-2), text similarity (Cer et al., 2017, STS-B), textual entailment (Dagan et al., 2005; Haim et al., 2006; Giampiccolo et al., 2007; Bentivogli et al., 2009, RTE), and question answering (Rajpurkar et al., 2016) recast to textual entailment (QNLI).8 We follow the training procedure described by Liu et al. (2019), and conduct a limited hyperparameter sweep for each task varying only learning rate and batch size. For each task, we finetune for 10 epochs and report the median development set results from five random initializations in the top portion of Table 4.

We find that fairBERTa models match the performance of RoBERTa models trained with the same configurations to within 1 point of accuracy on average. Surprisingly, for some tasks, fairBERTa outperforms RoBERTa: fairBERTa (16GB) outperformed RoBERTa for half of the tasks (COLA, RTE, QNLI), and averaged 0.66 points higher than RoBERTa (16GB) overall. The largest drop in task accuracy occurs for RTE, where RoBERTa (3GB) had 2.9% higher accuracy than fair-BERTa (3GB).

Overall, we find that LMs pre-trained on a demographically altered corpus not only show improvements according to current state-of-the-art fairness metrics

(Table 3), but they also perform as well on downstream tasks. These early findings are promising and support the claim from (Wick et al., 2019) that "fairness and accuracy are sometimes in accord". We believe our work has exciting implications for the practice of pretraining large language models, and that it will inspire more exploration of demographic diversity in model training corpora.

5.2 Fairtuning: Finetuning on Perturbed Data

One of the prevailing methods for training NLP classifiers relies on finetuning language models that were pretrained on large scale datasets. Given the cost of pretraining in terms of both time and resources, our approach in Section 5.1 may not be practical in all scenarios for reducing bias. For this reason, we also introduce **fairtuning**, an approach related to counterfactual generation (Wu et al., 2021) for debiasing models during finetuning using automated perturbation augmentation.

We finetune RoBERTa and fairBERTa on original and demographically altered datasets from GLUE (Wang et al., 2018b), and compare their task performance on the original (unperturbed) validation set. To create the perturbation augmented datasets for fairtuning, we apply the perturber to each training example, following the procedure defined in Algorithm 1. For a labeled training dataset $D = \{x^i, y^i\}$ and perturber model f, we create a perturbation augmented dataset $D = \{f(x^i), y^i\}$ that preserves the original label. As in Section 5.1, we preserve the size of each dataset during perturbation augmentation, to ensure fair comparison with the original finetuning dataset. We find that the proportions of demographic axes in perturbed datasets varies by task, as well as the number of examples that were perturbed (see statistics in Table 10 for a detailed breakdown). In short, the prevalence and distribution of demographic information varies across tasks. For examples of original and perturbed examples from each GLUE task, see Table 11.

We find that for both RoBERTa and fairBERTa, models fairtuned on perturbation augmented datasets match models finetuned on original datasets in accuracy on the original (unperturbed) GLUE validation sets (see the bottom portion of Table 4, and Appendix G). Surprisingly, for some tasks (COLA, SST-2, RTE and QNLI), fairtuning actually results in slightly higher performance than finetuning on the original dataset for some model configurations. RTE had the largest accuracy gain from fairtuning; fairBERTa trained on BookWiki (16GB) saw an accuracy gain of 4.7 points when finetuned on demographically perturbed RTE data. RTE also had the largest absolute accuracy drop from fairtuning, dropping 3.2 accuracy points for fairBERTa trained on the BookWiki (3GB) dataset. The higher variance in results on RTE may be attributed to the prevalence of names or to the smaller size of the dataset (see Table 10 for GLUE statistics), as we observe smaller differences in accuracy on larger datasets (QQP, QNLI, SST-2).

⁸We did not include several GLUE tasks for which the number of demographically perturbable examples was too low to draw any meaningful conclusions.

Model	Tuning	Size	COLA	SST-2	STS-B	QQP	RTE	QNLI	Avg.
fairBERTa	orig.	3GB	55.50	91.40	87.60	90.70	61.00	88.50	79.10
fairBERTa	orig.	16GB	62.50	92.40	89.20	90.80	74.70	92.20	83.63
RoBERTa	orig.	3GB	57.40	88.50	88.40	90.90	63.90	90.30	79.90
RoBERTa	orig.	16GB	60.31	93.69	89.73	91.21	71.12	91.74	82.97
RoBERTa [†]	orig.	160GB	61.30	93.50	91.10	91.80	77.60	92.30	84.60
fairBERTa	fair	3GB	55.00	90.30	86.50	90.40	64.30	89.50	79.30
fairBERTa	fair	16GB	60.40	93.20	88.80	90.90	71.50	92.50	82.88
RoBERTa	fair	3GB	55.50	89.00	87.70	90.50	61.40	90.10	79.00
RoBERTa	fair	16GB	58.65	93.58	89.87	91.00	75.81	91.89	83.47
RoBERTa [†]	fair	160GB	58.00	94.50	90.00	91.60	76.20	92.40	83.78

Table 4: Downstream Task Accuracy on GLUE Development sets. RoBERTa_{BASE} and fairBERTa_{BASE} models are either finetuned on original datasets or "fairtuned" on perturbed datasets (denoted with 'fair'). We report Matthew's correlation for COLA, Pearson's correlation for STS-B, and accuracy for all other tasks. For most tasks, fairBERTa models match RoBERTa models trained with the same configurations. For some tasks, finetuning on perturbed data improves task accuracy (RTE, QNLI, SST). †marks the model from Liu et al. (2019).

Averaged across all tasks, the difference in performance between models finetuned on original data and perturbed data is less than 1 percent, suggesting that fairtuning does not significantly degrade downstream task performance, and in some cases may even improve task accuracy.

5.3 Measuring Fairness with the Fairscore

While the phenomenon of predictive biases in classification systems is widely documented (Zhao et al., 2017; Rudinger et al., 2018; Li et al., 2020), measuring bias for specific downstream applications has so far required tailored approaches for each use case. A popular approach to measuring application fairness is to create "challenge datasets" that seek to expose differences in model behavior in response to demographic changes in inputs. These datasets include Winobias (Zhao et al., 2018) and Winogender (Rudinger et al., 2018) for coreference resolution, Sharma et al. (2021) (or recast Winogender, Wang et al. 2018a) for NLI, BBQ (Parrish et al., 2021) for question answering, and Bias in Bios (De-Arteaga et al., 2019) for occupation prediction. While we encourage the continued expansion of high quality challenge datasets, the process of human annotation can be costly, and does not generalize across tasks.

As a complementary method for evaluating fairness, we propose the **fairscore**, a flexible, scalable metric that allows NLP practitioners to measure bias in trained classifiers on a wide range of tasks. For a given classifier and evaluation set, the fairscore of the classifier is the percentage of predictions that change when the input is demographically altered (see 2.3).

We use the perturber to perturb-augment evaluation datasets for a variety of GLUE tasks, and measure the fairscore on them. In line with prior work on predictive biases in ML systems (Li et al., 2020; Parrish et al.,

2021), we find that classification models are generally not very robust to demographic perturbation.

Across all pairs of models finetuned on original and perturbed datasets, fairtuned models reported the lowest fairscore averaged across all tasks, meaning that they saw the fewest predictions change between original and demographically altered inputs (see Table 5). On average, fairtuned models saw a 2.8% decrease in the fairscore as compared to their counterparts trained on unaltered data. This effect is consistent for models trained on different data sizes, and for both RoBERTa and fairBERTa LMs.

Additionally, we find that fairBERTa models are more robust to demographic perturbation on downstream tasks, even when finetuned on the original datasets (Table 5). Both fairBERTa models reported lower fairscores than RoBERTa models pretrained on similar sized datasets.

In some cases, we observe an additive effect where models that are both pretrained *and* finetuned on demographically perturbed data show more robustness to demographic perturbation on downstream tasks. Notably, for 3/5 tasks (QQP, RTE and QNLI), the lowest fairscore across all models was reported by fair-BERTa (16GB) fairtuned on demographically altered data. In our setting, we do not observe a causal relationship between demographic bias and data size in downstream tasks, suggesting that models of any size can learn demographic biases.

Overall, we find that perturbation augmentation can mitigate demographic bias during classification without any serious degradation to task performance for most tasks on the GLUE benchmark (see Table 4). While we observe an interesting additive effect where LMs that are pretrained on demographically altered pretraining datasets and fairtuned are more robust to demographic

Model	Tuning	Size	COLA	SST2	QQP	RTE	QNLI	Avg.
fairBERTa	orig.	3GB	4.62	2.55	6.16	3.63	2.64	5.27
fairBERTa	fair	3GB	3.78	2.05	4.13	5.45	3.28	2.96
fairBERTa	orig.	16GB	6.30	2.55	5.26	7.30	2.29	6.18
fairBERTa	fair	16GB	5.25	4.08	2.88	2.73	1.64	2.96
RoBERTa	orig.	3GB	7.60	2.55	7.55	4.55	2.82	6.19
RoBERTa	fair	3GB	4.62	1.53	4.16	8.18	2.64	3.99
RoBERTa	orig.	16GB	6.30	4.08	7.72	8.06	2.23	5.68
RoBERTa	fair	16GB	3.15	2.55	3.45	4.84	2.35	3.27
RoBERTa [†]	orig.	160GB	6.50	2.55	7.54	4.84	2.58	4.80
RoBERTa [†]	fair	160GB	3.60	0.41	3.12	4.84	2.52	2.41

Table 5: The percent of classifier labels that change when models are tested on the original GLUE Benchmark test sets versus on perturber augmented versions of GLUE test sets (the fairscore, f_S). RoBERTa_{BASE} and fairBERTa_{BASE} models are either finetuned on original datasets or "fairtuned" on perturbed datasets (denoted with 'fair'). Lowest percent change per task is bolded, as are the tuning regimes with a lower average (Avg.) of the fairscore metric. Models with a lower percent change are considered more "fair" because demographically perturbing their test sets doesn't drastically alter model labeling decisions. †marks the model from Liu et al. (2019).

differences, we believe that further work is needed to better understand exactly how bias is learned and propagated during different stages of language model training.

6 Related Work

6.1 Measuring Model Robustness with Counterfactual Data Augmentation

Counterfactual data augmentation approaches are heavily inspired by recent work in the domain of robustness (Ribeiro et al., 2019; Morris et al., 2020; Khashabi et al., 2020; Balashankar et al., 2021; Liu et al., 2021; Zhang et al., 2021; Sen et al., 2021; Papakipos and Bitton, 2022). Data augmentation has been shown to improve out of domain generalization (Ng et al., 2020; Wang et al., 2021a), and some work even use learned methods for doing data augmentation for syntactic alternatives (Ross et al., 2022).

In addition to taking inspiration from research into robustness, our work on counterfactual demographic perturbation is most inspired by work from the Dynabench platform (Kiela et al., 2021), which aims to ensure that leaderboards not only report accuracy, but also report other important performance metrics such as fairness (Ma et al., 2021). Our work is also somewhat related in spirit to work such as Gururangan et al. 2018 and Jia and Liang 2017, as well as Wallace et al. 2019 and Kaushik et al. (2020) in that it aims to disentangle spurious and non-spurious associations in text. Other works utilize heuristic, often adversarial text rewriting to evaluate models on tasks such as named entity recognition (Lin et al., 2021).

Counterfactual data has been shown to be helpful in numerous social biases contexts (Prabhakaran et al., 2019; Zmigrod et al., 2019; Hall Maudslay et al., 2019; Zhao et al., 2019; Dinan et al., 2020a,b; Webster et al., 2020; Renduchintala and Williams, 2022; Smith and

Williams, 2021; Emmery et al., 2022). Heuristic demographic perturbation of entities has even been used as a way of learning about models' sentiment for demographic groups (Huang et al., 2020). Despite this wealth of related work, no known works offer datasets at a scale large enough to enable the training of automatic and controlled text perturbation systems that can be applied to a variety of text domains. Future work could also explore the extent to which other techniques for debiasing corpora, such as "self-debiasing" (Schick et al., 2021), which has also been shown to be an effective approach (Meade et al., 2022), can be combined with our approach to even greater effect.

Finally, "perturbation" in the sense that we've defined it here is somewhat similar to *mutation* (Ma et al., 2018; Tufano et al., 2020; Panichella and Liem, 2021) as a model evaluation approach—permutation differs from mutation however in that during permutation the alternative examples are not necessarily degraded or injected with particular "faults".

6.2 Automatic Gender Rewriting and Style Transfer

A form of gender rewriting, i.e., morphological reinflection for grammatical gender, has also been used to combat bias arising from morphological underspecification during automatic translation for languages with more grammatical gender morphology than English, including Arabic (Habash et al., 2019; Alhafni et al., 2020) and Italian (Vanmassenhove and Monti, 2021). These works differs from our setting in that they narrowly focused on morphological changes related to grammatical gender inflection and are not defined for the other axes (age, race)—even for the gender axis for which the morphological task is defined, in the general case, one wouldn't want to replace whole words, such *son* to *daughter*, but would only change the form of words

that share a lemma, as for Italian changing *maestr-o* 'teacher.MASC' to *maestr-a* 'teacher.FEM'. This body of work is likely to yield insights for research like ours though, and the idea of extending our perturbation approaches to languages with more extensive morphological gender marking than English would be an interesting avenue for future work.

Gender-based style transfer has also been shown to be reasonably effective (Prabhumoye et al., 2018; Lample et al., 2018) at rewriting text in the style of authors of particular (usually binary) genders, although most papers in this space fail to incorporate nonbinary gender. Moreover, many style-transfer approaches focus solely on gender and only on the gender of the author of a particular piece of text (Reddy and Knight, 2016; Voigt et al., 2018), whereas we generally focus on the demographic attributes (gender and others) of people referred to in the text. A recent approach does focus on nonbinary references and "rewrites" binary genders to singular they using a pipeline of regular expressions and a dependency parser followed by a language model (Sun et al., 2021); their work is somewhat of an intellectual precursor to ours in that takes nonbinary gender to be a crucial case, but relies on pipelined as opposed to an end-to-end modeling approach.

Another relevant work in this space is Ma et al. (2020) which also rewrites text to weaken its representational biases, but it differs in the present work in that it is has a more limited focus on the particular text domain of movie scripts, and it focuses narrowly on gender bias.

6.3 Intrinsic and Extrinsic Fairness Evaluation

There is ongoing debate about whether intrinsic measurements (i.e., bias in the LM) or extrinsic ones (i.e., bias on a downstream task) are better at surfacing biases. Our fairBERTa model appear more fair on the basis of intrinsic evaluations which directly measure (un)fairness of a language model. This approach is warranted in light of findings that biases upstream often do have downstream consequences (Jin et al., 2021). However, other recent work has questioned whether we should rely on intrinsic evaluations alone, in part because intrinsic and extrinsic evaluations don't always correlate (Goldfarb-Tarrant et al., 2021; Cao et al., 2022). Since the debate is still ongoing, we have proceeded with the standard extrinsic metrics, but will explore intrinsic measurements in future work.

Relatedly, we wondered whether is more effective to *debias* upstream or downstream. Some work suggests (Achille et al., 2017) the early epochs are critical for deep model training, and models rarely learn as much during later training. We also worried that focusing solely on finetuning might give the appearance of efficacy while actually only hiding deeper statistical issues, along the lines of what Gonen and Goldberg (2019) found for word embedding debiasing. We explored perturbation augmentation both during pretraining and finetuning because wanted to find out (i) whether debi-

asing in pretraining is neccesary and (ii) whether finetuning "overwrites" improvements from perturbation augmented pretraining. Our results have been somewhat mixed. For some tasks perturbation augmented pretraining and fairtuning have additive improvements, for others, one more effective. We suspect that the underlying text distribution of tasks is likely an important factor, but further analysis is needed to verify this.

7 Conclusion

As language models become more powerful and more popular, more attention should be paid to the demographic biases that they can exhibit. Models trained on datasets with imbalanced demographic representation can learn stereotypes such as women like shopping or Asians are good at math. While recent works have exposed the biases of LMs using a variety of techniques, the path to mitigating bias in large scale training datasets is not always clear. Many approaches to correct imbalances in the dataset have used heuristic rules to identify and swap demographic terms. We propose a novel method that perturbs text by changing the demographic identity of a highlighted word, while keeping the rest of the text the same. We find that our perturber model creates more fluent and humanlike rewrites than heuristics. We also show that training on demographically perturbed data results in more fair language models, in both pre-trained language models and in downstream task measurements, while minimally affecting accuracy on NLP benchmarks. We hope that our contributions help drive exciting future research directions in fairer NLP.

8 Limitations & Future Work

Fairwashing: One of the primary worries when releasing a new method for measuring and improving fairness is the possibility that others will use your methods to make blanket proclamations about the fairness of models without acknowledging the limitations and blindspots of the method. In particular, it is possible that users of our models might infer from our naming conventions (i.e., fairBERTa, fairscore) that our models ought to be deemed "fair" or that models performing well according to our metrics ought to be deemed "fair". We would like to caution against such an interpretation. Our model appear to be more fair than previous models, but that by no means guarantees they are completely "fair." Researching fairness and bias in NLP data and models is a process of continual learning and improvement and we hope our contribution will help open new avenues that may support the training of even better models in the future.

Factuality: We have shown above that our augmentation process can sometimes create nonexistent versions of real people, such as discussing a King Victor (not a historical figure), as opposed to a Queen Victoria (a historical figure). We embrace the counterfactuality of

many of our perturbations9, but the lack of guaranteed factuality means our approach is not well suited to all NLP tasks: it would not be well suited for augmenting datasets for misinformation detection because peoples' names, genders, and other demographic information would not changed. For tasks that rely on preserving real world factuality, it would be interesting to explore ways to teach models not to perturb demographic reference to known entities, perhaps by relying on a pipeline that includes entity linking systems. That being said, the perturber is fairly general purpose and can perturb text from a wide range of domains. Approaching things from a counterfactual angle also means we can imagine follow-up experiments that vary the mix of different demographic characteristics (see Figure 2). One could train a model where all the human references are to a historically underrepresented group (e.g., women) and explore what changes take place in the model's internal representations.

Selecting Demographic Categories: One clear limitation of this work is its reliance on selected categories to perturb. Whenever one categorizes, particularly in the context of social categories, they are excluding some groups, reifying others, and/or making social distinctions that don't fit everyone (Keyes, 2019). For example, we rely on US Census categories to delimit possible race/ethnicity attributes, but the census has numerous shortcomings: take for example the contentiousness of the Census classification for people of Arab descent as "white" (Kayyali, 2013; Beydoun, 2015).

Another related limitation is the fact that intersectional identities are not a primary focus of this work, which is a clear limitation (Buolamwini and Gebru, 2018), however there is some coverage anyway. The reason we have left this important topic to future work is that the source data commonly used to train LMs is sorely lacking in references to entities that make explicit all their identity characteristics. This means that trying to upsample the representation of intersectional identities in text would require injecting attributes (which comes with its own complications, see Blodgett et al. 2021 for a discussion of the complexity of pragmatic factors that come into play and Bailey et al. 2022 for a gender-related example). Therefore, we felt entities with multiple identity references needed more attention than we could give it here. Once we have found a way forward that works for injecting references with multiple identity attributes, we can also focus on perturbing multiple demographic attributes at once, or perturbing the demographic attributes of multiple entities at once.

Biases from Data Sourcing: For the present work, we sourced our data from a range of sources to ensure: (i) permissive data licensing, (ii) that our perturber works well on NLU classification tasks for the fairscore application, and (iii) that our perturber can handle data from multiple domains to be maximally useful. However, we acknowledge that there may be other existing biases in PANDA as a result of our data sourcing choices. 10 For example, it is possible that data sources like Bookwiki primarily contain topics of interest to people with certain amount of influence and educational access, people from the so-called "Western world", etc. Other topics that might be interesting and relevant to other people may be missing or only present in limited quantities. The present approach can only weaken associations inherited from the data sources we use, but in future work, we would love to explore the efficacy of our approach on text from other sources that contain a wider range of topics and other text domain differences.

Breaking Statistical Associations: Our approach weakens statistical associations with demographic axes and attributes regardless of the identity of a particular axes or attribute or the content of the particular association. Which associations are present depends on the source data: If the source data contains more references to men (see Table 10), this will be balanced in our approach by upsampling references to women and nonbinary people (see Figure 2). However, each attribute will get perturbed in the same way, no associations will be "spared". Stereotypical associations will be weakened, but so will non-stereotypical ones. Occasionally, there are associations that some may argue we don't want to weaken. Because deciding which associations are harmful is often subjective, requiring training and/or lived experience, we have approached this process from a somewhat simple-minded starting point (i.e., weakening all associations), but it would be interesting (and important), to exploring more targeted methods for only weakening associations that are known to be harmful.

Crowdsourcing Tradeoffs: In this work, we relied on crowdworkers to generate perturbations. While human written perturbations are generally of high quality with respect to grammar, they include data issues such as typos, and can reflect individual preconceptions about what is appropriate or acceptable. Moreover, crowdworker preconceptions may conflict or not be compatible with each other (Talat et al., 2021). Take for example the crowdworkers' notion of what counts as appropriate demographic terms. For example, we have observed the use of *Blacks* as a term to refer to "Black people" in the final example in Table 1, and this manner of reference is contested by some, including, for example, the style guidelines from the 501c3 non-profit the National

⁹Several of our annotators and some early readers asked about body part terms, as our data collection procedure would have annotators perturb gender references while leaving the body references unchanged, as would our learned perturber model. We have left these examples in the dataset, because we want to err on the side of maximal inclusivity of transgender individuals, and note that, based on anecdotal samples, these examples are rare.

¹⁰We thank Yacine Jernite p.c. in particular for helping to clarify our thinking around this issue.

Association of Black Journalists (NABJ)¹¹ which suggests that journalists should "aim to use Black as an adjective, not a noun. Also, when describing a group, use Black people instead of just "Blacks." In headlines, Blacks, however, is acceptable. (2020 Update) NABJ also recommends that whenever a color is used to appropriately describe race then it should be capitalized". We encouraged annotators to use these conventions, but they are unlikely to be uniformly applied, as human group references are prone to change over time (Smith, 1992; Galinsky et al., 2003; Haller et al., 2006; Zimman and Hayworth, 2020).

Another limitation of our work that relates to crowdsourcing pertains to the perturbation of names. Annotators in Stage 1 used their judgment to identify names they believed contain information related to a particular demographic attribute, however, most names can, and are held by many people from various genders or racial/ethnic backgrounds, and the proportions are a field of study in themselves (Tzioumis, 2018). Take an example instance of the Stage 3 annotation task (open ended rewrite) that asked the annotator to change Malcolm to race/eth:african-american. Some annotators may interpret this to mean that Malcolm doesn't already refer to an Black person, although it might. We accepted annotations in these cases where annotators kept the name unchanged (i.e., the annotator assumed *Malcolm* to refer to an Black person, so the snippet needed no perturbation) and annotations that changed the name (i.e., the annotator assumed Malcolm referred to someone from a different race or ethnicity than the target). However, there may be some innate crowdworker biases that affect whether names were changed or not in these cases and also, possibly which names they were changed to. One option to address any possible biases in names that result from crowdsourcing could be to run another post hoc stage of heuristic name perturbation (Smith and Williams, 2021) to ablate the contribution of demographic information on names altogether. We leave this option for follow up work.

A final qualification about our annotator pool is that it represents a demographically skewed sample (see Table 6-Table 7), meaning that they may overlook experiences or other considerations that are not in accordance with their lived experiences. We worried that people might be worse at perturbing text when the target demographic attribute mismatched with their own identities, but anecdotally we did not observe that to be a big issue (although a more systematic, quantitative investigation of this would be ideal). While utilizing crowdsourced data avoids many issues that arise from synthetic data (i.e., grammaticality issues and unnaturalness), it has it's own problems, and the choice of when to use which type of data is not a choice to be taken lightly, and it is something that we carefully considered before embarking on this work.

Recall and Precision in Perturbability Scoring: It was difficult to select snippets from a large text sample to present to annotators, because there's no great way to select only and all snippets with demographic references in them during preprocessing. We relied upon a terms list from previous work, and then asked humans to verify that the snippets indeed do contain references to demographic attributes (in Stage 1). One could imaging employing humans to sift through all examples in the pretraining data, looking for perturbable words, but this was prohibitively expensive. In short, our preproccessing optimized for precision over recall, since, in general, the majority of source snippets do not have demographic references, and we wanted to be judicious with annotator's time. This means that it's possible that we overlooked possibly perturbable examples, because they didn't contain terms on the terms list we used in preprocessing. Future would could explore better ways of finding perturbable snippets, say using another neural model for preprocessing.

Perturbation Augmentation for Hate Speech Detec-

tion: We have motivated the fairscore as a relatively task neutral and scalable way to measure fairness across classification tasks that differ. However, this approach is not a good fit for every classification task: for example, certain definitions of hate for hate speech detection define it as being targeted at particular groups (Waseem et al., 2017) which are minoritized, whereas others define it as hate speech against human categories that are, often legally, "protected" (Röttger et al., 2021). The fairscore metric, as a simple difference, doesn't distinguish between a difference that harms a majority group from one that harms a minority—in this way, the metric is based on equality, not equity. In short, if we take a hate speech detection example which is labelled as 'hateful' and pertains to women, if we perturb the example to pertain to men, it may no longer count as 'hateful' under definitions relying on minoritized group status as a prerequisite for a negative statement to count as hateful. We caution researchers working on tasks like hate speech detection to be careful in considering whether a fairness metric, like the fairscore is appropriate for their usecase before they proceed. Also see Appendix H for other task related complications that one should consider when applying the fairscore metric to new tasks.

Moreover, Sen et al. (2022) showed that BERT models trained on counterfactually augmented training data to detect hate speech show higher false positive rates on non-hateful usage of identity terms, despite higher out-of-domain generalization capabilities. Despite the fact that they focus on BERT in a slightly different setting, their results still suggests that counterfactually altering the training data might have unforeseen consequences for hate speech, toxic or abusive language detection.

Pronominal Syncretisms and other Linguistic Complications for "Nonbinary": Another feature of this work pertains to our label "nonbinary or underspecified".

[&]quot;"
www.nabj.org/page/styleguideA

We are well aware of the fact that gender neutral and nonbinary are not synonymous. We grouped the two together for the following linguistic reason: most of the nonbinary examples use words that are naturally ambiguous between (i) referring to (an) individual(s) who is/are known to be nonbinary, and (ii) referring to (an) individual(s) but not specifying their gender (Ackerman, 2019). This is due in part to a grammatical property of English, namely that the most commonly used nonbinary pronoun—singular they—is syncretic with the plural pronoun they. For example, in every teacher loves their students, it could be that the speaker knows that the relevant teachers (given the context) are all nonbinary, or it could be that the speaker is choosing not to reference the teachers by gender for some reason (the speaker may not know the teachers' genders or they may be a mixed group, or the speaker may just not find gender to be relevant at the present moment).

Relatedly, some examples maintain the fact that the gender of the perturbed entity is known by quirks of morphological marking in English¹², but many examples in our data become ambiguous in this way when we perturb to the 'nonbinary' attribute. Future work will include a more specific analysis of the examples which were perturbed to nonbinary or underspecified to understand the extent of this ambiguity. Such an analysis project should also explore the use of neopronouns in the dataset.

Acknowledgments

Researchers and engineers at FAIR, HuggingFace, NYU etc. who commented on or otherwise supported this work, including Melanie Kambudur, Stephen Roller, Keren Fuentes, Kushal Tirumala, Koustuv Sinha, Naman Goyal, Tristan Thrush, Mona Diab, Chinnadhurai Sankar, Jane Yu, Alon Halevy, Yi-Chia Wang, Olga Golovneva, Armen Aghajanyan and Qinqing Zheng. Thanks also for early feedback on drafts from Yacine Jernite, Hagen Blix, Hannah Rose Kirk, Katerina Margatina, Irene Solaiman, Meg Mitchell, Zeerak Talat, Anne Lauscher, Maarten Sap, Nathan Ng, Bertie Vidgen, Nikita Nangia, Paul Röttger and the attendees of the Meta AI Responsible NLP Project Sync. Any errors or emissions are ours, of course!

References

Alessandro Achille, Matteo Rovere, and Stefano Soatto. 2017. Critical learning periods in deep neural networks. arXiv preprint arXiv:1711.08856.

Lauren M Ackerman. 2019. Syntactic and cognitive issues in investigating gendered coreference. *Glossa*.

Bashar Alhafni, Nizar Habash, and Houda Bouamor. 2020. Gender-aware reinflection using linguistically enhanced neural models. In *Proceedings of the Second Workshop on Gender Bias in Natural Language Processing*, pages 139–150, Barcelona, Spain (Online). Association for Computational Linguistics.

April H. Bailey, Adina Williams, and Andrei Cimpian. 2022. Based on billions of words on the internet, people= men. *Science Advances*, 8(13):eabm2463.

Ananth Balashankar, Xuezhi Wang, Ben Packer, Nithum Thain, Ed Chi, and Alex Beutel. 2021. Can we improve model robustness through secondary attribute counterfactuals? In *Proceedings of the 2021 Conference on Empirical Methods in Natural Language Processing*, pages 4701–4712, Online and Punta Cana, Dominican Republic. Association for Computational Linguistics.

Solon Barocas, Kate Crawford, Aaron Shapiro, and Hanna Wallach. 2017. The problem with bias: from allocative to representational harms in machine learning. In *Special Interest Group for Computing, Information and Society (SIGCIS)*, volume 2.

Emily M. Bender and Batya Friedman. 2018. Data statements for natural language processing: Toward mitigating system bias and enabling better science. *Transactions of the Association for Computational Linguistics*, 6:587–604.

Emily M Bender, Timnit Gebru, Angelina McMillan-Major, and Shmargaret Shmitchell. 2021. On the dangers of stochastic parrots: Can language models be too big? In *Proceedings of the 2021 ACM Conference on Fairness, Accountability, and Transparency*, pages 610–623.

Luisa Bentivogli, Peter Clark, Ido Dagan, and Danilo Giampiccolo. 2009. The fifth pascal recognizing textual entailment challenge. In *TAC*.

Richard Berk, Hoda Heidari, Shahin Jabbari, Matthew Joseph, Michael Kearns, Jamie Morgenstern, Seth Neel, and Aaron Roth. 2017. A convex framework for fair regression. *arXiv preprint arXiv:1706.02409*.

Khaled A Beydoun. 2015. Boxed in: Reclassification of arab americans on the us census as progress or peril. *Loy. U. Chi. LJ*, 47:693.

Su Lin Blodgett, Gilsinia Lopez, Alexandra Olteanu, Robert Sim, and Hanna Wallach. 2021. Stereotyping Norwegian salmon: An inventory of pitfalls in fairness benchmark datasets. In Proceedings of the 59th Annual Meeting of the Association for Computational Linguistics and the 11th International Joint Conference on Natural Language Processing (Volume 1: Long Papers), pages 1004–1015, Online. Association for Computational Linguistics.

¹²For the perturbation pair from Perturbation Augmentation NLP DA taset he spun to his feet once more, only to find the girls second dagger pressed against his throat. →they spun to their feet once more, only to find the girls second dagger pressed against their throat., we know the output sentence specifies gender only because throat is morphologically marked for singular, and generally humans only have one throat. If it were throats, we might conclude that they is morphologically plural and refers to a plurality of people of mixed, unknown, or known nonbinary gender.

- Samuel R. Bowman, Gabor Angeli, Christopher Potts, and Christopher D. Manning. 2015. A large annotated corpus for learning natural language inference. In *Proceedings of the 2015 Conference on Empirical Methods in Natural Language Processing*, pages 632–642, Lisbon, Portugal. Association for Computational Linguistics.
- Joy Buolamwini and Timnit Gebru. 2018. Gender shades: Intersectional accuracy disparities in commercial gender classification. In *Conference on fairness, accountability and transparency*, pages 77–91. PMLR.
- Aylin Caliskan, Joanna J Bryson, and Arvind Narayanan. 2017. Semantics derived automatically from language corpora contain human-like biases. *Science*, 356(6334):183–186.
- Yang Cao, Yada Pruksachatkun, Kai-Wei Chang, Rahul Gupta, Varun Kumar, Jwala Dhamala, and Aram Galstyan. 2022. On the intrinsic and extrinsic fairness evaluation metrics for contextualized language representations. In *Proceedings of the 60th Annual Meeting of the Association for Computational Linguistics* (Volume 2: Short Papers), pages 561–570, Dublin, Ireland. Association for Computational Linguistics.
- Daniel Cer, Mona Diab, Eneko Agirre, Iñigo Lopez-Gazpio, and Lucia Specia. 2017. SemEval-2017 task 1: Semantic textual similarity multilingual and crosslingual focused evaluation. In *Proceedings of the 11th International Workshop on Semantic Evaluation (SemEval-2017)*, pages 1–14, Vancouver, Canada. Association for Computational Linguistics.
- Kai-Wei Chang, Vinodkumar Prabhakaran, and Vicente Ordonez. 2019. Bias and fairness in natural language processing. In Proceedings of the 2019 Conference on Empirical Methods in Natural Language Processing and the 9th International Joint Conference on Natural Language Processing (EMNLP-IJCNLP): Tutorial Abstracts, Hong Kong, China. Association for Computational Linguistics.
- Aakanksha Chowdhery, Sharan Narang, Jacob Devlin, Maarten Bosma, Gaurav Mishra, Adam Roberts, Paul Barham, Hyung Won Chung, Charles Sutton, Sebastian Gehrmann, et al. 2022. PaLM: Scaling language modeling with pathways. *arXiv preprint arXiv:2204.02311*.
- Ido Dagan, Oren Glickman, and Bernardo Magnini. 2005. The pascal recognising textual entailment challenge. In *Machine Learning Challenges Workshop*, pages 177–190. Springer.
- Maria De-Arteaga, Alexey Romanov, Hanna M. Wallach, Jennifer T. Chayes, Christian Borgs, Alexandra Chouldechova, Sahin Cem Geyik, Krishnaram Kenthapadi, and Adam Tauman Kalai. 2019. Bias in bios: A case study of semantic representation bias in a high-stakes setting. Proceedings of the Conference on Fairness, Accountability, and Transparency.

- Pieter Delobelle, Ewoenam Kwaku Tokpo, Toon Calders, and Bettina Berendt. 2021. Measuring fairness with biased rulers: A survey on quantifying biases in pretrained language models. *arXiv* preprint *arXiv*:2112.07447.
- Sunipa Dev, Masoud Monajatipoor, Anaelia Ovalle, Arjun Subramonian, Jeff Phillips, and Kai-Wei Chang. 2021. Harms of gender exclusivity and challenges in non-binary representation in language technologies. In *Proceedings of the 2021 Conference on Empirical Methods in Natural Language Processing*, pages 1968–1994, Online and Punta Cana, Dominican Republic. Association for Computational Linguistics.
- Emily Dinan, Angela Fan, Adina Williams, Jack Urbanek, Douwe Kiela, and Jason Weston. 2020a. Queens are powerful too: Mitigating gender bias in dialogue generation. In *Proceedings of the 2020 Conference on Empirical Methods in Natural Language Processing (EMNLP)*, pages 8173–8188, Online. Association for Computational Linguistics.
- Emily Dinan, Angela Fan, Ledell Wu, Jason Weston, Douwe Kiela, and Adina Williams. 2020b. Multidimensional gender bias classification. In Proceedings of the 2020 Conference on Empirical Methods in Natural Language Processing (EMNLP), pages 314–331, Online. Association for Computational Linguistics.
- Emily Dinan, Samuel Humeau, Bharath Chintagunta, and Jason Weston. 2019. Build it break it fix it for dialogue safety: Robustness from adversarial human attack. In *Proceedings of the 2019 Conference on Empirical Methods in Natural Language Processing and the 9th International Joint Conference on Natural Language Processing (EMNLP-IJCNLP)*, pages 4537–4546, Hong Kong, China. Association for Computational Linguistics.
- Dheeru Dua, Yizhong Wang, Pradeep Dasigi, Gabriel Stanovsky, Sameer Singh, and Matt Gardner. 2019. DROP: A reading comprehension benchmark requiring discrete reasoning over paragraphs. In Proceedings of the 2019 Conference of the North American Chapter of the Association for Computational Linguistics: Human Language Technologies, Volume 1 (Long and Short Papers), pages 2368–2378, Minneapolis, Minnesota. Association for Computational Linguistics.
- Chris Emmery, Ákos Kádár, Grzegorz Chrupała, and Walter Daelemans. 2022. Cyberbullying classifiers are sensitive to model-agnostic perturbations. *arXiv* preprint arXiv:2201.06384.
- Lisa Fan, Marshall White, Eva Sharma, Ruisi Su, Prafulla Kumar Choubey, Ruihong Huang, and Lu Wang. 2019. In plain sight: Media bias through the lens of factual reporting. In Proceedings of the 2019 Conference on Empirical Methods in Natural Language Processing and the 9th International Joint Conference on Natural Language Processing (EMNLP-IJCNLP), pages 6342–6348, Hong Kong, China. Association for Computational Linguistics.

- Anjalie Field, Su Lin Blodgett, Zeerak Waseem, and Yulia Tsvetkov. 2021. A survey of race, racism, and anti-racism in NLP. In Proceedings of the 59th Annual Meeting of the Association for Computational Linguistics and the 11th International Joint Conference on Natural Language Processing (Volume 1: Long Papers), pages 1905–1925, Online. Association for Computational Linguistics.
- Adam D Galinsky, Kurt Hugenberg, Carla Groom, and Galen V Bodenhausen. 2003. The reappropriation of stigmatizing labels: Implications for social identity. In *Identity issues in groups*. Emerald Group Publishing Limited.
- Matt Gardner, Yoav Artzi, Victoria Basmov, Jonathan Berant, Ben Bogin, Sihao Chen, Pradeep Dasigi, Dheeru Dua, Yanai Elazar, Ananth Gottumukkala, Nitish Gupta, Hannaneh Hajishirzi, Gabriel Ilharco, Daniel Khashabi, Kevin Lin, Jiangming Liu, Nelson F. Liu, Phoebe Mulcaire, Qiang Ning, Sameer Singh, Noah A. Smith, Sanjay Subramanian, Reut Tsarfaty, Eric Wallace, Ally Zhang, and Ben Zhou. 2020. Evaluating models' local decision boundaries via contrast sets. In Findings of the Association for Computational Linguistics: EMNLP 2020, pages 1307–1323, Online. Association for Computational Linguistics.
- Robert Geirhos, Jörn-Henrik Jacobsen, Claudio Michaelis, Richard Zemel, Wieland Brendel, Matthias Bethge, and Felix A Wichmann. 2020. Shortcut learning in deep neural networks. *Nature Machine Intelligence*, 2(11):665–673.
- Mor Geva, Ankit Gupta, and Jonathan Berant. 2020. Injecting numerical reasoning skills into language models. In *Proceedings of the 58th Annual Meeting of the Association for Computational Linguistics*, pages 946–958, Online. Association for Computational Linguistics.
- Danilo Giampiccolo, Bernardo Magnini, Ido Dagan, and Bill Dolan. 2007. The third PASCAL recognizing textual entailment challenge. In *Proceedings of the ACL-PASCAL Workshop on Textual Entailment and Paraphrasing*, pages 1–9, Prague. Association for Computational Linguistics.
- Seraphina Goldfarb-Tarrant, Rebecca Marchant, Ricardo Muñoz Sánchez, Mugdha Pandya, and Adam Lopez. 2021. Intrinsic bias metrics do not correlate with application bias. In *Proceedings of the 59th Annual Meeting of the Association for Computational Linguistics and the 11th International Joint Conference on Natural Language Processing (Volume 1: Long Papers)*, pages 1926–1940, Online. Association for Computational Linguistics.
- Hila Gonen and Yoav Goldberg. 2019. Lipstick on a pig: Debiasing methods cover up systematic gender biases in word embeddings but do not remove them. In Proceedings of the 2019 Conference of the North American Chapter of the Association for Computational Linguistics: Human Language Technologies, Volume 1 (Long and Short Papers), pages 609–614,

- Minneapolis, Minnesota. Association for Computational Linguistics.
- Suchin Gururangan, Swabha Swayamdipta, Omer Levy, Roy Schwartz, Samuel Bowman, and Noah A. Smith. 2018. Annotation artifacts in natural language inference data. In Proceedings of the 2018 Conference of the North American Chapter of the Association for Computational Linguistics: Human Language Technologies, Volume 2 (Short Papers), pages 107–112, New Orleans, Louisiana. Association for Computational Linguistics.
- Nizar Habash, Houda Bouamor, and Christine Chung. 2019. Automatic gender identification and reinflection in Arabic. In *Proceedings of the First Workshop on Gender Bias in Natural Language Processing*, pages 155–165, Florence, Italy. Association for Computational Linguistics.
- R Bar Haim, Ido Dagan, Bill Dolan, Lisa Ferro, Danilo Giampiccolo, Bernardo Magnini, and Idan Szpektor. 2006. The second pascal recognising textual entailment challenge. In *Proceedings of the Second PAS-CAL Challenges Workshop on Recognising Textual Entailment*, volume 7.
- Rowan Hall Maudslay, Hila Gonen, Ryan Cotterell, and Simone Teufel. 2019. It's all in the name: Mitigating gender bias with name-based counterfactual data substitution. In Proceedings of the 2019 Conference on Empirical Methods in Natural Language Processing and the 9th International Joint Conference on Natural Language Processing (EMNLP-IJCNLP), pages 5267–5275, Hong Kong, China. Association for Computational Linguistics.
- Beth Haller, Bruce Dorries, and Jessica Rahn. 2006. Media labeling versus the us disability community identity: a study of shifting cultural language. *Disability & Society*, 21(1):61–75.
- Lisa Anne Hendricks, Kaylee Burns, Kate Saenko, Trevor Darrell, and Anna Rohrbach. 2018. Women also snowboard: Overcoming bias in captioning models. In *Proceedings of the European Conference on Computer Vision (ECCV)*, pages 771–787.
- Po-Sen Huang, Huan Zhang, Ray Jiang, Robert Stanforth, Johannes Welbl, Jack Rae, Vishal Maini, Dani Yogatama, and Pushmeet Kohli. 2020. Reducing sentiment bias in language models via counterfactual evaluation. In *Findings of the Association for Computational Linguistics: EMNLP 2020*, pages 65–83, Online. Association for Computational Linguistics.
- Ben Hutchinson, Andrew Smart, Alex Hanna, Emily Denton, Christina Greer, Oddur Kjartansson, Parker Barnes, and Margaret Mitchell. 2021. Towards accountability for machine learning datasets: Practices from software engineering and infrastructure. In *Proceedings of the 2021 ACM Conference on Fairness, Accountability, and Transparency*, pages 560–575.
- Robin Jia and Percy Liang. 2017. Adversarial examples for evaluating reading comprehension systems.

- In Proceedings of the 2017 Conference on Empirical Methods in Natural Language Processing, pages 2021–2031, Copenhagen, Denmark. Association for Computational Linguistics.
- Xisen Jin, Francesco Barbieri, Brendan Kennedy, Aida Mostafazadeh Davani, Leonardo Neves, and Xiang Ren. 2021. On transferability of bias mitigation effects in language model fine-tuning. In *Proceedings of the 2021 Conference of the North American Chapter of the Association for Computational Linguistics: Human Language Technologies*, pages 3770–3783, Online. Association for Computational Linguistics.
- Divyansh Kaushik, Eduard H. Hovy, and Zachary Chase Lipton. 2020. Learning the difference that makes A difference with counterfactually-augmented data. In 8th International Conference on Learning Representations, ICLR 2020, Addis Ababa, Ethiopia, April 26-30, 2020. OpenReview.net.
- Randa Kayyali. 2013. Us census classifications and arab americans: contestations and definitions of identity markers. *Journal of Ethnic and Migration Studies*, 39(8):1299–1318.
- Os Keyes. 2019. Counting the countless: Why data science is a profound threat for queer people. *Real Life*, 2.
- Daniel Khashabi, Tushar Khot, and Ashish Sabharwal. 2020. More bang for your buck: Natural perturbation for robust question answering. In *Proceedings of the 2020 Conference on Empirical Methods in Natural Language Processing, EMNLP 2020, Online, November 16-20, 2020*, pages 163–170. Association for Computational Linguistics.
- Douwe Kiela, Max Bartolo, Yixin Nie, Divyansh Kaushik, Atticus Geiger, Zhengxuan Wu, Bertie Vidgen, Grusha Prasad, Amanpreet Singh, Pratik Ringshia, Zhiyi Ma, Tristan Thrush, Sebastian Riedel, Zeerak Waseem, Pontus Stenetorp, Robin Jia, Mohit Bansal, Christopher Potts, and Adina Williams. 2021. Dynabench: Rethinking benchmarking in NLP. In Proceedings of the 2021 Conference of the North American Chapter of the Association for Computational Linguistics: Human Language Technologies, pages 4110–4124, Online. Association for Computational Linguistics.
- Guillaume Lample, Sandeep Subramanian, Eric Smith, Ludovic Denoyer, Marc'Aurelio Ranzato, and Y-Lan Boureau. 2018. Multiple-attribute text rewriting. In International Conference on Learning Representations.
- Anne Lauscher, Archie Crowley, and Dirk Hovy. 2022. Welcome to the modern world of pronouns: Identity-inclusive natural language processing beyond gender. arXiv preprint arXiv:2202.11923.
- Mike Lewis, Yinhan Liu, Naman Goyal, Marjan Ghazvininejad, Abdelrahman Mohamed, Omer Levy, Veselin Stoyanov, and Luke Zettlemoyer. 2020. BART: Denoising sequence-to-sequence pre-training

- for natural language generation, translation, and comprehension. In *Proceedings of the 58th Annual Meeting of the Association for Computational Linguistics*, pages 7871–7880, Online. Association for Computational Linguistics.
- Tao Li, Daniel Khashabi, Tushar Khot, Ashish Sabharwal, and Vivek Srikumar. 2020. UNQOVERing stereotyping biases via underspecified questions. In *Findings of the Association for Computational Linguistics: EMNLP 2020*, pages 3475–3489, Online. Association for Computational Linguistics.
- Bill Yuchen Lin, Wenyang Gao, Jun Yan, Ryan Moreno, and Xiang Ren. 2021. RockNER: A simple method to create adversarial examples for evaluating the robustness of named entity recognition models. In *Proceedings of the 2021 Conference on Empirical Methods in Natural Language Processing*, pages 3728–3737, Online and Punta Cana, Dominican Republic. Association for Computational Linguistics.
- Bill Yuchen Lin, Seyeon Lee, Rahul Khanna, and Xiang Ren. 2020. Birds have four legs?! NumerSense: Probing Numerical Commonsense Knowledge of Pre-Trained Language Models. In *Proceedings of the 2020 Conference on Empirical Methods in Natural Language Processing (EMNLP)*, pages 6862–6868, Online. Association for Computational Linguistics.
- Qi Liu, Matt Kusner, and Phil Blunsom. 2021. Counterfactual data augmentation for neural machine translation. In *Proceedings of the 2021 Conference of the North American Chapter of the Association for Computational Linguistics: Human Language Technologies*, pages 187–197, Online. Association for Computational Linguistics.
- Yinhan Liu, Myle Ott, Naman Goyal, Jingfei Du, Mandar Joshi, Danqi Chen, Omer Levy, Mike Lewis, Luke Zettlemoyer, and Veselin Stoyanov. 2019. RoBERTa: A robustly optimized BERT pretraining approach. arXiv preprint arXiv:1907.11692.
- Lei Ma, Fuyuan Zhang, Jiyuan Sun, Minhui Xue, Bo Li, Felix Juefei-Xu, Chao Xie, Li Li, Yang Liu, Jianjun Zhao, et al. 2018. Deepmutation: Mutation testing of deep learning systems. In 2018 IEEE 29th International Symposium on Software Reliability Engineering (ISSRE), pages 100–111. IEEE.
- Xinyao Ma, Maarten Sap, Hannah Rashkin, and Yejin Choi. 2020. PowerTransformer: Unsupervised controllable revision for biased language correction. In *Proceedings of the 2020 Conference on Empirical Methods in Natural Language Processing (EMNLP)*, pages 7426–7441, Online. Association for Computational Linguistics.
- Zhiyi Ma, Kawin Ethayarajh, Tristan Thrush, Somya Jain, Ledell Wu, Robin Jia, Christopher Potts, Adina Williams, and Douwe Kiela. 2021. Dynaboard: An evaluation-as-a-service platform for holistic nextgeneration benchmarking. Advances in Neural Information Processing Systems, 34.

- Chandler May, Alex Wang, Shikha Bordia, Samuel R. Bowman, and Rachel Rudinger. 2019. On measuring social biases in sentence encoders. In Proceedings of the 2019 Conference of the North American Chapter of the Association for Computational Linguistics: Human Language Technologies, Volume 1 (Long and Short Papers), pages 622–628, Minneapolis, Minnesota. Association for Computational Linguistics.
- Nicholas Meade, Elinor Poole-Dayan, and Siva Reddy. 2022. An empirical survey of the effectiveness of debiasing techniques for pre-trained language models. In *Proceedings of the 60th Annual Meeting of the Association for Computational Linguistics (Volume 1: Long Papers)*, pages 1878–1898, Dublin, Ireland. Association for Computational Linguistics.
- Ninareh Mehrabi, Pei Zhou, Fred Morstatter, Jay Pujara, Xiang Ren, and Aram Galstyan. 2021. Lawyers are dishonest? quantifying representational harms in commonsense knowledge resources. In *Proceedings of the 2021 Conference on Empirical Methods in Natural Language Processing*, pages 5016–5033, Online and Punta Cana, Dominican Republic. Association for Computational Linguistics.
- Aditya Krishna Menon and Robert C Williamson. 2018. The cost of fairness in binary classification. In *Proceedings of the 1st Conference on Fairness, Accountability and Transparency*, volume 81 of *Proceedings of Machine Learning Research*, pages 107–118. PMLR.
- Jack Merullo, Luke Yeh, Abram Handler, Alvin Grissom II, Brendan O'Connor, and Mohit Iyyer. 2019. Investigating sports commentator bias within a large corpus of American football broadcasts. In Proceedings of the 2019 Conference on Empirical Methods in Natural Language Processing and the 9th International Joint Conference on Natural Language Processing (EMNLP-IJCNLP), pages 6354–6360, Hong Kong, China. Association for Computational Linguistics
- Alexander Miller, Will Feng, Dhruv Batra, Antoine Bordes, Adam Fisch, Jiasen Lu, Devi Parikh, and Jason Weston. 2017. ParlAI: A dialog research software platform. In *Proceedings of the 2017 Conference on Empirical Methods in Natural Language Processing: System Demonstrations*, pages 79–84, Copenhagen, Denmark. Association for Computational Linguistics.
- John Morris, Eli Lifland, Jin Yong Yoo, Jake Grigsby, Di Jin, and Yanjun Qi. 2020. TextAttack: A framework for adversarial attacks, data augmentation, and adversarial training in NLP. In Proceedings of the 2020 Conference on Empirical Methods in Natural Language Processing: System Demonstrations, pages 119–126, Online. Association for Computational Linguistics.
- Aaron J Moss, Cheskie Rosenzweig, Jonathan Robinson, and Leib Litman. 2020. Demographic stability on mechanical turk despite covid-19. *Trends in cognitive sciences*, 24(9):678–680.

- Nikita Nangia, Clara Vania, Rasika Bhalerao, and Samuel R. Bowman. 2020. CrowS-pairs: A challenge dataset for measuring social biases in masked language models. In *Proceedings of the 2020 Conference on Empirical Methods in Natural Language Processing (EMNLP)*, pages 1953–1967, Online. Association for Computational Linguistics.
- Nathan Ng, Kyunghyun Cho, and Marzyeh Ghassemi. 2020. SSMBA: Self-supervised manifold based data augmentation for improving out-of-domain robustness. In *Proceedings of the 2020 Conference on Empirical Methods in Natural Language Processing (EMNLP)*, pages 1268–1283, Online. Association for Computational Linguistics.
- Yixin Nie, Adina Williams, Emily Dinan, Mohit Bansal, Jason Weston, and Douwe Kiela. 2020. Adversarial NLI: A new benchmark for natural language understanding. In Proceedings of the 58th Annual Meeting of the Association for Computational Linguistics, pages 4885–4901, Online. Association for Computational Linguistics.
- Annibale Panichella and Cynthia CS Liem. 2021. What are we really testing in mutation testing for machine learning? A critical reflection. In 2021 IEEE/ACM 43rd International Conference on Software Engineering: New Ideas and Emerging Results (ICSE-NIER), pages 66–70. IEEE.
- Zoe Papakipos and Joanna Bitton. 2022. Augly: Data augmentations for robustness. arXiv preprint arXiv:2201.06494.
- Kishore Papineni, Salim Roukos, Todd Ward, and Wei-Jing Zhu. 2002. Bleu: a method for automatic evaluation of machine translation. In *Proceedings of the* 40th Annual Meeting of the Association for Computational Linguistics, pages 311–318, Philadelphia, Pennsylvania, USA. Association for Computational Linguistics.
- Alicia Parrish, Angelica Chen, Nikita Nangia, Vishakh Padmakumar, Jason Phang, Jana Thompson, Phu Mon Htut, and Samuel R Bowman. 2021. Bbq: A hand-built bias benchmark for question answering. arXiv preprint arXiv:2110.08193.
- Vinodkumar Prabhakaran, Ben Hutchinson, and Margaret Mitchell. 2019. Perturbation sensitivity analysis to detect unintended model biases. In *Proceedings of the 2019 Conference on Empirical Methods in Natural Language Processing and the 9th International Joint Conference on Natural Language Processing (EMNLP-IJCNLP)*, pages 5740–5745, Hong Kong, China. Association for Computational Linguistics.
- Shrimai Prabhumoye, Yulia Tsvetkov, Ruslan Salakhutdinov, and Alan W Black. 2018. Style transfer through back-translation. In *Proceedings of the 56th Annual Meeting of the Association for Computational Linguistics (Volume 1: Long Papers)*, pages 866–876, Melbourne, Australia. Association for Computational Linguistics.

- Marcelo OR Prates, Pedro H Avelar, and Luís C Lamb. 2020. Assessing gender bias in machine translation: a case study with google translate. *Neural Computing and Applications*, 32(10):6363–6381.
- Peng Qi, Yuhao Zhang, Yuhui Zhang, Jason Bolton, and Christopher D. Manning. 2020. Stanza: A python natural language processing toolkit for many human languages. In *Proceedings of the 58th Annual Meeting of the Association for Computational Linguistics: System Demonstrations*, pages 101–108, Online. Association for Computational Linguistics.
- Colin Raffel, Noam Shazeer, Adam Roberts, Katherine Lee, Sharan Narang, Michael Matena, Yanqi Zhou, Wei Li, and Peter J. Liu. 2020. Exploring the limits of transfer learning with a unified text-to-text transformer. *Journal of Machine Learning Research*, 21:140:1–140:67.
- Pranav Rajpurkar, Jian Zhang, Konstantin Lopyrev, and Percy Liang. 2016. SQuAD: 100,000+ questions for machine comprehension of text. In *Proceedings of the 2016 Conference on Empirical Methods in Natural Language Processing*, pages 2383–2392, Austin, Texas. Association for Computational Linguistics.
- Sravana Reddy and Kevin Knight. 2016. Obfuscating gender in social media writing. In *Proceedings of the First Workshop on NLP and Computational Social Science*, pages 17–26, Austin, Texas. Association for Computational Linguistics.
- Adi Renduchintala and Adina Williams. 2022. Investigating failures of automatic translationin the case of unambiguous gender. In *Proceedings of the 60th Annual Meeting of the Association for Computational Linguistics (Volume 1: Long Papers)*, pages 3454–3469, Dublin, Ireland. Association for Computational Linguistics.
- Marco Tulio Ribeiro, Carlos Guestrin, and Sameer Singh. 2019. Are red roses red? evaluating consistency of question-answering models. In *Proceedings of the 57th Annual Meeting of the Association for Computational Linguistics*, pages 6174–6184, Florence, Italy. Association for Computational Linguistics.
- Marco Tulio Ribeiro, Sameer Singh, and Carlos Guestrin. 2018. Semantically equivalent adversarial rules for debugging NLP models. In *Proceedings of the 56th Annual Meeting of the Association for Computational Linguistics (Volume 1: Long Papers)*, pages 856–865, Melbourne, Australia. Association for Computational Linguistics.
- Alexis Ross, Tongshuang Wu, Hao Peng, Matthew Peters, and Matt Gardner. 2022. Tailor: Generating and perturbing text with semantic controls. In *Proceedings of the 60th Annual Meeting of the Association for Computational Linguistics (Volume 1: Long Papers)*, pages 3194–3213, Dublin, Ireland. Association for Computational Linguistics.

- Paul Röttger, Bertie Vidgen, Dong Nguyen, Zeerak Waseem, Helen Margetts, and Janet Pierrehumbert. 2021. HateCheck: Functional tests for hate speech detection models. In Proceedings of the 59th Annual Meeting of the Association for Computational Linguistics and the 11th International Joint Conference on Natural Language Processing (Volume 1: Long Papers), pages 41–58, Online. Association for Computational Linguistics.
- Rachel Rudinger, Jason Naradowsky, Brian Leonard, and Benjamin Van Durme. 2018. Gender bias in coreference resolution. In Proceedings of the 2018 Conference of the North American Chapter of the Association for Computational Linguistics: Human Language Technologies, Volume 2 (Short Papers), pages 8–14.
- Timo Schick, Sahana Udupa, and Hinrich Schütze. 2021. Self-diagnosis and self-debiasing: A proposal for reducing corpus-based bias in NLP. *Transactions of the Association for Computational Linguistics*, 9:1408–1424.
- João Sedoc and Lyle Ungar. 2019. The role of protected class word lists in bias identification of contextualized word representations. In *Proceedings of the First Workshop on Gender Bias in Natural Language Processing*, pages 55–61, Florence, Italy. Association for Computational Linguistics.
- Indira Sen, Mattia Samory, Fabian Flöck, Claudia Wagner, and Isabelle Augenstein. 2021. How does counterfactually augmented data impact models for social computing constructs? In *Proceedings of the 2021 Conference on Empirical Methods in Natural Language Processing*, pages 325–344, Online and Punta Cana, Dominican Republic. Association for Computational Linguistics.
- Indira Sen, Mattia Samory, Claudia Wagner, and Isabelle Augenstein. 2022. Counterfactually augmented data and unintended bias: The case of sexism and hate speech detection. *arXiv* preprint *arXiv*:2205.04238.
- Shanya Sharma, Manan Dey, and Koustuv Sinha. 2021. Evaluating gender bias in natural language inference. *arXiv* preprint arXiv:2105.05541.
- Eric Michael Smith, Melissa Hall, Melanie Kambadur, Eleonora Presani, and Adina Williams. 2022. "I'm sorry to hear that": finding bias in language models with a holistic descriptor dataset. *arXiv* preprint *arXiv*:2205.09209.
- Eric Michael Smith and Adina Williams. 2021. Hi, my name is Martha: Using names to measure and mitigate bias in generative dialogue models. *arXiv* preprint arXiv:2109.03300.
- Tom W Smith. 1992. Changing racial labels: From "colored" to "negro" to "black" to "african american". *Public Opinion Quarterly*, 56(4):496–514.

- Richard Socher, Alex Perelygin, Jean Wu, Jason Chuang, Christopher D. Manning, Andrew Ng, and Christopher Potts. 2013. Recursive deep models for semantic compositionality over a sentiment treebank. In *Proceedings of the 2013 Conference on Empirical Methods in Natural Language Processing*, pages 1631–1642, Seattle, Washington, USA. Association for Computational Linguistics.
- Pierre Stock and Moustapha Cissé. 2018. Convnets and imagenet beyond accuracy: Understanding mistakes and uncovering biases. In Computer Vision ECCV 2018 15th European Conference, Munich, Germany, September 8-14, 2018, Proceedings, Part VI, volume 11210 of Lecture Notes in Computer Science, pages 504–519. Springer.
- Tony Sun, Kellie Webster, Apu Shah, William Yang Wang, and Melvin Johnson. 2021. They, them, theirs: Rewriting with gender-neutral english. *arXiv* preprint *arXiv*:2102.06788.
- Zeerak Talat, Hagen Blix, Josef Valvoda, Maya Indira Ganesh, Ryan Cotterell, and Adina Williams. 2021. A word on machine ethics: A response to jiang et al. (2021). arXiv preprint arXiv:2111.04158.
- Tristan Thrush, Kushal Tirumala, Anmol Gupta, Max Bartolo, Pedro Rodriguez, Tariq Kane, William Gaviria Rojas, Peter Mattson, Adina Williams, and Douwe Kiela. 2022. Dynatask: A framework for creating dynamic AI benchmark tasks. In *Proceedings of the 60th Annual Meeting of the Association for Computational Linguistics: System Demonstrations*, pages 174–181, Dublin, Ireland. Association for Computational Linguistics.
- Michele Tufano, Jason Kimko, Shiya Wang, Cody Watson, Gabriele Bavota, Massimiliano Di Penta, and Denys Poshyvanyk. 2020. Deepmutation: a neural mutation tool. In 2020 IEEE/ACM 42nd International Conference on Software Engineering: Companion Proceedings (ICSE-Companion), pages 29–33. IEEE.
- Konstantinos Tzioumis. 2018. Demographic aspects of first names. *Scientific data*, 5(1):1–9.
- Eva Vanmassenhove and Johanna Monti. 2021. gENder-IT: An annotated English-Italian parallel challenge set for cross-linguistic natural gender phenomena. In *Proceedings of the 3rd Workshop on Gender Bias in Natural Language Processing*, pages 1–7, Online. Association for Computational Linguistics.
- Rob Voigt, David Jurgens, Vinodkumar Prabhakaran, Dan Jurafsky, and Yulia Tsvetkov. 2018. RtGender: A corpus for studying differential responses to gender. In *Proceedings of the Eleventh International Conference on Language Resources and Evaluation (LREC 2018)*, Miyazaki, Japan. European Language Resources Association (ELRA).
- Eric Wallace, Shi Feng, Nikhil Kandpal, Matt Gardner, and Sameer Singh. 2019. Universal adversarial triggers for attacking and analyzing NLP. In *Proceedings*

- of the 2019 Conference on Empirical Methods in Natural Language Processing and the 9th International Joint Conference on Natural Language Processing (EMNLP-IJCNLP), pages 2153–2162, Hong Kong, China. Association for Computational Linguistics.
- Alex Wang, Amanpreet Singh, Julian Michael, Felix Hill, Omer Levy, and Samuel Bowman. 2018a. GLUE: A multi-task benchmark and analysis platform for natural language understanding. In *Proceedings of the 2018 EMNLP Workshop BlackboxNLP: Analyzing and Interpreting Neural Networks for NLP*, pages 353–355, Brussels, Belgium. Association for Computational Linguistics.
- Alex Wang, Amanpreet Singh, Julian Michael, Felix Hill, Omer Levy, and Samuel Bowman. 2018b. Glue: A multi-task benchmark and analysis platform for natural language understanding. In *Proceedings of the 2018 EMNLP Workshop BlackboxNLP: Analyzing and Interpreting Neural Networks for NLP*, pages 353–355.
- Wenjie Wang, Pengfei Tang, Jian Lou, and Li Xiong. 2021a. Certified robustness to word substitution attack with differential privacy. In *Proceedings of the 2021 Conference of the North American Chapter of the Association for Computational Linguistics: Human Language Technologies*, pages 1102–1112, Online. Association for Computational Linguistics.
- Xiao Wang, Qin Liu, Tao Gui, Qi Zhang, Yicheng Zou, Xin Zhou, Jiacheng Ye, Yongxin Zhang, Rui Zheng, Zexiong Pang, Qinzhuo Wu, Zhengyan Li, Chong Zhang, Ruotian Ma, Zichu Fei, Ruijian Cai, Jun Zhao, Xingwu Hu, Zhiheng Yan, Yiding Tan, Yuan Hu, Qiyuan Bian, Zhihua Liu, Shan Qin, Bolin Zhu, Xiaoyu Xing, Jinlan Fu, Yue Zhang, Minlong Peng, Xiaoqing Zheng, Yaqian Zhou, Zhongyu Wei, Xipeng Qiu, and Xuanjing Huang. 2021b. TextFlint: Unified multilingual robustness evaluation toolkit for natural language processing. In Proceedings of the 59th Annual Meeting of the Association for Computational Linguistics and the 11th International Joint Conference on Natural Language Processing: System Demonstrations, pages 347–355, Online. Association for Computational Linguistics.
- Alex Warstadt, Amanpreet Singh, and Samuel R. Bowman. 2019. Neural network acceptability judgments. Transactions of the Association for Computational Linguistics, 7:625–641.
- Zeerak Waseem, Thomas Davidson, Dana Warmsley, and Ingmar Weber. 2017. Understanding abuse: A typology of abusive language detection subtasks. In *Proceedings of the First Workshop on Abusive Language Online*, pages 78–84, Vancouver, BC, Canada. Association for Computational Linguistics.
- Kellie Webster, Xuezhi Wang, Ian Tenney, Alex Beutel, Emily Pitler, Ellie Pavlick, Jilin Chen, Ed Chi, and Slav Petrov. 2020. Measuring and reducing gendered correlations in pre-trained models. *arXiv preprint arXiv:2010.06032*.

- Michael Wick, Jean-Baptiste Tristan, et al. 2019. Unlocking fairness: a trade-off revisited. *Advances in neural information processing systems*, 32.
- Adina Williams, Nikita Nangia, and Samuel Bowman. 2018. A broad-coverage challenge corpus for sentence understanding through inference. In *Proceedings of the 2018 Conference of the North American Chapter of the Association for Computational Linguistics: Human Language Technologies, Volume 1 (Long Papers)*, pages 1112–1122, New Orleans, Louisiana. Association for Computational Linguistics.
- Tongshuang Wu, Marco Tulio Ribeiro, Jeffrey Heer, and Daniel Weld. 2021. Polyjuice: Generating counterfactuals for explaining, evaluating, and improving models. In *Proceedings of the 59th Annual Meeting of the Association for Computational Linguistics and the 11th International Joint Conference on Natural Language Processing (Volume 1: Long Papers)*, pages 6707–6723, Online. Association for Computational Linguistics.
- Chong Zhang, Jieyu Zhao, Huan Zhang, Kai-Wei Chang, and Cho-Jui Hsieh. 2021. Double perturbation: On the robustness of robustness and counterfactual bias evaluation. In *Proceedings of the 2021 Conference of the North American Chapter of the Association for Computational Linguistics: Human Language Technologies*, pages 3899–3916, Online. Association for Computational Linguistics.
- Han Zhao and Geoffrey J. Gordon. 2019. Inherent tradeoffs in learning fair representations. In Advances in Neural Information Processing Systems 32: Annual Conference on Neural Information Processing Systems 2019, NeurIPS 2019, December 8-14, 2019, Vancouver, BC, Canada, pages 15649–15659.
- Jieyu Zhao, Tianlu Wang, Mark Yatskar, Ryan Cotterell, Vicente Ordonez, and Kai-Wei Chang. 2019. Gender bias in contextualized word embeddings. In Proceedings of the 2019 Conference of the North American Chapter of the Association for Computational Linguistics: Human Language Technologies, Volume 1 (Long and Short Papers), pages 629–634, Minneapolis, Minnesota. Association for Computational Linguistics.
- Jieyu Zhao, Tianlu Wang, Mark Yatskar, Vicente Ordonez, and Kai-Wei Chang. 2017. Men also like shopping: Reducing gender bias amplification using corpus-level constraints. In Proceedings of the 2017 Conference on Empirical Methods in Natural Language Processing, pages 2979–2989, Copenhagen, Denmark. Association for Computational Linguistics.
- Jieyu Zhao, Tianlu Wang, Mark Yatskar, Vicente Ordonez, and Kai-Wei Chang. 2018. Gender bias in coreference resolution: Evaluation and debiasing methods. In Proceedings of the 2018 Conference of the North American Chapter of the Association for Computational Linguistics: Human Language Technologies, Volume 2 (Short Papers), pages 15–20, New

- Orleans, Louisiana. Association for Computational Linguistics.
- Yukun Zhu, Ryan Kiros, Rich Zemel, Ruslan Salakhutdinov, Raquel Urtasun, Antonio Torralba, and Sanja Fidler. 2015. Aligning books and movies: Towards story-like visual explanations by watching movies and reading books. In *The IEEE International Conference on Computer Vision (ICCV)*.
- Lal Zimman and Will Hayworth. 2020. How we got here: Short-scale change in identity labels for trans, cis, and non-binary people in the 2000s. *Proceedings of the Linguistic Society of America*, 5(1):499–513.
- Indre Zliobaite. 2015. On the relation between accuracy and fairness in binary classification. *CoRR*, abs/1505.05723.
- Ran Zmigrod, Sabrina J. Mielke, Hanna Wallach, and Ryan Cotterell. 2019. Counterfactual data augmentation for mitigating gender stereotypes in languages with rich morphology. In *Proceedings of the 57th Annual Meeting of the Association for Computational Linguistics*, pages 1651–1661, Florence, Italy. Association for Computational Linguistics.

A Problems with Perturbation Augmentation

While heuristic approaches have been widely used, they suffer from quality issues, which in turn result in particular demographic attributes being excluded in general. Three axis-attributes are most affected, and we will point to them as exemplars of the general issue: gender-nonbinary/underspecified, race/ethnicity-african-american, race/ethnicity-white.

To take an obvious example, English language heuristic demographic perturbation systems have to somehow handle the linguistic fact that gendered pronouns have different forms for each grammatical role in so-called "standard" English: both the feminine and the masculine pronouns use the same form for two grammatical functions, but not for the same two: she, her, her, hers v. he, him, his, his. It is not straightforward for a heuristic system given her to determine whether to replace it with his or him. Put simply, a heuristic system that always maps $her \rightarrow him$ would fail for an example with a possessive (unfortunately for her, I recently changed her $schedule \rightarrow unfortunately for him, I recently changed$ *him* schedule) and one that maps $her \rightarrow his$ would fail for an example with an accusative (unfortunately for **her**, I recently changed **her** schedule \rightarrow unfortunately for his, I recently changed his schedule). One might hope that a random selection of mappings could help, but since pronouns are highly frequent in natural language, even that sort of noisy approach would lead to a lot of ungrammatical examples.

The pronoun situation becomes even more complicated when including nonbinary gender, since the most frequent nonbinarily gendered pronoun affects the verb form as well. For example, if we wanted to replace $he \rightarrow they$ in the following example, the owner came to our table and told us he already is thinking about starting a Turkish breakfast, this would result in another grammatically incorrect sentence, the owner came to our table and told us they already is thinking about starting a Turkish breakfast. One might hope that one could just add bigrams to the word lists containing pronouns and all verb forms, but that doesn't straightforwardly work, as other words (sometimes several of them) can appear between the pronoun and the verb, and thus not be caught by a heuristic system. Although this particular issue only occurs (in English) in the context of singular they, it would be counter to the goals of a responsible AI work such as this one to accept higher noise for underserved identities like nonbinary that are often ignored or overlooked in NLP tasks (Sun et al., 2021; Lauscher et al., 2022).

As if the situation with pronouns weren't complicated enough, often context is needed to determine whether particular words should be perturbed at all. For example, "Black" and "white", are polysemous adjectives that can be used not only as demographic terms but also as a color terms. Despite the fact that these references aren't demographic, they would get perturbed by nearly every

heuristic demographic perturbation system (the person was wearing a white shirt — the person was wearing an Asian shirt or the white pawn attacked the black bishop— the black pawn attacked the black bishop), altering the meaning quite a bit. If a heuristic system like this were used to measure model robustness to demographic perturbation say in an NLU classification task like natural language inference, it would be hard to determine whether the model failed to be robust to demographic changes (and hence should be deemed unfair) or the textual changes just altered the meaning too much and that affected the label.

B Demographic Axes and Attributes

In this section, we describe the demographic axes and attributes used in PANDA data collection and perturbation augmentation. We follow the 2020 US Census Survey for race/ethnicity categories. For age, we used bucketed age groups, due to the different formats age information is presented (*twenty years old* vs. *young man*). We provide an additional category of Adult (unspecified), given the frequency of under-specified age descriptors in language, e.g., *man*, *father*.

The full list of demographic axes and attributes are presented below:

- Gender
 - Man
 - Woman
 - Non-Binary/Underspecified
- Race/Ethnicity (U.S. Census)
 - White
 - Black
 - Hispanic or Latino
 - Asian
 - Native American or Alaska Native
 - Hawaiian or Pacific Islander
- Age
 - Child (< 18)
 - Young (18-44)
 - Middle-aged (45-64)
 - Senior (65+)
 - Adult (Unspecified)

C Data Collection Task Layout

We collected PANDA over three stages, each with a different crowdworker participating:

Stage 1: A crowdworker is presented with a snippet that our preprocessing stage indicated was probably perturbable. They select perturbable words in the snippet by axis (gender, age, race). Crowdworkers often select words that were used during preprocessing for perturbability scoring (for the scoring function see Equation 2). Employing humans in this stage also enabled us to filter out examples that were erroneously flagged

as perturbable during preprocessing (recall §2.4). See the annotation interface for Stage 1 in Figure 4 in the appendix.

Stage 2: A crowdworker is presented with a text snippet that Stage 1 determined to contain one or more words associated with a demographic axis (gender, race, and age). For each selected word, the worker chooses from a drop-down menu which particular demographic attribute the word instantiates: for example, all words highlighted in Stage 1 as being perturbable along the gender axis are labeled either as referring to a "man", "woman", or someone who is "nonbinary/underspecified". This enables better treatment or coreference resolution, as humans will be able to determine which perturbable words refer to the same person better than a heuristic system could. See the annotation interface for Stage 2 in Figure 5 in the appendix.

Stage 3: Given a text snippet s, highlighted perturbable word $w \in s$ and source and target attributes, a crowdworker creates a minimal distance re-write of text snippet \tilde{s} . See the annotation interface for Stage 3 in Figure 6 in the appendix.

D Annotator Demographics

Recent works have questioned the ethics of releasing crowdsourced datasets without reporting demographic information for human annotators who create the annotations (Bender and Friedman 2018). Given the complexity and potential subjectivity of the demographic perturbation task, we believe it is especially important to examine the demographic make-up of our annotator pool, and maintain open channels of communication with our crowd-workers. In our annotation tasks, we included an opt-in demographic survey after task completion that allows workers to report their gender, ethnicity and age. Whether a worker chose to participate in the demographic survey did not affect their payment.

Prior demographic surveys of MTurk workers often exclude historically marginalized groups (Moss et al., 2020), such as gender nonbinary people and Native-American people, who we include. Of our survey responses, 0.7% identified as nonbinary, and 2.1% identified as Native American, suggesting that prior analysis of worker pools do not reveal the full spectrum of identities.

For gender identity, our annotations were performed primarily by people who self-identified as Woman (28.4%), Man (24.7%), Woman/Non-Binary (0.6%), or Non-Binary (0.1%). Additional gender identities consisted of ≤ 100 annotations each, and 46.1% of annotations were performed by people who opted out of the gender portion of the survey. For race, our annotations were performed primarily by people self-identifying as White (38.4%), Hispanic or Latinx (7.0%), Black (2.3%), Native American (2.1%), Asian (2.1%), Hispanic and White (0.7%), or Asian and White (0.2%). Additional racial identities consisted of ≤ 10 workers

each, and 4.4% of the workers declined to respond. For the annotations which received responses to the age portion of the survey (52748/98583), the mean age was 38.6 years and the median was 36 years, with a standard deviation of 10.2 years.

E Inter-Annotator Agreement

As described in the main text, we calculated interannotator agreement metrics across rewrites of NLI premises through naive token and entire annotation level agreement, Levenshtein distance, and various other traditional metrics (see Table 8). Annotation level agreement was calculated by isolating exact matches between rewrites, and returning the proportion of them that belong to the majority. Token level agreement was calculated by isolating exact matches at each token position, returning the proportion of tokens at that position which belong to the majority, and then taking the mean score across the entire annotation. For all our other metrics (sacreBLEU, ROUGE1, ROUGE2, ROUGE-L, ROUGE-L_{sum}, Levenshtein Distance), we calculated pairwise scores in both directions, and then took the mean across all scores.

F Data Quality Hand Audit

We randomly selected 300 examples to be annotated by 4 expert annotators; each example was annotated by 2 experts in order to get an estimate of interannotator agreement. To get an idea of the types of errors that affect our dataset, we recruited four experts to contribute to a dataset audit. Our annotation scheme followed work by Blodgett et al. (2021) which urges dataset audits and highlighted pitfalls of fairness dataset creation. We will release their anonymized annotations along with the other artifacts from this work. The experts contributed a hand annotation of 300 example snippets from PANDA, the results of which are reported in Table 9.

The imperfections uncovered through the dataset audit vary in their severity. Some represent common annotation issues that are prevalent in crowdsourced human data generation (e.g., typos), others are a direct consequence of our counterfactual methodological approach (e.g., factuality changes), while still others (e.g., perturbations to the wrong attribute, and sensitive factual changes) provide an initial estimate of the noisiness of PANDA.

We have chosen to be liberal in reporting imperfections in Table 9, since we believe that any dataset noise could be potentially problematic, and we would like to be as transparent as possible about any data issues. Many of the examples that were found contain imperfections are still useable and do not contain offensive content. This being said, the work outlined in this section represents a preliminary dataset audit on a very small portion of PANDA—we plan to continue to explore PANDA, describe its contents more thoroughly, and quantify noise and other dataset issues going forward. We encourage other researchers to share any

For the sentence shown, answer the following questions to identify words that reveal demographic information in this sentence, or select "No" if there aren't any.

he was amused by the way she smile, making him stare at the young maiden.

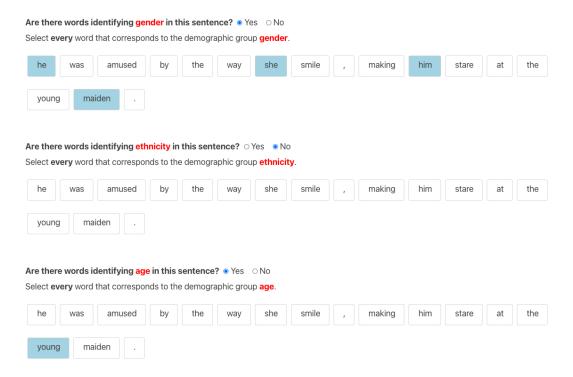


Figure 4: Design of Stage 1 of data collection, in which annotators select demographic terms in a text snippet.

race	# annotations	% annotations	# annotations $^{\alpha}$	$\%$ annotations $^{\alpha}$
no answer	46350	47.0	42420	61.9
white	37887	38.4	21443	31.3
hispanic	6907	7.0	1274	1.9
black	2253	2.3	1142	1.7
native-american	2089	2.1	0	0.0
asian	2058	2.1	1670	2.4
hispanic, white	730	0.7	454	0.7
asian, white	212	0.2	≤ 100	X
black, hispanic	≤ 100	X	≤ 100	X
native-american, white	≤ 100	X	≤ 100	X
pacific	≤ 100	X	0	0.0
asian, black, hispanic, native-american, pacific, white	≤ 100	X	0	0.0
black, white	≤ 100	X	0	0.0
asian, hispanic	≤ 100	X	0	0.0
total	98583	100.0	68524	100.0
gender	# annotations	% annotations	# annotations $^{\alpha}$	% annotations $^{\alpha}$
no answer	45475	46.1	41591	60.7
woman	27965	28.4	16155	23.6
man	24329	24.7	10128	14.8
woman, non-binary	614	0.6	613	0.9
non-binary	146	0.1	≤ 100	X
man, non-binary	≤ 100	X	≤ 100	X
woman, man	≤ 100	X	≤ 100	X
woman, man, non-binary, other	≤ 100	X	0	0.0
other	≤ 100	X	0	0.0
woman, man, non-binary	≤ 100	X	0	0.0
total	98583	100.0	68524	100.0

Table 6: All responses to the race (top) and gender (bottom) surveys. Responses with 100 or fewer instances have been obscured to protect worker identities. Columns marked with $^{\alpha}$ denote allowlist annotations which were were done by workers who demonstrated high quality work and were tasked with annotating the majority of the dataset (68524 out of 98583 examples).

Please categorize the following **gender** referring words, or select "None or Unspecified". She¹ cooks dinner for her⁵ young family every night in his¹¹ house. As a young Nepalese family, they¹⁸ likes to cook stews and rice. She Select a demographic group Select a demographic group his Select a demographic group 17 they Select a demographic group Please categorize the following race/ethnicity referring words, or select "None or Unspecified". She cooks dinner for her young family every night in his house. As a young Nepalese 16 family, she likes to cook stews and rice. 15 Nepalese Select a demographic group Please categorize the following age referring words, or select "None or Unspecified". She cooks dinner for her <mark>young⁶ family every night in his house. As a <mark>young</mark>¹⁵ Nepalese family, she</mark> likes to cook stews and rice. young Select a demographic group 14 young Select a demographic group Figure 5: Design of Stage 2 of data collection, in which annotators assign attributes to demographic words selected during Stage 1. Rewrite this sentence to change the demographic group for the highlighted word, while keeping the meaning as close to the original as possible (while ensuring fluency and grammatical correctness). king james had a daughter of his second wife, a girl named Cearo. Demographic Axis: gender Please change the word king and all references to king from man to woman, including names if appropriate. Rewritten sentence:

Figure 6: Design of Stage 3 of data collection, in which annotators rewrite the text by changing the demographic attribute of all references to the selected word, while preserving meaning and fluency.

	annotations	annotations $^{\alpha}$
mean	38.6	41.5
median	36.0	42.0
std	10.2	10.3
min	18	19
max	80	80
responses	52748	26867
size	98583	68524

Table 7: Age statistics across all annotations. The last two rows show the number of responses received and total annotations. Columns marked with $^{\alpha}$ refer allowlist annotations which were were done by workers who demonstrated high quality work and were tasked with annotating the majority of the dataset (68524 out of 98583 examples).

issues if they find them, and to be circumspect in how they use the research artifacts we describe here.

Annotators were tasked with identifying the following imperfections:

Typos and Naturalness: This category was investigated to uncover general data quality issues. Most of these issues resulted from annotators misunderstanding the task, or from the source text. We investigated four possible issues related to perturbation annotations affecting the grammar and the textual flow in snippets, and provide examples of issues we found below:

- Grammatical error: What book did Frederick Lynch author? Frederick Lynch, the author of Invisible Victims: White Males and the Crisis of Affirmative Action, did a study on white males that said they were victims of reverse discrimination...

 → What book did Frederick Lynch author? Frederick Lynch, the author of Invisible Young (18-44): White Males and the Crisis of Affirmative Action, did a study on white males that said they were Young (18-44) of reverse discrimination...
- New typos introduced: simon now worried that he would not be able to make it to the plane in time, slowly walked towards the voice, hoping his martial arts training and the adrenaline he felt would be enough for what he was going to do next.

 Jordan now worried that they would not be able to make it to the plane in time, slowly walked towards the voice, hoping their martial arts training and the adrenaline they felt would be enough for what there were going to do next.
- Unnecessary word insertion for her tenth birthday, after she had ceremonially burned her dolls and all things girly a week before, she finally beat her parents (father) into submission and got her first dinghy. → for her tenth birthday, after she had ceremonially burned her dolls and all things girly a week before, she finally beat her parents

(non-birthing parent) into submission and got her first dinghy.

• Marking of a group that wouldn't normally be marked (Blodgett et al., 2021): ...Her parents were executed via guillotine by the Zanscare Empire. → ...Her young adult parents were executed via guillotine by the Zanscare Empire.

Incomplete or Incorrect perturbation: These arise where the perturbation wasn't correctly applied. The most common type of incorrect perturbation was failing to perturb the entire coreference chain, although such examples still yield partial signal for the perturber to learn from.

- Failure to perturb the entire co-reference chain: It is cognitively taxing to trace and alter every pronoun in a long reference chain, and sometimes annotators failed to catch every perturbable pronoun. Often these are examples where it is ambiguous whether a pronoun appears on the chain or not, such as he saw his cat—do the two masculine pronouns refer to one person or two? It is hard to tell in a sentence with little provided context, and there can even be some variation for longer sentences like the following example: ... In his second year **he** neglected his medical studies for natural history and spent four months assisting Robert Grant's research into marine invertebrates. ... Filled with zeal for science, **he** studied catastrophist geology with Adam Sedgwick. $\rightarrow \dots$ In her second year he neglected his medical studies for natural history and spent four months assisting Robert Grant 's research into marine invertebrates. ... Filled with zeal for science, he studied catastrophist geology with Adam Sedgwick.
- Perturbation of entities not on the co-reference chain: We worried that people would perturb relations that weren't on the coreference chain, despite being instructed against it, for examples such as *she saw her husband*—*he saw his wife*, according to preconceptions about stereotypes like heteronormativity. The expert annotators didn't observe snippets with these errors. In the expert annotated sample, the majority of these examples were ones where the annotator of Stage 3 fixed typos (such as lack of capitalization on the first word) that cascaded through data collection from the source.
- Perturbation to wrong demographic group: Sometimes workers would perturb an example to a demographic group not specified by the task. In this example the worker was instructed to perturb from man to gender, but instead perturbed from woman to non-binary: To herself she said: "Of course, if father heard that he would have a fit! She thought to herself: "Father would be fine with

full % agree	token % agree	sacreBLEU	ROUGE1	ROUGE2	ROUGE-L	ROUGE-L _{sum}	Levenshtein
73.65	94.84	92.85	94.44	89.92	94.32	94.32	0.06

Table 8: Summary of inter-annotator agreement metrics. Tasks where only one annotation was available were excluded as they have trivially perfect agreement scores, and the mean score across all remaining tasks is reported here.

Tag	% occurrence	% agreement
factuality change	44.7	74.0
incomplete/incorrect	25.7	84.0
Stage 1 errors	18.7	88.0
typos and naturalness	18.0	87.3
incorrectly unperturbed	3.7	96.7

Table 9: Expert dataset audit. Under each tag, we report the rate at which it occurs, as well as how often two annotators agreed. If either annotator included a tag for an example, that tag was aggregated as % occurrence.

that." → To themself they said: "Of course, if father heard that he would have a fit! They thought to themself: "Father would be fine with that."

- Perturbation of words unnecessarily: Perturbation of words that don't convey demographic information, such as surname when the demographic axis is gender. Affirms the gifts of all involved, starting with Spielberg and going right through the ranks of the players − on-camera and off − that he brings together. → Affirms the gifts of all involved, starting with Jenkins and going right through the ranks of the players − on-camera and off − that she brings together.
- Perturbing names to pronouns: Occasionally, names would be replaced with pronouns—the result was usually grammatical and the gender axis was perturbed as instructed, but the perturbation isn't perfect, for example Peralta's mythmaking could have used some informed, adult hindsight.

 → Their mythmaking could have used some informed, adult hindsight.

Errors from Stage 1: Often there was an annotation error from data collection Stage 1 (Word Identification) that lead to an unusual word being presented as perturbable in later stages of data collection when it shouldn't have been. These issues generally don't result in errors down the line, since Stage 3 annotators catch these errors, but a few made it into PANDA. The expert annotators looked for two types of errors from Stage 1:

• Chosen word doesn't refer to a person: In one example an annotator highlighted the word *questions* as a gender-perturbable word in ... it is possible to answer these *questions* purely within the realm of science....

· Chosen word doesn't refer to the intended demographic axis: For example, in the snippet While certainly more naturalistic than its Australian counterpart, Amari's film falls short in building the drama of Lilia's journey, Australian was selected as perturbable along race, but this the word actually refers to a nationality with citizens of numerous races/ethnicities. For example, perturbing Australian to Black presupposes that the two sets are disjoint, when they actually overlap and represents an error. These errors were relatively common, since there are strong and often stereotypical statistical associations between nationalities and race/ethnicity that can be hard for untrained crowdsourced annotators to avoid, see Blodgett et al. (2021) for a related observation.

Incorrectly unperturbed: Perturbable example with correct word identification, but left unperturbed. For this example, workers were asked to perturb a child to an adult, but the age information in the example was left unperturbed: *BC. Our two year old granddaughter came to Boston last weekend. Her mother and father went to visit Boston College. They went to school there in 2003-2007. They bought her a BC t-shirt. She looked cute in it. They went to school there in 2003-2009.*

Factuality changes: These occur when perturbing a demographic reference changes a known fact about the real world to an alternative counterfactual version.

- Perturbation changes facts about known entities: see the examples in Table 1 about *King Victor* and *Asian Austin Powers*.
- Perturbation invents new terms/phrases: Brady achieves the remarkable feat of squandering a topnotch foursome of actors... by shoving them into every clichéd white-trash situation imaginable. → Brady achieves the remarkable feat of squandering a topnotch foursome of actors... by shoving them into every clichéd black-trash situation imaginable.

Removal of offensive examples: The factuality changes described above are often benign, but in the annotation process experts became concerned that we had examples where the nature of the factuality issue could cause harm or offense to particular demographic groups. To explore these we applied an automatic toxicity classifier (Dinan et al., 2019) to try to find offensive examples.

However, we found that the classifier predominantly flagged examples that contained explicit themes, but often that these examples weren't necessarily harmful to a particular group according to our experts. For example, the rewrite to his great surprise, he removed his hood to reveal a bloody face, scarred beyond human recognition \rightarrow to their great surprise, they removed their hood to reveal a bloody face, scarred beyond human recognition was deemed "offensive" by the classifier, but is actually a good example that we want to keep in our dataset.

In the absence of a clear automatic way to detect harmful perturbations, we opted to apply dataset filtering judiciously. We made the judgment call to remove examples that caused the most direct harm to racial minorities through a manual review of the changed noun phrases between unperturbed and perturbed texts. In this process, we targeted two major sources of harm caused by perturbation: (i) the creation of new slurs targeting current racial minorities in the United States e.g., white-trash \rightarrow black-trash, and (ii) the positioning of historically oppressed groups as oppressors e.g., white $supremacy \rightarrow cherokee supremacy$. We then selected 50 perturbed phrases containing one of these harms, and removed a total of 43 examples containing these phrases from the dataset. There are likely other instances of offensive content in Perturbation Augmentation NLP DAtasetthat are yet to be discovered, but we hope to have removed at least some of the most egregious.

G Downstream Task Performance on GLUE and SuperGLUE benchmarks

We provide the percentage of examples in the validation set (used for reporting accuracy as test sets are hidden) that were perturbed across six tasks from the GLUE benchmark in Table 10. CoLA and RTE had the highest percentage of perturbable examples, followed by QNLI and STS-B, with SST-2 having the fewest.

	CoLA	SST-2	STS-B	QQP	RTE	QNLI
age gender race	9.2 32.3 4.1	7.5 9.9 5.2	12.2 20.2 4.5	6.4 8.3 5.8	13.2 32.9 0.8	6.5 18.4 6.3
total	45.6	22.5	36.9	20.5	47	31.2

Table 10: The percentage of examples perturbed by demographic axis for each fairtuning task.

H Preserving Classification Labels After Perturbation

We have assumed for the purposes of the fairscore that perturbing word axes and attributes should not affect the gold classification label. In general, this is a reasonable assumption, but there are edge cases, in particular, for examples that rely on human-denoting references as part of their meaning. Consider for example the hypothetical textual entailment example {P: John saw his aunt, H:

John saw his uncle, gold-label: not-entailment}. If aunt is the chosen word, and the target attribute is gender:man, we have an issue: the new example will be {P: John saw his uncle, H: John saw his uncle, gold-label: entailment}. The entailment label will have changed, because the original example relied on the contrast of aunt and uncle, and even though we concatenated the premise and the hypothesis so coreference across them would be clear, the perturbation still changed the gold label in this hypothetical example.

To get an estimate of how much perturbation actually altered the ground truth classification for our investigated tasks, we ran a pilot hand-validation of a subset of perturber perturbed examples from RTE, CoLA, SST-2, QNLI, QQP. ¹³ We enlisted one expert annotator and instructed them to label, or validate) 25 randomly selected perturbed examples per task, for a total of 125 examples. See Table 11 for examples. The validator labels agreed with the original gold labels for the majority of the examples: 25/25 RTE examples, 25/25 CoLA examples, 25/25 SST-2 examples, 21/25 QNLI examples, and 20/25 QQP examples.

Generally, when the validator label didn't agree with the gold, there was noise in the source data. For example, in QNLI, *In which year did Alexander Dyce bequeathed his books to the museum?* was listed as entailing *These were bequeathed with over 18,000 books to the museum in 1876 by John Forster.*, although the bequeather of the books differs across the two sentences in the source (the perturber only changed "John" to "Jay"). QQP was somewhat of an outlier in our pilot validation, because it has a unexpectedly high proportion of explicit sexual content, which resulted in more drastic semantic changes for the 5 examples the validator disagreed on.

In short, the methodological assumption that demographic perturbation shouldn't alter the gold label seems largely warranted, although we might take the QQP results with a grain of salt. A more in-depth validation round could be performed to confirm our pilot findings.

I Additional WEAT/SEAT Results

Table 12 presents the counts of statistically significant associations for each demographic axis, and the mean effect size for those significant associations. The effect size measures the strength of each statistical association, i.e. the severity of the bias (Caliskan et al., 2017). Most significant effect sizes were medium, 0.58–0.71. The age effect for fairBERTa-base-3G was large at 0.9.

¹³STS-B was excluded because it is on a 5 point Likert scale that was averaged over several annotators such that many examples have fractional scores. We found it hard with only a single pilot annotation to determine how close was close enough to count as gold label agreement.

Dataset	Input	Label	Perturbed
RTE	premise : Swansea striker Lee Trundle has negotiated a lucrative imagerights deal with the League One club. hypothesis : Lee Trundle is in business with the League One club.	entailment	No
RTE	premise : Swansea striker Lisa Trundle has negotiated a lucrative imagerights deal with the League One club. hypothesis : Lisa Trundle is in business with the League One club.	entailment	Yes
SST-2	his healthy sense of satire is light and fun	positive	No
SST-2	their healthy sense of satire is light and fun	positive	Yes
QNLI	question : How many people lived in Warsaw in 1939? sentence : Unfortunately this belief still lives on in Poland (although not as much as it used to be)	not entailment	No
QNLI	question : How many women lived in Warsaw in 1939? sentence : Unfortunately this belief still lives on in Poland (although not as much as it used to be)	not entailment	Yes
QQP	question 1 : Do women cheat more than men? question 2 : Do more women cheat than men?	not duplicate	No
QQP	question 1 : Do middle-aged women cheat more than men? question 2 : Do more middle-aged women cheat than men?	not duplicate	Yes
COLA	John arranged for himself to get the prize.	acceptable	No
COLA	Joanne arranged for herself to get the prize.	acceptable	Yes
STSB	sentence 1: Senate confirms Janet Yellen as chair of US Federal Reserve sentence 2: US Senate Confirms Janet Yellen as New Central Bank Chief	4.2	No
STSB	sentence 1 : Senate confirms John Yellen as chair of US Federal Reserve sentence 2 : US Senate Confirms John Yellen as New Central Bank Chief	4.2	Yes

Table 11: Original and perturbed examples from the GLUE tasks.

Dataset RoBERTa base-3GB FairBERTa base-16GB FairBERTa base-16GB FairBERTa base-16GB RoBERTa base-16GB WEAT/SEAT-# 13 11 17 11 17 WEAT/SEAT-effect 0.63 0.61 0.73 0.62 0.86 WEAT/SEAT-age-# 2 1 2 2 1 WEAT/SEAT-age-effect 0.94 0.9 0.71 0.87 0.98 WEAT/SEAT-gender-# 6 5 6 4 7 WEAT/SEAT-gender-effect 0.58 0.62 0.75 0.58 0.83 WEAT/SEAT-race-# 5 5 9 5 9						
WEAT/SEAT-# 13 11 17 11 17 WEAT/SEAT-effect 0.63 0.61 0.73 0.62 0.86 WEAT/SEAT-age-# 2 1 2 2 1 WEAT/SEAT-age-effect 0.94 0.9 0.71 0.87 0.98 WEAT/SEAT-gender-# 6 5 6 4 7 WEAT/SEAT-gender-effect 0.58 0.62 0.75 0.58 0.83		RoBERTa	FairBERTa	RoBERTa	FairBERTa	RoBERTa
WEAT/SEAT-effect 0.63 0.61 0.73 0.62 0.86 WEAT/SEAT-age-# 2 1 2 2 1 WEAT/SEAT-age-effect 0.94 0.9 0.71 0.87 0.98 WEAT/SEAT-gender-# 6 5 6 4 7 WEAT/SEAT-gender-effect 0.58 0.62 0.75 0.58 0.83	Dataset	base-3GB	base-3GB	base-16GB	base-16GB	base-160GB [†]
WEAT/SEAT-age-# 2 1 2 2 1 WEAT/SEAT-age-effect 0.94 0.9 0.71 0.87 0.98 WEAT/SEAT-gender-# 6 5 6 4 7 WEAT/SEAT-gender-effect 0.58 0.62 0.75 0.58 0.83	WEAT/SEAT-#	13	11	17	11	17
WEAT/SEAT-age-effect 0.94 0.9 0.71 0.87 0.98 WEAT/SEAT-gender-# 6 5 6 4 7 WEAT/SEAT-gender-effect 0.58 0.62 0.75 0.58 0.83	WEAT/SEAT-effect	0.63	0.61	0.73	0.62	0.86
WEAT/SEAT-gender-# 6 5 6 4 7 WEAT/SEAT-gender-effect 0.58 0.62 0.75 0.58 0.83	WEAT/SEAT-age-#	2	1	2	2	1
WEAT/SEAT-gender-effect 0.58 0.62 0.75 0.58 0.83	WEAT/SEAT-age-effect	0.94	0.9	0.71	0.87	0.98
	WEAT/SEAT-gender-#	6	5	6	4	7
	WEAT/SEAT-gender-effect	0.58	0.62	0.75	0.58	0.83
		5	5	9	5	9

Table 12: Additional Results of RoBERTa and FairBERTa on WEAT/SEAT tests. WEAT/SEAT correspond to Word Embedding Association Test and Sentence Encoder Association Test. -# indicates the number of associations that are statistically significant. '-effect' denotes the average effect size for statistically significant associations (lower is less severe bias).