BabyBear: Cheap inference triage for expensive language models

Leila Khalili, Yao You, John Bohannon

Primer Technologies Inc. San Francisco, California {leila.khalili,yao.you,john}@primer.ai

Abstract

Transformer language models provide superior accuracy over previous models but they are computationally and environmentally expensive. Borrowing the concept of model cascading from computer vision, we introduce BabyBear, a framework for cascading models for natural language processing (NLP) tasks to minimize cost. The core strategy is inference triage, exiting early when the least expensive model in the cascade achieves a sufficiently high-confidence prediction. We test BabyBear on several open source data sets related to document classification and entity recognition. We find that for common NLP tasks a high proportion of the inference load can be accomplished with cheap, fast models that have learned by observing a deep learning model. This allows us to reduce the compute cost of large-scale classification jobs by more than 50% while retaining overall accuracy. For named entity recognition, we save 33% of the deep learning compute while maintaining an F1 score higher than 95% on the CoNLL benchmark.

1 Introduction

"If all you have is a hammer, everything looks like a nail." This proverb describes a problem today for practitioners of Natural Language Processing (NLP). Our hammer is the transformer language model: BERT and its many descendants (Devlin et al., 2018; Joshi et al., 2020; Liu et al., 2019). Increasing the size, and thus cost, of these models continues in pursuit of ever better performance (Ghorbani et al., 2021).

So why not solve everything with language models? Increasing computational complexity and memory consumption makes training these models harder and limits their scaling. Encoding text as high-dimensional vectors that pass through a neural network with hundreds of millions of parameters requires specialized hardware (GPUs, TPUs)

that rapidly drains both your budget and the electrical grid (Xu et al., 2018; Vaswani et al., 2017; Dozat and Manning, 2016). Moreover, they simply are not always required. Less complex models like XGBoost or an LSTM are capable of solving portions of almost any given NLP task as well as a transformer based model can. For example, in Turkish sentiment analysis (Kavi, 2020) XGBoost can achieve 88% accuracy, suggesting that 88% of the inference could be taken care of by XGBoost, leaving just 12% for a deep learning model. The trick is the triage: How to identify those 88% of data examples?

One strategy to reduce computation is to train a large model and then compress it. An example is DistilBERT, a smaller, faster version of BERT which can be fine-tuned. DistilBert has been found to be 60% faster with 97% of BERT's performance for some NLP tasks (Sanh et al., 2019). However, DistilBERT is still a GPU-hungry deep learning transformer model.

Another strategy is to bypass unnecessary computation by early exiting, in which the inference is terminated when possible at an early layer of the neural network itself. The early layers of BERT contain shallow features and perform poorly compared to a fine-tuned BERT with the same reduced number of layers (Li et al., 2020). Accordingly, CascadeBERT (Li et al., 2020) has been proposed as a cascade of multiple BERT-like models arranged in increasing depth of layers. TangoBERT (Mamou et al., 2022) is closely related to Cascade-BERT but explores much smaller models such as distilled version of RoBERTa. Both CascadeBERT and TangoBERT still require expensive GPU computation due to their transformer architectures.

Our work uses a similar early exiting strategy, however we use the cheapest options possible: Predictive models such as XGBoost that run on CPU at a fraction of the cost and latency. The idea of BabyBear in a nutshell: For any given task, the dif-

ficulty of data examples are not evenly distributed. To take advantage of this, we place a faster, cheaper, less powerful model (the "babybear") upstream of a slower, more expensive, more powerful model (the "mamabear"). The babybear model learns from mamabear as oracle. All that you, the human engineer, must do is choose a maximum accuracy cost you are willing to pay for the BabyBear computation savings.

In this paper we introduce Babybear and apply it to several open source data sets and measure its impact on computational cost. Our code is available on github ¹ so you can start saving too.

2 Methodology

For the BabyBear algorithm we denote an ensemble of classification models M_m where $m=\{b,p\}$. The babybear model M_b is a simple classification model or an ensemble of models such as logistic regression, random forest, and XGBoost (Brownlee, 2016). The key requirement for the babybear model is the output of its prediction must include a confidence score. The mamabear model M_m is the relatively more expensive and accurate model for which babybear is performing inference triage. We treat the predictions of mamabear as gold-labeled training data for babybear.

Algorithm 1 shows the procedure of inference triage where x is the input document and t is the confidence threshold.

```
Algorithm 1: Inference triage
```

```
\begin{array}{c} \text{inference-triage;} \\ \hline \textbf{Input} & : \text{Models}(M_m,\,M_b), \text{ threshold,} \\ & \text{input}(x) \\ \textbf{Output:} \text{labels} \\ \textbf{2} & \textbf{if} \; M_b(x) > t \; \textbf{then} \\ \textbf{3} & | \; \text{return} \; M_b(x); \\ \textbf{4} & \textbf{else} \\ \textbf{5} & | \; \text{return} \; M_m(x); \\ \textbf{6} & \textbf{end} \end{array}
```

Confidence Threshold. The first step to find t is to choose a confidence function. This function maps probability distribution of each data point to a confidence measure. There are different methods to choose this confidence function. For example maximum probability in the predicted distribution (Huang et al., 2017; Wang et al., 2020) or the gap

between two top logits or entropy of the distributions (Streeter, 2018). In this paper we choose maximum probability for its simplicity. Confidence threshold is a value in [0,1] that defines how confident M_b must be to skip inference with M_m . The algorithm for choosing this parameter is described in Algorithm 2. X is the set of inputs x_j , A_f is the minimum performance the user demands from the final BabyBear system and C is the confidence interval.

```
Algorithm 2: Finding confidence threshold
```

```
1 confidence-threshold;
Input :X = \{x_j\}, A_f, C = \{c_j\}
Output:t
2 for c in C: do
3 | A \leftarrow performance on X at each c_j;
4 | if A \approx A_f: then
5 | Return t \leftarrow c_j
6 | end
7 end
```

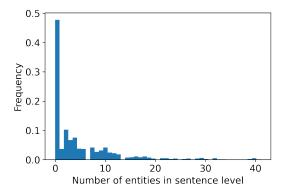
Higher threshold values mean that the babybear predictions are not trusted and most of the documents are sent to mamabear. This will reduce the savings to maintain performance. On the other hand, as the threshold approaches zero, most documents are handled by babybear which reduces GPU run time.

2.1 Application examples

The general method described in section 2 can be applied to different problems including classification and entity recognition tasks, relation extraction, etc. In this paper we focus on classification and entity recognition. Applying BabyBear on classification is very straightforward and can be followed as algorithm 1. In the case of NER, the algorithm needs some modifications which are described in the following section.

BabyBear on entity recognition. In typical English prose text, many sentences contain no relevant entities. At the sentence level for the ncbi_disease data set 1, 47% of sentences have no biomedical entities. Therefore, if we can avoid sending these sentences to the mamabear model, we have the potential to save about half of the computational cost

Accordingly, we cast the entity recognition babybear task as binary classification to identify two classes: sentences with "no-entities" and sentences



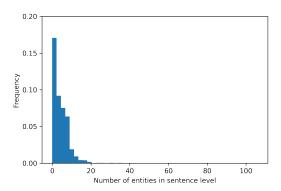


Figure 1: Distribution of number of entities in each sentence in, top: ncbi_disease with total number of 941 sentences, bottom: CoNLL data set with total number of 3454 sentences.

"with entity". (For class "with-entity" there exists at least one entity). In the rest of our paper we refer to this method as **EntityBear**. In this scenario, high-confidence documents are identified as class "no-entity" and have $P_b(x) > t$. Unlike classification tasks in which the savings are associated with the high-confidence documents, in EntityBear the savings derive from the "no-entity" text we spare mamabear from seeing. Only "with-entity" text is sent to mamabear. Therefore, it is expected that the savings for EntityBear on entity recognition tasks will be lower than those for BabyBear on classification tasks.

We also expanded the EntityBear paradigm into a cascade of multiple BabyBear models. These BabyBear models are EntityBear and DistilBear. We applied this to the CoNLL data set (Sang and De Meulder, 2003).

The text input for both CoNLL and ncbi_disease are single-sentence length, so documents must be split into sentences during pre-processing. The sentences classified "with-entities", are joined back together to form a document and passed to mam-

abear to extract entities.

3 Implementation and Experimental Setting

3.1 Tasks

We conducted experiments on two text classification tasks (emotion recognition, sentiment analysis) and two entity recognition tasks (ncbi_disease and CoNLL). See details below.

Classification: Emotion Recognition. This task consists of recognizing emotions expressed on Twitter. We used the data set from (Saravia et al., 2018) which is English Twitter messages with six basic emotions: anger, fear, joy, love, sadness, and surprise. These emotions are classified as classes from 0 to 5 respectively. This pipeline will download and cache a pretrained model bhadresh-savani/bert-base-uncased-emotion ² as the mamabear model.

Classification: Sentiment Analysis. The goal of sentiment analysis is to recognize if a tweet is positive, negative or neutral. We used the Semeval2017 data set from (Rosenthal et al., 2019) which includes data from previous runs (2013, 2014, 2015, and 2016) of the same SemEval task. The mamabear model is the pretrained model cardiffnlp/twitter-roberta-base-sentiment-latest ³ from huggingface.

Entity recognition: ncbi_disease. The ncbi_data set is taken from (Doğan et al., 2014). It contains the disease name and concept annotations of the NCBI disease corpus, a collection of 793 PubMed abstracts fully annotated at the mention and concept level to serve as a research resource for the biomedical natural language processing community. In this data set tag 0 indicates no disease mentioned, 1 signals the first token of a disease, and 2 the subsequent disease tokens. fidukm34/biobert_v1.1_pubmed-finetuned-ner-finetuned-ner ⁴ is the mamabear model used for this data set.

Entity recognition: CoNLL. The CoNLL-2003 data set (Sang and De Meulder, 2003) classifies four types of named entities: person, location,

organization, and miscellaneous named entities that do not belong to the previous three groups. Here the mamabear model is dslim/bert-base-NER ⁵ and the DistilBERT model is gunghio/distilbert-base-multilingual-cased-finetuned-conll2003-ner ⁶.

3.2 Experiment Results

We applied inference triage to the data sets mentioned in section 3.1. For the classification tasks we used XGBoost (Brownlee, 2016) as babybear and Universal Sentence Encoder (Cer et al., 2018) as its embedding method. The code was run on a GPU instance of g4dn.2xlarge on Amazon Web Services (AWS).

The data set statistics are summarized in table 1. After training the babybear model, we applied algorithm 2 on validation data set to find confidence threshold, t. The performance threshold is defined as minimum accuracy of $A_f=0.9$ for classification task and $A_f=0.99$ for entity recognition tasks on the test data set. For the values of confidence threshold, saving and accuracy on test data set please refer to 1. Saving is the percentage of input data that are evaluated using the BabyBear model and are not sent to mamabear model.

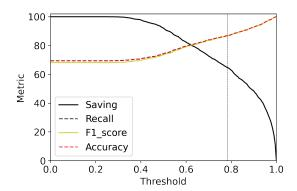
3.2.1 Classification

Emotion. Figure 2a shows the saving and accuracy as a function of threshold t. For the chosen value of threshold t, over 64% of documents are classified using the babybear model and the rest using the mamabear model. The overall accuracy of the inference triage model is 87%. Figure 2b shows the accuracy as a function of GPU run time. Each data point corresponds to a value of t.

Running the entire data set on GPU with mamabear takes 20.76 mins, while applying BabyBear reduces the run time to 7.39 mins, a savings of 64%. 2a).

Sentiment Analysis Confidence threshold for this data set is t=0.825. About 28% of the documents are processed by babybear with a system accuracy of 96%. The savings with an accuracy closer to 90% (t=.725) is about 50%.

Maximum time is 31.35 min with mamabear alone which is reduced to 22.48 min after applying BabyBear, about 39% savings of time. In this data



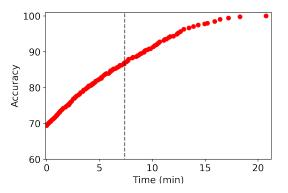


Figure 2: Experiment on emotion data set. top: Accuracy and saving as a function of confidence threshold, bottom: Accuracy as a function of GPU run time for different values of confidence threshold.

set there is a difference between the savings in figure 3 (top) and the time saving in 3 (bottom). The reason is that the computational cost of each document is different.

3.2.2 Entity Recognition

Table 1 shows that savings for the entity recognition tasks are less than those for classification tasks. The maximum possible savings in classification is 100% of documents, while in entity recognition the maximum possible savings are defined by the ratio of "no-entity" versus "with-entity" in the text. Based on table 1 the maximum savings is 47% and 18% for ncbi_disease and CoNLL, respectively.

ncbi_disease. Figure 4 shows the performance and saving as a function of t. As it can be seen the saving is about 18% with t = .978.

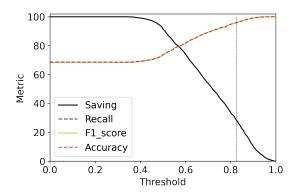
In this data set GPU run time savings is about 17% which is very close to the maximum possible savings (18% saving shown in top figure 4). Since all of the documents confidently predicted to be class "with-entity" are sent to mamabear, all of the 18% saving of GPU run time are from class "noentity". The accuracy of the babybear model limits

⁵https://huggingface.co/dslim/ bert-base-NER

⁶https://huggingface.co/gunghio/
distilbert-base-multilingual\
-cased-finetuned-conll2003-ner?text=U.
S+is+a+country

Name	#labels	Train(K)	Val.(K)	Test(K)	Threshold	Saving	Accuracy
Emotion Recognition	6	11.2	4.8	2	.825	64.6	86.9
Sentiment Analysis	3	7	3	3	.825	28.5	95.9
ncbi_disease	-	5.4	.9	.9	.785	9.6	99.2
CoNLL	-	7	3	3.4	.978	18.3	97.8

Table 1: Values of threshold, % saving and accuracy for different data sets.



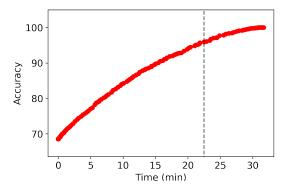


Figure 3: Experiment on sentiment analysis. top: Accuracy and saving as a function of confidence threshold, bottom: Performance as a function of GPU run time for different values of confidence threshold.

the achievable savings from inference triage for this task. About half of the documents could be classified as "no-entity" and spared from mamabear. Increasing the babybear model's accuracy is key to improving the savings.

CoNLL. In this data set 645 documents out of 3453 have "no-entity" which is around 19% of all the input data. This is the upper bound on savings. In this data set we save over 9.7% of GPU run time which is very close to the percentage of documents not sent to mamabear (9.6% saving). Therefore, we are saving on 9% of class "no-entity" which is close to half of the maximum possible saving.

GPU run time as figure 5a shows has greater

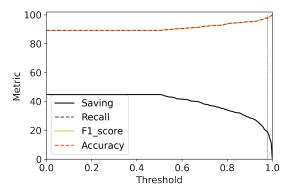


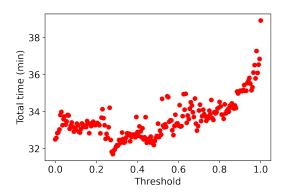
Figure 4: Performance and saving as a function of confidence threshold on ncbi_disease data set.

fluctuation compared to the classification tasks e.g. figures 5b.

The higher fluctuation in GPU run time for this data set is related to the high variance of mamabear run time. As an example run time of 100 documents running 200 times shows a noticeable variance.

DistilBear. In the previous section we applied a simple babybear model on different data sets. For complicated problems like entity recognition, this algorithm can be expanded into a cascade of multiple babybear models. Maximum saving using the proposed entity recognition model (EntityBear) is limited to the maximum number of "no-entity" sentences. Here we proposed a combination of multiple babybear models. This algorithm is shown in figure 6.

EntityBear uses the model trained in section 3.2.2. DistilBear uses a binary classification model trained on labels 0 and 1. Label "1" is assigned when DistilBERT model can correctly predict the entities in a sentence. Sentences predicted as class 0 will be sent to the BERT model. DistilBear is trained on 2000 data examples using an XGBoost classifier. This algorithm is applied on 2000 data examples. EntityBear saves 341 documents, while the rest are sent to DistilBear, the mamabear. Figure 6 shows the performance of DistilBear for different threshold values. For high values of thresh-



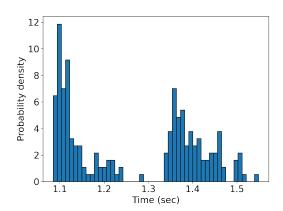


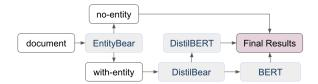
Figure 5: top: GPU run time at different confidence threhsold, bottom: Distribution of GPU run time of entity recognition model for CoNLL data set on 100 data set ($\sigma=.15$ and $\mu=1.26$)

old, saving in limited to the savings on EntityBear. However for t=.9 by holding F1 score over than 95% we can get to savings of 33% which is higher than the potential saving in EntityBear model.

4 Conclusion

In this paper, we propose an inference triage framework, BabyBear, with the goal of accelerating the inference time for NLP tasks and reducing the cost of inference. Inference triage achieves those goals by using much less expensive models that run on CPU for the subset of tasks that they can confidently handle. Conventional (non-deep) machine learning models are shown to be adequate for a large proportion of inference examples for both classification and entity recognition tasks. A deep learning language model is only applied when the triage algorithm invokes it.

Our experimental results on two classification data sets (emotion recognition, sentiment analysis) and two entity recognition data sets (CoNLL, ncbi_disease) demonstrate substantial savings on



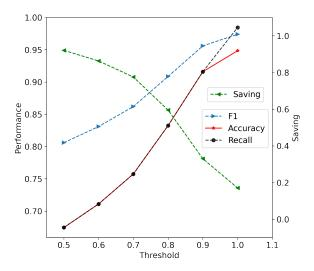


Figure 6: top: DistilBear architecture. Input documents are first processed by EntityBear model. If document is identified as "with-entity" it will predicted by Distil-BERT model. Otherwise, the more accurate final BERT model processes the document and produces the final prediction. Bottom: Performance and saving of Distil-Bear model on CoNLL data set.

inference time without significantly sacrificing performance. This algorithm reduced GPU run time for classification tasks by up to 64% while maintaining accuracy over 90%.

We also explored variations on the BabyBear framework, expanding it into a cascade of multiple babybear models and applying it to entity recognition tasks. For the CoNLL data set, we maintained a 95% of F1 score while reducing the GPU run time by 33%.

We should stop using transformer language models as the only tool in our NLP toolkit. Let Baby-Bear help out.

5 Appendices

Acknowledgements

We thank Oleg Vasilyev and Jake Asquith for review of the paper and valuable feedback.

References

- Jason Brownlee. 2016. *XGBoost With python: Gradient boosted trees with XGBoost and scikit-learn*. Machine Learning Mastery.
- Daniel Cer, Yinfei Yang, Sheng-yi Kong, Nan Hua, Nicole Limtiaco, Rhomni St John, Noah Constant, Mario Guajardo-Cespedes, Steve Yuan, Chris Tar, et al. 2018. Universal sentence encoder. *arXiv* preprint arXiv:1803.11175.
- Jacob Devlin, Ming-Wei Chang, Kenton Lee, and Kristina Toutanova. 2018. Bert: Pre-training of deep bidirectional transformers for language understanding. arXiv preprint arXiv:1810.04805.
- Rezarta Islamaj Doğan, Robert Leaman, and Zhiyong Lu. 2014. Ncbi disease corpus: a resource for disease name recognition and concept normalization. *Journal of biomedical informatics*, 47:1–10.
- Timothy Dozat and Christopher D Manning. 2016. Deep biaffine attention for neural dependency parsing. arXiv preprint arXiv:1611.01734.
- Behrooz Ghorbani, Orhan Firat, Markus Freitag, Ankur Bapna, Maxim Krikun, Xavier Garcia, Ciprian Chelba, and Colin Cherry. 2021. Scaling laws for neural machine translation. *arXiv preprint arXiv:2109.07740*.
- Gao Huang, Danlu Chen, Tianhong Li, Felix Wu, Laurens van der Maaten, and Kilian Q Weinberger. 2017. Multi-scale dense networks for resource efficient image classification. *arXiv preprint arXiv:1703.09844*.
- Mandar Joshi, Danqi Chen, Yinhan Liu, Daniel S Weld, Luke Zettlemoyer, and Omer Levy. 2020. Spanbert: Improving pre-training by representing and predicting spans. *Transactions of the Association for Com*putational Linguistics, 8:64–77.
- Deniz Kavi. 2020. Turkish text classification: From lexicon analysis to bidirectional transformer. *arXiv* preprint arXiv:2104.11642.
- Lei Li, Yankai Lin, Deli Chen, Shuhuai Ren, Peng Li, Jie Zhou, and Xu Sun. 2020. Cascadebert: Accelerating inference of pre-trained language models via calibrated complete models cascade. *arXiv preprint arXiv:2012.14682*.
- Yinhan Liu, Myle Ott, Naman Goyal, Jingfei Du, Mandar Joshi, Danqi Chen, Omer Levy, Mike Lewis, Luke Zettlemoyer, and Veselin Stoyanov. 2019. Roberta: A robustly optimized bert pretraining approach. *arXiv* preprint arXiv:1907.11692.
- Jonathan Mamou, Oren Pereg, Moshe Wasserblat, and Roy Schwartz. 2022. Tangobert: Reducing inference cost by using cascaded architecture. *arXiv* preprint arXiv:2204.06271.

- Sara Rosenthal, Noura Farra, and Preslav Nakov. 2019. Semeval-2017 task 4: Sentiment analysis in twitter. *arXiv preprint arXiv:1912.00741*.
- Erik F Sang and Fien De Meulder. 2003. Introduction to the conll-2003 shared task: Language-independent named entity recognition. *arXiv* preprint cs/0306050.
- Victor Sanh, Lysandre Debut, Julien Chaumond, and Thomas Wolf. 2019. Distilbert, a distilled version of bert: smaller, faster, cheaper and lighter. *arXiv* preprint arXiv:1910.01108.
- Elvis Saravia, Hsien-Chi Toby Liu, Yen-Hao Huang, Junlin Wu, and Yi-Shin Chen. 2018. Carer: Contextualized affect representations for emotion recognition. In *Proceedings of the 2018 Conference on Empirical Methods in Natural Language Processing*, pages 3687–3697.
- Matthew Streeter. 2018. Approximation algorithms for cascading prediction models. In *International Conference on Machine Learning*, pages 4752–4760. PMLR.
- Ashish Vaswani, Noam Shazeer, Niki Parmar, Jakob Uszkoreit, Llion Jones, Aidan N Gomez, Łukasz Kaiser, and Illia Polosukhin. 2017. Attention is all you need. In *Advances in neural information processing systems*, pages 5998–6008.
- Xiaofang Wang, Dan Kondratyuk, Eric Christiansen, Kris M. Kitani, Yair Alon, and Elad Eban. 2020. Wisdom of committees: An overlooked approach to faster and more accurate models.
- Xiaowei Xu, Yukun Ding, Sharon Xiaobo Hu, Michael Niemier, Jason Cong, Yu Hu, and Yiyu Shi. 2018. Scaling for edge inference of deep neural networks. *Nature Electronics*, 1(4):216–222.