DDAC-SpAM: A Distributed Algorithm for Fitting High-dimensional Sparse Additive Models with Feature Division and Decorrelation

Yifan He¹, Ruiyang Wu², Yong Zhou³, and Yang Feng²

¹Department of Statistics, The Chinese University of Hong Kong ²Department of Biostatistics, School of Global Public Health, New York University

³Academy of Statistics and Interdisciplinary Sciences and School of Statistics, East China Normal University

Abstract

Distributed statistical learning has become a popular technique for large-scale data analysis. Most existing work in this area focuses on dividing the observations, but we propose a new algorithm, DDAC-SpAM, which divides the features under a high-dimensional sparse additive model. Our approach involves three steps: divide, decorrelate, and conquer. The decorrelation operation enables each local estimator to recover the sparsity pattern for each additive component without imposing strict constraints on the correlation structure among variables. The effectiveness and efficiency of the proposed algorithm are demonstrated through theoretical analysis and empirical results on both synthetic and real data. The theoretical results include both the consistent sparsity pattern recovery as well as statistical inference for each additive functional component. Our approach provides a practical solution for fitting sparse additive models, with promising applications in a wide range of domains.

Keywords: Divide, decorrelate and conquer; Feature space partition; Consistency; Variable selection; Additive model.

He and Wu contribute equally to this work.

1 Introduction

In modern statistics and computing practices, there exists a common bottleneck that complex data with unprecedented size cannot fit into memory nor be analyzed within reasonable time on a single machine. One popular solution is distributed statistical learning which works by distributing the learning task to different machines and combining the estimates afterward (Boyd et al., 2011; Zhang et al., 2012; Lee et al., 2017). According to the way of partitioning the dataset, we call a method *observation-distributed* or *feature-distributed*. Substantial progress has been made on the former type that partitions observations into subsets and then fits the same model using each subset with the same features in different machines. Most of the literature focuses on the massive linear or generalized linear models (Chen and Xie, 2014; Battey et al., 2018; Zhang et al., 2015; Zeng and Lin, 2015; Tang et al., 2016; Zhao et al., 2016; He et al., 2016; Lee et al., 2017; Shi et al., 2018). For nonparametric inference, the existing studies include a partial linear model (Zhao et al., 2016) and nonparametric regression model (Zhang et al., 2013). However, to the best of our knowledge, the feature-distributed statistical learning method, especially for high dimensional nonparametric regression, still remains to be developed.

In this paper, we propose a *feature-distributed* algorithm for sparse additive model with potentially massive number of covariates $(p \gg n)$. This problem can be formulated as follows: we are given n observations with response $y_i \in \mathbb{R}$ and covariates $\{x_{i1}, \ldots, x_{ip}\} \in \mathbb{R}^p$ for $i = 1, \ldots, n$. The goal is to fit the additive model (Stone, 1985)

$$y_i = \sum_{j=1}^p f_j(x_{ij}) + \varepsilon_i, \tag{1}$$

where the number of covariates p can grow much faster than the sample size n with $log(p) = n^{v}$ for some $v \in (0, 1)$. What makes the high dimensional inference possible is the sparsity assumption where only a small subset of $\{f_j, j = 1, ..., p\}$ are nonzero functions. Many sparsity-promoted estimators have been proposed for (1) (Aerts et al., 2002; Ravikumar et al., 2009;

Meier et al., 2009; Koltchinskii and Yuan, 2010; Huang et al., 2010; Raskutti et al., 2012; Yuan and Zhou, 2016; Petersen et al., 2016; Sadhanala and Tibshirani, 2019). Since sparse additive models (SpAM) are essentially a functional version of the group lasso, Ravikumar et al. (2009) borrowed ideas from the sparse linear model and proposed a corresponding algorithm for solving the problem

$$\min_{\beta_j \in \mathbb{R}^{d_n}, j=1,\dots,p} \frac{1}{2n} \left\| Y - \sum_{j=1}^p \Psi_j \beta_j \right\|_2^2 + \lambda \sum_{j=1}^p \sqrt{\frac{1}{n} \beta_j^{\mathrm{T}} \Psi_j^{\mathrm{T}} \Psi_j \beta_j}.$$

where $\beta_j = (\beta_{j1}, \dots, \beta_{jd_n})^{\mathrm{T}}$ is a length- d_n vector of coefficients, and $\Psi_j = (\psi_{j1}, \dots, \psi_{jd_n})$ is an $n \times d_n$ matrix of the truncated set of orthogonal basis functions for f_j evaluated at the training data. Minimax optimal rates of convergence were established in Raskutti et al. (2012) and Yuan and Zhou (2016). Other extensions of the high dimensional additive model have been proposed by Lou et al. (2016); Sadhanala and Tibshirani (2019); Petersen and Witten (2019) and Haris et al. (2022).

Considering datasets of massive dimensions that the computational complexity or memory requirements cannot fit into one single computer, the aforementioned frameworks for additive models are not directly applicable. A distributed solution and the decentralized storage of datasets are necessary. Most works on distributed statistical inference assume that the data is partitioned by observations, because of the good theoretical properties of the averaged estimators. However, under the high-dimensional additive model, the spline basis functions are constructed from the whole sample. Besides, each component is represented by a group of basis functions which results in an even higher dimension of the design matrix than the number of observations. It is thus desirable to seek feature-distributed algorithms. But feature-distributed studies are scarce, partially due to the fact that the feature distribution process which ignores the correlation between covariates could lead to incorrect inference. Indeed, dividing feature space directly usually leads to misspecified models and ineradicable bias.

Next, we review several works on feature distributed methods. Inspired by group testing, Zhou et al. (2014) proposed a *parallelizable feature selection* algorithm. They randomly sectionalized features repeatedly for tests and then ranked the features by the test scores. This attempt can boost efficiency but its success heavily depends on the correlation structure of covariates. Song and Liang (2015) proposed a Bayesian variable selection approach for ultrahigh dimensional linear regression models based on splitting feature set into lower-dimensional subsets and screening important variables respectively with the marginal inclusion probability for final aggregation. Similar treatments can be found in the Yang et al. (2016), although in the final stage they utilized the *sketch* approach for further selection. The efficiency of this kind of algorithms will again be highly affected by the correlation structure among features. Thus the identifiability condition for controlling the degree of multicollinearity is necessary. Based on those key facts, Wang et al. (2016) relaxed the correlation requirements by preprocessing the data with a *decorrelation* operator (DECO) to lower the correlation in feature space under the linear regression model. In a related work, this decorrelation operator was shown to satisfy the irrepresentable condition for lasso (Jia and Rohe, 2015). With DECO, we can get consistent estimates of coefficients with misspecified submodels.

In this work, we consider decorrelating covariates and propose the feature-distributed algorithm DDAC-SpAM under the high-dimensional additive model. That is, we first divide the whole dataset by predictors, i.e. each local machine operates on only p_i variables. Then local machines approximate each component in additive models with a truncated set of B-spline basis. After decorrelating the design matrix of the B-spline basis with the central machine, local machines can in parallel conduct group lasso fit efficiently. Finally, the central machine combines the discovered important predictors and refines the estimates. This algorithm can be regarded as a functional extension of the DECO procedure proposed by Wang et al. (2016). It provides an efficient way of conducting simultaneous feature selection and point estimation. On top of that, we incorporate a debiasing step (Cai et al., 2022; Van de Geer et al., 2014) and propose a chi-squared test for each functional summands in model (1).

The rest of this article is organized as follows. In Section 2, we review the sparse additive model problem. In Section 3, we introduce the distributed feature selection procedure for the additive model after decorrelation. In Section 4, we construct a chi-squared test based on a debiased version of the DDAC-SpAM algorithm. In Section 5, we present the *sparsistency* property (i.e. sparsity pattern consistency) (Ravikumar et al., 2009) of the DDAC-SpAM algorithm and asymptotic theories for the hypothesis testing framework. Our simulations and a real data analysis are presented in Sections 6 and 7, respectively, showing the efficiency and effectiveness of our method. We conclude with a discussion in Section 8. All the technical details are relegated to the supplementary material.

Some standard notation used throughout this paper is collected here. For number a, $\lceil a \rceil$ represent the smallest integer larger than or equal to a. For a square matrix A, let $\lambda_{\min}(A)$, $\lambda_{\max}(A)$ and $\operatorname{tr}(A)$ denote the minimum and maximum eigenvalues and the trace. We use the norms $||A|| = \sqrt{\lambda_{\max}(A^{\mathrm{T}}A)}$, $||A||_F = \sqrt{\operatorname{tr}(A^{\mathrm{T}}A)}$ and $||A||_{\infty} = \max_i \sum_{j=1}^n |A_{ij}|$. For vector $v = (v_1, \ldots, v_k)^{\mathrm{T}}$, we use the norms $||v|| = \sqrt{\sum_{j=1}^k v_j^2}$ and $||v||_{\infty} = \max_j |v_j|$. For function f, f = 0 means f is the zero constant function.

2 Sparse Additive Model

Given a random sample $\{(x_{i1}, \ldots, x_{ip}), y_i\}_{i=1}^n$, where for each j, $\{x_{ij}, i = 1, \ldots, n\} \stackrel{\text{iid}}{\sim} \mu_j$ in which μ_j is a probability distribution supported on [0, 1], we consider the nonparametric additive

model

$$y_i = \sum_{j=1}^p f_j(x_{ij}) + \varepsilon_i,$$

where the error $\varepsilon_i \overset{i.i.d.}{\sim} \mathcal{N}(0, \sigma^2)$, i = 1, ..., n. Let $\varepsilon = (\varepsilon_1, ..., \varepsilon_n)^{\mathrm{T}}$. $X = (x_{ij})_{n \times p} = (X_1, ..., X_p)$ is the $n \times p$ design matrix and $Y = (y_1, ..., y_n)^{\mathrm{T}}$ is the response vector. To ensure identifiability of $\{f_j, j = 1, ..., p\}$, we assume $Ef_j(x_{ij}) = 0$.

For function f_j , let $\{\psi_{jk}, k = 1, 2, ...\}$ denote the uniformly bounded basis functions with respect to the Lebesgue measure on [0, 1]. Following Ravikumar et al. (2009), we assume the following smoothness condition.

Condition 1. For j = 1, ..., p, $f_j \in S_j$ where

$$\mathcal{S}_j = \left\{ f_j \in \mathcal{H}_j : f_j(x) = \sum_{k=1}^{\infty} \beta_{jk} \psi_{jk}(x), \sum_{k=1}^{\infty} \beta_{jk}^2 k^4 \le C^2 \right\}$$

for some $0 < C < \infty$, where \mathcal{H}_j is a Hilbert space of mean zero square integrable functions with the inner product $\langle f_j, f'_j \rangle = Ef_j(x_{ij})f'_j(x_{ij})$, i.e. $Ef_j(x_{ij}) = 0$, $||f_j||^2 = \langle f_j, f_j \rangle < \infty$, and $\sup_x |\psi_{jk}(x)| \leq B$ for some B. $\{\beta_{jk}, k = 1, 2, ...\}$ are the parameters corresponding to f_j .

The standard form of the penalized additive model optimization problem is

$$\min_{f_1 \in \mathcal{S}_1, \dots, f_p \in \mathcal{S}_p} \sum_{i=1}^n \left\{ y_i - \sum_{j=1}^p f_j(x_{ij}) \right\}^2 + J(f_1, \dots, f_p).$$
(2)

where J is a sparsity-smoothness penalty. In this paper, we restrict our discussion to the sparsityinducing penalty

$$J(f_1,\ldots,f_p) = \lambda_n \sum_{j=1}^p \sqrt{\sum_{i=1}^n f_j^2(x_{ij})}.$$

Following Meier et al. (2009), we approximate $\{f_j, j = 1, ..., p\}$ by a cubic B-spline with a proper number of knots. One possible choice would be to place $d_n - 4$ interior knots at the empirical quantile of X_j , i.e.,

$$f_j(x) \approx f_{nj}(x) = \sum_{k=1}^{d_n} \beta_{jk} \psi_{jk}(x).$$

With Condition 1, we can bound the truncation bias by $||f_j - f_{nj}||^2 = O(1/d_n^3)$. Let $h = \sum_{j=1}^p f_j$ and $h_n = \sum_{j=1}^p f_{nj}$. Let $S = \{j : f_j \neq 0\}$ be the active set of variables and s = |S| be its cardinality. It follows that $||h - h_n||^2 = O(s^2/d_n^3)$.

Let Ψ_j denote the $n \times d_n$ B-spline basis matrix for f_j , where $\Psi_j(i, k) = \psi_{jk}(x_{ij})$. Let β_j denote the corresponding coefficient vector $(\beta_{j1}, \ldots, \beta_{jd_n})$. Then the optimization (2) can be reformulated as

$$\min_{\beta_1,\dots,\beta_p} \left\| Y - \sum_{j=1}^p \Psi_j \beta_j \right\|^2 + \lambda \sum_{j=1}^p \frac{1}{\sqrt{n}} \|\Psi_j \beta_j\|.$$
(3)

This group-wise variable selection problem can be solved by the standardized group lasso technique (Simon and Tibshirani, 2012). The algorithm for standardized group lasso can be viewed as a special group lasso procedure after orthogonalization within each group, in which group lasso is computationally more intensive than lasso (Tibshirani, 1996). Since its solution paths are not piecewise linear, the least angle regression (LARS) algorithm (Efron et al., 2004) is not applicable. Instead, the block coordinate-wise descent-type algorithms (Hastie and Tibshirani, 1990; Meier et al., 2008; Foygel and Drton, 2010; Wood, 2011; Yang and Zou, 2015) are common approaches. Computational complexity is somewhat tricky to quantify since it largely depends on the number of iterations. Since each spline block costs $O(nd_n)$ operations, $O(npd_n)$ calculations are required for entire data in one pass. The number of back-fitting loops required for convergence is usually related to p. As for the noniterative components, orthogonalization within each block can be solved by QR decomposition which costs $O(npd_n^2)$ operations. Besides, compared with linear regression, memory footprint increases with the expanded spline basis functions Ψ_j taking place of original X_j . All these manifest that we need distributed learning to relieve stress from computation time and memory cost.

Before introducing our method, some additional notation is needed. Let $\Psi = (\Psi_1, \dots, \Psi_p)$ denote $n \times pd_n$ design matrix of the B-spline bases and $\beta = (\beta_1^T, \beta_2^T, \dots, \beta_p^T)^T$ be the length- pd_n coefficient vector. If $A \subset \{1, \ldots, p\}$, we denote the $n \times d_n |A|$ submatrix of Ψ by Ψ_A where for each $j \in A$, Ψ_j represents the submatrix in the corresponding order. Correspondingly, β_A is the coefficients of Ψ_A . For parallel computing, assume X has been column-wisely partitioned into m groups, where m represents a pre-specified number of local machines one can access. If X_i is assigned to the *i*-th group and it is the k-th predictor in group *i*, we denote it by $X_k^{(i)}$. Note that there is a one-to-one mapping between the original predictor index j and the (i, k) pair. For convenience, define the mapping from the (i, k) pair to the original index as $j = \zeta(i, k)$. We denote the *i*-th part of X by $X^{(i)} = (X_1^{(i)}, X_2^{(i)}, \dots, X_{p_i}^{(i)})$ which are stored in local machine $i, i = 1, \ldots, m$ and its spline basis matrix is denoted by $\Psi^{(i)}$. Excluding $\Psi^{(i)}$, we denote the remaining submatrix of Ψ by $\Psi^{(-i)}$. Let $S^{(i)}$ denote the true set of important variables in the *i*-th group, i.e., $S^{(i)} = \{\zeta(i,k) : f_k^{(i)} \neq 0\}$, with $s_i = |S^{(i)}|$, and let $S^{c(i)} = \{\zeta(i,k) : f_k^{(i)} = 0\}$ denote its complement. Thus, S is the union of $S^{(i)}$, i = 1, ..., m, and S^c denotes its complement. $\Psi_S^{(i)}$ is the submatrix of $\Psi^{(i)}$ consisting of spline basis of important predictors in the *i*-th group and $\Psi_{S^c}^{(i)}$ is the basis matrix for the noise predictors.

3 DDAC-SpAM Algorithm

Since X has already been column-wisely partitioned, each local machine stores one subset of the predictors and Y. Before the parallel variable selection, let us begin with a decorrelation step for the additive model.

Reformulated as the linear combination of basis functions, we have

$$Y = \Psi\beta + Z + \varepsilon. \tag{4}$$

where $Z = (z_1, ..., z_n)^T$ with $z_i = \sum_{j=1}^p [f_j(x_{ij}) - f_{nj}(x_{ij})], i = 1, ..., n$.

The most intuitive way to reduce correlation is orthogonalizing the basis matrix Ψ to make its columns uncorrelated by left-multiplication. If Ψ has full column rank with $n > pd_n$, we write Ψ via singular value decomposition as $\Psi = UDV^{T}$, where U is a $n \times pd_n$ tall matrix with orthonormal columns, D is a $pd_n \times pd_n$ diagonal matrix and V is a $pd_n \times pd_n$ orthogonal matrix. Then, we set $\tilde{\Psi} = F\Psi$. Here, $F = UD^{-1}U^{T}$. It is easy to see that the columns of $\tilde{\Psi}$ are orthogonal. Actually, F can be calculated in the central machine by

$$\left(\sum_{i=1}^m \Psi^{(i)} \Psi^{(i)\mathrm{T}}\right)^{\frac{1}{2}},$$

where the $n \times n$ matrix $\Psi^{(i)}\Psi^{(i)T}$ is transmitted from local machine and A^+ denotes the Penrose-Moore pseudo-inverse of A.

Left multiplying F on both sides of (4), we get

$$FY = F\Psi\beta + FZ + F\varepsilon.$$

It can be denoted as

$$\widetilde{Y} = \widetilde{\Psi}\beta + \widetilde{Z} + \widetilde{\varepsilon}.$$
(5)

The spline basis matrix $\widetilde{\Psi}$ satisfies $\widetilde{\Psi}_i^{\mathrm{T}}\widetilde{\Psi}_j = 0$ for any $i \neq j$ and $\widetilde{\Psi}_i^{\mathrm{T}}\widetilde{\Psi}_i = I_{d_n}$.

The group lasso working mechanism for the *i*-th data subgroup $\{\tilde{Y}, \tilde{\Psi}^{(i)}\}\$ can be shown as follow. Firstly, the optimization object (3) would be

$$L(\beta^{(i)}) = \left\| \widetilde{Y} - \sum_{k=1}^{p_i} \widetilde{\Psi}_k^{(i)} \beta_k^{(i)} \right\|^2 + \lambda_n \sum_{k=1}^{p_i} \frac{1}{\sqrt{n}} \| \widetilde{\Psi}_k^{(i)} \beta_k^{(i)} \|.$$
(6)

As shown in Yuan and Lin (2006) and Ravikumar et al. (2009), a solution to (6) satisfies

$$\hat{\beta}_{k}^{(i)} = \left[1 - \frac{\lambda_{n}}{\|P_{k}^{(i)}\|}\right]_{+} P_{k}^{(i)},$$

where $P_k^{(i)} = \widetilde{\Psi}_k^{(i){\scriptscriptstyle \mathrm{T}}} \widetilde{Y}.$

Combining with (5), we can derive that

$$P_{k}^{(i)} = \widetilde{\Psi}_{k}^{(i)} \left(\widetilde{\Psi}_{k}^{(i)} \beta_{k}^{(i)} + \widetilde{\Psi}_{-k}^{(i)} \beta_{-k}^{(i)} + \widetilde{\Psi}^{(-i)} \beta^{(-i)} + \widetilde{Z} + \widetilde{\varepsilon} \right)$$

$$= \beta_{k}^{(i)} + \widetilde{\Psi}_{k}^{(i)} \widetilde{\Psi}_{-k}^{(i)} \beta_{-k}^{(i)} + \widetilde{\Psi}_{k}^{(i)} \widetilde{\Psi}^{(-i)} \beta^{(-i)} + \widetilde{\Psi}_{k}^{(i)} \widetilde{Z} + \widetilde{\Psi}_{k}^{(i)} \widetilde{\varepsilon}$$

$$= \beta_{k}^{(i)} + \widetilde{\Psi}_{k}^{(i)} \widetilde{Z} + \widetilde{\Psi}_{k}^{(i)} \widetilde{\varepsilon}$$

$$(7)$$

where $\widetilde{\Psi}_{-k}^{(i)} = (\widetilde{\Psi}_{1}^{(i)}, \dots, \widetilde{\Psi}_{k-1}^{(i)}, \widetilde{\Psi}_{k+1}^{(i)}, \dots, \widetilde{\Psi}_{p_{i}}^{(i)})$ and $\beta_{-k}^{(i)} = (\beta_{1}^{(i)_{\mathrm{T}}}, \dots, \beta_{k-1}^{(i)_{\mathrm{T}}}, \beta_{k+1}^{(i)_{\mathrm{T}}}, \dots, \beta_{p_{i}}^{(i)_{\mathrm{T}}})^{\mathrm{T}}$. Since the last two terms of (7) can be bounded by Condition 1, with a mild condition for $\Psi\Psi^{\mathrm{T}}$ to be presented in Section 5, $P_{k}^{(i)}$ converges to $\beta_{k}^{(i)}$ almost at the same rate as that with the full data.

When $pd_n \ge n$, SVD of Ψ generates a $n \times n$ orthogonal matrix U, a $pd_n \times n$ matrix V with only orthonormal columns and D is a $n \times n$ diagonal matrix. Then F becomes $(\sum_{i=1}^m \Psi^{(i)} \Psi^{(i)_T})^{-\frac{1}{2}}$. Although the columns of $\widetilde{\Psi}$ are not exactly mutually orthogonal, i.e., for some $i \neq j$, $\widetilde{\Psi}_i^T \widetilde{\Psi}_j \neq 0$, according to Khatri and Pillai (1965), we have $E(\widetilde{\Psi}^T \widetilde{\Psi}) = (n/pd_n)I_{pd_n}$, which means that any two columns of $\widetilde{\Psi}$ are orthogonal in expectation. Thus, we can still apply the same decorrelation step to get a new response \widetilde{Y} and the design matrix $\widetilde{\Psi}$.

The decorrelation operation mainly aims to lower the correlation between the basis functions in different blocks. To show it visually, we now present a simple example with $n < pd_n$. In particular, we sample X from zero mean normal distribution with covariance matrix $\Sigma = [\sigma_{ij}]$, where $\sigma_{ii} = 1$, $\sigma_{ij} = \rho$ with $i \neq j$ and (n, p) = (500, 1000). A cubic B-spline with $d_n = 5$ is used. We focus on comparing $\tilde{\rho}_{ij} := \operatorname{tr}(\tilde{\Psi}_i^T \tilde{\Psi}_j)/(\|\tilde{\Psi}_i\|_F \|\tilde{\Psi}_j\|_F)$ and $\rho_{ij} := \operatorname{tr}(\Psi_i^T \Psi_j)/(\|\Psi_i\|_F \|\Psi_j\|_F)$, $1 \leq i < j \leq p$. The difference between these two terms is affected by the dependence between basis functions of different covariates. We call them quasi-correlation here. Figure 1 shows the boxplots of quasi-correlation before and after the decorrelation step when ρ increases. It can be seen that while ρ_{ij} increases with ρ , $\tilde{\rho}_{ij}$ is stable throughout the range of ρ at a very low level, which means the decorrelation step reduces correlation between additive components in high-dimensional additive model significantly.

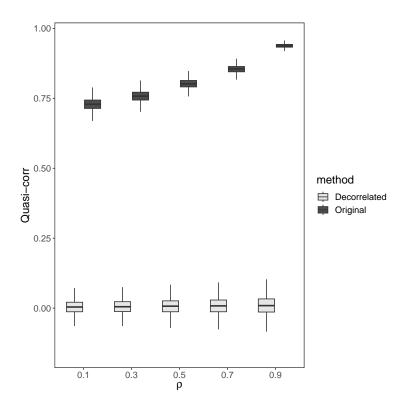


Figure 1: Comparison of quasi-correlations for Ψ and $\widetilde{\Psi}$.

After the decorrelation step, since $\{\widetilde{\Psi}_k^{(i)}, k = 1, ..., p_i\}$ is not exactly column-orthogonal, we cannot apply the SpAM backfitting algorithm (Ravikumar et al., 2009) directly with $\{\widetilde{Y}, \widetilde{\Psi}^{(i)}\}$ on the *i*-th local machine. Following Simon and Tibshirani (2012), we use a method similar to the standardized group lasso to solve this problem.

Specifically, we apply QR decomposition for each block $\widetilde{\Psi}_{k}^{(i)}$, i = 1, ..., m, $k = 1, ..., p_{i}$ into the product of an orthogonal matrix $\widetilde{Q}_{k}^{(i)}$ and an upper triangular matrix $\widetilde{R}_{k}^{(i)}$. Then, the *i*-th local machine runs the SpAM backfitting algorithm with $\{\widetilde{Y}, \widetilde{Q}^{(i)}\}$ to solve the following problem

$$\hat{\theta}^{(i)} = \operatorname*{arg\,min}_{\theta^{(i)} = (\theta_1^{(i)^{\mathrm{T}}}, \dots, \theta_{p_i}^{(i)^{\mathrm{T}}})^{\mathrm{T}}} \frac{1}{n} \| \widetilde{Y} - \widetilde{Q}^{(i)} \theta^{(i)} \|^2 + \lambda_n \sum_{k=1}^{p_i} \| \widetilde{Q}_k^{(i)} \theta_k^{(i)} \|, \quad i = 1, \dots, m$$
(8)

and select variables, where $\widetilde{Q}^{(i)} = (\widetilde{Q}_1^{(i)}, \dots, \widetilde{Q}_{p_i}^{(i)}).$

The original coordinates $\hat{\beta}^{(i)}$ can be back-solved by

$$\hat{\beta}_{k}^{(i)} = (\tilde{R}_{k}^{(i)})^{-1} \hat{\theta}_{k}^{(i)}.$$
(9)

However, this is unnecessary for the purpose of feature selection since $\hat{\theta}_k^{(i)} = 0$ implies $\hat{\beta}_k^{(i)} = 0$. The local machines only need to transfer the selected important variables and their basis functions to the central machine. The final estimates of $\beta^{(i)}$ and $f_j(X_j)$ will be computed on the central machine.

Let $\hat{S}^{(i)} = \{\zeta(i,k) : \hat{\theta}_k^{(i)} \neq 0\}$ denote the *i*-th estimated set of important variables, for i = 1, ..., m, and \hat{S} be their union. The details of DDAC-SpAM are provided in Algorithm 1.

Remark 1. Steps 1 and 2 are used for data initialization and division. Steps 3–5 are the decorrelation steps. Step 6 and 7 are distributed feature selection and final refinement steps, respectively. In Step 4, we use $\sum_{i=1}^{m} \underline{\Psi}^{(i)} \underline{\Psi}^{(i)T} + rI_n$ instead of $\sum_{i=1}^{m} \underline{\Psi}^{(i)} \underline{\Psi}^{(i)T}$ for robustness. Besides, using ridge regression in Step 7 instead of ordinary least squares is also for robustness.

Now, we analyze the computational complexity and memory consumption of DDAC-SpAM. For convenience, we assume that the p features are evenly distributed to m parts. Excluding spline interpolation, the costs of the decorrelation operation and QR factorization are $O(n^3 + n^2pd_n/m + n^2m)$ and $O(npd_n^2/m)$ per local machine, respectively, so the total cost is $O(n^3 + n^2pd_n/m + n^2m)$. For parallel estimation, within each iteration of the SpAM backfitting algorithm, $O(npd_n/m)$ calculations are required. Assume the number of loops is k. So the total computational cost is $O(n^3 + n^2pd_n/m + n^2m + knpd_n/m)$ for DDAC-SpAM, compared with $O(knpd_n + npd_n^2)$ for SpAM on a single machine. Meanwhile, the memory consumption of every local machine through the entire algorithm is decreased roughly by a factor of m. As shown above, DDAC-SpAM can significantly speed up computation and relax memory requirements. This will be demonstrated in the numerical study section. Algorithm 1: Divide, decorrelate and conquer SpAM (DDAC-SpAM)

Input: Y, X, d_n , the number of machines m, the ridge regularization parameter r.

- 1 On the central machine, store and standardize Y to get \underline{Y} ;
- 2 Randomly divide predictors into m parts: X⁽¹⁾,..., X^(m) and allocate (Y, X⁽ⁱ⁾) to the
 i-th local machine for i = 1,..., m;
- 3 On the *i*-th local machine, *i* = 1,..., *m*, generate spline basis matrix Ψ⁽ⁱ⁾ for X⁽ⁱ⁾, standardize every column of Ψ⁽ⁱ⁾ to get <u>Ψ⁽ⁱ⁾</u> and transmit <u>Ψ⁽ⁱ⁾Ψ^{(i)T}</u> to the central machine;
- 4 On the central machine, compute $F = (\sum_{i=1}^{m} \underline{\Psi}^{(i)} \underline{\Psi}^{(i)T} + rI_n)^{-1/2}$ and transmit it to the local machines;
- 5 On the *i*-th local machine, i = 1, ..., m, compute $\widetilde{\Psi}^{(i)} = F \underline{\Psi}^{(i)}$ and $\widetilde{Y} = F \underline{Y}$;
- 6 On the *i*-th local machine, i = 1, ..., m, (a) perform the QR factorization
 - $\widetilde{\Psi}_{k}^{(i)} = \widetilde{Q}_{k}^{(i)}\widetilde{R}_{k}^{(i)}$, for $k = 1, ..., p_{i}$; (b) run the SpAM backfitting algorithm to solve (8); (c) push $\widehat{S}^{(i)}$ and $\Psi_{\widehat{S}^{(i)}}$ to the central machine;
- 7 On the central machine, combine $\Psi_{\hat{S}^{(i)}}$, i = 1, ..., m, to get $\Psi_{\hat{S}}$. Apply ridge regression on $(Y, \Psi_{\hat{S}})$ and get $\hat{\beta}_{\hat{S}}$;

Output: \hat{S} and $\hat{f}_j, j \in \hat{S}$.

4 Statistical Inference via Debiased DDAC-SpAM

In the previous section, we have developed the DDAC-SpAM algorithm for feature selection of the sparse additive model. With the selected variables, we further apply ridge regression to obtain an estimation of the coefficients β in (4). In this section, we study the statistical inference for β .

Naturally associated with the sparse additive model $y_i = \sum_{j=1}^p f_j(x_{ij}) + \varepsilon_i$, we focus on the fundamental hypothesis testing problem H_0 : $f_j = 0$ versus H_1 : $f_j \neq 0$ for some $1 \le j \le p$. In terms of the B-spline basis expansion under our distributed computing setting, this is equivalent

to

$$H_0: \beta_k^{(i)} = 0 \text{ vs. } H_1: \beta_k^{(i)} \neq 0$$
 (10)

for $1 \leq i \leq m$ and $1 \leq k \leq p_i$.

Based on recent developments in high-dimensional inference for linear models (Cai et al., 2022; Van de Geer et al., 2014), we construct the following debiased DDAC-SpAM estimator

$$\hat{\beta}^{u} = \hat{\beta} + \frac{pd_{n}}{n} \widetilde{\Psi}^{\mathrm{T}} \left(\widetilde{Y} - \widetilde{\Psi} \hat{\beta} \right), \tag{11}$$

where $\hat{\beta}$ is the DDAC-SpAM estimate of β obtained from (9). Restricting ourselves to the k-th variable in the *i*-th machine, $\hat{\beta}_k^{u(i)}$ enjoys the property that its scaled and decorrelated version $\widehat{M}_k^{(i)}\left(\hat{\beta}_k^{u(i)}-\beta_k^{(i)}\right)$ approximately follows a d_n -dimensional standard normal distribution, where

$$\widehat{M}_k^{(i)} = (\widetilde{\Psi}_k^{(i)\mathrm{T}} F F^{\mathrm{T}} \widetilde{\Psi}_k^{(i)})^{-1/2} n / (p d_n \hat{\sigma}),$$
(12)

in which $\hat{\sigma}$ is an estimate for σ (Theorem 2). Therefore, we define our test statistic $\mathcal{T}_k^{(i)} := \|\widehat{M}_k^{(i)} \hat{\beta}_k^{u(i)}\|^2$, which follows $\chi^2(d_n)$ asymptotically under H_0 . The notation $\mathcal{T}_j := \mathcal{T}_k^{(i)}$ is also used when $j = \zeta(i, k)$. With significance level α_0 , we reject the null hypothesis of (10) when $\mathcal{T}_k^{(i)} > F_{d_n}^{-1}(1 - \alpha_0)$, where F_{d_n} is the cumulative distribution function for $\chi^2(d_n)$. The detailed testing procedure is presented in Algorithm 2.

Remark 2. In Cai et al. (2022) and Van de Geer et al. (2014), the debiased estimator is constructed as $\hat{\beta}^u = \hat{\beta} + \widehat{\Theta}\Psi^{\mathrm{T}}(Y - \Psi\hat{\beta})/n$, where $\widehat{\Theta}$ is an estimate of $(\Psi^{\mathrm{T}}\Psi/n)^{-1}$. When working with decorrelated $\widetilde{\Psi}$ and \widetilde{Y} , we have $(\widetilde{\Psi}^{\mathrm{T}}\widetilde{\Psi}/n)^{-1} \approx pd_n I_{pd_n}$ (Khatri and Pillai, 1965), which leads to the definition in (11).

5 Theoretical Results

In this section, we provide the theoretical framework for DDAC-SpAM to show it is variable selection consistent (*sparsistent*) under mild conditions. On top of that, we further derive the

Algorithm 2: Inference via Debiased DDAC-SpAM $(H_0 : \beta_{k_0}^{(i_0)} = 0 \text{ vs. } H_1 : \beta_{k_0}^{(i_0)} \neq 0)$ **Input:** *Y*, *X*, *d_n*, the number of machines *m*, the ridge regularization parameter *r*, the

- **Input:** *Y*, *X*, *d_n*, the number of machines *m*, the ridge regularization parameter *r*, the significance level α_0 .
- 1 On the central machine, store and center Y to get \underline{Y} ;
- 2 Steps 2-5 of Algorithm 1;
- 3 On the *i*-th local machine, i = 1, ..., m, perform the QR factorization $\widetilde{\Psi}_k^{(i)} = \widetilde{Q}_k^{(i)} \widetilde{R}_k^{(i)}$, for $k = 1, ..., p_i$, run the SpAM backfitting algorithm to solve (8), compute $\hat{\beta}^{(i)}$ by $\hat{\beta}_k^{(i)} = (\widetilde{R}_k^{(i)})^{-1} \hat{\theta}_k^{(i)}$, and push $\widehat{Y}^{(i)} = \underline{\Psi}^{(i)} \hat{\beta}^{(i)}$ to the central machine;
- 4 On the central machine, fetch $\hat{\beta}_{k_0}^{(i_0)}$ and $\widetilde{\Psi}_{k_0}^{(i_0)}$ from the i_0 -th machine, compute

$$\hat{\varepsilon} = Y - \sum_{i=1}^{m} \widehat{Y}^{(i)}, \, \hat{\sigma} = \|\hat{\varepsilon}\| / \sqrt{n}, \, \widehat{M}_{k_0}^{(i_0)} = (\widetilde{\Psi}_{k_0}^{(i_0)^{\mathrm{T}}} F F^{\mathrm{T}} \widetilde{\Psi}_{k_0}^{(i_0)})^{-1/2} n / (pd_n \hat{\sigma})$$
$$\hat{\beta}_{k_0}^{u(i_0)} = \hat{\beta}_{k_0}^{(i_0)} + pd_n \widetilde{\Psi}_{k_0}^{(i_0)^{\mathrm{T}}} F \hat{\varepsilon} / n \text{ and } \mathcal{T}_{k_0}^{(i_0)} = \|\widehat{M}_{k_0}^{(i_0)} \hat{\beta}_{k_0}^{u(i_0)}\|^2;$$

Output: "Reject" if $\mathcal{T}_{k_0}^{(i_0)} > F_{d_n}^{-1}(1-\alpha_0)$; "Accept" otherwise.

asymptotic distribution for the debiased DDAC-SpAM estimator.

For results in this section, we will treat X as random. When $pd_n \ge n$, let the spline interpolation $\Psi = UDV^{T}$, where U is a $n \times n$ orthogonal, D is a $n \times n$ diagonal matrix and V satisfies $V^{T}V = I_n$. $\widetilde{\Psi} = F\Psi = UV^{T}$ satisfies $\widetilde{\Psi}\widetilde{\Psi}^{T} = I_n$. All $n \times pd_n$ matrices whose rows are orthonormal (e.g. $\widetilde{\Psi}$) form *Stiefel manifold* $\mathcal{V}(n, pd_n)$ (Downs, 1972).

For clarity, we review the definition of uniform distribution for a random matrix.

Definition 1. (*Chikuse, 2003*) A random $n \times p$ matrix H is uniformly distributed on $\mathcal{V}(n, p)$, written $H \sim \text{Uniform } (\mathcal{V}(n, p))$, if H has the same distribution as HO for any fixed $p \times p$ orthogonal matrix O.

Besides Condition 1, we further make the following assumptions for Ψ .

Condition 2. $\widetilde{\Psi} \sim \text{Uniform } (\mathcal{V}(n, pd_n)).$

We allow the minimum eigenvalue of $\Psi\Psi^{T}$ decay with sample size at a certain rate.

Condition 3. $P(\lambda_{\min}(\Psi\Psi^{T}/pd_{n}) > \delta n^{\alpha-1}) \geq 1 - \exp(-\xi n^{\gamma})$, for some $0 < \alpha \leq 1$ and $\delta, \xi, \gamma > 0$.

Similar conditions to Condition 2 have been imposed on the design matrix of linear model (Jia and Rohe, 2015). Condition 3 is related to Theorem 2 in Ravikumar et al. (2009) in which they require the eigenvalues of $n^{-1}\Psi^{T}\Psi$ to be bounded by constants. When the number of covariates diverges with *n*, Condition 3 is more general than theirs.

We also assume that the truncation size d_n , regularization parameter λ_n and the number of important variables s satisfy

Condition 4. $d_n \to \infty$, $\tilde{\lambda}_n \to 0$, $\tilde{\lambda}_n^{-2} n^{-1} s^2 d_n \to 0$, $\tilde{\lambda}_n^{-2} n^{1-\alpha} s^2 d_n^{-3} \to 0$, $\tilde{\lambda}_n^{-2} n^{-\alpha} s d_n \to 0$ and $\sqrt{s} \tilde{\lambda}_n / \rho_n \to 0$, where $\tilde{\lambda}_n = \sqrt{p d_n} \lambda_n$ and $\rho_n = \min_{j \in S} \|\beta_j\|_{\infty}$.

Similar conditions were assumed in many high-dimensional additive model variable selection literatures, such as condition (B2) for Theorem 3 in Huang et al. (2010).

Additionally, assume

Condition 5. $p = o(\exp(sd_n)).$

To clarify the implications of Conditions 4 and 5, assume the number of important variables is bounded, i.e., s = O(1). Then, in practice, we can set $d_n \approx n^{1/5}$. The order of dimension p_n can be as large as $o(\exp(n^{1/5}))$. If $1/\rho_n = o(n^{\alpha/2-1/5}/\log n)$, a suitable choice for the regularization parameter $\tilde{\lambda}_n$ would be $n^{1/5-\alpha/2}\log n$ for some $2/5 < \alpha \leq 1$.

If we impose a slightly more strict requirement on α (e.g., $3/5 < \alpha \le 1$), then the sparsity *s* is allowed to increase with *n*. For example, assuming $s \asymp n^{1/10}$, $p = o(\exp(n^{3/10}))$, $d_n \asymp n^{1/5}$ and $1/\rho_n = o(n^{\alpha/2-7/20}/\log n)$, we can choose the regularization parameter $\tilde{\lambda}_n \asymp n^{3/10-\alpha/2}\log n$ so that both Conditions 4 and 5 are satisfied.

The key of our algorithm is to reduce the correlation between predictors which leads to a milder constraint for the correlation structure of variables or $f_j(X_j)$ within Theorem 1 than before. It can be reflected in two aspects. First, there is no assumption for the correlation between important variables that are distributed to different local machines, since the bound of this kind of correlation is reduced to

$$\mathbf{P}\left\{ \left\| \frac{pd_n \widetilde{\Psi}_S^{(i) \mathrm{\scriptscriptstyle T}} \widetilde{\Psi}_S^{(-i)}}{n} \right\| \leq \frac{C_1 \widetilde{\lambda}_n}{\sqrt{s}} \right\} \to 1,$$

for some $C_1 > 0$, as shown in Lemma S.2 in the supplementary material of this paper. Second, there is no assumption for the correlation between important variables and irrelevant variables. Specifically, we do not need a version of *irrepresentable condition* (Zhao and Yu, 2006) for selection consistency of DDAC-SpAM. In previous works, such as Ravikumar et al. (2009), this kind of condition can be formulated as an upper bound for

$$\max_{j\in S^c} \left\| \left(\frac{1}{n} \Psi_j^{\mathrm{T}} \Psi_S \right) \left(\frac{1}{n} \Psi_S^{\mathrm{T}} \Psi_S \right)^{-1} \right\|,\$$

while this bound exists in our work by

$$\mathbf{P}\left\{\max_{j\in S^{c(i)}} \left\|\frac{pd_n\widetilde{\Psi}_S^{(i)\mathrm{\scriptscriptstyle T}}\widetilde{\Psi}_k^{(i)}}{n}\right\| \le \frac{C_2}{\sqrt{s}}, \left\|\left(\frac{pd_n}{n}\widetilde{\Psi}_S^{(i)\mathrm{\scriptscriptstyle T}}\widetilde{\Psi}_S^{(i)}\right)^{-1}\right\| \le C_3\right\} \to 1,$$

for some $C_2, C_3 > 0$. The details and proof of these results can be found in Lemmas S.2, S.3, S.4 of the supplementary material.

Theorem 1. Assuming Conditions 1-5 hold and $s_i > 0$, the following inequality holds for sufficiently large n:

$$P\left(\hat{S}^{(i)} = S^{(i)}\right) \ge 1 - \exp(-\xi n^{\gamma}) - 16(p_i - s_i + 1)\exp(-sd_n) \to 1,$$

i.e., the local estimator on machine *i* is sparsistent.

The convergence rate of $P(\hat{S}^{(i)} = S^{(i)})$ is controlled by two o(1) terms, where $\exp(-\xi n^{\gamma})$ directly follows from Condition 3, and $16(p_i - s_i + 1) \exp(-sd_n)$, as a combined rate, has connections to both the Gaussian assumption of ε and the uniform assumption in Condition 2. The additional technical condition $s_i > 0$ is not critical in our numerical studies, as we will show in the following sections. The proof of Theorem 1 is provided in the supplementary material.

After aggregating the results from local machines, we can derive the following corollary.

Corollary 1. Under Conditions 1-5, the central estimator is sparsistent:

$$P\left(\hat{S}=S\right) \ge 1 - \exp(-\xi n^{\gamma}) - 16(p-s+1)\exp(-sd_n) \to 1.$$

Next, we will establish the theoretical foundation of Algorithm 2. To ensure our test statistic \mathcal{T} follow the desired chi-squared distribution asymptotically, we need two additional conditions.

Condition 6. $P(\lambda_{\max}(\Psi\Psi^{T}/pd_{n}) \leq \delta') \geq 1 - \exp(-\xi'n^{\gamma'})$ for some $\delta', \xi', \gamma' > 0$.

Condition 7. $ns^2 d_n^{-3} \to 0$ and $\sqrt{s} \tilde{\lambda}_n n^{1/4} \to 0$.

Condition 6 resembles Condition 3 and requires the eigenvalues of $\Psi\Psi^{T}$ to be bounded from above with high probability. Condition 7 strengthens Condition 4 to make the more challenging statistical inference a feasible task. One immediate implication of Condition 7 is that more knots are needed for the B-spline basis. With s = O(1), it is necessary that $d_n \gg n^{1/3}$. For instance, we may set $d_n \approx n^{1/3} \log n$, which along with $\tilde{\lambda}_n \approx n^{1/6-\alpha/2} \log n$, $1/\rho_n = o(n^{\alpha/2-1/6}/\log n)$ and $p = o(\exp(n^{1/3}\log n))$ would satisfy all requirements of Conditions 4, 5, and 7 for $5/6 < \alpha \leq 1$.

Theorem 2. Assuming Conditions 1-7 hold and $s_i > 0$, the debiased DDAC-SpAM estimator $\hat{\beta}^u$ has the following asymptotic distribution:

$$\widehat{M}_{k}^{(i)}\left(\widehat{\beta}_{k}^{u(i)}-\beta_{k}^{(i)}\right)\xrightarrow{d}\mathcal{N}(0,I_{d_{n}}),$$

for all $1 \leq i \leq m$ and $1 \leq k \leq p_i$, where $\widehat{M}_k^{(i)} = (\widetilde{\Psi}_k^{(i)^T} F F^T \widetilde{\Psi}_k^{(i)})^{-1/2} n/(pd_n\sigma)$ is (12) with $\hat{\sigma}$ replaced by its true value σ . In addition, the test statistic

$$\mathcal{T}_k^{(i)} = \|\widehat{M}_k^{(i)}\widehat{\beta}_k^{u(i)}\|^2 \xrightarrow{d} \chi^2(d_n)$$

when $\beta_k^{(i)} = 0$.

6 Simulation Studies

6.1 Performance Comparison Under Different Correlation Structures and Distributions

To study the performance of the DDAC-SpAM procedure on simulated data sets, we divide feature space evenly and randomly. Since the results are stable for different choices of r, we fix it to be 1 throughout the numerical studies for simplicity. For each f_j , we use a cubic B-spline parameterization with $d_n = \lceil 0.1n^{1/3} \log n \rceil$ according to the discussions after Condition 7. For comparison, we include the full data SpAM with a ridge refinement (SpAM) and SpAM with separated feature space without decorrelation (DAC-SpAM). The oracle method that employs Step 7 of Algorithm 1 with Ψ_S replaced by Ψ_S is also included as the benchmark. We report the false positives (FP), false negatives (FN), the mean squared error $||\hat{h} - h||^2$ (MSE) and computational time (Time). We use gglasso (Yang and Zou, 2017) and glmnet (Friedman et al., 2010) with five-fold cross-validation to fit group lasso and ridge regression, respectively. We consider an exponentially-decay sequence for λ_n , whose value varies from $\lambda_n^{(1)} > \lambda_n^{(2)} > \ldots > \lambda_n^{(500)}$, where $\lambda_n^{(1)}$ is the smallest λ value such that all coefficient estimates are zero and $\lambda_n^{(500)} = 0.001\lambda_n^{(1)}$.

We define the signal-to-noise ratio

$$SNR = \frac{var(h(X))}{var(\varepsilon)}.$$

Independent Predictors. We first consider the case with independent predictors. Two examples where predictors follow a uniform distribution and normal distribution are analyzed, respectively.

EXAMPLE 1 ($SNR \approx 15$). Following Example 1 in Meier et al. (2009), we generate the data from the following additive model:

$$y_i = 2g_1(x_{i1}) + 1.6g_2(x_{i2}) - 4g_3(x_{i3}, 2) + g_4(x_{i4}) + 1.5\varepsilon_i,$$

with

$$g_1(x) = x$$
, $g_2(x) = x^2 - \frac{25}{12}$, $g_3(x,\omega) = \sin(\omega x)$, $g_4(x) = e^{-x} - 2/5 \cdot \sinh(5/2)$,

where the covariates $X = (X_1, \ldots, X_p)$ are simulated from independent Uniform (-2.5, 2.5) and $\varepsilon_i \stackrel{i.i.d.}{\sim} \mathcal{N}(0, 1).$

EXAMPLE 2 ($SNR \approx 15$). In this example, the covariates $X = (X_1, \ldots, X_p)$ are simulated from independent standard normal distribution. The model is

$$y_i = 5g_1(x_{i1}) + 2.1g_5(x_{i2}) + 13.2g_6(x_{i3}, \frac{\pi}{4}) + 17.2g_7(x_{i4}, \frac{\pi}{4}) + 2.56\varepsilon_i,$$

with

$$g_5(x) = (x-1)^2, \quad g_6(x,\omega) = \frac{\sin(\omega x)}{2-\sin(\omega x)},$$
$$g_7(x,\omega) = 0.1\sin(\omega x) + 0.2\cos(\omega x) + 0.3\sin^2(\omega x) + 0.4\cos^3(\omega x) + 0.5\sin^3(\omega x).$$

and $\varepsilon_i \overset{i.i.d.}{\sim} \mathcal{N}(0, 1)$.

Dependent Predictors. For dependent predictors with different distributions, we investigate three different correlation structures.

EXAMPLE 3 ($SNR \approx 6.7$). Following Example 3 in Meier et al. (2009), the covariates are generated with the following random-effects model:

$$X_j = \frac{W_j + tU_{\lceil j/20 \rceil}}{1+t}, j = 1, \dots, p,$$

where $W_1, \ldots, W_p, U_1, \ldots, U_{\lceil p/20 \rceil} \stackrel{i.i.d.}{\sim}$ Uniform (0, 1). By construction, the *p* predictors are partitioned into segments of size 20. Variables in different segments are independent while the variables in each segment are dependent through the shared *U* variable. As a result, the correlation strength within each segment is controlled by *t*. Here, we set t = 1.5, leading to a correlation between X_i and X_j to be 0.6 when they are in the same segment. The model is

$$y_i = 2.5g_1(x_{i1}) + 2.6g_5(x_{i2}) + g_6(x_{i3}, 2\pi) + g_7(x_{i4}, 2\pi) + 0.3\varepsilon_i,$$

where $\varepsilon_i \overset{i.i.d.}{\sim} \mathcal{N}(0,1)$.

EXAMPLE 4 (SNR \approx 6.7). The setting is the same as Example 3 except that $X_j = (W_j + tU)/(1+t)$ and $U \sim$ Uniform (0,1). We set t = 1.5 leading to the pairwise correlation of all covariates being 0.6.

EXAMPLE 5 (SNR \approx 18). The covariates are generated according to a multivariate normal distribution with zero mean and covariance matrix $\Sigma = [\sigma_{ij}]$, where $\sigma_{ii} = 1$ and $\sigma_{ij} = 0.5$ for $i \neq j$. Y is generated with

$$y_i = 2.5g_1(x_{i1}) + g_5(x_{i2}) + 6.5g_6(x_{i3}, \frac{\pi}{4}) + 8.5g_7(x_{i4}, \frac{\pi}{4}) + 1.2\varepsilon_i,$$

where $\varepsilon_i \overset{i.i.d.}{\sim} \mathcal{N}(0,1)$.

For all examples, the feature dimension and the sample size are fixed at p = 10,000 and n = 500 respectively, which leads to $d_n = 5$. The number of machines is fixed as m = 20. We run each simulation for 100 times and report the average performance in Table 1.

Several conclusions can be drawn from Table 1. In Examples 1 and 2 where all variables are independent, DDAC-SpAM and DAC-SpAM perform the best, closely mimicking the performance of Oracle in terms of MSE. The possible reason for the similar performance between DDAC-SpAM and DAC-SpAM is that the decorrelation step is not necessary under this independent setting. On the other hand, SpAM tends to select more irrelevant variables. This shows that

for independent variables, distributed feature selection can enhance the selection accuracy. Also, we can see that both DDAC-SpAM and DAC-SpAM take much less time than SpAM, showing the power of distributed computing. In Examples 3-5 where the variables are dependent, the performances of both SpAM and DAC-SpAM deteriorate, possibly due to the violation of the irrepresentable condition. On the contrary, DDAC-SpAM is far less affected and achieves the overall best performance. In particular, it has much fewer false positives than the other two methods. This shows that the decorrelation step can handle such kinds of strong correlation structures. Also it leads to a smaller MSE than SpAM and DAC-SpAM for Examples 4 and 5. This shows the importance of the decorrelation step when there exists correlation among features. Similar to Examples 1 and 2, we observe DDAC-SpAM and DAC-SpAM are much faster to compute than SpAM. Interestingly, DDAC-SpAM takes significantly less time to compute than DAC-SpAM, possibly due to a faster SpAM fitting after decorrelation.

6.2 Performance Comparison with Varying Number of Machines

Corollary 1 indicates the sparsistency property of DDAC-SpAM is irrelevant to the number of machines m. This is because in the ideal scenario where the decorrelation step produces perfectly independent covariates, the aggregated result from the local machines is identical to the full data estimator. In reality, correlation between variables can never be fully eliminated, in which case a large m value mainly has two effects. First, it increases bias by distributing correlated variables into different machines, which can potentially hurt the performance of DDAC-SpAM. Second, it tends to separate correlated important variables, encouraging their simultaneous selection.

In this experiment, we analyze the impact of the number of machines on the performance of DDAC-SpAM with simulated data. We fix the sample size n = 500 and the dimension p =10,000, and vary the number of machines m from 1 to 200 (m = 1, 10, 20, 100, 200). Naturally,

Model	Method	FP	FN	MSE	Time
Example 1	DDAC-SpAM	0.02 (0.14)	0.00 (0.00)	0.465 (0.09)	42.96 (2.55)
	DAC-SpAM	0.04 (0.20)	0.00 (0.00)	0.466 (0.09)	42.05 (2.97)
	SpAM	1.22 (3.55)	0.00 (0.00)	0.562 (0.20)	1524.47 (348.38)
	Oracle	NA (NA)	NA (NA)	0.464 (0.09)	NA (NA)
Example 2	DDAC-SpAM	0.03 (0.22)	0.00 (0.00)	2.369 (0.59)	42.60 (2.08)
	DAC-SpAM	0.01 (0.10)	0.00 (0.00)	2.365 (0.59)	41.70 (1.95)
	SpAM	0.61 (1.47)	0.00 (0.00)	2.496 (0.64)	1521.43 (243.08)
	Oracle	NA (NA)	NA (NA)	2.367 (0.59)	NA (NA)
Example 3	DDAC-SpAM	3.59 (3.58)	0.09 (0.29)	0.036 (0.03)	42.02 (2.18)
	DAC-SpAM	4.67 (3.15)	0.07 (0.26)	0.035 (0.02)	41.48 (2.20)
	SpAM	6.58 (6.39)	0.00 (0.00)	0.036 (0.01)	1542.65 (302.87)
	Oracle	NA (NA)	NA (NA)	0.026 (0.00)	NA (NA)
Example 4	DDAC-SpAM	0.01 (0.10)	0.03 (0.17)	0.030 (0.02)	43.44 (2.39)
	DAC-SpAM	41.23 (14.21)	0.00 (0.00)	0.055 (0.01)	76.73 (8.12)
	SpAM	22.23 (11.67)	0.00 (0.00)	0.047 (0.01)	1386.66 (243.80)
	Oracle	NA (NA)	NA (NA)	0.026 (0.00)	NA (NA)
Example 5	DDAC-SpAM	0.20 (1.15)	0.01 (0.10)	0.680 (0.39)	42.07 (2.51)
	DAC-SpAM	18.81 (13.69)	0.00 (0.00)	0.887 (0.16)	90.10 (6.64)
	SpAM	11.92 (9.00)	0.00 (0.00)	0.832 (0.15)	1514.38 (396.94)
	Oracle	NA (NA)	NA (NA)	0.643 (0.13)	NA (NA)

Table 1: Average false positive (FP), false negative (FN), mean squared error (MSE), time (in seconds) over 100 repetitions and their standard deviations (in parentheses).

as m increases, each machine has a lower local dimension. The data is generated using Example 4 in Section 6.1.

We summarize the results in Figure 2. First, we observe that all three methods capture nearly all important variables. Compared with DAC-SpAM and SpAM, DDAC-SpAM has the smallest number of false positive variables and lowest estimation error. While DAC-SpAM suffers from high correlation between features when the computation is distributed, i.e., m > 1, the feature selection and prediction performance of DDAC-SpAM is stable throughout the range of m. Besides, thanks to the distributed framework, the time consumption of DDAC-SpAM and DAC-SpAM decreases as m increases. Although decorrelation increases the computational complexity which is evident when the data set is not partitioned, i.e. m = 1, DDAC-SpAM takes less time than DAC-SpAM as m increases. The reason is that the reduced correlation between variables leads to less number of back-fitting loops required for convergence in the additive model fitting. Overall, DDAC-SpAM excels at utilizing all available computing resources, and is highly efficient and effective compared to existing algorithms for high-dimensional additive models.

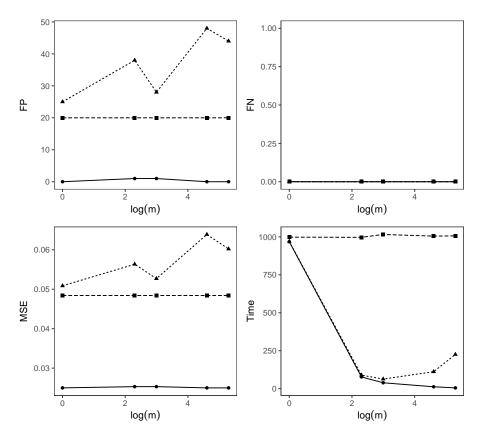
6.3 Hypothesis Testing

In this subsection, we investigate the performance of the chi-squared test in Algorighm 2 with simulated data, under a setting adapted from Example 3 in Section 6.1. The covariates X_j are generated in the same way:

$$X_j = \frac{W_j + tU_{\lceil j/20 \rceil}}{1+t}, j = 1, \dots, p,$$

where $W_1, \ldots, W_p, U_1, \ldots, U_{\lfloor p/20 \rfloor} \overset{i.i.d.}{\sim}$ Uniform (0, 1). In the model, we include a parameter a to control the signal-to-noise ratio:

$$y_i = a \left[2.5g_1(x_{i1}) + 2.6g_5(x_{i2}) + g_6(x_{i3}, 2\pi) + g_7(x_{i4}, 2\pi) \right] + 0.5\varepsilon_i.$$



Method - DDAC-SpAM · DAC-SpAM - SpAM

Figure 2: Performance of DDAC-SpAM, DAC-SpAM and SpAM with different number of local machines.

As before, we fix the sample size n = 500, the dimension p = 10,000, the truncation size $d_n = 5$, and the number of machines m = 20. And we vary the parameter a from 0.1 to 1 in increments of 0.1. Finally, we set the significance level $\alpha_0 = 0.05$.

Note that due to the lack of formal hypothesis testing algorithms for high-dimensional sparse additive models, we focus on analyzing the performance of our method only. We report the averages of

Type I error =
$$(p-4)^{-1} \sum_{j=5}^{p} 1_{\{\mathcal{T}_j > F_5(0.95)\}}$$

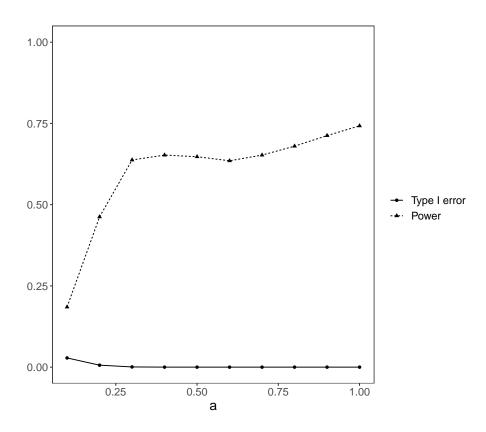


Figure 3: Type I error and power curves of the chi-squared test in Algorithm 2.

and

Power =
$$4^{-1} \sum_{j=1}^{4} 1_{\{\mathcal{T}_j > F_5(0.95)\}}$$

over 100 simulation runs in Figure 3. The type I error curve stays constantly below the significance level of 0.05 across the range of a, whereas the power curve first shows a steep positive slope for small a values and then gradually increases as a continues to increase. The turning point occurs at $a \approx 0.3$, with $SNR \approx 1.3$.

7 An Application to Real Data

In this section, we compare the performances of DDAC-SpAM, SpAM, Deco-linear (Wang et al., 2016), and lasso (Tibshirani, 1996) on the meatspec data set analyzed by Meier et al. (2009) and Yang and Zou (2017). The data set was recorded by a Tecator near-infrared spectrometer which measured the spectrum of light transmitted through a sample of minced pork meat (Thodberg, 1993; Borggaard and Thodberg, 1992). It is available in the R package faraway. Our aim is to predict the fat content by absorbances which can be measured more easily. This original data set contains n = 215 observations with p = 100 predictors which are highly correlated (Meier et al., 2009). In fact, the average correlation between different predictors is about 0.986. After all predictors are centered and scaled to have mean 0 and variance 1, we add 1900 simulated variables from joint distribution $\mathcal{N}(0, \Sigma)$ as artificial noise terms, where $\Sigma_{ii} = 1$ and $\Sigma_{ij} = 0.98$ for $i \neq j$, for the purpose of mimicking the high-correlation among the "actual" predictors. Then, DDAC-SpAM, SpAM, Deco-linear, and lasso are applied to predict the fat content using these 2000 features. We use 10 machines for the DDAC-SpAM algorithm, where the features are distributed randomly. To compare the performances of all methods, we randomly split the dataset into a training set of 172 observations (80%) and a test set of 43 observations (20%), which also specifies the truncation size $d_n = \lceil 0.1(172^{1/3} \log 172) \rceil = 3$. We repeat the procedure 100 times. For each random split, we compute the number of predictors selected, the prediction errors on the test set, and the false positives among the 1900 simulated variables. Table 2 includes the average values and their associated robust standard deviations over 100 replications. To evaluate DDAC-SpAM's dependency on the number of local machines, we conduct the same experiment with varying m values (m = 1, 5, 10, 20, 50), and summarize the results in Table 3.

From Table 2, DDAC-SpAM outperforms Deco-Linear and lasso in terms of prediction errors. The performance of SpAM is superior to DDAC-SpAM, possibly because it can take advantage Table 2: Average prediction error (PE), model size (MS) and false positive count (FP) over 100 repetitions and their robust standard deviations (in parentheses) for DDAC-SpAM, SpAM, Deco-Linear and lasso.

Method	PE	MS	FP
DDAC-SpAM	0.337 (0.087)	13.84 (4.17)	7.52 (4.15)
SpAM	0.290 (0.084)	21.30 (5.03)	9.36 (5.25)
Deco-Linear	0.453 (0.114)	58.09 (23.00)	50.15 (19.14)
Lasso	0.399 (0.107)	82.62 (32.99)	21.81 (11.18)

Table 3: Average prediction error (PE), model size (MS) and false positive count (FP) over 100 repetitions and their robust standard deviations (in parentheses) for DDAC-SpAM using m local machines.

m	PE	MS	FP
1	0.488 (0.108)	28.88 (14.12)	24.38 (13.37)
5	0.368 (0.085)	11.64 (3.53)	6.40 (3.55)
10	0.337 (0.087)	13.84 (4.17)	7.52 (4.15)
20	0.304 (0.078)	16.01 (4.50)	7.79 (4.38)
50	0.292 (0.077)	15.95 (3.84)	6.93 (3.73)

of the perfect independence between the original predictors and the 1900 new variables, while the decorrelation step in DDAC-SpAM inadvertently introduces correlation. Note that DDAC-SpAM selects significantly fewer predictors than competing methods. Considering the high correlation among predictors and to provide a more parsimonious list, DDAC-SpAM could be a very worth-while method for distributed feature selection. In Table 3, we observe the prediction errors of DDAC-SpAM steadily decrease as *m* increases. This is because with more machines used for distributed computing, it is more likely for correlated important features to be separated, making the consistent selection easier.

8 Discussion

In this paper, we have developed a new feature-distributed learning framework named DDAC-SpAM for the high dimensional additive model. DDAC-SpAM makes predictors less correlated and more suitable for the further sparsistent variable selection. The experiments illustrate that this method not only reduces the computational cost substantially, but also outperforms the existing approach SpAM when covariates are highly correlated. This is the first work to combine the divide and conquer method with the high dimensional nonparametric model for feature-distributed learning. The results demonstrate that DDAC-SpAM is appealing through the lens of theoretical analysis, empirical performance and its straightforward implemention.

Given that we specifically approximate the additive components by truncated B-spline bases and then impose the sparsity penalty only, DDAC-SpAM framework is readily available for other smoothing method with the additive models, for example, smoothing splines (Speckman, 1985) and sparsity-smoothness penalized approaches (Meier et al., 2009). Besides, extension to the generalized additive model can be an interesting topic for future research. Lastly, although DDAC-SpAM is currently designed to solve large-*p*-small-*n* problems, it can be naturally combined with a sample space partition step to deal with large-p-large-n problems. The details can be explored in future work.

Supplementary Material

The supplementary material consists of Lemma S.1–S.6 and the proofs of all lemmas, theorems and corollaries.

Acknowledgements

We thank the editor, the AE, and anonymous reviewers for their insightful comments which have greatly improved the scope and quality of the paper. Zhou was supported by the State Key Program of National Natural Science Foundation of China (71931004) and National Natural Science Foundation of China (92046005) and the National Key R&D Program of China (2021YFA1000100, 2021YFA1000101). Feng was supported by NIH grant 1R21AG074205-01, NYU University Research Challenge Fund, a grant from NYU School of Global Public Health, and through the NYU IT High Performance Computing resources, services, and staff expertise.

Disclosure Statement

The authors report there are no competing interests to declare.

References

Aerts, M., Claeskens, G. and Wand, M. P. (2002), 'Some theory for penalized spline generalized additive models', *Journal of statistical planning and inference* **103**(1-2), 455–470.

- Battey, H., Fan, J., Liu, H., Lu, J. and Zhu, Z. (2018), 'Distributed estimation and inference with statistical guarantees', *Annals of Statistics* **46**(3), 1352–1382.
- Borggaard, C. and Thodberg, H. H. (1992), 'Optimal minimal neural interpretation of spectra', *Analytical chemistry* **64**(5), 545–551.
- Boyd, S., Parikh, N., Chu, E., Peleato, B. and Eckstein, J. (2011), 'Distributed optimization and statistical learning via the alternating direction method of multipliers', *Foundations and Trends in Machine learning* **3**(1), 1–122.
- Cai, T. T., Zhang, A. R. and Zhou, Y. (2022), 'Sparse group lasso: Optimal sample complexity, convergence rate, and statistical inference', *IEEE Transactions on Information Theory* 68(9), 5975–6002.
- Chen, X. and Xie, M.-g. (2014), 'A split-and-conquer approach for analysis of extraordinarily large data', *Statistica Sinica* **24**, 1655–1684.
- Chikuse, Y. (2003), Statistics on special manifolds, Vol. 174, Springer Science & Business Media.
- Downs, T. D. (1972), 'Orientation statistics', Biometrika 59(3), 665–676.
- Efron, B., Hastie, T., Johnstone, I. and Tibshirani, R. (2004), 'Least angle regression', *The Annals of statistics* **32**(2), 407–499.
- Foygel, R. and Drton, M. (2010), 'Exact block-wise optimization in group lasso and sparse group lasso for linear regression', *Statistics* **1050**, 11.
- Friedman, J., Hastie, T. and Tibshirani, R. (2010), 'Regularization paths for generalized linear models via coordinate descent', *Journal of Statistical Software* **33**(1), 1–22.
- Haris, A., Simon, N. and Shojaie, A. (2022), 'Generalized sparse additive models', *Journal of Machine Learning Research* 23, 1–56.

- Hastie, T. and Tibshirani, R. (1990), *Generalized Additive Models*, Chapman & Hall/CRC Monographs on Statistics & Applied Probability, Taylor & Francis.
- He, Q., Zhang, H. H., Avery, C. L. and Lin, D. (2016), 'Sparse meta-analysis with highdimensional data', *Biostatistics* **17**(2), 205–220.
- Huang, J., Horowitz, J. L. and Wei, F. (2010), 'Variable selection in nonparametric additive models', *Annals of statistics* **38**(4), 2282.
- Jia, J. and Rohe, K. (2015), 'Preconditioning the lasso for sign consistency', *Electronic Journal of Statistics* **9**(1), 1150–1172.
- Khatri, C. G. and Pillai, K. C. S. (1965), 'Some results on the non-central multivariate beta distribution and moments of traces of two matrices', *Annals of Mathematical Statistics* **36**(5), 1511–1520.
- Koltchinskii, V. and Yuan, M. (2010), 'Sparsity in multiple kernel learning', *The Annals of Statistics* **38**(6), 3660–3695.
- Lee, J. D., Liu, Q., Sun, Y. and Taylor, J. E. (2017), 'Communication-efficient sparse regression', *The Journal of Machine Learning Research* **18**(1), 115–144.
- Lou, Y., Bien, J., Caruana, R. and Gehrke, J. (2016), 'Sparse partially linear additive models', *Journal of Computational and Graphical Statistics* **25**(4), 1126–1140.
- Meier, L., Van De Geer, S. and Bühlmann, P. (2008), 'The group lasso for logistic regression', *Journal of the Royal Statistical Society: Series B (Statistical Methodology)* **70**(1), 53–71.
- Meier, L., Van de Geer, S. and Bühlmann, P. (2009), 'High-dimensional additive modeling', *The Annals of Statistics* **37**(6B), 3779–3821.

- Petersen, A. and Witten, D. (2019), 'Data-adaptive additive modeling', *Statistics in medicine* **38**(4), 583–600.
- Petersen, A., Witten, D. and Simon, N. (2016), 'Fused lasso additive model', *Journal of Computational and Graphical Statistics* **25**(4), 1005–1025.
- Raskutti, G., Wainwright, M. J. and Yu, B. (2012), 'Minimax-optimal rates for sparse additive models over kernel classes via convex programming', *Journal of Machine Learning Research* 13, 389–427.
- Ravikumar, P., Lafferty, J., Liu, H. and Wasserman, L. (2009), 'Sparse additive models', *Journal of the Royal Statistical Society: Series B (Statistical Methodology)* **71**(5), 1009–1030.
- Sadhanala, V. and Tibshirani, R. J. (2019), 'Additive models with trend filtering', *The Annals of Statistics* **47**, 3032–3068.
- Shi, C., Lu, W. and Song, R. (2018), 'A massive data framework for m-estimators with cubicrate', *Journal of the American Statistical Association* **113**(524), 1698–1709.
- Simon, N. and Tibshirani, R. (2012), 'Standardization and the group lasso penalty', *Statistica Sinica* **22**(3), 983.
- Song, Q. and Liang, F. (2015), 'A split-and-merge bayesian variable selection approach for ultrahigh dimensional regression', *Journal of the Royal Statistical Society: Series B (Statistical Methodology)* **77**(5), 947–972.
- Speckman, P. (1985), 'Spline smoothing and optimal rates of convergence in nonparametric regression models', *The Annals of Statistics* **13**(3), 970–983.
- Stone, C. J. (1985), 'Additive regression and other nonparametric models', *The annals of Statistics* **13**(2), 689–705.

- Tang, L., Zhou, L. and Song, P. X.-K. (2016), 'Method of divide-and-combine in regularised generalised linear models for big data', *arXiv preprint arXiv:1611.06208*.
- Thodberg, H. H. (1993), Ace of bayes: Application of neural networks with pruning, Technical report, Citeseer.
- Tibshirani, R. (1996), 'Regression shrinkage and selection via the lasso', *Journal of the Royal Statistical Society: Series B (Methodological)* **58**(1), 267–288.
- Van de Geer, S., Bühlmann, P., Ritov, Y. and Dezeure, R. (2014), 'On asymptotically optimal confidence regions and tests for high-dimensional models', **42**(3), 1166–1202.
- Wang, X., Dunson, D. B. and Leng, C. (2016), Decorrelated feature space partitioning for distributed sparse regression, *in* 'Advances in Neural Information Processing Systems', pp. 802– 810.
- Wood, S. N. (2011), 'Fast stable restricted maximum likelihood and marginal likelihood estimation of semiparametric generalized linear models', *Journal of the Royal Statistical Society: Series B (Statistical Methodology)* **73**(1), 3–36.
- Yang, J., Mahoney, M. W., Saunders, M. and Sun, Y. (2016), Feature-distributed sparse regression: a screen-and-clean approach, *in* 'Advances in Neural Information Processing Systems', pp. 2712–2720.
- Yang, Y. and Zou, H. (2015), 'A fast unified algorithm for solving group-lasso penalize learning problems', *Statistics and Computing* **25**(6), 1129–1141.
- Yang, Y. and Zou, H. (2017), gglasso: Group Lasso Penalized Learning Using a Unified BMD Algorithm. R package version 1.4.

URL: *https://CRAN.R-project.org/package=gglasso*

- Yuan, M. and Lin, Y. (2006), 'Model selection and estimation in regression with grouped variables', *Journal of the Royal Statistical Society: Series B (Statistical Methodology)* 68(1), 49–67.
- Yuan, M. and Zhou, D. (2016), 'Minimax optimal rates of estimation in high dimensional additive models', *The Annals of Statistics* **44**(6), 2564–2593.
- Zeng, D. and Lin, D. (2015), 'On random-effects meta-analysis', *Biometrika* 102(2), 281–294.
- Zhang, Y., Duchi, J. and Wainwright, M. (2013), Divide and conquer kernel ridge regression, *in* 'Conference on Learning Theory', pp. 592–617.
- Zhang, Y., Duchi, J. and Wainwright, M. (2015), 'Divide and conquer kernel ridge regression: A distributed algorithm with minimax optimal rates', *The Journal of Machine Learning Research* 16(1), 3299–3340.
- Zhang, Y., Wainwright, M. J. and Duchi, J. C. (2012), Communication-efficient algorithms for statistical optimization, *in* 'Advances in Neural Information Processing Systems', pp. 1502– 1510.
- Zhao, P. and Yu, B. (2006), 'On model selection consistency of lasso', *Journal of Machine learning research* **7**, 2541–2563.
- Zhao, T., Cheng, G. and Liu, H. (2016), 'A partially linear framework for massive heterogeneous data', *Annals of statistics* **44**(4), 1400.
- Zhou, Y., Porwal, U., Zhang, C., Ngo, H. Q., Nguyen, X., Ré, C. and Govindaraju, V. (2014), Parallel feature selection inspired by group testing, *in* 'Advances in Neural Information Processing Systems', pp. 3554–3562.

Supplementary Material for "DDAC-SpAM: A Distributed Algorithm for Fitting High-dimensional Sparse Additive Models with Feature Division and Decorrelation"

In this supplementary material, we will first reproduce Theorem C.1 of Jia and Rohe (2015) for readers' convenience. Next, we will introduce and prove Lemma S.2–S.6. Last, we will prove Theorem 1, Corollary 1, and Theorem 2 in the main paper.

Lemma S.1. (Jia and Rohe, 2015) Suppose that $V \in \mathbb{R}^{n \times p}$ comes uniformly from stiefelmanifold. Let $V_B \in \mathbb{R}^{n \times b}$ be any b column of V. Suppose that $p - b \ge n$. For any v_1 , v_2 , $v_3 > 0$ with $\sqrt{\frac{b}{n}} + v_1 < 1$, $\sqrt{\frac{b}{p}} + v_2 < 1$ and $\sqrt{\frac{b}{p}} + v_3 < \frac{1}{3}$, we have $P\left[\left\|\frac{p}{n}V_B^{T}V_B - I_b\right\| \ge \frac{3(\sqrt{\frac{b}{n}} + v_1) + 3(\sqrt{\frac{b}{p}} + v_2)}{1 - 3(\sqrt{\frac{b}{p}} + v_3)}\right] \le 2\exp\{-\frac{nv_1^2}{2}\} + 2\exp\{-\frac{pv_2^2}{2}\} + \exp\{-\frac{pv_3^2}{2}\}.$

 $\begin{aligned} \text{Lemma S.2. Suppose } (p-s)d_n &\geq n. \text{ Under Condition 2, for any } t_1, t_2, t_3 > 0 \text{ with } \sqrt{\frac{sd_n}{n}} + t_1 < \\ 1, \sqrt{\frac{s}{p}} + t_2 < 1 \text{ and } \sqrt{\frac{s}{p}} + t_3 < \frac{1}{3}, \text{ we have} \\ & \mathbb{P}\left\{ \left\| \frac{pd_n \widetilde{\Psi}_S^{(i)_{\mathrm{T}}} \widetilde{\Psi}_S^{(-i)}}{n} \right\| \geq \frac{3(\sqrt{\frac{sd_n}{n}} + t_1) + 3(\sqrt{\frac{s}{p}} + t_2)}{1 - 3(\sqrt{\frac{s}{p}} + t_3)} \right\} \\ & \leq 2 \exp\{-\frac{nt_1^2}{2}\} + 2 \exp\{-\frac{pd_nt_2^2}{2}\} + \exp\{-\frac{pd_nt_3^2}{2}\}. \end{aligned}$

Proof of Lemma S.2. Let $H = [\widetilde{\Psi}_S^{(i)}, \widetilde{\Psi}_S^{(-i)}]$ and

$$\eta_1 = \left\{ \left\| \frac{pd_n}{n} H^{\mathrm{T}} H - I_{sd_n} \right\| \le \frac{3(\sqrt{\frac{sd_n}{n}} + t_1) + 3(\sqrt{\frac{s}{p}} + t_2)}{1 - 3(\sqrt{\frac{s}{p}} + t_3)} \right\}.$$

From Lemma S.1, we have that

$$P\{\eta_1\} \ge 1 - \left(2\exp\{-\frac{nt_1^2}{2}\} + 2\exp\{-\frac{pd_nt_2^2}{2}\} + \exp\{-\frac{pd_nt_3^2}{2}\}\right),$$

for any $t_1, t_2, t_3 > 0$ with $\sqrt{\frac{sd_n}{n}} + t_1 < 1, \sqrt{\frac{s}{p}} + t_2 < 1$ and $\sqrt{\frac{s}{p}} + t_3 < \frac{1}{3}$.

Considering

$$H^{\mathrm{T}}H = \begin{pmatrix} \widetilde{\Psi}_{S}^{(i)\mathrm{T}}\widetilde{\Psi}_{S}^{(i)} & \widetilde{\Psi}_{S}^{(i)\mathrm{T}}\widetilde{\Psi}_{S}^{(-i)} \\ \\ \widetilde{\Psi}_{S}^{(-i)T}\widetilde{\Psi}_{S}^{(i)} & \widetilde{\Psi}_{S}^{(-i)T}\widetilde{\Psi}_{S}^{(-i)} \end{pmatrix}$$

and

$$\frac{pd_n}{n}\widetilde{\Psi}_S^{(i)^{\mathrm{T}}}\widetilde{\Psi}_S^{(-i)} = \begin{pmatrix} I_{s_id_n} & 0_{s_id_n \times (s-s_i)d_n} \end{pmatrix} \begin{pmatrix} \frac{pd_n}{n}H^{\mathrm{T}}H - I_{sd_n} \end{pmatrix} \begin{pmatrix} 0_{s_id_n \times (s-s_i)d_n} \\ I_{(s-s_i)d_n} \end{pmatrix},$$

we have

$$\left\|\frac{pd_n \widetilde{\Psi}_S^{(i)_{\mathrm{T}}} \widetilde{\Psi}_S^{(-i)}}{n}\right\| \le \frac{3(\sqrt{\frac{sd_n}{n}} + t_1) + 3(\sqrt{\frac{s}{p}} + t_2)}{1 - 3(\sqrt{\frac{s}{p}} + t_3)},$$

under the event η_1 .

Taking
$$t_1 = \frac{\tilde{\lambda}_n}{60C\sqrt{s}} - \sqrt{\frac{sd_n}{n}} > \frac{\tilde{\lambda}_n}{120C\sqrt{s}}$$
 (by $\tilde{\lambda}_n \to 0$ and $\tilde{\lambda}_n^{-2}n^{-1}s^2d_n \to 0$ in Condition 4),
 $t_2 = \frac{\tilde{\lambda}_n}{60C\sqrt{s}} - \sqrt{\frac{s}{p}}, t_3 = \frac{1}{10} - \sqrt{\frac{s}{p}},$ we have
 $P\left\{ \left\| \frac{pd_n \widetilde{\Psi}_S^{(i)T} \widetilde{\Psi}_S^{(-i)}}{n} \right\| \ge \frac{\tilde{\lambda}_n}{7C\sqrt{s}} \right\} \le 5 \exp\{-\frac{n \widetilde{\lambda}_n^2}{28800C^2s}\} \to 0.$

Lemma S.3. Suppose $(p-s)d_n \ge n$. Under Condition 2, for any t_4 , t_5 , $t_6 > 0$ with $\sqrt{\frac{sd_n}{n}} + t_4 < 1$, $\sqrt{\frac{s}{p}} + t_5 < 1$ and $\sqrt{\frac{s}{p}} + t_6 < \frac{1}{3}$, we have

$$P\left\{ \left\| \frac{\sqrt{pd_n}}{\sqrt{n}} \widetilde{\Psi}_S^{(i)} \right\| \ge \left[1 + \frac{3(\sqrt{\frac{sd_n}{n}} + t_4) + 3(\sqrt{\frac{s}{p}} + t_5)}{1 - 3(\sqrt{\frac{s}{p}} + t_6)} \right]^{\frac{1}{2}} \right\}$$
$$\le 2 \exp\{-\frac{nt_4^2}{2}\} + 2 \exp\{-\frac{pd_nt_5^2}{2}\} + \exp\{-\frac{pd_nt_6^2}{2}\},$$

and

$$\begin{split} & \mathbf{P}\left\{ \left\| (\frac{pd_n}{n} \widetilde{\Psi}_S^{(i)\mathsf{T}} \widetilde{\Psi}_S^{(i)})^{-1} \right\| \ge \left[1 - \frac{3(\sqrt{\frac{sd_n}{n}} + t_4) + 3(\sqrt{\frac{s}{p}} + t_5)}{1 - 3(\sqrt{\frac{s}{p}} + t_6)} \right]^{-1} \right\} \\ & \le 2 \exp\{-\frac{nt_4^2}{2}\} + 2 \exp\{-\frac{pd_nt_5^2}{2}\} + \exp\{-\frac{pd_nt_6^2}{2}\}. \end{split}$$

Proof of Lemma S.3. Let

$$\eta_2 = \left\{ \left\| \frac{pd_n}{n} \widetilde{\Psi}_S^T \widetilde{\Psi}_S - I_{sd_n} \right\| \le \frac{3(\sqrt{\frac{sd_n}{n}} + t_4) + 3(\sqrt{\frac{s}{p}} + t_5)}{1 - 3(\sqrt{\frac{s}{p}} + t_6)} \right\}.$$

Then by Lemma S.1, we have

$$P(\eta_2) \ge 1 - \left(2\exp\{-\frac{nt_4^2}{2}\} + 2\exp\{-\frac{pd_nt_5^2}{2}\} + \exp\{-\frac{pd_nt_6^2}{2}\}\right).$$

As a submatrix of $\frac{pd_n}{n} \widetilde{\Psi}_S^T \widetilde{\Psi}_S - I_{sd_n}$, $\frac{pd_n}{n} \widetilde{\Psi}_S^{(i)T} \widetilde{\Psi}_S^{(i)} - I_{s_id_n}$ has the same bound on its norm under event η_2 . By Weyl's inequality for singular values, we have

$$\left\|\frac{\sqrt{pd_n}}{\sqrt{n}}\widetilde{\Psi}_S^{(i)}\right\| \le \left[1 + \frac{3(\sqrt{\frac{sd_n}{n}} + t_4) + 3(\sqrt{\frac{s}{p}} + t_5)}{1 - 3(\sqrt{\frac{s}{p}} + t_6)}\right]^{\frac{1}{2}}$$

and

$$\left\| \left(\frac{pd_n}{n} \widetilde{\Psi}_S^{(i)_{\mathrm{T}}} \widetilde{\Psi}_S^{(i)}\right)^{-1} \right\| \le \left[1 - \frac{3\left(\sqrt{\frac{sd_n}{n}} + t_4\right) + 3\left(\sqrt{\frac{s}{p}} + t_5\right)}{1 - 3\left(\sqrt{\frac{s}{p}} + t_6\right)} \right]^{-1}$$

Taking
$$t_4 = \frac{1}{60} - \sqrt{\frac{sd_n}{n}} > \frac{1}{120}, t_5 = \frac{1}{60} - \sqrt{\frac{s}{p}}, t_6 = \frac{1}{10} - \sqrt{\frac{s}{p}},$$
 we have

$$P\left\{ \left\| \frac{\sqrt{pd_n}}{\sqrt{n}} \widetilde{\Psi}_S^{(i)} \right\| \ge \sqrt{\frac{8}{7}} \right\} \le 5 \exp\{-\frac{n}{28800}\} \to 0,$$

and

$$\mathbf{P}\left\{ \left\| (\frac{pd_n}{n} \widetilde{\Psi}_S^{(i)^{\mathrm{T}}} \widetilde{\Psi}_S^{(i)})^{-1} \right\| \ge \frac{7}{6} \right\} \le 5 \exp\{-\frac{n}{28800}\} \to 0.$$

 $\begin{aligned} \text{Lemma S.4. Suppose } &(p - s_i - 1)d_n \geq n. \text{ Under Condition 2, for any } t_8, \ t_9, \ t_{10} > 0 \text{ with} \\ &\sqrt{\frac{(s_i + 1)d_n}{n}} + t_8 < 1, \ \sqrt{\frac{s_i + 1}{p}} + t_9 < 1 \text{ and } \sqrt{\frac{s_i + 1}{p}} + t_{10} < \frac{1}{3}, \text{ we have} \\ & P\left\{\max_{j \in S^{c(i)}} \left\|\frac{pd_n \widetilde{\Psi}_S^{(i) \mathrm{T}} \widetilde{\Psi}_k^{(i)}}{n}\right\| \geq \frac{3(\sqrt{\frac{(s_i + 1)d_n}{n}} + t_8) + 3(\sqrt{\frac{s_i + 1}{p}} + t_9)}{1 - 3(\sqrt{\frac{s_i + 1}{p}} + t_{10})}\right\} \\ & \leq (p_i - s_i) \left(2 \exp\{-\frac{nt_8^2}{2}\} + 2 \exp\{-\frac{pd_nt_9^2}{2}\} + \exp\{-\frac{pd_nt_{10}^2}{2}\}\right). \end{aligned}$

Proof of Lemma S.4. First, let $G = [\widetilde{\Psi}_S^{(i)}, \widetilde{\Psi}_k^{(i)}], k \in S^{c(i)}$, and

$$\eta_4 = \left\{ \max_{j \in S^{c(i)}} \left\| \frac{pd_n}{n} G^{\mathrm{T}} G - I_{(s_i+1)d_n} \right\| \le \frac{3(\sqrt{\frac{(s_i+1)d_n}{n}} + t_8) + 3(\sqrt{\frac{s_i+1}{p}} + t_9)}{1 - 3(\sqrt{\frac{s_i+1}{p}} + t_{10})} \right\}.$$

From Lemma S.1 and the union bound, we have that

$$\begin{split} \mathbf{P}(\eta_4) &\geq 1 - (p_i - s_i) \left(2 \exp\{-\frac{nt_8^2}{2}\} + 2 \exp\{-\frac{pd_nt_9^2}{2}\} + \exp\{-\frac{pd_nt_{10}^2}{2}\} \right), \end{split}$$
 for any $t_8, t_9, t_{10} > 0$ with $\sqrt{\frac{(s_i + 1)d_n}{n}} + t_8 < 1, \sqrt{\frac{s_i + 1}{p}} + t_9 < 1 \text{ and } \sqrt{\frac{s_i + 1}{p}} + t_{10} < \frac{1}{3}. \end{split}$

Then, considering

$$G^{\mathrm{T}}G = \begin{pmatrix} \widetilde{\Psi}_{S}^{(i)\mathrm{T}}\widetilde{\Psi}_{S}^{(i)} & \widetilde{\Psi}_{S}^{(i)\mathrm{T}}\widetilde{\Psi}_{k}^{(i)} \\ \\ \widetilde{\Psi}_{k}^{(i)\mathrm{T}}\widetilde{\Psi}_{S}^{(i)} & \widetilde{\Psi}_{k}^{(i)\mathrm{T}}\widetilde{\Psi}_{k}^{(i)} \end{pmatrix}$$

and

$$\frac{pd_n}{n}\widetilde{\Psi}_S^{(i)\mathrm{T}}\widetilde{\Psi}_k^{(i)} = \begin{pmatrix} I_{s_id_n} & 0_{s_id_n \times d_n} \end{pmatrix} \begin{pmatrix} pd_n \\ n \end{pmatrix} G^{\mathrm{T}}G - I_{(s_i+1)d_n} \end{pmatrix} \begin{pmatrix} 0_{s_id_n \times d_n} \\ I_{d_n} \end{pmatrix},$$

we have

$$\max_{j \in S^{c(i)}} \left\| \frac{pd_n \widetilde{\Psi}_S^{(i)_{\mathrm{T}}} \widetilde{\Psi}_k^{(i)}}{n} \right\| \le \frac{3(\sqrt{\frac{(s_i+1)d_n}{n}} + t_8) + 3(\sqrt{\frac{s_i+1}{p}} + t_9)}{1 - 3(\sqrt{\frac{s_i+1}{p}} + t_{10})}$$

under the event η_4 .

 $\begin{aligned} \text{Taking } t_8 &= \frac{1}{60\sqrt{s}} - \sqrt{\frac{(s_i+1)d_n}{n}} > \frac{1}{120\sqrt{s}} \text{ (by } \tilde{\lambda}_n \to 0 \text{ and } \tilde{\lambda}_n^{-2} n^{-1} s^2 d_n \to 0 \text{ in Condition 4),} \\ t_9 &= \frac{1}{60\sqrt{s}} - \sqrt{\frac{s_i+1}{p}}, t_{10} = \frac{1}{10} - \sqrt{\frac{s_i+1}{p}}, \text{ we can derive that} \\ & \text{P}\left\{ \max_{j \in S^{c(i)}} \left\| \frac{pd_n \widetilde{\Psi}_S^{(i)\text{T}} \widetilde{\Psi}_k^{(i)}}{n} \right\| \ge \frac{1}{7\sqrt{s}} \right\} \le 5(p_i - s_i) \exp\{-\frac{n}{28800s}\} \to 0. \end{aligned}$

Lemma S.5. Suppose $(p-1)d_n \ge n$. Under Condition 2, for any t_{11} , t_{12} , $t_{13} > 0$ with $\sqrt{\frac{d_n}{n}} + t_{11} < 1$, $\sqrt{\frac{1}{p}} + t_{12} < 1$ and $\sqrt{\frac{1}{p}} + t_{13} < \frac{1}{3}$, we have $P\left\{\max_{j\in S^{c(i)}} \left\|\frac{\sqrt{pd_n}}{\sqrt{n}}\widetilde{\Psi}_k^{(i)}\right\| \ge \left[1 + \frac{3(\sqrt{\frac{d_n}{n}} + t_{11}) + 3(\sqrt{\frac{1}{p}} + t_{12})}{1 - 3(\sqrt{\frac{1}{p}} + t_{13})}\right]^{\frac{1}{2}}\right\}$ $\le (p_i - s_i) \left(2\exp\{-\frac{nt_{11}^2}{2}\} + 2\exp\{-\frac{pd_nt_{12}^2}{2}\} + \exp\{-\frac{pd_nt_{13}^2}{2}\}\right),$ and

$$\mathbb{P}\left\{\max_{j\in S^{c(i)}} \left\| \left(\frac{pd_n}{n}\widetilde{\Psi}_k^{(i)}\widetilde{\Psi}_k^{(i)}\right)^{-1} \right\| \ge \left[1 - \frac{3\left(\sqrt{\frac{d_n}{n}} + t_{11}\right) + 3\left(\sqrt{\frac{1}{p}} + t_{12}\right)}{1 - 3\left(\sqrt{\frac{1}{p}} + t_{13}\right)} \right]^{-1} \right\}$$
$$\leq (p_i - s_i) \left(2\exp\{-\frac{nt_{11}^2}{2}\} + 2\exp\{-\frac{pd_nt_{12}^2}{2}\} + \exp\{-\frac{pd_nt_{13}^2}{2}\} \right).$$

Proof of Lemma S.5. Let

$$\eta_5 = \left\{ \max_{j \in S^{c(i)}} \left\| \left(\frac{pd_n}{n} \widetilde{\Psi}_k^{(i)\mathrm{T}} \widetilde{\Psi}_k^{(i)} \right) - I_{d_n} \right\| \le \frac{3\left(\sqrt{\frac{d_n}{n}} + t_{11}\right) + 3\left(\sqrt{\frac{1}{p}} + t_{12}\right)}{1 - 3\left(\sqrt{\frac{1}{p}} + t_{13}\right)} \right\}.$$

Then by Lemma S.1 and the union bound, we have

$$P(\eta_5) \ge 1 - (p_i - s_i) \left(2 \exp\{-\frac{nt_{11}^2}{2}\} - 2 \exp\{-\frac{pd_n t_{12}^2}{2}\} - \exp\{-\frac{pd_n t_{13}^2}{2}\} \right).$$

By Weyl's inequality for singular values, we have

$$\max_{j \in S^{c(i)}} \left\| \frac{\sqrt{pd_n}}{\sqrt{n}} \widetilde{\Psi}_k^{(i)} \right\| \le \left[1 + \frac{3(\sqrt{\frac{d_n}{n}} + t_{11}) + 3(\sqrt{\frac{1}{p}} + t_{12})}{1 - 3(\sqrt{\frac{1}{p}} + t_{13})} \right]^{\frac{1}{2}}$$

and

$$\max_{j \in S^{c(i)}} \left\| \left(\frac{pd_n}{n} \widetilde{\Psi}_k^{(i)} \widetilde{\Psi}_k^{(i)} \right)^{-1} \right\| \le \left[1 - \frac{3\left(\sqrt{\frac{d_n}{n}} + t_{11}\right) + 3\left(\sqrt{\frac{1}{p}} + t_{12}\right)}{1 - 3\left(\sqrt{\frac{1}{p}} + t_{13}\right)} \right]^{-1}$$

under the event η_5 .

Taking
$$t_{11} = \frac{1}{60} - \sqrt{\frac{d_n}{n}} > \frac{1}{120}, t_{12} = \frac{1}{60} - \sqrt{\frac{1}{p}}, t_{13} = \frac{1}{10} - \sqrt{\frac{1}{p}}$$
, it can be derived that

$$P\left\{\max_{j\in S^{c(i)}} \left\|\frac{\sqrt{pd_n}}{\sqrt{n}}\widetilde{\Psi}_k^{(i)}\right\| \ge \sqrt{\frac{8}{7}}\right\} \le 5(p_i - s_i)\exp\{-\frac{n}{28800}\} \to 0,$$

and

$$\mathbf{P}\left\{\max_{j\in S^{c(i)}} \left\| (\frac{pd_n}{n}\widetilde{\Psi}_k^{(i)\mathsf{T}}\widetilde{\Psi}_k^{(i)})^{-1} \right\| \ge \frac{7}{6} \right\} \le 5(p_i - s_i)\exp\{-\frac{n}{28800}\} \to 0.$$

Lemma S.6. Suppose $(p - s + s_i - 1)d_n \ge n$. Under Condition 2, for any t_{14} , t_{15} , $t_{16} > 0$ with

$$\begin{split} \sqrt{\frac{(s-s_i+1)d_n}{n}} + t_{14} < 1, \ \sqrt{\frac{s-s_i+1}{p}} + t_{15} < 1 \ \text{and} \ \sqrt{\frac{s-s_i+1}{p}} + t_{16} < \frac{1}{3}, \ \text{we have} \\ & \mathbb{P}\left\{ \max_{j \in S^{c(i)}} \left\| \frac{pd_n \widetilde{\Psi}_S^{(-i)T} \widetilde{\Psi}_k^{(i)}}{n} \right\| \ge \frac{3(\sqrt{\frac{(s-s_i+1)d_n}{n}} + t_{14}) + 3(\sqrt{\frac{s-s_i+1}{p}} + t_{15})}{1 - 3(\sqrt{\frac{s-s_i+1}{p}} + t_{16})} \right\} \\ & \le (p_i - s_i) \left(2 \exp\{-\frac{nt_{14}^2}{2}\} + 2 \exp\{-\frac{pd_nt_{15}^2}{2}\} + \exp\{-\frac{pd_nt_{16}^2}{2}\} \right). \end{split}$$

Proof of Lemma S.6. Let $K = [\widetilde{\Psi}_S^{(-i)}, \widetilde{\Psi}_k^{(i)}]$ for $k \in S^{c(i)}$ and

$$\eta_6 = \left\{ \max_{j \in S^{c(i)}} \left\| \frac{pd_n}{n} K^{\mathrm{T}} K - I_{(s-s_i+1)d_n} \right\| \le \frac{3\left(\sqrt{\frac{(s-s_i+1)d_n}{n}} + t_{14}\right) + 3\left(\sqrt{\frac{s-s_i+1}{p}} + t_{15}\right)}{1 - 3\left(\sqrt{\frac{s-s_i+1}{p}} + t_{16}\right)} \right\}.$$

From Lemma S.1 and the union bound, we have that

$$\begin{split} \mathbf{P}(\eta_6) &\geq 1 - (p_i - s_i) \left(2 \exp\{-\frac{nt_{14}^2}{2}\} + 2 \exp\{-\frac{pd_n t_{15}^2}{2}\} + \exp\{-\frac{pd_n t_{16}^2}{2}\} \right), \\ \text{for any } t_{14}, t_{15}, t_{16} > 0 \text{ with } \sqrt{\frac{(s - s_i + 1)d_n}{n}} + t_{14} < 1, \sqrt{\frac{s - s_i + 1}{p}} + t_{15} < 1 \text{ and } \sqrt{\frac{s - s_i + 1}{p}} + t_{16} < \frac{1}{3}. \end{split}$$

Considering

$$K^{\mathrm{T}}K = \begin{pmatrix} \widetilde{\Psi}_{S}^{(-i)T}\widetilde{\Psi}_{S}^{(-i)} & \widetilde{\Psi}_{S}^{(-i)T}\widetilde{\Psi}_{k}^{(i)} \\ \\ \widetilde{\Psi}_{k}^{(i)\mathrm{T}}\widetilde{\Psi}_{S}^{(-i)} & \widetilde{\Psi}_{k}^{(i)\mathrm{T}}\widetilde{\Psi}_{k}^{(i)} \end{pmatrix}$$

and

$$\frac{pd_n}{n}\widetilde{\Psi}_S^{(-i)T}\widetilde{\Psi}_k^{(i)} = \begin{pmatrix} I_{(s-s_i)d_n} & 0_{(s-s_i)d_n \times d_n} \end{pmatrix} \begin{pmatrix} \frac{pd_n}{n}K^{\mathrm{T}}K - I_{(s-s_i+1)d_n} \end{pmatrix} \begin{pmatrix} 0_{(s-s_i)d_n \times d_n} \\ I_{d_n} \end{pmatrix},$$

we have

$$\max_{j \in S^{c(i)}} \left\| \frac{pd_n \widetilde{\Psi}_S^{(-i)T} \widetilde{\Psi}_k^{(i)}}{n} \right\| \le \frac{3(\sqrt{\frac{(s-s_i+1)d_n}{n}} + t_{14}) + 3(\sqrt{\frac{s-s_i+1}{p}} + t_{15})}{1 - 3(\sqrt{\frac{s-s_i+1}{p}} + t_{16})}$$
rent η_6 .

under the event η_6 .

$$\begin{aligned} \text{Taking } t_{14} &= \frac{\tilde{\lambda}_n}{60\sqrt{sC}} - \sqrt{\frac{(s-s_i+1)d_n}{n}} > \frac{\tilde{\lambda}_n}{120\sqrt{sC}} \text{ (by } \tilde{\lambda}_n \to 0 \text{ and } \tilde{\lambda}_n^{-2} n^{-1} s^2 d_n \to 0 \text{ in Condition} \\ 4), t_{15} &= \frac{\tilde{\lambda}_n}{60\sqrt{sC}} - \sqrt{\frac{s-s_i+1}{p}}, t_{16} = \frac{1}{10} - \sqrt{\frac{s-s_i+1}{p}}, \text{ it can be derived that} \\ & \text{P}\left\{\max_{j\in S^{c(i)}} \left\|\frac{pd_n \widetilde{\Psi}_S^{(-i)T} \widetilde{\Psi}_k^{(i)}}{n}\right\| \ge \frac{\tilde{\lambda}_n}{7C\sqrt{s}}\right\} \le 5(p_i - s_i) \exp\{-\frac{n\tilde{\lambda}_n^2}{28800C^2s}\} \to 0. \end{aligned}$$

For convenience, let β^* denote the true coefficient vector β in (4) for the rest of this supplementary material.

Proof of Theorem 1. For the *i*-th group, we have

$$\widetilde{Y} = \widetilde{\Psi}_S^{(i)} \beta_S^{*(i)} + \widetilde{Z} + W, \tag{S.1}$$

where $W = \widetilde{\Psi}_S^{(-i)} \beta_S^{*(-i)} + \widetilde{\varepsilon} = W_1 + W_2.$

A vector $\hat{\beta}^{(i)} \in \mathbb{R}^{d_n p_i}$ is the minimizer of the objective function

$$R_{n}\left(\beta^{(i)}\right) + \lambda_{n}\Omega\left(\beta^{(i)}\right)$$

$$= \frac{1}{2n} \left\|\widetilde{Y} - \sum_{k=1}^{p_{i}} \widetilde{\Psi}_{k}^{(i)}\beta_{k}^{(i)}\right\|^{2} + \lambda_{n}\sum_{k=1}^{p_{i}}\sqrt{\frac{1}{n}\beta_{k}^{(i)\mathrm{T}}\widetilde{\Psi}_{k}^{(i)\mathrm{T}}\widetilde{\Psi}_{k}^{(i)}\beta_{k}^{(i)}}$$

$$= \frac{1}{2n} \left\|\widetilde{Y} - \sum_{k=1}^{p_{i}} \widetilde{\Psi}_{k}^{(i)}\beta_{k}^{(i)}\right\|^{2} + \tilde{\lambda}_{n}\sum_{k=1}^{p_{i}} \left\|\frac{1}{\sqrt{npd_{n}}}\widetilde{\Psi}_{k}^{(i)}\beta_{k}^{(i)}\right\|$$
(S.2)

if and only if there exists a subgradient $\hat{g}^{(i)} \in \partial \Omega\left(\hat{\beta}^{(i)}\right)$, such that

$$\frac{1}{n}\widetilde{\Psi}^{(i)\mathrm{T}}\left(\sum_{j=1}^{p_i}\widetilde{\Psi}^{(i)}_j\hat{\beta}^{(i)}_j - \widetilde{Y}\right) + \widetilde{\lambda}_n \hat{g}^{(i)} = 0.$$
(S.3)

The subdifferential $\partial \Omega(\beta^{(i)})$ is the set of vectors $g^{(i)} \in \mathbb{R}^{p_i d_n}$ satisfying

$$\begin{split} g_k^{(i)} &= \frac{\frac{1}{npd_n} \widetilde{\Psi}_k^{(i)\mathrm{T}} \widetilde{\Psi}_k^{(i)} \beta_k^{(i)}}{\sqrt{\frac{1}{npd_n} \beta_k^{(i)\mathrm{T}} \widetilde{\Psi}_k^{(i)\mathrm{T}} \widetilde{\Psi}_k^{(i)} \beta_k^{(i)}}}, \quad \text{if} \quad \beta_k^{(i)} \neq 0, \\ g_k^{(i)\mathrm{T}} (\frac{1}{npd_n} \widetilde{\Psi}_k^{(i)\mathrm{T}} \widetilde{\Psi}_k^{(i)})^{-1} g_k^{(i)} \leq 1, \quad \text{if} \quad \beta_k^{(i)} = 0. \end{split}$$

We use "witness" proof techniques (Wainwright, 2009), i.e., set $\hat{\beta}_{S^c}^{(i)} = 0$ and $\hat{g}_{S}^{(i)} = \partial \Omega \left(\beta^{*(i)} \right)_{S}$. We then obtain $\hat{\beta}_{S}^{(i)}$ and $\hat{g}_{S^c}^{(i)}$ from the stationary condition in (S.3). By showing that, with high probability $\hat{\beta}_{k}^{(i)} \neq 0$ for $k \in S$ and $g_{k}^{(i)^{\mathrm{T}}} (\frac{1}{npd_n} \widetilde{\Psi}_{k}^{(i)^{\mathrm{T}}} \widetilde{\Psi}_{k}^{(i)})^{-1} g_{k}^{(i)} \leq 1$ for $k \in S^c$, we can then demonstrate that with high probability there exists a minimizer to the optimization problem in (S.2) that has the same sparsity pattern as the true model. Setting $\hat{\beta}_{S^c}^{(i)} = 0$ and $\hat{g}_k^{(i)} = \frac{\frac{1}{npd_n} \tilde{\Psi}_k^{(i)T} \tilde{\Psi}_k^{(i)} \beta_k^{(i)}}{\sqrt{\frac{1}{npd_n} \beta_k^{(i)T} \tilde{\Psi}_k^{(i)T} \tilde{\Psi}_k^{(i)} \beta_k^{(i)}}}$ for $k \in S^{(i)}$, the stationary condition for $\hat{\beta}_S^{(i)}$

is

$$\frac{1}{n}\widetilde{\Psi}_{S}^{(i)\mathrm{T}}(\widetilde{\Psi}_{S}^{(i)}\hat{\beta}_{S}^{(i)}-\widetilde{Y})+\widetilde{\lambda}_{n}\hat{g}_{S}^{(i)}=0$$

With (S.1), it can be written as

$$\frac{1}{n}\widetilde{\Psi}_{S}^{(i)\mathrm{T}}\widetilde{\Psi}_{S}^{(i)}\left(\hat{\beta}_{S}^{(i)}-\beta_{S}^{*(i)}\right)-\frac{1}{n}\widetilde{\Psi}_{S}^{(i)\mathrm{T}}W_{1}-\frac{1}{n}\widetilde{\Psi}_{S}^{(i)\mathrm{T}}W_{2}-\frac{1}{n}\widetilde{\Psi}_{S}^{(i)\mathrm{T}}\widetilde{Z}+\tilde{\lambda}_{n}\hat{g}_{S}^{(i)}=0$$

or

$$\hat{\beta}_{S}^{(i)} - \beta_{S}^{*(i)} = (\frac{1}{n} \widetilde{\Psi}_{S}^{(i)_{\mathrm{T}}} \widetilde{\Psi}_{S}^{(i)})^{-1} (\frac{1}{n} \widetilde{\Psi}_{S}^{(i)_{\mathrm{T}}} W_{1} + \frac{1}{n} \widetilde{\Psi}_{S}^{(i)_{\mathrm{T}}} W_{2} + \frac{1}{n} \widetilde{\Psi}_{S}^{(i)_{\mathrm{T}}} \widetilde{Z} - \widetilde{\lambda}_{n} \hat{g}_{S}^{(i)}),$$

assuming that $\frac{1}{n}\widetilde{\Psi}_S^{(i){\scriptscriptstyle\rm T}}\widetilde{\Psi}_S^{(i)}$ is nonsingular.

Recalling our definition $\rho_n = \min_{k \in S^{(i)}} \left\| \beta_k^{*(i)} \right\|_{\infty} > 0$, it suffices to show that

$$\left\|\hat{\beta}_{S}^{(i)} - \beta_{S}^{*(i)}\right\|_{\infty} < \frac{\rho_{n}}{2} \tag{S.4}$$

in order to ensure that $\operatorname{supp}(\hat{\beta}_{S}^{(i)}) = \operatorname{supp}(\beta_{S}^{*(i)}) = \{k : \left\|\beta_{k}^{*(i)}\right\|_{\infty} \neq 0\}.$

Using $\Sigma_{SS}^{(i)} = \frac{1}{n} (\widetilde{\Psi}_S^{(i)_T} \widetilde{\Psi}_S^{(i)})$ to simplify notation, we have the l_{∞} bound:

$$\begin{aligned} \left\| \hat{\beta}_{S}^{(i)} - \beta_{S}^{*(i)} \right\|_{\infty} &\leq \left\| \hat{\beta}_{S}^{(i)} - \beta_{S}^{*(i)} \right\| \leq \left\| \Sigma_{SS}^{(i)-1} \left(\frac{1}{n} \widetilde{\Psi}_{S}^{(i)^{\mathrm{T}}} W_{1} \right) \right\| \\ &+ \left\| \Sigma_{SS}^{(i)-1} \left(\frac{1}{n} \widetilde{\Psi}_{S}^{(i)^{\mathrm{T}}} W_{2} \right) \right\| + \left\| \Sigma_{SS}^{(i)-1} \left(\frac{1}{n} \widetilde{\Psi}_{S}^{(i)^{\mathrm{T}}} \widetilde{Z} \right) \right\| + \tilde{\lambda}_{n} \left\| \Sigma_{SS}^{(i)-1} \hat{g}_{S}^{(i)} \right\|. \end{aligned}$$
(S.5)

Now, we proceed to bound the first term of (S.5). Notice that derived from Condition 1, $\left\|\beta_{S}^{*(-i)}\right\| \leq \sqrt{s-s_{i}}C \leq \sqrt{s}C$, then

$$\left\| \Sigma_{SS}^{(i)-1} \left(\frac{1}{n} \widetilde{\Psi}_{S}^{(i)_{\mathrm{T}}} W_{1} \right) \right\| \leq \left\| \Sigma_{SS}^{(i)-1} \right\| \left\| \frac{1}{n} \widetilde{\Psi}_{S}^{(i)_{\mathrm{T}}} \widetilde{\Psi}_{S}^{(-i)} \right\| \left\| \beta_{S}^{*(-i)} \right\|$$

$$\leq C \left[1 - \frac{3(\sqrt{\frac{sd_{n}}{n}} + t_{4}) + 3(\sqrt{\frac{s}{p}} + t_{5})}{1 - 3(\sqrt{\frac{s}{p}} + t_{6})} \right]^{-1} \left[\frac{3(\sqrt{\frac{sd_{n}}{n}} + t_{1}) + 3(\sqrt{\frac{s}{p}} + t_{2})}{1 - 3(\sqrt{\frac{s}{p}} + t_{6})} \right] \sqrt{s},$$

$$(S.6)$$

under events η_1 and η_2 , where the last inequality is derived with Lemma S.2 and Lemma S.3. $t_1, t_2, t_3, t_4, t_5, t_6$ are some positive constants as shown in Lemma S.2 and S.3. Then, consider the second term $\left\|\Sigma_{SS}^{(i)-1}(\frac{1}{n}\widetilde{\Psi}_{S}^{(i)^{\mathrm{T}}}W_{2})\right\| \leq \|\Sigma_{SS}^{(i)-1}\|\|T\varepsilon\|$, where $T = \frac{1}{n}\widetilde{\Psi}_{S}^{\mathrm{T}}F$. We first condition on X, so that T becomes a deterministic sd_{n} by n matrix. This implies $T\varepsilon|X \sim \mathcal{N}(0, \sigma^{2}TT^{\mathrm{T}})$, where

$$\|\sigma^2 T T^{\mathrm{\scriptscriptstyle T}}\| = \frac{\sigma^2}{n^2} \left\| \widetilde{\Psi}_S^{\mathrm{\scriptscriptstyle T}} F F^{\mathrm{\scriptscriptstyle T}} \widetilde{\Psi}_S \right\| \le \frac{\sigma^2}{n^2} \|F\|^2 \|\widetilde{\Psi}_S\|^2.$$

As a result, $nT\varepsilon/(\sigma ||F|| ||\tilde{\Psi}_S||) |X$ follows an sd_n -dimensional Gaussian distribution whose covariance matrix has eigenvalues less then 1, so we can apply Lemma 1 of Laurent and Massart (2000):

$$P\left(n\|T\varepsilon\| / \left(\sigma\|F\|\|\widetilde{\Psi}_S\|\right) \le \sqrt{5sd_n} |X| \ge 1 - \exp(-sd_n).$$

Taking expectation with respect to X, this yields

$$P\left(\|T\varepsilon\| \le \frac{\sigma}{n}\sqrt{5sd_n}\|F\|\|\widetilde{\Psi}_S\|\right) \ge 1 - \exp(-sd_n).$$

By Condition 3, we get

$$\mathbf{P}\left(\|F\| \le \frac{1}{\sqrt{pd_n\delta n^{\alpha-1}}}\right) \ge 1 - \exp(-\xi n^{\gamma}).$$

Denote the events

$$\eta_3 = \left\{ \|T\varepsilon\| \le \sqrt{5sd_n} \|F\| \|\widetilde{\Psi}_S\|\sigma/n \right\}$$

and

$$\eta_8 = \left\{ \|F\| \le 1/\sqrt{pd_n\delta n^{\alpha-1}} \right\}.$$

Under η_2 , η_3 and η_8 , we have

$$\left\| \Sigma_{SS}^{(i)-1} \left(\frac{1}{n} \widetilde{\Psi}_{S}^{(i)^{\mathrm{T}}} W_{2} \right) \right\| \leq \sqrt{5}\sigma \delta^{-\frac{1}{2}} \left[1 - \frac{3(\sqrt{\frac{sd_{n}}{n}} + t_{4}) + 3(\sqrt{\frac{s}{p}} + t_{5})}{1 - 3(\sqrt{\frac{s}{p}} + t_{6})} \right]^{-1}$$

$$\left[1 + \frac{3(\sqrt{\frac{sd_{n}}{n}} + t_{4}) + 3(\sqrt{\frac{s}{p}} + t_{5})}{1 - 3(\sqrt{\frac{s}{p}} + t_{6})} \right]^{\frac{1}{2}} n^{-\frac{\alpha}{2}} \sqrt{sd_{n}}$$
(S.7)

Then, we need to bound $\left\|\Sigma_{SS}^{(i)-1}\left(\frac{1}{n}\widetilde{\Psi}_{S}^{(i)\mathrm{T}}\widetilde{Z}\right)\right\| \leq \frac{1}{n} \left\|\Sigma_{SS}^{(i)-1}\widetilde{\Psi}_{S}^{(i)\mathrm{T}}\right\| \|FZ\| \leq \sqrt{\frac{1}{n} \left\|\Sigma_{SS}^{(i)-1}\right\|} \|F\| \|Z\|.$

Working over the Sobolev spaces S_j (Condition 1),

$$|z_i| = |\sum_{j \in S} \sum_{k=d_n+1}^{\infty} \beta_{jk}^* \psi_{jk}(x_{ij})| \le B \sum_{j \in S} \sum_{k=d_n+1}^{\infty} |\beta_{jk}^*| \le \frac{sC'}{d_n^{3/2}},$$
(S.8)

for some constant C' > 0. Thus, we have $||Z|| \le \frac{\sqrt{nsC'}}{d_n^{3/2}}$. It then can be derived that

$$\left\|\Sigma_{SS}^{(i)-1}\left(\frac{1}{n}\widetilde{\Psi}_{S}^{(i)_{\mathrm{T}}}\widetilde{Z}\right)\right\| \leq C'\delta^{-\frac{1}{2}} \left[1 - \frac{3(\sqrt{\frac{sd_{n}}{n}} + t_{4}) + 3(\sqrt{\frac{s}{p}} + t_{5})}{1 - 3(\sqrt{\frac{s}{p}} + t_{6})}\right]^{-\frac{1}{2}} n^{\frac{1}{2}(1-\alpha)} sd_{n}^{-\frac{3}{2}}, \quad (S.9)$$

under events η_2 and η_8 .

Finally, we consider the term $\tilde{\lambda}_n \left\| \Sigma_{SS}^{(i)-1} \hat{g}_S^{(i)} \right\|$. Note that for $k \in S^{(i)}$,

$$1 = \hat{g}_{k}^{(i)\mathrm{T}} \left(\frac{1}{npd_{n}} \widetilde{\Psi}_{k}^{(i)\mathrm{T}} \widetilde{\Psi}_{k}^{(i)}\right)^{-1} \hat{g}_{k}^{(i)} \ge \frac{pd_{n}}{\left\|\frac{1}{n} \widetilde{\Psi}_{k}^{(i)\mathrm{T}} \widetilde{\Psi}_{k}^{(i)}\right\|} \left\|\hat{g}_{k}^{(i)}\right\|^{2}$$
$$\left\|\hat{g}_{k}^{(i)}\right\| \le \sqrt{\left\|\frac{1}{n} \widetilde{\Psi}_{k}^{(i)\mathrm{T}} \widetilde{\Psi}_{k}^{(i)}\right\| / (pd_{n})} \le \sqrt{\left\|\Sigma_{SS}^{(i)}\right\| / (pd_{n})}.$$
 Therefore,

 $\tilde{\lambda}_n \left\| \Sigma_{SS}^{(i)-1} \hat{g}_S^{(i)} \right\| \le \tilde{\lambda}_n \sqrt{s_i} \left\| \Sigma_{SS}^{(i)-1} \right\| \max_{k \in S^{(i)}} \left\| \hat{g}_k^{(i)} \right\| \le \tilde{\lambda}_n \sqrt{s} \left\| \frac{\Sigma_{SS}^{(i)-1}}{pd_n} \right\| \sqrt{pd_n} \left\| \Sigma_{SS}^{(i)} \right\|.$

It follows that

and thus

$$\begin{split} \tilde{\lambda}_{n} \left\| \Sigma_{SS}^{(i)-1} \hat{g}_{S}^{(i)} \right\| \\ \leq \left[1 - \frac{3(\sqrt{\frac{sd_{n}}{n}} + t_{4}) + 3(\sqrt{\frac{s}{p}} + t_{5})}{1 - 3(\sqrt{\frac{s}{p}} + t_{6})} \right]^{-1} \left[1 + \frac{3(\sqrt{\frac{sd_{n}}{n}} + t_{4}) + 3(\sqrt{\frac{s}{p}} + t_{5})}{1 - 3(\sqrt{\frac{s}{p}} + t_{6})} \right]^{\frac{1}{2}} \sqrt{s} \tilde{\lambda}_{n}, \end{split}$$
(S.10)

under event η_2 .

Under Condition 1, 2, 3 and 4, we combine results (S.6), (S.7), (S.9), (S.10) with (S.5) and take $t_1 = \frac{\tilde{\lambda}_n}{60C\sqrt{s}} - \sqrt{\frac{sd_n}{n}}, t_2 = \frac{\tilde{\lambda}_n}{60C\sqrt{s}} - \sqrt{\frac{s}{p}}, t_3 = \frac{1}{10} - \sqrt{\frac{s}{p}}, t_4 = \frac{1}{60} - \sqrt{\frac{sd_n}{n}}, t_5 = \frac{1}{60} - \sqrt{\frac{s}{p}}, t_7 = \frac{1}{60} - \sqrt{\frac{s}{p}}, t_8 = \frac{1}{10} - \sqrt{\frac{s}{p}}, t_8 =$ $t_6 = \frac{1}{10} - \sqrt{\frac{s}{p}}$, which yields for sufficiently large n,

$$\begin{split} \left\| \hat{\beta}_{S}^{(i)} - \beta_{S}^{*(i)} \right\|_{\infty} &\leq \left\| \hat{\beta}_{S}^{(i)} - \beta_{S}^{*(i)} \right\| \\ \leq C \left[1 - \frac{3(\sqrt{\frac{sd_{n}}{n}} + t_{4}) + 3(\sqrt{\frac{s}{p}} + t_{5})}{1 - 3(\sqrt{\frac{s}{p}} + t_{6})} \right]^{-1} \left[\frac{3(\sqrt{\frac{sd_{n}}{n}} + t_{1}) + 3(\sqrt{\frac{s}{p}} + t_{2})}{1 - 3(\sqrt{\frac{s}{p}} + t_{3})} \right] \sqrt{s} \\ &+ \sqrt{5}\sigma\delta^{-\frac{1}{2}} \left[1 - \frac{3(\sqrt{\frac{sd_{n}}{n}} + t_{4}) + 3(\sqrt{\frac{s}{p}} + t_{5})}{1 - 3(\sqrt{\frac{s}{p}} + t_{6})} \right]^{-1} \left[1 + \frac{3(\sqrt{\frac{sd_{n}}{n}} + t_{4}) + 3(\sqrt{\frac{s}{p}} + t_{5})}{1 - 3(\sqrt{\frac{s}{p}} + t_{6})} \right]^{\frac{1}{2}} \sqrt{sd_{n}} \\ &+ C'\delta^{-\frac{1}{2}} \left[1 - \frac{3(\sqrt{\frac{sd_{n}}{n}} + t_{4}) + 3(\sqrt{\frac{s}{p}} + t_{5})}{1 - 3(\sqrt{\frac{s}{p}} + t_{6})} \right]^{-1} \left[1 + \frac{3(\sqrt{\frac{sd_{n}}{n}} + t_{4}) + 3(\sqrt{\frac{s}{p}} + t_{5})}{1 - 3(\sqrt{\frac{s}{p}} + t_{6})} \right]^{\frac{1}{2}} \sqrt{s}\tilde{\lambda}_{n} \\ &+ \left[1 - \frac{3(\sqrt{\frac{sd_{n}}{n}} + t_{4}) + 3(\sqrt{\frac{s}{p}} + t_{5})}{1 - 3(\sqrt{\frac{s}{p}} + t_{6})} \right]^{-1} \left[1 + \frac{3(\sqrt{\frac{sd_{n}}{n}} + t_{4}) + 3(\sqrt{\frac{s}{p}} + t_{5})}{1 - 3(\sqrt{\frac{s}{p}} + t_{6})} \right]^{\frac{1}{2}} \sqrt{s}\tilde{\lambda}_{n} \\ &= \frac{\tilde{\lambda}_{n}}{6} + \sqrt{\frac{70}{9}}\sigma\delta^{-1/2}n^{-\alpha/2}\sqrt{sd_{n}} + \sqrt{\frac{7}{6}}C'\delta^{-1/2}n^{(1-\alpha)/2}sd_{n}^{-3/2}} + \sqrt{\frac{14}{9}}\sqrt{s}\tilde{\lambda}_{n} \\ &\leq \frac{\rho_{n}}{2} \end{split}$$

under events $\eta_1 \eta_2 \eta_3$ and η_8 . This proves (S.4).

Now, we analyze $\hat{g}^{(i)}_{S^c}$. We require that

$$\hat{g}_{j}^{(i)\mathrm{T}}\left(\frac{1}{npd_{n}}\widetilde{\Psi}_{k}^{(i)\mathrm{T}}\widetilde{\Psi}_{k}^{(i)}\right)^{-1}\hat{g}_{j}^{(i)}<1,\quad\text{for all}\quad k\in S^{c(i)},$$

where strict inequality is imposed so that the minimizer of (S.2) is unique. Since

$$\hat{g}_{j}^{(i)\mathrm{T}}\left(\frac{1}{npd_{n}}\widetilde{\Psi}_{k}^{(i)\mathrm{T}}\widetilde{\Psi}_{k}^{(i)}\right)^{-1}\hat{g}_{j}^{(i)} \leq \left\|\hat{g}_{j}^{(i)}\right\|^{2}\left\|\left(\frac{1}{npd_{n}}\widetilde{\Psi}_{k}^{(i)\mathrm{T}}\widetilde{\Psi}_{k}^{(i)}\right)^{-1}\right\|$$

it suffices to show that

$$\max_{k \in S^{c(i)}} \left\| p d_n \hat{g}_j^{(i)} \right\| \sqrt{\max_{k \in S^{c(i)}}} \left\| \left(\frac{p d_n}{n} \widetilde{\Psi}_k^{(i) \mathrm{\scriptscriptstyle T}} \widetilde{\Psi}_k^{(i)} \right)^{-1} \right\| < 1.$$
(S.12)

Recall that we have set $\hat{\beta}_{S^c}^{(i)} = \beta_{S^c}^{*(i)} = 0$. The stationary condition for $k \in S^{c(i)}$ is thus given

$$\frac{1}{n}\widetilde{\Psi}_{k}^{(i)\mathrm{T}}\left(\widetilde{\Psi}_{S}^{(i)}\hat{\beta}_{S}^{(i)} - \widetilde{\Psi}_{S}^{(i)}\beta_{S}^{*(i)} - \widetilde{Z} - W\right) + \widetilde{\lambda}_{n}\hat{g}_{j}^{(i)} = 0$$

Therefore, for $k \in S^{c(i)}$,

$$\begin{split} \hat{g}_{j}^{(i)} &= \frac{1}{\tilde{\lambda}_{n}} \cdot \frac{1}{n} \widetilde{\Psi}_{k}^{(i)} \left(\widetilde{\Psi}_{S}^{(i)} \beta_{S}^{*(i)} - \widetilde{\Psi}_{S}^{(i)} \hat{\beta}_{S}^{(i)} + \widetilde{Z} + W \right) \\ &= \frac{1}{\tilde{\lambda}_{n}} \cdot \frac{1}{n} \widetilde{\Psi}_{k}^{(i)} \widetilde{\Psi}_{S}^{(i)} \left(\beta_{S}^{*(i)} - \hat{\beta}_{S}^{(i)} \right) + \frac{1}{\tilde{\lambda}_{n}} \cdot \frac{1}{n} \widetilde{\Psi}_{k}^{(i)} \widetilde{Z} + \frac{1}{\tilde{\lambda}_{n}} \cdot \frac{1}{n} \widetilde{\Psi}_{k}^{(i)} W_{1} + \frac{1}{\tilde{\lambda}_{n}} \cdot \frac{1}{n} \widetilde{\Psi}_{k}^{(i)} W_{2} \quad (S.13) \\ &:= \mathcal{G}_{1} + \mathcal{G}_{2} + \mathcal{G}_{3} + \mathcal{G}_{4}. \end{split}$$

By (S.11) and Lemma S.4, under events η_1 , η_2 , η_3 , η_4 and η_8 , we have

$$\max_{k \in S^{c(i)}} \|\mathcal{G}_{1}\| \leq \frac{1}{\tilde{\lambda}_{n}} \max_{k \in S^{c(i)}} \left\| \frac{1}{n} \widetilde{\Psi}_{k}^{(i)\mathrm{T}} \widetilde{\Psi}_{S}^{(i)} \right\| \left\| \beta_{S}^{*(i)} - \hat{\beta}_{S}^{(i)} \right\| \\
\leq \frac{1}{pd_{n}\tilde{\lambda}_{n}} \cdot \frac{3(\sqrt{\frac{(s_{i}+1)d_{n}}{n}} + t_{8}) + 3(\sqrt{\frac{s_{i}+1}{p}} + t_{9})}{1 - 3(\sqrt{\frac{s_{i}+1}{p}} + t_{10})} \\
\cdot \left(\frac{\tilde{\lambda}_{n}}{6} + \sqrt{\frac{70}{9}} \sigma \delta^{-1/2} n^{-\alpha/2} \sqrt{sd_{n}} + \sqrt{\frac{7}{6}} C' \delta^{-1/2} n^{(1-\alpha)/2} sd_{n}^{-3/2} + \sqrt{\frac{14}{9}} \sqrt{s} \tilde{\lambda}_{n} \right). \tag{S.14}$$

Meanwhile, by Lemma S.5 and (S.8), under the event η_5 we have

$$\max_{k \in S^{c(i)}} \|\mathcal{G}_{2}\| = \max_{k \in S^{c(i)}} \left\| \frac{1}{\tilde{\lambda}_{n}} \cdot \frac{1}{n} \widetilde{\Psi}_{k}^{(i)^{\mathrm{T}}} FZ \right\| \leq \frac{1}{\tilde{\lambda}_{n} \sqrt{n}} \max_{k \in S^{c(i)}} \left\| \frac{1}{\sqrt{n}} \widetilde{\Psi}_{k}^{(i)} \right\| \|F\| \|Z\|$$
$$\leq C'(pd_{n})^{-1} \delta^{-1/2} \tilde{\lambda}_{n}^{-1} n^{(1-\alpha)/2} sd_{n}^{-3/2} \left[1 + \frac{3(\sqrt{\frac{d_{n}}{n}} + t_{11}) + 3(\sqrt{\frac{1}{p}} + t_{12})}{1 - 3(\sqrt{\frac{1}{p}} + t_{13})} \right]^{\frac{1}{2}}.$$
(S.15)

By Lemma S.6 and Condition 1, under the event η_6 we have

$$\max_{k \in S^{c(i)}} \|\mathcal{G}_{3}\| = \max_{k \in S^{c(i)}} \left\| \frac{1}{\tilde{\lambda}_{n}} \cdot \frac{1}{n} \widetilde{\Psi}_{k}^{(i)^{\mathrm{T}}} \widetilde{\Psi}_{S}^{(-i)} \beta_{S}^{*(-i)} \right\| \leq \frac{1}{\tilde{\lambda}_{n}} \max_{k \in S^{c(i)}} \left\| \frac{1}{n} \widetilde{\Psi}_{k}^{(i)^{\mathrm{T}}} \widetilde{\Psi}_{S}^{(-i)} \right\| \left\| \beta_{S}^{*(-i)} \right\| \\
\leq (pd_{n})^{-1} \sqrt{s} C \widetilde{\lambda}_{n}^{-1} \frac{3(\sqrt{\frac{(s-s_{i}+1)d_{n}}{n}} + t_{14}) + 3(\sqrt{\frac{s-s_{i}+1}{p}} + t_{15})}{1 - 3(\sqrt{\frac{s-s_{i}+15}{p}} + t_{16})}.$$
(S.16)

Lastly, we need to bound $\max_{k \in S^{c(i)}} \|\mathcal{G}_4\| = \max_{k \in S^{c(i)}} \|T'\varepsilon\|$, where $T' = \widetilde{\Psi}_k^{(i)_T} F/(\widetilde{\lambda}_n n)$. Just as before, we start by conditioning on X, so that T' becomes a deterministic d_n by n matrix.

by

This implies $T'\varepsilon|X\sim \mathcal{N}(0,\sigma^2T'T'^{^{\mathrm{T}}}),$ where

$$\begin{split} \|\sigma^2 T'T'^{\mathsf{T}}\| &= \frac{\sigma^2}{n^2 \tilde{\lambda}_n^2} \|\widetilde{\Psi}_k^{(i)\mathsf{T}} F F^{\mathsf{T}} \widetilde{\Psi}_k^{(i)}\| \\ &\leq \frac{\sigma^2}{n^2 \tilde{\lambda}_n^2} \|F\|^2 \left\|\widetilde{\Psi}_k^{(i)}\right\|^2. \end{split}$$

As a result, $n\tilde{\lambda}_n T'\varepsilon/(\sigma \|F\| \|\widetilde{\Psi}_k^{(i)}\|) |X$ follows an d_n -dimensional Gaussian distribution whose covariance matrix has eigenvalues less then 1, so we can apply again Lemma 1 of Laurent and Massart (2000) and taking expectation with respect to X,

$$\mathbf{P}\left(n\tilde{\lambda}_{n}\|T'\varepsilon\| \middle/ \left(\sigma\|F\|\|\widetilde{\Psi}_{k}^{(i)}\|\right) \leq \sqrt{5sd_{n}}\right) \geq 1 - \exp(-sd_{n}).$$

Denoting the event

$$\eta_7 = \{ \max_{k \in S^{c(i)}} n \tilde{\lambda}_n \| T' \varepsilon \| / (\sigma \| F \| \| \widetilde{\Psi}_k^{(i)} \|) \le \sqrt{5sd_n} \},\$$

we have $P(\eta_7) \ge 1 - (p_i - s_i) \exp(-sd_n)$ by the union bound.

Now, under the events η_5 , η_7 and η_8 , for any $k \in S^{c(i)}$,

$$\begin{aligned} \|T'\varepsilon\| &\leq \sqrt{5}\sigma n^{-1/2}\tilde{\lambda}_n^{-1}\sqrt{sd_n}\|F\| \left\|\frac{\widetilde{\Psi}_k^{(i)}}{\sqrt{n}}\right\| \\ &\leq \sqrt{5}\sigma\delta^{-1/2}(pd_n)^{-1}\tilde{\lambda}_n^{-1}\sqrt{\frac{sd_n}{n^{\alpha}}} \left[1 + \frac{3(\sqrt{\frac{d_n}{n}} + t_{11}) + 3(\sqrt{\frac{1}{p}} + t_{12})}{1 - 3(\sqrt{\frac{1}{p}} + t_{13})}\right]^{\frac{1}{2}}, \end{aligned}$$

which in turn implies

$$\max_{k \in S^{c(i)}} \|\mathcal{G}_4\| \le \sqrt{5}\sigma\delta^{-1/2} (pd_n)^{-1} \tilde{\lambda}_n^{-1} \sqrt{\frac{sd_n}{n^{\alpha}}} \left[1 + \frac{3(\sqrt{\frac{d_n}{n}} + t_{11}) + 3(\sqrt{\frac{1}{p}} + t_{12})}{1 - 3(\sqrt{\frac{1}{p}} + t_{13})} \right]^{\frac{1}{2}}.$$
 (S.17)

Combining the results (S.14) (S.15) (S.16) (S.17) with (S.13) and setting $t_8 = \frac{1}{60\sqrt{s}} - \sqrt{\frac{(s_i+1)d_n}{n}}, t_9 = \frac{1}{60\sqrt{s}} - \sqrt{\frac{s_i+1}{p}}, t_{10} = \frac{1}{10} - \sqrt{\frac{s_i+1}{p}}, t_{11} = \frac{1}{60} - \sqrt{\frac{d_n}{n}}, t_{12} = \frac{1}{60} - \sqrt{\frac{1}{p}}, t_{13} = \frac{1}{10} - \sqrt{\frac{1}{p}$

$$\begin{split} t_{14} &= \frac{\bar{\lambda}_n}{60\sqrt{sC}} - \sqrt{\frac{(s-s_i+1)d_n}{n}}, t_{15} = \frac{\bar{\lambda}_n}{60\sqrt{sC}} - \sqrt{\frac{s-s_i+1}{p}}, t_{16} = \frac{1}{10} - \sqrt{\frac{s-s_i+1}{p}}, \text{ we have} \\ \max_{k\in S^{<(0)}} \left\| pd_n \hat{g}_j^{(i)} \right\| &\leq \frac{1}{\bar{\lambda}_n} \cdot \frac{3(\sqrt{\frac{(s_i+1)d_n}{n}} + t_8) + 3(\sqrt{\frac{s_i+1}{p}} + t_9)}{1 - 3(\sqrt{\frac{s_i+1}{p}} + t_{10})} \\ & \cdot \left(\frac{\bar{\lambda}_n}{6} + \sqrt{\frac{70}{9}} \sigma \delta^{-1/2} n^{-\alpha/2} \sqrt{sd_n} + \sqrt{\frac{7}{6}} C' \delta^{-1/2} n^{(1-\alpha)/2} sd_n^{-3/2} + \sqrt{\frac{14}{9}} \sqrt{s} \bar{\lambda}_n \right) \\ & + C' \delta^{-1/2} \tilde{\lambda}_n^{-1} n^{(1-\alpha)/2} sd_n^{-3/2} \left[1 + \frac{3(\sqrt{\frac{d_n}{n}} + t_{11}) + 3(\sqrt{\frac{1}{p}} + t_{12})}{1 - 3(\sqrt{\frac{1}{p}} + t_{13})} \right]^{\frac{1}{2}} \\ & + \sqrt{s} C \tilde{\lambda}_n^{-1} \frac{3(\sqrt{\frac{(s-s_i+1)d_n}{n}} + t_{14}) + 3(\sqrt{\frac{s-s_i+1}{p}} + t_{15})}{1 - 3(\sqrt{\frac{s-s_i+1}{p}} + t_{16})} \\ & + \sqrt{5} \sigma \delta^{-1/2} \tilde{\lambda}_n^{-1} \sqrt{\frac{sd_n}{n^{\alpha}}} \left[1 + \frac{3(\sqrt{\frac{d_n}{n}} + t_{11}) + 3(\sqrt{\frac{1}{p}} + t_{12})}{1 - 3(\sqrt{\frac{1}{p}} + t_{13})} \right]^{\frac{1}{2}} \\ & \leq \frac{1}{42} s^{-1/2} + \sqrt{\frac{10}{63}} \sigma \delta^{-1/2} \tilde{\lambda}_n^{-1} n^{-\alpha/2} d_n^{1/2} + \sqrt{\frac{1}{42}} C' \delta^{-1/2} \tilde{\lambda}_n^{-1} n^{(1-\alpha)/2} sd_n^{-3/2} + \sqrt{\frac{2}{63}} \\ & + \sqrt{\frac{8}{7}} C' \delta^{-1/2} \tilde{\lambda}_n^{-1} n^{(1-\alpha)/2} sd_n^{-3/2} + \frac{1}{7} + \sqrt{\frac{40}{7}} \sigma \delta^{-1/2} \tilde{\lambda}_n^{-1} n^{-\alpha/2} \sqrt{sd_n} \\ & = o(1) + \frac{1}{42} + \sqrt{\frac{2}{63}} + \frac{1}{7} \end{split}$$

under events $\eta_1, \eta_2, \ldots, \eta_8$ for sufficiently large *n*.

By Lemma S.5, we have

$$\sqrt{\max_{k\in S^{c(i)}} \left\| \left(\frac{pd_n}{n} \widetilde{\Psi}_k^{(i)\mathrm{T}} \widetilde{\Psi}_k^{(i)}\right)^{-1} \right\|} \le \left[1 - \frac{3(\sqrt{\frac{d_n}{n}} + t_{11}) + 3(\sqrt{\frac{1}{p}} + t_{12})}{1 - 3(\sqrt{\frac{1}{p}} + t_{13})} \right]^{-\frac{1}{2}} \le \sqrt{\frac{7}{6}}$$

under the event η_5 for sufficiently large *n*. This along with the previous inequality proves (S.12).

Considering the probability for the intersection of η_1, \ldots, η_8 , we can conclude that the solution is sparsistent, i.e. $\hat{S}^{(i)} = S^{(i)}$ with probability at least

$$1 - \exp(-\xi n^{\gamma}) - 16(p_i - s_i + 1)\exp(-sd_n)$$

for sufficiently large n. Here we have combined all the exponential terms that converge to 0 faster than $\exp(-sd_n)$ into a single term $16(p_i - s_i + 1) \exp(-sd_n)$.

This completes the proof of Theorem 1.

Proof of Corollary 1. Note that the definitions of events η_1 , η_2 , η_3 and η_8 are independent of the machine index *i*. When considering the probability for the intersection of η_1, \ldots, η_8 across all machines, those events only need to be counted once. Thus, we have $\hat{S} = S$ with probability at least

$$1 - \exp(-\xi n^{\gamma}) - 11 \exp(-sd_n) - \sum_{i=1}^m 16(p_i - s_i) \exp(-sd_n)$$

$$\geq 1 - \exp(-\xi n^{\gamma}) - 16(p - s + 1) \exp(-sd_n).$$

Proof of Theorem 2. Here we only prove the case where $k \in S^{(i)}$. The same argument can be easily adapted to the case where $k \in S^{c(i)}$.

By the proof of Theorem 1 and Corollary 1, with probability at least $1 - \exp(-\xi n^{\gamma}) - 16(p - s + 1) \exp(-sd_n) \rightarrow 1$, we have

$$\left\|\hat{\beta}_{S^c}\right\| = 0,$$

and

$$n^{1/4} \left\| \hat{\beta}_{S} - \beta_{S}^{*} \right\| \\ \leq \sqrt{m} n^{1/4} \left(\frac{\tilde{\lambda}_{n}}{6} + \sqrt{\frac{70}{9}} \sigma \delta^{-1/2} n^{-\alpha/2} \sqrt{sd_{n}} + \sqrt{\frac{7}{6}} C' \delta^{-1/2} n^{(1-\alpha)/2} sd_{n}^{-3/2} + \sqrt{\frac{14}{9}} \sqrt{s} \tilde{\lambda}_{n} \right) \\ \lesssim \sqrt{s} \tilde{\lambda}_{n} n^{1/4} (s^{-1/2} + \tilde{\lambda}_{n}^{-1} n^{-\alpha/2} \sqrt{d_{n}} + \tilde{\lambda}_{n}^{-1} n^{(1-\alpha)/2} s^{1/2} d_{n}^{-3/2} + 1) \to 0.$$
(S.18)

The centerpiece of our proof is the following decomposition,

$$\begin{split} \widehat{M}_{k}^{(i)}\left(\widehat{\beta}_{k}^{u(i)}-\beta_{k}^{*(i)}\right) =&\widehat{M}_{k}^{(i)}\left(\widehat{\beta}_{k}^{(i)}-\beta_{k}^{*(i)}+\frac{pd_{n}}{n}\widetilde{\Psi}_{k}^{(i)_{T}}\left(\widetilde{Y}-\widetilde{\Psi}\widehat{\beta}\right)\right) \\ &=\widehat{M}_{k}^{(i)}\left(\widehat{\beta}_{k}^{(i)}-\beta_{k}^{*(i)}\right) \\ &\quad +\frac{pd_{n}}{n}\widehat{M}_{k}^{(i)}\widetilde{\Psi}_{k}^{(i)_{T}}\left(\widetilde{\Psi}_{S}^{(i)}\beta_{S}^{*(i)}+\widetilde{\Psi}_{S}^{(-i)}\beta_{S}^{*(-i)}+\widetilde{Z}+\widetilde{\varepsilon}-\widetilde{\Psi}_{S}^{(i)}\widehat{\beta}_{S}^{(i)}-\widetilde{\Psi}_{S}^{(-i)}\widehat{\beta}_{S}^{(-i)}\right) \\ &=\widehat{M}_{k}^{(i)}\left(I_{k}^{(i)}-\frac{pd_{n}}{n}\widetilde{\Psi}_{k}^{(i)_{T}}\widetilde{\Psi}_{S}^{(i)}\right)\left(\widehat{\beta}_{S}^{(i)}-\beta_{S}^{*(i)}\right) \\ &\quad +\frac{pd_{n}}{n}\widehat{M}_{k}^{(i)}\widetilde{\Psi}_{k}^{(i)_{T}}\widetilde{\Psi}_{S}^{(-i)}\left(\beta_{S}^{*(-i)}-\widehat{\beta}_{S}^{(-i)}\right)+\frac{pd_{n}}{n}\widehat{M}_{k}^{(i)}\widetilde{\Psi}_{k}^{(i)_{T}}\widetilde{Z}+\frac{pd_{n}}{n}\widehat{M}_{k}^{(i)}\widetilde{\Psi}_{k}^{(i)_{T}}\widetilde{\varepsilon} \\ &:=\Delta_{1}+\Delta_{2}+\Delta_{3}+w, \end{split}$$

where $I_k^{(i)}$ is a d_n by $s_i d_n$ matrix, whose entries are all zeroes except for an identity submatrix I_{d_n} on columns $kd_n + 1$ through $(k + 1)d_n$.

First, we have $w = \widetilde{T}\varepsilon$, where $\widetilde{T} = pd_n \widehat{M}_k^{(i)} \widetilde{\Psi}_k^{(i)^{\mathrm{T}}} F/n$. Conditioned on X, w follows a mean zero normal distribution with covariance $\sigma^2 \widetilde{T} \widetilde{T}^{\mathrm{T}} = \sigma^2 p^2 d_n^2 \widehat{M}_k^{(i)} \widetilde{\Psi}_k^{(i)^{\mathrm{T}}} F F^{\mathrm{T}} \widetilde{\Psi}_k^{(i)} \widehat{M}_k^{(i)^{\mathrm{T}}}/n^2 = I_{d_n}$. Taking expectation with respect to X, we get $w \sim \mathcal{N}(0, I_{d_n})$.

Next, we will show that $\|\Delta\| := \|\Delta_1 + \Delta_2 + \Delta_3\| \le \|\Delta_1\| + \|\Delta_2\| + \|\Delta_3\| \to 0$ under additional events $\eta_1 \eta_2$ and η_9 (as defined below). For η_1 and η_2 , we choose $t_1 = t_4 = \frac{1}{60n^{1/4}} - \sqrt{\frac{sd_n}{n}}$, $t_2 = t_5 = \frac{1}{60n^{1/4}} - \sqrt{\frac{s}{p}}$ and $t_3 = t_6 = \frac{1}{10} - \sqrt{\frac{s}{p}}$, such that $P(\eta_1) \land P(\eta_2) \ge 1 - 5 \exp(-n^{1/2}/28800)$ and they imply

$$\left\| I_k^{(i)} - \frac{pd_n}{n} \widetilde{\Psi}_k^{(i)\mathrm{T}} \widetilde{\Psi}_S^{(i)} \right\| \le \frac{1}{7n^{1/4}},$$

$$\left\| \frac{pd_n}{n} \widetilde{\Psi}_k^{(i)\mathrm{T}} \widetilde{\Psi}_S^{(-i)} \right\| \le \frac{1}{7n^{1/4}},$$
(S.19)

and

$$\left\| \left(\frac{pd_n}{n} \widetilde{\Psi}_k^{(i)_{\mathrm{T}}} \widetilde{\Psi}_k^{(i)} \right)^{-1} \right\| \le \frac{7}{6}.$$

By Condition 6, we get

$$\mathbf{P}\left(\|F^{-1}\| \le \sqrt{pd_n\delta'}\right) \ge 1 - \exp(-\xi' n^{\gamma'}).$$

Denote the smallest singular value of a matrix by σ_{\min} . Under the events

$$\eta_9 := \{ \|F^{-1}\| \le \sqrt{pd_n\delta'} \}$$

and η_2 ,

$$\begin{split} \|\widehat{M}_{k}^{(i)}\| &= \frac{n}{pd_{n}\sigma\sqrt{\sigma_{\min}(\widetilde{\Psi}_{k}^{(i)^{\mathrm{T}}}FF^{\mathrm{T}}\widetilde{\Psi}_{k}^{(i)})}} \\ &\leq \frac{n}{pd_{n}\sigma\sigma_{\min}(\widetilde{\Psi}_{k}^{(i)})\sigma_{\min}(F)} \\ &= \frac{n}{pd_{n}\sigma}\sqrt{\left\|(\widetilde{\Psi}_{k}^{(i)^{\mathrm{T}}}\widetilde{\Psi}_{k}^{(i)})^{-1}\right\|} \|F^{-1}\| \\ &\leq \sqrt{\frac{7\delta'}{6\sigma^{2}}}n^{1/2}. \end{split}$$
(S.20)

By (S.18), (S.19) and (S.20), we have $\|\Delta_1\| \le \|\widehat{M}_k^{(i)}\| \|I_k^{(i)} - pd_n \widetilde{\Psi}_k^{(i) T} \widetilde{\Psi}_S^{(i)} / n\| \|\widehat{\beta}_S - \beta_S^*\| \le \sqrt{\delta'/(42\sigma^2)} n^{1/4} \|\widehat{\beta}_S - \beta_S^*\| \to 0.$ Similarly, $\|\Delta_2\| \le \|\widehat{M}_k^{(i)}\| \|pd_n \widetilde{\Psi}_k^{(i) T} \widetilde{\Psi}_S^{(-i)} / n\| \|\widehat{\beta}_S - \beta_S^*\| \le \sqrt{\delta'/(42\sigma^2)} n^{1/4} \|\widehat{\beta}_S - \beta_S^*\| \to 0$

Since $\widetilde{T}\widetilde{T}^{\mathrm{T}} = I_{d_n}/\sigma^2$, it follows $\|\widetilde{T}\| = 1/\sigma$. By (S.8) and Condition 7, $\|\Delta_3\| = \|\widetilde{T}Z\| \leq \frac{\sqrt{nsC'}}{\sigma d_n^{3/2}} \to 0.$

This completes the proof of Theorem 2.

References

- Jia, J. and Rohe, K. (2015), 'Preconditioning the lasso for sign consistency', *Electronic Journal of Statistics* **9**(1), 1150–1172.
- Laurent, B. and Massart, P. (2000), 'Adaptive estimation of a quadratic functional by model selection', *Annals of Statistics* pp. 1302–1338.
- Wainwright, M. J. (2009), 'Sharp thresholds for high-dimensional and noisy sparsity recovery using ℓ_1 -constrained quadratic programming (lasso)', *IEEE Transactions on Information Theory* **55**(5), 2183–2202.