# Dense residual Transformer for Image Denoising

Chao Yao<sup>1</sup>, Shuo Jin<sup>2</sup>, Meiqin Liu<sup>2</sup>, Xiaojuan Ban<sup>3</sup>

#### Abstract

Image denoising is an important low-level computer vision task, which aims to reconstruct a noise-free and high-quality image from a noisy image. With the development of deep learning, convolutional neural network (CNN) has been gradually applied and achieved great success in image denoising, image compression, image enhancement, etc. Recently, Transformer has been a hot technique, which is widely used to tackle computer vision tasks. However, few Transformer-based methods have been proposed for low-level vision tasks. In this paper, we proposed an image denoising network structure based on Transformer, which is named DenSformer. DenSformer consists of three modules, including a preprocessing module, a local-global feature extraction module, and a reconstruction module. Specifically, the local-global feature extraction module consists of several Sformer groups, each of which has several ETransformer lavers and a convolution layer, together with a residual connection. These Sformer groups are densely skip-connected to fuse the feature of different layers, and they jointly capture the local and global information from the given noisy images. We conduct our model on comprehensive experiments. Experimental results prove that our DenSformer achieves improvement compared to some state-of-the-art methods, both for the synthetic noise data and real noise data, in the objective and subjective evaluations.

Keywords: Image denoising, Transformer, Dense residual connection

Preprint submitted to Journal of LATEXTemplates

 $<sup>^1{\</sup>rm School}$  of Computer Communication Engineering, University of Science and Technology Beijing, 100083, Beijing, China

<sup>&</sup>lt;sup>2</sup>Institute of Information Science, Beijing Jiaotong University, Beijing 100044, China

 $<sup>^3 \</sup>mathrm{Institute}$  of Artificial Intelligence, University of Science and Technology Beijing, Beijing 100083, China

## 1. Introduction

The acquisition of images and videos are basically dependent on some digital devices, however, the collection process is often interfered by various degradation factors. Lots of noise are blended into the images/videos, resulting in the lossy of image quality. Therefore, image denoising which aims to recover the clean image with high quality. Obviously, this problem is ill-posed, because the degradation process is unknown and irreversible. To tackle this problem, some early denoising methods utilize some specific filters, such as mean filters, nonlocal means(NLM) [1] and 3D transform-domain filtering (BM3D) [2], to eliminate the possible noise in the given noisy images. In recent years, some convolutional neural networks (CNN) have been also employed for image denoising. To explore how to further improve the denoising performance is still a hot challenge, especially for the real scenario.

With the development of deep learning, many state-of-the-art CNN models have achieved good performance in many computer vision tasks. Due to several revolutionary works, CNN-based networks have become the main benchmark method for image denoising. Some classical architectures such as residual skipconnection [3] and dense skip-connection [4] are utilized to improve the feature representation ability for image denoising. Nevertheless, CNN-based networks showed that the fitting ability of the noise distribution could not be improved following with the increasing of CNN layers. Some technical issues like gradient vanishing also plagued researchers. Moreover, for real image denoising, the performance of removing complex noise is also limited by only utilizing residual learning strategy.

To tackle the above problems, on one hand, many works have attempted to employ the attention mechanism to enhance the representation of the local features, including channel attention and spatial attention. On the other hand, the global information are also considered to be an important addition to recover the clean images. So the non-local operation is widely utilized in some latest network architectures. Specifically, Transformer [5] has been proved to be an useful tool for capturing the global information, by utilizing the long-range dependencies of pixels, which is originally used in the natural language processing task. Alexey et al. proposes ViT [6] network, successfully applies Transformer in computer vision tasks. Then, various of exciting works [7, 8, 9] make a lot of efforts to design Transformer-based architectures for the specific tasks. However, some technique issues still exist and limit the application of Transformer. For example, border pixels of images can be hardly utilized in Transformer, because the adjacent pixels are out of the range. Transformer cannot capture local information well enough. Therefore, how to apply Transformer, especially for the low-level computer vision tasks, is still an challenge.

In this paper, we propose an end-to-end Transformer-based model for image denoising, named Dense residual Transformer (DenSformer). DenSformer is composed of a preprocessing module, a local-global feature extraction module, and a reconstruction module. Specifically, the preprocessing module is exploited to extract shallow features from input images. The local-global feature extraction module consists of several Sformer groups, and each Sformer group includes several ETransformer layers and one convolutional layer. Additionally, the residual skip-connection is utilized to assemble these layers. Finally, the reconstruction module is utilized to restore the clean image. We quantitatively compare our DenSformer with other existing denoising methods. Experimental results on different test sets verify the effectiveness of our model in objective and subjective evaluation. Overall, our contributions of this paper can be summarized as:

- We propose an end-to-end Transformer-based network for image denoising, where both Transformer and convolutional layers are utilized to implement the fusion between the local and global features.
- We design a residual in residual architecture to assemble multiple Transformers and convolutional layers, to achieve better performance in a deeper network.

• We introduce a depth-wise convolutional layer into Transformer, which is used to preserve the local information in the forward process of Transformer.

# 2. Related work

## 2.1. CNN-based Image Denoising

With the development of deep learning, many researchers attempt to design novel denoising models based on convolution neural network (CNN) and most of them have achieved impressive improvement on the performance. Early CNNbased models are trained in the synthetic image data with AWGN. Harold et. al propose to apply the original feedforward neural network model for the denoising task, which can achieve comparable results with BM3D [2]. Chen et. al [11] propose a trainable nonlinear reaction diffusion (TNRD) model to remove noise of different levels. Zhang et. al [12] design a named DnCNN Network, which demonstrates the availability of residual learning for image denoising, and Lin et.al [38] propose an Adaptive and Overlapped Average Filter(AOAF) to get better distribution of noise. Later on, more works are focused on the design of CNN-based network architectures [39], including the improvement of receptive field and the balance of performance and model size. These models can learn the noise distribution well from the training data, but not well suitable for the real noise removal. Then, Zhang et. al [14] further generate a noise map by making a relation between the noise level and the noisy image, and demonstrates a spatialinvariant denoising algorithm for real image denoising. MIRNet [15] presents a network architecture which is able to handle multiple image restoration tasks including image denoising, super-resolution and enhancement, with many new building blocks that could extract and utilize different feature information at multi-scale. RDN [4] combines DenseNet blocks and global residual learning to implement the fusion of local and global features. Although these models make lots of efforts to increase the performance of real denoising, it still needs lots of efforts to balance the trade-off between model size and performance.

# 2.2. Vision Transformer

Recently, Transformer [5] has been popular in the computer vision field. The emergence of ViT [6] marks the beginning of applying Transformer in the computer vision field. Nevertheless, there are still some weaknesses, such as the requirement for large-scale datasets and the high time complexity. Driven by ViT, various of Transformer-based models are proposed to solve the problems related to computer vision tasks, such as image classification [9], image/video segmentation [21] and object detection [8] etc.. Some latest works have tried to apply Transformer for image restoration. Wang et al. propose a Detail-Preserving Transformer [44] for light field image super-resolution, which can effectively restore detail information of light field images by using Transformer. Chen et al. propose a backbone model named IPT [23] which is based on the standard Transformer to restore multiple image degradation tasks. However, IPT is a pre-training model, which means it need to be firstly trained on a large-scale dataset, and the performance of image restoration is also limited. Wang et al. further propose a U-shaped Transformer network [24], and it achieves good performance on image restoration. However, how to apply Transformer to solve the problem of the low-level computer vision tasks is still a hot issue.

#### 3. Proposed Method

In this section, we first describe our designed network architecture. Then, some details of the main components in DenSformer are provided. Finally, we discuss the effects of the residual skip-connection strategies on the fusion between the local and global features.

#### 3.1. Network Architecture

As shown in Fig. 1, DenSformer is composed of the preprocessing module, the local-global feature extraction module, and the reconstruction module. The preprocessing module contains a 3x3 convolutional layer to extract shallow features from the input image  $I_{in} \in \mathbb{R}^{H \times W \times C_{in}}$  (Naturally, H, W are height and

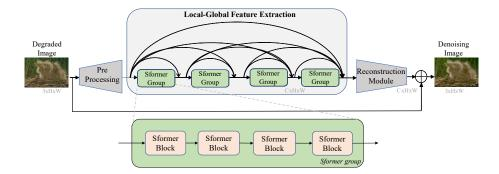


Figure 1: Architecture of the DenSformer.

weight of the image, and  $C_{in}$  is channel number of the given image). Then, the shallow features  $F_0 \in \mathbb{R}^{H \times W \times C}$  can be obtained, where C is the channel number of the shallow feature. It can be represented as,

$$F_0 = H_{pre}(I_{in}),\tag{1}$$

where  $H_{pre}$  denotes the preprocessing module.

Next, a local-global feature extraction module is designed to extract the local and the global features from  $F_0$ , where the features are learned by multiple Transformers (named Sformer Block) in a residual-in-residual. These Transformers are assembled by some dense skip-connections. Also, a long skip connections are exploited. So we can further have

$$F_D = H_{TB}(F_0),\tag{2}$$

 $H_{TB}(\cdot)$  denotes our proposed dense Transformer-based structure, which contians M Sformer blocks. We treat the output  $F_D$  as deep features, which is then converted to the high quality image  $I_{out}$  by concatenating with  $F_0$  with a long skip-connection

$$I_{out} = H_{rec}(F_D) + F_0 = H_{DenS}(I_{in}),$$
 (3)

where  $H_{res}$  denotes the reconstruction module, which is made up by a 3×3 convolutional layer. With dense residual skip-connection, our network can transmit the shallow layer features directly to the reconstruction module. Besides, we use residual learning to reconstruct the residual between the noisy image and the corresponding clean image.  $H_{DenS}$  is the mathematical representation of our DenSformer.

To improve the effectiveness of our DenSformer in the image denoising task, we choose  $L_1$  loss to optimize the whole network. The training set  $\{I_{noisy}, I_{clean}\}^N$  contains N pairs of noisy images and the corresponding clean images. The training goal of DenSformer is to minimize the  $L_1$  loss function[46],

$$L(\Theta) = \frac{1}{N} \sum_{i=1}^{N} \|H_{DenS}(I_{noisy}) - I_{clean}\|_{1},$$
(4)

where  $\Theta$  denotes the parameters set of our network. The loss function is optimized by using stochastic gradient descent. More details of our network can be found as below.

## 3.2. Sfomer Block

We now give more details about our proposed Sformer block. As shown in Fig. 2(a), the Sformer Block contains M Enhanced Lewin Transformer (ETransformer) layers, a  $3\times3$  convolutional layer behind all ETransformer layers and a long skip-connection bridging the input and output of the block. In Sformer blocks, each ETransformer layer will extract the deep feature from the input, and the behind convolution layer fuse the features that will help the next deep feature extraction.

ETransformer is designed depending on LeWin Transformer [24]. To enhance the learning ability of local and global information in Transformer, the 2D input token is firstly reshaped to 3D along the spatial dimension and then processed by a depth-separable convolution. Instead of generating by direct linear layer operation, some local information can be preserved by the convolutional operation. Thereby, the  $\mathbf{Q}$ ,  $\mathbf{K}$  and  $\mathbf{V}$  are changed as:

$$\mathbf{Q} = LN(H_{DS}(W_Q X_{i-1})),$$
  

$$\mathbf{K} = LN(H_{DS}(W_K X_{i-1})),$$
  

$$\mathbf{V} = LN(H_{DS}(W_V X_{i-1})),$$
  
(5)

where  $H_{DS}(\cdot)$  denotes the depth-wise convolution layer,  $LN(\cdot)$  denotes the layer normalization. It is noted that, the convolutional operation can also decrease the memory-consuming in the process of calculating self-attention, where the spatial resolution of input features can be reduced. Otherwise, we perform the self-attention within non-overlapping local windows, which can further reduce the computational cost significantly.

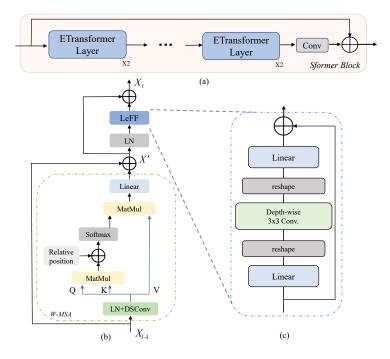


Figure 2: (a) Component of Sformer block. (b) Architecture of the ETransformer. (c) Structure of the LeFF.

Given an input feature with size  $W \times H \times C$ , W-MSA first reshapes it to  $HW \times C$  through the above convolutional layer, and the reshaped feature is further clipped by several  $M \times M$  windows. The input feature is fed into the W-MSA with  $\frac{HW}{M^2} \times C \times M^2$ , where  $\frac{HW}{M^2}$  is the total number of windows. Then, the self-attention weights are calculated separately window by window. Windowbased self-attention can significantly reduce the computational cost compared with global self-attention. Given the feature map  $X \in \mathbb{R}^{H \times W \times C}$ , the computational complexity drops from  $O(H^2W^2C)$  to  $O(\frac{HW}{M^2}M^4C) = O(M^2HWC)$  We also include a relative position bias  $B \in \mathbb{R}^{M^2 \times M^2}$  to each head in computing similarity, so the self-attention can be calculated as,

$$Attention(Q, K, V) = \text{SoftMax}(\frac{QK^T}{\sqrt{d}} + B)V, \tag{6}$$

where B is the learnable relative position encoding. Comparing with the vanilla self-attention module like ViT [6], the computational complexity of the vanilla self-attention is  $O(H^2 \times W^2 \times C)$  with the input  $X \in \mathbb{R}^{(H \times W \times C)}$ . By utilizing the window self-attention (W-MSA), due to the self-attention weights are calculated in each small window, the computational complexity can drop to  $O(M^2HWC)$ . The computational cost is highly optimized from quadratic complexity to linear complexity corresponding to the image size.

As shown in Fig. 2(c). A structure named LeFF will substitute the MLP layer in Feed Forward Network (FFN), in order to avoid extracting local features insufficiently and compress memory. The Feed-Forward Network (FFN) in the standard Transformer presents limited capability to leverage local context. However, adjacent pixels are crucial references for image restoration. To further enhance the local information, we utilize LeFF [24] in substitution for MLP in the original Transformer. As shown in Fig. 2(c), a linear layer is firstly used to increase the feature dimension, so the output tokens can be reshaped to 2D feature maps. In the following, a  $3 \times 3$  depth-wise convolution[29] is cascaded to capture local information, then we flatten the features maps to tokens again, and another linear layer is used to adjust the channels for matching with the input of next ETransformer in the dimension. In this way, the depth-wise convolution in LeFF will help enhance the local information extraction with avoiding heavy computation.

Finally, the computation of our ETransformer layer is represented as:

$$X'_{l} = W-MSA(lN(X_{l-1})) + X_{l-1}$$

$$X_{l} = LeFF(lN(X_{l-1})) + X'_{l},$$
(7)

where  $X'_l$  and  $X_l$  are the outputs of W-MSA module and *LeFF* module, respectively. lN represents the layer normalization. On one hand, the convolutional operation in ETransformer layers can decrease the memory-consuming in the process of calculating self-attention. On the other hand, local information will be extracted and then fused with the learned global information in ETransofmer layers. Overall, the Sformer block can be formulated as follows:

$$F_{D_i} = H_{TC}(H_{ET}(F_i)) + F_i = H_S(F_i) + F_i,$$
(8)

where  $F_i$  denotes the input feature,  $F_{D_i}$  denotes the output of *i*-th Sformer block,  $H_{TC}(\cdot)$  denotes the convolution layer in Sformer block,  $H_{ET}(\cdot)$  denotes ETransformer layers, and  $H_S(\cdot)$  denotes the whole Sformer block. With Sformer blocks, our network can extract deep features from the input and help reconstruct high-frequency features.

# 3.3. Dense Residual Skip-Connection

With the emergency of ResNet[3] and DenseNet[26], skip-connection in neural network has been proved to make the network more robust and stable training. Besides, skip-connection is also able to facilitate the fusion of feature information between different layers, especially when crossing multiple layers. Furthermore, applying dense residual-connection between multiple layers can make a better promotion on the performance. Generally speaking, shallow features mainly contain low-frequency information, while deep features focus on recovering the high-frequency information. With a number of long or short skip-connections, the low and high frequency information can be aggregated. In DenSformer, some convolutional operation and multi-head self-attention mechanism are exploited to capture the local and global features, respectively. Therefore, to better implement the fusion of the local-global information, we present a dense residual skip-connection to better bridge the local and global features.

Combining schemes of variants skip-connection, we design a skip-connection structure named Dense residual skip-connection. To fuse the shallow features and deep features, we add skip-connection between every two Sformer groups, and a long skip-connection between the shallow features to the deep features. Besides, all Sformer groups are densely skip-connected to enhance the feature representation. As shown in Fig. 1, each Sformer group is connected to all the following groups. In this way, shallow features and deep features can be densely fused, where low and high frequency information can be well reconstructed.

# 4. Experiment

In this section, we demonstrate the quantitive effectiveness of our method on both synthetic datasets and real noisy datasets, moreover, some visual results of denoised images are also provided to evaluate the subjective performance of our models.

## 4.1. Experimental settings

**Training Data.** We use DIV2K and Flickr2K as our training dataset. DIV2K dataset is a high-quality dataset which consists of 800 training images, 100 validation images, and 100 test images. Flickr2K dataset contains 2, 650 images with high resolution. In the synthetic denoising experiment, different levels of AWGN [37] are added to the clean image for generating multiple degraded images. And for real image denoising, we adopt the *SIDD* Medium dataset[29] for training. *SIDD* utilized five diverse mobile phones to take 30,000 noisy images in different scenes. For the clean image, *SIDD* removes the wrong pixels in each image, then aligns the image, and finally generates a "noiseless" real image.

Testing Data and Metrics. For synthetic noise removal, we adopt *Set12*, *BSD68* as test sets for gray-scale image denoising and *Kodak24*, *CBSD68* as test sets for color image denoising. For real noise removal, we adopt *SIDD* [29] validation dataset and *DnD* dataset [40]. In synthetic noise removal experiments, we compare DenSformer with other existing denoising methods including DnCNN[12], IRCNN[31], MemNet[30], FFDNet[14], RDN[4], etc. In real noise removal experiments, we compare DenSformer with BM3D[2], CBDNet[36],

RIDNet[34], MPRNet[35], etc. Widely used quality assessments PSNR and SSIM are utilized to evaluate the performance of denoising. The best and second-best results are highlighted and underlined respectively in the following results.

Implementation Details. For different denoising tasks, Sformer groups, Sformer blocks, and ETransformer layers are all set to 4. The number of feature channels is 64 and the patch size of input image is  $40 \times 40$ . In the training stage, we employ ADAM[45] optimizer with the  $\beta_1 = 0.9$ ,  $\beta_2 = 0.999$  and  $\epsilon = 10^{-8}$ . The initial learning-rate is set to  $1 \times 10^{-4}$  and the strategy of decreasing the learning rate is multistep decreasing, where the learning rate would decrease half for every 20K iterations. We apply rotation, cropping and flipping on the training images to augment the training data. We conduct experiments on PyTorch and NVIDIA TITAN XP GPUs.

## 4.2. Synthetic Noisy Images

To achieve a fair comparison, same noise, AWGN, with different noise levels  $\sigma = 30, 50, 70$ , is added into the high quality images to get noisy images. The final results of synthetic noisy images are listed in Table 1. For synthetic noise removal of gray-scale images, our method outperforms other image denoising methods and achieves the best performance in *Set12* and *BSD68* test sets. DenSformer obtains 0.22dB, 0.21dB improvements over RDN[4] with  $\sigma = 50$ . In case of color image, our network obtains 0.39dB improvements in *Kodak* with  $\sigma = 70$ . The result proves the effectiveness of our proposed DenSformer on denoising the synthetic noise. It is noted that when the noise level is  $\sigma = 70$ , our network performs not well enough and worse than RDN. We analyse that it might be the dense skip-connection is not suitable for high noise level situation. It is the point that we will fix in the future work.

We also show visual denosing results of different methods. Specificly, the building textures and the Chicken feathers are presented in Fig. 3 and Fig. 4 respectively, which are hard to be separated with heavy noise. In the subjective results, we can find that other denoising methods tend to remove the edge details

	Gray-scale image denoising					Color-scale image denoising						
Method	Set12			BSD68			Kodak24			CBSD68		
	30	50	70	30	50	70	30	50	70	30	50	70
BM3D	29.13	26.72	25.22	27.76	25.62	24.44	30.89	28.63	27.27	29.73	27.38	26.00
TNRD	28.63	26.81	24.12	27.66	25.97	23.83	28.83	27.17	24.94	27.63	25.96	23.83
IRCNN	29.45	27.14	-	28.26	26.15	-	31.24	28.93	-	30.22	27.86	-
DnCNN	29.53	27.18	25.52	28.36	26.23	24.90	31.39	29.16	27.64	30.40	28.01	26.56
MemNet	29.63	27.38	25.90	28.43	26.35	25.09	29.67	27.65	26.40	28.39	26.33	25.08
FFDNet	29.61	27.32	25.81	28.39	26.30	25.04	31.39	29.10	27.68	30.31	27.96	26.53
RDN	<u>29.94</u>	<u>27.60</u>	<u>26.05</u>	<u>28.56</u>	26.41	<u>25.10</u>	<u>31.94</u>	<u>29.66</u>	<u>28.20</u>	<u>30.67</u>	<u>28.31</u>	26.85
DenSformer	29.97	27.88	26.24	28.73	26.52	25.24	32.51	30.07	28.59	31.56	28.54	<u>26.46</u>

Table 1: Quantitative results about non-blind image denoising (PSNR (dB)).

and the noise together, which make the results too smooth. BM3D[2] preserves image structure to some degree but fails to remove noise deeply, DnCNN[12] and IRCNN[31] would make edges of images over-smoothed and FFDNet[14] is slightly better than the former two methods. RDN[4] restores more clean images, but there are still some textures and tiny details not restored well during the denoising process. The main reason is that these methods are limited to extract high frequency features. On the contrary, our network is able to reconstruct local detail high frequency features and clean smooth areas, because Enhanced Transformer in our method can better capture global information of the image, and dense residual skip-connection scheme can fuse the shallow and deep features to help reconstruction.




Figure 3: Gray-scale image denoising results with noise level  $\sigma = 50$ .

# 4.3. Real Noisy Images

To evaluate the denoising performance of our method on real noisy images, we conduct a series of experiments. We adopt *SIDD* datasets as our train




Figure 4: Color image denoising results with noise level  $\sigma = 50$ .

dataset, which contains 1280 noisy-clean image pairs whose resolutions are 256  $\times$  256. SIDD validation dataset and DnD dataset are adopted as test dataset. In comparative experiments, the quantitative results on testset and parameter comparison are shown in Table 2. DenSformer achieves competitive quantitive results with less parameters. Compared with VDN[41] that has the same parameters, DenSformer can achieve excellent PSNR performance that surpasses 0.40dB on SIDD dataset and 0.49dB on DnD dataset. That means our network has a ability in extracing and reconstructing detail information. Structural similarity index measure (SSIM), an image quality assessment based on the degradation of structural information, is also employed to evaluate the performance of denoising. It can be observed that the SSIM of our model is comparable with recent state-of-the-art methods, which denotes our DenSformer is effective in maintaining the stability of the image structure. Although the PSNR result of MPRNet and Uformer is better than DenSformer, their parameters are 20.1M and 20.6M, along with our 7.8M. Meanwhile, our network does not perform better on real image denoising, we also analyse that it might be DenSformer is not suitable for the images with huge size and unknown degradation.

Fig. 5 and Fig. 6 shows the subjective comparison results of each method on the SIDD and DnD dataset respectively. From the visualization results, we can find that traditional algorithm BM3D is not good at denoising the real noise. While CBDNet can remove part of the real noise, but the image after denoising is very blurred, and the image restored by RIDNet is too smooth and details are not clear enough. The image restored by our method is closed to the results

Method	Demonstrate (MD)	SIDD dat	taset	DND dataset		
Method	Parameters(MB)	PSNR(dB)	SSIM	PSNR(dB)	SSIM	
BM3D[2]	-	25.65	0.685	34.51	0.851	
CBDNet[36]	4.3	30.78	0.801	38.06	0.942	
RIDNet[34]	1.5	38.71	0.951	39.26	0.953	
VDN[41]	7.8	39.28	0.956	39.38	0.952	
SADNet[42]	4.3	39.46	0.957	39.59	0.952	
MPRNet[35]	20.1	39.71	0.958	39.80	0.954	
Uformer[24]	20.6	39.77	0.970	39.96	0.956	
DenSformer	7.8	39.68	<u>0.958</u>	<u>39.87</u>	0.955	

Table 2: Quantitative results about real blind image denoising.

of other excellent algorithms such as MPRNet and Uformer, which can restore the image more clearly. , which has a good balance between PSNR result and model size.



Figure 5: Denoising results of different existing methods from SIDD.

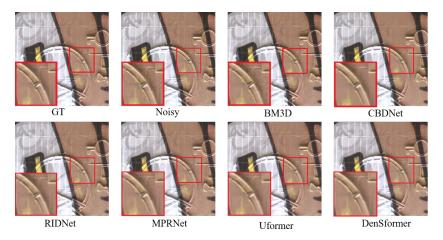


Figure 6: Denoising results of different existing methods from DnD.

## 4.4. Ablation Study

For ablation study, we train our DenSformer on *DIV2K* and *Flickr2K*, and test it on *Kodak24*. We firstly compared three variants of skip-connection in our network, including dense residual skip-connection, local residual skipconnection, and cross residual skip-connection. specifically, dense residual skipconnection is what we employed in DenSformer. Local residual skip-connection means there are only residual skip-connection between every two Sformer groups, and a long skip-connection between the input and output. Cross residual skipconnection is the scheme of dense residual skip-connection but without local residual skip-connection.

To evaluate the impact of ETransformer layers in Sformer, we conduct another ablation experiment about the number of ETransformer layers. The result is summarized in Fig. 7. It can be observed that the PSNR result is positively correlated with the number of ETransformer layer in Sformer block. Nevertheless, the performance gain becomes saturated gradually with layers increasing. Meanwhile, the number of parameters will also increase and make our model huge. To balance the tradeoff between parameters and performance, we choose 4 as ETransformer layer numbers.

We also show the effects of different schemes of skip-connection in Table

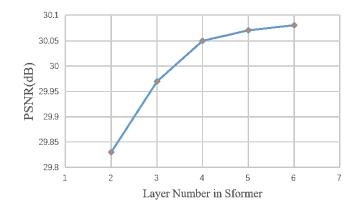


Figure 7: Impact of ETransformer layers in Sformer. Results are tested on Kodak with  $\sigma = 50$ .

3. It can be observed that the result of dense residual skip-connection is the best, which outperforms 0.04 and 0.05 dB in PSNR than the other two schemes respectively. Meanwhile, there is also a slight increase in training time, which means our dense residual skip-connection scheme will get high PSNR performance only with small time cost.

Table 3: Ablation study of skip connection on Kodak24

Model	Local connection	Global connection	Cross connection	PSNR	Training time /epoch	
Cross	$\checkmark$		$\checkmark$	30.03	1.84h	
Local	$\checkmark$	$\checkmark$		30.02	1.95h	
Dense	$\checkmark$	$\checkmark$	$\checkmark$	30.07	2.00h	

Effects of different layers and blocks in ETransformer are further showed in Table 4. Implementation of experimental details is same as the ablation study of skip-connection. Vanilla model denotes the original Transformer layer with Window-based Multi head self-attention, Vanilla-C model denotes the original Transformer that Depth-wise convolution substitute linear layer in the generation of **Q**,**K**,**V**, LeWin means LeWin Transformer[24], and Enhanced LeWin is original LeWin Transformer with depth-wise convolution. We can observe that the result of Vanilla-C model decrease a little bit compared with Vanilla model, and the result of Enhanced LeWin model is better than the other three models, which means that the convolution layer in the generation of  $\mathbf{Q}$ ,  $\mathbf{K}$  and  $\mathbf{V}$ , and LeFF layer in feed forward network can help Transformer better extract and utilize information, which can perform well in different denoising tasks.

Model	DSConv	Linear	MLP layer	LeFF layer	PSNR
Vanilla		$\checkmark$	$\checkmark$		29.86
Vanilla-C	$\checkmark$		$\checkmark$		29.84
LeWin		$\checkmark$		$\checkmark$	29.95
Enhanced LeWin	$\checkmark$			$\checkmark$	30.07

Table 4: Ablation study of different layers in Transformer

## 5. Conclusion

In this paper, we propose a dense residual skip-connection network based on Transformer (DenSformer) for effective image denoising. DenSformer is made up by preprocessing module, local-global feature extraction module, and reconstruction module. To better extract features and reconstruct the details, we design the Enhanced LeWin Transformer layer, and take the advantage of dense residual skip-connection. Meanwhile, we employ dense residual skip-connection among Sformer groups to extract the deep features and bridge the information from different layers. The results on synthetic images demonstrated that our DenSformer achieves better results not only in gray-scale images but also color images, compared with other existing methods. Besides, DenSformer has a good balance between experimental results and model size in real noise removal experiments. We believe that dense residual skip-connection and Enhanced Transformer can help better fuse local-global features for image restoration tasks.

## References

 Buades, Antoni, Bartomeu Coll and Jean-Michel Morel. "A non-local algorithm for image denoising." 2005 IEEE Computer Society Conference on Computer Vision and Pattern Recognition (CVPR) (2005): 60-65 vol.2.

- [2] Dabov, Kostadin, Alessandro Foi, Vladimir Katkovnik and Karen O. Egiazarian. "Image Denoising by Sparse 3-D Transform-Domain Collaborative Filtering." *IEEE Transactions on Image Processing* 16 (2007): 2080-2095.
- [3] Lim, Bee, Sanghyun Son, Heewon Kim, Seungjun Nah and Kyoung Mu Lee. "Enhanced Deep Residual Networks for Single Image Super-Resolution." 2017 IEEE Conference on Computer Vision and Pattern Recognition Workshops (CVPRW) (2017): 1132-1140.
- [4] Zhang, Yulun, Yapeng Tian, Yu Kong, Bineng Zhong and Yun Raymond Fu. "Residual Dense Network for Image Restoration." *IEEE Transactions* on Pattern Analysis and Machine Intelligence 43 (2021): 2480-2495.
- [5] Vaswani, Ashish, Noam M. Shazeer, Niki Parmar, Jakob Uszkoreit, Llion Jones, Aidan N. Gomez, Lukasz Kaiser and Illia Polosukhin. "Attention is All you Need." ArXiv abs/1706.03762 (2017): n. pag.
- [6] Dosovitskiy, Alexey, Lucas Beyer, Alexander Kolesnikov, Dirk Weissenborn, Xiaohua Zhai, Thomas Unterthiner, Mostafa Dehghani, Matthias Minderer, Georg Heigold, Sylvain Gelly, Jakob Uszkoreit and Neil Houlsby. "An Image is Worth 16x16 Words: Transformers for Image Recognition at Scale." ArXiv abs/2010.11929 (2021): n. pag.
- [7] Liu, Ze, Yutong Lin, Yue Cao, Han Hu, Yixuan Wei, Zheng Zhang, Stephen Ching-Feng Lin and Baining Guo. "Swin Transformer: Hierarchical Vision Transformer using Shifted Windows." ArXiv abs/2103.14030 (2021): n. pag.
- [8] Carion, Nicolas, Francisco Massa, Gabriel Synnaeve, Nicolas Usunier, Alexander Kirillov and Sergey Zagoruyko. "End-to-End Object Detection with Transformers." ArXiv abs/2005.12872 (2020): n. pag.

- [9] Touvron, Hugo, Matthieu Cord, Matthijs Douze, Francisco Massa, Alexandre Sablayrolles and Herv'e J'egou. "Training data-efficient image transformers & distillation through attention." *ICML* (2021).
- [10] Gu, Shuhang, Lei Zhang, Wangmeng Zuo and Xiangchu Feng. "Weighted Nuclear Norm Minimization with Application to Image Denoising." 2014 IEEE Conference on Computer Vision and Pattern Recognition (2014): 2862-2869.
- [11] Chen, Yunjin and Thomas Pock. "Trainable Nonlinear Reaction Diffusion: A Flexible Framework for Fast and Effective Image Restoration." *IEEE Transactions on Pattern Analysis and Machine Intelligence 39* (2017): 1256-1272.
- [12] Zhang, K., Wangmeng Zuo, Yunjin Chen, Deyu Meng and Lei Zhang. "Beyond a Gaussian Denoiser: Residual Learning of Deep CNN for Image Denoising." *IEEE Transactions on Image Processing* 26 (2017): 3142-3155.
- [13] Santhanam, Venkataraman, Vlad I. Morariu and Larry S. Davis. "Generalized Deep Image to Image Regression." 2017 IEEE Conference on Computer Vision and Pattern Recognition (CVPR) (2017): 5395-5405.
- [14] Zhang, K., Wangmeng Zuo and Lei Zhang. "FFDNet: Toward a Fast and Flexible Solution for CNN-Based Image Denoising." *IEEE Transactions* on Image Processing 27 (2018): 4608-4622.
- [15] Zamir, Syed Waqas, Aditya Arora, Salman Hameed Khan, Munawar Hayat, Fahad Shahbaz Khan, Ming-Hsuan Yang and Ling Shao. "Learning Enriched Features for Real Image Restoration and Enhancement." ArXiv abs/2003.06792 (2020): n. pag.
- [16] Li, Yawei, K. Zhang, Jie Cao, Radu Timofte and Luc Van Gool. "LocalViT: Bringing Locality to Vision Transformers." ArXiv abs/2104.05707 (2021): n. pag.

- [17] Liu, Yun, Guolei Sun, Yu Qiu, Le Zhang, Ajad Chhatkuli and Luc Van Gool. "Transformer in Convolutional Neural Networks." ArXiv abs/2106.03180 (2021): n. pag.
- [18] Ramachandran, Prajit, Niki Parmar, Ashish Vaswani, Irwan Bello, Anselm Levskaya and Jonathon Shlens. "Stand-Alone Self-Attention in Vision Models." *NeurIPS* (2019).
- [19] Vaswani, Ashish, Prajit Ramachandran, A. Srinivas, Niki Parmar, Blake A. Hechtman and Jonathon Shlens. "Scaling Local Self-Attention for Parameter Efficient Visual Backbones." 2021 IEEE/CVF Conference on Computer Vision and Pattern Recognition (CVPR) (2021): 12889-12899.
- [20] Liu, Li, Wanli Ouyang, Xiaogang Wang, Paul W. Fieguth, Jie Chen, Xinwang Liu and Matti Pietikäinen. "Deep Learning for Generic Object Detection: A Survey." *International Journal of Computer Vision 128* (2019): 261-318.
- [21] Cao, Hu, Yueyue Wang, Joy Chen, Dongsheng Jiang, Xiaopeng Zhang, Qi Tian and Manning Wang. "Swin-Unet: Unet-like Pure Transformer for Medical Image Segmentation." ArXiv abs/2105.05537 (2021): n. pag.
- [22] Zheng, Sixiao, Jiachen Lu, Hengshuang Zhao, Xiatian Zhu, Zekun Luo, Yabiao Wang, Yanwei Fu, Jianfeng Feng, Tao Xiang, Philip H. S. Torr and Li Zhang. "Rethinking Semantic Segmentation from a Sequence-to-Sequence Perspective with Transformers." 2021 IEEE/CVF Conference on Computer Vision and Pattern Recognition (CVPR) (2021): 6877-6886.
- [23] Chen, Hanting, Yunhe Wang, Tianyu Guo, Chang Xu, Yiping Deng, Zhenhua Liu, Siwei Ma, Chunjing Xu, Chao Xu and Wen Gao. "Pre-Trained Image Processing Transformer." 2021 IEEE/CVF Conference on Computer Vision and Pattern Recognition (CVPR)(2021): 12294-12305.
- [24] Wang, Zhendong, Xiaodong Cun, Jianmin Bao and Jianzhuang Liu.

"Uformer: A General U-Shaped Transformer for Image Restoration." ArXiv abs/2106.03106 (2021): n. pag.

- [25] Xiao, Tete, Mannat Singh, Eric Mintun, Trevor Darrell, Piotr Dollár and Ross B. Girshick. "Early Convolutions Help Transformers See Better." *ArXiv* abs/2106.14881 (2021): n. pag.
- [26] Huang, Gao, Zhuang Liu and Kilian Q. Weinberger. "Densely Connected Convolutional Networks." 2017 IEEE Conference on Computer Vision and Pattern Recognition (CVPR) (2017): 2261-2269.
- [27] Howard, Andrew G., Menglong Zhu, Bo Chen, Dmitry Kalenichenko, Weijun Wang, Tobias Weyand, Marco Andreetto and Hartwig Adam. "MobileNets: Efficient Convolutional Neural Networks for Mobile Vision Applications." ArXiv abs/1704.04861 (2017): n. pag.
- [28] Tan, Mingxing and Quoc V. Le. "EfficientNet: Rethinking Model Scaling for Convolutional Neural Networks." ArXiv abs/1905.11946 (2019): n. pag.
- [29] Abdelhamed, A., Stephen Ching-Feng Lin and M. S. Brown. "A High-Quality Denoising Dataset for Smartphone Cameras." 2018 IEEE/CVF Conference on Computer Vision and Pattern Recognition (2018): 1692-1700.
- [30] Tai, Ying, Jian Yang, Xiaoming Liu and Chunyan Xu. "MemNet: A Persistent Memory Network for Image Restoration." 2017 IEEE International Conference on Computer Vision (ICCV) (2017): 4549-4557.
- [31] Zhang, K., Wangmeng Zuo, Shuhang Gu and Lei Zhang. "Learning Deep CNN Denoiser Prior for Image Restoration." 2017 IEEE Conference on Computer Vision and Pattern Recognition (CVPR) (2017): 2808-2817.
- [32] Plötz, Tobias and Stefan Roth. "Neural Nearest Neighbors Networks." NeurIPS(2018).

- [33] Liu, Pengju, Hongzhi Zhang, K. Zhang, Liang Lin and Wangmeng Zuo. "Multi-level Wavelet-CNN for Image Restoration." 2018 IEEE/CVF Conference on Computer Vision and Pattern Recognition Workshops (CVPRW) (2018): 886-88609.
- [34] Anwar, Saeed and Nick Barnes. "Real Image Denoising With Feature Attention." 2019 IEEE/CVF International Conference on Computer Vision (ICCV) (2019): 3155-3164.
- [35] Zamir, Syed Waqas, Aditya Arora, Salman Hameed Khan, Munawar Hayat, Fahad Shahbaz Khan, Ming-Hsuan Yang and Ling Shao. "Multi-Stage Progressive Image Restoration." 2021 IEEE/CVF Conference on Computer Vision and Pattern Recognition (CVPR) (2021): 14816-14826.
- [36] Guo, Shi, Zifei Yan, K. Zhang, Wangmeng Zuo and Lei Zhang. "Toward Convolutional Blind Denoising of Real Photographs." 2019 IEEE/CVF Conference on Computer Vision and Pattern Recognition (CVPR) (2019): 1712-1722.
- [37] Khan, Aamir, Weidong Jin, Amir Haider, MuhibUr Rahman, and Desheng Wang. 2021. "Adversarial Gaussian Denoiser for Multiple-Level Image Denoising" Sensors 21, no. 9: 2998. https://doi.org/10.3390/s21092998
- [38] Lin, Ming-Hao, Zhi-Xiang Hou, Kai-Han Cheng, Chin-Hsien Wu, and Yan-Tsung Peng. 2021. "Image Denoising Using Adaptive and Overlapped Average Filtering and Mixed-Pooling Attention Refinement Networks" *Mathematics* 9, no. 10: 1130. https://doi.org/10.3390/math9101130
- [39] Tao, Xiaoping, Hao Zhou, and Yueting Chen. 2021. "Image Restoration Based on End-to-End Unrolled Network" *Photonics* 8, no. 9: 376. https://doi.org/10.3390/photonics8090376
- [40] T. Plotz and S. Roth, "Benchmarking denoising algorithms with real photographs," in Proc. IEEE Conf. Comput. Vis. Pattern Recognit. (CVPR), 2017, pp. 1586–1595.

- [41] Z. Yue, H. Yong, Q. Zhao, L. Zhang, and D. Meng, "Variational denoising network: Toward blind noise modeling and removal," ArXiv Preprint ArXiv:1908.11314, 2019
- [42] M. Chang, Q. Li, H. Feng, and Z. Xu, "Spatial-adaptive network for single image denoising," in Proc. Eur. Conf. Comput. Vis.(ECCV). Springer, 2020, pp. 171–187
- [43] Liu, Pengju et al. "Multi-level Wavelet-CNN for Image Restoration." 2018
   IEEE/CVF Conference on Computer Vision and Pattern Recognition Workshops (CVPRW) (2018): 886-88609.
- [44] Wang, Shunzhou, et al. "Detail-Preserving Transformer for Light Field Image Super-Resolution." arXiv preprint arXiv:2201.00346 (2022).
- [45] D. Kingma and J. Ba, "Adam: A method for stochastic optimization," in International Conference for Learning Representations, 2015.
- [46] H. Zhao, O. Gallo, I. Frosio and J. Kautz, "Loss Functions for Image Restoration With Neural Networks," in IEEE Transactions on Computational Imaging, vol. 3, no. 1, pp. 47-57, March 2017.