Tensor Decompositions for Hyperspectral Data Processing in Remote Sensing: A Comprehensive Review

Minghua Wang, Member, IEEE, Danfeng Hong, Senior Member, IEEE, Zhu Han, Student Member, IEEE, Jiaxin Li, Jing Yao, Lianru Gao, Senior Member, IEEE, Bing Zhang, Fellow, IEEE, Jocelyn Chanussot, Fellow, IEEE

Abstract—Owing to the rapid development of sensor technology, hyperspectral (HS) remote sensing (RS) imaging has provided a significant amount of spatial and spectral information for the observation and analysis of the Earth's surface at a distance of data acquisition devices, such as aircraft, spacecraft, and satellite. The recent advancement and even revolution of the HS RS technique offer opportunities to realize the full potential of various applications, while confronting new challenges for efficiently processing and analyzing the enormous HS acquisition data. Due to the maintenance of the 3-D HS inherent structure, tensor decomposition has aroused widespread concern and research in HS data processing tasks over the past decades. In this article, we aim at presenting a comprehensive overview of tensor decomposition, specifically contextualizing the five broad topics in HS data processing, and they are HS restoration, compressed sensing, anomaly detection, superresolution, and spectral unmixing. For each topic, we elaborate on the remarkable achievements of tensor decomposition models for HS RS with a pivotal description of the existing methodologies and a representative exhibition on the experimental results. As a result, the remaining challenges of the follow-up research directions are outlined and discussed from the perspective of the real HS RS practices and tensor decomposition merged with advanced priors and even with deep neural networks. This article summarizes different tensor decomposition-based HS data processing methods and categorizes them into different classes from simple adoptions to complex combinations with other

Manuscript received XX, 2022; revised XX, 2022. This work was supported by the National Natural Science Foundation of China under Grant 62161160336 and Grant 42030111. This work was also supported by the MIAI@Grenoble Alpes (ANR-19-P3IA-0003) and the AXA Research Fund.

M. Wang D. Hong, J. Li, J. Yao, and L. Gao are with the Key Laboratory of Computational Optical Imaging Technology, Aerospace Information Research Institute, Chinese Academy of Sciences, Beijing 10094, China (Email: wangmh@aircas.ac.cn; hongdf@aircas.ac.cn; yaojing@aircas.ac.cn; gaolr@aircas.ac.cn).

J. Li is with the Key Laboratory of Computational Optical Imaging Technology, Aerospace Information Research Institute, Chinese Academy of Sciences, Beijing 10094, China, and the College of Resources and Environment, University of Chinese Academy of Sciences, Beijing 100049, China (e-mail: lijiaxin203@mails.ucas.ac.cn).

Z. Han is with the Key Laboratory of Digital Earth Science, Aerospace Information Research Institute, Chinese Academy of Sciences, Beijing 100094, China, and with the International Research Center of Big Data for Sustainable Development Goals, Beijing 100094, China, and also with the College of Resources and Environment, University of Chinese Academy of Sciences, Beijing 100049, China (e-mail: hanzhu19@mails.ucas.ac.cn).

B. Zhang is with the Aerospace Information Research Institute, Chinese Academy of Sciences, Beijing 100094, China, and also with the College of Resources and Environment, University of Chinese Academy of Sciences, Beijing 100049, China (e-mail: zb@radi.ac.cn).

J. Chanussot is with the Univ. Grenoble Alpes, CNRS, Grenoble INP, GIPSA-Lab, Grenoble, 38000, France, and also with the Aerospace Information Research Institute, Chinese Academy of Sciences, Beijing 10094, China (Email: jocelyn@hi.is). priors for the algorithm beginners. We also expect this survey can provide new investigations and development trends for the experienced researchers who understand tensor decomposition and HS RS to some extent.

I. INTRODUCTION

HS RS imaging has gradually become one of the most vital achievements in the field of RS since the 1980s [1]. Varied from an initial single-band panchromatic image, a three-band color RGB image, and a several-band multispectral (MS) image, an HS image contains hundreds of narrow and continuous spectral bands, which is promoted by the development of spectral imaging equipment and the improvement of spectral resolutions. The broader portion of the HS spectrum can scan from the ultraviolet, extend into the visible spectrum, and eventually reach in the near-infrared or shortwave infrared [2]. Each pixel of HS images corresponds to a spectral signature and reflects the electromagnetic properties of the observed object. This enables the identification and discrimination of underlying objects, especially some that have a similar property in single-band or several-band RS images (such as panchromatic, RGB, MS) in a more accurate manner. As a result, the wealthy spatial and spectral information of HS images has extremely improved the perceptual ability of Earth observation, which makes the HS RS technique play a crucial role in the fields like precision agriculture (e.g., monitoring the growth and health of crops), space exploration (e.g., searching for signs of life on other planets), pollution monitoring (e.g., detection of the ocean oil spill), and military applications (e.g., identification of military targets) [3]-[5].

Over the past decade, massive efforts have been made to process and analyze HS RS data after the data acquisition. Initial HS data processing considers either a gray-level image for each band or the spectral signature of each pixel. From one side, each HS spectral band is regarded as a gray-level image, and the traditional 2-D image processing algorithms are directly introduced band by band [6], [7]. From another side, the spectral signatures that have similar visible properties (e.g., color, texture) can be used to identify the materials [8]. Furthermore, extensive low-rank (LR) matrix-based methods are employed to explore the high correlation of spectral channels with the assumption that the unfolding HS matrix has a low rank [9]–[11]. Given an HS image of size $h \times v \times z$, the recovery of an unfolding HS matrix ($hv \times z$) usually requires the singular value decomposition (SVD), which leads to the computational cost of $O(h^2v^2z + z^3)$ [12]–[14]. In some typical tensor decomposition-based methods, the complexity of the tensor singular value decomposition (t-SVD) is about $O(hvzlogz + hv^2z)$ [15]–[17]. Compared to matrix forms, tensor decompositions achieve excellent performances with a tolerable increment of computational complexity. However, these traditional LR models reshape each spectral band as a vector, leading to the destruction of the inherent spatialspectral completeness of HS images. Correct interpretations of HS images and the appropriate choice of the intelligent models should be determined to reduce the gap between HS tasks and the advanced data processing technique. Both 2-D spatial information and 1-D spectral information are considered when an HS image is modeled as a three-order tensor.

Tensor decomposition, which originates from Hitchcock's works in 1927 [18], touches upon numerous disciplines, but it has recently become prosperous in the fields of signal processing, machine learning, data mining and fusion over the last ten years [19]–[21]. The early overviews focus on two common decomposition ways: Tucker decomposition and CANDECOMP/PARAFAC (CP) decomposition. In 2008, these two decompositions were first introduced into HS restoration tasks to remove the Gaussian noise [22], [23]. The tensor decomposition-based mathematical models avoid converting the original dimensions, and also to some degree, enhance the interpretability and completeness for problem modeling. Different types of prior knowledge (e.g. non-local similarity in the spatial domain, spatial and spectral smoothness) in HS RS are considered and incorporated into the tensor decomposition frameworks. However, on the one hand, additional tensor decomposition methods have been proposed recently, such as block term (BT) decomposition, t-SVD [24], tensor train (TT) decomposition [25], and tensor ring (TR) decomposition [26]. On the other hand, as a versatile tool, tensor decomposition related to HS image processing has not been reviewed until. In this article, we mainly present a systematic overview from the perspective of the state-of-theart tensor decomposition techniques for HS data processing in terms of the five burgeoning topics previously mentioned, as presented in Fig. 1.

Fig. 2 displays the dynamics of tensor decompositions used for HS data processing in the HS community. The listed numbers contain both scientific journal and conference papers published in IEEE Xplore, which regards "hyperspectral" and "tensor decomposition" as the main keywords in abstracts. To highlight the increasing trend of number of publications, time period has been divided into four equal time slots (i.e., 2007-2010, 2011-2014, 2015-2018, 2019-2022(05 January)). In this article, we mainly present a systematic overview from the perspective of the state-of-the-art tensor decomposition techniques for HS data processing in terms of the five burgeoning topics previously mentioned.

(1) To the best of our knowledge, this is the first time to provide a comprehensive survey of the state-of-theart tensor decomposition techniques for processing and analyzing HS RS images. More than 100 publications in this field are reviewed and discussed, most of which were published during the last five years.

- (2) For each HS topic, major representative works are scrupulously presented in terms of the specific categories of tensor decomposition. We introduce and discuss the pure tensor decomposition-based methods and their variants with other HS priors in sequence. The experimental examples are performed for validating and evaluating theoretical methods, followed by a discussion of remaining challenges and further research directions.
- (3) This article makes a connection between tensor decomposition modeling and HS prior information. Tab. I summarizes with the publication years, brief description, and prior information. Either beginners or experiencers are expected to obtain certain harvest pertinent to the tensor decomposition-based frameworks for HS RS. The available codes are also displayed in Tab. I for the sake of repeatability and further studies.

II. NOTATIONS AND PRELIMINARIES

In this section, we introduce some notations and preliminaries. For clear description, the notations are list in Table II. The main abbreviations used in this article are given in Table III.

Definition 1 (T-product [119]): The T-product of two threeorder tensors $\mathcal{A} \in \mathbb{R}^{n_1 \times n_2 \times n_3}$ and $\mathcal{B} \in \mathbb{R}^{n_2 \times n_4 \times n_3}$ is denoted by $\mathcal{C} \in \mathbb{R}^{n_1 \times n_4 \times n_3}$:

$$\mathcal{C}(i,k,:) = \sum_{j=1}^{n_2} \mathcal{A}(i,j,:) \star \mathcal{B}(j,k,:)$$

$$\tag{1}$$

where \star represents the circular convolution between two tubes.

Definition 2 (Tensor *n*-mode product [19]): The *n*-mode product of a tensor $\mathcal{A} \in \mathbb{R}^{r_1 \times r_2 \times \ldots \times r_N}$ and a matrix $\mathbf{B} \in \mathbb{R}^{B \times r_n}$ is the tensor $\mathcal{X} \in \mathbb{R}^{r_1 \times r_2 \times \ldots \cdot r_{n-1} \times B \times r_{n+1} \ldots \times r_N}$ defined by

$$\mathcal{X} = \mathcal{A} \times_n \mathbf{B} \tag{2}$$

The unfolding matrix form of Eq.(2) is

$$\mathbf{X}_{(n)} = \mathbf{B} \times \mathbf{A}_{(n)} \tag{3}$$

Definition 3 (Four Special tensors [120]):

Conjugate transpose: The conjugate transpose of a threeorder tensor $\mathcal{X} \in \mathbb{R}^{h \times v \times z}$ is the tensor $\operatorname{conj}(\mathcal{X}) = \mathcal{X}^* \in \mathbb{R}^{v \times h \times z}$, which can be obtained by conjugately transposing each front slice and reversing the order of transposed frontal 2 through z.

Identity tensor: The identity tensor denoted by $\mathcal{I} \in \mathbb{R}^{h \times v \times z}$ is the tensor whose first frontal slice is an identity matrix and all other frontal slices are zero.

Orthogonal tensor: A three-order tensor Q is orthogonal if it satisfies $Q^* * Q = Q * Q^* = I$.

F-diagonal tensor: A three-order tensor S is f-diagonal if all of its slices are diagonal matrices.

Definition 4 (First Mode-*k* Unfolding/matricization [19]): This operator noted unfold(\mathcal{X}, k) converts a tensor $\mathcal{X} \in \mathbb{R}^{I_1...I_k \times I_{k+1}...I_N}$ into a matrix $\mathbf{X}_{(k)} \in \mathbb{R}^{I_k \times I_1..I_{k-1}I_{k+1}...I_N}$. Inversely, fold($\mathbf{X}_{(k)}, k$) denotes the folding of the matrix into a tensor.

 TABLE I

 Tensor decomposition-based approaches for HS RS.

<u>.</u>	1.37	N .: .			
Category Rstoration	Years 2008	Methods LRTA [22]	Brief Description Tucker decomposition	Prior Information Spectral correlation	Code Links
Denoising	2008	PARAFAC [23]	CP decomposition	Spectral correlation	
e e	2013	R1TD [27]	Rank-1 Tensor decomposition	Spectral correlation	
	2017	LRTR [15]	TNN	Spectral correlation	
	2019	NTRM [28]	Logarithmic TTN	Spectral correlation	
	2020 2014	3DTNN / 3DLogTNN [17] TDL	Three-directional TNN / Log-based TNN Tucker decomposition with dictionary learning	Spectral correlation Spectral correlation + Non-local similarity	https://yubangzheng.github.io/homepage/ http://www.cs.cmu.edu/~deyum/
	2014	NSNTD [29]	Non-local similarity based nonnegative tucker decomposition	Spectral correlation + Non-local similarity	http://www.cs.chiu.edu/~deyuhi/
	2019	GNWTTN [30]	Global and non-local weighted TTN	Spectral correlation + Non-local similarity	
	2015	NLTA-LSM [31]	Tensor decomposition with laplacian scale mixture	Spectral correlation + Non-local similarity	
	2016	ITS [32]	CP + Tucker decomposition	Spectral correlation + Non-local similarity	https://gr.xjtu.edu.cn/web/dymeng/3
	2019	NLR-CPTD [33]	CP + Tucker decomposition	Spectral correlation + Non-local similarity	
	2017	LLRT [34]	hyper-Laplacian prior + Unidirectional LR tensor	Non-local similarity + Spectral smoothness	https://owuchangyuo.github.io/publications/LLRT
	2019 2020	NGmeet [35] WLRTR [36]	Spectral subspace-based unidirectional LR tensor Weighted Tusker decomposition	Spectral correlation + Non-local similarity	https://prowdiy.github.io/weihe.github.io/publication.html
	2020	NLTR [37]	Weighted Tucker decomposition Nonlocal TR decomposition	Spectral correlation + Non-local similarity Spectral correlation + Non-local similarity	https://owuchangyuo.github.io/publications/WLRTR https://chenyong1993.github.io/yongchen.github.io/
	2018	TLR-TV [38]	TNN + 2DTV / 3DTV	Spectral correlation + Spatial & Spectral smoothness	impsivenenyong 1995.ginnosio yongenen.ginnosio
	2018	SSTV-LRTF [16]	TNN + SSTV	Spectral correlation + Spatial-Spectral smoothness	
	2021	MLR-SSTV [39]	Multi-directional weighted TNN + SSTV	Spectral correlation + Spatial-Spectral smoothness	
	2018	LRTDTV [40]	3DwTV + Tucker decomposition	Spectral correlation + Spatial-Spectral smoothness	https://github.com/zhaoxile
	2021	TLR- L_{1-2} SSTV [41]	L_{1-2} SSTV + Local-patch TNN Weighted group sparsity-regularized TV + Tucker decomposition	Spectral correlation + Spatial-Spectral smoothness	https://chenyong1993.github.io/yongchen.github.io/
	2019 2019	LRTDGS [42] LRTFL ₀ [43]	weighted group sparsity-regularized $l v + lucker decomposition$ l_0 gradient constraint + LR BT decomposition	Spectral correlation + Spatial-Spectral smoothness	http://www.xiongfuli.com/cv/
	2019	$TLR-l_0TV$ [44]	l_0 gradient constraint + EK BT decomposition l_0 TV + LR tensor	Spectral correlation + Spatial-Spectral smoothness Spectral correlation + Spatial-Spectral smoothness	https://github.com/minghuawang666/TLR-L0TV
	2019	SNLRSF [45]	Subspace-based non-local LR and sparse factorization	Spectral correlation + Non-local tensor subspace	https://github.com/AlgnersYJW/
	2020	LRTF-DFR [46]	double-factor-regularized LR tensor factorization	Subspace spectral correlation + spatial & spectral constraints	https://yubangzheng.github.io/homepage/
	2021	DNTSLR [47]	Difference continuity + Non-local tensor subspace	Spectral correlation + Non-local tensor subspace	
eblurring	2020	WLRTR [36]	Weighted Tucker decomposition	Spectral correlation + Non-local similarity	https://owuchangyuo.github.io/publications/WLRTR
	2021	OLRT [48]	Joint spectral and non-local LR tensor	Non-local similarity +Spectral smoothness	https://owuchangyuo.github.io/publications/OLRT
paninting	2015 2015	TMac [49] TNCP [50]	LR TC by parallel matrix factorization (TMac) TNN + CP decomposition	Spectral correlation	
	2015	TNCP [50] AWTC [51]	TNN + CP decomposition HaLRTC with well-designed weights	Spectral correlation Spectral correlation	
	2017	LRRTC [52]	logarithm of the determinant + TTN	Spectral correlation	
	2020	LRTC [53], [54]	t-SVD	Spectral correlation	
	2019	TRTV [55]	TR decomposition + spatial TV	Spectral correlation + Spatial smoothness	
	2020	WLRTR [36]	Weighted Tucker decomposition	Spectral correlation + Non-local similarity	https://owuchangyuo.github.io/publications/WLRTR
	2021	TVWTR [56]	Weighted TR decomposition + 3DTV	Spectral correlation + Spatial Spectral smoothness	https://github.com/minghuawang666/TVWTR
Destriping	2018	LRTD [57]	Tucker decomposition + Spatial & Spectral TV	Spectral correlation + Spatial Spectral smoothness	https://github.com/zhaoxile?tab=repositories
	2018 2020	LRNLTV [58] GLTSA [59]	Matrix nuclear norm + Non-local TV Global and local tensor sparse approximation	Spectral correlation + Non-local similarity Sparisity + Spatial & Spectral smoothness	
	2020	WLRTR [36]	Weighted Tucker decomposition	Spectral correlation + Non-local similarity	https://owuchangyuo.github.io/publications/WLRTR
CS	2017	JTenRe3-DTV [60]	Tucker decomposition + weighted 3-D TV	Spectral correlation + Spatial & Spectral smoothness	https://github.com/andrew-pengji/Enhanced-3DTV
	2017	PLTD [61]	Non-local Tucker decomposition	Spectral correlation + Non-local similarity	1 5 1 60
	2019	NTSRLR [62]	TNN + Tucker decomposition	Spectral correlation + Non-local similarity	
	2020	SNLTR [63]	TR decomposition + Subspace representation	Non-local similarity + +Spectral smoothness	
	2015	3D-KCHSI [64]	KCS with independent sampling dimensions	Spectral correlation	
	2015 2013	T-NCS [65]	Tucker decomposition	Spectral correlation Spectral correlation	
	2015	NBOMP [66] BOSE [67]	KCS with a tensor-based greedy algorithm KCS with beamformed mode-based sparse estimator	Spectral correlation Spectral correlation	
	2010	TBR [68]	KCS with beamonied mode-based sparse estimator KCS with multi-dimensional block-sparsity	Spectral correlation	
AD	2015	LTDD [69]	Tucker decomposition + Umixing	Spectral correlation	
	2016	TenB [70]	Tucker decomposition + PCA	Spectral correlation	
	2019	TDCW [71]	Tucker decomposition + Clustering	Spectral correlation	
	2020	TEELRD [72]	Tucker decomposition + Endmember extraction	Spectral correlation + Subspace Learning	
	2019	LRASTD [73]	Tucker decomposition +TNN	Spectral correlation + Subspace Learning	
	2018 2020	TPCA [74]	TPCA + Fourier transform	Spectral correlation	http://withub.com/07170/0774 HAD
	2020	PTA [75] PCA-TLRSR [76]	TRNN + Spatial TV weighted TNN + Multi-subspace	Spectral correlation + Spatial smoothness Spectral correlation + Subspace	https://github.com/I7170/PTA-HAD https://github.com/minghuawang666/
SR	2018	STEREO [77]	CP decomposition	Spectral correlation	https://github.com/marhar19/HSR_via_tensor_decomposition
	2020	NCTCP [78]	Nonlocal coupled CP decomposition	Spectral correlation + Non-local similarity	1 0
	2018	SCUBA [79]	CP decomposition with matrix factorization	Spectral correlation	
	2018	CSTF [80]	Tucker decomposition	Spectral correlation	https://github.com/renweidian/CSTF
	2021	CT/CB-STAR [81]	Tucker decomposition with inter-image variability	Spectral correlation + Spatial Spectral Variability	https://github.com/ricardoborsoi
	2021	CNTD [82]	Nonnegative Tucker decomposition	Spectral correlation	
	2018 2020	CSTF-l ₂ [83] SCOTT [84]	Tucker decomposition Tucker decomposition + HOSVD	Spectral correlation Spectral correlation	https://github.com/cprevost4/HSR_Software
	2020	NNSTF [85]	Tucker decomposition + HOSVD	Spectral correlation Spectral correlation + Non-local similarity	https://github.com/epiev0st4/ft5K_50ftwale
	2020	WLRTR [36]	Weighted Tucker decomposition	Spectral correlation + Non-local similarity	https://owuchangyuo.github.io/publications/WLRTR
	2017	NLSTF [86]	Non-local sparse Tucker decomposition	Spectral correlation + Non-local similarity	https://github.com/renweidian/NLSTF
	2020	NLSTF-SMBF [87]	Non-local sparse Tucker decomposition	Spectral correlation + Non-local similarity	https://github.com/renweidian/NLSTF
	2020	UTVTD [88]	Tucker decomposition + Unidirectional TV	Spectral correlation + Spatial-Spectral smoothness	https://liangjiandeng.github.io/
	2020 2018	NLRTD-SU [89]	Non-local Tucker decomposition + SU +3-DTV Spatial apartml graph Tucker decomposition	Spectral correlation + Non-local similarity + Spatial-Spectral smoothness Spectral correlation + Local geometry	
		SSGLRTD [90] gLGCTD [91]	Spatial-spectral-graph Tucker decomposition Graph Laplacian-guided Tucker decomposition	Spectral correlation + Local geometry Spectral correlation + Local geometry	
			1 Staph Laplacian-guided Tucket uccomposition		
	2021			Spectral correlation	
		NN-CBTD [92] BSC-LL1 [93]	BT decomposition	Spectral correlation Spectral correlation	https://github.com/MengDing56
	2021 2019	NN-CBTD [92]			https://github.com/MengDing56
	2021 2019 2021 2021 2021 2019	NN-CBTD [92] BSC-LL1 [93] GLCBTD [94] LTTR [95]	BT decomposition BT decomposition Graph Laplacian-guided BT decomposition Non-local TT decomposition	Spectral correlation Spectral correlation + Local Geometry Spectral correlation + Non-local similarity	https://github.com/MengDing56 https://github.com/renweidian/LTTR
	2021 2019 2021 2021 2021 2019 2021	NN-CBTD [92] BSC-LL1 [93] GLCBTD [94] LTTR [95] NLRSR [96]	BT decomposition BT decomposition Graph Laplacian-guided BT decomposition Non-local TT decomposition Non-local TT decomposition	Spectral correlation Spectral correlation + Local Geometry Spectral correlation + Non-local similarity Spatial-Spectral correlation + Non-local similarity	1000
	2021 2019 2021 2021 2021 2019 2021 2022	NN-CBTD [92] BSC-LL1 [93] GLCBTD [94] LTTR [95] NLRSR [96] CTRF [97]	BT decomposition BT decomposition Graph Laplacian-guided BT decomposition Non-local TT decomposition Non-local TT decomposition Coupled TR decomposition	Spectral correlation Spectral correlation + Local Geometry Spectral correlation + Non-local similarity Spatial-Spectral correlation + Non-local similarity Spectral correlation	1000
	2021 2019 2021 2021 2019 2021 2022 2022	NN-CBTD [92] BSC-LL1 [93] GLCBTD [94] LTTR [95] NLRSR [96] CTRF [97] HCTR [98]	BT decomposition BT decomposition Graph Laplacian-guided BT decomposition Non-local TT decomposition Non-local TT decomposition Coupled TR decomposition High-Order Coupled TR decomposition	Spectral correlation Spectral correlation + Local Geometry Spectral correlation + Non-local similarity Spatial-Spectral correlation + Non-local similarity Spectral correlation + Local Geometry	1 0 0 0
	2021 2019 2021 2021 2019 2021 2022 2020 2021	NN-CBTD [92] BSC-LLI [93] GLCBTD [94] LTTR [95] NLRSR [96] CTRF [97] HCTR [98] FSTRD [99]	BT decomposition BT decomposition Graph Laplacian-guided BT decomposition Non-local TT decomposition Non-local TT decomposition Coupled TR decomposition High-Order Coupled TR decomposition TR decomposition + TV	Spectral correlation Spectral correlation + Local Geometry Spectral correlation + Non-local similarity Spatial-Spectral correlation + Non-local similarity Spectral correlation + Noral-Geometry Spectral correlation + Local Geometry Spectral correlation + Spatial-Spectral smoothness	1 0 0 0
	2021 2019 2021 2021 2029 2021 2022 2020 2021 2021	NN-CBTD [92] BSC-LL1 [93] GLCBTD [94] LTTR [95] NLRSR [96] CTRF [97] HCTR [98] FSTRD [99] LRTRTNN [100]	BT decomposition BT decomposition Graph Laplacian-guided BT decomposition Non-local TT decomposition Non-local TT decomposition Coupled TR decomposition High-Order Coupled TR decomposition TR decomposition + TV Non-local TR decomposition + TNN	Spectral correlation Spectral correlation + Local Geometry Spectral correlation + Non-local similarity Spectral correlation + Non-local similarity Spectral correlation + Local Geometry Spectral correlation + Local Geometry Spectral correlation + Spatial-Spectral smoothness Spectral correlation + Spatial-Spectral smoothness	https://github.com/renweidian/LTTR
	2021 2019 2021 2021 2019 2021 2022 2020 2021	NN-CBTD [92] BSC-LLI [93] GLCBTD [94] LTTR [95] NLRSR [96] CTRF [97] HCTR [98] FSTRD [99]	BT decomposition BT decomposition Graph Laplacian-guided BT decomposition Non-local TT decomposition Non-local TT decomposition Coupled TR decomposition High-Order Coupled TR decomposition TR decomposition + TV	Spectral correlation Spectral correlation + Local Geometry Spectral correlation + Non-local similarity Spatial-Spectral correlation + Non-local similarity Spectral correlation + Noral-Geometry Spectral correlation + Local Geometry Spectral correlation + Spatial-Spectral smoothness	1 0 0 0
	2021 2019 2021 2019 2021 2022 2020 2021 2021	NN-CBTD [92] BSC-LL1 [93] GLCBTD [94] LTTR [95] NLRSR [96] CTRF [97] HCTR [98] FSTRD [99] LRTRTNN [100] LTMR [101]	BT decomposition BT decomposition Graph Laplacian-guided BT decomposition Non-local TT decomposition Coupled TT decomposition High-Order Coupled TR decomposition TR decomposition + TV Non-local TR decomposition + TNN Subspace based LR multi-Rank	Spectral correlation Spectral correlation + Local Geometry Spectral correlation + Non-local similarity Spatial-Spectral correlation + Non-local similarity Spectral correlation + Local Geometry Spectral correlation + Spatial-Spectral smoothness Spectral correlation + Spatial-Spectral smoothness Spectral correlation + Non-local similarity Spectral correlation + Non-local similarity	https://github.com/renweidian/LTTR
	2021 2019 2021 2021 2021 2022 2020 2021 2021	NN-CBTD [92] BSC-LL1 [93] GLCBTD [94] LTTR [95] NLRSR [96] CTRF [97] HCTR [98] FSTRD [99] LTTRK [100] LTMR [101] FLTMR [102] NPTSR [103] TV-TLMR [104]	BT decomposition BT decomposition Graph Laplacian-guided BT decomposition Non-local TT decomposition Coupled TT decomposition High-Order Coupled TR decomposition TR decomposition + TN Non-local TR decomposition + TN Subspace based LR multi-Rank LTMR with a Truncation Concept Non-local tensor sparse representation Tucker decomposition + TV	Spectral correlation Spectral correlation + Non-local similarity Spectral correlation + Non-local similarity Spectral correlation + Non-local similarity Spectral correlation + Local Geometry Spectral correlation + Local Geometry Spectral correlation + Spatial-Spectral smoothness Spectral correlation + Non-local similarity Spectral correlation + Spatial-Spectral somothness	https://github.com/renweidian/LTTR
	2021 2019 2021 2021 2021 2022 2020 2021 2021	NN-CBTD [92] BSC-LL [93] GLCB'TD [94] LTTR [95] NLRSR [96] CTRF [97] HCTR [98] FSTRD [99] LRTRNN [100] LTMR [101] FLTMR [102] NPTSR [103] TV-TLMR [104] LRTA [104]	BT decomposition BT decomposition Graph Laplacian-guided BT decomposition Non-local TT decomposition Coupled TT decomposition High-Order Coupled TR decomposition TR decomposition + TV Non-local TR decomposition + TNN Subspace based LR multi-Rank LTMR with a Truncation Concept Non-local tensor sparse representation Tucker decomposition + TV TN	Spectral correlation + Local Geometry Spectral correlation + Non-local similarity Spectral correlation + Non-local similarity Spectral correlation + Non-local similarity Spectral correlation + Local Geometry Spectral correlation + Spatial-Spectral smoothness Spectral correlation + Non-local similarity Spectral correlation + Spatial-Spectral smoothness Spectral correlation on Home Spectral Spec	https://github.com/renweidian/LTTR
SU	2021 2019 2021 2021 2029 2020 2021 2020 2021 2021	NN-CBTD [92] BSC-LL1 [93] GLCBTD [94] LTTR [95] NLRSR [96] CTRF [97] HCTR [98] FSTRD [99] LTTRTNN [100] LTTR [103] TV-TLMR [104] LRTA-SR [105] TV-TLMR [104] LRTA-SR [105]	BT decomposition BT decomposition Graph Laplacian-guided BT decomposition Non-local TT decomposition Coupled TT decomposition High-Order Coupled TR decomposition TR decomposition + TV Non-local TR decomposition + TN Subspace based LR multi-Rank LTMR with a Truncation Concept Non-local tensor sparse representation Tucker decomposition + TV TTN CP decomposition	Spectral correlation Spectral correlation + Non-local similarity Spectral correlation + Non-local similarity Spectral correlation + Non-local similarity Spectral correlation + Local Geometry Spectral correlation + Spatial-Spectral smoothness Spectral correlation + Non-local similarity Spectral correlation + Spatial-Spectral smoothness Spectral correlation = Spatial-Spectral smoothness Spectral correlation	https://github.com/renweidian/LTTR
SU	2021 2019 2021 2021 2029 2020 2021 2020 2021 2021	NN-CBTD [92] BSC-LL1 [93] GLCBTD [94] LTTR [95] NLRSR [96] CTRF [97] HCTR [98] FSTRD [99] LRTRNN [100] LTMR [101] FLTMR [103] TV-TLMR [104] LRTASR [105] ULTRA-N [106] INF-SU [106], [107] ULTRA-V [108]	BT decomposition BT decomposition Graph Laplacian-guided BT decomposition Non-local TT decomposition Coupled TR decomposition High-Order Coupled TR decomposition TR decomposition + TV Non-local TR decomposition + TN Subspace based LR multi-Rank LTMR with a Truncation Concept Non-local tensor sparse representation Tucker decomposition + TV TTN CP decomposition	Spectral correlation + Local Geometry Spectral correlation + Local Geometry Spectral correlation + Non-local similarity Spectral correlation + Non-local similarity Spectral correlation + Local Geometry Spectral correlation + Local Geometry Spectral correlation + Non-local similarity Spectral correlation + Spatial-Spectral smoothness Spectral correlation Spectral correlation Spectral correlation	https://github.com/renweidian/LTTR https://github.com/renweidian/LTMR
SU	2021 2019 2021 2021 2022 2020 2021 2022 2020 2021 2019 2021 2019 2021 2007 2020 2020 2020 2020	NN-CBTD [92] BSC-L11 [93] GLCBTD [94] LTTR [95] NLRSR [96] CTRF [97] HCTR [98] FSTRD [99] LTIRTINN [100] LTMR [101] FLTMR [102] NPTSR [103] TV-TLAMR [104] LCTRA-SR [105] NTF-SU [106, [107] ULTRA-V [108] MVNTF [109]	BT decomposition BT decomposition Graph Laplacian-guided BT decomposition Non-local TT decomposition Coupled TT decomposition High-Order Coupled TR decomposition High-Order Coupled TR decomposition + TV Non-local TR decomposition + TV Non-local TR decomposition + TN Subspace based LR multi-Rank LTMR with a Truncation Concept Non-local tensor sparse representation Tucker decomposition + TV TTN CP decomposition BT decomposition	Spectral correlation Spectral correlation + Non-local similarity Spectral correlation + Non-local similarity Spectral correlation + Non-local similarity Spectral correlation + Local Geometry Spectral correlation + Spatial-Spectral smoothness Spectral correlation + Non-local similarity Spectral correlation + Non-local similarity Spectral correlation + Non-local similarity Spectral correlation + Non-local similarity Spectral correlation + Spatial-Spectral smoothness Spectral correlation + Spatial-Spectral smoothness Spectral correlation + Spatial-Spectral simothness Spectral correlation Spectral correlation Spectral correlation Spectral correlation	https://github.com/renweidian/LTTR https://github.com/renweidian/LTMR https://github.com/talesimbiriba/ULTRA-V https://gitSUb.com/talesimbiriba/ULTRA-V
SU	2021 2019 2021 2021 2022 2020 2021 2022 2020 2021 2021 2019 2021 2019 2021 2019 2021 2019 2021 2019 2021	NN-CBTD [92] BSC-LL1 [93] GLCBTD [94] LTR [95] NLRSR [96] CTRF [97] HCTR [98] FSTRD [99] LRTRNN [100] LTMR [101] FLTMR [102] NPTSR [103] TV-TLMR [104] LRTA-SR [105] NF-SU [106, [107] ULTRA-V [108] MVNTF [109] NTF-VU [110]	BT decomposition BT decomposition Graph Laplacian-guided BT decomposition Non-local TT decomposition Coupled TR decomposition High-Order Coupled TR decomposition TR decomposition + TV Non-local TR decomposition + TN Subspace based LR multi-Rank LTMR with a Truncation Concept Non-local tensor sparse representation Tucker decomposition + TV TN CP decomposition BT decomposition	Spectral correlation Spectral correlation + Non-local similarity Spectral correlation + Non-local similarity Spectral correlation + Non-local similarity Spectral correlation + Local Geometry Spectral correlation + Spatial-Spectral smoothness Spectral correlation + Non-local similarity Spectral correlation + Spatial-Spectral smoothness Spectral correlation Spectral correlation Spectral correlation Spectral correlation Spectral correlation	https://github.com/renweidian/LTTR https://github.com/renweidian/LTMR
SU	2021 2019 2021 2021 2021 2022 2020 2021 2021	NN-CBTD [92] BSC-LL1 [93] GLCBTD [94] LTTR [95] NLRSR [96] CTRF [97] HCTR [98] FSTRD [99] LETRTN [100] LTMR [101] FLTMR [102] NPTSR [103] TV-TLMR [104] LETRASR [105] NTF-SU [106], [107] ULTRA-V [108] MVNTF [109] NTF-TV [110] SPLETF [111]	BT decomposition BT decomposition Graph Laplacian-guided BT decomposition Non-local TT decomposition Coupled TT decomposition High-Order Coupled TR decomposition TR decomposition + TV Non-local TR decomposition + TNN Subspace based LR multi-Rank LTMR with a Truncation Concept Non-local tensor sparse representation Tucker decomposition + TV TTN CP decomposition BT decomposition TV + BT decomposition LR + sparsity + BT decomposition	Spectral correlation Spectral correlation + Local Geometry Spectral correlation + Non-local similarity Spectral correlation + Non-local similarity Spectral correlation + Local Geometry Spectral correlation + Local Geometry Spectral correlation + Spatial-Spectral smoothness Spectral correlation + Non-local similarity Spectral correlation + Spatial-Spectral smoothness Spectral correlation + Spectral smoothness Spectral correlation Spectral correlation Spectral correlation Spectral correlation Spectral correlation Spectral correlation Spectral correlation	https://github.com/renweidian/LTTR https://github.com/renweidian/LTMR https://github.com/nalesimbiriba/ULTRA-V https://gitSUb.com/nalesimbiriba/ULTRA-V
SU	2021 2019 2021 2021 2021 2022 2020 2021 2021	NN-CBTD [92] BSC-LL1 [93] GLCBTD [94] LTR [95] NLRSR [96] CTRF [97] HCTR [98] FSTRD [99] LTRK [101] FLTMR [102] NPTSR [103] TV-TLAR [104] LETA-SR [105] NF-SU [106], [107] ULTRA-V [108] MVNTF [109] NTF-V [110] SPLRTF [111] svr-MVNTF [112]	BT decomposition BT decomposition Graph Laplacian-guided BT decomposition Non-local TT decomposition Coupled TR decomposition High-Order Coupled TR decomposition TR decomposition + TV Non-local TR decomposition + TN Subspace based LR multi-Rank LTMR with a Truncation Concept Non-local tensor sparse representation Tucker decomposition CP decomposition CP decomposition BT decomposition LR + sparsity + BT decomposition BT decomposition	Spectral correlation + Non-local similarity Spectral correlation + Non-local similarity Spectral correlation + Non-local similarity Spectral correlation + Non-local similarity Spectral correlation + Local Geometry Spectral correlation + Non-local similarity Spectral correlation + Spatial-Spectral smoothness Spectral correlation Spectral correlation	https://github.com/renweidian/LTTR https://github.com/renweidian/LTMR https://github.com/nalesimbiriba/ULTRA-V https://gitSUb.com/nalesimbiriba/ULTRA-V
SU	2021 2019 2021 2021 2021 2022 2020 2021 2021	NN-CBTD [92] BSC-LL [93] BSC-LL [93] GLCBTD [94] LTTR [95] NLRSR [96] CTRF [97] HCTR [98] FSTRD [99] LRTRTNN [100] LTMR [101] FLTMR [102] NPTSR [103] TV-TLMR [104] LRTA-SR [105] NTF-SU [106], [107] ULTRA-V [108] MVNTF [109] NYTF-TV [110] SPLMTF [111] sv-MVNTF [112] SCNMTF [112]	BT decomposition BT decomposition Graph Laplacian-guided BT decomposition Non-local TT decomposition Coupled TT decomposition High-Order Coupled TR decomposition TR decomposition + TV Non-local TR decomposition + TNN Subspace based LR multi-Rank LTMR with a Truncation Concept Non-local tensor sparse representation Tucker decomposition + TV TTN CP decomposition BT decomposition TV + BT decomposition LR + sparsity + BT decomposition	Spectral correlation Spectral correlation + Local Geometry Spectral correlation + Non-local similarity Spatial-Spectral correlation + Non-local similarity Spectral correlation + Local Geometry Spectral correlation + Spatial-Spectral smoothness Spectral correlation + Non-local similarity Spectral correlation + Spatial-Spectral smoothness Spectral correlation + Spectral correlation Spectral correlation	https://github.com/renweidian/LTTR https://github.com/renweidian/LTMR https://github.com/talesimbiriba/ULTRA-V https://gitSUD.com/barshng/mvntf
SU	2021 2019 2021 2021 2022 2020 2021 2021	NN-CBTD [92] BSC-LL1 [93] GLCBTD [94] LTR [95] NLRSR [96] CTRF [97] HCTR [98] FSTRD [99] LTRK [101] FLTMR [102] NPTSR [103] TV-TLAR [104] LETA-SR [105] NF-SU [106], [107] ULTRA-V [108] MVNTF [109] NTF-V [110] SPLRTF [111] svr-MVNTF [112]	BT decomposition BT decomposition Graph Laplacian-guided BT decomposition Non-local TT decomposition Coupled TT decomposition High-Order Coupled TR decomposition TR decomposition + TV Non-local TR decomposition + TNN Subspace based LR multi-Rank LTMR with a Truncation Concept Non-local tensor sparse representation Tucker decomposition + TV TTN CP decomposition + TV TTN CP decomposition BT decomposition BT decomposition BT decomposition	Spectral correlation + Non-local similarity Spectral correlation + Non-local similarity Spectral correlation + Non-local similarity Spectral correlation + Non-local similarity Spectral correlation + Local Geometry Spectral correlation + Non-local similarity Spectral correlation + Spatial-Spectral smoothness Spectral correlation Spectral correlation	https://github.com/renweidian/LTTR https://github.com/renweidian/LTMR https://github.com/talesimbiriba/ULTRA-V https://gitSUD.com/barshng/mvntf
SU	2021 2019 2021 2021 2021 2022 2020 2021 2021	NN-CBTD [92] BSC-LL1 [93] GLCBTD [94] LTTR [95] NLRSR [96] CTRF [97] HCTR [98] FSTRD [99] LRTRTNN [100] LTMR [102] NPTSR [103] TV-TLMR [104] ULTRA-SR [105] NFSST [106, 1107] NFT-TV [106, 1107] SCNMTF [113] NLTF [114] BUTTDL1 [115] ScCobe [116]	BT decomposition BT decomposition Graph Laplacian-guided BT decomposition Non-local TT decomposition Coupled TT decomposition TR decomposition + TN Non-local TR decomposition + TN Non-local TR decomposition + TN Subspace based LR multi-Rank LTMR with a Tuncation Concept Non-local tensor sparse representation Tucker decomposition + TV TTN CP decomposition BT decomposition LR + sparsity + BT decomposition BT decomposi BT decomposition BT decompos	Spectral correlation + Non-local similarity Spectral correlation + Non-local similarity Spectral correlation + Non-local similarity Spectral correlation + Non-local similarity Spectral correlation + Local Geometry Spectral correlation + Non-local similarity Spectral correlation + Spatial-Spectral smoothness Spectral correlation + Spatial-Spectral smoothness Spectral correlation Spectral correlation Spectral correlation Spectral correlation Spectral correlation Spectral correlation Spectral correlation Spectral correlation Spectral correlations Spectral correlations Spectral correlations Spectral correlations + Local Geometry Spectral correlations Spectral correlations + Spatial-Spectral smoothness Spectral correlations + Spatial-Spectral smoothness Spectral correlations + Spatial-Spectral smoothness Spectral correlations + Spatial-Spectral smoothness	https://github.com/renweidian/LTTR https://github.com/renweidian/LTMR https://github.com/releasimbir/ba/ULTRA-V https://gitSUb.com/releasimbir/ba/ULTRA-V https://gitSUb.com/releasimbir/ba/ULTRA-V https://gitSUb.com/danfenghong/IEEE_TGRS_SeCoDe
SU	2021 2019 2021 2021 2022 2020 2021 2021	NN-CBTD [92] BSC-LL1 [93] GLCBTD [94] LTTR [95] NLRSR [96] CTRF [97] HCTR [98] FSTRD [99] LTTRK [101] FLTMR [102] NPTSR [103] TV-TLMR [104] LRTAT-SR [105] VIT-LAV [106] NTF-SU [106], [107] ULTRA-V [108] MVNTF [109] NTF-V [110] SCNMTF [113] NLTR [114] BUTTDL1 [115] ScCoDe [116] WNLTDSU [117]	BT decomposition BT decomposition Graph Laplacian-guided BT decomposition Non-local TT decomposition Coupled TR decomposition High-Order Coupled TR decomposition TR decomposition + TV Non-local TR decomposition + TN Subspace based LR multi-Rank LTMR with a Truncation Concept Non-local tensor sparse representation Tucker decomposition + TV TTN CP decomposition BT decomposition LR + sparsity + BT decomposition BT decomposition	Spectral correlation + Non-local similarity Spectral correlation + Non-local similarity Spectral correlation + Non-local similarity Spectral correlation + Non-local similarity Spectral correlation + Local Geometry Spectral correlation + Spatial-Spectral somothness Spectral correlation + Non-local similarity Spectral correlation + Spatial-Spectral smoothness Spectral correlation Spectral correlations Spectral correlations Spectral correlations Spectral correlations + Spatial-Spectral smoothness Spectral correlation + Spatial-Spectral smoothness Spectral correlation + Spatial-Spectral smoothness	https://github.com/renweidian/LTTR https://github.com/renweidian/LTMR https://github.com/ralesimbiriba/ULTRA-V https://github.com/ralesimbiriba/ULTRA-V https://github.com/ralesimbiriba/ULTRA-V
SU	2021 2019 2021 2021 2021 2022 2020 2021 2021	NN-CBTD [92] BSC-LL1 [93] GLCBTD [94] LTTR [95] NLRSR [96] CTRF [97] HCTR [98] FSTRD [99] LRTRTNN [100] LTMR [102] NPTSR [103] TV-TLMR [104] ULTRA-SR [105] NFSST [106, 1107] NFT-TV [106, 1107] SCNMTF [113] NLTF [114] BUTTDL1 [115] ScCobe [116]	BT decomposition BT decomposition Graph Laplacian-guided BT decomposition Non-local TT decomposition Coupled TT decomposition TR decomposition + TN Non-local TR decomposition + TN Non-local TR decomposition + TN Subspace based LR multi-Rank LTMR with a Tuncation Concept Non-local tensor sparse representation Tucker decomposition + TV TTN CP decomposition BT decomposition LR + sparsity + BT decomposition BT decomposi BT decomposition BT decompos	Spectral correlation + Non-local similarity Spectral correlation + Non-local similarity Spectral correlation + Non-local similarity Spectral correlation + Non-local similarity Spectral correlation + Local Geometry Spectral correlation + Non-local similarity Spectral correlation + Spatial-Spectral smoothness Spectral correlation + Spatial-Spectral smoothness Spectral correlation Spectral correlation Spectral correlation Spectral correlation Spectral correlation Spectral correlation Spectral correlation Spectral correlation Spectral correlations Spectral correlations Spectral correlations Spectral correlations + Local Geometry Spectral correlations Spectral correlations + Spatial-Spectral smoothness Spectral correlations + Spatial-Spectral smoothness Spectral correlations + Spatial-Spectral smoothness Spectral correlations + Spatial-Spectral smoothness	https://github.com/renweidian/LTTR https://github.com/renweidian/LTMR https://github.com/releasinbiribar/ULTRA-V https://gitSUb.com/releasinbiribar/ULTRA-V https://gitSUb.com/danfenghong/IEEE_TGRS_SeCoDe



Fig. 1. A taxonomy of main tensor decomposition-based methods for HS data processing.

Definition 5 (Second Mode-*k* Unfolding/matricization [26]): For a tensor $\mathcal{X} \in \mathbb{R}^{I_1...I_k \times I_{k+1}...I_N}$, its second Mode-*k* Unfolding matrix represented by $\mathbf{X}_{\langle k \rangle} \in \mathbb{R}^{I_k \times I_{k+1}...I_N I_1..I_{k-1}}$. The inverse operation is matrix folding (tensorization).

Definition 6 (Mode-k permutation [121]): For a three tensor $\mathcal{X} \in \mathbb{R}^{I_1 \times I_2 \times \ldots \times I_N}$, this operator noted by \mathcal{X}^k =permutation(\mathcal{X} , k) changes its permutation order with k times and obtain a new tensor $\mathcal{X}^k \in \mathbb{R}^{I_k \times \ldots \times I_N \times I_1 \times \ldots \times I_{k-1}}$. The inverse operator is defined as \mathcal{X} = ipermutation(\mathcal{X}^k , k). For example, three mode-k permutation of an HS tensor $\mathcal{X}^1 \in \mathbb{R}^{h \times v \times z}$ can be written as $\mathcal{X}^1 \in \mathbb{R}^{v \times z \times h}$, $\mathcal{X}^2 \in \mathbb{R}^{z \times h \times v}$, $\mathcal{X}^3 \in \mathbb{R}^{h \times v \times z}$.

Definition 7 (Tensor Trace Norm (TTN) [122]) It is the sum of the nuclear norm (SNN) of the mode-k unfolding matrix

for a 3-way HS tensor:

$$||\mathcal{X}||_{\mathrm{SNN}} := \sum_{k=1}^{3} \alpha_k ||\mathbf{X}_{(k)}||_* \tag{4}$$

where weights α_k satisfy $\alpha_k \ge 0 (k = 1, 2, 3)$ and $\sum_{k=1}^{3} \alpha_k = 1$.

Definition 8 (Tucker decomposition [19], [123], [124]): The Tucker decomposition of an *N*-order tensor $\mathcal{X} \in \mathbb{R}^{I_1 \times I_2 \times \ldots \times I_N}$ is defined as

$$\mathcal{X} = \mathcal{A} \times_1 \mathbf{B}_1 \times_2 \mathbf{B}_2 \dots \times_N \mathbf{B}_N \tag{5}$$

where $\mathcal{A} \in \mathbb{R}^{r_1 \times r_2 \times \ldots \times r_N}$ stands for a core tensor and $\mathbf{B}_n \in \mathbb{R}^{I_n \times r_n}$, n = 1, 2, ..., N represent factor matrices. The Tucker ranks are represented by $\operatorname{rank}_{\operatorname{Tucker}}(\mathcal{X}) = [r_1, r_2, ..., r_N]$.

Definition 9 (CP decomposition [19], [125], [126]): The

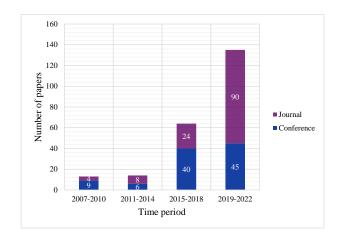


Fig. 2. The number of journal and conference papers that published in IEEE Xplore on the subject of "hyperspectral" and "tensor decomposition" within different time periods.

TABLE IIThe notations used in the paper

Notation	Description		
<i>x</i>	scalars		
x	vectors		
X	matrices		
$vec(\mathbf{X})$	$vec(\mathbf{X})$ stacks the columns of \mathbf{X}		
$\mathcal{X} \in \mathbb{R}^{h imes v imes z}$	tensors with 3-modes		
$\mathcal{X}_{h_i,v_i,z_i}$	the (h_i, v_i, z_i) -element of \mathcal{X}		
$\mathcal{X}(i,:,:),~\mathcal{X}(:,i,:)$ and $\mathcal{X}(:,:,i)$	the i^{th} horizontal, lateral and frontal slices		
$ \mathcal{X} _1 = \sum_{h_i, v_i, z_i} \mathcal{X}_{h_i, v_i, z_i} $	l_1 norm		
$ \mathcal{X} _F = \sqrt{\sum_{h_i, v_i, z_i} \mathcal{X}_{h_i, v_i, z_i} ^2}$	Frobenius norm		
$\sigma_i(\mathbf{X})$	the singular values of matrix \mathbf{X}		
$ \mathbf{X} _* = \sum_i \sigma_i(\mathbf{X})$	nuclear norm		
$ \mathbf{x} _2 = \sqrt{\sum_i \mathbf{x}_i ^2}$	l_2 norm		
$\hat{\mathcal{X}} = \mathrm{fft}(\mathcal{X}, [], 3)$	Fourier transformation of \mathcal{X} along mode-3		

CP decomposition of an *N*-order tensor $\mathcal{X} \in \mathbb{R}^{I_1 \times I_2 \times ... \times I_N}$ is defined as

$$\mathcal{X} = \sum_{r=1}^{R} \tau_r \mathbf{b}_r^{(1)} \circ \mathbf{b}_r^{(2)} \circ \dots \circ \mathbf{b}_r^{(N)}$$
(6)

where τ_r are non-zero weight parameters, and $\mathbf{b}_r^{(1)} \circ \mathbf{b}_r^{(2)} \circ ... \circ \mathbf{b}_r^{(N)}$ denotes a rank-one tensor with $\mathbf{b}_r^{(n)} \in \mathbb{R}^{I_n}$. The CP rank denoted by $\operatorname{rank_{CP}}(\mathcal{X}) = R$ is the sum number of rank-one tensors.

Definition 10 (BT decomposition [127]) The BT decomposition of an three-order tensor $\mathcal{X} \in \mathbb{R}^{h \times v \times z}$ is defined as

$$\mathcal{X} = \sum_{r=1}^{R} \mathcal{G}_r \times_1 \mathbf{A}_r \times_2 \mathbf{B}_r \times_3 \mathbf{C}_r$$
(7)

where $\mathcal{G} \in \mathbb{R}^{L_h \times L_v \times L_z}$, $\mathbf{A}_r \in \mathbb{R}^{h \times L_h}$, $\mathbf{B}_r \in \mathbb{R}^{v \times L_v}$, and $\mathbf{C}_r \in \mathbb{R}^{z \times L_z}$. Each of R component tensors can be expressed by rank (L_h, L_v, L_z) Tucker decomposition. BT decomposition can be regarded as the combination of Tucker

 TABLE III

 MAIN ABBREVIATIONS USED IN THE PAPER

Abbreviation	Full name
AD	Anomaly detection
CP	CANDECOMP/PARAFAC
CS	Compressive sensing
BT	Block term
HS	Hyperspectral
LMM	Linear mixing model
LR	Low-rank
NMF	Nonnegative matrix factorization
RS	Remote sensing
SNN	The sum of the nuclear norm
SU	Spectral unmixing
TNN	Tensor nuclear norm
TV	Total variation
TT	Tensor train
TTN	Tensor trace norm
TR	Tensor ring
1-D	One dimensional
2-D	Two dimensional
3-D	Three dimensional
4-D	Four dimensional

and CP decomposition. On the hand, Eq. (7) becomes Tucker decomposition when R = 1. On the other hand, when each component is represented by a rank (L, L, 1) tensor, Eq. (7) is written by

$$\mathcal{X} = \sum_{r=1}^{R} \mathbf{A}_r \cdot \mathbf{B}_r^T \circ \mathbf{c}_r \tag{8}$$

where the matrix $\mathbf{A}_r \in \mathbb{R}^{h \times L_r}$ and the matrix $\mathbf{B}_r \in \mathbb{R}^{v \times L_r}$ are also rank-*L*. If rank-*L* $\mathbf{E}_r \in \mathbb{R}^{h \times v}$ is factorized as $\mathbf{A}_r \cdot \mathbf{B}_r^T$. Eq. (8) can be rewritten as

$$\mathcal{X} = \sum_{r=1}^{R} \mathbf{E}_r \circ \mathbf{c}_r \tag{9}$$

Definition 11 (Tensor Nuclear Norm (TNN) [53]) Let $\mathcal{X} = \mathcal{U} * \mathcal{S} * \mathcal{V}^*$ be the t-SVD of $\mathcal{X} \in \mathbb{R}^{h \times v \times z}$, TNN is the sum of singular values of \mathcal{X} , that is,

$$||\mathcal{X}||_* := \sum_{k=1}^{z} \mathcal{S}(k,k,1),$$
 (10)

and also can be expressed as the sum of nuclear norm of all the frontal slices of $\hat{\mathcal{X}}$:

$$||\mathcal{X}||_{*} := \sum_{k=1}^{z} ||\hat{\mathcal{X}}(:,:,k)||_{*}.$$
(11)

For more intuitively understanding the above mentioned tensor decompositions, examples for third-order tensor are shown in Fig. 3, which benefits the consequent tensor decompositionbased researches of third-order HS data.

Definition 12 (t-SVD [53]) $\mathcal{X} \in \mathbb{R}^{h \times v \times z}$ can be factorized

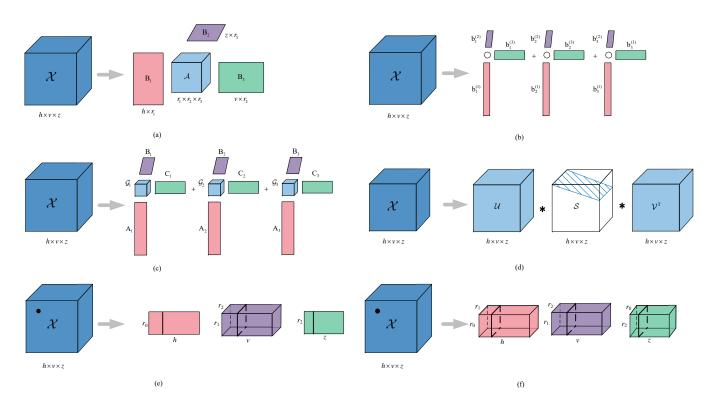


Fig. 3. Illustration to show six tensor decompositions of third-order tensor: (a) Tucker decomposition, (b) CP decomposition, (c) BT decomposition, (d) t-SVD, (e) TT decomposition, (f) TR decomposition.

as

$$\mathcal{X} = \mathcal{U} * \mathcal{S} * \mathcal{V}^* \tag{12}$$

where $\mathcal{U} \in \mathbb{R}^{h \times h \times z}$, $\mathcal{V} \in \mathbb{R}^{v \times v \times z}$ are orthogonal tensors and $\mathcal{S} \in \mathbb{R}^{h \times v \times z}$ is a f-diagonal tensor. The details of t-SVD are described in the Algorithm 1.

Algorithm 1 t-SVD

Input: $\mathcal{X} \in \mathbb{R}^{h \times v \times z}$ 1: $\hat{\mathcal{X}} = \mathrm{fft}(\mathcal{X}, [], 3);$ 2: for $i = 0, 1, \dots, \left[\frac{z+1}{2}\right]$ $[\hat{\mathcal{U}}(:,:,i),\hat{\mathcal{S}}(:,:,i),\hat{\mathcal{V}}(:,:,i)] = \mathbf{SVD}(\hat{\mathcal{X}}(:,:,i));$ 3: 4: end for 5: for $i = [\frac{z+1}{2} + 1], \dots, z$ $\hat{\mathcal{U}}(:,:,i)$ =conj($\hat{\mathcal{U}}(:,:,z-i+2)$); 6: $\hat{\mathcal{S}}(:,:,i) = (\hat{\mathcal{S}}(:,:,z-i+2))$ 7. $\hat{\mathcal{V}}(:,:,i) = \operatorname{conj}(\hat{\mathcal{V}}(:,:,z-i+2));$ 8. 9: end for 10: $\mathcal{U} = ifft(\hat{\mathcal{U}}, [], 3), \mathcal{S} = Ifft(\hat{\mathcal{S}}, [], 3), \mathcal{V} = fft(\hat{\mathcal{V}}, [], 3);$ **Output:** $\mathcal{U}, \mathcal{S}, \mathcal{V}$.

Definition 13 (TT decomposition [25]) The TT decomposition of an *N*-order $\mathcal{X} \in \mathbb{R}^{I_1 \times I_2 \times ... \times I_N}$ is represented by cores $\mathcal{G} = {\mathcal{G}^{(1)}, ..., \mathcal{G}^{(N)}}$, where $\mathcal{G}^{(n)} \in \mathbb{R}^{r_{n-1} \times I_n \times r_n}$, $n = 1, 2, ..., N, r_0 = r_N = 1$. The rank of TT decomposition is defined as $\operatorname{rank_{TT}}(\mathcal{X}) = [r_0, r_1, ..., r_N]$. Each entry of the tensor \mathcal{X} is formulated as

$$\mathcal{X}(i_1,...,1_N) = \mathcal{G}^{(1)}(:,i_1,:)\mathcal{G}^{(2)}(:,i_2,:)...\mathcal{G}^{(N)}(:,i_N,:).$$
(13)

Definition 14 (TR decomposition [26]): The purpose of TR decomposition is to represent a high-order \mathcal{X} by multilinear products of a sequence of three-order tensors in circular form. Three-order tensors are named TR factors $\{\mathcal{G}^{(n)}\}_{n=1}^{N} = \{\mathcal{G}^{(1)}, \mathcal{G}^{(2)}, ..., \mathcal{G}^{(N)}\}$, where $\mathcal{G}^{(n)} \in \mathbb{R}^{r_n \times I_n \times r_{n+1}}$, $n = 1, 2, ..., N, r_0 = r_N$. In this case, the element-wise relationship of TR decomposition with factors \mathcal{G} can be written as

$$\mathcal{X}(i_{1}, i_{2}, ..., i_{N}) = \operatorname{Tr}(\mathcal{G}^{(1)}(:, i_{1}, :)\mathcal{G}^{(2)}(:, i_{2}, :)...\mathcal{G}^{(N)}(:, i_{N}, :))$$

= Tr($\prod_{i=1}^{N} \mathcal{G}^{(n)}(:, i_{n}, :)$)
(14)

where Tr denotes the matrix trace operation.

Definition 15 (Multi-linear Product [128]): Given two TR factors $\mathcal{G}^{(n)}$ and $\mathcal{G}^{(n+1)}$, their multi-linear product $\mathcal{G}^{(n,n+1)} \in \mathbb{R}^{r_n \times I_n I_{n+1} \times r_{n+1}}$ is calculated as

$$\mathcal{G}^{(n,n+1)}(:, I_n(i_k - 1) + j_k, :) = \mathcal{G}^{(n)}(:, i_k, :)\mathcal{G}^{(n+1)}(:, j_k, :)$$
(15)

for $i_k = 1, 2, ..., I_n, j_k = 1, 2, ..., I_n + 1$.

From the above **Definition 15**, the multi-linear product of all the TR factors can be induce as $[\mathcal{G}] = \prod_{n=1}^{N} \mathcal{G}^{(n)} = \mathcal{G}^{(1,2,...,n)} = \{\mathcal{G}^{(1)}, \mathcal{G}^{(2)}, ..., \mathcal{G}^{(n)}\} \in \mathbb{R}^{r_1 \times I_1 I_2 ... I_n \times r_1}$. The TR decomposition can be rewritten as $\mathcal{X} = \Phi(\mathcal{G})$, where Φ is a dimensional shifting operator $\Phi : \mathbb{R}^{r_1 \times I_1 I_2 ... I_n \times r_1} \to \mathbb{R}^{I_1 \times I_2 \times ... \times I_n}$.

Lemma 1 (Circular Dimensional Permutation Invari-

ence [26]): If the TR decomposition of \mathcal{X} is $\mathcal{X} = \Phi(\mathcal{G}^{(1)}, \mathcal{G}^{(2)}, ..., \mathcal{G}^{(N)}), \quad \mathcal{X} \in \mathbb{R}^{I_n \times I_{n+1} \times ... \times I_1 \times ... \times I_{n-1}}$ is defined as circular shifting the dimensions of \mathcal{X} by n, we obtain the following relation:

$$\overset{\leftarrow n}{\mathcal{X}} = \Phi(\mathcal{G}^{(n)}, \mathcal{G}^{(n+1)}, ..., \mathcal{G}^{(N)}, \mathcal{G}^{(1)}, \mathcal{G}^{(2)}, ..., \mathcal{G}^{(N)})$$
(16)

Definition 16 (Mixed $l_{1,0}$ pseudo-norm [129]): Given a vector $\mathbf{y} \in \mathbb{R}^m$ and index sets $\theta_1, ..., \theta_i, ..., \theta_n (1 \le n \le m)$ that satisfies

- Each θ_i is a subset of 1,...,m,
- $\theta_i \cap \theta_l = \emptyset$ for any $i \neq l$,
- $\cup_{i=1}^{n} \theta_i = 1, ..., m$,

..

the mixed $l_{1,0}$ pseudo-norm of y is defined as:

$$||\mathbf{y}||_{1,0}^{o} = ||(||\mathbf{y}_{\theta_{1}}||_{1}, ..., ||\mathbf{y}_{\theta_{i}}||_{1}, ...||\mathbf{y}_{\theta_{n}}||_{1})||_{0},$$
(17)

where \mathbf{y}_{θ_i} denotes a sub-vector of \mathbf{y} with its entries specified by θ_i and $|| \cdot ||_0$ calculates the number of the non-zero entries in (·).

III. HS RESTORATION

In the actual process of HS data acquisition and transformation, external environmental change and internal equipment conditions inevitably lead to noises, blurs, and missing data (including clouds and stripes) [130], [131] which degrade the visual quality of HS images and the efficiency of the subsequent HS data applications, such as a fine HS RS classification for crops and wetlands [132], [133] and the refinement of spectral information for target detection [134], [135]. Fig. 4 depicts the HS RS degradation and Restoration. Therefore, HS image restoration appears as a crucial pre-processing step for further applications.

Mathematically, an observed degraded HS image can be formulated as follows

$$\mathcal{T} = M(\mathcal{X}) + \mathcal{S} + \mathcal{N} \tag{18}$$

where $\mathcal{T} \in \mathbb{R}^{h imes v imes z}, \ \mathcal{X} \in \mathbb{R}^{h imes v imes z}, \ \mathcal{S} \in \mathbb{R}^{h imes v imes z}$ and $\mathcal{N} \in \mathbb{R}^{h imes v imes z}$ represents an observed HS image, the restored HS image, the sparse error and additive noise, respectively, and $M(\cdot)$ denotes different linear degradation operators for different HS restoration problems: (a) when $M(\cdot)$ is a blur kernal also called as point spread function (PSF), Eq. (18) becomes HS deblurring problem; (b) when $M(\cdot)$ is a binary operation, i.e., 1 for original pixels, and 0 for missing data, Eq. (18) turns into the HS inpainting problem; (c) when $M(\mathcal{X})$ keeps \mathcal{X} constant, i.e., $M(\mathcal{X}) = \mathcal{X}$, Eq. (18) is reformulated as the HS destriping problem ($\mathcal{T} = \mathcal{X} + \mathcal{S}$) or HS denoising problem (only consider Gaussian noise $\mathcal{T} = \mathcal{X} + \mathcal{N}$ or consider mixed noise $\mathcal{T} = \mathcal{X} + \mathcal{S} + \mathcal{N}$). The HS restoration task is to estimate recovered HS images \mathcal{X} from the given HS images \mathcal{T} . This ill-posed problem suggests that extra constraints on \mathcal{X} need to be enforced for the optimal solution of \mathcal{X} . These additional constraints reveal the HS desired property and various types of HS prior information, such as non-local similarity, spatial and spectral smoothness, and subspace representation. The HS restoration problem can be summarized as

$$\min_{\mathcal{X}} \frac{1}{2} ||\mathcal{T} - M(\mathcal{X}) - \mathcal{S}||_F^2 + \tau f(\mathcal{X}) + \lambda g(\mathcal{S})$$
(19)

where $f(\mathcal{X})$ and $g(\mathcal{S})$ stand for the regularizations to explore the desired properties on the recovered \mathcal{X} and sparse part \mathcal{S} , respectively. τ and λ are regularization parameters.

A. HS Denoising

The observed HS images are often corrupted by mixed noise, including Gaussian noise, salt and pepper noise, and dead-line noise. Several noise types of HS images are shown in Fig. 5. The wealthy spatial and spectral information of HS images can be extracted by different prior constraints like LR property, sparse representation, non-local similarity, and total variation. Different LR tensor decomposition models are introduced for HS denoising. Consequently, one or two kinds of other prior constraints are combined with these tensor decomposition models.

1) LR Tensor Decomposition: In this section, the LR tensor decomposition methods are divided into two categories: 1) factorization-based approaches and 2) rank minimizationbased approaches. The former one needs to predefine rank values and update decomposition factors. The latter directly minimizes tensor ranks and updates LR tensors.

(1) Factorization-based approaches

Two typical representatives are used in the HS image denoising literature, namely, Tucker decomposition and CP decomposition. Renard *et al.* [22] considered Gaussian noise and suggested a LR tensor approximation (LRTA) model to complete an HS image denoising task:

$$\min_{\mathcal{X}} ||\mathcal{T} - \mathcal{X}||_{F}^{2}$$
s.t. $\mathcal{X} = \mathcal{A} \times_{1} \mathbf{B}_{1} \times_{2} \mathbf{B}_{2} \times_{3} \mathbf{B}_{3}$
(20)

Nevertheless, users should manually pre-define the multiple ranks along all modes before running the Tucker decomposition-related algorithm, which is intractable in reality. In Eq. (20), the Tucker decomposition constraint is easily replaced by other tensor decomposition, such as CP decomposition. Liu *et al.* [23] used a Parallel Factor Analysis (PARAFAC) decomposition algorithm and still assumed that HS images were corrupted by white Gaussian noise. Guo *et al.* [27] presented an HS image noise-reduction model via rank-1 tensor decomposition, which was capable of extracting the signal-dominant features. However, the smallest number of rank-1 factors is served as the CP rank, which needs high computation cost to be calculated.

(2) Rank minimization approaches

The tensor rank bounds are rarely available in many HS noisy scenes. To avoid the occurrence of rank estimation, another kind of methods focus on minimizing the tensor rank directly, which can be formulated as follows:

$$\min_{\mathcal{X}} \operatorname{rank}(\mathcal{X})$$
s.t. $\mathcal{T} = \mathcal{X} + \mathcal{S} + \mathcal{N}$
(21)

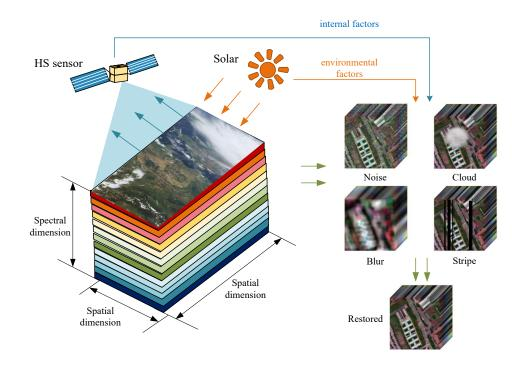


Fig. 4. A schematic diagram of HS image restoration.




Fig. 5. HS data sets with different noise types: (a) the Urban data set, (b) the Indian Pines data set, (c) the Salinas data set.

where rank(\mathcal{X}) denotes the rank of HS tensor \mathcal{X} and includes different rank definitions like Tucker rank, CP rank, TT rank, and tubal rank. Due to the above rank minimizations belong to non-convex problems, these problems are NP-hard to compute. Nuclear norms are generally used as the convex surrogate of non-convex rank function. Zhang *et al.* [120] proposed a tubal rank related TNN to characterize the 3-D structural complexity of multi-linear data. Based on the TNN, Fan *et al.* [15] presented an LR Tensor Recovery (LRTR) model to remove Gaussian noise and sparse noise:

$$\min_{\mathcal{X},\mathcal{S},\mathcal{N}} ||\mathcal{X}||_* + \lambda_1 ||\mathcal{S}||_1 + \lambda_2 ||\mathcal{N}||_F^2$$

s.t. $\mathcal{T} = \mathcal{X} + \mathcal{S} + \mathcal{N}$ (22)

Xue *et al.* [28] applied a non-convex logarithmic surrogate function into a TTN for tensor completion and (tensor robust principal component analysis) TRPCA tasks. Zheng *et al.* [17] explored the LR properties of tensors along three directions and proposed two tensor models: a threedirectional TNN (3DTNN) and a three-directional log-based TNN (3DLogTNN) as its convex and nonconvex relaxation. Although these pure LR tensor decomposition approaches utilize the LR prior knowledge of HS images, they are hardly effective to suppress mixed noise due to the lack of other useful information.

2) Other priors regularized LR Tensor Decomposition: Various types of priors are combined with an LR tensor decomposition model to optimize the model solution including non-local similarity, spatial and spectral smoothness, spatial sparsity, subspace learning.

(1) Non-local similarity

An HS image often possesses many repetitive local spatial patterns, and thus a local patch always has many similar patches across this HS image [136]. Peng *et al.* [137] designed a tensor dictionary learning (TDL) framework. In Fig. 6, an HS image is segmented into 3-D full band patches (FBP). The similar FBPs are clustered together as a 4-D tensor group to simultaneously leverage the non-local similarity of spatial patches and the spectral correlation. TDL is the first model to exploit the non-local similarity and the LR tensor property of 4-D tensor groups, as shown in Fig. 6 (b). Instead of a traditional alternative least square based tucker decomposition, Bai *et al.* [29] improved a hierarchical least square based nonnegative tucker decomposition method. Kong *et al.* [30] incorporated the weighted tensor norm minimization into the Tucker decompositions of 4-D patches.

Differ from references [29], [30], [137], other works [31]– [35], [37] obtained a 3-D tensor by stacking all non-local similar FBPs converted as matrices with a spatial mode and a spectral mode in Fig. 6(d). Based on a non-local similar framework, Dong *et al.* [31] proposed a Laplacian Scale Mixture (LSM) regularized LR tensor approximation method

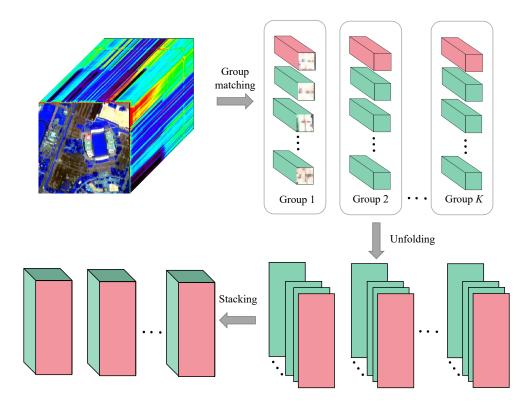


Fig. 6. Flowchart of non-local LR tensor-based methods.

for denoising. Xie *et al.* [32] conducted a tensor sparsity regularization named intrinsic tensor sparsity (ITS) to encode the spatial and spectral correlation of the non-local similar FBP groups. With the non-local similarity of FBPs, \mathcal{X} is estimated from its corruption \mathcal{T} by solving the following problem

$$\min_{\mathcal{X}} \Lambda(\mathcal{X}) + \frac{\gamma}{2} \|\mathcal{T}_i - \mathcal{X}_i\|_F^2$$
(23)

where the sparsity of a tensor \mathcal{X} is $\Lambda(\mathcal{X}) = t \|\mathcal{A}\|_0 + (1 - t) \prod_{i=1}^{N} \operatorname{rank}(X_{(i)})$ and \mathcal{A} is the core tensor of \mathcal{X} via the Tucker decomposition $\mathcal{X} = \mathcal{A} \times_1 \mathbf{B}_1 \times_2 \mathbf{B}_2 \times_3 \mathbf{B}_3$. Xue *et al.* [33] presented a non-local LR regularized CP tensor decomposition (NLR-CPTD) algorithm. However, the Tucker or CP decomposition-related methods are subject to the heavy computational burden issues.

Chang *et al.* [34] discovered the LR property of the nonlocal patches and used a hyper-Laplacian prior to model additional spectral information. He *et al.* [35] developed a new paradigm, called non-local meets global (NGmeet) method, to fuse the spatial non-local similarity and the global spectral LR property. Chen *et al.* [37] analyzed the advantages of a novel TR decomposition over the Tucker and CP decompositions. The proposed non-local TR decomposition method for HS image denoising is formulated as:

$$\min_{\mathcal{X}_i, \mathcal{G}_i} \frac{1}{2} \|\mathcal{T}_i - \mathcal{X}_i\|_F^2 \quad \text{s.t.} \quad \mathcal{X}_i = \Phi([\mathcal{G}_i])$$
(24)

The non-local similarity-based tensor decomposition methods focus on removing Gaussian noise from corrupted HS images and unavoidably cause a computational burden in practice.

(2) Spatial and spectral smoothness

HS images are usually captured by airborne or spaceborne platforms far from the Earth's surface. The low measurement accuracy of imaging spectrometers leads to low spatial resolutions of HS images. In general, the distribution of ground objects varies gently. Moreover, high correlations exist between different spectral bands. HS images always have relatively smoothing characteristics in the spatial and spectral domains.

An original TV method was first proposed by Rudin *et al.* [138] to remove the noise of gray-level images due to the ability to preserve edge information and promote piecewise smoothness. The HS image smoothness can be constrained by either an isotropic TV norm or an anisotropic TV norm [139]. The obvious blurring artifacts are hardly eliminated in the denoised results of the isotropic model [140]. Thus, anisotropic TV norms for HS image denoising are investigated in this paper. We take the Washington DC (WDC) data set as a typical example to depict the gradient images along three directions in Fig. 7. The smoothing areas and edge information of gradient images are much clearer than the origin.

Inspired by the TV applications to gray-level images, the 2-D spatial TV norm of \mathcal{X} is easily introduced to an HS image in a band-by-band manner [12]. This simple band-by-band TV norm is defined as follows:

$$||\mathcal{X}||_{\rm TV} = ||D_h \mathcal{X}||_1 + ||D_v \mathcal{X}||_1$$
(25)

where D_h and D_v stand for first-order linear difference operators corresponding to the horizontal and vertical directions,




Fig. 7. The spatial smooth properties of Washington DC: (a) original band, (b) the gradient image along the spatial horizontal direction, (c) the gradient image along the spatial vertical direction, (d) the gradient image along the spectral direction.

respectively. These two operator are usually defined as:

$$||D_h \mathcal{X}||_1 = \begin{cases} \mathcal{X}(i, j+1, k) - \mathcal{X}(i, j, k), & 1 \le j < v \\ 0, & j = v \end{cases}$$
(26)

$$||D_v \mathcal{X}||_1 = \begin{cases} \mathcal{X}(i+1,j,k) - \mathcal{X}(i,j,k), & 1 \le i < h \\ 0, & i = h \end{cases}$$
(27)

To enforce the spatial piecewise smoothness and the spectral consistency of HS images, a 3DTV norm [139] and a SSTV norm [141] are formulated, respectively:

$$||\mathcal{X}||_{3\text{DTV}} = ||D_h \mathcal{X}||_1 + ||D_v \mathcal{X}||_1 + ||D_z \mathcal{X}||_1$$
(28)

$$||\mathcal{X}||_{\text{SSTV}} = ||D_z(D_h \mathcal{X})||_1 + ||D_z(D_v \mathcal{X})||_1$$
 (29)

where $||D_z \mathcal{X}||_1$ is a 1-D finite-difference operator along the spectral direction and is defined as:

$$||D_z \mathcal{X}||_1 = \begin{cases} \mathcal{X}(i, j, k+1) - \mathcal{X}(i, j, k), & 1 \le i < h \\ 0, & k = z \end{cases}$$
(30)

Considering the degrade model with mixed noise, Chen *et al.* [38] integrated both the 2DTV and the 3DTV regularizations into the TNN. Fan *et al.* [16] injected the above SSTV norm into LR tensor factorization. Wang *et al.* [142] used an SSTV term in a multi-directional weighted LR tensor framework. Based on the different contributions of the three gradient terms to the 3DTV regularization, Wang *et al.* [40] proposed the TV-regularized LR tensor decomposition (LRT-DTV) method:

$$\min_{\mathcal{X}, \mathcal{S}, \mathcal{N}} \tau \| \mathcal{X} \|_{3\mathrm{DwTV}} + \lambda \| \mathcal{S} \|_{1} + \beta \| \mathcal{N} \|_{F}^{2}$$
s.t. $\mathcal{T} = \mathcal{X} + \mathcal{S} + \mathcal{N}$

$$\mathcal{X} = \mathcal{A} \times_{1} \mathbf{B}_{1} \times_{2} \mathbf{B}_{2} \times_{3} \mathbf{B}_{3}, \mathbf{B}_{i}^{T} \mathbf{B}_{i} = \mathbf{I}(i = 1, 2, 3)$$
(31)

where the 3DwTV term is defined as:

$$||\mathcal{X}||_{3\mathrm{DwTV}} = w_1 ||D_h \mathcal{X}||_1 + w_2 ||D_v \mathcal{X}||_1 + w_3 ||D_z \mathcal{X}||_1$$
(32)

Zeng *et al.* [41] integrating the advantages of both a global L_{1-2} SSTV and the local-patch TNN. Chen *et al.* [42] exploited the row sparse structure of gradient images and

proposed a weighted group sparsity-regularized TV combined with LR Tucker decomposition (LRTDGS) for HS mixed noise removal.

Due to mentioned TV norms just penalizing large gradient magnitudes and easily blurring real image edges, a new l_0 gradient minimization was proposed to sharpen image edges [143]. Actually, l_1 TV norm is a relaxation form of the l_0 gradient. Xiong et al. [43] and Wang et al. [39] applied the l_0 gradient constraint in an LR BT decomposition and Tucker decomposition, respectively. However, the degrees of smoothness of this l_0 gradient form are controlled by a parameter, without any physical meaning. To alleviate this limitation, Ono [129] proposed a novel l_0 gradient projection, which directly adopts a parameter to represent the smoothing degree of the output image. Wang et al. [44] extended the l_0 TV model into an LR tensor framework (TLR- l_0 TV) to preserve more information for classification tasks after HS image denoising. The optimization model of TLR-l₀TV is formulated as:

$$\min_{\mathcal{X},\mathcal{S}} \sum_{k=1}^{m} \alpha_k E_k(\mathcal{X})_\omega + \lambda \|\mathcal{S}\|_1 + \mu \|\mathcal{T} - \mathcal{X} - \mathcal{S}\|_F^2,$$

s.t. $||BD\mathcal{X}||_{1,0}^{\theta} \leq \gamma,$ (33)

where the functions $E_k(\mathcal{X})_{\omega}$ are set to be $||\mathbf{X}_{(k)}||_{\omega,*}$ in the WSWNN- l_0 TV-based method and $||\mathcal{X}^k||_{\omega,*}$ in the WSWTNN- l_0 TV-based method. Operator *B* forces boundary values of gradients to be zero when i = h and j = v. Operator *D* is an operator to calculate both horizontal and vertical differences. Compared with many other TV-based LR tensor decompositions, TLR- l_0 TV achieves better denoising performances for mixed noise removal of HS images. In particular, HS classification accuracy is improved more effectively after denoising by TLR-10TV.

(3) Subspace representation

As Fig. 8 shows, an unfolding matrix \mathbf{X} of a denoised HS image can be projected into a orthogonal subspace, i.e., $\mathbf{X} = \mathbf{E}\mathbf{Z}$. $\mathbf{E} \in \mathbb{R}^{z \times l}$ represents the basis of the subspace S_l and $\mathbf{Z} \in \mathbb{R}^{l \times hv}$ denotes the representation coefficient of \mathbf{X} with respect to \mathbf{E} . \mathbf{E} is reasonably assumed to be orthogonal, i.e., $\mathbf{E}^T \mathbf{E} = \mathbf{I}$ [144].

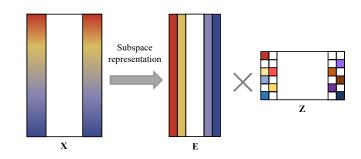


Fig. 8. A schematic diagram of the subspace representation.

Cao *et al.* [45] combined a LR and sparse factorization with the non-local tensor constraint of subspace coefficients, dubbed SNLRSF. Each spectral band of an observed HS image $\mathcal{T} \in \mathbb{R}^{h \times v \times z}$ is reshaped as each row of an HS unfolding

matrix $\mathbf{T} \in \mathbb{R}^{z \times hv}$. The spectral vectors is assumed to lie in a *l*-dimensional subspace S_l ($l \ll z$), and the optimization model can be written as

$$\underset{\mathbf{E}, \mathbf{Z}, \mathcal{L}_{i}, \mathbf{S}}{\operatorname{arg min}} \frac{1}{2} \|\mathbf{T} - \mathbf{E}\mathbf{Z} - \mathbf{S}\|_{F}^{2} + \lambda_{2} \|\mathbf{S}\|_{1}$$

$$+ \lambda_{1} \sum_{i} \left(\frac{1}{\delta_{i}^{2}} \|\Re_{i}\mathbf{Z} - \mathcal{L}_{i}\|_{F}^{2} + ||\mathcal{L}_{i}||_{\mathrm{TTN}} \right) \quad \text{s.t.} \quad \mathbf{E}^{T}\mathbf{E} = \mathbf{I}$$

$$(34)$$

where $\Re_i \mathbf{Z}$ is divided into three steps: 1) reshape the reduceddimensionality coefficient image $\mathbf{Z} \in \mathbb{R}^{l \times hv}$ as a tensor $\mathbf{Z} \in \mathbb{R}^{h \times v \times l}$; 2) segment the tensor \mathbf{Z} as an overlapped patch tensor $\mathbf{Z}_i \in \mathbb{R}^{p \times p \times l}$; and 3) cluster d similar patches in a neighborhood area by computing Euclidean distance.

From one side, a spectral LR tensor model is explored according to the fact that spectral signatures of HS images lie in a low-dimensional subspace. From another side, a non-local LR factorization is employed to take the non-local similarity along the spatial direction into consideration. Following the line of SNLRSF, Zheng *et al.* [46] employed LR matrix factorization to decouple spatial and spectral models. The group-sparse structure of HS images is introduced on spatial difference images (SpatDIs). A continuity constraint was applied in the spectral factor to promote the group sparsity of SpatDIs and the spectral continuity of HS images. Sun *et al.* [47] projected the noisy HS images into a non-local tensor subspace spanned by a spectral difference continuous basis. The continuity of the restored HS data is significantly promoted by this difference regularization.

3) Experimental results and analysis: An HS subimage is selected from the Pavia University data set and is normalized to [0, 1]. The zero-mean Gaussian noise of noise variance 0.12 is added into each band and shown in Fig. 9 (b). In a mixed noise case, the same Gaussian noise is also adopted. Each band is corrupted by the salt and pepper noise with a proportion of 0-20%. Dead-lines are randomly added from band 61 to band 80, with the width of stripes generated from 1 to 3, and the number of stripes randomly selected from 3 to 10. In addition, bands 61 - 70 are corrupted by some stripes with the number randomly selected from 20 to 40. Four different quantitative quality indices are chosen: the mean of peak signal-to-noise ratio (MPSNR), the mean of structural similarity (MSSIM), relative dimensional global error in synthesis (ERGAS), and the mean spectral angle distance (MSAD). Larger MPSNR and MSSIM values indicate better-denoised image quality. These two indices pay attention to the restoration precision of spatial pixels. In contrast, smaller ERGAS and MSAD values illustrate better performances of denoised results.

For Gaussian noise removal, all the competing approaches achieve good results to some degree in Fig. 9, in which the enlarged subregions are delineated in red boxes. But residual noise remains in the result denoised by LRTA. Compared with TDL, ITS fails to preserve detailed spatial information. LLRT provides a rather similar result with NGmeet. Consistent with the visual observation, NGmeet outperforms the other methods and obtains the highest metric values among the denoising models in Tab. IV. The non-local LR tensor methods including ITSReg, TDL, and LLRT gain better performances than LRTA, due to the formers exploiting two types of HS prior knowledge. The LRTA method is the fastest one among all the competing algorithms since LRTA just considers the spectral correlation.

Fig. 10 shows the restoration results by five different methods under a heavy noise case. Dead-lines remaining in the images denoised by LRTR and 3DTNN are more obvious than the ones restored by LRTDTV and LRTDGS. The LR tensor-based model is employed in LRTR and 3DTNN, yet LRTDTV, LRTDGS, and TLR- L_0 TV considered two kinds of prior knowledge: spectral correlation and spatial-spectral smoothness. LRTDTV and LRTDGS are more sensitive to dead-lines than TLR- L_0 TV, leading to more or fewer artifacts in the denoised results. TLR- L_0 TV removes most of the mixed noise and preserves image details like texture information and edges. To further evaluate the differences among competing denoising methods, we calculate four quality indices and show them in Tab. V, with the best results in bold. TLR- L_0 TV obtains the highest denoising performance among all the approaches. For MPSNR, LRTDTV and LRTDGS are slightly larger than 3DTNN, whereas the SSIM and ERGAS values of LRTDTV and LRTDGS are better than those of 3DTNN. LRTR and LRTDGS are the first and second faster, but they hardly handle the complex mixed noise case with some deadlines retaining.

TABLE IV QUANTITATIVE COMPARISON OF DIFFERENT SELECTED ALGORITHMS FOR GAUSSIAN NOISE REMOVAL.

	Gaussian noise removal						
Index	LRTA	TDL	ITS	LLRT	NGmeet		
PSNR	32.14	34.54	34.38	35.96	37.06		
SSIM	0.9097	0.9484	0.9466	<u>0.9637</u>	0.9707		
ERGAS	5.7044	4.3392	4.3981	4.0462	3.2344		
MSAD	6.6720	5.0701	5.0912	4.2402	3.7804		
TIME(s)	1.48	<u>13.77</u>	650.49	506.84	29.58		

TABLE V QUANTITATIVE COMPARISON OF DIFFERENT SELECTED ALGORITHMS FOR MIXED NOISE REMOVAL.

		Mixed noise removal						
Index	LRTR	LRTDTV	LRTDGS	3DTNN	$TLR-L_0TV$			
MPSNR	26.89	30.76	30.76	30.20	31.59			
MSSIM	0.8157	0.8821	0.7852	0.8945	0.8973			
ERGAS	10.8842	7.8154	9.5527	7.4915	7.1748			
MSAD	9.9624	7.3689	10.4568	7.4712	7.2055			
TIME(s)	19.67	35.29	25.11	44.25	325.67			

B. HS Deblurrring

The atmospheric turbulence or fundamental deviation of some imaging systems often blur HS images during the data acquisition process, which unfortunately damages the highfrequency components and the edge features of HS images. HS deblurring aims to recover sharp latent images from blurred ones. Chang *et al.* [48] discussed the LR correlations along HS spatial, spectral, and non-local similarity modes and proposed a unified optimal LR tensor (OLRT) framework




Fig. 9. The different methods for Gaussian noise removal. (a) Original HS image, (b) Gaussian noise, (c) LRTA, (d) TDL, (e) ITS, (f) LLRT, (g) NGmeet.




Fig. 10. The different methods for mixed noise removal. (a) Original HS image, (b) Mixed noise, (c) LRTR, (d) LRTDTV, (e) LRTDGS, (f) 3DTNN, (g) TLR- L_0 TV




Fig. 11. OLRT for different blur cases. (a) Original WDC image, (b) the light Gaussian blur on WDC $(8 \times 8, \text{Sigma} = 3)$ and corresponding deblurred image (c), (d) the heavy Gaussian blur on WDC $(17 \times 17, \text{Sigma} = 7)$ and corresponding deblurred image (e), (f) the Uniform blur and corresponding deblurred image (g).

 TABLE VI

 A quantitative evaluation of OLRT for different blur cases.

Blur cases	MPSNR	MSSIM	ERGAS	MSAD	TIME(s)
Gaussian blur ($8*8$, Sigma = 3)	43.50	0.9912	1.5910	1.9486	314.50
Gaussian blur (17 $*17$, Sigma = 7)	39.63	0.9807	2.5407	3.0819	305.70
Uniform blur	39.39	0.9784	2.9332	3.8355	314.28

for multiple HS restoration tasks. But a matrix nuclear norm is used to constrain the LR property of unfolding non-local patch groups. Consequently, Chang *et al.* [36] proposed a weighted LR tensor recovery (WLRTR) algorithm with a reweighted strategy. Considering spectral correlation and nonlocal similarity, the HS deblurring optimization problem can be formulated as follows

$$\min_{\boldsymbol{\mathcal{X}}, \mathcal{A}_i, \mathbf{B}_j} \frac{1}{2} \| \boldsymbol{\mathcal{T}} - \boldsymbol{M}(\boldsymbol{\mathcal{X}}) \|_F^2 + \eta \sum_i \left(\| \boldsymbol{\mathcal{R}}_i \boldsymbol{\mathcal{X}} - \boldsymbol{\mathcal{A}}_i \times_1 \mathbf{B}_1 \times_2 \mathbf{B}_2 \times_3 \mathbf{B}_3 \|_F^2 + \sigma_i^2 \| \boldsymbol{w}_i \circ \boldsymbol{\mathcal{A}}_i \|_1 \right)$$
(35)

where w_i is a reweighting factor inversely proportional to singular values of \mathcal{L}_i with $\mathcal{L}_i = \mathcal{A}_i \times_1 \mathbf{B}_1 \times_2 \mathbf{B}_2 \times_3 \mathbf{B}_3$, and higher-order SVD (HOSVD) is applied to see the different sparsities of higher-order singular values, i.e., LR property. The last term $\|\mathcal{V} - M(\mathcal{X})\|_F^2$ is a data fidelity item, which can be replaced by $\|\mathcal{T} - M(\mathcal{X}) - \mathcal{S} - \mathcal{N}\|_F^2$ for HS inpainting, destriping, and denoising problems.

An experimental example is given to display the deblurred performances of OLRT for the Gaussian blur with different levels and the uniform blur on the WDC data set. Fig. 11 shows the visual results under different blur cases. The specific texture information is hardly distinguished in the three blurred images shown in Fig. 11 (b), (d), and (f). The optimal LR tensor prior knowledge of OLRT reliably reflects the intrinsic structural correlation of HS images, which benefits the recovery of structural information and image edges. The quantitative results under different blur cases are reported in Tab. VI.

C. HS Inpainting

In this section, we introduce and discuss LR tensor-based methods for HS inpainting. These methods are also suitable for missing data recovery of high-dimensional RS (HDRS) images. RS images such as HS, MS, and multi-temporal images often from missing data problems, such as dead pixels, thick clouds, and cloud shadows, as shown in Fig. 12. The goal of inpainting is to estimate the missing data from observed images, which can be regarded as a tensor completion problem.




Fig. 12. Examples of RS data with missing information. (a) Reflectance of Aqua MODIS band 6 with sensor failure. (b) Digital number values of Landsat ETM+ with the SLC-off problem. (c) Digital number values of a Landsat image with cloud obscuration.

LR tensor completion theory has been successfully applied for HS inpainting [36], [48]–[50], [52], [145], [146]. Liu *et al.* [50] suggested a trace norm regularized CP decomposition for missing data recovery. Ng *et al.* [51] learned from highaccuracy LR tensor completion (HaLRTC) [145] for recovering the missing data of HDRS and proposed an adaptive weighted TC (AWTC) method. The proposed AWTC model is expressed as

$$\min_{\mathcal{X}} \frac{\eta}{2} ||\mathcal{T} - M(\mathcal{X})||_F^2 + \sum_{i=1}^3 w_i ||\mathbf{X}_{(i)}||_*$$
(36)

where w_i is well-designed parameter related to the singular values of $\mathbf{X}_{(i)}$. Xie *et al.* [52] proposed a LR regularizationbased TC (LRRTC), fusing the logarithm of the determinant with a TTN. With the definitions of a new TNN and its t-SVD [53], Wang *et al.* [54] and Srindhuna *et al.* [147] proposed new low-tuba-rank TC methods to estimate the missing values in HDRS images. Consequently, a novel TR decomposition is formulated to represent a high-dimensional tensor by circular multi-linear products on a sequence of third-order tensors [26]. Based on the TR theory, He *et al.* [55] fused the spatial TV into the TR framework and developed two solving algorithms: ALM and ALS. Similarly, Wang *et al.* [56] incorporated a 3DTV regularization into a novel weighted TR decomposition framework. The proposed TV-WTV model is formulated as:

$$\min_{\mathcal{X},[\mathcal{G}]} \sum_{n=1}^{N} \sum_{i=1}^{3} \theta_{i} ||\mathbf{G}_{(i)}^{(n)}||_{*} + \frac{\lambda}{2} ||\mathcal{X} - \Phi([\mathcal{G}])||_{F}^{2} + \tau ||\mathcal{X}||_{3\mathrm{DTV}}$$

s.t. $\mathcal{X}_{\Omega} = \mathcal{T}_{\Omega}$ (37)

For HS image inpainting tasks, we test three methods: HaLRTC, LRTC, and TVWTR on the random missing data problem and the text removal problem. A subimage is chosen from the Houston 2013 data set for our experimental study. Fig. 13 shows the results of the Houston2013 data set before and after recovery under ratio = 80%. Although missing pixels disappear in the results of HaLRTC and LRTC, these methods produce more or fewer artifacts in the top-right corner of the zoomed area. The TVWTR method performs the best among all the compared algorithms and recovers the details like the red square center of the zoom area. In Fig. 14, original HS bands are corrupted by different texts that do not appear randomly as in previous cases. The text corruption is eliminated by three tensor decomposition-based algorithms. Few text artifacts exist in the enlarged area of LRTC. Due to the consideration of the spectral correlation and the spatialspectral smoothness, TVWTR provides the best result with reconstructing most information of the original image.

The corresponding quantitative results of two inpainting tasks are reported in Tab. VII. Taking account of two types of prior knowledge, TVWTR gives a significantly fortified performance under two cases, as compared with the other competing methods. HaLRTC and LRTC are the fastest and second-fastest among all the comparing methods.

D. HS Destriping

In the past three decades, plenty of airborne and space-borne imaging spectrometers have adopted a whiskbroom sensor or a pushbroom sensor commonly. The former one is built with linear charge-coupled device (CCD) detector arrays. The corresponding HS imaging systems scans the target pixel by pixel and then acquires a spatial image by track scanning with a scan mirror forward motion [148]. The latter one contains area CCD arrays. A pushbroom sensor scans the target line by line, one direction of which is utilized for spatial imaging, and the other for spectral imaging. The incoherence of the system mechanical motion and the failure of CCD arrays lead to the non-uniform response of neighboring detectors, mainly generating stripe noise. The periodic or noneriodic stripes generally distributed along the scanning direction have a certain width and length. The values of stripes are brighter or darker than their surrounding pixels. The inherent property of stripes, i.e., g(S) should be considered in the HS destriping model.

Chen *et al.* [57] were the first to develop a LR tensor decomposition for an MS image destriping task. The high correlation of the stripe component along the spatial domain is depicted by a LR Tucker decomposition. The final minimization model




Fig. 13. The inpainting results by different methods under 80% missing ratio. (a) Original Houston2013 image, (b) Missing, (c) HaLRTC, (d) LRTC, (e) TVWTR.




Fig. 14. Inpainting results by different methods for the text removal case. (a) Original Houston2013 image, (b) Missing, (c) HaLRTC, (d) LRTC, (e) TVWTR.

 TABLE VII

 A quantitative evaluation of different methods for inpainting.

	Missing data (80%)			%) Text removal		
Index	HaLRTC	LRTC	TVWTR	HaLRTC	LRTC	TVWTR
MPSNR	36.54	38.49	49.05	50.29	53.39	57.31
MSSIM	0.9391	0.9555	0.9947	0.9965	0.9975	0.9991
ERGAS	4.5703	3.7704	1.0211	1.0108	1.1345	0.4012
MSAD	5.3845	4.6162	1.3792	1.2424	1.1134	0.5497
TIME(s)	9.34	23.74	347.46	8.38	24.90	345.66

for solving the destriping problem is expressed as follows:

$$\min_{\mathcal{X}, \mathcal{S}, \mathcal{A}, \mathbf{B}_{i}} \frac{1}{2} \| \mathcal{Y} - \mathcal{X} - \mathcal{S} \|_{F}^{2} + \eta_{1} \| D_{h} \mathcal{X} \|_{1} + \eta_{2} \| D_{z} \mathcal{X} \|_{1} + \lambda \| \mathcal{S} \|_{2,1}$$

$$(38)$$

s.t.
$$S = \mathcal{A} \times_1 \mathbf{B}_1 \times_2 \mathbf{B}_2 \times_3 \mathbf{B}_3, \mathbf{B}_i^T \mathbf{B}_i = \mathbf{I}(i = 1, 2, 3)$$

where $\|S\|_{2,1} = \sum_{k=1}^z \sum_{j=1}^v \sqrt{\sum_{i_1}^h S_{i,j,k}^2}$.

Cao *et al.* [58] implemented the destriping task by the matrix nuclear norm of stripes and non-local similarity of image patches in the spatio-spectral volumes. WLRTR and OLRT [36], [48] are also effective for a HS destriping task. Chang *et al.* [48] simultaneously considered the LR properties of the stripe cubics and non-local patches. The OLRT algorithm is reformulated for modeling both the recovered and stripe components as follows

$$\min_{\mathcal{X}, \mathcal{L}_{i}^{j}, \mathcal{S}} \frac{1}{2} \| \mathcal{T} - \mathcal{X} - \mathcal{S} \|_{F}^{2} + \rho \operatorname{rank}_{1}(\mathcal{S})
+ \omega_{j} \sum_{j} \sum_{i} (\frac{1}{\delta_{i}^{2}} \| \mathcal{R}_{i}^{j} \mathcal{X} - \mathcal{L}_{i}^{j} \|_{F}^{2} + \operatorname{rank}_{j}(\mathcal{L}_{i}^{j}))$$
(39)

In [59], an HS destriping model is transformed to a ten-

sor framework, in which the tensor-based non-convex sparse model used both l_0 and l_1 sparse priors to estimate stripes from noisy images.

We take an example with nonperiodic stripes of intensity 50 and stripe ratio 0.2, which is presented in Fig. 15 (b). Fig. 15 (c) and (d) display the destriping results of WLRTR and LRTD. The stripes are estimated and removed correctly by WLRTR and LRTD since both models consider non-local similarity and spectral correlation. Considering the third type of prior knowledge– spatial and spectral smoothness, LRTD moderately preserves more details like clear edges than WL-RTR. The quantitative comparison is in accordance with the above-mentioned visual results. Tab. VIII performs destriping results with four quantitative indices. LRTD achieves higher evaluation values than WLRTR.

TABLE VIII A QUANTITATIVE COMPARISON OF DIFFERENT SELECTED ALGORITHMS FOR DESTRIPING.

	MPSNR	MSSIM	ERGAS	MSAD
WLRTR	39.77	0.9844	7.7883	5.1765
LRTD	47.87	0.9912	3.8388	1.1276

E. Future challenges

Various tensor optimization models have been developed to solve the HS restoration problem and show impressive performances. Nevertheless, these models still can be further improved for future work:

As the prior information is efficient to find the optimal solution, novel tensor-based approaches should utilize as many types of priors as possible. Therein, how best to design a unified framework to simultaneously non-local similarity, spatial and spectral smoothness, and subspace representation is a crucial challenge.

The addition of different regularizations leads to the manual adjustment of corresponding parameters. For example, a noiseadjusted parameter pre-definition strategy needs to be studied to enhance the robustness of tensor optimization models.

It is worth noting that we are usually blind to the location of the stripes or clouds. The locations of the stripes or mixed noise between the neighbor bands are often different and need to be estimated. How best to predict the degradation positions and design blind estimation algorithms deserves further study in following research.

Due to some HS images containing hundreds of spectral bands, the high dimensions of an HS tensor cause a timeconsuming problem. The model complexity of tensorial models should be reduced with the guarantee of efficiency and accuracy of HS restoration.

IV. HS CS

Traditional HS imaging techniques are based on the Nyquist sampling theory for data acquisition. A signal must be sampled at a rate greater than twice its maximum frequency component to ensure unambiguous data [149], [150]. This signal processing needs a huge computing space and storage space. Meanwhile, the ever-increasing spectral resolution of HS images also leads to the high expense and low efficiency of transmission from airborne or space-borne platforms to ground stations. The goal of CS is to compressively sample and reconstruct signals based on sparse representation to reduce the cost of signal storage and transmission. In Fig. 17, based on the image-forming principle of a single pixel camera which uses the digital micromirror device (DMD) to accomplish the CS sampling, an HS sensor can span the necessary wavelength range and record the intensity of the light reflected by the modulator in each wavelength [151]. Since the CS rate can be far lower than the Nyquist rate, the limitation of high cost caused by the sheer volume of HS data will be alleviated. A contradiction usually exists between the massive HS data and the limited bandwidth of satellite transmission channel. HS images can be compressed first to reduce the pressure on channel transmission. Therefore, the HS CS technique is conducive to onboard burst transmission and real-time processing in RS [152].

CS of HS images aims to preciously reconstruct an HS data $\mathcal{X} \in \mathbb{R}^{h \times v \times z}$ from a few compressive measurements $\mathbf{y} \in \mathbb{R}^m$ by effective HS CS algorithms. The compressive measurements \mathbf{y} can be formulated by:

$$\mathbf{y} = \Psi(\mathcal{X}) \tag{40}$$

where Ψ is a measurement operator instantiated as $\Psi = \mathbf{D} \cdot \mathbf{H} \cdot \mathbf{P}$, where \mathbf{D} is a random downsampling operator, \mathbf{H} is a random permutation matrix, \mathbf{P} is a WalshHadamard transform and the mapping of Ψ is $\mathbb{R}^{h \times v \times z} \to \mathbb{R}^m$ (the sampling ratio m = hvz). The strict reconstruction of \mathcal{X} from \mathbf{y} will be guaranteed by the CS theory when Ψ satisfies the restricted isometry property (RIP). This compressive operator has been successfully adopted for various HS CS tasks [153]–[156]. However, operator Ψ can be replaced with real demands. Apparently, it is an ill-posed inverse problem to directly recover \mathcal{X} from Eq. (40). The extra prior information needs to be investigated to optimize the HS CS problem. The HS CS task can be generalized the following optimization problem:

$$\min_{\mathcal{X}} \|\mathbf{y} - \Psi(\mathcal{X})\|_F^2 + \lambda F(\mathcal{X}), \tag{41}$$

where $F(\mathcal{X})$ denotes the additional regularization term to use different types of HS prior information such as spectral correlation, spatial and spectral smoothness, and non-local similarity.

A. Tensor decomposition-based HS CS reconstruction methods

Tucker decomposition-based methods have aroused wide attention for HS CS. Tucker decomposition was first introduced into the compression of HS images to constrain the discrete wavelet transform coefficients of spectral bands [157]. Most of the following works try to study the Tucker decompositionbased variants for HS CS [60], [62], [65], [153], [158], [159].

(1) Tucker decomposition with TV

In one earlier work [153], a 2-D TV norm has been penalized in an LR matrix framework, which robustly recovers a large-size HS image when the sampling ratio is only 3%. A




Fig. 15. The destriping results by different methods. (a) Original Houston 2018 image, (b) nonperiodic stripes, (c) WLRTR, (d) LRTD.

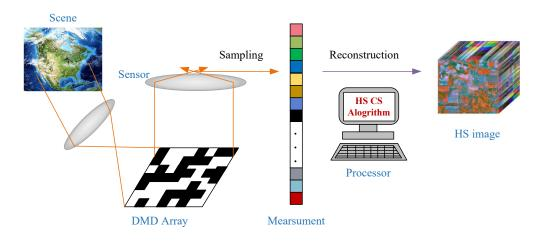


Fig. 16. A schematic diagram of HS CS.

spectral LR model is rarely enough to depict the inherent property of HS images. Joint tensor Tucker decomposition with a weighted 3-D TV (JTenRe3-DTV) [60] injected a weighted 3-D TV into the LR Tucker decomposition framework to model the global spectral correlation and local spatial–spectral smoothness of an HS image. Considering the disturbance \mathcal{E} , the JTenRe3-DTV optimization problem for HS CS can be expressed as

$$\min_{\substack{\mathcal{X}, \mathcal{E}, \mathcal{C}, \mathbf{U}_i }} \frac{1}{2} \|\mathcal{E}\|_F^2 + \lambda \|\mathcal{X}\|_{3\mathrm{DwTV}}
\text{s.t. } \mathbf{y} = \Psi(\mathcal{X}), \mathcal{X} = \mathcal{A} \times_1 \mathbf{B}_1 \times_2 \mathbf{B}_2 \times_3 \mathbf{B}_3 + \mathcal{E}$$
(42)

In [160], the LR tensor constraint of Eq.(42) was replaced by the TNN.

(2) Tucker decomposition with non-local similarity

The Tucker decomposition methods with non-local similarity either cluster similar patches into a 4-D group or unfold 2-D patches into a 3-D group. Du *et al.* [61] represented each local patch of HS images as a 3-D tensor and grouped similar tensor patches to form a 4-D tensor per cluster. Each tensor group can be approximately decomposed by a sparse coefficient tensor and a few matrix dictionaries. Xue *et al.* [62] unfolded a series of 3-D cubes into 2-D matrices along the spectral modes and stacked these matrices as a new 3-D tensor. The spatial sparsity, the non-local similarity, and the spectral correlation were simultaneously employed to obtain the proposed model

$$\min_{\mathbf{x},\mathcal{A}_{p},\mathbf{B}_{1p},\mathbf{B}_{2p},\mathbf{B}_{3p}} \sum_{p=1}^{P} \frac{\lambda_{1}}{2} \|\mathcal{X}_{p} - \mathcal{A}_{p} \times_{1} \mathbf{B}_{1p} \times_{2} \mathbf{B}_{2p} \times_{3} \mathbf{B}_{3p}\|_{F}^{2}
+ \lambda_{2} \|\mathcal{A}_{p}\|_{1} + \lambda_{3}L(\mathcal{X}_{p})$$
s.t. $\mathbf{y} = \Phi \mathbf{x}, \mathcal{X}_{p} = \mathcal{A}_{p} \times_{1} \mathbf{B}_{1p} \times_{2} \mathbf{B}_{2p} \times_{3} \mathbf{B}_{3p},
\mathbf{B}_{ip}^{T} \mathbf{B}_{ip} = \mathbf{I}(i = 1, 2, 3)$
(43)

where p = 1, ...P, and P denotes the group number, $\mathbf{x} \in \mathbb{R}^{hvz}$ denotes the vector form of X, $L(\mathbf{X})$ is the TTN of \mathcal{X} ,

(3) TR-based methods

Unlike the Tucker decomposition methods [61], [62] which directly captured the LR priror in the original image space at the cost of high computation, a novel subspace-based nonlocal TR decomposition (SNLTR) approach projected an HS image into a low-dimensional subspace [63]. The non-local similarity of the subspace coefficient tensor is constrained by a TR decomposition model. The SNLTR model is presented as

$$\min_{\mathbf{E}, \mathbf{Z}, \mathcal{L}_i, \mathcal{G}_i} \frac{1}{2} \| \mathbf{y} - \Psi(\mathbf{E}\mathbf{Z}) \|_F^2 + \lambda \sum_i \left(\frac{1}{2} \| \Re_i \mathbf{Z} - \mathcal{L}_i \|_F^2 \right)$$
s.t. $\mathbf{E}^T \mathbf{E} = \mathbf{I}, \quad \mathcal{L}_i = \Phi\left([\mathcal{G}_i] \right)$

$$(44)$$

B. HS Kronecker CS methods

Unlike the current 1-D or 2-D sampling strategy, Kronecker CS (KCS) comprises Kronecker-structured sensing matrices and sparsifying bases for each HS dimension [159], [161]. Based on multidimensional multiplexing, Yang *et al.* [64] used a tensor measurement and a nonlinear sparse tensor coding to develop a self-learning tensor nonlinear CS (SLTNCS) algorithm. The sampling process and sparse representation can be represented as the model based on Tucker decomposition. Generally, an HS image $\mathcal{X} \in \mathbb{R}^{n_1 \times n_2 \times n_3}$ can be expressed as the following Tucker model:

$$\mathcal{X} = \mathcal{S} \times_1 \Phi_1 \times_2 \Phi_2 \times_3 \Phi_3 \tag{45}$$

where $S \in \mathbb{R}^{m_1 \times m_2 \times m_3}$ stands for an approximate blocksparse tensor in terms of a set of three basis matrices $\Phi_j \in \mathbb{R}^{k_j \times k_j}$, with $m_j \ll k_j, j = 1, 2, 3$.

In the context of KCS, three measurement or sensing matrices denoted by Ψ_j , j = 1, 2, 3 of size $n_j \times k_j$ with $n_j \ll k_j$ are used to reduce the dimensionality of the measurement tensor. The compressive sampling model is given as

$$\mathcal{Y} = \mathcal{X} \times_1 \Psi_1 \times_2 \Psi_2 \times_3 \Psi_3 = \mathcal{S} \times_1 \mathbf{Q}_1 \times_2 \mathbf{Q}_2 \times_3 \mathbf{Q}_3$$
 (46)

where $Q_j = \Phi_j \Psi_j, j = 1, 2, 3.$

Zhao et al. [64] designed a 3-D HS KCS mechanism to achieve independent samplings in three dimensions. The suitable sparsifying bases were selected and the corresponding optimized measurement matrices were generated, which adjusted the distribution of sampling ratio for each dimension of HS images. Yang et al. [65] constrained the nonzero number of the Tucker core tensor to explore the spatialspectral correlation. To address the issue of the computational burden on the data reconstruction of early HS KCS techniques, researchers have proposed several tensor-based methods such as the tensor-form greedy algorithm, N-way block orthogonal matching pursuit (NBOMP) [66], beamformed mode-based sparse estimator (BOSE) [67] and Tensor-Based Bayesian Reconstruction (TBR) [68]. The TBR model exploited the multi-dimensional block-sparsity of tensors, which was more consistent with the sparse model in HS KCS than the conventional CS methods. A Bayesian reconstruction algorithm was developed to achieve the decoupling of hyperparameters by a low-complexity technique.

C. Experimental results and analysis

An HS data experiment is employed to validate the effectiveness of tensor-based models on HS CS with four different sample ratios i.e. 1%, 5%, 10%, 20%. The Reno data set selected for HS CS experiments is size of $150 \times 150 \times 100$.

The randomly permuted Hadamard transform is adopted as the compressive operator. Tab. IX compares the reconstruction results by SLNTCS and JTenRe3DTV. They have quality decays with sample ratios decreasing, but SLNTCS obtains poorer results than JTenRe3DTV in lower sampling ratios.

In the light of visual comparison, one representative band in the sampling ratio 10% is presented in Fig. 17. The basic texture information can be found in the results of two HS CS algorithms. As shown in the enlarged area, SLNTCS causes some artifacts, but JTenRe3DTV produces a more acceptable result with the smoothing white area than SLNTCS.

TABLE IX A QUANTITATIVE COMPARISON OF DIFFERENT SELECTED ALGORITHMS FOR HS CS.

Method	Index	1%	5%	10%	20%
SLNTCS	MPSNR	18.70	24.44	27.72	32.14
	MSSIM	0.3273	0.6593	0.8047	0.9159
	ERGAS	23.3411	12.1203	8.3119	5.0263
	MSAD	22.0.35	11.2031	7.6354	4.6003
JTenRe3DTV	MPSNR	27.91	34.54	36.28	37.41
	MSSIM	0.8116	0.9443	0.9638	0.9709
	ERGAS	8.2422	4.0139	3.2990	2.9124
	MSAD	7.5545	3.5703	2.9233	2.5723




Fig. 17. Inpainting results by different methods under 10% sampling ratio. (a) Original Reno image, (b) SLNTCS, (c) JTenRe3DTV.

D. Future challenges

The low acquisition rate of CS inspires a novel development potentiality for HS RS. Many tensor-based methods have been proposed to achieve remarkable HS CS reconstruction results at a lower sampling ratio. However, here we briefly point out some potential challenges.

Some novel tensor decomposition approaches need to be explored. In the past research works, Tucker decomposition has been successfully applied for HS CS. But with the development of the tensorial mathematical theory, many tensor decomposition models have been proposed and introduced in other HS applications. Therefore, how best to find more appropriate tensor decomposition for HS CS is a vital challenge.

Noise degradation usually has a negative influence in HS CS sampling and reconstruction, which is hardly ignored in the real HS CS real imaging process. As a result, considering the noise interference and enhancing the robustness of noise in the CS process remain challenging.

V. HS AD

HS AD aims to discover and separate the potential manmade objects from observed image scenes, which is typically constructive for defense and surveillance developments in RS fields, such as mine exploration and military reconnaissance. For instance, aircrafts in the suburb scene and vehicles in the bridge scene are usually referred to as anomalies or outliers. In Fig. 18, AD can be regarded as an unsupervised twoclass classification problem where anomalies occupy small areas compared with their surrounding background. The key to coping with this problem is to exploit the discrepancy between anomalies and their background. Anomalies commonly occur with low probabilities and their spectral signatures are quite different from neighbors.

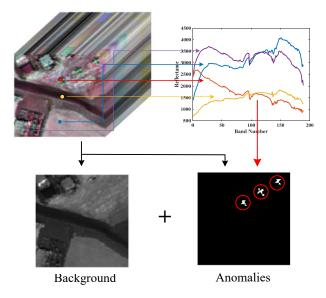


Fig. 18. A schematic diagram of HS image anomaly detection.

HS images containing two spatial dimensions and one spectral dimension are intrinsically considered as a three-order tensor. Tensor-based approaches have been gradually attaching attention for HS AD in recent years. Tucker decomposition is the first and essential type of tensor-decomposition methods used for HS AD. Therefore, in the following sections, we mainly focus on the Tucker decomposition-based methods and a few other types of tensor-based methods.

A. Tensor decomposition-based HS AD methods

(1) Tucker decomposition-based methods

An observed HS image \mathcal{T} can be decomposed into two parts by Tucker decomposition, i.e.,

$$\mathcal{T} = \mathcal{X} + \mathcal{S} \tag{47}$$

where \mathcal{X} is LR background tensor and \mathcal{S} is the sparse tensor consisting of anomalies. The Tucker decomposition for AD is formulated as the following optimization

$$\begin{cases} \mathcal{X} = \mathcal{A} \times_1 \mathbf{B}_1 \times_2 \mathbf{B}_2 \times_3 \mathbf{B}_3 \\ \mathcal{S} = \mathcal{T} - \mathcal{X} \end{cases}$$
(48)

Many Tucker decomposition-based variants have been studied to improve the AD accuracy. Li et al. [69] proposed a LR tensor decomposition based AD (LTDD) model, which employed Tucker decomposition to obtain the core tensor of the LR part. The final spectral signatures of anomalies is extracted by an unmixing approach. After the Tucker decomposition processing, Zhang et al. [70] utilized a reconstructionerror-based method to eliminate the background pixels and remain the anomaly information. Zhu et al. [71] advocated a weighting strategy based on tensor decomposition and cluster weighting (TDCW). In TDCW, Tucker decomposition was adopted to obtain the anomaly part. K-means clustering and segmenting, were assigned as post-processing steps to achieve a performance boost. Song et al. [72] proposed a tensor-based endmember extraction and LR decomposition (TEELRD) algorithm, where Tucker decomposition and kmeans are employed to construct a high-quality dictionary.

Based on Tucker decomposition, Qin et al. [73] proposed a LR and sparse tensor decomposition (LRASTD). The LRASTD can be formulated as

$$\min_{\mathcal{A},\mathcal{S}} ||\mathcal{A}||_* + \beta ||\mathcal{A}||_1 + \lambda ||\mathcal{S}||_{2,2,1}$$
s.t. $\mathcal{X} = \mathcal{A} \times_1 \mathbf{B}_1 \times_2 \mathbf{B}_2 \times_3 \mathbf{B}_3 + \mathcal{S}$
where $||\mathcal{S}||_{-\infty} = \sum_{i=1}^{z} ||\mathcal{S}(i+i)||_{-\infty}$
(49)

where $||S||_{2,2,1} = \sum_{k=1}^{n} ||S(:,:,k)||_F$.

(2) Other Tensor-based methods

Chen et al. [74] presented a TPCA-based pre-processing method to separate a principal component part and a residual part. Li et al. [75] proposed a prior-based tensor approximation (PTA) approach, where the background was constrained by a truncated nuclear norm (TRNN) regularization and a spatial TV. The proposed PTA can be expressed as

$$\arg\min_{\mathcal{X},\mathcal{S}} \frac{1}{2} \left(\left\| \mathbf{D}_{H} \mathbf{X}_{(1)} \right\|_{F}^{2} + \left\| \mathbf{D}_{v} \mathbf{X}_{(2)} \right\|_{F}^{2} \right) + \alpha \left\| \mathbf{X}_{3} \right\|_{r} + \beta \left\| \mathbf{S}_{3} \right\|_{2,1}$$
s.t.
$$\begin{cases} \mathcal{Y} = \mathcal{X} + \mathcal{S} \\ \mathcal{X}_{1} = \text{unfold}_{1}(\mathcal{X}) \\ \mathcal{X}_{2} = \text{unfold}_{2}(\mathcal{X}) \\ \mathcal{X}_{3} = \text{unfold}_{3}(\mathcal{X}) \\ \mathcal{S}_{3} = \text{unfold}_{3}(\mathcal{S}) \end{cases}$$
(50)

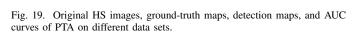
where
$$\mathbf{D}_{H} \in \mathbb{R}^{(h-1) \times h}$$
 and $\mathbf{D}_{v} \in \mathbb{R}^{(v-1) \times v}$ are defined as
 $\mathbf{D}_{H} = \begin{bmatrix} 1 & -1 & & \\ & 1 & -1 & & \\ & \ddots & \ddots & \\ & & & 1 & -1 \end{bmatrix}$
and $\mathbf{D}_{v} = \begin{bmatrix} 1 & -1 & & \\ & 1 & -1 & & \\ & & \ddots & \ddots & \\ & & & & 1 & -1 \end{bmatrix}$

Wang et al. [76] proposed a novel tensor LR and sparse

representation method with a PCA pre-processing step, namely PCA-TLRSR, which was the first time to expand the concept of Tensor LR representation in HS AD and exploited the 3-D inherent structure of HS images. Assisted by the multisubspace learning of the tensor domain and the sparsity constraint along the joint spectral-spatial dimensions, the LR background and anomalies are separated in a more accurate manner.

B. Experimental results and analysis

Herein, we take an example of PTA on three HS data sets for AD. The San Diego data set [162] was captured by the Airborne Visible/Infrared Imaging Spectrometer (AVIRIS) sensor over the San Diego airport, CA, USA. Three flights are obviously observed in the selected region with the size $100 \times 100 \times 189$. The Airport-1 and Airport-2 [163] were also acquired by AVIRIS sensor. As shown in the second column of Fig. 19, flights are regarded as anomalies in different airport scenes.



As the detection maps of Fig. 19 display, most of flights are clearly detected by PTA. Except for the visual observation of resulted anomaly maps, the receiver operating characteristic (ROC) curve [164] and the area under the ROC curve (AUC) [165] are employed to quantitatively assess the detection accuracy of the tensor-based method. The ROC curve plots the varying relationship of the probability of detection (PD) and false alarm rate (FAR) for extensive possible thresholds. The area under this curve is calculated as AUC, whose ideal result is 1. PTA is capable to achieve a high detection rate and low FAR. The AUC values derived from PTA is higher than 0.9.

C. Future challenges

Tucker decomposition-based models have been well developed by researchers, yet other types of tensor decompositions are rarely investigated in the HS AD community. In other words, how best to introduce other novel tensor decomposition frameworks into AD is a key challenge.

Although most anomalies are successfully detected, some background pixels like roads and roofs usually remain. The more complex background and the fewer targets make the difficulty of AD increase. To solve this problem, researchers need to explore multiple features and suitable regularizations.

The background and anomalies are often modeled as the LR part and the sparse part of HS images. The 3-D inherent structure of HS images is exploited by tensor decomposition-based methods. The spatial sparsity and the 3-D inherent structure of anomalies should be considered by a consolidated optimization strategy.

VI. HS-MS FUSION

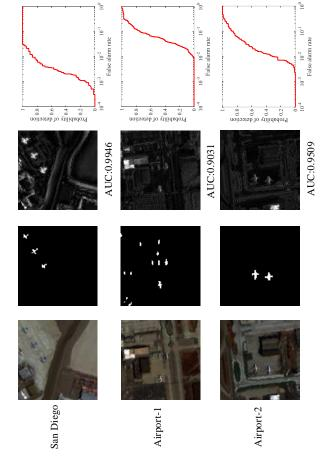
HS images provide abundant and varied spectral information, yet hardly contain high-spatial resolution owing to the limitations of sun irradiance [166], and imaging systems [167]. On the contrary, MS images are captured with low-spectral resolution and high-spatial resolution. HS and MS fusion aims to improve the spatial resolution of HS images with the assistance of MS images and generate final HS images with high-spatial resolution and original spectral resolution. The high-quality fused HS images benefit for the in-depth recognition and insight of materials, which contributes to many RS real applications, such as object classification and change detection of wetlands and farms [168]–[174].

Fig. 20 depicts an HS and MS fusion process to generate an HR-HS image. Suppose that a desired high-spatial-spectral resolution HS (HR-HS) image, a low-resolution HS (LR-HS) image, and a high-resolution MS (HR-MS) image are denoted by $\mathcal{X} \in \mathbb{R}^{H \times V \times B}$, $\mathcal{Y} \in \mathbb{R}^{h \times v \times B}$ and $\mathcal{Z} \in \mathbb{R}^{H \times V \times b}$ ($H \gg h$, $V \gg v$, $B \gg b$), respectively. A LR-HS image is seen as a spatially downsampled and blurring version of \mathcal{X} , and a HR-MS image is the spectrally downsampled version of \mathcal{X} . The two degradation models are expressed as follow

$$\mathbf{Y}_{(3)} = \mathbf{X}_{(3)}\mathbf{R} + \mathbf{N}_h \tag{51}$$

$$\mathbf{Z}_{(3)} = \mathbf{G}\mathbf{X}_{(3)} + \mathbf{N}_m \tag{52}$$

where $\mathbf{R} = \mathbf{B}\mathbf{K}$, \mathbf{B} denotes a convolution blurring operation. \mathbf{K} is a spatial downsampling matrix, and \mathbf{G} represents a spectral-response function if a MS image sensor, which can



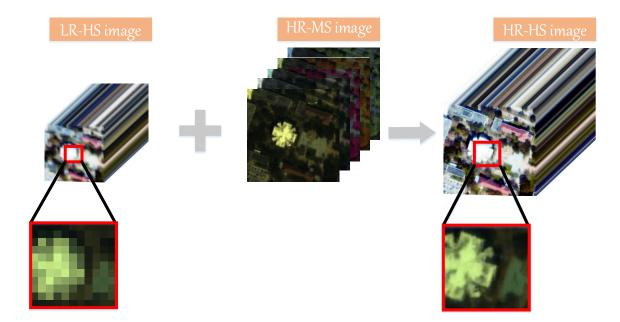


Fig. 20. Illustration of HS and MS fusion.

be regarded as a spectral downsampling matrix. N_h and N_m stand for noise.

According to references [175]-[177], **R** and **G** are assumed to be given in advance of solving the HS SR problem

$$\min_{\mathcal{X}} ||\mathbf{Y}_{(3)} - \mathbf{X}_{(3)}\mathbf{R}||_F^2 + ||\mathbf{Z}_{(3)} - \mathbf{G}\mathbf{X}_{(3)}||_F^2 + \tau f(\mathcal{X})$$
(53)

where the first and second F-norm are data-fidelity terms with respect with models (51) and (52), $f(\mathcal{X})$ represents the prior regularization pertinent to the desired property on the HR-HS \mathcal{X} . In the next section, we review currently advanced HS SR methods from two categories: tensor decomposition and priorbased tensor decomposition models.

A. Tensor Factorizations for SR

1) CP Decomposition Model: Initially, Kanatsoulis *et al.* [77] employed a coupled CP decomposition framework for HS SR. The CP decomposition of an HR-HS tensor \mathcal{X} can be expressed as

$$\mathcal{X} = \sum_{r=1}^{R} \mathbf{a}_r \circ \mathbf{b}_r \circ \mathbf{c}_r$$

= $[[\mathbf{A}, \mathbf{B}, \mathbf{C}]]$ (54)

where the latent LR factors are $\mathbf{A} = [\mathbf{a}_1, ..., \mathbf{a}_r], \mathbf{B} = [\mathbf{b}_1, ..., \mathbf{b}_r]$, and $\mathbf{C} = [\mathbf{c}_1, ..., \mathbf{c}_r]$. In [77], the coupled CP decomposition gave the following assumption

$$\mathcal{Y} = \llbracket \mathbf{P}_1 \mathbf{A}, \mathbf{P}_2 \mathbf{B}, \mathbf{C} \rrbracket; \mathcal{Z} = \llbracket \mathbf{A}, \mathbf{B}, \mathbf{P}_3 \mathbf{C} \rrbracket$$
(55)

where $\mathbf{P}_1 \in \mathbb{R}^{h \times H}$, $\mathbf{P}_2 \in \mathbb{R}^{v \times V}$, and $\mathbf{P}_3 \in \mathbb{R}^{b \times B}$ are three linear degradation matrices. The identifiability of HS SR based on the algebraic properties of CP decomposition is guaranteed under relaxed conditions. However, LR properties of different dimensions are treated equally, which is rarely suitable for real HS SR. Subsequently, Kanatsoulis *et al.* [79] a SR cube algorithm (SCUBA) that combined the advantages of CP decomposition and matrix factorization. Xu *et al.* [78] improved CP decomposition-based method by adding a non-local tensor extraction module.

2) Tucker Decomposition Model: Li et al. [80] extended a coupled sparse tensor factorization (CSTF) approach, in which the fusion problem was transformed into the estimation of dictionaries along three modes and corresponding sparse core tensor. When a tensor \mathcal{X} is decomposed by Tucker decomposition

$$\mathcal{X} = \mathcal{W} \times_1 \mathcal{A} \times_2 \mathcal{B} \times_3 \mathcal{C}$$
(56)

The LR-HS and HR-HS degradation models are rewritten as

$$\mathcal{Y} = \mathcal{W} \times_1 (\mathbf{P}_1 \mathbf{A}) \times_2 (\mathbf{P}_2 \mathbf{B}) \times_3 \mathbf{C}$$

= $\mathcal{W} \times_1 \mathbf{A}^* \times_2 \mathbf{B}^* \times_3 \mathbf{C}$ (57)

$$\mathcal{Z} = \mathcal{W} \times_1 \mathbf{A} \times_2 \mathbf{B} \times_3 (\mathbf{P}_3 \mathbf{C}) = \mathcal{W} \times_1 \mathbf{A} \times_2 \mathbf{B} \times_3 \mathbf{C}^*$$
(58)

where $\mathbf{A}^* = \mathbf{P}_1 \mathbf{A}$, $\mathbf{B}^* = \mathbf{P}_2 \mathbf{B}$, and $\mathbf{C}^* = \mathbf{P}_3 \mathbf{C}$ are the downsampled dictionaries along three modes. Taking the sparsity of core tensor \mathcal{W} , Li *et al.* formulated the fusion problem as follows

$$\min_{\mathbf{A},\mathbf{B},\mathbf{C},\mathcal{W}} ||\mathcal{Y} - \mathcal{W} \times_1 \mathbf{A}^* \times_2 \mathbf{B}^* \times_3 \mathbf{C}||_F^2 + ||\mathcal{Z} - \mathcal{W} \times_1 \mathbf{A} \times_2 \mathbf{B} \times_3 \mathbf{C}^*||_F^2 + \lambda ||\mathcal{W}||_1$$
(59)

The l_1 norm in Eq. (59) was replaced by a l_2 norm in [83]. Prévost *et al.* [84] assumed HR-HS images assessed approximately low multilinear rank and developed an SR algorithm based on coupled Tucker tensor approximation (SCOTT) with HOSVD. In the Tucker decompositon framework and the BT of decompositon framework (named CT-STAR and CB-STAR) [81], an additive variability term was admitted for the study of the general identifiability with theoretical guarantees. Zare et al. [82] offered a coupled non-negative Tucker decomposition (CNTD) method to constrain the nonnegativity of two Tucker spectral factors.

Non-local Tucker decomposition: Wan *et al.* [85] grouped 4-D tensor patches using the spectral correlation and similarity under Tucker decomposition. Dian *et al.* [86] offered a non-local sparse tensor factorization (NLSTF) method, which induced core tensors and corresponding dictionaries from HR-MS images, and spectral dictionaries from LR-HS images. A modified NLSF_SMBF version was developed for the semiblind fusion of HS and MS [87]. However, the dictionary and the core tensor for each cluster are estimated separately by NLSTF and NLSF_SMBF.

Tucker decomposition + TV: Xu *et al.* [88] presented a Tucker decomposition model with a unidirectional TV. Wang *et al.* [89] advocated a non-local LR tensor decomposition and SU based approach to leverage spectral correlations, non-local similarity, and spatial-spectral smoothness.

Tucker decomposition + Manifold: Zhang *et al.* [90] suggested a spatial–spectral-graph-regularized LR tensor decomposition (SSGLRTD). In SSGLRTD, the spatial and spectral manifolds between HR-MS and LR-HS images are assumed to be similar to those embedded in HR-HS images. Bu *et al.* [91] presented a graph Laplacian-guided coupled tensor decomposition (gLGCTD) model that incorporated global spectral correlation and complementary submanifold structures into a unified framework.

3) BT Decomposition Model: Zhang et al. [92] discovered the identifiability guarantees in [77], [80] at the cost of the lack of physical meaning for the latent factors under CP and Tucker decomposition. Therefore, they employed an alternative coupled nonnegative BT tensor decomposition (NN-CBCTD) approach for HS SR. The NN-CBTD model with rank-(L_r , L_r , 1) for HS SR is given as

$$\min_{\mathbf{A},\mathbf{B},\mathbf{C}} \| \mathcal{Y} - \sum_{r=1}^{R} (\mathbf{P}_{1}\mathbf{A}_{r} (\mathbf{P}_{2}\mathbf{B}_{r})^{\top}) \circ \mathbf{c}_{r} \|_{F}^{2}
+ \| \mathcal{Z} - \sum_{r=1}^{R} (\mathbf{A}_{r}\mathbf{B}_{r}^{\top}) \circ \mathbf{P}_{3}\mathbf{c}_{r} \|_{F}^{2}
s. t. \mathbf{A} \ge \mathbf{0}, \mathbf{B} \ge \mathbf{0}, \mathbf{C} \ge \mathbf{0}$$
(60)

Compared with a conference version [92], the journal version [93] additionally gave more recoverability analysis and more flexible decomposition framework by using a advocated LL1 model and a block coordinate descent algorithm. Jiang *et al.* [94] introduced a graph manifold named Graph Laplacian into the CBTD framework.

4) *TT Decomposition Model:* Dian *et al.* [95] proposed a low tensor-train rank (LTTR)-based HS SR method. A LTTR prior was designed for learning correlations among the spatial, spectral, and non-local modes of 4-D FBP patches. The HS SR optimization can be obtained as

$$\min_{\mathbf{X}_{(3)}} \|\mathbf{Y}_{(3)} - \mathbf{X}_{(3)}\mathbf{R}\|_{F}^{2} + \|\mathbf{Z}_{(3)} - \mathbf{G}\mathbf{X}_{(3)}\|_{F}^{2} + \tau \sum_{k=1}^{K} \|\mathcal{X}_{k}\|_{\mathrm{TT}}$$
(61)

v

where K denotes the number of clusters, the TT rank of tensor \mathcal{Z}_k is defined

$$\|\mathcal{Z}_k\|_{\mathrm{TT}} = \sum_{t=1}^{3} \alpha_t \operatorname{LS}(\mathbf{Z}_{k\langle t \rangle})$$
(62)

and $LS(\mathbf{A}) = \sum_{i} \log(\sigma_i(\mathbf{A}) + \varepsilon)$ with a small positive value ε .

Li *et al.* [96] presented nonlocal LR tensor approximation and sparse representation (NLRSR) that formed the non-local similarity and sparial-spectral correlation by the TT rank constraint of 4-D non-local patches.

5) *TR Decomposition Model*: The TR decomposition of an HR-HS tensor $\mathcal{X} \in \mathbb{R}^{H \times V \times B}$ is represented as

$$\mathcal{X} = \Phi[\mathcal{G}^{(1)}, \mathcal{G}^{(2)}, \mathcal{G}^{(3)}] \tag{63}$$

where three TR factors are denoted by $\mathcal{G}^{(1)} \in \mathbb{R}^{r_1 \times H \times r_2}$, $\mathcal{G}_{(2)} \in \mathbb{R}^{r_2 \times V \times r_3}$, and $\mathcal{G}^{(3)} \in \mathbb{R}^{r_3 \times B \times r_1}$ with TR ranks $r = [r_1, r_2, r_3]$. Based on the TR theory, an LR-HS image is rewritten as

$$\mathcal{Y} = \Phi[\mathcal{G}^{(1)} \times {}_2\mathbf{P}_1, \mathcal{G}^{(2)} \times {}_2\mathbf{P}_2, \mathcal{G}^{(3)}]$$
(64)

and an HR-MS image can be expressed as

$$\mathcal{Z} = \mathbf{\Phi}[\mathcal{G}^{(1)}, \mathcal{G}^{(2)}, \mathcal{G}^{(3)} \times_2 \mathbf{P}_3]$$
(65)

He *et al.* [97] presented a coupled TR factorization (CTRF) model and a modified CTRF version (NCTRF) with the nuclear norm regularization of third/spectral TR factor. The NCTRF model is formulated as

$$\min_{\mathcal{G}^{(1)}, \mathcal{G}^{(2)}, \mathcal{G}^{(3)}} \| \mathcal{Y} - \mathbf{\Phi}[\mathcal{G}^{(1)} \times_{2} \mathbf{P}_{1}, \mathcal{G}^{(2)} \times_{2} \mathbf{P}_{2}, \mathcal{G}^{(3)}] \|_{F}^{2}
+ \| \mathcal{Z} - \mathbf{\Phi}[\mathcal{G}^{(1)}, \mathcal{G}^{(2)}, \mathcal{G}^{(3)} \times_{2} \mathbf{P}_{3}] \|_{F}^{2} + \lambda \| \mathbf{G}_{(2)}^{(3)} \|_{*}$$
(66)

Eq. (66) becomes the CTRF model when removing the last term. In [97], the benefit of TR decomposition for SR is elaborated via the theoretical and experimental proof related to a low-dimensional TR subspace. The relationship between the TR spectral factors of LR-HS images and HR-MS images were explored in [98] with a high-order representation of the original HS image. The spectral structures of HR-HS images were kept to be consistent with LR-HS images by a graph-Laplacian regularization. Chen *et al.* [99] presented a factor-smonthed TR decomposition (FSTRD) to capture the spatial-spectral continuity of HR-HS images. Based on the basic CTRF model, Xu *et al.* [100] advocated LR TR decomposition based on TNN (LRTRTNN), which exploited the LR properties of non-local similar patches and their TR factors.

6) Tensor Rank Minimization for SR: Based on t-SVD, Dian et al. [101] developed a subspace based low tensor multi-rank (LTMR) that induced an HR-HS image by spectral subspace and corresponding coefficients of grouped FBPs. The specific LTMR model is expressed as

$$\min_{\mathcal{X}} ||\mathbf{Y}_{(3)} - \mathbf{X}_{(3)}\mathbf{R}||_{F}^{2} + ||\mathbf{Z}_{(3)} - \mathbf{G}\mathbf{X}_{(3)}||_{F}^{2} + \tau \sum_{k=1}^{K} ||\mathcal{X}_{k}||_{\text{TMR}}$$
(67)




Fig. 21. The fusion results of five different HS-MS fusion methods. (a) REF, (b) Blind-STEREO, (c) CSTF, (d) LTMR, (e) LTTR, and (f) SC-LL1.

Index	Blind-STEREO	CSTF	LTTR	LTMR	SC-LL1
MPSNR	53.49	54.28	38.11	39.58	54.13
ERGAS	0.3584	0.3317	1.9761	1.5851	0.3076
SAM	1.0132	0.8841	3.7971	3.0495	0.8213
RMSE	0.0027	0.0025	0.0165	0.0132	0.0023
CC	0.9993	0.9994	0.9819	0.9870	0.9995

 TABLE X

 A QUANTITATIVE COMPARISON OF DIFFERENT METHODS FOR HS-MS FUSION.

where the multi-rank of tensor \mathcal{X} is defined as $\|\mathcal{X}\|_{\text{TMR}} = \frac{1}{B_3} \sum_{b=1}^{B_3} \text{LS}(\hat{\mathcal{X}}(:,:,b))$, and B is dimension number of the third mode of \mathcal{X} . To speed up the estimation of LTMR, Long *et al.* [102] introduced the concept of truncation value and obtain a fast LTMR (FLTMR) algorithm. Xu *et al.* [103] presented a non-local patch tensor sparse representation (NPTSR) model that characterized the the spectral and spatial similarities among non-local HS patches by the t-product based tensor sparse representation.

Considering the HS image degradation by noise, some researchers study the Noise-robust HS SR problem. Li *et al.* [104] proposed a TV regularized tensor low-multilinear-rank (TV-TLMR) model to improve the performances of the mixed-noise-robust HS SR task. Liu *et al.* [105] transformed the HS SR problem as a convex TTN optimization, which permitted a SR process robust to an HS image striping case.

B. Experimental results and analysis

In this section, we select five representative tensor decomposition-based HS-MS fusion approaches: a Tucker decomposition-based method, i.e., CSTF [80]; a CP decomposition-based method, i.e., Blind-STEREO [77]; a TT decomposition-based method, i.e., LTTR [95]; a BT decomposition-based method, i.e., SC-LL1 [93] and a tensor singular value decomposition-based method, i.e., LTMR [101].

The quality assessment is conducted within a simulation study following Wald's protocol [178]. One RS-HS data set is selected for the data fusion, i.e., the University of Houston campus used for the 2018 IEEE GRSS Data Fusion Contest. The original data is acquired by ITRES CASI 1500 HS camera, covering a 380-1050 nm spectral range with 48 bands at a 1-m GSD. a sub-image of $400 \times 400 \times 46$ is chosen as the ground true after discarding some noisy bands. The

input HR-MS image is generated by the reference image using the spectral response of WorldView 2, and the input LR-HS image is obtained via a Gaussian blurring kernel whose size equals five. Five quantitative metrics are used to assess the performances of the reconstructed HR-HS image, including MPSNR, ERGAS, root-mean-square error (RMSE), spectral angle mapper (SAM), and cross-correlation (CC). SAM measures the angles between the HR-HS image and the reference image, and smaller SAMs correspond to better performance. CC is a score between 0 and 1, where 1 represents the best estimation result.

Fig. 21 presents the reconstructed false-color images, enlarged local images, SAM error heatmaps, and mean relative absolute error (MRAE) heatmaps of five HS-MS fusion methods. From Fig. 21, all five methods provide good spatial reconstruction results. However, LTMR and LTTR produce severe spectral distortions at the edge of the objects. In Tab. X, the conclusion of quantitative evaluation is consistent with that of the visual one. In other words, LTTR and LTMR perform poorly in the spectral reconstruction quality. The other three methods show a competitive ability in HS-MS fusion. Especially, CSTF gains the best MPSNR and ERGAS scores, and SC-LL1 achieves the best SAM, RMSE, and CC values among the competing approaches.

C. Future challenges

Though tensor decomposition-based HS-MS fusion technology has been promoted rapidly in recent years and shows a promising reconstruction ability due to its strong exploitation of spatial-spectral structure information, a number of challenges remain.

Non-registered HS-MS fusion: Tensor decompositionbased HS-MS fusion methods focuses on the pixel-level image fusion, which implies that image registration between two input modalities is a necessary prerequisite and the fusion quality heavily depends on the registration accuracy. However, most of the current methods pay more attention to the follow-up fusion step, ignoring the importance of registration. As a challenging task, image registration handles the inputs of two modalities acquired from different platforms and times. In the future, efforts should be made to accomplish non-registered HS-MS fusion tasks.

Blind HS-MS fusion: Existing tensor decomposition-based HS-MS fusion methods contribute to the appropriate design of handcrafted priors to derive desired reconstruction results. However, the degradation models are often given without the estimation of real PSF and spectral response function in most of tensor-based methods. It is intractable to obtain precisely the degradation functions of real cases due to the uncertainty of sensor degradation. How to devise blind HS-MS fusion methods with unknown degradation function is a desirable challenge.

Inter-image variability: The different times or platforms of two HS and MS modalities lead to the discrepancy, referring to the inter-image variability. However, tensor decompositionbased approaches usually assume that two modalities are acquired under the same condition, and hence ignore the spectral and spatial variability that usually happens in practice. Taking the inter-image variability phenomenon into consideration when modeling the degradation process is a key challenge for future researches.

VII. HS SU

Owing to its acquired continuous abundance maps, SU has been widely solved the inversion problems of typical ground object parameters, such as vegetation index, surface temperature and water turbidity in several decades [179]–[181], and has been successfully applied in some RS applications, such as forest monitoring and land cover change detection [182]. In addition, due to the mixing phenomenon caused by heterogeneity and stratified distribution of ground objects, SU can effectively realize crop identification and monitoring [183]–[185].

When the mixing scale is macroscopic and each incident light reaching sensors has interacted with just one material, the measured spectrum is usually regarded as a linear mixing, as shown in Fig. 22 (a). However, due to the existence of nonlinear interactions in real scenarios, several physics-based approximations of nonlinear linear mixing model (NLMM) have been proposed, mainly covering two types of mixing assumptions: intimate mixture (Fig. 22 (b)) and multilayered mixture (Fig. 22 (c)). The former describes the interactions suffered by the surface composed of particles at a microscopic scale. The intimate mixture usually occurs in scenes containing sand or mineral mixtures and requires a certain kind of prior knowledge of the geometric positioning of the sensor to establish the mixture model. The latter characterizes the light reflectance of various surface materials at a macroscopic scale. The multilayered mixture usually occurs in scenes composed of materials with some height differences, such as forest, grassland, or rocks, containing many nonlinear interactions between the ground and the canopy. In general, the multilayered mixture consisting of more than two orders is ignored owing to its negligible interactions. For the second-order multilayered mixture model, the family of bilinear mixing models is usually adopted to solve the NLMM. Due to the low spatial resolution of sensors, many pixels mixed by different pure materials exist in HS imagery, which inevitably conceals useful information and hinders the high-level image processing. SU aims to separate the observed spectrum into a suite of basic components, also called endmembers, and their corresponding fractional abundances.

A. Linear Mixing Model

With the assumption of the single interaction between the incident light and the material, representative SU methods are based on the following linear mixing model (LMM) [186], [187]:

$$\mathbf{X} = \mathbf{E}\mathbf{A} + \mathbf{N} \tag{68}$$

where $\mathbf{X} \in \mathbb{R}^{z \times hv}$, $\mathbf{E} \in \mathbb{R}^{z \times r}$, $\mathbf{A} \in \mathbb{R}^{r \times hv}$, and $\mathbf{N} \in \mathbb{R}^{z \times hv}$ denotes the observed unfolding HS matrix, the endmember matrix, abundance matrix, and additional noise, respectively. The LMM-based methods have drawn much attention due to

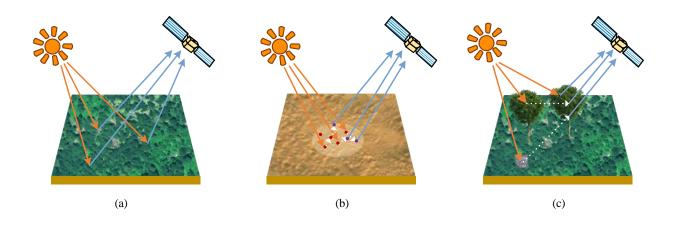


Fig. 22. Illustration of HS unmixing based on linear mixing model and nonlinear mixing model. (a) Linear mixing, (b) intimate mixture, (c) multilayered mixture.

their model simplicity and desirable performance [188]–[190]. However, current LMM-based matrix factorization methods usually convert the 3-D HS cube into a 2-D matrix, leading to the loss of spatial information in the relative positions of pixels. Tensor factorization-based approaches have been dedicated to SU to overcome the limitation of LMM.

1) CP or Tucker Decomposition Model: Zhang et al. [106], [107] first introduced nonnegative tensor factorization (NTF) into SU via CP decomposition. However, this NTF-SU method hardly considers the relationship between LMM and NTF, giving rise to the lack of physical interpretation. Imbiriba et al. [108] considered the underlying variability of spectral signatures and developed a flexible approach, named unmixing with LR tensor regularization algorithm accounting for EM variability (ULTRA-V). The ranks of the abundance tensor and the endmember tensor were estimated with only two easily adjusted parameters. Sun et al. [115] first introduced Tucker decomposition for blinding unmixing and increased the sparse characteristic of abundance tensor.

2) BT Decomposition Model: In terms of tensor notation, an HS data tensor can be represented by sum of the outer products of an endmember (vector) and its abundance fraction (matrix). This enables a matrix-vector third-order tensor factorization that consists of R component tensors:

$$\mathcal{X} = \sum_{r=1}^{R} \mathbf{A}_{r} \cdot \mathbf{B}_{r}^{T} \circ \mathbf{c}_{r} + \mathcal{N}$$

$$= \sum_{r=1}^{R} \mathbf{E}_{r} \circ \mathbf{c}_{r} + \mathcal{N}$$
(69)

where \mathbf{E}_r calculated by the product of \mathbf{A}_r and \mathbf{B}_r^T denotes the abundance matrix, \mathbf{c}_r is the endmember vector, and \mathcal{N} represented the additional noise. Apparently, this matrix-vector tensor decomposition has the same form as BT decomposition, set up a straightforward link with the previously mentioned LMM model. Qian *et al.* [109] proposed a matrix-vector NTF unmixing method, called MVNTF, by combining the characteristics of CPD and Tucker decomposition to extract the complete spectral-spatial structure of HS images. The MVNTF method for SU is formulated as

$$\min_{\mathbf{E},\mathbf{c}} ||\mathcal{X} - \sum_{r=1}^{K} \mathbf{E}_r \circ \mathbf{c}_r||_F^2$$
s.t. $\mathbf{A}_r, \mathbf{B}_r^T, \mathbf{c}_r \ge 0$
(70)

MVNTF derived BT decomposition essentially and established a physical connection with LMM. Compared with NMF-based unmixing approaches, MVNTF can achieve better unmixing performance in most cases. Nevertheless, the abundance results extracted by MVNTF may be over-smoothing and lose detailed information due to the strict LR constraint of NTF. Various spatial and spectral structures, such as spatialspectral smoothness and non-local similarity, are proven to tackle the problem of pure MVNTF.

Xiong *et al.* [110] presented a TV regularized NTF (NTF-TV) method to make locally smooth regions share similar abundances between neighboring pixels and suppress the effect of noises. Zheng *et al.* [111] offered a sparse and LR tensor factorization (SPLRTF) method to flexibly achieve the LR and sparsity characteristics of the abundance tensor. Feng *et al.* [112] installed three additional constraints, namely sparseness, volume, and nonlinearity, into the MVNTF framework to improve the accuracies in impervious surface area fraction/classification map. Li *et al.* [113] integrated NMF into MVNTF by making full use of their individual merits to characterize the intrinsic structure information. Besides, a sparsity-enhanced convolutional operation (SeCoDe) method [116] incorporated a 3-D convolutional operation into MVNTF for the blind SU task.

3) Mode-3 Tensor Representation Model: Under the definition of the tensor mode-n multiplication, LMM (68) is

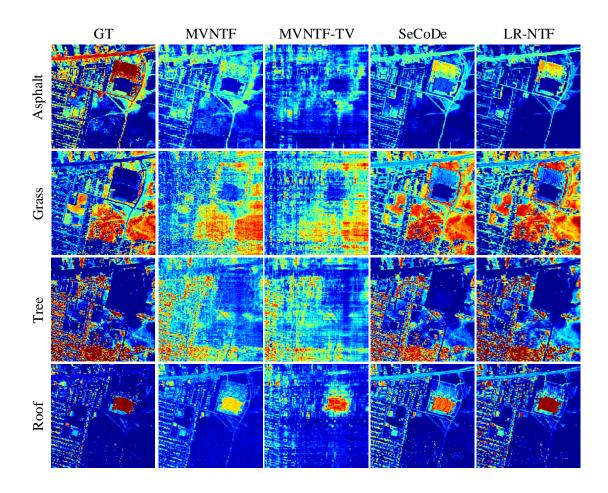


Fig. 23. Abundance maps of different methods on the Urban data set.

A QUANTITATIVE COMPARISON OF DIFFERENT METHODS FOR HS SU.								
M	ethod	MVNTF	MVNTF-TV	SeCoDe	LR-NTF			
	Asphalt	0.3738	0.2606	0.2190	0.1127			
SAD	Grass	0.2572	0.1722	0.0450	0.1349			
SAD	Tree	0.1474	0.1450	0.0854	0.0632			
	Roof	0.2825	0.2273	0.3861	0.0395			

0.2652

0.2638

0.2013

0.2588

TABLE XI

equivalent to

$$\mathcal{X} = \mathcal{A} \times_3 \mathbf{E} + \mathcal{N} \tag{71}$$

MSAD

RMSE

where $\mathcal{A} \in \mathbb{R}^{h \times v \times R}$ denotes the abundance tensor containing R endmembers. In [114], the non-local LR tensor and 3-DTV regularization of the abundance tensor were introduced further extract the spatial contextual information of HS data. With abundance nonnegative constraint (ANC) and abundance sum-to-one constraint (ASC) [191], the objective function of NLTR for SU is expressed as

$$\begin{split} \min_{\mathcal{A}} \frac{1}{2} \left\| \mathcal{X} - \mathcal{A} \times_{3} \mathbf{E} \right\|_{F}^{2} + \lambda_{\mathrm{TV}} \|\mathcal{A}\|_{2\mathrm{DTV}} + \lambda_{\mathrm{NL}} \sum_{k=1}^{K} \left\| \mathcal{A}^{k} \right\|_{\mathrm{NL}} \\ \text{s.t. } \mathcal{A} \geq \mathbf{0}, \quad \mathcal{A} \times_{1} \mathbf{1}_{P} = \mathbf{1}_{h \times v} \end{split}$$

(72)

where $\mathbf{1}_P$ is a *P*-dimensional vector of all 1, $\mathbf{1}_{h \times v}$ denotes a matrix of element 1, and the non-local LR regularization is defined as

0.0876

0.1451

0.1839

0.1453

$$\|\mathcal{A}^k\|_{\mathrm{NL}} = \sum_{i=1}^p \mathrm{LS}(\mathbf{A}^{(i)}) \tag{73}$$

ANC, ASC, and the sparseness of abundance are often introduced into sparse unmixing models [192], [193], which produces the endmembers and corresponding abundance coefficients by a known spectral library instead of extracting endmembers from HS data [194], [195]. Sun *et al.* [117] developed a weighted non-local LR tensor decomposition method for HS sparse unmixing (WNLTDSU) by adding collaborative

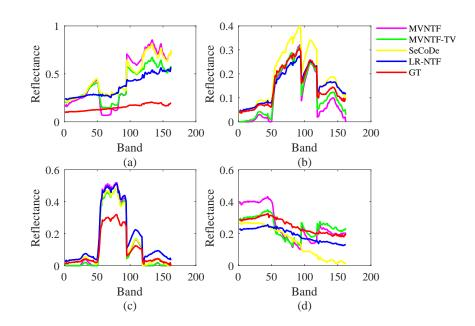


Fig. 24. Endmember results of different methods on the Urban data set. (a) Asphalt, (b) Grass, (c) Tree, and (d) Roof.

sparsity and 2DTV of the endmember tensor into a weighted non-local LR tensor framework. The LR constraint and joint sparsity in the non-local abundance tensor were imposed in a non-local tensor-based sparse unmixing (NL-TSUn) algorithm [196].

B. NonLinear Mixing Model

To this end, numerous NLMMs have been studied in SU by modeling different order scatterings effects and producing more accurate unmixing results. To this end, numerous NLMMs have been proposed in SU by modeling different order scatterings effects and producing accurate unmixing results [197]–[199]. Traditional NLMMs, such as Bilinear mixture models (BMMs), usually transform an HS cube into a 2-D matrix and have the same fault as LMMs [200]–[202].

To effectively address the nonlinear unmixing problem, Gao et al. [118] expressed an HS cube $\mathcal{X} \in \mathbb{R}^{h \times v \times z}$ based on tensor notation in the following format

$$\mathcal{X} = \mathcal{A} \times_3 \mathbf{C} + \mathcal{B} \times_3 \mathbf{E} + \mathcal{N}$$
(74)

where $\mathbf{C} \in \mathbb{R}^{z \times R}$, $\mathcal{B} \in \mathbb{R}^{h \times v \times R(R-1)/2}$, and $\mathbf{E} \in \mathbb{R}^{z \times R(R-1)/2}$ represent the mixing matrix, the nonlinear interaction abundance tensor, and the bilinear interaction endmember matrix respectively. A nonlinear unmixing method [118] was first based on NTF by taking advantage of the LR property of the abundance maps and nonlinear interaction maps, which validated the potential of tensor decomposition in nonlinear unmixing.

C. Experimental results and analysis

The Urban HS data set obtained by the HYDICE sensor over the urban area, Texas, USA, are selected for evaluating the performance of different unmixing methods qualitatively, including MVNTF [109], MVNTF-TV [110], SeCoDe [116], and LR-NTF [118]. For a fair comparison, HSsignal subspace identification by minimum error (HySime) [203] and vertex component analysis (VCA) [204] algorithms are adopted to determine the number of endmembers and the endmember initialization. The urban data contains 307×307 pixels and 210 bands ranging from 0.4 to 2.5 μ m. Due to the water vapor and atmospheric effects, 162 bands are remained after removing the affected channels. Four main materials in this scene are investigated, that is, #1 Asphalt, #2 Grass, #3 Tree, and #4 Roof. Two quantitative metrics are utilized to evaluate the extracted abundance and endmember results, namely RMSE and SAD.

For illustrative purposes, Fig. 23 and Fig. 24 display the extracted abundances and the corresponding endmember results of different tensor decomposition-based SU approaches. The quantitative results on the urban data are reported in Tab. XI, where the best results are marked in bold. MVNTF yields poor unmixing performance for both endmember extraction and abundance estimation compared with other tensor-based unmixing methods since it only considers the tensor structure to represent the spectral-spatial information of HS images and ignores other useful prior regularizations. Compared with MVNTF, MVNTF-TV integrates the advantage of TV and tensor decomposition, bringing certain performance improvements in terms of SAD, MSAD, and RMSE. SeCoDe addresses the problem of spectral variabilities in a convolutional decomposition fashion effectively, thereby yielding further performance improvement of endmember and abundance results. Different from SeCoDe, LR-NTF considers the nonlinear unmixing model of tensor decomposition and the low-rankness regularization of abundances. The unmixing results of LR-NTF are superior to those of other competitive approaches on the urban data, demonstrating its superiority and effectiveness.

D. Future challenges

Several advanced tensor decomposition-based methods have recently achieved effectiveness in HS SU. Nonetheless, there is still a long way to go towards the definition of statistical models and the design of algorithms. In the following, we briefly summarize some aspects that deserve further consideration:

The most commonly utilized evaluation indices for HS SU include RMSE (that measures the error between the estimated abundance map and the reference abundance map) and SAD (which assesses the similarity of the extracted endmember signatures and the true endmember signatures). However, RMSE and SAD just contribute to a quantitative comparison of SU results when the ground truth for abundances and endmembers exists. If there are no references in the real scenario, meaningful and suitable evaluation metrics should be developed in future work.

Traditional NLMMs are readily interpreted as matrix factorization problems. The tensor decomposition-based NLMM has been springing up in the recent few years. We should consider complex interactions like the intimate and multilayered mixture for establishing general and robust tensor models.

Another important challenge is the high time consumption required by high-performance SU architectures, which hinders their applicability in real scenarios. Especially, as the number of end members and the size of the image increase, the current NTF-based unmixing methods are difficult to deal with this situation owing to a large amount of computational consumption. Therefore, the exploration of more computationally efficient tensor-based approaches will be an urgent research direction in the future.

VIII. CONCLUSION

HS technique accomplishes the acquisition, utilization, and analysis of nearly continuous spectral bands and permeates through a broad range of practical applications, having attached incremental attention from researchers worldwide. In HS data processing, large-scale and high-order properties are often involved in collected data. The ever-growing volume of 3-D HS data puts higher demands on the processing algorithms to replace the 2-D matrix-based methods. Tensor decomposition plays a crucial role in both problem modelings and methodological approaches, making it realizable to leverage the spectral information of each complete 1-D spectral signature and the spatial structure of each complete 2-D spatial image. In this article, we presented a comprehensive and technical review of five representative HS topics, including HS restoration, CS, AD, HS-MS fusion, and SU. Among these tasks, we reviewed current tensor decomposition-based methods with main formulations, experimental illustrations, and remaining challenges. The most important and compatible challenges related to consolidating tensor decomposition techniques for HS data processing should be emphasized and summarized in five aspects: model applicability, parameter adjustment, computational efficiency, methodological feasibility, and multi-mission applications.

Model applicability: Tensor decomposition theory and practice offer us versatile and potent weapons to solve various HS image processing problems. A high-dimensional tensor is often decomposed by different categories of tensor decomposition into several decomposition factors/cores. One sign reveals that the mathematical meaning of different factors/cores should be made connection with the physical properties of HS structure. Another sign is that each HS task contains multiple modeling problems, such as various types of HS noise (i.e., Gaussian noise, stripes, or mixed noise) caused by different kinds of sensors or external conditions. The tensor decomposition-based models should be capable of characterizing the specific HS properties and being used in different scenarios.

Parameter adjustment: In the algorithmic solution, parameter adjustment is an indispensable portion to achieve the significant performances of HS data processing. Parameters can be gradually tuned via extensive simulated experiments, while sometimes, they should be reset for various data sets due to the uncertainty of data size. In practice, users are most likely to be non-professional with little knowledge of a special algorithm, leading to improper parameter setting and unsatisfactory processing results. Therefore, in the future, efforts should be made to design a fast proper-parameter search scheme or reduce the number of parameters to increase algorithmic practicability.

Computational consumption: Tensor decompositionbased methods have achieved satisfactory results in HS data processing, yet they sometimes cause high computational consumption. For instance, a non-local LR tensor denoising model, TDL spends more than 10 min under a data set of $200 \times 200 \times 80$. As the image size increases, the increasing number of non-local FBPs will cause a larger amount of time consumption. Thus, there still exists a vast room for promotion and innovation of improving the optimization efficiency of HS data processing.

Methodological feasibility: Unlike deep learning-based methods, designing handcrafted priors is the key to tensor decomposition-based methods. Existing methods exploit the structure information of the underlying target image by implementing various handcrafted priors, such as LR, TV, and non-local similarity. However, different priors assumptions apply to specific scenarios, making it challenging to choose suitable priors according to the characteristics of HS images to be processed. Deep learning-based methods automatically learn the prior information implicitly from data sets themselves without the trouble of manually designing a manual regularizer. As an advisable approach, deep learning can be incorporated into tensor-based methods to mine essential multi-features and enhance the methodological feasibility.

Multi-mission applications: The extremely broad field of HS imagery makes it impossible to provide an exhaustive survey on all of the promising HS RS applications. It is certainly of significant interest to develop tensor decomposition-based models for other noteworthy processing and analysis chains in future work, including classification, change detection, largescale land cover mapping, and image quality assessment. Some HS tasks serve as the pre-processing step for high-level vision. For example, the accuracy of HS classification can be improved after an HS denoising step. How to apply tensor decomposition for high-level vision and even multi-mission frameworks may be a key challenge.

REFERENCES

- A. F. H. Goetz, G. Vane, J. E. Solomon, and B. N. Rock, "Imaging spectrometry for earth remote sensing," *Science*, vol. 228, no. 4704, pp. 1147–1153, 1985.
- [2] D. Hong, W. He, N. Yokoya, J. Yao, L. Gao, L. Zhang, J. Chanussot, and X. Zhu, "Interpretable hyperspectral artificial intelligence: When nonconvex modeling meets hyperspectral remote sensing," *IEEE Geosci. Remote Sens. Mag.*, vol. 9, no. 2, pp. 52–87, 2021.
- [3] J. M. Bioucas-Dias, A. Plaza, G. Camps-Valls, P. Scheunders, N. M. Nasrabadi, and J. Chanussot, "Hyperspectral remote sensing data analysis and future challenges," *IEEE Geosci. Remote Sens. Mag.*, vol. 1, no. 2, pp. 6–36, Jun. 2013.
- [4] P. Ghamisi, N. Yokoya, J. Li, W. Liao, S. Liu, J. Plaza, B. Rasti, and A. Plaza, "Advances in hyperspectral image and signal processing: A comprehensive overview of the state of the art," *IEEE Geosci. Remote Sens. Mag.*, vol. 5, no. 4, pp. 37–78, 2017.
- [5] D. Hong, L. Gao, N. Yokoya, J. Yao, J. Chanussot, Q. Du, and B. Zhang, "More diverse means better: Multimodal deep learning meets remote-sensing imagery classification," *IEEE Trans. Geosci. Remote Sens.*, vol. 59, no. 5, pp. 4340–4354, 2021.
- [6] M. Elad and M. Aharon, "Image denoising via sparse and redundant representations over learned dictionaries," *IEEE Trans. Image Process.*, vol. 15, no. 12, pp. 3736–3745, 2006.
- [7] L. I. Rudin, S. Osher, and E. Fatemi, "Nonlinear total variation based noise removal algorithms," *Physica D: Nonlinear Phenom.*, vol. 60, no. 1, pp. 259–268, 1992.
- [8] D. Hong, W. Liu, J. Su, Z. Pan, and G. Wang, "A novel hierarchical approach for multispectral palmprint recognition," *Neurocomputing*, vol. 151, pp. 511–521, 2015.
- [9] H. Zhang, W. He, L. Zhang, H. Shen, and Q. Yuan, "Hyperspectral image restoration using low-rank matrix recovery," *IEEE Trans. on Geosci. Remote Sens.*, vol. 52, no. 8, pp. 4729–4743, Aug. 2014.
- [10] J. Peng, W. Sun, H.-C. Li, W. Li, X. Meng, C. Ge, and Q. Du, "Lowrank and sparse representation for hyperspectral image processing: A review," *IEEE Geosc. Remote Sens. Mag.*, pp. 2–35, 2021.
- [11] E. J. Candes and T. Tao, "The power of convex relaxation: Near-optimal matrix completion," *IEEE Trans. Inf. Theory*, vol. 56, no. 5, pp. 2053– 2080, 2010.
- [12] W. He, H. Zhang, L. Zhang, and H. Shen, "Total-variation-regularized low-rank matrix factorization for hyperspectral image restoration," *IEEE Trans. on Geosci. Remote Sens.*, vol. 54, no. 1, pp. 178–188, Jan. 2016.
- [13] Z. Wu, Q. Wang, Z. Wu, and Y. Shen, "Total variation-regularized weighted nuclear norm minimization for hyperspectral image mixed denoising," *J. Electron. Imag.*, vol. 25, no. 1, 2016.
- [14] Z. Wu, Q. Wang, J. Jin, and Y. Shen, "Structure tensor total variationregularized weighted nuclear norm minimization for hyperspectral image mixed denoising," *Signal Process.*, vol. 131, pp. 202–219, 2017.
- [15] H. Fan, Y. Chen, Y. Guo, H. Zhang, and G. Kuang, "Hyperspectral image restoration using low-rank tensor recovery," *IEEE J. Sel. Top. Appl. Earth Obs. Remote Sens.*, vol. 10, no. 10, pp. 4589–4604, 2017.
- [16] H. Fan, C. Li, Y. Guo, G. Kuang, and J. Ma, "Spatial-spectral total variation regularized low-rank tensor decomposition for hyperspectral image denoising," *IEEE Trans. Geosci. Remote Sens.*, vol. 56, no. 10, pp. 6196–6213, 2018.
- [17] Y.-B. Zheng, T.-Z. Huang, X.-L. Zhao, T.-X. Jiang, T.-H. Ma, and T.-Y. Ji, "Mixed noise removal in hyperspectral image via low-fibered-rank regularization," *IEEE Trans. Geosci. Remote Sens.*, vol. 58, no. 1, pp. 734–749, 2020.
- [18] F. L. Hitchcock, "The expression of a tensor or a polyadic as a sum of products," J. Math. Phys., vol. 6, no. 1-4, pp. 164–189, 1927.
- [19] T. G. Kolda and B. W. Bader, "Tensor decompositions and applications," SIAM Rev., vol. 51, no. 3, pp. 455–500, 2009.
- [20] E. E. Papalexakis, C. Faloutsos, and N. D. Sidiropoulos, "Tensors for data mining and data fusion: Models, applications, and scalable algorithms," ACM Trans. Intell. Syst. Technol., vol. 8, no. 2, oct 2016.
- [21] N. D. Sidiropoulos, L. De Lathauwer, X. Fu, K. Huang, E. E. Papalexakis, and C. Faloutsos, "Tensor decomposition for signal processing and machine learning," *IEEE Trans. Signal Process.*, vol. 65, no. 13, pp. 3551–3582, 2017.
- [22] N. Renard, S. Bourennane, and J. Blanc-Talon, "Denoising and dimensionality reduction using multilinear tools for hyperspectral images," *IEEE Geosci. Remote Sens. Lett.*, vol. 5, no. 2, pp. 138–142, 2008.

- [23] X. Liu, S. Bourennane, and C. Fossati, "Denoising of hyperspectral images using the parafac model and statistical performance analysis," *IEEE Trans. Geosci. Remote Sens.*, vol. 50, no. 10, pp. 3717–3724, Oct. 2012.
- [24] M. E. Kilmer, K. Braman, N. Hao, and R. C. Hoover, "Third-order tensors as operators on matrices: A theoretical and computational framework with applications in imaging," *SIAM J. Matrix Anal. Appl.*, vol. 34, no. 1, pp. 148–172, 2013.
- [25] I. V. Oseledets, "Tensor-train decomposition," SIAM J. Sci. Comput., vol. 33, no. 5, pp. 2295–2317, 2011.
- [26] Q. Zhao, G. Zhou, S. Xie, L. Zhang, and A. Cichocki, "Tensor ring decomposition," arXiv preprint arXiv:1606.05535, 2016.
- [27] X. Guo, X. Huang, L. Zhang, and L. Zhang, "Hyperspectral image noise reduction based on rank-1 tensor decomposition," *Isprs J. Photogramm. Remote Sens.*, vol. 83, pp. 50–63, 2013.
- [28] J. Xue, Y. Zhao, W. Liao, and J. C.-W. Chan, "Nonconvex tensor rank minimization and its applications to tensor recovery," *Inf. Sci.*, vol. 503, pp. 109–128, 2019.
- [29] X. Bai, F. Xu, L. Zhou, Y. Xing, L. Bai, and J. Zhou, "Nonlocal similarity based nonnegative tucker decomposition for hyperspectral image denoising," *IEEE J. Sel. Top. Appl. Earth Obs. Remote Sens.*, vol. 11, no. 3, pp. 701–712, 2018.
- [30] X. Kong, Y. Zhao, J. Xue, and J. C.-W. Chan, "Hyperspectral image denoising using global weighted tensor norm minimum and nonlocal low-rank approximation," *Remote Sens.*, vol. 11, no. 19, 2019.
- [31] W. Dong, G. Li, G. Shi, X. Li, and Y. Ma, "Low-rank tensor approximation with laplacian scale mixture modeling for multiframe image denoising," in *IEEE Int. Conf. Comput. Vis.*, 2015, pp. 442– 449.
- [32] Q. Xie, Q. Zhao, D. Meng, Z. Xu, S. Gu, W. Zuo, and L. Zhang, "Multispectral images denoising by intrinsic tensor sparsity regularization," in *IEEE Conf. Comput. Vis. Pattern Recognit. (CVPR)*, 2016, pp. 1692–1700.
- [33] J. Xue, Y. Zhao, W. Liao, and J. C.-W. Chan, "Nonlocal low-rank regularized tensor decomposition for hyperspectral image denoising," *IEEE Trans. Geosci. Remote Sens.*, vol. 57, no. 7, pp. 5174–5189, 2019.
- [34] Y. Chang, L. Yan, and S. Zhong, "Hyper-laplacian regularized unidirectional low-rank tensor recovery for multispectral image denoising," in *IEEE Conf. Comput. Vis. Pattern Recognit. (CVPR)*, 2017, pp. 4260– 4268.
- [35] W. He, Q. Yao, C. Li, N. Yokoya, and Q. Zhao, "Non-local meets global: An integrated paradigm for hyperspectral denoising," in *IEEE Conf. Comput. Vis. Pattern Recognit. (CVPR)*, 2019, pp. 6861–6870.
- [36] Y. Chang, L. Yan, X.-L. Zhao, H. Fang, Z. Zhang, and S. Zhong, "Weighted low-rank tensor recovery for hyperspectral image restoration," *IEEE Trans. Cybern.*, vol. 50, no. 11, pp. 4558–4572, 2020.
- [37] Y. Chen, W. He, N. Yokoya, T.-Z. Huang, and X.-L. Zhao, "Nonlocal tensor-ring decomposition for hyperspectral image denoising," *IEEE Transactions on Geoscience and Remote Sensing*, vol. 58, no. 2, pp. 1348–1362, 2020.
- [38] Y. Chen, S. Wang, and Y. Zhou, "Tensor nuclear norm-based low-rank approximation with total variation regularization," *IEEE J. Sel. Top. Appl. Earth Obs. Remote Sens.*, vol. 12, no. 6, pp. 1364–1377, 2018.
- [39] M. Wang, Q. Wang, and J. Chanussot, "10 gradient regularized low-rank tensor model for hyperspectral image denoising," in 10th Workshop Hyperspectral Imag. Signal Process., Evol. Remote Sens. (WHISPERS), 2019, pp. 1–6.
- [40] Y. Wang, J. Peng, Q. Zhao, Y. Leung, X. Zhao, and D. Meng, "Hyperspectral image restoration via total variation regularized lowrank tensor decomposition," *IEEE J. Sel. Top. Appl. Earth Obs. Remote Sens.*, vol. 11, no. 4, pp. 1227–1243, Apr. 2018.
- [41] H. Zeng, X. Xie, H. Cui, H. Yin, and J. Ning, "Hyperspectral image restoration via global L_{1-2} spatial–spectral total variation regularized local low-rank tensor recovery," *IEEE Trans. Geos. Remote Sens.*, vol. 59, no. 4, pp. 3309–3325, 2021.
- [42] Y. Chen, W. He, N. Yokoya, and T.-Z. Huang, "Hyperspectral image restoration using weighted group sparsity-regularized low-rank tensor decomposition," *IEEE Trans. Cybern.*, vol. 50, no. 8, pp. 3556–3570, 2020.
- [43] F. Xiong, J. Zhou, and Y. Qian, "Hyperspectral restoration via L_0 gradient regularized low-rank tensor factorization," *IEEE Trans. Geos. Remote Sens.*, vol. 57, no. 12, pp. 10410–10425, 2019.
- [44] M. Wang, Q. Wang, and J. Chanussot, "Tensor low-rank constraint and L₀ total variation for hyperspectral image mixed noise removal," *IEEE J. Sel. Top. Appl. Earth Obs. Signal Process.*, vol. 15, no. 3, pp. 718–733, 2021.

- [45] C. Cao, J. Yu, C. Zhou, K. Hu, F. Xiao, and X. Gao, "Hyperspectral image denoising via subspace-based nonlocal low-rank and sparse factorization," *IEEE J. Sel. Top. Appl. Earth Obs. Remote Sens.*, vol. 12, no. 3, pp. 973–988, 2019.
- [46] Y.-B. Zheng, T.-Z. Huang, X.-L. Zhao, Y. Chen, and W. He, "Doublefactor-regularized low-rank tensor factorization for mixed noise removal in hyperspectral image," *IEEE Trans. Geos. Remote Sens.*, vol. 58, no. 12, pp. 8450–8464, 2020.
- [47] L. Sun and C. He, "Hyperspectral image mixed denoising using difference continuity-regularized nonlocal tensor subspace low-rank learning," *IEEE Geosci. Remote Sens. Lett.*, pp. 1–5, 2021.
- [48] Y. Chang, L. Yan, B. Chen, S. Zhong, and Y. Tian, "Hyperspectral image restoration: Where does the low-rank property exist," *IEEE Trans. Geosci. Remote Sens.*, vol. 59, no. 8, pp. 6869–6884, 2021.
- [49] Y. Xu, R. Hao, W. Yin, and Z. Su, "Parallel matrix factorization for low-rank tensor completion," *Inverse Probl. Imag.*, vol. 9, no. 2, pp. 601–624, 2015.
- [50] Y. Liu, F. Shang, L. Jiao, J. Cheng, and H. Cheng, "Trace norm regularized candecomp/parafac decomposition with missing data," *IEEE Trans. Cybern.*, vol. 45, no. 11, pp. 2437–2448, 2015.
- [51] M. K.-P. Ng, Q. Yuan, L. Yan, and J. Sun, "An adaptive weighted tensor completion method for the recovery of remote sensing images with missing data," *IEEE Trans. Geosci. Remote Sens.*, vol. 55, no. 6, pp. 3367–3381, 2017.
- [52] T. Xie, S. Li, L. Fang, and L. Liu, "Tensor completion via nonlocal low-rank regularization," *IEEE Trans. Cybern.*, vol. 49, no. 6, pp. 2344– 2354, 2019.
- [53] C. Lu, J. Feng, Y. Chen, W. Liu, Z. Lin, and S. Yan, "Tensor robust principal component analysis: Exact recovery of corrupted low-rank tensors via convex optimization," in *Proc. CVPR*, 2016, pp. 5249–5257.
- [54] H. Wang, F. Zhang, J. Wang, and Y. Wang, "Estimating structural missing values via low-tubal-rank tensor completion," in *Proc. ICASSP*, 2020, pp. 3297–3301.
- [55] W. He, N. Yokoya, L. Yuan, and Q. Zhao, "Remote sensing image reconstruction using tensor ring completion and total variation," *IEEE Trans. Geosci. Remote Sens.*, vol. 57, no. 11, pp. 8998–9009, 2019.
- [56] M. Wang, Q. Wang, J. Chanussot, and D. Hong, "Total variation regularized weighted tensor ring decomposition for missing data recovery in high-dimensional optical remote sensing images," *IEEE Geosci. Remote Sens. Lett.*, pp. 1–5, 2021.
- [57] Y. Chen, T.-Z. Huang, and X.-L. Zhao, "Destriping of multispectral remote sensing image using low-rank tensor decomposition," *IEEE J. Sel. Top. Appl. Earth Obs. Remote Sens.*, vol. 11, no. 12, pp. 4950– 4967, 2018.
- [58] W. Cao, Y. Chang, G. Han, and J. Li, "Destriping remote sensing image via low-rank approximation and nonlocal total variation," *IEEE Geosci. Remote Sens. Lett.*, vol. 15, no. 6, pp. 848–852, 2018.
- [59] X. Kong, Y. Zhao, J. Xue, J. C.-W. Chan, and S. G. Kong, "Global and local tensor sparse approximation models for hyperspectral image destriping," *Remote Sens.*, vol. 12, no. 4, 2020.
- [60] Y. Wang, L. Lin, Q. Zhao, T. Yue, D. Meng, and Y. Leung, "Compressive sensing of hyperspectral images via joint tensor tucker decomposition and weighted total variation regularization," *IEEE Geosci. Remote Sens. Lett.*, vol. 14, no. 12, pp. 2457–2461, 2017.
- [61] B. Du, M. Zhang, L. Zhang, R. Hu, and D. Tao, "Pltd: Patch-based low-rank tensor decomposition for hyperspectral images," *IEEE Trans. Multimedia*, vol. 19, no. 1, pp. 67–79, 2017.
- [62] J. Xue, Y. Zhao, W. Liao, and J. C.-W. Chan, "Nonlocal tensor sparse representation and low-rank regularization for hyperspectral image compressive sensing reconstruction," *Remote Sens.*, vol. 11, no. 2, 2019.
- [63] Y. Chen, T.-Z. Huang, W. He, N. Yokoya, and X.-L. Zhao, "Hyperspectral image compressive sensing reconstruction using subspace-based nonlocal tensor ring decomposition," *IEEE Trans. Image Process.*, vol. 29, pp. 6813–6828, 2020.
- [64] R. Zhao, Q. Wang, and Y. Shen, "Kronecker compressive sensingbased mechanism with fully independent sampling dimensions for hyperspectral imaging," *J. Electron. Imag.*, vol. 24, no. 6, pp. 1 – 10, 2015.
- [65] S. Yang, M. Wang, P. Li, L. Jin, B. Wu, and L. Jiao, "Compressive hyperspectral imaging via sparse tensor and nonlinear compressed sensing," *IEEE Trans. Geosci. Remote Sens.*, vol. 53, no. 11, pp. 5943– 5957, 2015.
- [66] C. F. Caiafa and A. Cichocki, "Computing sparse representations of multidimensional signals using kronecker bases," *Neural Comput.*, vol. 25, no. 1, pp. 186–220, 2013.

- [67] R. Boyer and M. Haardt, "Noisy compressive sampling based on blocksparse tensors: Performance limits and beamforming techniques," *IEEE Trans. Signal Process.*, vol. 64, no. 23, pp. 6075–6088, 2016.
- [68] R. Zhao, Q. Wang, J. Fu, and L. Ren, "Exploiting block-sparsity for hyperspectral kronecker compressive sensing: A tensor-based bayesian method," *IEEE Trans. Image Process.*, vol. 29, pp. 1654–1668, 2020.
- [69] S. Li, W. Wang, H. Qi, B. Ayhan, C. Kwan, and S. Vance, "Lowrank tensor decomposition based anomaly detection for hyperspectral imagery," in *IEEE Int. Conf. Image Process.*, 2015, pp. 4525–4529.
- [70] X. Zhang, G. Wen, and W. Dai, "A tensor decomposition-based anomaly detection algorithm for hyperspectral image," *IEEE Trans. Geosci. Remote Sens.*, vol. 54, no. 10, pp. 5801–5820, 2016.
- [71] L. Zhu, G. Wen, S. Qiu, and X. Zhang, "Improving hyperspectral anomaly detection with a simple weighting strategy," *IEEE Geosci. Remote Sens. Lett.*, vol. 16, no. 1, pp. 95–99, 2019.
- [72] S. Song, H. Zhou, L. Gu, Y. Yang, and Y. Yang, "Hyperspectral anomaly detection via tensor- based endmember extraction and lowrank decomposition," *IEEE Geosci. Remote Sens. Lett.*, vol. 17, no. 10, pp. 1772–1776, 2020.
- [73] F. Qin, Z. Wu, Y. Xu, H. Liu, Y. Zhang, and Z. Wei, "Hyperspectral anomaly detection based on low rank and sparse tensor decomposition," in *IEEE Int. Geosci. Remote Sens. Symp.*, 2019, pp. 2240–2243.
- [74] Z. Chen, B. Yang, and B. Wang, "A preprocessing method for hyperspectral target detection based on tensor principal component analysis," *Remote Sens.*, vol. 10, no. 7, 2018.
- [75] L. Li, W. Li, Y. Qu, C. Zhao, R. Tao, and Q. Du, "Prior-based tensor approximation for anomaly detection in hyperspectral imagery," *IEEE Trans. Neural Netw. Learn Syst.*, pp. 1–14, 2020.
- [76] M. Wang, Q. Wang, D. Hong, S. Roy, and J. a. Chanussot, "Learning tensor low-rank representation for hyperspectral anomaly detection," *IEEE Trans. Cybern.*, pp. 1–12, 2022.
- [77] C. I. Kanatsoulis, X. Fu, N. D. Sidiropoulos, and W.-K. Ma, "Hyperspectral super-resolution: A coupled tensor factorization approach," *IEEE Trans. Signal Process.*, vol. 66, no. 24, pp. 6503–6517, 2018.
- [78] Y. Xu, Z. Wu, J. Chanussot, P. Comon, and Z. Wei, "Nonlocal coupled tensor cp decomposition for hyperspectral and multispectral image fusion," *IEEE Trans. Geosci. Remote Sens.*, vol. 58, no. 1, pp. 348–362, 2020.
- [79] C. I. Kanatsoulis, X. Fu, N. D. Sidiropoulos, and W.-K. Ma, "Hyperspectral super-resolution: Combining low rank tensor and matrix structure," in *IEEE Int. Conf. Image Process.*, 2018, pp. 3318–3322.
- [80] S. Li, R. Dian, L. Fang, and J. M. Bioucas-Dias, "Fusing hyperspectral and multispectral images via coupled sparse tensor factorization," *IEEE Trans. Image Process.*, vol. 27, no. 8, pp. 4118–4130, 2018.
- [81] R. A. Borsoi, C. Prévost, K. Usevich, D. Brie, J. C. M. Bermudez, and C. Richard, "Coupled tensor decomposition for hyperspectral and multispectral image fusion with inter-image variability," *IEEE J. Sel. Top. Signal Process.*, vol. 15, no. 3, pp. 702–717, 2021.
- [82] M. Zare, M. S. Helfroush, K. Kazemi, and P. Scheunders, "Hyperspectral and multispectral image fusion using coupled non-negative tucker tensor decomposition," *Remote Sens.*, vol. 13, no. 15, 2021.
- [83] H. Li, W. Li, G. Han, and F. Liu, "Coupled tensor decomposition for hyperspectral pansharpening," *IEEE Access*, vol. 6, pp. 34206–34213, 2018.
- [84] C. Prévost, K. Usevich, P. Comon, and D. Brie, "Hyperspectral superresolution with coupled tucker approximation: Recoverability and svdbased algorithms," *IEEE Trans. Signal Process.*, vol. 68, pp. 931–946, 2020.
- [85] W. Wan, W. Guo, H. Huang, and J. Liu, "Nonnegative and nonlocal sparse tensor factorization-based hyperspectral image super-resolution," *IEEE Trans. Geosci. Remote Sens.*, vol. 58, no. 12, pp. 8384–8394, 2020.
- [86] R. Dian, L. Fang, and S. Li, "Hyperspectral image super-resolution via non-local sparse tensor factorization," in *IEEE Conf. Comput. Vis. Pattern Recognit.*, 2017, pp. 3862–3871.
- [87] R. Dian, S. Li, L. Fang, T. Lu, and J. M. Bioucas-Dias, "Nonlocal sparse tensor factorization for semiblind hyperspectral and multispectral image fusion," *IEEE Trans. Cybern.*, vol. 50, no. 10, pp. 4469– 4480, 2020.
- [88] T. Xu, T.-Z. Huang, L.-J. Deng, X.-L. Zhao, and J. Huang, "Hyperspectral image superresolution using unidirectional total variation with tucker decomposition," *IEEE J. Sel. Top. Appl. Earth Obs. Remote Sens.*, vol. 13, pp. 4381–4398, 2020.
- [89] K. Wang, Y. Wang, X.-L. Zhao, J. C.-W. Chan, Z. Xu, and D. Meng, "Hyperspectral and multispectral image fusion via nonlocal low-rank tensor decomposition and spectral unmixing," *IEEE Trans. Geosci. Remote Sens.*, vol. 58, no. 11, pp. 7654–7671, 2020.

- [90] K. Zhang, M. Wang, S. Yang, and L. Jiao, "Spatial-spectral-graphregularized low-rank tensor decomposition for multispectral and hyperspectral image fusion," *IEEE J. Sel. Top. Appl. Earth Obs. Remote Sens.*, vol. 11, no. 4, pp. 1030–1040, 2018.
- [91] Y. Bu, Y. Zhao, J. Xue, J. C.-W. Chan, S. G. Kong, C. Yi, J. Wen, and B. Wang, "Hyperspectral and multispectral image fusion via graph laplacian-guided coupled tensor decomposition," *IEEE Trans. Geosci. Remote Sens.*, vol. 59, no. 1, pp. 648–662, 2021.
- [92] G. Zhang, X. Fu, K. Huang, and J. Wang, "Hyperspectral superresolution: A coupled nonnegative block-term tensor decomposition approach," in *IEEE Int. Workshop Comput. Adv. Multi.-Sens. Adapt. Process.*, 2019, pp. 470–474.
- [93] M. Ding, X. Fu, T.-Z. Huang, J. Wang, and X.-L. Zhao, "Hyperspectral super-resolution via interpretable block-term tensor modeling," *IEEE J. Sel. Top. Appl. Earth Obs. Remote Sens.*, vol. 15, no. 3, pp. 641–656, 2021.
- [94] W. Jiang, H. Liu, and J. Zhang, "Hyperspectral and mutispectral image fusion via coupled block term decomposition with graph Laplacian regularization," in *Int. Conf. Signal Image Process. Commun.*, vol. 11848. SPIE, 2021, pp. 49 – 55.
- [95] R. Dian, S. Li, and L. Fang, "Learning a low tensor-train rank representation for hyperspectral image super-resolution," *IEEE Trans. Neural Netw. Learn. Syst.*, vol. 30, no. 9, pp. 2672–2683, 2019.
- [96] X. Li, Y. Yuan, and Q. Wang, "Hyperspectral and multispectral image fusion via nonlocal low-rank tensor approximation and sparse representation," *IEEE Trans. Geosci. Remote Sens.*, vol. 59, no. 1, pp. 550–562, 2021.
- [97] W. He, Y. Chen, N. Yokoya, C. Li, and Q. Zhao, "Hyperspectral superresolution via coupled tensor ring factorization," *Pattern Recognit.*, vol. 122, p. 108280, 2022.
- [98] Y. Xu, Z. Wu, J. Chanussot, and Z. Wei, "Hyperspectral images superresolution via learning high-order coupled tensor ring representation," *IEEE Trans. Neural Netw. Learn. Syst.*, vol. 31, no. 11, pp. 4747–4760, 2020.
- [99] Y. Chen, J. Zeng, W. He, X.-L. Zhao, and T.-Z. Huang, "Hyperspectral and multispectral image fusion using factor smoothed tensor ring decomposition," *IEEE Trans. Geosci. Remote Sens.*, pp. 1–17, 2021.
- [100] H. Xu, M. Qin, S. Chen, Y. Zheng, and J. Zheng, "Hyperspectralmultispectral image fusion via tensor ring and subspace decompositions," *IEEE J. Sel. Top. Appl. Earth Obs. Remote Sens.*, vol. 14, pp. 8823–8837, 2021.
- [101] R. Dian and S. Li, "Hyperspectral image super-resolution via subspacebased low tensor multi-rank regularization," *IEEE Trans. Image Process.*, vol. 28, no. 10, pp. 5135–5146, 2019.
- [102] J. Long, Y. Peng, J. Li, L. Zhang, and Y. Xu, "Hyperspectral image super-resolution via subspace-based fast low tensor multi-rank regularization," *Infrared Phys. Technol.*, vol. 116, p. 103631, 2021.
- [103] Y. Xu, Z. Wu, J. Chanussot, and Z. Wei, "Nonlocal patch tensor sparse representation for hyperspectral image super-resolution," *IEEE Trans. Image Process.*, vol. 28, no. 6, 2019.
- [104] J. Li, X. Liu, Q. Yuan, H. Shen, and L. Zhang, "Antinoise hyperspectral image fusion by mining tensor low-multilinear-rank and variational properties," *IEEE Trans. Geosci. Remote Sens.*, vol. 57, no. 10, pp. 7832–7848, 2019.
- [105] N. Liu, L. Li, W. Li, R. Tao, J. E. Fowler, and J. Chanussot, "Hyperspectral restoration and fusion with multispectral imagery via low-rank tensor-approximation," *IEEE Trans. Geosci. Remote Sens.*, vol. 59, no. 9, pp. 7817–7830, 2021.
- [106] Q. Zhang, H. Wang, R. Plemmons, and V. P. Pauca, "Spectral unmixing using nonnegative tensor factorization," in *Proc. Annu. Southeast Regional Conf.*, 2007, p. 531–532.
- [107] Q. Zhang, H. Wang, R. J. Plemmons, and V. P. Pauca, "Tensor methods for hyperspectral data analysis: A space object material identification study," J. Soc. Amer. A, no. 12, pp. 3001–3012, 2008.
- [108] T. Imbiriba, R. A. Borsoi, and J. C. M. Bermudez, "Low-rank tensor modeling for hyperspectral unmixing accounting for spectral variability," *IEEE Trans. Geosci. Remote Sens.*, vol. 58, no. 3, pp. 1833–1842, 2020.
- [109] Y. Qian, F. Xiong, S. Zeng, J. Zhou, and Y. Y. Tang, "Matrix-vector nonnegative tensor factorization for blind unmixing of hyperspectral imagery," *IEEE Trans. Geosci. Remote Sens.*, vol. 55, no. 3, pp. 1776– 1792, 2017.
- [110] F. Xiong, Y. Qian, J. Zhou, and Y. Y. Tang, "Hyperspectral unmixing via total variation regularized nonnegative tensor factorization," *IEEE Trans. Geosci. Remote Sens.*, vol. 57, no. 4, pp. 2341–2357, 2019.

- [111] P. Zheng, H. Su, and Q. Du, "Sparse and low-rank constrained tensor factorization for hyperspectral image unmixing," *IEEE J. Sel. Top. Appl. Earth Obs. Remote Sens.*, vol. 14, pp. 1754–1767, 2021.
- [112] B. Feng and J. Wang, "Constrained nonnegative tensor factorization for spectral unmixing of hyperspectral images: A case study of urban impervious surface extraction," *IEEE Geosci. Remote Sens. Lett.*, vol. 16, no. 4, pp. 583–587, 2019.
- [113] H.-C. Li, S. Liu, X.-R. Feng, and S.-Q. Zhang, "Sparsity-constrained coupled nonnegative matrix-tensor factorization for hyperspectral unmixing," *IEEE J. Sel. Top. Appl. Earth Obs. Remote Sens.*, vol. 13, pp. 5061–5073, 2020.
- [114] Y. Yuan, L. Dong, and X. Li, "Hyperspectral unmixing using nonlocal similarity-regularized low-rank tensor factorization," *IEEE Trans. Geosci. Remote Sens.*, pp. 1–14, 2021.
- [115] L. Sun and H. Guo, "Blind unmixing of hyperspectral images based on l₁ norm and tucker tensor decomposition," *IEEE Geosci. Remote Sens. Lett.*, pp. 1–5, 2021.
- [116] J. Yao, D. Hong, L. Xu, D. Meng, J. Chanussot, and Z. Xu, "Sparsityenhanced convolutional decomposition: A novel tensor-based paradigm for blind hyperspectral unmixing," *IEEE Trans. Geosci. Remote Sens.*, pp. 1–14, 2021.
- [117] L. Sun, F. Wu, T. Zhan, W. Liu, J. Wang, and B. Jeon, "Weighted nonlocal low-rank tensor decomposition method for sparse unmixing of hyperspectral images," *IEEE J. Sel. Top. Appl. Earth Obs. Remote Sens.*, vol. 13, pp. 1174–1188, 2020.
- [118] L. Gao, Z. Wang, L. Zhuang, H. Yu, B. Zhang, and J. Chanussot, "Using low-rank representation of abundance maps and nonnegative tensor factorization for hyperspectral nonlinear unmixing," *IEEE Transactions* on Geoscience and Remote Sensing, pp. 1–17, 2021.
- [119] Z. Zhang, D. Liu, S. Aeron, and A. Vetro, "An online tensor robust PCA algorithm for sequential 2D data," in *IEEE Int. Conf. Acoust. Speech Signal Process.*, Mar. 2016, pp. 2434–2438.
- [120] Z. Zhang, G. Ely, S. Aeron, N. Hao, and M. Kilmer, "Novel methods for multilinear data completion and de-noising based on tensor-svd," in *IEEE Conf. Comput. Vis. Pattern Recognit.*, vol. 44, no. 9, Jun. 2014, pp. 3842–3849.
- [121] Y.-B. Zheng, T.-Z. Huang, X.-L. Zhao, T.-X. Jiang, T.-Y. Ji, and T.-H. Ma, "Tensor n-tubal rank and its convex relaxation for low-rank tensor recovery," *Inf. Sci.*, vol. 532, pp. 170–189, 2020.
- [122] J. Liu, P. Musialski, P. Wonka, and J. Ye, "Tensor completion for estimating missing values in visual data," *IEEE Trans. on Pattern Anal. Mach. Intell.*, vol. 35, no. 1, pp. 208–220, Jan. 2013.
- [123] L. De Lathauwer, B. De Moor, and J. Vandewalle, "A multilinear singular value decomposition," *SIAM J. Matrix Anal. Appl.*, vol. 21, no. 4, pp. 1253–1278, 2000.
- [124] L. R. Tucker, "Some mathematical notes on three-mode factor analysis," *Psychometrika*, vol. 31, no. 3, pp. 279–311, 1966.
- [125] F. L. Hitchcock, "Multiple invariants and generalized rank of a p-way matrix or tensor," J. Math. Phys., vol. 7, no. 1-4, pp. 39–79, 1928.
- [126] J. B. Kruskal, "Three-way arrays: rank and uniqueness of trilinear decompositions, with application to arithmetic complexity and statistics," *Linear Algebra Appl.*, vol. 18, no. 2, pp. 95–138, 1977.
- [127] L. De Lathauwer, "Decompositions of a higher-order tensor in block terms—part ii: Definitions and uniqueness," SIAM J. Matrix Anal. Appl., vol. 30, no. 3, pp. 1033–1066, 2008.
- [128] Y.-W. Wen, M. K. Ng, and Y.-M. Huang, "Efficient total variation minimization methods for color image restoration," *IEEE Trans. Image Process.*, vol. 17, no. 11, pp. 2081–2088, 2008.
- [129] S. Ono, "L₀ gradient projection," *IEEE Trans. Image Process.*, vol. 26, no. 4, pp. 1554–1564, 2017.
- [130] B. Rasti, Y. Chang, E. Dalsasso, L. Denis, and P. Ghamisi, "Image restoration for remote sensing: Overview and toolbox," *IEEE Geosci. Remote Sens. Mag.*, pp. 2–31, 2021.
- [131] T. Li and Y. Gu, "Progressive spatial-spectral joint network for hyperspectral image reconstruction," *IEEE Transactions on Geoscience* and Remote Sensing, vol. 60, pp. 1–14, 2021.
- [132] B. Zhang, S. Li, X. Jia, L. Gao, and M. Peng, "Adaptive markov random field approach for classification of hyperspectral imagery," *IEEE Geosci. Remote Sens. Lett.*, vol. 8, no. 5, pp. 973–977, 2011.
- [133] X. Wu, D. Hong, and J. Chanussot, "Convolutional neural networks for multimodal remote sensing data classification," *IEEE Trans. Geosci. Remote Sens.*, vol. 60, pp. 1–10, 2022.
- [134] B. Zhang, W. Yang, L. Gao, and D. Chen, "Real-time target detection in hyperspectral images based on spatial-spectral information extraction," *EURASIP J. Adv. Signal Process.*, vol. 2012, 07 2012.

- [135] S.-E. Qian and J. Levesque, "Target detection from noise-reduced hyperspectral imagery using a spectral unmixing approach," *Opt. Eng.*, vol. 48, 02 2009.
- [136] Q. Xie, Q. Zhao, Z. Xu, and D. Meng, "Color and direction-invariant nonlocal self-similarity prior and its application to color image denoising," *Sci. China Inf. Sci.*, vol. 63, no. 12, pp. 1–17, 2020.
- [137] Y. Peng, D. Meng, Z. Xu, C. Gao, Y. Yang, and B. Zhang, "Decomposable nonlocal tensor dictionary learning for multispectral image denoising," in *IEEE Conf. Comput. Vis. Pattern Recognit. (CVPR)*, 2014, pp. 2949–2956.
- [138] L. I. Rudin, S. Osher, and E. Fatemi, "Nonlinear total variation based noise removal algorithms," *Phys. D, Nonlinear Phenom.*, vol. 60, no. 1-4, pp. 259–268, 1992.
- [139] W. He, H. Zhang, H. Shen, and L. Zhang, "Hyperspectral image denoising using local low-rank matrix recovery and global spatial– spectral total variation," *IEEE J. Sel. Top. Appl. Earth Obs. Remote Sens.*, vol. 11, no. 3, pp. 713–729, 2018.
- [140] Y. Chang, L. Yan, H. Fang, and C. Luo, "Anisotropic spectralspatial total variation model for multispectral remote sensing image destriping," *IEEE Transactions on Image Processing*, vol. 24, no. 6, pp. 1852–1866, 2015.
- [141] H. K. Aggarwal and A. Majumdar, "Hyperspectral image denoising using spatio-spectral total variation," *IEEE Geosci. Remote Sens. Lett.*, vol. 13, no. 3, pp. 442–446, Mar. 2016.
- [142] M. Wang, Q. Wang, J. Chanussot, and D. Li, "Hyperspectral image mixed noise removal based on multidirectional low-rank modeling and spatial-spectral total variation," *IEEE Trans. Geosci. Remote Sens.*, vol. 59, no. 1, pp. 488–507, 2021.
- [143] X. Li, C. L, Y. Xu, and J. Jia, "Image smoothing via 10 gradient minimization," ACM Trans. Graph., vol. 30, no. 6, pp. 174:1–174:12, Dec. 2011.
- [144] B. Rasti, J. R. Sveinsson, and M. O. Ulfarsson, "Wavelet-based sparse reduced-rank regression for hyperspectral image restoration," *IEEE Trans. Geosci. Remote Sens.*, vol. 52, no. 10, pp. 6688–6698, 2014.
- [145] J. Liu, P. Musialski, P. Wonka, and J. Ye, "Tensor completion for estimating missing values in visual data," *IEEE Trans. on Pattern Anal. Mach. Intell.*, vol. 35, no. 1, pp. 208–220, Jan. 2013.
- [146] T.-Y. Ji, N. Yokoya, X. X. Zhu, and T.-Z. Huang, "Nonlocal tensor completion for multitemporal remotely sensed images' inpainting," *IEEE Trans. Geosci. Remote Sens.*, vol. 56, no. 6, pp. 3047–3061, 2018.
- [147] M. Srindhuna and M. Baburaj, "Estimation of missing data in remote sensing images using t-svd based tensor completion," in *Proc. ICET*, 2020, pp. 1–5.
- [148] B.-C. Gao, M. J. Montes, and C. O. Davis, "Refinement of wavelength calibrations of hyperspectral imaging data using a spectrum-matching technique," *Remote Sens. Environ.*, vol. 90, no. 4, pp. 424–433, 2004.
- [149] S. Stearns and N. Ahmed, "Digital signal analysis," *IEEE Trans. Syst. Man Cybern.*, vol. 6, pp. 724 724, 11 1976.
- [150] E. K. Antonsson and R. W. Mann, "The frequency content of gait," J. Biomech., vol. 18, no. 1, pp. 39–47, 1985.
- [151] R. G. Baraniuk, "Compressive sensing [lecture notes]," *IEEE Signal Process. Mag.*, vol. 24, no. 4, pp. 118–121, 2007.
- [152] B. Zhang, Y. Wu, B. Zhao, J. Chanussot, D. Hong, J. Yao, and L. Gao, "Progress and challenges in intelligent remote sensing satellite systems," *IEEE J. Sel. Top. Appl. Earth Obs. Remote Sens.*, vol. 15, pp. 1814–1822, 2022.
- [153] M. Golbabaee and P. Vandergheynst, "Joint trace/tv norm minimization: A new efficient approach for spectral compressive imaging," in *IEEE Int. Conf. Image Process.*, 2012, pp. 933–936.
- [154] R. Barrett, M. Berry, T. Chan, J. Demmel, J. Donato, J. Dongarra, V. Ei-jkhout, R. Pozo, C. Romine, and H. V. der Vorst, "Templates for the solution of linear systems: Building blocks for iterative methods," *SIAM*, vol. 43, 1994.
- [155] W. Cao, Y. Wang, J. Sun, D. Meng, C. Yang, A. Cichocki, and Z. Xu, "Total variation regularized tensor rpca for background subtraction from compressive measurements," *IEEE Trans. Image Process.*, vol. 25, no. 9, pp. 4075–4090, 2016.
- [156] M. Wang, Q. Wang, J. Chanussot, and D. Hong, "10-11 hybrid total variation regularization and its applications on hyperspectral image mixed noise removal and compressed sensing," *IEEE Trans. Geosci. Remote Sens.*, vol. 59, no. 9, pp. 7695–7710, 2021.
- [157] A. Karami, M. Yazdi, and G. Mercier, "Compression of hyperspectral images using discerete wavelet transform and tucker decomposition," *IEEE J. Sel. Top. Appl. Earth Obs. Remote Sens.*, vol. 5, no. 2, pp. 444–450, 2012.

- [158] L. Zhang, L. Zhang, D. Tao, X. Huang, and B. Du, "Compression of hyperspectral remote sensing images by tensor approach," *Neurocomputing*, vol. 147, pp. 358–363, 2015.
- [159] S. Yang, M. Wang, P. Li, L. Jin, B. Wu, and L. Jiao, "Compressive hyperspectral imaging via sparse tensor and nonlinear compressed sensing," *IEEE Trans. Geosci. Remote Sens.*, vol. 53, no. 11, pp. 5943– 5957, 2015.
- [160] T. Xie, S. Li, and B. Sun, "Hyperspectral compressive sensing via spatial-spectral total variation regularized low-rank tensor decomposition," in *IEEE Int. Geosci. Remote Sens. Symp.*, 2019, pp. 1963–1966.
- [161] Q. Xie, Q. Zhao, D. Meng, and Z. Xu, "Kronecker-basis-representation based tensor sparsity and its applications to tensor recovery," *IEEE Trans. on Pattern Anal. Mach. Intell.*, vol. 40, no. 8, pp. 1888–1902, 2018.
- [162] Y. Xu, Z. Wu, J. Li, A. Plaza, and Z. Wei, "Anomaly detection in hyperspectral images based on low-rank and sparse representation," *IEEE Trans. Geosci. Remote Sens.*, vol. 54, no. 4, pp. 1990–2000, 2016.
- [163] X. Kang, X. Zhang, S. Li, K. Li, J. Li, and J. A. Benediktsson, "Hyperspectral anomaly detection with attribute and edge-preserving filters," *IEEE Trans. Geosci. Remote Sens.*, vol. 55, no. 10, pp. 5600– 5611, 2017.
- [164] J. Kerekes, "Receiver operating characteristic curve confidence intervals and regions," *IEEE Geosci. Remote Sens. Lett.*, vol. 5, no. 2, pp. 251–255, 2008.
- [165] S. Khazai, S. Homayouni, A. Safari, and B. Mojaradi, "Anomaly detection in hyperspectral images based on an adaptive support vector method," *IEEE Geosci. Remote Sens. Lett.*, vol. 8, no. 4, pp. 646–650, 2011.
- [166] L. Loncan, L. B. de Almeida, J. M. Bioucas-Dias, X. Briottet, J. Chanussot, N. Dobigeon, S. Fabre, W. Liao, G. A. Licciardi, M. Simões, J.-Y. Tourneret, M. A. Veganzones, G. Vivone, Q. Wei, and N. Yokoya, "Hyperspectral pansharpening: A review," *IEEE Geosci. Remote Sens. Mag.*, vol. 3, no. 3, pp. 27–46, 2015.
- [167] H. Shen, X. Meng, and L. Zhang, "An integrated framework for the spatio-temporal-spectral fusion of remote sensing images," *IEEE Trans. Geosci. Remote Sens.*, vol. 54, no. 12, pp. 7135–7148, 2016.
- [168] L. Gómez-Chova, D. Tuia, G. Moser, and G. Camps-Valls, "Multimodal classification of remote sensing images: A review and future directions," *Proc. IEEE*, vol. 103, no. 9, pp. 1560–1584, 2015.
- [169] V. Ferraris, N. Dobigeon, Q. Wei, and M. Chabert, "Robust fusion of multiband images with different spatial and spectral resolutions for change detection," *IEEE Trans. Comput. Imag.*, vol. 3, no. 2, pp. 175– 186, 2017.
- [170] D. Hong, X. Wu, P. Ghamisi, J. Chanussot, N. Yokoya, and X. X. Zhu, "Invariant attribute profiles: A spatial-frequency joint feature extractor for hyperspectral image classification," *IEEE Trans. Geosci. Remote Sens.*, vol. 58, no. 6, pp. 3791–3808, 2020.
- [171] Y. Gu, T. Liu, and J. Li, "Superpixel tensor model for spatial-spectral classification of remote sensing images," *IEEE Trans. Geosci. Remote Sens.*, vol. 57, no. 7, pp. 4705–4719, 2019.
- [172] D. Hong, L. Gao, J. Yao, B. Zhang, A. Plaza, and J. Chanussot, "Graph convolutional networks for hyperspectral image classification," *IEEE Trans. Geosci. Remote Sens.*, vol. 59, no. 7, pp. 5966–5978, 2021.
- [173] P. Chen, B. Zhang, D. Hong, Z. Chen, X. Yang, and B. Li, "Fccdn: Feature constraint network for vhr image change detection," *ISPRS J. Photogramm. Remote Sens.*, vol. 187, pp. 101–119, 2022.
- [174] D. Hong, Z. Han, J. Yao, L. Gao, B. Zhang, A. Plaza, and J. Chanussot, "Spectralformer: Rethinking hyperspectral image classification with transformers," *IEEE Transactions on Geoscience and Remote Sensing*, vol. 60, pp. 1–15, 2022.
- [175] N. Yokoya, C. Grohnfeldt, and J. Chanussot, "Hyperspectral and multispectral data fusion: A comparative review of the recent literature," *IEEE Geosci. Remote Sens. Mag.*, vol. 5, no. 2, pp. 29–56, 2017.
- [176] Q. Wei, J. Bioucas-Dias, N. Dobigeon, and J.-Y. Tourneret, "Hyperspectral and multispectral image fusion based on a sparse representation," *IEEE Trans. Geosci. Remote Sens.*, vol. 53, no. 7, pp. 3658–3668, 2015.
- [177] M. Simões, J. Bioucas-Dias, L. B. Almeida, and J. Chanussot, "A convex formulation for hyperspectral image superresolution via subspacebased regularization," *IEEE Trans. Geosci. Remote Sens.*, vol. 53, no. 6, pp. 3373–3388, 2015.
- [178] L. Wald, T. Ranchin, and M. Mangolini, "Fusion of satellite images of different spatial resolutions: Assessing the quality of resulting images," *Photogramm. Eng. Remote Sens.*, vol. 63, pp. 691–699, 11 1997.

- [179] O. Sonnentag, J. Chen, D. Roberts, J. Talbot, K. Halligan, and A. Govind, "Mapping tree and shrub leaf area indices in an ombrotrophic peatland through multiple endmember spectral unmixing," *Remote Sens. Environ.*, vol. 109, no. 3, pp. 342–360, 2007.
- [180] E. Alcântara, C. Barbosa, J. Stech, E. Novo, and Y. Shimabukuro, "Improving the spectral unmixing algorithm to map water turbidity distributions," *Environ. Model. Softw.*, vol. 24, no. 9, pp. 1051–1061, 2009.
- [181] C. Deng and C. Wu, "Estimating very high resolution urban surface temperature using a spectral unmixing and thermal mixing approach," *Int. J. Appl. Earth Obs. Geoinf.*, vol. 23, pp. 155–164, 2013.
- [182] C. A. Hlavka and M. A. Spanner, "Unmixing avhrr imagery to assess clearcuts and forest regrowth in oregon," *IEEE Trans. Geosci. Remote Sens.*, vol. 33, no. 3, pp. 788–795, 1995.
- [183] D. B. Lobell and G. P. Asner, "Cropland distributions from temporal unmixing of modis data," *Remote Sens. Environ.*, vol. 93, no. 3, pp. 412–422, 2004.
- [184] M.-D. Iordache, L. Tits, J. M. Bioucas-Dias, A. Plaza, and B. Somers, "A dynamic unmixing framework for plant production system monitoring," *IEEE J. Sel. Top. Appl. Earth Obs. Remote Sens.*, vol. 7, no. 6, pp. 2016–2034, 2014.
- [185] J. Chi and M. M. Crawford, "Spectral unmixing-based crop residue estimation using hyperspectral remote sensing data: A case study at purdue university," *IEEE J. Sel. Top. Appl. Earth Obs. Remote Sens.*, vol. 7, no. 6, pp. 2531–2539, 2014.
- [186] N. Keshava and J. Mustard, "Spectral unmixing," *IEEE Signal Process. Mag.*, vol. 19, no. 1, pp. 44–57, 2002.
- [187] L. Ren, Z. Ma, and F. Bovolo, "A novel dual-alternating direction method of multipliers for spectral unmixing," *IEEE Geosci. Remote Sens. Lett.*, vol. 18, no. 3, pp. 528–532, 2021.
- [188] X. Wang, Y. Zhong, L. Zhang, and Y. Xu, "Spatial group sparsity regularized nonnegative matrix factorization for hyperspectral unmixing," *IEEE Trans. Geosci. Remote Sens.*, vol. 55, no. 11, pp. 6287–6304, 2017.
- [189] D. Hong, N. Yokoya, J. Chanussot, and X. X. Zhu, "An augmented linear mixing model to address spectral variability for hyperspectral unmixing," *IEEE Trans. Image Process.*, vol. 28, no. 4, pp. 1923–1938, 2019.
- [190] Z. Guo, A. Min, B. Yang, J. Chen, and H. Li, "A modified huber nonnegative matrix factorization algorithm for hyperspectral unmixing," *IEEE J. Sel. Top. Appl. Earth Obs. Remote Sens.*, vol. 14, pp. 5559– 5571, 2021.
- [191] T. Imbiriba, R. Borsoi, and J. Bermudez, "A low-rank tensor regularization strategy for hyperspectral unmixing," in *Pro. IEEE Stat. Signal Process. Workshop*, Jun. 2018, pp. 373–377.
- [192] M.-D. Iordache, J. M. Bioucas-Dias, and A. Plaza, "Sparse unmixing of hyperspectral data," *IEEE Trans. Geosci. Remote Sens.*, vol. 49, no. 6, pp. 2014–2039, 2011.
- [193] M.-D. Iordache, J. M. Bioucas-Dias, and A. Plaza, "Collaborative sparse regression for hyperspectral unmixing," *IEEE Trans. Geosci. Remote Sens.*, vol. 52, no. 1, pp. 341–354, 2014.
- [194] L. Ren, Z. Ma, F. Bovolo, and L. Bruzzone, "A nonconvex framework for sparse unmixing incorporating the group structure of the spectral library," *IEEE Trans. Geosci. Remote Sens.*, vol. 60, pp. 1–19, 2022.
- [195] L. Ren, C. Wang, P. Tang, and Z. Ma, "A dual symmetric gauss-seidel alternating direction method of multipliers for hyperspectral sparse unmixing," *Numer. Algorithms*, vol. 87, no. 2, pp. 719–754, 2020.
- [196] J. Huang, T.-Z. Huang, X.-L. Zhao, and L.-J. Deng, "Nonlocal tensorbased sparse hyperspectral unmixing," *IEEE Trans. Geosci. Remote Sens.*, vol. 59, no. 8, pp. 6854–6868, 2021.
- [197] R. Heylen, M. Parente, and P. Gader, "A review of nonlinear hyperspectral unmixing methods," *IEEE J. Sel. Top. Appl. Earth Obs. Remote Sens.*, vol. 7, no. 6, pp. 1844–1868, 2014.
- [198] Y. Altmann, M. Pereyra, and S. McLaughlin, "Bayesian nonlinear hyperspectral unmixing with spatial residual component analysis," *IEEE Trans. Comput. Imag.*, vol. 1, no. 3, pp. 174–185, 2015.
- [199] B. Yang and B. Wang, "Band-wise nonlinear unmixing for hyperspectral imagery using an extended multilinear mixing model," *IEEE Trans. Geosci. Remote Sens.*, vol. 56, no. 11, pp. 6747–6762, 2018.
- [200] M. Tang, L. Gao, A. Marinoni, P. Gamba, and B. Zhang, "Integrating spatial information in the normalized p-linear algorithm for nonlinear hyperspectral unmixing," *IEEE J. Sel. Top. Appl. Earth Obs. Remote Sens.*, vol. 11, no. 4, pp. 1179–1190, 2018.
- [201] J. Gu, T. Cheng, and B. Wang, "Reweighted kernel-based nonlinear hyperspectral unmixing with regional l₁-norm regularization," *IEEE Geosci. Remote Sens. Lett.*, pp. 1–5, 2021.

- [202] J. Yao, D. Meng, Q. Zhao, W. Cao, and Z. Xu, "Nonconvex-sparsity and nonlocal-smoothness-based blind hyperspectral unmixing," *IEEE Trans. Image Process.*, vol. 28, no. 6, pp. 2991–3006, 2019.
- [203] J. M. Bioucas-Dias and J. M. P. Nascimento, "Hyperspectral subspace identification," *IEEE Trans. Geosci. Remote Sens.*, vol. 46, no. 8, pp. 2435–2445, 2008.
- [204] J. Nascimento and J. Dias, "Vertex component analysis: a fast algorithm to unmix hyperspectral data," *IEEE Trans. Geosci. Remote Sens.*, vol. 43, no. 4, pp. 898–910, 2005.