CHARLES JIN^{*}, MIT, US PHITCHAYA MANGPO PHOTHILIMTHANA, Google, US SUDIP ROY^{*}, Cohere, US

Neural architecture search (NAS) has become an increasingly important tool within the deep learning community in recent years, yielding many practical advancements in the design of deep neural network architectures. However, most existing approaches operate within highly structured design spaces, and hence (1) explore only a small fraction of the full search space of neural architectures while also (2) requiring significant manual effort from domain experts. In this work, we develop techniques that enable efficient NAS in a significantly larger design space. In particular, we propose to perform NAS in an abstract search space of program properties. Our key insights are as follows: (1) an abstract search space can be significantly smaller than the original search space, and (2) architectures with similar program properties should also have similar performance; thus, we can search more efficiently in the abstract search space. To enable this approach, we also introduce a novel efficient synthesis procedure, which performs the role of concretizing a set of promising program properties into a satisfying neural architecture. We implement our approach, α NAS, within an evolutionary framework, where the mutations are guided by the program properties. Starting with a ResNet-34 model, α NAS produces a model with slightly improved accuracy on CIFAR-10 but 96% fewer parameters. On ImageNet, α NAS is able to improve over Vision Transformer (30% fewer FLOPS and parameters), ResNet-50 (23% fewer FLOPS, 14% fewer parameters), and EfficientNet (7% fewer FLOPS and parameters) without any degradation in accuracy.

 $\label{eq:ccs} \texttt{CCS Concepts:} \bullet \textbf{Software and its engineering} \rightarrow \textbf{Search-based software engineering}; \bullet \textbf{Computing methodologies} \rightarrow \textit{Neural networks}.$

Additional Key Words and Phrases: Neural Architecture Search, Program Synthesis, Abstract Interpretation

ACM Reference Format:

Charles Jin, Phitchaya Mangpo Phothilimthana, and Sudip Roy. 2022. Neural Architecture Search using Property Guided Synthesis. *Proc. ACM Program. Lang.* 6, OOPSLA2, Article 166 (October 2022), 50 pages. https://doi.org/10.1145/3563329

1 INTRODUCTION

Neural architecture search (NAS) is a class of techniques that aims to automate the process of designing neural network architectures [Zoph and Le 2017]. Specifically, rather than relying on fully hand-designed neural architectures, which is time-consuming and subject to human biases and failures, NAS proposes to automatically search for neural architectures within a search space. These approaches have yielded significant improvements in both raw accuracy and navigating the trade-off with other metrics of practical interest such as parameter count and latency.

Despite many recent successes, however, the general NAS problem presents many key technical challenges that have yet to be fully addressed. First, the search space of deep neural networks is prohibitively large. Even if the high-level structure of a network is fixed, one still needs to select

*Work performed while at Google Research.

Authors' addresses: Charles Jin, CSAIL, MIT, Cambridge, MA, US, ccj@csail.mit.edu; Phitchaya Mangpo Phothilimthana, Google Research, Google, Mountain View, CA, US, mangpo@google.com; Sudip Roy, Cohere, Palo Alto, CA, US.

Permission to make digital or hard copies of part or all of this work for personal or classroom use is granted without fee provided that copies are not made or distributed for profit or commercial advantage and that copies bear this notice and the full citation on the first page. Copyrights for third-party components of this work must be honored. For all other uses, contact the owner/author(s).

© 2022 Copyright held by the owner/author(s). 2475-1421/2022/10-ART166 https://doi.org/10.1145/3563329 166

between operation variants (e.g., various types of convolutions) and parameter settings (e.g., filter sizes, layer widths, layer depths). Second, good architectures are extremely sparse, i.e., a randomly constructed network is unlikely to perform well. Finally, evaluating candidate architectures is also computationally expensive, as evaluation generally involves training the proposed network to convergence on a target dataset from scratch.

To contend with these challenges, most existing approaches are specialized for highly structured search spaces. For instance, a common strategy is to first manually specify a fixed architecture, then use NAS to tune selected parameters of the operators (e.g., depths and filter sizes) [He et al. 2018; Li et al. 2020; Liu et al. 2018b,a; Tan and Le 2019, 2021; Zoph et al. 2018]. It has been observed that such restricted search spaces also tend to bypass the second challenge, i.e., even randomly selected networks perform quite well [Bender et al. 2020; Li and Talwalkar 2020; Yu et al. 2019].

However, imposing such structure comes at a direct cost of the expressiveness of the search space, and generalizing prior approaches to unstructured search space is an open problem. Indeed, while existing approaches have delivered impressive results when used to tune existing architectures, to date, major architectural changes (AlexNet [Krizhevsky et al. 2012], ResNet [He et al. 2016], Transformers [Vaswani et al. 2017], etc.) have still been driven by the insight of human researchers.

More recently, several new approaches to NAS have been proposed that avoid the need to define a highly structured search space by iteratively mutating a randomly selected subgraph inside a neural network architecture, using an evolutionary search mechanism [Real et al. 2019, 2020; So et al. 2021]. Given the number of possible operations, each with different functional and performance characteristics, directly generating a random subgraph is unlikely to perform well in place of the original subgraph. To counteract this, prior approaches limit the scope of their mutations to only small changes. For instance, Primer [So et al. 2021] uses mutations such as changing a single parameter in a random operation, or swapping two nearby operations. However, restricting the mutations to small changes requires many iterations to discover high-quality, novel architectures, and in many cases, the search may struggle to escape local minima.

1.1 Our Approach

In this work, we present a new evolutionary approach to NAS. Prior methods evolve new architectures by applying small stochastic mutations directly on the computation graphs of deep neural networks. Each such mutation produces a new architecture, which is evaluated for accuracy, then inserted into the population as a potential starting point for future mutations.

In contrast, our approach is able to progress through the search space significantly faster by making high-quality, substantial changes to the architecture in each mutation step. To achieve this, we propose to perform the mutations in an *abstract space of program properties*. We identify the following objectives that guide the design of our program properties:

- (1) By mapping multiple concrete architectures to the same set of program properties, the abstract search space can be significantly smaller in size than the original search space.
- (2) Architectures that have similar program properties should also have similar performance. This enables search algorithms which rely on an assumption of locality in the search space (e.g, hill-climbing or evolutionary algorithms) to be applied to the unstructured search space.

Our approach, named α NAS, begins by selecting a random subgraph of the computation graph for mutation. Then, we infer a set of program properties for the selected subgraph, and apply stochastic mutations on the properties of the subgraph. Finally, we synthesize a new subgraph that satisfies the mutated properties, and insert the new subgraph in place of the old subgraph to produce a new architecture.

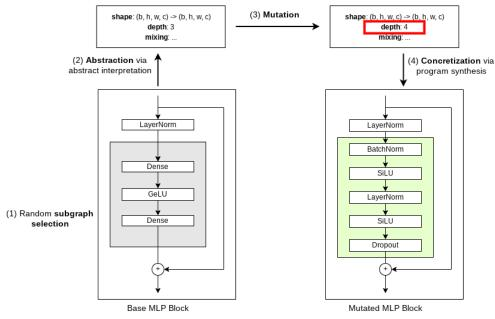


Fig. 1. Our approach proposes a new neural network architecture by (1) randomly selecting a subgraph of an existing architecture, (2) inferring program properties of the subgraph, (3) mutating the program properties, and (4) synthesizing a new subgraph that satisfies the mutated program properties. We apply these four steps iteratively. This particular mutation is found during our ImageNet experiment when starting from a Vision Transformer architecture. A descendant of this model (consisting of 4 total mutations) ultimately decreases FLOPS and parameter count by 28% and 30% respectively, while slightly increasing accuracy.

Fig. 1 illustrates an example of a mutation synthesized by α NAS during the evolution of the Vision Transformer architecture [Dosovitskiy et al. 2021] for image classification. To perform this mutation, we first select a random subgraph from the computation graph of the *parent* architecture (step 1, Fig. 1; the selected subgraph is enclosed in a gray box). Next, we abstract the subgraph into a set of *program properties* (step 2, Fig. 1). Since deep neural network graphs can be computationally expensive to execute, one crucial requirement is that our properties can be inferred *statically*, that is, without executing the computations on real data. Of course, it is also important that the abstract properties capture semantically relevant information about the underlying computation. For instance, our most basic property is the *depth* of the subgraph in terms of the number of alternating linear and nonlinear layers; here, the selected subgraph has a depth of 3.

We then apply stochastic mutations at the level of abstract program properties to obtain new program properties (step 3, Fig. 1; the mutated depth property is marked by a red box). The mutated properties are concretized back into a subgraph (step 4, Fig. 1). Finally, the new subgraph is inserted in place of the original subgraph (marked by the green box), yielding a new, mutated architecture (called a *child*), which is ready to be evaluated and added to the population for the next round of evolution. Note that our search space contains over 1402 possible operations for each node. To satisfy the new depth property of 4, the synthesized subgraph must contain at least 4 operations, yielding *over 3.8 billion legal subgraphs*. In order to perform the concretization efficiently, in Section 4 we propose a novel program synthesis algorithm. Using our techniques, synthesizing the subgraph in Fig. 1 (with 5 nodes) took only 88 seconds—a fraction of the time needed to evaluate the resulting architecture (which involves training the model on a dataset).

The mutation displayed in Fig. 1 is ultimately a part of the 278th individual (evolved using 4 total mutations) that improves the baseline architecture by decreasing FLOPS by 28% and parameter count by 30%, while slightly increasing accuracy. Note that this single mutation is equivalent to 8 steps in the concrete space using previous techniques like Primer. Hence, the primary benefit of our approach is that a single mutation in the abstract space can result in a new architecture that would otherwise require many individual concrete mutations to achieve. Intuitively, by requiring the synthesized subgraph to satisfy similar properties to the original subgraph, our search is biased toward high quality replacements. By enabling larger mutations, our method is able to explore new architectures far more quickly, and requires substantially fewer iterations of evolutionary search compare to prior approaches; in our experiments, we only require evolving 800 individuals to produce a population of novel, high quality architectures for image classification on the ImageNet dataset, whereas Primer evolves nearly 25,000 individuals on the task of language modeling.

1.2 Our Contributions

Our first contribution is a set of program properties defined over arbitrary neural architectures, which constitute the abstract search space in which the search is performed. In particular, we introduce the *shape*, *depth*, and *mixing* properties for neural networks in Section 3. We also describe efficient algorithms for inferring these program properties; crucially, we infer these properties statically, which enables the inference to occur exclusively on a CPU host, decoupling the costly evaluation process from the rest of the search procedure.

Our second contribution is an efficient synthesis procedure, which accepts a set of program properties and returns a satisfying neural architecture. In general, inverting an abstraction function is nontrivial; in the worst case, the only technique which is guaranteed to succeed is a bruteforce search that enumerates all possible architectures and returns the first satisfying architecture. However, by carefully crafting our synthesis procedure to leverage a notion of distance to the program properties, our procedure is able to synthesize a satisfying architecture exponentially faster than the naïve enumerative strategy.

To empirically validate our approach, we implement our techniques within a basic evolutionary search and evaluate performance on image classification tasks.¹ Starting with a ResNet-34 model on the CIFAR-10 dataset, α NAS produces a model with slightly improved accuracy but 96% fewer parameters. On the ImageNet dataset, α NAS is able to improve over Vision Transformer (30% fewer FLOPS and parameters), ResNet-50 (23% fewer FLOPS, 14% fewer parameters), and EfficientNet (7% fewer FLOPS and parameters) without any degradation in accuracy. When compared against the current state-of-the-art search mechanisms from Primer [So et al. 2021] and AutoML-Zero [Real et al. 2020], α NAS discovers significantly more Pareto optimal models.

2 PROBLEM FORMULATION

This section begins with a brief introduction of deep neural network architectures, then describes how we formulate the problem of searching for new neural architectures as a program synthesis task by treating deep neural networks as programs. The remaining subsections formalize the setting for our synthesis algorithm.

2.1 Deep Neural Network Architectures

Deep neural networks (DNNs) are a family of models composed of layers of artificial neurons. Here we describe the most basic architecture, a simple feedforward multilayer perceptron (MLP). The input to the first layer is often some sensory data, such as an image; for subsequent layers,

¹Code is available at https://github.com/google-research/google-research/tree/master/abstract_nas.

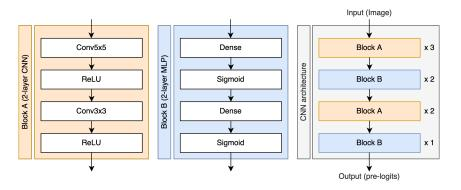


Fig. 2. A toy example of a convolutional neural network architecture for image classification. The final architecture (right) is composed of two different types of blocks (left, middle), with repetitions annotated on the far right. Not shown is the classification head, which projects the "Output (pre-logits)" through a fully-connected layer to the number of classes followed by a softmax layer, yielding the final class probabilities.

the inputs are the outputs of the neurons in the previous layer. Each neuron first computes a weighted combination of its inputs, where the weights are learnable parameters. The result is then passed through an element-wise nonlinearity, called an activation function; this becomes the output of the neuron, to be consumed by the next layer. The output of the final layer of neurons is the output of the neural network. Such an architecture is "deep" when it contains many layers alternating linear functions with nonlinear activations. Each layer is differentiable, so the entire network is trainable using gradient descent via the back-propagation algorithm. Depending on the problem domain, some common variations include selecting different nonlinearities, constraining the inputs of a neuron to a subset of the previous layer (e.g., convolutional neural networks, which use convolutions), or supporting additional types of operations (e.g., normalization layers).

Representing DNNs. Since each neuron in a layer has the same functional form, we can concisely represent each layer of an MLP as a sequence of operations (e.g., a dense linear layer followed by a sigmoid activation); the complete architecture is represented by the full sequence of operations over every layer. Additionally, modern deep neural network architectures are often composed of repeated blocks, where each block consists of a fixed sequence of operations. These blocks are then stacked in sequence to produce the final architecture. Fig. 2 displays a toy example of a convolutional neural network architecture, composed of several repeated blocks. More generally, we can represent more complex (i.e., nonfeedforward) architectures as a computation graph, where nodes are operations and the directed edges represent dataflow relationships (cf. Fig. 13).

From Neural Architecture Search to Program Synthesis. NAS is the problem of automatically searching for novel neural architectures, given some performance objectives. For instance, we may want to search for CNN architectures that maximize accuracy on the CIFAR-10 dataset. By representing neural architectures as computation graphs, this paper casts the problem of neural architecture search as a program synthesis task. More specifically, we treat computation graphs as programs, and perform the search by synthesizing new programs. The remainder of this section presents a formal setting for synthesis based on *program properties*. In Section 3, we propose program properties that can be leveraged to guide the synthesis procedure toward architectures with better performance, thereby enabling us to apply program synthesis techniques to NAS.

2.2 Program Properties

Program properties form the basis of our synthesis problem. We denote the arbitrary, fixed space of programs as \mathcal{P} .

Definition 2.1. A **program property** $\Pi = (\mathcal{V}, \leq, \alpha)$ over the space of programs \mathcal{P} consists of a set \mathcal{V} of *program property values*, with a partial order relation \leq over \mathcal{V} , and an *abstraction function* $\alpha : \mathcal{P} \mapsto \mathcal{V}$ that maps programs to property values.

Definition 2.2. A program $p \in \mathcal{P}$ satisfies a program property value $v \in \mathcal{V}$, denoted $p \models v$, if $\alpha(p) \ge v$.

For instance, the previous section introduces a depth property for deep neural networks. This property takes values \mathcal{V} in the nonnegative integers, where \leq is the usual relation on integers, and α maps a subgraph to its depth. For a feedforward neural network, the depth is simply the number of alternating linear and nonlinear operators in the network, and a subgraph satisfies the depth program property value *d* if its depth is at least *d*.

We can immediately generalize this definition to a setting where we are given a set of program properties $\mathbb{P} = \{\Pi_i = (\mathcal{V}_i, \leq_i, \alpha_i)\}_{i=1}^N$:

Definition 2.3. A program $p \in \mathcal{P}$ satisfies a set of program property values $S = \{v_i \mid v_i \in \mathcal{V}_i\}_{i=1}^N$, denoted $p \models S$, if for every $v_i \in S$, we have that $p \models v_i$.

We usually drop the subscript *i* of the partial ordering \leq_i when it is clear from context.

2.3 Program Synthesis

Program transformations are the basic unit of our synthesis algorithm. We formalize the task of program synthesis as the problem of producing a sequence of transformations that transforms some initial program p_0 into a program p^* satisfying the desired program properties *S*.

Definition 2.4. A program transformation $t \in \mathcal{T} : \mathcal{P} \mapsto \mathcal{P}$ is a map from programs to programs.

Definition 2.5. The synthesis task (p_0, v) is **feasible** if there exists some sequence $t_1, \ldots, t_n \in \mathcal{T}$ such that $(t_n \circ \cdots \circ t_1)(p_0) \models S$.

In this work, we will always take the initial program p_0 to be the identity program: id(x) = x for all inputs x. We will also assume that \mathcal{T} is freely generated (via composition) by a known, finite set E of **primitive transformations**, i.e., $\mathcal{T} = E^*$. For synthesizing subgraphs of deep neural networks, the primitive transformations E consist of appending one of the basic operations to the partial subgraph. Given any set of program properties values S, our synthesizer incrementally appends operations *without backtracking*, until the resulting program satisfies the given properties. The key to ensuring progress is defining an appropriate notion of *distance* from programs to the desired property, such that we can always decrease the distance by selecting a transformation from a small fixed subset $T \subset \mathcal{T}$. Hence, each step of the synthesis algorithm simply enumerates over the transformations in T, and selects a transformation that is guaranteed to decrease the distance. This process is repeated until the subgraph achieves a distance of 0, satisfying the target property.

For instance, to satisfy the depth property in Fig. 1, we can simply alternate between appending linear and nonlinear operations. Clearly, this strategy can always increase the depth of the subgraph until the property is satisfied. Our main insight is that this seemingly simple procedure also applies to program properties with more complex semantics. As each step of synthesis progressively brings the program closer to satisfying the property, we call our technique **progressive program synthesis**. Crucially, the runtime of this algorithm is *linear* in the length of the synthesized subgraph, whereas the number of possible subgraphs is *exponential* in the length.

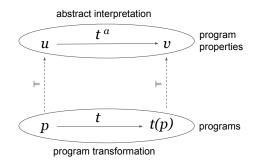


Fig. 3. The key soundness property of abstract interpretation: $t^{\alpha}(u) = v$ implies that $\forall p \models u, t(p) \models v$. Superscript α denotes the abstract interpretation of transformation t with respect to a program property Π .

2.4 Property Inference

 α NAS performs property inference (α) during the abstraction and synthesis phases (steps 2 and 4 in Fig. 1, respectively). During abstraction, we infer the properties of the selected subgraph only once. During synthesis, however, our algorithm relies on inferring the properties of each partially synthesized program after applying some transformation *t*.

To infer program properties efficiently, we extend the semantics of α from programs $p \in \mathcal{P}$ to transformations $t \in \mathcal{T}$. The idea is that if we already know $\alpha(p) = v$, instead of computing $\alpha(t(p))$ from scratch, we can leverage the partial result v and compute the effects of t on v abstractly. We formalize this intuition using the theory of *abstract interpretation* for transformations. In particular, when computing the effects of a program transformation $t \in \mathcal{T}$ on a program property value v, we need to preserve the soundness of the \models relationship in the following sense:

Definition 2.6. Given a program property $\Pi = (\mathcal{V}, \leq, \alpha)$, an **abstract interpretation** of a program transformation $t \in \mathcal{T}$ is a map $t^{\alpha} : \mathcal{V} \mapsto \mathcal{V}$ such that $t^{\alpha}(u) = v$ implies $\forall p \models u, t(p) \models v$.

Henceforth, we use the superscript α to identify transformations t over concrete subgraphs with an abstract interpretation t^{α} over program properties. Fig. 3 illustrates the key soundness property of abstract interpretation as a commutative diagram.

3 PROGRAM PROPERTIES FOR NEURAL ARCHITECTURE SEARCH

In this section, we present the set of program properties used by α NAS to guide the neural architecture search. Before identifying the specific properties, we first elaborate on our main considerations in defining such properties for NAS.

As outlined in Section 1.1, a key step in evolutionary NAS is how architectures are mutated over the course of the search. Thus, it is essential to generate mutations that, on expectation, yield a better child architectures. Since our approach involves inferring the properties of the original subgraph, mutating these properties, then synthesizing a new subgraph from the mutated properties, choosing the right set of properties is critical.

Specifically, our objectives in designing the program properties are threefold:

(1) The abstract space is smaller because multiple concrete architectures are mapped to a single set of properties. However, the abstraction function should also be well-aligned with our search objective, i.e., architectures that are mapped to the same point in the abstract space should have similar performance characteristics.

- (2) Since each point in abstract space represents multiple concrete architectures, small steps in the abstract space represent large steps in the original concrete space; but for the abstraction to be useful, we want small changes in the abstract space to preserve at least some of the performance characteristics in the concrete space—otherwise, there is no structure for the search mechanism to leverage.
- (3) Since the substitution step involves both inferring program properties for a candidate subgraph, and synthesizing an alternate subgraph based on mutated properties, both of these steps must be computationally efficient.

In particular, the first two points are desiderata that relate the program properties to the semantics of deep neural network architectures. To this end, we propose the following characterization of what constitutes a deep neural network:

Definition 3.1. A **deep neural network** is a function containing alternating layers of linear and nonlinear functions.

The linear functions include layers such as convolutional, dense, and fully-connected layers, while the nonlinear functions consist of activation functions such as ReLU, sigmoid or tanh. This description sufficiently captures the simplest type of deep neural network: the feedforward MLP. It follows that any abstract search space for DNNs should be expressive enough to capture this key characteristic. For instance, our properties should be able rule out the following degenerate architectures, which are valid programs in our search space, but do not satisfy the basic definition above:

- (1) a sequence of activation functions, without any linear layers in between;
- (2) a sequence of linear layers, without any activations in between;
- (3) an alternating sequence of pooling layers and activation functions.

Note that the last example technically consists of alternating layers of linear and nonlinear functions, but lacks expressivity from a functional perspective, as it has no trainable parameters and therefore can be used to represent only a very restricted class of functions. This motivates our approach, which is to capture this characterization from the perspective of mathematical functions. In the remainder of this section, we describe formally the subgraph properties we propose in this work, as well as the associated efficient inference algorithms based on abstract interpretation. For clarity of presentation, we assume that the subgraphs have only a single input and output; to generalize our definitions to subgraphs with multiple inputs or multiple outputs, we simply compute the property for every input-output pair.

3.1 Mixing Property

The mixing property captures key information about the expressivity of a subgraph *as a linear operator*. Intuitively, if a subgraph consists purely of linear operators (and hence is linear as a whole), then each element of the output is a linear combination of elements in the input; the mixing property summarizes information about which elements of the input have nonzero coefficients in the linear combination.

An example. Consider a 3×3 convolutional layer:

$$O[b, c_o, w_o, h_o] = \sum_{c_i=0}^{C_i} \sum_{k_h=-1}^{1} \sum_{k_w=-1}^{1} I[b, c_i, w_o + k_w, h_o + k_h] * K[c_o, c_i, k_w + 1, k_h + 1]$$
(1)

Proc. ACM Program. Lang., Vol. 6, No. OOPSLA2, Article 166. Publication date: October 2022.

and a dense layer:

$$O[b, c_o, w_o, h_o] = \sum_{c_i=0}^{C_i} I[b, c_i, w_o, h_o] * W[c_o, c_i]$$
(2)

where O is the output tensor, I is the input tensor, K is the kernel of the convolution, and W is the weight matrix of the dense layer.

Intuitively, we want to capture the fact that the 3×3 convolutional layer is strictly more expressive than a dense layer, since the dense layer is just a special case of the 3×3 convolution where only the middle element of the convolutional filter is nonzero, i.e., any dense layer can be written as a convolutional layer (but not vice-versa). Another way to express this observation is that every output element of a convolutional layer depends on a full slice of the input channel dimension, as well as *many* elements of the input spatial dimension; however every output element of a dense layer depends on a full slice of the input spatial dimension, but only a *single* element of the input spatial dimension. Similarly, fully connected layers are strictly more expressive than both convolutional and dense layers. We formalize these intuitions in the mixing property, which is composed of two subproperties.

3.1.1 Pairing subproperty. The pairing subproperty captures coarse-grained information about which *dimensions* of the input tensor contribute to which *dimensions* of the output tensor. For instance, consider a convolutional layer applied to an input with two spatial dimensions and one channel dimension (e.g., a standard 2D image with three color channels). Then the channel dimension of the output depends on the channel dimension of the input; however, the channel dimension of the output does not depend on the spatial dimensions of the input, because the convolutional kernel has a limited receptive field in the spatial dimensions.

More explicitly, given an input tensor and an output tensor, we say the operation pairs a dimension of the input and a dimension of the output if, given a fixed slice of the output along the output dimension, there is at least one element for each position in the input dimension which contributes to the computation of the output slice.

The formal definition is as follows. Let f be a tensor-valued function which maps an input tensor A of size (a_1, \ldots, a_n) to an output tensor B of size (b_1, \ldots, b_m) . In other words, for any element $B[o_1, \ldots, o_m]$, where $1 \le o_k \le b_k$ for all $1 \le k \le m$, we have a real-valued function f_{o_1,\ldots,o_m} over n-dimensional tensor inputs A such that

$$B[o_1, \dots, o_m] = f_{o_1, \dots, o_m}(A)$$
(3)

Definition 3.2. An element $A[i_1, ..., i_n]$ (where $1 \le i_k \le a_k$ for all $1 \le k \le n$) of the input tensor **contributes to** the computation of the element $B[o_1, ..., o_m]$ of the output tensor if

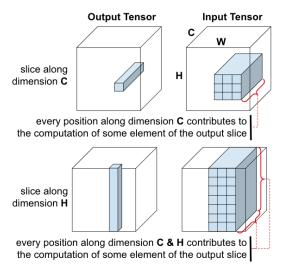
$$\frac{\partial f_{o_1,\dots,o_m}}{\partial A[i_1,\dots,i_n]}(A) \neq 0 \tag{4}$$

i.e., the partial derivative as a function of A is not identically zero.

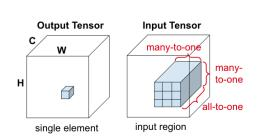
Note that if f is a linear function, then the formula for $B[o_1, \ldots, o_m]$ can be expressed as a linear combination over the elements of A, and the partial derivative of f_{o_1,\ldots,o_m} with respect to $A[i_1,\ldots,i_n]$ is just the coefficient of $A[i_1,\ldots,i_n]$ in the linear combination.

Definition 3.3. The **preimage** of the function f, denoted as f^{-1} , is a map from sets of output elements to sets of input elements, and is defined as follows. Let $S = \{B[o_{1,j}, \ldots, o_{m,j}]\}_{j \in J}$ be a set of output elements, indexed by the set J. If S consists of a single element $B[o_1, \ldots, o_m]$, then $f^{-1}(S)$

166:9



(a) Pairing dimensions. Top: the input dimension C is paired with the output dimension C. Bottom: the input dimensions C and H dimensions get paired with the output dimension H.



(b) Locality. The input dimension C has all-to-one locality with the paired output dimensions. The input dimensions H and W have many-to-one localities with the paired output dimensions.

Fig. 4. Determining the mixing property of a 3×3 convolutional layer when applied to a 2D image (H x W) with a channel (C) dimension.

is the set of all input elements that contribute to the computation of $B[o_1, \ldots, o_m]$. Otherwise,

$$f^{-1}(S) = \bigcup_{j \in J} f^{-1}(\{B[o_{1,j}, \dots, o_{m,j}]\})$$
(5)

Definition 3.4. Given a tensor *B* of shape (b_1, \ldots, b_m) , a **slice** along the k^{th} dimension, specified by m - 1 indices $\{o_1, \ldots, o_{k-1}, o_{k+1}, \ldots, o_m\}$, is the set of elements

$$B[o_1, \dots, o_{k-1}, \bullet, o_{k+1}, \dots, o_m] = \bigcup_{o=1}^{b_k} B[o_1, \dots, o_{k-1}, o, o_{k+1}, \dots, o_m]$$
(6)

Definition 3.5. The function f pairs the l^{th} dimension of the input tensor A with the k^{th} dimension of the output tensor B if there exists a slice S_B of the output tensor along the k^{th} dimension such that the preimage f^{-1} of S_B contains one element in every position along the l^{th} dimension of the input, i.e., for every $1 \le i \le a_l$, there exists $i_1, \ldots, i_{l-1}, i_{l+1}, \ldots, i_n$ such that $A[i_1, \ldots, i_{l-1}, i_{l+1}, \ldots, i_n] \in f^{-1}(S_B)$.

Fig. 4a illustrates how the pairing subproperty of a convolutional layer is determined for a standard 2D image with an additional channel dimension. We can collect the pairing property over all pairs of input and output dimensions into a matrix in the manner of Fig. 5a, which summarizes the complete pairing subproperty of a convolutional layer for a batch of 2D images.

3.1.2 Locality subproperty. Consider again a dense layer versus a convolutional layer. The convolutional layer has the same pairing subproperty as the dense layer. The locality subproperty captures a more fine-grained notion of the contributing elements which distinguishes the two operation types. In particular, the pairing subproperty considers the preimage of *slices* to capture

Proc. ACM Program. Lang., Vol. 6, No. OOPSLA2, Article 166. Publication date: October 2022.

		In			
		В	Η	W	С
Out	В	1	0	0	1
	Η	0	1	0	1
	W	0	0	1	1
	С	0	0	0	1

(a) Pairing. "1" indicates a pairing and "0" indicates no pairing. For instance, the output batch dimension is paired with the input channel dimension.

		In			
		В	Н	W	С
Out	В	0	х	х	а
	Η	х	m	х	а
	W	х	х	m	а
	С	х	х	х	а

(b) Locality + pairing. The entries are all-to-one (a), many-to-one (m), and one-to-one (o) locality, or no pairing (x). For instance, the output H dimension depends on the input H dimension with m locality.

Fig. 5. Matrices representing the mixing property of a 3×3 convolutional layer with a batch dimension (B).

the relationships *between* input and output dimensions, whereas the locality subproperty uses the preimage of a single *element* of the output to determine relationships *within* input dimensions.

We distinguish between all-to-one, many-to-one, and one-to-one localities. For instance, a dense layer has a one-to-one locality within the spatial dimensions and an all-to-one locality within the channel dimensions, while a convolution has a many-to-one locality within the spatial dimensions and an all-to-one locality within the channel dimensions. We have the following formal definition:

Definition 3.6. The **locality** of a function f with respect to the k^{th} dimension of the input is:

- (1) **all-to-one**, if there exists an element indexed by $\{o_1, \ldots, o_m\}$ of the output tensor *B* whose preimage $S_A = f^{-1}(\{B[o_1, \ldots, o_m]\})$ contains one element in **every** position along the k^{th} dimension of the input tensor, i.e., for every $1 \le i \le a_k$, there exists indices $i_1, \ldots, i_{k-1}, i_{k+1}, \ldots, i_n$ such that $A[i_1, \ldots, i_{k-1}, i, i_{k+1}, \ldots, i_n] \in S_A$;
- (2) **many-to-one**, if f is not all-to-one and there exists an output element whose preimage contains elements in *more than one* positions along the k^{th} dimension of the input tensor;
- (3) **one-to-one**, if every element of the output tensor has a preimage that contains elements in *exactly one* position along the k^{th} dimension of the input tensor.

Clearly, any (non-constant) input dimension is exactly one of all-to-one (a), many-to-one (m), or one-to-one (o). Fig. 4b illustrates how the locality subproperty of a convolutional layer is determined. For a given operation, the locality subproperty is computed for each dimension of the input.

3.1.3 Mixing property. Similar to the pairing subproperty, we represent the full mixing property as a matrix. However, we replace the paired entries ("1") with the locality (o, m, a) of the corresponding input dimension; entries which are not paired ("0") are replaced by the additional symbol x. Fig. 5b displays the full mixing property of a convolutional layer (with an additional batch dimension); a dense layer would have the same matrix, except the many-to-one entries in the spatial dimensions would be replaced by one-to-one entries. Notice that this representation does indeed capture both the pairing and locality subproperties; we chose this representation to simplify the abstract interpretation of the mixing property given by Lemma 3.7.

We define the following partial order \leq on the mixing property: $P \leq Q$ if and only if (1) P and Q have the same number of input and output dimensions and (2) $P \leq Q$ element-wise on all input-output pairs, where x < 0 < m < a. The partial order succinctly captures the desired relationship between dense, convolutional, and fully connected layers, where < corresponds to "less expressive".

Note that the locality subproperty cannot differentiate between an identity operation and a transpose operation, and more generally, any operation that simply reshapes its input; for that

we must use the pairing subproperty. Conversely, the pairing property does not differentiate between a dense layer and a convolutional layer, while the locality subproperty does. Hence, the two subproperties are complementary, and their combination in the mixing property gives a more complete view of the subgraph as a linear operator.

Concrete Inference. We first describe how to infer the mixing property of an operation using concrete values. The key is that the "contributes to" relationship between input and output elements is defined using gradients; since our domain comes with built-in auto-differentiation, we can leverage the existing functionality to infer the mixing property. More explicitly, for the pairing subproperty, we compute the gradient of a slice of the output tensor with respect to the input tensor by summing along the slice of the output tensor. Any entries in the input tensor with nonzero gradients are said to contribute to the slice. Evaluating the locality subproperty is similar, except that we compute the gradient of the input with respect to a single element of the output.

We additionally exploit the regularity of the individual operations used to construct deep neural network graphs to simplify the inference procedure. Namely, the "contributes to" relationship for the primitive operations is equivalent for all slices and elements away from the boundaries; hence, we can efficiently compute the pairing and locality subproperties (or more precisely, a fairly tight lower bound for the subproperties) by evaluating them at only the *center* slice and element, rather than taking the maximum over *all* slices and elements, respectively.

Abstract Interpretation. We next describe an abstract interpretation of the mixing property. Let α_M denote the property inference function which maps concrete subgraphs to their mixing properties. Consider two programs p and q. We will treat q as the program transformation (appending q to p) for which we want to derive an abstract interpretation, i.e., we would like to infer a lower bound for $\alpha_M(q \circ p)$ given $\alpha_M(p) = u$ without direct access to p.

Recall that a mixing property is represented by a matrix with elements x, o, m, a, (cf. Fig. 5b). The abstract interpretation q_M^{α} can be defined as a matrix multiplication on u and $\alpha_M(q)$.

LEMMA 3.7. $q_M^{\alpha}(u) := \alpha_M(q) \times u$ is an abstract interpretation of q, where \times is a matrix multiplication with + and * defined over the elements {x, o, m, a} as: $y + z = \max(y, z)$; and y * z is given by the look-up table in Fig. 6.

We defer the proof to the Appendix D.1. Finally, to actually infer the mixing property of a subgraph, we first infer the properties of each concrete operation within the subgraph, and then compose them using the abstract interpretation. To reduce overhead, we also cache the properties for each unique operation by hashing its specification (e.g., operation type and parameter values).

3.2 Depth Property

To complement the mixing property, which captures the expressivity of a subgraph as a linear operator, the depth property captures the properties of the subgraph as a *nonlinear* function. More specifically, given an input and an output of a subgraph, the depth property specifies the maximum depth over all paths from the input to the output, where the depth of a path is defined as the number of alternating linear and nonlinear operations along that path. Fig. 7 gives an example of computing the depth property for a subgraph.

The depth property takes property values in the nonnegative integers. The partial order \leq is just the usual ordering on integers. In other words, given a depth property value *d*, any subgraph whose depth property value matches or exceeds *d* is said to satisfy the depth property.

Concrete Inference. An operation f is linear if af(x) + bf(y) = f(ax + by) for all scalars a, b and inputs x, y. Hence, one way to infer whether a single operation is linear is to simply take x, y to



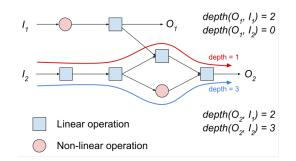


Fig. 6. Definition of y * z over the elements {x, o, m, a}, representing the locality property, used in Lemma 3.7

Fig. 7. Depth property of a subgraph with inputs I_1 , I_2 and outputs O_1 , O_2 . The depth to O_1 from I_2 is defined to be 0 since there is no path from I_2 to O_1 . Since there are two paths from I_2 to O_2 , depth(O_2 , I_2) is the max of the two paths.

be the inputs to the operation f in the original computation graph as produced by two random batches of inputs to the full graph, and check whether the above equation holds for scalar a, b. However, as specifying whether an operation is linear or nonlinear is relatively simple and does not impose undue burden upon the programmer, we chose to manually specify, for each operation, whether it is linear to avoid additional inference overheads at synthesis time.

Abstract Interpretation. Our programs are represented as a directed acyclic computation graph, flattened via topological sort. Hence, given a mapping of primitive operations to their linear property, we simply scan all the nodes in topological order to compute the depth property for every pair of inputs and outputs in a single pass.

3.3 Shape Property

The shape property specifies the shape of every output of the subgraph, given a shape for every input of the subgraph. More explicitly, for any program p, the abstract interpretation p_S^{α} maps an input shape $u = (i_1, \ldots, i_n)$ to an output shape $v = (o_1, \ldots, o_m)$, where given any tensor I with shape u, the output tensor O = p(u) has shape v. We use JAX's built-in shape inference to easily infer the shape property without executing the graph on any realized input tensors.

3.4 Example

Fig. 8 illustrates how we infer program properties step-by-step, using the randomly selected subgraph from the running example in Fig. 1. The program properties are initialized according to the identity program (i.e., the mixing property is an identity matrix, the depth property is zero, and the shape property preserves the input shape). We then interpret each operation on its input properties abstractly, as described in this section, to produce its output properties. The properties of the entire subgraph are the final outputs from the abstract interpretation.

3.5 Discussion

We conclude by discussing how our program properties relate to the motivation provided at the beginning of this section. Our properties are designed to characterize neural architectures (and mutations thereof) as mathematical functions, the intuition being that deep neural networks that share similarities as mathematical functions are likely to have similar performances as well. In terms of the two semantic desiderata: each point in the abstract space contains points that are similarly expressive as mathematical functions, and hence more likely to have similar performance

166:13

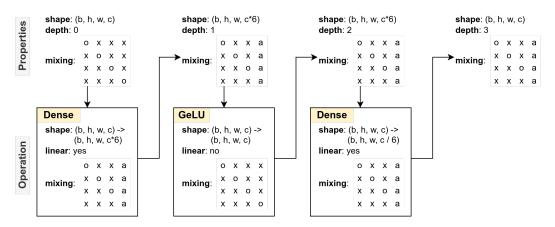


Fig. 8. The abstract interpretation to infer program properties of the randomly selected subgraph in Fig. 1

(in terms of FLOPS, parameter count, and accuracy); similarly, nearby points in the abstract space yield similar subgraphs from a functional perspective.

We can further illustrate this point by considering the examples of degenerate architectures from the beginning of this section. The depth property guides the search away from the first two degenerate architectures: (1) a sequence of activation functions, and (2) a sequence of linear functions, while the mixing property rules out the last degenerate architecture: (3) a sequence of pooling and activation functions. The shape property ensures that the synthesized subgraph results in a legal substitution, so that the resulting graph still represents a well-defined, executable computation. In particular, if the output shape is too small, the resulting computation graph may not be well-defined due to a subsequent operation producing a dimension of size zero; if the output shape is too large, the remainder of the computation graph may not be executable due to out of memory errors. To summarize, any architecture which satisfies the same mixing, depth, and shape properties as a deep neural network should at least also qualify as a valid deep neural network in the sense of Definition 3.1, allowing the evolutionary search to prune large portions of the concrete search space consisting of legal programs that represent degenerate architectures.

4 THE SYNTHESIS ALGORITHM

This section presents our synthesis algorithm formally and shows how we leverage a notion of distance between programs and properties to achieve progress, soundness, and completeness. To generate a program of length *n* given a search space *T* of transformations, the complexity of our algorithm scales *linearly* with *n* and |T|. In contrast, the naïve enumerative synthesis algorithm that tries all sequences of transformations until finding a satisfying sequence has complexity $O(|T|^n)$.

4.1 Distance Functions and Covering Sets

Definition 4.1. Given a program property $\Pi = (\mathcal{V}, \leq, \alpha)$, a **distance function** is a function $d : \mathcal{P} \times \mathcal{V} \mapsto \mathbb{R}^+ \cup \{\infty\}$ such that:

- (1) $d(p,v) \ge 0$ for all $p \in \mathcal{P}, v \in \mathcal{V}$.
- (2) $d(p,v) = 0 \iff p \models v$.
- (3) $d(p, v) = \infty \iff$ there does not exist any finite sequence of transformations $t = t_1 \circ t_2 \circ \cdots \circ t_n$ such that $t(p) \models v$.

Proc. ACM Program. Lang., Vol. 6, No. OOPSLA2, Article 166. Publication date: October 2022.

166:14

Algorithm 1 Greedy progressive synthesis

Input: initial program p, program property v, distance function d, uniform covering T **Output:** $\not\models$ if (p, v) is infeasible; otherwise, a sequence of transformations τ such that $\tau(p) \models v$ 1: if $d(p, v) = \infty$ then 2: return $\not\models$ 3: end if 4: $\tau \leftarrow \{\}, p_0 \leftarrow p$ 5: for i = 1, 2, ... do 6: if $d(p; \cdot, v) = 0$ then

4: $\tau \leftarrow \{\}, p_0 \leftarrow p$ 5: for i = 1, 2, ... do 6: if $d(p_{i-1}, v) = 0$ then 7: return τ 8: end if 9: $t_i \leftarrow \arg \min_{t \in T} d(t(p_{i-1}), v)$ 10: $p_i \leftarrow t_i(p_{i-1})$ 11: $\tau \leftarrow (t_1, ..., t_i)$ 12: end for

For the distance function to be useful for synthesis, it must be accompanied by a set of transformations which can be used to minimize it:

Definition 4.2. Given a space of programs \mathcal{P} , a program property $\Pi = (\mathcal{V}, \leq, \alpha)$, and a distance function *d*, a set of transformations $T \subseteq \mathcal{T}$ is a **covering** if for all $p \in \mathcal{P}$ and $v \in \mathcal{V}$ with d(p, v) > 0, either (1) there exists $t \in T$ such that d(t(p), v) < d(p, v) or (2) $d(p, v) = \infty$.

For all feasible synthesis tasks, the covering T is guaranteed to be able to make progress as measured by the distance function d. However, *efficient* synthesis requires a stronger condition:

Definition 4.3. A covering *T* is a **uniform covering** if there exists a constant $\epsilon > 0$ such that for all programs $p \in \mathcal{P}$ and properties $v \in \mathcal{V}$ with d(p, v) > 0, there exists $t \in T$ such that

$$d(t(p), v) + \epsilon \le d(p, v) \tag{7}$$

In other words, the amount of progress can be bounded *uniformly* from below (i.e., the same bound applies to all programs and properties). A uniform lower bound guarantees that the distance will be zero after a finite number of steps, rather than approach zero in the limit. Additionally, note that a necessary condition for the viability of a distance is that the full space of transformations \mathcal{T} should be a covering. However, as our algorithm will scale linearly with |T|, we would also like T to be as small as possible, whereas $|\mathcal{T}|$ is generally infinite (as in our case).

4.2 Progressive Synthesis

In this section, we will assume black-box access to a distance function d for a program property $\Pi = (\mathcal{V}, \leq, \alpha)$, as well as a uniform covering $T \subseteq \mathcal{T}$. Given an initial program p_0 and a program property value v, our synthesis procedure iteratively produces programs p_1, p_2, \ldots until it finds a program $p^* \models v$, where we use d to help in selecting a transformation at each step.

Algorithm 1 describes the **greedy progressive synthesis** algorithm that synthesizes a program p^* satisfying any (feasible) program property v. Each iteration i starts with a partial program p_{i-1} , where p_0 is initialized to the input program. Given the distance function d, for each transformation t in the uniform covering T, the algorithm computes the distance from the transformed program $t(p_{i-1})$ to the desired property v, and selects the transformation t_i which achieves the minimum distance. This process is repeated until the distance is 0, at which point the algorithm terminates and returns the sequence of transformations.

The following theorem characterizes the correctness and efficiency of progressive synthesis.

THEOREM 4.4. Given a distance function d and a uniform covering T, the progressive synthesis algorithm satisfies the following three properties:

- (1) Soundness: if the algorithm returns p^* , then $\alpha(p^*) \models v$.
- (2) Completeness: if the algorithm returns $\not\models$, then the synthesis task is infeasible.
- (3) Progress: the algorithm terminates after a finite amount of time, which is linear in the length of the final sequence of transformations and linear in |T|.

We defer the proof to the Appendix D.2.

4.2.1 Stochastic Progressive Synthesis. Selecting a random feasible operation (with probability p > 0) and an operation that makes progress (with probability 1 - p) increases the expected length of the synthesized subgraph, but ensures that any satisfying subgraph has a positive probability of being synthesized. We use this variant rather than a pure greedy approach in our implementation to encourage greater diversity.

4.2.2 Progressive Synthesis as a Universal Synthesis System. A natural question is the extent to which it is necessary to approach the task of program synthesis by defining a distance function with a covering. Alternatively, we would like to know whether there are synthesis tasks which have efficient solutions, but cannot be solved efficiently via progressive synthesis.

The main result of this section identifies a natural class of synthesis algorithms that are exactly as powerful as progressive synthesis. In particular, we define the class of *recursively consistent* synthesis algorithms as the set of algorithms A that can be efficiently "restarted" from a partial solution, e.g., if $A(p_0, v) = (t_1, t_2, ..., t_n)$, then $A(t_1(p_0), v) = (t_2, ..., t_n)$.

The following (informal) theorem states that any task that can be efficiently solved by a recursively consistent algorithm can also be solved efficiently by progressive synthesis, and vice-versa.

THEOREM 4.5 (INFORMAL VERSION.). Given a synthesis task specified by a space of programs \mathcal{P} , a program property $\Pi = (\mathcal{V}, \leq, \alpha)$, and a set of primitive transformations E, the following are equivalent:

- (1) There exists a sound, complete, and recursively consistent synthesis algorithm A that runs in time polynomial in the length of the synthesized transformations |A(p, v)|, for all $p \in \mathcal{P}$, $v \in \mathcal{V}$.
- (2) *E* is a uniform covering with respect to an efficiently computable distance *d*.

The second statement guarantees that progressive synthesis is sound, complete, and runs in polynomial time. In particular, our analysis takes into account the complexity of the distance function d (cf. Theorem 4.4, which treats d as an oracle). We state and prove the rigorous version of this result in Appendix D.2.

4.3 Multiple Properties from Monotonic Transformations

This section discusses how to adapt our progressive synthesis algorithm when there are multiple properties of interest. For instance, assume that we have two program properties Π_1 and Π_2 . Each property Π_i has a distance function d_i with a uniform covering T_i . The objective is to synthesize a sequence of transformations satisfying a set of program property values $S = \{v_1 \in \mathcal{V}_1, v_2 \in \mathcal{V}_2\}$.

The main problem is that applying a transformation $t \in T_1$ that decreases the distance d_1 to the first property v_1 may *increase* the distance d_2 to the second property v_2 . In other words, we cannot guarantee there exists a transformation $t \in T_1 \cup T_2$ that simultaneously improves both d_1 and d_2 . In the worst case, progress is impossible: we may trade-off between d_1 and d_2 indefinitely. To resolve this issue, we introduce a notion of monotonic transformations:

Definition 4.6. A transformation $t \in \mathcal{T}$ is **monotonic** with respect to a property Π and distance d if for all programs $p \in \mathcal{P}$ and properties $v \in \mathcal{V}$, $d(t(p), v) \leq d(p, v)$.

A monotonic transformation, by definition, cannot cause the property Π to regress. We will also refer to a set $T \subseteq \mathcal{T}$ as monotonic if all $t \in T$ are monotonic. For instance, the set of all transformations \mathcal{T} is monotonic with respect to the depth property.

The following theorem gives a sufficient condition for progressive synthesis to succeed over multiple properties. We defer the proof to Appendix D.3.

THEOREM 4.7. Let $\mathbb{P} = {\Pi_i = (\mathcal{V}_i, \leq_i, \alpha_i)}_{i=1}^N$ be a set of program properties, each with a distance function d_i and covering T_i , respectively, and let $S = {v_i \in \mathcal{V}_i}_{i=1}^N$ be a set of program property values. If for all $i, \cup_{j \neq i} T_j$ is monotonic with respect to d_i , then $d(p, S) = \sum_i d_i(p, v_i)$ is a distance function for \mathbb{P} with covering $T = \bigcup_{i=1}^N T_i$. Furthermore if each covering T_i is uniform, then so is T.

4.4 Progressive Synthesis for NAS

This section shows how to apply the progressive synthesis algorithm to our setting of synthesizing subgraphs satisfying the program properties described in Section 3. As a technical matter, we need to first interpret the definition of distance functions and covering sets from Section 4.1 in the context of an abstract interpretation α . Briefly, given an *abstract distance function* $d^{\alpha}(u, v)$ over properties $u, v \in \mathcal{V}$ (where $d^{\alpha}(u, v) = 0$ implies $u \ge v$), we say $T \subseteq \mathcal{T}$ is an *abstract uniform covering* if there exists $\epsilon > 0$ such for all $u, v \in \mathcal{V}$ with $d^{\alpha}(u, v) > 0$, there exists $t \in T$ such that

$$d^{\alpha}(t^{\alpha}(u), v) + \epsilon \le d^{\alpha}(u, v) \tag{8}$$

Hence, if $\alpha(p_0) = u$ and t_1, \ldots, t_n is a sequence of transformations such that the distance of the abstractly interpreted property is zero, i.e.,

$$d^{\alpha}((t_{n}^{\alpha}\circ\cdots\circ t_{1}^{\alpha})(u),v)=0$$
(9)

then $p = (t_n \circ \cdots \circ t_1)(p_0) \models v$. A complete treatment is provided in Appendix C.

In order to apply the version of Theorem 4.4 using abstract interpretations to our setting, in the following sections we will prove:

- (1) For each of the mixing, depth, and shape properties, there exists an abstract distance d_i^{α} computable in polynomial time with a uniform abstract covering of transformations $T_i \subset \mathcal{T}$.
- (2) $T = \bigcup_i T_i$ is monotonic with respect to both the depth and mixing properties.
- (3) $T \cap M_S$, where M_S is the set of transformations that preserve the shape of the output tensor, is a uniform covering for both the depth and mixing properties.

For every property, we take $T_i = E$, the set of transformations E consisting of adding a single primitive operation. Appendix A.1 describes the full set of primitive operations we support. Then T = E, and the following result is immediate:

THEOREM 4.8. The progressive synthesis algorithm for αNAS is sound, complete, and runs in time linear in $|p^*|$ and |E|, where p^* is the synthesized subgraph, and E is the set of primitive operations.

4.4.1 Sequential Subgraphs Without Reshaping. As a first step, we will focus on synthesizing subgraphs that are sequential (i.e., each operation consumes exactly one input and each output is consumed exactly once) and preserve the dimensions of their inputs. In other words, we restrict our attention to the set of *simple primitives* $E_s \subseteq E$ that take one input and produce one output, and also do not reshape or transpose their inputs. Synthesis occurs over the corresponding space of *simple transformations* $\mathcal{T}_s = E_s^*$. The set of program properties values \mathcal{V} is limited to those satisfiable by a sequential subgraph with operations from E_s . We present the key results below; all proofs are deferred to Appendix D.4.

4.4.2 Mixing Property. We denote the mixing property as $\Pi_M = (\mathcal{V}_M, \leq, \alpha_M)$. Without any reshape operations, the number of input and output dimensions are equal; hence, the space of property values contains only *square* matrices with entries in {a, m, o, x} satisfiable by a sequential subgraph (cf. Fig. 4a). We define the following abstract distance function for the mixing property.

Definition 4.9. Define $d_M^{\alpha}(U, V)$, where $U, V \in \mathcal{V}_M$, to be the number of entries *i*, *j* such that $V_{ij} > U_{ij}$. Then d_M^{α} is a distance on the mixing property.

The following lemma establishes that the set of primitive ops E_s is monotonic with respect to the mixing property.

LEMMA 4.10. $\forall t_1, t_2 \in \mathcal{T}_s$ and $U \in \mathcal{V}_M$, $(t_2^{\alpha} \circ t_1^{\alpha})(U) \ge \max(t_2^{\alpha}(U), t_1^{\alpha}(U))$.

THEOREM 4.11. The set of simple primitives E_s is a monotone uniform abstract covering for the mixing property with respect to d_M^{α} .

4.4.3 Depth Property. For the depth property $\Pi_D = (\mathcal{V}_D, \leq, \alpha_D)$, the space \mathcal{V}_D of depth properties for sequential subgraphs consists of all the nonnegative integers. The function $d_D^{\alpha}(u, v) = \max(0, v - u)$ is an abstract distance for this property. It is easy to see that the set of simple primitive operations forms a uniform abstract covering with respect to this distance, since we can always append alternating linear and nonlinear operations to decrease the distance to v. The depth property is also trivially monotonic for all transformations \mathcal{T} .

THEOREM 4.12. The set of simple primitives E_s is a monotone uniform abstract covering for the depth property with respect to d_D^{α} .

4.4.4 Shape Property. In general, there are two ways a (dimension-preserving) operation can change the shape of a tensor. The first is by changing the channel dimension to an arbitrary integer (e.g., a dense layer). The second is by downsampling the spatial dimensions by an integer factor (e.g., a 2×2 pooling operation would decrease the spatial dimensions by a factor of 1/2). Convolutional layers have the potential to perform both at the same time. Note that we do not support operations that change the spatial dimensions by other amounts (for instance, strided convolutions without padding), which does not materially limit our search space; in fact, all of the base architectures considered in Section 6.1 respect this condition.

The space of all shape properties \mathcal{V}_S^m of dimension $m \ge 1$ consists of all *m*-tuples of positive integers, which specify the shape of an *m*-dimensional tensor: the first entry is the batch dimension (which is never changed); the last entry is the channel dimension; and all intermediate entries are the spatial dimensions.

Definition 4.13. The following function $d_S^{\alpha}(A, B)$ is an abstract distance on the shape property:

$$d_{channel}^{\alpha}(A,B) := \begin{cases} 1, & \text{if } a_{channel} \neq b_{channel} \\ 0 & \text{otherwise} \end{cases}$$
(10)

$$d_{spatial}^{\alpha}(A,B) := \begin{cases} \sum_{i=1}^{m-2} a_i/b_i, & \text{if } b_i \text{ divides } a_i \quad \forall i \\ \infty & \text{otherwise} \end{cases}$$
(11)

$$d_{S}^{\alpha}(A,B) := d_{channel}^{\alpha}(A,B) + d_{spatial}^{\alpha}(A,B)$$
(12)

where $A = (batch, a_1, \dots, a_{m-2}, a_{channel}) \in \mathcal{V}_S^m$ and $B = (batch, b_1, \dots, b_{m-2}, b_{channel}) \in \mathcal{V}_S^m$

Next we show that E_s is a uniform covering. Indeed, it is always possible to decrease d_S^{α} by appending one of two simple primitives: if any spatial dimensions are not equal, a pooling operator

Proc. ACM Program. Lang., Vol. 6, No. OOPSLA2, Article 166. Publication date: October 2022.

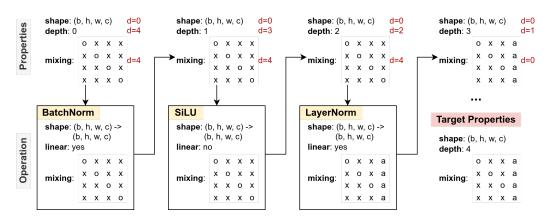


Fig. 9. Illustration of the synthesis of the first three operations in the subgraph from Fig. 1. The progressive synthesizer adds an operation that reduces the distance to the target properties in each step. The annotation "d=" on the right of each property indicates the distance to the target property.

p with an appropriately chosen window yields:

$$d_{spatial}^{\alpha}(e_{pool,S}^{\alpha}(A), B) < d_{spatial}^{\alpha}(A, B)$$
(13)

$$d^{\alpha}_{channel}(e^{\alpha}_{pool,S}(A), B) = d^{\alpha}_{channel}(A, B)$$
(14)

If $d_{channel} > 0$ then, a dense layer e_{dense} achieves:

$$d^{\alpha}_{spatial}(e^{\alpha}_{dense,S}(A), B) = d^{\alpha}_{spatial}(A, B)$$
(15)

$$0 = d^{\alpha}_{channel}(e^{\alpha}_{dense,S}(A), B) < d^{\alpha}_{channel}(A, B)$$
(16)

THEOREM 4.14. The set of simple primitives E_s is a uniform abstract covering for the shape property with respect to d_s^{α} .

4.4.5 *Example.* Consider the running example in Fig. 1. The goal is to synthesize a subgraph that satisfies the mutated properties. Fig. 9 illustrates how our synthesis algorithm makes progress toward this objective at each step by appending an operation that reduces the abstract distance to the target properties (in red). The first operation BatchNorm makes progress on the depth properties. In the second step, the nonlinear activation function SiLU changes neither the mixing nor shape properties, but increases depth. This process repeats until the synthesized subgraph reaches a total distance of 0.

4.5 Compressing the Search Space

Many transformations are indistinguishable with respect to the abstract properties. For instance, in our case, a 2 × 2 average pool and a 3 × 3 max pool have the same mixing, depth, and shape properties. Hence, during synthesis it is sufficient to measure the progress of a single pooling operator, which is representative of the progress for any other pooling operator. Formally, given two transformations *s* and *t*, if their abstract interpretations are equivalent, i.e., $s^{\alpha} = t^{\alpha}$, then we can safely remove one of them from the covering set *T* while preserving the safety and performance of the progressive synthesis algorithm. Our final synthesis algorithm considers only 87 out of the 1,402 total primitive transformations during synthesis. The remaining 1,315 operations consist largely of different settings for spatial kernels (e.g., pooling or convolutions) and feature groups (e.g., group normalization or grouped convolutions).

166:19

After a satisfying subgraph has been synthesized, we perform a second pass to randomly replace each operation *e* in the synthesized subgraph with an operation from the set originally represented by *e*; by construction, the replacements preserve the desired properties of the subgraph. For example, we can safely change the momentum of the first BatchNorm synthesized in Fig. 9. To ensure the final subgraph is balanced, we only use operations of the same type as representatives (e.g., both SiLU and ReLU are in the 87 operations, even though they have equivalent abstract interpretations).

4.6 Extensions Beyond Sequential Subgraphs

This section briefly describes how to extend our synthesis algorithm beyond sequential subgraphs composed of simple operations. Supporting mutations of subgraphs with multiple inputs and outputs proceeds in three steps. First, we identify the reshape and binary operations in the subgraph, and decompose the subgraph into a set of sequential subgraphs composed of simple operations connected by the reshape and binary operations. Second, we can mutate the structure of the reshape and binary operators. Finally, we synthesize a replacement for each of the sequential subgraphs using our aforementioned techniques.

The details of the structure mutation are deferred to Appendix A.2. The key is ensuring that the mutated structure remains feasible (e.g., the resulting structure should still be connected). In practice, most common architectures consist of a sequential backbone, augmented by basic residual connections. Furthermore, reshaping occurs relatively infrequently and is usually only applied at the end of the network to flatten the features for extracting logits. Hence, our implementation does not perform the second step (structure mutation).

5 IMPLEMENTATION

Evolutionary search. We initialize the evolutionary search with a given base architecture (e.g., ResNet-50). At each iteration, we randomly select a single individual to mutate; individuals with higher fitness are more likely to be chosen. This individual is trained from scratch and its fitness is evaluated. This procedure is repeated for a fixed number of iterations, at which point we terminate the search and return the population of evolved individuals. For more details on our evolutionary search procedure with multiple objectives, see Appendix A.3.

Mutating Architectures. We perform our architecture search at the level of blocks. Each base architecture is split into predefined blocks, where each block consists of mutable components, possibly wrapped within a immutable residual connection. For instance, we have the following block types in the ResNet-50 architecture: (1) bottleneck block with a 2 × 2 spatial down-sampling and (2) bottleneck block without any spatial down-sampling. We decompose the Vision Transformer as follows: (1) self attention block, and (2) MLP block. We also use a small 2-block CNN without residual connections; each block consists of a convolution that doubles the feature depth, a ReLU activation, and an Average Pool that reduces the spatial resolution by half. Hence, all our models consist of a sequential stack of blocks with some residual connections.

Mutating Blocks. To mutate an architecture, we select a block at random, then select a subgraph within that block at random. We then synthesize a replacement subgraph with mutated properties and replace the subgraph into the block. Each mutation is also applied at random to other blocks of the same type within the model. In addition to mutating individual blocks, we also include block deletion and block duplication in our search space. When duplicating a block, we select a block at random and insert a copy into another random location in the model.

Mutating properties. In general, we mutate properties in the direction of relaxing constraints: since a synthesized program p satisfies a property value v if $\alpha(p) \ge v$, without any mutations the

166:20

synthesis is bound to only return subgraphs (and hence architectures) with the same property values or greater. Relaxing properties also ensures that the synthesis task is feasible, since the original subgraph automatically satisfies the mutated properties. The only exception is the depth property, which is preserved with 50% probability, otherwise we mutate it up or down by up to 2 uniformly at random. We mutate the shape property by removing the output shape requirement with 50% probability. We mutate the mixing property by removing pairings with 50% probability.

Synthesis. We implement stochastic progressive synthesis as described in Sections 4.2.1 and 4.6. At each step, an operation is selected at random with probability proportional to 1/(1 + d), where d is the distance to the desired properties after appending the operation. Once the synthesized subgraph reaches the size of the original subgraph, we switch to the greedy algorithm, which selects an operation that achieves the minimum distance. If synthesis does not complete after two additional steps, we consider synthesis to have failed and report no individual for that generation.

Environment. We use JAX [Bradbury et al. 2018] to train and evaluate architectures on TPU v2 (for CIFAR-10) and v3 (for ImageNet) accelerators. Our implementation is ~10,000 lines in Python.

6 EXPERIMENTAL RESULTS

This section presents results from experiments that evaluate the ability of our approach to generate interesting novel architectures (Section 6.1), assess the importance of key components in our approach (Section 6.2), and compare against prior approaches (Section 6.3). In each experiment, we initialize the evolutionary search with a base model (displayed as yellow stars in the plots²). We run the search for a fixed number of trials; each trial involves training a proposed candidate for a fixed number of epochs to evaluate its accuracy on a given dataset. The search trades off the primary objective of accuracy (higher is better) against some secondary objectives: FLOPS (lower is better), number of parameters (lower is better), and training throughput (images per second, higher is better). Table 2 in Appendix B.1 describes the setup for each experiment in more detail.

6.1 Case Studies

6.1.1 CIFAR-10. Our first set of experiments focuses on the CIFAR-10 dataset with 50,000 training images and 10 classes. We are specifically interested in how rapidly our evolutionary search progresses when seeded with models that leave ample room for improvement. Our first experiment seeds a small 2-layer CNN with residual connections, which is suboptimal in terms of accuracy (80%) but otherwise has good performance characteristics (low FLOPS, parameter count). Our method discovers a model with substantially increased accuracy, from 81.3% to 89.6%, while also decreasing the number of parameters slightly.

We also run a second search seeded with the ResNet-34 architecture. This base model has much higher accuracy on CIFAR-10 (91.5%) but is less efficient. Figure 10 displays the results. Keeping accuracy constant, our search discovers one model that decreases the FLOPS by 68.7%, and a second model that reduces parameters by more than 96% (from 21.3 to 0.8 million parameters). A third model increases the accuracy to 93.0% using only 5.8 million parameters, a 73.1% reduction. These results support the hypothesis that our approach is able to make rapid progress and discover substantially improved models on simpler tasks.

6.1.2 ImageNet. We next present results using the ILSVRC 2012 version of the ImageNet dataset with 1.2 million training images and 1,000 classes. Our objective is to test whether our approach can generate improvements in a more difficult setting.

²We evaluate the base model twice to reduce the noise from the stochasticity of the training procedure.

ResNet-50. The first experiment is seeded with the standard ResNet-50 architecture [He et al. 2016]. The ResNet architecture has seen many variants since being introduced in 2015, and its main innovation (the residual connection) remains a central feature of many architectures today. It remains a common benchmark for many vision tasks. Figure 11 displays our results. After evaluating 400 individuals, α NAS discovers a model that has the same accuracy but 23% fewer FLOPS (from 10.1 to 7.8 GFLOPS) and 13.7% fewer parameters (from 25.6 to 22.0 million); and a second model which increases the training speed 12% (from 480 to 538 images per second per core) with slightly better accuracy. We also discover several models with nearly 80% accuracy (a 4.5% increase, not shown in the plot), though at a nearly 15-fold increase in both FLOPS and parameter count.

ViT-S/16. The second experiment is seeded with the S/16 variant of the Vision Transformer architecture (ViT) [Dosovitskiy et al. 2021]. ViT is a relatively new architecture, and many variants have been proposed recently to improve the base architecture in a number of ways, such as accuracy, training speed, inference speed, and sample efficiency. We are interested in seeing whether α NAS can automatically discover similar improvements.

Figure 12 plots our results. After evolving a total of 400 individuals, α NAS discovers a model as the 278th individual that decreases FLOPS by 28% and parameter count by 30% (with a negligible increase in accuracy). The mutation of the MLP block in Fig. 1 is present in this model. The resulting block has almost no trainable parameters and very few FLOPS. Similar mutations of the MLP block are common throughout the population. Such a mutation is nearly impossible to perform using single-operation mutations, since it requires eight mutations and simultaneously increasing depth while replacing linear operations with cheaper ones. If a linear operator is replaced before the depth is increased, the accuracy could suffer; but if depth is increased before replacing the linear operator, the parameter count and FLOPS will increase. In both cases, the intermediate model is worse than the parent, making it unlikely to be selected for further mutation.

We present another series of mutations in Fig. 13 that increases accuracy by nearly 1% and improves FLOPS, parameter count, and training speed by 6–7%. Mutation 34 appears in nearly 20% of the evolved population, as it strictly improves every metric for the base architecture. Mutation 161 replaces the multiplicative scaling with a self-gating SiLU unit, and also replaces the Softmax with a cheaper but related Sigmoid. These analyses suggest that α NAS is able to discover a wide range of novel architectural improvements.

EfficientNet-B0. Our final experiment is seeded with the EfficientNetV1-B0 architecture [Tan and Le 2019]. EfficientNet is a family of extremely parameter- and FLOP- efficient models, and presents a strong baseline produced by existing NAS techniques. We are interested in evaluating whether our methods can deliver an improvement over a state-of-the-art model. The results after

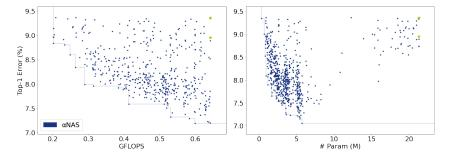


Fig. 10. Evolving a ResNet-34 model on CIFAR-10 using α NAS. Yellow stars represent the base architecture.

Proc. ACM Program. Lang., Vol. 6, No. OOPSLA2, Article 166. Publication date: October 2022.

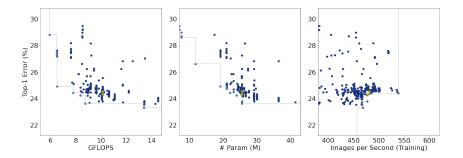


Fig. 11. Evolving a ResNet-50 model on ImageNet. We optimize for increased accuracy, decreased FLOPS, increased training speed. For the same accuracy, we have decreased GFLOPS by 23% and increased the training speed by 12%.

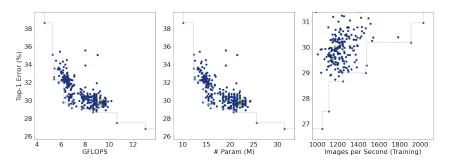


Fig. 12. Evolving a ViT-S/16 model on ImageNet. We optimize for increased accuracy, decreased FLOPS, and increased training speed. Our search returns a model with the same accuracy using 30% fewer FLOPS and parameters.

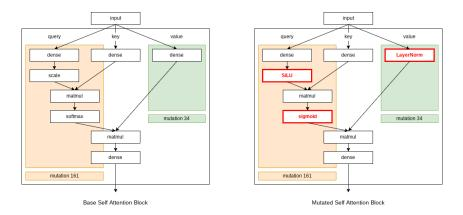


Fig. 13. Two mutations of the self-attention block in the ViT architecture. The final model is a strict improvement over the base architecture in all objectives.

training each candidate for 90 epochs are displayed in Fig. 14. Although EfficientNet is indeed a more difficult architecture to improve on, α NAS is still able to discover a model (named E') which

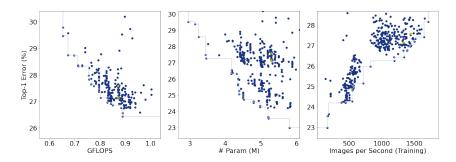


Fig. 14. Evolving an EfficientNet-B0 model on ImageNet. We optimize for increased accuracy, decreased FLOPS, and increased training speed. We have decreased GFLOPS by 9% and parameter count by 20% for comparable accuracy and speed.

improves both FLOPS and parameter count by 7-8% with similar accuracy. Another model (named E") increases accuracy by nearly 2% with fewer parameters, but at a $3\times$ increase in FLOPS.

We also selected a handful of promising models after 90 epochs to train for the full 350 epochs, in order to match the evaluation in the original EfficientNet paper. Under this setting, the base EfficientNet-B0 architecture reports a final accuracy of 75.2%. Model E' has a final accuracy of 74.3% (but maintains the 7–8% improvement on FLOPS and parameter count). Model E" outperforms the base architecture with fewer parameters and a higher final accuracy of 76.9%.

6.2 Ablation Studies

This section evaluates the importance of key elements in the design of α NAS. For these experiments, we used ResNet-34 as our base model and CIFAR-10 for the dataset.

Program Properties. To evaluate the importance of program properties, we compared α NAS 6.2.1 with a similar strategy that replaces a randomly selected subgraph with a random subgraph (ignoring program properties), called the random subgraph strategy. On average, both the original and replacement subgraphs are of size 3. Unlike α NAS, this strategy searches directly in the concrete space of architectures, without performing property inference and guided synthesis. This study tests the hypothesis that using abstract properties to guide the search enables α NAS to perform larger mutations while still evolving high-quality candidates. As shown in Fig. 15, α NAS's accuracyparameters Pareto curve completely dominates the random subgraph strategy's by a wide margin; specifically, the random subgraph strategy struggles to evolve models with high accuracy, and in fact makes next to no progress on improving the base architecture. These results confirm our intuition that (1) small steps in the abstract search space can be effectively translated into large steps in the concrete space while maintaining good performance, whereas (2) large random steps directly in the concrete space are dominated by poor quality architectures. Additional results in Appendix B.2 further demonstrate that the performance of the random search degrades rapidly as the size of the mutations increases.

We also evaluated the importance of each individual program property by modifying α NAS to use only a single property throughout the search. Our results show that all three program properties are important, as using them together outperforms using any individual property alone. More details can be found in Appendix B.3.

6.2.2 Progressive Synthesis Algorithm. Next, we evaluate the benefit of having an efficient synthesis algorithm. In this experiment, we compare with a naïve enumerative algorithm that simply

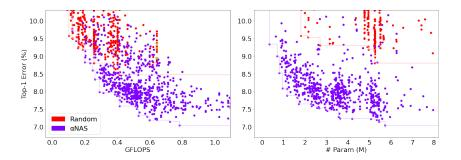


Fig. 15. Evolving a ResNet-34 model on CIFAR-10 using α NAS vs. a random subgraph mechanism.

enumerates all possible subgraphs of a given size in a random order, starting from a size of 1 and increasing the size until it finds a subgraph that satisfies the target program properties. As expected, the enumerative algorithm is highly inefficient, taking an average of 1,932 seconds to synthesize a satisfying subgraph, compared to only 67 seconds when using our progressive synthesis algorithm; for context, training a ResNet-34 model to evaluate its accuracy in our setting takes roughly 600 seconds, so enumerative synthesis introduces over 300% overhead. Efficiency notwithstanding, the *quality* of candidates explored by the two variants are similar when evaluating the same number of candidates (see Fig. 23 in Appendix B.4), which suggests that the constraints imposed by the abstract properties are largely responsible for the quality of our search.

6.3 Comparison with Existing NAS Techniques

This section compares α NAS against prior approaches that do not require defining a carefullycrafted structured search space. In particular, we adopt the strategies used in Primer [So et al. 2021] and AutoML-Zero [Real et al. 2020], two state-of-the-art NAS techniques for unstructured search spaces. These approaches search directly in the concrete space of architectures, similar to the random subgraph strategy in Section 6.2.1, but compensate by using much smaller mutations. Primer mutates on the basis of individual operations one at a time, by either deleting, inserting, or swapping operations; or randomly changing one parameter value. AutoML-Zero considers an additional mutation that randomizes an entire component, essentially combining mutations used in Primer and the random subgraph strategy.

For clarity, we emphasize that our evaluation is only meant to imitate their search mechanisms (i.e., mutation strategies) within our evolutionary framework. In particular, both Primer and AutoML-Zero focus on slightly different tasks and hence use different program representations compared to ours. They also implement other advanced techniques, which are orthogonal to the contributions in this work, to reduce candidate evaluation time (e.g., early stopping). For instance, AutoML-Zero was originally designed to evolve both the neural network architecture and optimization algorithm jointly from scratch. Since this strategy does not yield results comparable to even our baseline (i.e., ResNet-34 on CIFAR-10), in order to establish a more fair comparison, we instead apply the respective search mechanisms to evolve architectures starting from the same base architecture.

According to the results in Figs. 16 and 24 in Appendix B.5, α NAS discovers significantly more Pareto optimal models than both Primer and AutoML-Zero. Due to using only small mutations, Primer requires many more evaluations to make large changes to the base architecture, leading to slower exploration compared to AutoML-Zero and α NAS; the slow exploration is visible in Fig. 16 as Primer does not discover architectures with GFLOPS lower than 0.3. The distribution of the candidates explored by AutoML-Zero is between Primer's and the random subgraph strategy's,

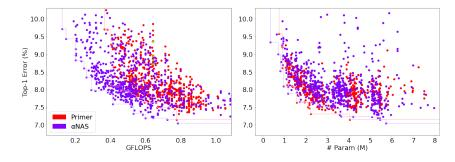


Fig. 16. Evolving a ResNet-34 model on CIFAR-10 using α NAS vs. the Primer search mechanism.

which is to be expected as AutoML-Zero's mutations are the union of those two's. In summary, these results further support the benefit of using properties to guide the search over an abstract design space, as α NAS delivers a consistent and significant advantage over existing strategies that search directly over the concrete space of actual architectures.

Additionally, it is worth comparing our result against Turner et al. [2021], which is another approach that applies techniques in program languages (i.e., compiler optimizations) to NAS. As we cannot reimplement Turner et al. [2021]'s compiler optimizations easily in our framework, we compare our results with those reported in their paper directly. On the CIFAR-10 dataset, starting from ResNet-34, Turner et al. [2021] is able to compress the model by 2–3× without accuracy loss after proposing 1000 candidates (they reject approximately 90% of their candidates without training using a heuristic that estimates the likelihood a candidate architecture will have significantly degraded accuracy). In contrast, α NAS is able to compress the same model by over 26× (Section 6.1.1) within 800 candidates. Finally, we note that the architectures produced by Turner et al. [2021] are less interpretable than ours as their optimization occur at the level of loop transformations, and hence the resulting architectures cannot be expressed in terms of the standard human-readable neural network primitives.

7 RELATED WORK

7.1 Neural Architecture Search

This section describes other existing NAS approaches related to our work that have not been discussed previously. Somewhat similar to our property-guided NAS, some approaches restrict their search spaces to only mathematically structure-preserving transformations, e.g., only mutating the operation's parameters or changing network connections [Cai et al. 2018; Wei et al. 2016]. Their main motivation is to be able to transfer already-trained weights from an existing architecture to new architectures, so as to accelerate the candidate evaluation process; in contrast, our properties are motivated by the semantics of deep neural networks. Their properties are also more strict than ours, thus limiting their search spaces.

Our work is one of the first to apply techniques programming languages to NAS. A prior work by Turner et al. [2021] combines non-semantics preserving transformations from NAS with semantics preserving transformations from compiler optimizations. In contrast, our work exploits other higher-level program languages techniques including program synthesis, program abstraction, and abstract interpretation.

7.2 Optimizing Neural Networks for Efficiency

Several techniques such as quantization [Banner et al. 2018; Gholami et al. 2021; Wang et al. 2018] and pruning [Frankle and Carbin 2019; Hassibi and Stork 1992; LeCun et al. 1989; Luo et al. 2017] aim to improve execution time efficiency. Note that these approaches are orthogonal to our work in the sense that one can use our technique to generate new architectures, and then prune or quantize the weights to compress the model once trained. Similarly, the primary benefit of auto-parallelization [Huang et al. 2019; Jia et al. 2019c; Narayanan et al. 2019], graph substitutions [Jia et al. 2019a,b; Yang et al. 2021], and other tensor compiler optimizations [Adams et al. 2019; Chen et al. 2018; Kjolstad et al. 2017; Phothilimthana et al. 2021; Vasilache et al. 2018; Zhou et al. 2020] is that they generate semantic-preserving optimizations and can be (theoretically) applied to any neural network architecture. In contrast, our method aims to discover semantically novel architectures.

7.3 Goal-Directed Program Synthesis

Our key idea of using program properties to guide the synthesis of neural network subgraphs can be classified as goal-directed program synthesis. A number of prior works use abstract properties of partial programs to direct their synthesis procedure [Phothilimthana et al. 2016; Polozov and Gulwani 2015; Wang et al. 2017a,b]. The main difference is that we develop a precise notion of distance between partial programs and properties; thus, we can devise a linear-time algorithm to synthesize satisfying programs. Our setting also departs from most program synthesis tasks in that the design of neural networks does not have a strict correctness requirement.

8 CONCLUSION AND FUTURE WORK

With the increasing complexity of hardware accelerators with diverse performance characteristics, a large variety of ML compilers that target them, and a wide range of well-known neural network architectures, finding the right architecture to solve a task is challenging and often requires a deep knowledge of the full stack. Techniques like neural architecture search (NAS) that automate the exploration of this complex design space are therefore likely to be increasingly more important. In this work, we identified some of the fundamental limitations of current approaches for NAS, and proposed a principled approach for overcoming these limitations using a novel property guided synthesis strategy. We demonstrate that a simple evolutionary search over the resulting abstract search space can produce significantly improved architecture used to initialize the search. One possible direction for future work would be to to initialize the search with multiple base architectures, and let the evolutionary mechanism decide which individuals to optimize—possibly with more sophisticated evolutionary techniques such as crossover. Additionally, as our approach is broadly applicable to most (if not all) deep neural net architectures and domains, we also leave to future work the evaluation of other interesting tasks such as language modeling or audio speech recognition.

ACKNOWLEDGMENTS

We would like to thank Chen Liang, David So, Esteban Real, Hanxiao Liu, Hyeontaek Lim, Omar Costilla-Reyes, Martin Abadi, Mike Burrows, Ras Bodik, Rishabh Singh, and Yanqi Zhou for their help and insightful feedback during the development of this project.

REFERENCES

Andrew Adams, Karima Ma, Luke Anderson, Riyadh Baghdadi, Tzu-Mao Li, Michaël Gharbi, Benoit Steiner, Steven Johnson, Kayvon Fatahalian, Frédo Durand, and Jonathan Ragan-Kelley. 2019. Learning to Optimize Halide with Tree Search and Random Programs. *ACM Trans. Graph.* 38, 4, Article 121 (July 2019), 12 pages. https://doi.org/10.1145/3306346.3322967

- Ron Banner, Itay Hubara, Elad Hoffer, and Daniel Soudry. 2018. Scalable Methods for 8-Bit Training of Neural Networks. In Proceedings of the 32nd International Conference on Neural Information Processing Systems (Montréal, Canada) (NIPS'18). Curran Associates Inc., Red Hook, NY, USA, 5151–5159.
- Gabriel Bender, Hanxiao Liu, Bo Chen, Grace Chu, Shuyang Cheng, Pieter-Jan Kindermans, and Quoc V Le. 2020. Can Weight Sharing Outperform Random Architecture Search? An Investigation With TuNAS. In 2020 IEEE/CVF Conference on Computer Vision and Pattern Recognition (CVPR). IEEE, 14311–14320.
- James Bradbury, Roy Frostig, Peter Hawkins, Matthew James Johnson, Chris Leary, Dougal Maclaurin, George Necula, Adam Paszke, Jake VanderPlas, Skye Wanderman-Milne, and Qiao Zhang. 2018. JAX: composable transformations of Python+NumPy programs. http://github.com/google/jax
- Han Cai, Tianyao Chen, Weinan Zhang, Yong Yu, and Jun Wang. 2018. Efficient architecture search by network transformation. In Proceedings of the AAAI Conference on Artificial Intelligence, Vol. 32.
- Tianqi Chen, Thierry Moreau, Ziheng Jiang, Lianmin Zheng, Eddie Yan, Meghan Cowan, Haichen Shen, Leyuan Wang, Yuwei Hu, Luis Ceze, Carlos Guestrin, and Arvind Krishnamurthy. 2018. TVM: An Automated End-to-End Optimizing Compiler for Deep Learning. In Proceedings of the 13th USENIX Conference on Operating Systems Design and Implementation (Carlsbad, CA, USA) (OSDI'18). USENIX Association, USA, 579–594.
- Alexey Dosovitskiy, Lucas Beyer, Alexander Kolesnikov, Dirk Weissenborn, Xiaohua Zhai, Thomas Unterthiner, Mostafa Dehghani, Matthias Minderer, Georg Heigold, Sylvain Gelly, Jakob Uszkoreit, and Neil Houlsby. 2021. An Image is Worth 16x16 Words: Transformers for Image Recognition at Scale. In *International Conference on Learning Representations*. https://openreview.net/forum?id=YicbFdNTTy
- Jonathan Frankle and Michael Carbin. 2019. The Lottery Ticket Hypothesis: Finding Sparse, Trainable Neural Networks. In *International Conference on Learning Representations*. https://openreview.net/forum?id=rJl-b3RcF7
- Amir Gholami, Sehoon Kim, Zhen Dong, Zhewei Yao, Michael W. Mahoney, and Kurt Keutzer. 2021. A Survey of Quantization Methods for Efficient Neural Network Inference. CoRR abs/2103.13630 (2021). arXiv:2103.13630 https://arxiv.org/abs/ 2103.13630
- Babak Hassibi and David Stork. 1992. Second order derivatives for network pruning: Optimal Brain Surgeon. In Advances in Neural Information Processing Systems, S. Hanson, J. Cowan, and C. Giles (Eds.), Vol. 5. Morgan-Kaufmann. https://proceedings.neurips.cc/paper/1992/file/303ed4c69846ab36c2904d3ba8573050-Paper.pdf
- Kaiming He, Xiangyu Zhang, Shaoqing Ren, and Jian Sun. 2016. Deep residual learning for image recognition. In *Proceedings* of the IEEE conference on computer vision and pattern recognition. 770–778.
- Yihui He, Ji Lin, Zhijian Liu, Hanrui Wang, Li-Jia Li, and Song Han. 2018. Amc: Automl for model compression and acceleration on mobile devices. In *Proceedings of the European conference on computer vision (ECCV)*. 784–800.
- Yanping Huang, Youlong Cheng, Ankur Bapna, Orhan Firat, Dehao Chen, Mia Chen, HyoukJoong Lee, Jiquan Ngiam, Quoc V Le, Yonghui Wu, et al. 2019. Gpipe: Efficient training of giant neural networks using pipeline parallelism. *Advances in neural information processing systems* 32 (2019).
- Zhihao Jia, Oded Padon, James Thomas, Todd Warszawski, Matei Zaharia, and Alex Aiken. 2019a. TASO: Optimizing Deep Learning Computation with Automatic Generation of Graph Substitutions. In Proceedings of the 27th ACM Symposium on Operating Systems Principles (Huntsville, Ontario, Canada) (SOSP '19). Association for Computing Machinery, New York, NY, USA, 47–62. https://doi.org/10.1145/3341301.3359630
- Zhihao Jia, James Thomas, Todd Warszawski, Mingyu Gao, Matei Zaharia, and Alex Aiken. 2019b. Optimizing DNN Computation with Relaxed Graph Substitutions. In *Proceedings of the 2nd SysML Conference (SysML '19)*.
- Zhihao Jia, Matei Zaharia, and Alex Aiken. 2019c. Beyond Data and Model Parallelism for Deep Neural Networks. *Proceedings* of Machine Learning and Systems 1 (2019), 1–13.
- Fredrik Kjolstad, Shoaib Kamil, Stephen Chou, David Lugato, and Saman Amarasinghe. 2017. The Tensor Algebra Compiler. Proc. ACM Program. Lang. 1, OOPSLA, Article 77 (Oct. 2017), 29 pages. https://doi.org/10.1145/3133901
- Alex Krizhevsky, Ilya Sutskever, and Geoffrey E Hinton. 2012. ImageNet Classification with Deep Convolutional Neural Networks. In Advances in Neural Information Processing Systems, F. Pereira, C.J. Burges, L. Bottou, and K.Q. Weinberger (Eds.), Vol. 25. Curran Associates, Inc. https://proceedings.neurips.cc/paper/2012/file/c399862d3b9d6b76c8436e924a68c45b-Paper.pdf
- Yann LeCun, John Denker, and Sara Solla. 1989. Optimal Brain Damage. In Advances in Neural Information Processing Systems, D. Touretzky (Ed.), Vol. 2. Morgan-Kaufmann. https://proceedings.neurips.cc/paper/1989/file/ 6c9882bbac1c7093bd25041881277658-Paper.pdf
- Leonid Anatolevich Levin. 1973. Universal sequential search problems. Problemy peredachi informatsii 9, 3 (1973), 115-116.
- Liam Li and Ameet Talwalkar. 2020. Random search and reproducibility for neural architecture search. In *Uncertainty in artificial intelligence*. PMLR, 367–377.
- Muyang Li, Ji Lin, Yaoyao Ding, Zhijian Liu, Jun-Yan Zhu, and Song Han. 2020. Gan compression: Efficient architectures for interactive conditional gans. In *Proceedings of the IEEE/CVF conference on computer vision and pattern recognition*. 5284–5294.

166:28

- Chenxi Liu, Barret Zoph, Maxim Neumann, Jonathon Shlens, Wei Hua, Li-Jia Li, Li Fei-Fei, Alan Yuille, Jonathan Huang, and Kevin Murphy. 2018b. Progressive Neural Architecture Search. In *Computer Vision – ECCV*, Vittorio Ferrari, Martial Hebert, Cristian Sminchisescu, and Yair Weiss (Eds.). Springer International Publishing.
- Hanxiao Liu, Karen Simonyan, Oriol Vinyals, Chrisantha Fernando, and Koray Kavukcuoglu. 2018a. Hierarchical Representations for Efficient Architecture Search. In *International Conference on Learning Representations (ICLR'18)*. https://openreview.net/forum?id=BJQRKzbA-
- Jian-Hao Luo, Jianxin Wu, and Weiyao Lin. 2017. ThiNet: A Filter Level Pruning Method for Deep Neural Network Compression. 5068–5076. https://doi.org/10.1109/ICCV.2017.541
- Deepak Narayanan, Aaron Harlap, Amar Phanishayee, Vivek Seshadri, Nikhil R. Devanur, Gregory R. Ganger, Phillip B. Gibbons, and Matei Zaharia. 2019. PipeDream: Generalized Pipeline Parallelism for DNN Training. In Proceedings of the 27th ACM Symposium on Operating Systems Principles (Huntsville, Ontario, Canada) (SOSP '19). Association for Computing Machinery, New York, NY, USA, 1–15. https://doi.org/10.1145/3341301.3359646
- Phitchaya Mangpo Phothilimthana, Amit Sabne, Nikhil Sarda, Karthik Srinivasa Murthy, Yanqi Zhou, Christof Angermueller, Mike Burrows, Sudip Roy, Ketan Mandke, Rezsa Farahani, Yu Emma Wang, Berkin Ilbeyi, Blake Hechtman, Bjarke Roune, Shen Wang, Yuanzhong Xu, and Samuel J. Kaufman. 2021. A Flexible Approach to Autotuning Multi-Pass Machine Learning Compilers. In 2021 30th International Conference on Parallel Architectures and Compilation Techniques (PACT). 1–16. https://doi.org/10.1109/PACT52795.2021.00008
- Phitchaya Mangpo Phothilimthana, Aditya Thakur, Rastislav Bodik, and Dinakar Dhurjati. 2016. Scaling up Superoptimization. In Proceedings of the Twenty-First International Conference on Architectural Support for Programming Languages and Operating Systems (Atlanta, Georgia, USA) (ASPLOS'16). Association for Computing Machinery, New York, NY, USA, 297–310. https://doi.org/10.1145/2872362.2872387
- Oleksandr Polozov and Sumit Gulwani. 2015. FlashMeta: A Framework for Inductive Program Synthesis. In Proceedings of the 2015 ACM SIGPLAN International Conference on Object-Oriented Programming, Systems, Languages, and Applications (Pittsburgh, PA, USA) (OOPSLA'15). Association for Computing Machinery, New York, NY, USA, 107–126. https: //doi.org/10.1145/2814270.2814310
- Esteban Real, Alok Aggarwal, Yanping Huang, and Quoc V Le. 2019. Regularized evolution for image classifier architecture search. In *Proceedings of the aaai conference on artificial intelligence*, Vol. 33. 4780–4789.
- Esteban Real, Chen Liang, David R. So, and Quoc V. Le. 2020. AutoML-Zero: Evolving Machine Learning Algorithms From Scratch. In International Conference on Machine Learning (ICML'20). arXiv:2003.03384 https://arxiv.org/abs/2003.03384
- David So, Wojciech Mańke, Hanxiao Liu, Zihang Dai, Noam Shazeer, and Quoc V Le. 2021. Searching for Efficient Transformers for Language Modeling. In *Advances in Neural Information Processing Systems*.
- Mingxing Tan and Quoc V. Le. 2019. EfficientNet: Rethinking Model Scaling for Convolutional Neural Networks. In Proceedings of International Conference on International Conference on Machine Learning (ICML'19). arXiv:2104.00298
- Mingxing Tan and Quoc V. Le. 2021. EfficientNetV2: Smaller Models and Faster Training. In Proceedings of International Conference on Machine Learning (ICML'21). arXiv:2104.00298
- Jack Turner, Elliot J. Crowley, and Michael F. P. O'Boyle. 2021. Neural Architecture Search as Program Transformation Exploration. In Proceedings of the 26th ACM International Conference on Architectural Support for Programming Languages and Operating Systems (Virtual, USA) (ASPLOS'21). Association for Computing Machinery, New York, NY, USA, 915–927. https://doi.org/10.1145/3445814.3446753
- Nicolas Vasilache, Oleksandr Zinenko, Theodoros Theodoridis, Priya Goyal, Zachary DeVito, William S. Moses, Sven Verdoolaege, Andrew Adams, and Albert Cohen. 2018. Tensor Comprehensions: Framework-Agnostic High-Performance Machine Learning Abstractions. arXiv preprint arXiv:1802.04730 (2018). arXiv:1802.04730 [cs.PL]
- Ashish Vaswani, Noam Shazeer, Niki Parmar, Jakob Uszkoreit, Llion Jones, Aidan N Gomez, Ł ukasz Kaiser, and Illia Polosukhin. 2017. Attention is All you Need. In Advances in Neural Information Processing Systems, I. Guyon, U. Von Luxburg, S. Bengio, H. Wallach, R. Fergus, S. Vishwanathan, and R. Garnett (Eds.), Vol. 30. Curran Associates, Inc. https://proceedings.neurips.cc/paper/2017/file/3f5ee243547dee91fbd053c1c4a845aa-Paper.pdf
- Chenglong Wang, Alvin Cheung, and Rastislav Bodik. 2017a. Synthesizing Highly Expressive SQL Queries from Input-Output Examples. In *Proceedings of the 38th ACM SIGPLAN Conference on Programming Language Design and Implementation* (Barcelona, Spain) (*PLDI'17*). Association for Computing Machinery, New York, NY, USA, 452–466. https://doi.org/10. 1145/3062341.3062365
- Naigang Wang, Jungwook Choi, Daniel Brand, Chia-Yu Chen, and Kailash Gopalakrishnan. 2018. Training Deep Neural Networks with 8-Bit Floating Point Numbers. In Proceedings of the 32nd International Conference on Neural Information Processing Systems (Montréal, Canada) (NIPS'18). Curran Associates Inc., Red Hook, NY, USA, 7686–7695.
- Xinyu Wang, Isil Dillig, and Rishabh Singh. 2017b. Program Synthesis Using Abstraction Refinement. In Symposium on Principles of Programming Languages (POPL'17). Association for Computing Machinery, New York, NY, USA. https://doi.org/10.1145/3158151

- Tao Wei, Changhu Wang, Yong Rui, and Chang Wen Chen. 2016. Network Morphism. In Proceedings of the 33rd International Conference on International Conference on Machine Learning - Volume 48 (New York, NY, USA) (ICML'16). 564–572.
- Yichen Yang, Mangpo Phitchaya Phothilimtha, Yisu Remy Wang, Max Willsey, Sudip Roy, and Jacques Pienaar. 2021. Equality Saturation for Tensor Graph Superoptimization. In *MLSys*. https://arxiv.org/abs/2101.01332
- Kaicheng Yu, Christian Sciuto, Martin Jaggi, Claudiu Musat, and Mathieu Salzmann. 2019. Evaluating The Search Phase of Neural Architecture Search. In *International Conference on Learning Representations*.
- Yanqi Zhou, Sudip Roy, Amirali Abdolrashidi, Daniel Wong, Peter Ma, Qiumin Xu, Hanxiao Liu, Phitchaya Phothilimtha, Shen Wang, Anna Goldie, Azalia Mirhoseini, and James Laudon. 2020. Transferable Graph Optimizers for ML Compilers. In *NeurIPS 2020.*
- Barret Zoph and Quoc Le. 2017. Neural Architecture Search with Reinforcement Learning. In International Conference on Learning Representations. https://openreview.net/forum?id=r1Ue8Hcxg
- Barret Zoph, Vijay Vasudevan, Jonathon Shlens, and Quoc Le. 2018. Learning Transferable Architectures for Scalable Image Recognition. In Conference on Computer Vision and Pattern Recognition (CVPR'18). 8697–8710. https://doi.org/10.1109/ CVPR.2018.00907

A IMPLEMENTATION DETAILS

A.1 Primitive Operations

Table 1 presents the set of primitive operations we currently support in our framework. Note that our framework supports evolving models with operations outside the table, but our subgraph selection mechanism will only select subgraphs containing operations in the table (and our synthesis procedure will only synthesize subgraphs using the operations in the table).

Name	Description	Parameters
Dense	Dense layer applied to the output features	output features
Convolution	Convolution operator with same padding	output features, strides (either 1 or equal to kernel), kernel shape (always square)
Grouped Convolution	Grouped convolution operator with same padding	output features, strides (either 1 or equal to kernel), kernel shape (always square), feature groups > 1
Dilated Convolution	Dilated convolution operator with same padding	output features, strides (either 1 or equal to kernel), kernel shape (always square), input dilation > 1
Add	Adds two input tensors	
Scalar Multiply	Multiply input by a scalar	scalar value
ReLU	ReLU activation	
GeLU	GeLU activation	
SiLU	SiLU activation	
Sigmoid	Sigmoid activation	
Softmax	Softmax layer	
Batch Norm	Batch normalization	
Layer Norm	Layer normalization	
Group Norm	Group normalization	number of groups
Dropout	Dropout layer	dropout rate
Average Pool	Average pooling layer	window dimension (always square)
Max Pool	Max pooling layer	window dimension (always square)

Table 1. Primitive operations that we use to synthesize subgraphs

A.2 Structure Mutations for Subgraphs with Multiple Inputs and Outputs

This section provides a high level description of how to support structure mutations for subgraphs with multiple inputs and outputs. Recall that our synthesis algorithm first decomposes a subgraph with reshapes and binary operations into sequential subgraphs connected by reshape and binary operations. When then mutate each sequential subgraph individually.

A.2.1 Reshape Operators. The main challenge with synthesizing sequential subgraphs containing reshape operators is that in satisfying the mixing property, we can no longer rely on Corollary D.16, which is defined only for square matrices. For instance, if the input has 3 dimensions, but the output has 4 dimensions, it is not clear a priori how to associate the input dimensions with the output dimensions without fixing in advance the sequence of reshape operations.

One approach is to always synthesize reshape operators in pairs. Every reshape operator t (e.g., transpose, flatten) has a corresponding inverse t^{-1} such that $t \circ t^{-1} = id$. Hence, we can always "undo" a reshape operator if it makes the synthesis problem infeasible. After applying the reshape operator t, we can simultaneously transform the target property via $t^{-1}(u)$ and continue with synthesis—this new problem is still guaranteed to be feasible (and will have the same distance as

before). At a later point, we then need to reverse the transformation by applying t^{-1} to the program and reverting back to u as the target property. This guarantees that the original properties are satisfied.

In some cases, we may have that $d(t(p), u) < \infty$, i.e., the synthesis problem is feasible without reversing the reshape operation. In this scenario, it is safe to continue synthesis without reversing the transformation; however, we should also limit the number of such reshape operators as there is no guarantee that $d(t(p), u) \le d(p, u)$ (which violates the assumption of progress).

A.2.2 Support for Binary Operations. We next describe how to support the insertion and deletion of binary operations. Namely, whenever we choose to synthesize a binary operation as the next transformation, we must also synthesize something to fill the other input slot before proceeding. To accomplish this, we first select a random starting point, which is either a previously generated operation, or an input to the subgraph, with the requirement that the shape property from the selected starting point to the binary input must be feasible. From here, a recursive call to the sequential synthesizer can generate a subgraph that connects the selected starting point to the missing input of the binary operation.

To delete a binary operator, we first check whether the operator is necessary by replacing one of its inputs with a placeholder (constant) input, and inferring the resulting properties with respect to its output. If the target properties are satisfied, then we can safely replace the binary operation with an identity operation, deleting the unneeded input. Note that one way a binary operation can become unnecessary is if a previous synthesis step already synthesized another binary operation elsewhere that satisfied the associated properties.

Finally, combining the ability to insert and delete binary operations yields the desired mutation of subgraph structures.

A.3 Evolutionary Neural Architecture Search

In this section, we describe our evolutionary framework for NAS. Our design is based on the evolutionary algorithm of Real et al. [2019], except that we do not perform the age regularization due to only running the evolutionary search for 800 individuals.

In order to support multi-objective optimization, we develop a notion of weighting individuals based on their Pareto optimality. A point is **Pareto optimal** with respect to multiple objectives if no other point is a strict improvement on all objectives.

We assume that all objectives trade-off against a single primary objective; in our case, the goal is always to maximize accuracy versus the various secondary objectives. We define the **Pareto** weight of an individual as the shortest distance (in the ℓ_2 sense) from the individual to the Pareto curve, which is built by linearly interpolating the Pareto-optimal points. Lower Pareto weights correspond to better Pareto optimality; Pareto optimal points having a Pareto weight of 0.

However, as this distance is not invariant to units, we also perform a normalization in each dimension. To compute the normalization factor, we simply compute the average slope of the full Pareto curve, which is equivalent to the slope of the two endpoints. The idea is that this slope captures an average notion of how difficult it is to trade off between the two objectives.

Algorithm 2 provides a summary of our selection mechanism. This process is repeated independently each time a new individual is requested for mutation, with the current population of individuals as the input.

B EXPERIMENTAL SETUP AND ADDITIONAL EXPERIMENTAL RESULTS

B.1 Experimental Setup

Table 2 summarizes the setup of our experiments.

Algorithm 2 Evolutionary selection mechanism

Input: set of candidates M, primary objective o_p , set of secondary objectives O_s , percentage k **Output:** candidate to be mutated

- 1: Randomly select a secondary objective $o_s \in O_s$
- 2: Build the Pareto curve C of the primary objective o_p versus the secondary objective o_s
- 3: Compute $W = \{w_i \mid w_i = \text{Pareto weight of } m_i \in M \text{ with respect to } C\}$
- 4: $M_{\text{top}} = \text{top } k\%$ of M according to W
- 5: **return** Random $m \in M_{top}$

For the ResNet architectures (ResNet-34, ResNet-50), we train for 90 epochs using SGD with base learning rate 0.1, momentum 0.9, and weight decay 0.0004. The learning rate warms up over 5 epochs then follows a cosine decay schedule. We also add a nonstandard dense layer between the head and the first block, to project the feature dimension from 3 to 64, so that all the blocks have the same shape signature and hence type (the first block is otherwise a singleton type).

For the ViT-S/16 architecture, we train for 90 epochs using the Adam optimizer, with base learning rate .003, beta1 = 0.9, and beta2 = 0.999. The learning rate warms up over 10,000 batches, then follows a cosine decay schedule down to .00001.

For the EfficientNet-B0 architecture, we follow the same setting as the original paper [Tan and Le 2019], except that we train for 90 epochs. We use the RMSProp optimizer, with a base learning rate of 0.016. The learning rate warms up over 5 epochs, then decays exponentially down to 0.012. We also use exponential moving average with decay 0.9999.

Experiment	Dataset	Base Model	Accuracy	Trials	Epochs	Secondary Objectives
Case Studies	CIFAR-10	2-layer CNN	81.3%	400	90	flops, parameter count
(Section 6.1)		ResNet-34	91.5%	400	90	flops, parameter count
	ImageNet	ResNet-50	75.7%	400	90	flops, training throughput
		ViT-S/16	70.4%	400	90	flops, training throughput
		EfficientNet-B0	72.8%	400	90	flops, training throughput
Property Ablation	CIFAR-10	ResNet-34	91.5%	800	90	flops, parameter count
(Appendix B.3,						
Section 6.2.1,						
Appendix B.2)						
Synthesis Ablation	CIFAR-10	ResNet-34	91.5%	800 [‡]	90	flops, parameter count
(Section 6.2.2,						
Appendix B.4)						
Comparison with	CIFAR-10	ResNet-34	91.5%	800	90	flops, parameter count
Existing Approaches						
(Section 6.3,						
Appendix B.5)						

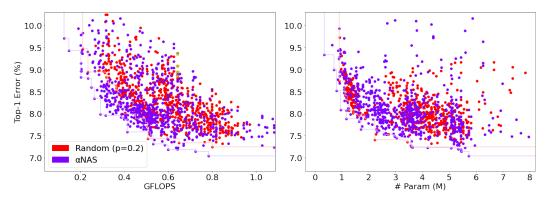
We use standard Inception-style data augmentation for training on ImageNet, and train and test at 224×224 resolution.

Table 2. Training setup for the experiments. We initialize the search with the base model and run the search for a given number of trials; each trial involves training a proposed candidate for a given number of epochs. the accuracy column indicates the accuracy of the base model on the dataset. [‡]The enumerative search comparison uses only 600 trials, due to the enumerative synthesis being very slow.

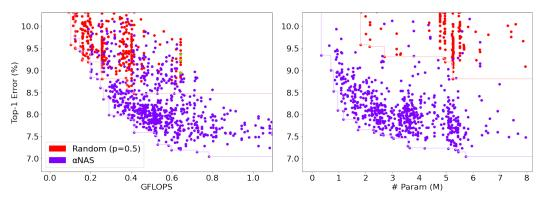
B.2 Random Subgraph Ablations

We additionally varied the expected size of the subgraph synthesized by the random subgraph strategy in Figs. 17a to 17c. In particular, we select a random subgraph of expected size 3 for mutation. Then, we synthesize a single (random) operation. At this point, we stop and return the current subgraph with probability 1 - p. Otherwise, we synthesize another (random) operation and repeat. Hence, the expected subgraph size is 1 + 1/(1 - p). For instance, the plot for p = 0.2 synthesizes subgraphs of size roughly 2 on average, which represents fairly small mutations; correspondingly, we see that the performance is the best of the three random subgraph strategies, and also similar to the performance of the AutoML-Zero and Primer strategies. At p = 0.5, the expected subgraph size is 3 and there is a rapid decline in quality. The worst setting is at p = 0.75, with an expected random subgraph of size 5. Note that Fig. 17b is the same as Fig. 15 in the main text.

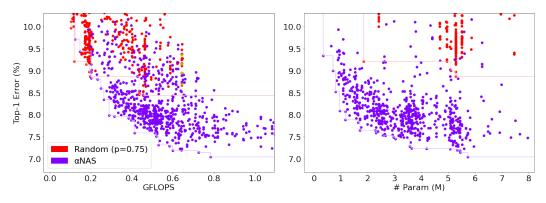
Figs. 17a to 17c demonstrate that the performance of random search degrades very rapidly as we increase the (expected) size of the mutation from 2 to 5, to the point where there is practically no progress on improving either FLOPS or parameter count at p = 0.75. In contrast, α NAS with property-guided synthesis consistently discovers mutations that improve performance at size p = 0.75 in the same setting (and outperforms the random search at all mutation sizes).



(a) Evolving a ResNet-34 model on CIFAR-10 using α NAS vs. a random subgraph mechanism with p=.20.



(b) Evolving a ResNet-34 model on CIFAR-10 using α NAS vs. a random subgraph mechanism with p=.50.



(c) Evolving a ResNet-34 model on CIFAR-10 using α NAS vs. a random subgraph mechanism with p=.75.

Fig. 17. Evolving a ResNet-34 model on CIFAR-10 using α NAS vs. a random subgraph mechanism with varying expected sizes

B.3 Program Property Ablations

To evaluate the contributions of the proposed program properties, we compare α NAS using the standard properties and mutations with the modified variants in Table 3. For this experiment, we train a ResNet-34 on CIFAR-10. For all the variants, the synthesized subgraph must be at least the size of the original subgraph minus 2. The results of our comparisons are shown in Figs. 18 to 22. Using a single program property allows the search to discover architectures closer to Pareto optimal compared to using no properties, but using a single property is still visibly inferior to the baseline. When using all three properties without mutations, the outcome is quite similar to the baseline in the medium to high FLOPS region. We attribute this behavior to the search being biased toward proposing more expensive architectures without property mutations: because a subgraph satisfies the target properties so long as its properties exceed the target, without mutations to decrease property values, the target property values can only increase over time.

Variant	Description
No Properties	Use no program properties to guide synthesis (same as the random subgraph strategy).
Mixing Only	Use only the mixing property to guide synthesis.
Depth Only	Use only the depth property to guide synthesis.
Shape Only	Use only the shape property to guide synthesis.
No Mutate	Use all three properties to guide synthesis but do not mutate properties.
Baseline	Use all three properties to guide synthesis and mutate properties.

Table 3. Different variants of α NAS to evaluate the benefit of each program property.

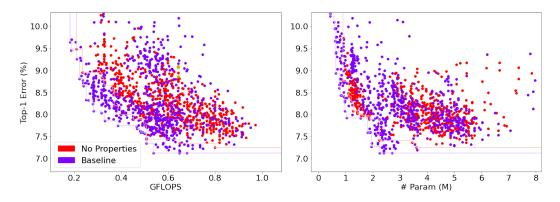


Fig. 18. Evolving a ResNet-34 model on CIFAR-10 using the baseline approach vs. no properties.

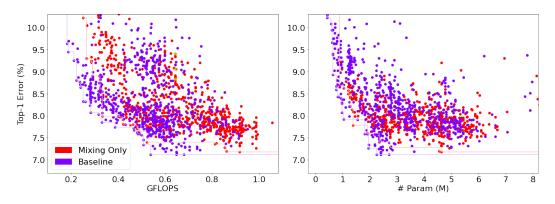


Fig. 19. Evolving a ResNet-34 model on CIFAR-10 using the baseline approach vs. mixing property only.

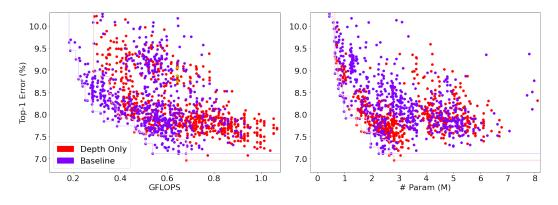


Fig. 20. Evolving a ResNet-34 model on CIFAR-10 using the baseline approach vs. depth property only.

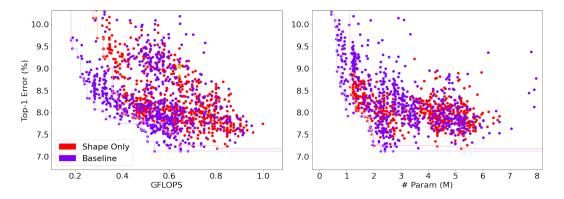


Fig. 21. Evolving a ResNet-34 model on CIFAR-10 using the baseline approach vs. shape property only.

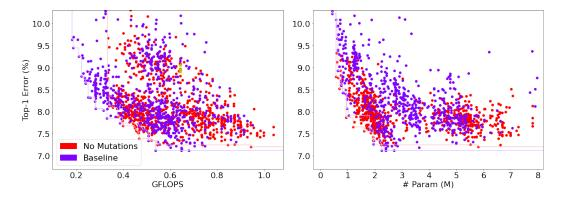


Fig. 22. Evolving a ResNet-34 model on CIFAR-10 using the baseline approach vs. no mutations.

B.4 Progressive vs. Enumerative Synthesis

In this section, we compare the performance of α NAS when using progressive vs. enumerative synthesis to perform the concretization step as described in Section 6.2.2. In theory, both synthesis algorithms should produce similar outcomes in terms of the quality of the candidates explored, as they use the same set of abstract properties to guide the search. The main difference is that the enumerative synthesis is much slower than the progressive synthesis.

Fig. 23 presents the distributions of the candidates explored using the two synthesis algorithms. Since enumerative synthesis always returns the smallest subgraph that satisfies the target properties, while progressive synthesis may not, enumerative synthesis is biased toward smaller subgraphs. Nevertheless, the performance of enumerative synthesis is substantially similar to the performance of progressive synthesis (and is by far the most similar of the other synthesis approaches we consider).

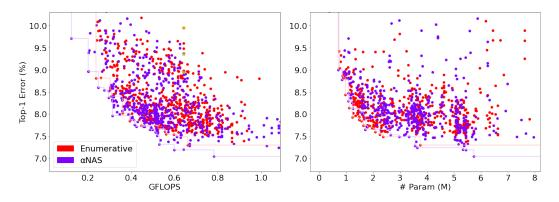


Fig. 23. Evolving a ResNet-34 model on CIFAR-10 using α NAS vs. the enumerative search mechanism. Due to enumerative synthesis being slow, we compare it with α NAS over 600 trials.

B.5 Comparison with AutoML-Zero

Fig. 24 shows the result when comparing α NAS and AutoML-Zero as described in Section 6.3.

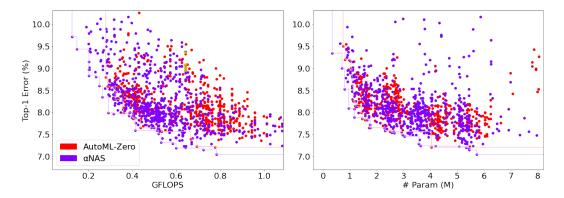


Fig. 24. Evolving a ResNet-34 model on CIFAR-10 using α NAS vs. the AutoML-Zero search mechanism.

C ABSTRACT PROGRESSIVE SYNTHESIS

We first redefine the relevant notions using the lens of abstract interpretation:

Definition C.1. Given a program property $\Pi = (\mathcal{V}, \leq, \alpha)$ and an abstract interpretation α , an **abstract distance function** is a function $d^{\alpha} : \mathcal{V} \times \mathcal{V} \mapsto \mathbb{R}^+ \cup \{\infty\}$ such that:

- (1) $d^{\alpha}(u, v) \ge 0$ for all $u, v \in \mathcal{V}$.
- (2) $d^{\alpha}(u,v) = 0 \iff u \ge v.$
- (3) $d^{\alpha}(u, v) = \infty \iff$ there exists $p \in \mathcal{P}$ such that (1) $p \models u$, but (2) there does not exist any finite sequence of transformations $t = t_1 \circ t_2 \circ \cdots \circ t_n$ such that $t(p) \models v$.

Definition C.2. Given a space of programs \mathcal{P} , a program property $\Pi = (\mathcal{V}, \leq, \alpha)$, an abstract interpretation α , and an abstract distance function d^{α} , a set of transformations $T \subseteq \mathcal{T}$ is an **abstract covering** if for all $u, v \in \mathcal{V}$ with $d^{\alpha}(u, v) > 0$, either (1) there exists $t \in T$ such that $d^{\alpha}(t^{\alpha}(u), v) < d^{\alpha}(u, v)$ or (2) $d^{\alpha}(u, v) = \infty$.

Definition C.3. An abstract covering *T* is a **uniform abstract covering** if there exists a constant $\epsilon > 0$ such that for all properties $u, v \in \mathcal{V}$ with $d^{\alpha}(u, v) > 0$, there exists $t \in T$ such that

$$d^{\alpha}(t^{\alpha}(u), v) + \epsilon \le d^{\alpha}(u, v) \tag{17}$$

We have the following guarantees for the abstract version of the greedy progressive synthesis algorithm, where we instead provide as input an initial program property value $\alpha(p_0) = u$, a target property value v, an abstract distance function d^{α} , and an abstract uniform covering *T*:

THEOREM C.4. Given an abstract distance function d^{α} and an abstract uniform covering T, the progressive synthesis algorithm satisfies the following three properties:

- (1) Soundness: if the algorithm returns $u^* = (t_n^{\alpha} \circ \cdots \circ t_1^{\alpha})(u)$, then $u^* \ge v$.
- (2) Completeness: if the algorithm returns $\not\models$, then the synthesis task is infeasible.
- (3) Progress: the algorithm terminates after a finite amount of time, which is linear in the length of the final sequence of transformations and linear in |T|.

We omit the proof as it is identical to the proof of Theorem 4.4 except with the abstract semantics t^{α} substituted for the concrete semantics t. Note that the only difference with the statement of Theorem 4.4 is the first soundness property, which is stated in terms of the abstract semantics $u^* \ge v$ instead of the corresponding concrete semantics $p^* = (t_n \circ \cdots \circ t_1)(p_0)$. The key is that the soundness property of the abstract interpretation allows us to translate this into the required form:

LEMMA C.5. If
$$\alpha(p_0) = u$$
 and $d^{\alpha}((t_n^{\alpha} \circ \cdots \circ t_1^{\alpha})(u), v) = 0$, then $p^* = (t_n \circ \cdots \circ t_1)(p_0) \models v$.

PROOF. By definition, $d^{\alpha}((t_n^{\alpha} \circ \cdots \circ t_1^{\alpha})(u), v) = 0$ implies that $(t_n^{\alpha} \circ \cdots \circ t_1^{\alpha})(u) = u^* \ge v$. By the soundness property of abstract interpretations, since $p_0 \models u$, it follows that $p^* = (t_n \circ \cdots \circ t_1)(p_0) \models u^*$. Putting these two facts together yields $p^* \models v$.

COROLLARY C.6. Running the progressive synthesis algorithm with an abstract distance function and an abstract uniform covering also achieves soundness with respect to the concrete semantics, i.e., if the algorithm returns $u^* = (t_n^{\alpha} \circ \cdots \circ t_1^{\alpha})(u)$, then $p^* = (t_n \circ \cdots \circ t_1)(p_0) \models v$.

D DEFERRED PROOFS

D.1 Abstract Semantics of the Mixing Property

PROOF OF LEMMA 3.7. Given two subgraphs p and q, where $u = \alpha_M(p)$, we need to show that $q_M^{\alpha}(u) := \alpha_M(q) \times u$ is an abstract interpretation, i.e., $\alpha_M(q) \times u \leq \alpha_M(q \circ p)$.

Denote the input tensor as *I*, the intermediate output p(I) as *P*, and the output of the subgraph $q(P) = (q \circ p)(I)$ as *O*. We begin by showing that q_M^{α} is an abstract interpretation for 1-dimensional

inputs and outputs, i.e., when *I*, *P*, and *O* are all 1-dimensional tensors. First we establish the safety of the pairing property, which corresponds to sufficient conditions for when $\alpha_M(q \circ p) > x$. Note that when both *q* and *p* pair their respective inputs and outputs, then so does their composition (since the preimage of *O* in *P* is the entire slice, and the preimage of *P* in *I* is also the entire slice, hence the preimage of *O* in *I* is also the entire slice). Thus, we can safely define $\alpha_M(q) \times v = x$ if v = x or $u = \alpha_M(q) = x$. This yields the first row and first column of Fig. 6.

Otherwise, both u and v are greater than x (i.e., one of o, m, or a). When either u or v have all-to-one locality, so does q(p): if q is all-to-one, then the preimage of a single element in O is the entire slice of P (and since p has at least one-to-one locality, the preimage in I is also the full slice); if p is all-to-one, then the preimage of a single element in O is at least an element of P, and so tracing back through p yields the preimage is again the full slice of I. So we can define $\alpha_M(q) \times v = a$ if either $u = \alpha_M(q) = a$ or v = a (and neither u nor v is x). This yields the remaining entries of Fig. 6 in the last row and last column.

Finally, the only situation in which $q \circ p$ has one-to-one locality is when both q and p are one-toone; the remaining entries must be many-to-one. This completes the definition of $\alpha_M(q) \times v = u * v$ as given in Fig. 6.

When the tensors are higher dimensional, to determine whether a dimension x in I and z in O are paired, we need to check whether there exists some dimension y in P which is paired with both x and z. The locality is the maximum locality over all paired dimensions y in P, which corresponds to the definition of + in Lemma 3.7. Hence we see the computation is exactly a matrix multiplication, and $q_M^{\alpha}(u) := \alpha_M(q) \times u$ is an abstract interpretation as claimed.

D.2 Complexity of Progressive Synthesis

This section culminates in the statement and proof of the formal version of Theorem 4.5. We first clarify how "length" is measured for a sequence of transformations $(t_1, \ldots, t_n) \in \mathcal{T}^n$. Note that taking the length to be *n* is not well-defined since \mathcal{T} is the set of all finite length strings E^* ; in particular, $\tau = t_n \circ \cdots \circ t_1 \in \mathcal{T}$, i.e., any sequence of transformations is always functionally equivalent to a singleton transformation.

Instead, we define a string representation of any sequence of transformations (t_1, \ldots, t_n) to be the string representation of the composed transformation $\tau = t_n \circ \cdots \circ t_1$ (recall that this is defined since $\tau \in \mathcal{T}$, and elements of \mathcal{T} are also strings over *E*). This yields the following equivalence relation over sequences of transformations:

Definition D.1. Let $t = (t_1, ..., t_n)$ and $s = (s_1, ..., s_m)$ be two sequences of transformations. Then t and s are **representationally equivalent**, denoted as $t \sim s$, if their string representations are lexicographically equal.

Let us fix some arbitrarily lexicographical ordering over *E*. This allows us to uniquely identify a representative:

Definition D.2. Given an equivalence class R under ~, the **primitive representative** is the lexicographically first element in R achieving the longest sequence length.

It is not hard to see that this maximal element consists entirely of primitive operations, hence the name.

Definition D.3. For any $t \in \mathcal{T}$, we define the **length** of *t*, denoted |t|, as the number of transformations in the primitive representative of its equivalence class.

Under this definition of length, $(t_1, \ldots, t_n) \in \mathcal{T}^n$ and $\tau = t_n \circ \cdots \circ t_1 \in \mathcal{T}$ have the same length.

PROOF OF THEOREM 4.4. Soundness and completeness follows from the fact that $d(v_i, v) = 0$ if and only if $\alpha(p_i) \models v$. Progress follows also from the fact that *T* is a uniform covering and we decrease *d* by at least ϵ each step. At each step we consider each transformation $t \in T$, and we do this once for each transformation in the returned sequence. Hence, the total runtime is linear in |T|and the number of transformations in the returned sequence (which is bounded by the length of the returned sequence).

Next, we provide a formal definition of a recursively consistent synthesis algorithm, which was first introduced informally in Section 4.2.2:

Definition D.4. Let D be a positive integer. Then A is **recursively consistent at depth** D if there is a constant $C \ge 0$ such that for all feasible p, v, there exists a pair of transformations $(t_1, t_2) \sim A(p, v)$ with $|t_1| \le D$ satisfying

(1)
$$A(t_1(p), v) \sim t_2$$
; and

(2) $A(t_1(p), v)$ runs in at most *C* more steps than A(p, v).

We claim that our definition of a recursively consistent algorithm is relatively natural. Roughly speaking, the synthesis problem has a recursively consistent algorithm A if there are "stopping points" along the way for which A can output partial solutions (of bounded length). For instance, large programs are often organized into several files, which themselves are broken down into functions; when tackling a theorem, lemmas can be used to streamline the proof. Hence, focusing on synthesis problems that are solvable via recursively consistent means does not materially limit the scope of our results from a practical standpoint. Note that recursive consistency is not just a condition on the inherent difficulty of the synthesis task (as in standard computational complexity) but also the difficulty of computing a solution under the semantics of the language of transformations E^* .

We also need a more nuanced way to quantify the efficiency of synthesis. So far (e.g., in Theorem 4.4), we have been using the following measure of efficiency:

Definition D.5. A synthesis algorithm A is **output-efficient** if its computational complexity is polynomial in the length of its output, |A(p, v)|.

The main issue with this definition is that achieving a run time that is polynomial in output length is, in some sense, trivial. For instance, suppose that algorithm *A* runs in time that is exponential in its output, but there exists a transformation $t_{id} \in \mathcal{T}$ that is the identity transformation, i.e., $t_{id}(p) = p$ for all $p \in \mathcal{P}$. Then we can make *A* run in "polynomial time" simply by appending an exponentially long sequence of t_{id} to the end of the original output. More generally, using output efficiency leads to a host of problems that can be summarized as rewarding "verbose" algorithms (i.e., those that return longer sequences of transformations).

To avoid such issues, we instead define efficiency with respect to an independent baseline:

Definition D.6. A complexity function is a function $K : \mathcal{P} \times \mathcal{V} \to \mathbb{R}^+$.

Definition D.7. A synthesis algorithm is *K*-efficient if its computational complexity is polynomially bounded by the complexity function *K*.

One way to understand this is that the complexity function K measures how "difficult" a particular synthesis task (p, v) is. Then a K-efficient algorithm scales gracefully with the difficulty of the input instance. Alternatively, the complexity function tells us roughly how much time we are willing to spend on solving a particular instance of a synthesis task. In this case, a synthesis algorithm is K-efficient if the amount of time it takes to solve an input instance grows polynomially with the computational budget. Both of these interpretations give an objective way to compare the efficiency

Algorithm 3 Parallel progressive synthesis

Input: initial program p, program property v, a distance function d, uniform covering T with lower bound ϵ **Output:** $\not\models$ if (p, v) is infeasible; otherwise, a sequence of transformations τ such that $\tau(p) \models v$ 1: $d_0 \leftarrow d(p, v)$ 2: if $d_0 = \infty$ then 3: return ⊭ 4: end if 5: $\tau \leftarrow \{\}, p_0 \leftarrow p$ 6: **for** *i* = 1, ... **do** if $d_{i-1} = 0$ then 7: return τ 8: end if 9: $t_i \leftarrow \text{PARALLELSEARCH}(T; \lambda t.(d(t(p_{i-1}), v) + \epsilon \le d_{i-1}))$ 10: $p_i \leftarrow t_i(p_{i-1})$ 11: 12: $d_i \leftarrow d(p_i, v)$ $\tau \leftarrow (t_1, \ldots, t_i)$ 13. 14: end for

of different synthesis algorithms. Note that there is no requirement that the complexity function itself be efficiently computable.

We now introduce a new progressive synthesis algorithm that is designed for *K*-efficiency (rather than output efficiency). Algorithm 3 presents the pseudocode for this variant, which we call **parallel progressive synthesis**. The main difference between the greedy and parallel variants of progressive synthesis is the use of the subroutine PARALLELSEARCH on line 10 in Algorithm 3. PARALLELSEARCH(T; COND) takes two arguments: the first argument T is a set, and the second argument COND is a conditional that takes an element of T and returns either True or False. PARALLELSEARCH then initializes one instance of COND for each element $t \in T$, and begins executing COND *in parallel, one step at a time*. Every time an instance of COND finishes computing, we check its output value and return if the condition is satisfied. Then the run time of PARALLELSEARCH is bounded by the size of the set T multiplied by the minimum amount of time it takes to verify a satisfying $t \in T$.

More explicitly, define S(f; x) to be the total number of steps needed to compute the function f on the input x. Define the set of transformations that decrease the distance by at least ϵ as $T^{\downarrow} = \{t \in T \mid d(t(p_i), v) + \epsilon \leq d_i\}$. Then each call to PARALLELSEARCH on line 10 in Algorithm 3 terminates after exactly $|T| \min_{t \in T^{\downarrow}} S(d; (t(p_i), v))$ steps. We say that PARALLELSEARCH returns the *fastest continuation*:

$$t_i = \operatorname*{arg\,min}_{t \in \mathcal{T}^{\downarrow}} S(d; (t(p), v)) \tag{18}$$

We can compare this with the analogous greedy search subroutine from Algorithm 1 (greedy progressive synthesis), which always takes the *most progressive continuation*:

$$t_i = \operatorname*{arg\,min}_{t \in T} d(t(p), v) \tag{19}$$

In contrast to PARALLELSEARCH, the run time of this line is bounded *from below* by the *maximum* amount of time it takes to compute d(t(p), v) for any $t \in T$. This explains why we need to use the PARALLELSEARCH function, since we have no control over the worst-case performance of d.

We now state the first version of our main result.

THEOREM D.8. Given a synthesis task specified by a space of programs \mathcal{P} ; a program property $\Pi = (\mathcal{V}, \leq, \alpha)$; and a set of primitive transformations E; for all complexity functions K(p, v), the following are equivalent:

- (1) There exists a sound, complete, K-efficient, and recursively consistent synthesis algorithm A.
- (2) There exists a distance function d with a uniform covering, such that the parallel progressive synthesis algorithm is sound, complete, and K-efficient.

PROOF. (2) \implies (1) follows immediately from the fact that progressive synthesis is recursively consistent (with depth 1). The other direction requires us to demonstrate that the existence of a recursively consistent synthesis algorithm also implies that the existence of a viable distance function *d* for progressive synthesis.

Then let us assume that A is a sound, complete, K-efficient, and recursively consistent synthesis algorithm with depth D. The first step is to construct the distance function d. We define the following distance function:

$$d(p,v) := \begin{cases} \infty, & \text{if } A(p,v) \text{ returns } \not\models \\ |A(p,v)| & \text{otherwise} \end{cases}$$
(20)

(21)

By the soundness and completeness of A, d satisfies the definition of a distance function.

Next, define *T* to to be the set of all strings of length at most *D*, formed from the alphabet *E*. Then *T* is a uniform covering with $\epsilon = 1$ since *A* is recursively consistent: given $A(p, v) = (t_1, \ldots, t_n)$, there is some $(s_1, s_2) \sim (t_1, \ldots, t_n)$ with $s_1 \in T^{\downarrow} \subseteq T$ such that d(p, v) = |A(p, v)| and $d(s_1(p), v) = |A(s_1(p), v)| = |s_2| \le |A(p, v)| - 1$. So by Theorem 4.4, the parallel progressive synthesis algorithm is sound and complete.

It remains to show that parallel progressive synthesis is *K*-efficient given the distance function *d* constructed above. Denote the output $A(p, v) = (t_1, ..., t_n)$. We will prove the following two statements about the parallel progressive synthesis algorithm:

- (1) The total number of iterations is at most *n*.
- (2) Within each iteration, the call to PARALLELSEARCH is polynomially bounded by

$$|T|(S(A; (p, v) + C * i)$$
(22)

where *C* is a constant.

Combining the two estimates yields an upper bound for the computational complexity of

$$n|T|(S(A;(p,v)) + C * n)$$
 (23)

for the parallel progressive synthesis algorithm. Since *A* is *K*-efficient by assumption, S(A; (p, v)) is polynomially bounded by K(p, v). Similarly, the original output length n = |A(p, v)| is upper bounded by the run time of *A*, and hence is also polynomially bounded by K(p, v). Thus, the total computational complexity of the parallel progressive synthesis algorithm is polynomially bounded by K(p, v), as claimed.

It remains to prove the two claims. The first one follows from the fact that PARALLELSEARCH is guaranteed to return a transformation that reduces the distance by at least 1, and since the distance is initialized to $d_0 = d(p, v) = |A(p, v)| = n$, the loop terminates after at most *n* iterations. To prove the second invariant, consider the *i*th iteration of the loop. By the definition of recursive consistency, there exists some $s_i \in T^{\downarrow}$ such that $A(s_i(p_{i-1}), v)$ runs in at most *C* more steps than $A(p_{i-1}, v)$. Inducting backward on *i* we see that $A(s_i(p_{i-1}), v)$ runs in at most *C* * *i* more steps than $A(p_0, v)$. Furthermore, PARALLELSEARCH is guaranteed to return $t_i \in T^{\downarrow}$ such that $d(t_i(p), v)$ takes

166:45

Algorithm 4 Universal progressive synthesis

Input: initial program *p*, program property *v*, a distance function *d*, primitives *E* **Output:** $\not\models$ if (p, v) is infeasible; otherwise, a sequence of transformations τ such that $\tau(p) \models v$ 1: $d_0 \leftarrow d(p, v)$ 2: if $d_0 = \infty$ then 3: return ⊭ 4: end if 5: $\tau \leftarrow \{\}, p_0 \leftarrow p$ 6: **for** i = 1, ... **do** if $d_{i-1} = 0$ then 7: return τ 8: 9: end if $t_i \leftarrow \text{UNIVERSALSEARCH}(E; \lambda t.(d(t(p_{i-1}), v) < d_{i-1}))$ 10: $p_i \leftarrow t_i(p_{i-1})$ 11: 12: $d_i \leftarrow d(p_i, v)$ $\tau \leftarrow (t_1, \ldots, t_i)$ 13: 14: end for

at most as many steps as $d(s_i(p), v)$. Hence, PARALLELSEARCH takes at most |T|S(A; (p, v) + C * i) steps in the *i*th iteration.

Note that there is a hidden constant in the total run time of the parallel progressive synthesis algorithm in Eq. (23) that depends the size of the covering $|T| = O(|E|^D + D)$ (the addition of D makes explicit the dependence on depth when |E| = 1). Our proof relies crucially on the depth D of the recursive synthesis algorithm in order to construct the covering set T of all transformations of length at most D. We also see that Theorem 4.5 is the informal statement of the special case when the depth D = 1.

The final result of this section presents a different approach based on universal search [Levin 1973]. Our objective is to define a version of progressive synthesis that does not need to be provided with a covering set T. The entire problem is then reduced to defining a suitable distance function d.

The main challenge without *a priori* access to a covering set T is that we can no longer rely on PARALLELSEARCH, which essentially searches over a known finite set guaranteed to contain a fast solution. Instead, we will define a new subroutine UNIVERSALSEARCH that only requires the existence of a fast solution of some (unknown) finite length.

UNIVERSALSEARCH(*E*, COND) takes two arguments: an alphabet *E* and a conditional COND that takes as input any string $t \in E^*$ and returns either True or False. The execution of UNIVERSALSEARCH then proceeds in phases, starting from phase i = 0. During the i^{th} phase, UNIVERSALSEARCH evaluates COND on all strings $t \in E^*$ of length at most *i*, up to a total of max($i, |E|^i$) steps per instance in parallel (i.e., first by running all $t \in \mathcal{T}$ of length *at most i* for up to max($i - 1, |E|^{i-1}$) steps in parallel, then by running all $t \in \mathcal{T}$ of length *at most i* for up to a total of max($i, |E|^i$) steps in parallel). The rest of the strategy is the same as PARALLELSEARCH: whenever an instance of COND completes, we return if the condition is satisfied. Algorithm 4 presents the resulting synthesis algorithm, which we call **universal progressive synthesis**.

THEOREM D.9. Given a synthesis task specified by a space of programs \mathcal{P} ; a program property $\Pi = (\mathcal{V}, \leq, \alpha)$; and a set of primitive transformations E; for all complexity functions K(p, v), the following are equivalent:

(1) There exists a sound, complete, K-efficient, and recursively consistent synthesis algorithm A.

(2) There exists a distance function d such that the universal progressive synthesis algorithm is sound, complete, and K-efficient.

PROOF. This proof is nearly the same as the proof of Theorem D.8, except that we need to analyze the performance of the subroutine UNIVERSALSEARCH instead of PARALLELSEARCH. In particular, we will use the same distance as in the proof of Theorem D.8, namely,

$$d(p,v) := \begin{cases} \infty, & \text{if } A(p,v) \text{ returns } \not\models \\ |A(p,v)| & \text{otherwise} \end{cases}$$
(24)

(25)

Now assume that UNIVERSALSEARCH returns a solution t of length D that takes S steps to verify. We can upper bound the run time of UNIVERSALSEARCH as follows.

First, if |E| = 1, then COND(*t*) begins execution during phase *D* and completes execution during phase *D* + *S*. At the end of phase *D* + *S*, there are exactly *D* + *S* instances of COND which have begun execution, each of which has been run for at most *D* + *S* steps. This yields an upper bound for the total run time of at most $(D + S)^2$.

Otherwise, if |E| > 1, then COND(*t*) begins execution in phase *D* and completes execution by the end of phase $D + \lceil \log_E(S) \rceil$. At this point there are exactly

$$\sum_{i=0}^{D+\lceil \log_E(S) \rceil} |E|^i$$
(26)

instances of COND that have begun execution, which can be bounded from above by

$$\sum_{i=0}^{D+\lceil \log_E(S) \rceil} |E|^i \le 2|E|^{D+\lceil \log_E(S) \rceil}$$
(27)

$$\leq 2S|E|^{D+1} \tag{28}$$

The total number of sequential steps taken by any instance of COND is upper bounded by

$$|E|^{D+\log_E(S)} = S|E|^D \tag{29}$$

Putting all this together, the total number of steps taken by UNIVERSALSEARCH is at most

$$2S^{2}|E|^{2D+1} + (D+S)^{2} = O(S^{2}(|E|^{2D+1} + D^{2}))$$
(30)

In particular, we see that UNIVERSALSEARCH pays at most a quadratic overhead over PARAL-LELSEARCH, except that here *D* refers to the *unknown* finite depth of the recursively consistent algorithm *A*. We omit the remainder of this proof as it is otherwise identical to the proof of Theorem D.8.

D.3 Product Properties and Monotonic Transformations

The main result of this section is a proof of Theorem 4.7. We begin with a method of combining two properties by taking their product.

Definition D.10. Let $\Pi_1 = (\mathcal{V}_1, \leq_1, \alpha_1)$ and $\Pi_2 = (\mathcal{V}_2, \leq_2, \alpha_2)$ be two properties. The **product property** $\Pi = (\mathcal{V}, \leq, \alpha)$, denoted $\Pi = \Pi_1 \times \Pi_2$, takes values $\mathcal{V} = \mathcal{V}_1 \times \mathcal{V}_2$, with the partial order $(u_1, u_2) \leq (v_1, v_2)$ if and only if $u_1 \leq_1 v_2$ and $u_2 \leq_2 v_2$, and abstraction function $\alpha(p) := (\alpha_1(p), \alpha_2(p))$.

Here are some useful facts about the product property:

Proc. ACM Program. Lang., Vol. 6, No. OOPSLA2, Article 166. Publication date: October 2022.

LEMMA D.11. Let $\Pi_1 = (\mathcal{V}_1, \leq_1, \alpha_1)$ and $\Pi_2 = (\mathcal{V}_2, \leq_2, \alpha_2)$ be two properties, and let d_1 and d_2 be distance functions on Π_1 and Π_2 , respectively. Denote their product property as $\Pi = \Pi_1 \times \Pi_2 = (\mathcal{V}, \leq, \alpha)$, and define a function $d : \mathcal{P} \to \mathcal{V}$ as $d(p, (u, v)) = d_1(p, u) + d_2(p, v)$. Let $T \subseteq \mathcal{T}$ be a set of transformations. We have the following facts:

- (0) Π is a program property (cf. Definition 2.1).
- (1) $p \models u \in \mathcal{V}_1$ and $p \models v \in \mathcal{V}_2$ if and only if $p \models (u, v) \in \mathcal{V}$.
- (2) *d* is a distance function for Π (cf. Definition 4.1).
- (3) If T is monotonic with respect to d_1 and d_2 , then T is also monotonic with respect to d.
- (4) Let T_1 and T_2 be monotonic with respect to d_2 and d_1 , respectively, and define $T = T_1 \cup T_2$.
 - (a) If T_1 is a covering for Π_1 (with respect to d_1), and T_2 is a covering for Π_2 (with respect to d_2), then T is also a covering for Π (with respect to d).
 - (b) Furthermore, if T_1 and T_2 are both uniform coverings, then so is T.

From the first two facts, we see that for a synthesis task with multiple properties, it suffices to solve the synthesis task on a single product property. The next statement gives an easy way to construct a new distance function for the product property, and the following statement says any set which was monotonic for the individual distance functions is also monotonic for this new distance function. We omit these proofs as they follow immediately from the definitions.

Lemma D.11 (4a) and (4b) give sufficient conditions for constructing coverings for the product property. Note that these statements are not true in general without monotonicity—in fact, even if *T* is a *uniform* covering for both Π_1 and Π_2 , the following statements about the product property $\Pi = \Pi_1 \times \Pi_2$ are *false* in general:

(1) *T* is a covering for Π .

(2) if *T* is a covering for Π , then *T* is a uniform covering for Π .

Hence we see that monotonicity is the key to progressive synthesis over multiple properties when taking the product.

PROOF OF LEMMA D.11. Given $p \in \mathcal{P}$, $u \in \mathcal{V}_1$, $v \in \mathcal{V}_2$, we first show that if $0 < d(p, (u, v)) < \infty$, there exists $t \in T$ such that d(t(p), (u, v)) < d(p, (u, v)). Since $d(p, (u, v)) = d_1(p, u) + d_2(p, v) > 0$, and by the definition of a distance function d_1 and d_2 are nonnegative, it follows that at least one of d_1 or d_2 is also strictly positive.

Assume without loss of generality that $d_1(p, u) > 0$. If T_1 is a covering, it follows that there exists $t \in T_1$ such that $d_1(t(p), u) < d_1(p, u)$. Since d_2 is monotonic with respect to $T_1, d_2(t(p), v) \le d_2(p, v)$. Adding these together yields that

$$d_1(t(p), u) + d_2(t(p), v) < d_1(p, u) + d_2(p, v)$$
(31)

i.e.,

$$d(t(p), (u, v)) < d(p, (u, v))$$
(32)

Hence, *T* is a covering for *d*, which proves Lemma D.11 (4a).

Furthermore, if T_1 is actually a *uniform* covering for d_1 with lower bound ϵ_1 , then there exists $t \in T_1$ such that $d_1(t(p), u) + \epsilon_1 < d_1(p, u)$. Hence,

$$d_1(t(p), u) + d_2(t(p), v) + \epsilon_1 < d_1(p, u) + d_2(p, v)$$
(33)

i.e.,

$$d(t(p), (u, v)) + \epsilon_1 < d(p, (u, v))$$
(34)

So *T* is also a uniform covering for *d* (with lower bound equal to the minimum of the lower bounds for d_1 and d_2), which proves Lemma D.11 (4b).

PROOF OF THEOREM 4.7. We will prove this by inducting on the number of properties N. If N = 1, then the statement is trivially true. Otherwise, assume the result holds for N = M; we will show it holds for M + 1.

We first prove the case when each T_i is a covering for d_i , respectively. By the inductive hypothesis, $T^M = \bigcup_{i=1}^M T_i$ is a covering for the distance function $d^M(p, S^M) = \sum_{i=1}^M d_i(p, v_i)$ with respect to the product property $\Pi^M = \Pi_1 \times \cdots \times \Pi_M$. By assumption, T^M is monotonic with respect to d_{M+1} , and by Lemma D.11 (4a), T_{M+1} is monotonic with respect to d^M . Hence, we can apply Lemma D.11 (4a) to conclude that

$$T^{M+1} = T^M \cup T_{M+1} = \bigcup_{i=1}^{M+1} T_i$$
(35)

is a covering for the distance function

$$d^{M+1} = d^M + d_{M+1} = \sum_{i=1}^{M+1} d_i$$
(36)

with respect to the product property

$$\Pi^{M+1} = \Pi^M \times \Pi_{M+1} = \Pi_1 \times \dots \times \Pi_{M+1}$$
(37)

as desired.

If each T_i is a uniform covering for d_i , then by the same argument, we can conclude via Lemma D.11 (4b) that T^{M+1} is a uniform covering for d^{M+1} with respect to Π^{M+1} .

D.3.1 Weak uniform coverings. We conclude this section with a short technical note. Recall that for a set *T* to be a uniform covering of a distance function *d*, there must be some constant $\epsilon > 0$ such that if d(p, v) > 0, then we can find a $t \in T$ such that $d(t(p), v) + \epsilon \le d(p, v)$. A consequence of this definition is that $d(p, v) < \epsilon$ implies that d(p, v) = 0. It follows that if the distance function *d* can get arbitrarily small, it cannot be uniformly covered.

We address this by introducing a weaker notion of uniform covering which can be applied to distance functions that vanish:

Definition D.12. A covering *T* is a **weak uniform covering** if there exists a constant $\epsilon > 0$ such that for all programs $p \in \mathcal{P}$ and properties $v \in \mathcal{V}$ with d(p, v) > 0, there exists $t \in T$ such that

$$d(t(p), v) + \min(\epsilon, d(p, v)) \le d(p, v)$$
(38)

For a single program property, a weak uniform covering *T* is almost as good as a uniform covering in that if $d(p, v) \ge \epsilon$, then searching over *T* achieves the same uniform lower bound ϵ ; but if $d(p, v) < \epsilon$, although the improvement achieved by searching over *T* is not uniformly bounded from below, it is still guaranteed to reach a distance of 0.

For multiple program properties, a subtle issue remains in that Lemma D.11 (4a) and (4b) do not hold for weak uniform coverings, i.e., if T_1 and T_2 are *weak* uniform coverings, then $T = T_1 \cup T_2$ is only guaranteed to be a covering (rather than a weak uniform covering). One way to address this that T^2 , the set of all *pairs* of transformations from T, is a weak uniform covering for $d = d_1 + d_2$; however, this introduces a quadratic factor to the dependence on the number of transformations in the respective covering sets (and in general, for the product of of n program properties, we would need to search over transformations in T^n , which is undesirable).

Fortunately, there is a simple way to convert a weak uniform covering into a uniform covering that resolves this issue:

LEMMA D.13. If T is a weak uniform covering for a distance function d, then there exists another function d' such that T is a uniform covering for d'.

Proc. ACM Program. Lang., Vol. 6, No. OOPSLA2, Article 166. Publication date: October 2022.

PROOF. Assume that *T* is a weak uniform covering with lower bound ϵ . Define the following function:

$$d'(p,v) := \begin{cases} 0, & \text{if } d(p,v) = 0\\ d(p,v) + \epsilon & \text{otherwise} \end{cases}$$
(39)

Clearly, d' is a distance function, and T is a uniform covering for d'.

D.4 Progressive Synthesis for NAS

Before presenting the next few results characterizing the depth, mixing, and shape properties, we begin with a simple lemma that provides sufficient conditions for a covering T to be a uniform covering.

LEMMA D.14. If the image of the distance function d is a discrete set (with the usually topology on \mathbb{R}), then any covering T is also a uniform covering.

We omit the proof as it follows immediately from the definitions. Since all our distance functions take integer values, for the remainder of this section, it suffices to show that the set of simple primitives E_s is a covering.

The next three results culminate in the proof of Lemma 4.10, which says that the set of primitive operations are monotonic for the mixing property.

LEMMA D.15. The set $\{x, o, m, a\}$ along with the operations + and * as defined in Lemma 3.7 forms a semi-ring.

PROOF. The additive identity 0 is the element x, and the max operator is commutative and reflexive. The multiplicative identity element is 0, and the annihilating element is x. Finally, * distributes over + from both the right and the left.

COROLLARY D.16. The set of m-by-m mixing properties form a semi-ring with the usual matrix multiplication and element-wise addition.

In other words, the abstract interpretation in Lemma 3.7 is just multiplication in the semi-ring of square matrices over $\{x, o, m, a\}$. Note that the multiplicative identity element is the usual identity matrix I_m , where the diagonal is O and all other entries are x. As a mixing property, the identity corresponds to an element-wise operation (e.g., a ReLU).

PROOF OF LEMMA 4.10. First, all (shape-preserving) operations preserve at least the diagonal, i.e., for all $e \in E_s$, we have that $\alpha_M(e) + I = \alpha_M(e)$. Let $e_{n1} \circ \cdots \circ e_{11} = t_1 \in \mathcal{T}_s$ and $e_{m2} \circ \cdots \circ e_{12} = t_2 \in \mathcal{T}_s$. Then following the usual rules of matrix multiplication and addition, for any $U \in \mathcal{V}_M$ we have

$$(t_2)^{\alpha}_{\mathcal{M}}((t_1)^{\alpha}_{\mathcal{M}}(U)) = \alpha_{\mathcal{M}}(e_{m2}) \cdots \alpha_{\mathcal{M}}(e_{12}) \times \alpha_{\mathcal{M}}(e_{n1}) \cdots \alpha_{\mathcal{M}}(e_{11}) \times U$$
(40)

$$= (I + \alpha_M(e_{m2})) \cdots (I + \alpha_M(e_{12})) \times (I + \alpha_M(e_{n1})) \cdots (I + \alpha_M(e_{11})) \times U \quad (41)$$

$$\geq (I + \alpha_M(e_{m2}) \cdots \alpha_M(e_{12})) \times (I + \alpha_M(e_{n1}) \cdots \alpha_M(e_{11})) \times U$$
(42)

At this point, we either drop the second term on the right hand side to get:

$$(t_2)^{\alpha}_M((t_1)^{\alpha}_M(U)) \ge (I + \alpha_M(e_{m2}) \cdots \alpha_M(e_{12})) \times U$$
(43)

$$\geq \alpha_M(e_{m2})\cdots\alpha_M(e_{12}) \times U \tag{44}$$

$$= (t_2)_M^{\alpha}(U) \tag{45}$$

or drop the first term on the right hand side to get:

$$(t_2)^{\alpha}_M((t_1)^{\alpha}_M(U)) \ge (I + \alpha_M(e_{n1}) \cdots \alpha_M(e_{11})) \times U$$
(46)

$$\geq \alpha_M(e_{n1}) \cdots \alpha_M(e_{11}) \times U \tag{47}$$

$$= (t_1)^{\alpha}_M(U) \tag{48}$$

Putting these together yields $(t_2^{\alpha} \circ t_1^{\alpha})(U) \ge \max(t_2^{\alpha}(U), t_1^{\alpha}(U))$ as desired. \Box

PROOF OF THEOREM 4.8. We will apply Theorem 4.7 to the depth, mixing, and shape properties. From Theorems 4.11 and 4.12, we have that the set of simple primitives E_s is a uniform monotone covering of both the depth and mixing properties, respectively. From Theorem 4.14, we have that E_s is a uniform covering of the shape property. Hence, all we need to show is that $E_s \cap M_S$, where M_S is the set of monotonic transformations for the shape property, is also a uniform covering of the depth and mixing properties.

Note that M_S consists exactly of the set of operations that preserve the shape of their input tensor. Only 3 operations cause a change in the shape of their input tensor: (1) pooling operations, (2) dense layers with a different number of output features, and (3) convolution layers with a different number of output features. For the mixing property, the remaining variants that do not change the number of output features are equivalent in the abstract semantics but still preserve their output shapes. Hence, removing (2) and (3) still leaves a uniform covering. For the pooling operations, these introduce many-to-one locality between the spatial dimensions, but this can be achieved by a convolution layer (that also preserves the shape). Hence, $E_s \cap M_S$ is also a uniform covering of the mixing property. For the depth property, removing these operations clearly still leaves a uniform covering.