Understanding PDF uncertainty on the W boson mass measurements in CT18 global analysis

Jun Gao,^{1,2,*} DianYu Liu,^{1,2,†} and Keping Xie^{3,‡}

¹NPAC, Shanghai Key Laboratory for Particle Physics and Cosmology,

School of Physics and Astronomy, Shanghai Jiao Tong University, Shanghai 200240, China ²Key Laboratory for Particle Astrophysics and Cosmology (MOE), Shanghai 200240, China

³*Pittsburgh Particle Physics, Astrophysics, and Cosmology Center,*

Department of Physics and Astronomy, University of Pittsburgh, Pittsburgh, PA 15260, USA (Dated: May 10, 2022)

We study the dependence of the transverse mass distribution of the charged lepton and the missing energies on the parton distributions (PDFs) adapted to the W boson mass measurements at the CDF and ATLAS experiments. We compare the shape variations of the distribution induced by different PDFs and find that spread of predictions from different PDF sets can be much larger than the PDF uncertainty predicted by a specific PDF set. We suggest analyzing the experimental data using up-to-date PDFs for a better understanding of the PDF uncertainties in the Wboson mass measurements. We further carry out a series of Lagrange multiplier scans to identify the constraints on the transverse mass distribution imposed by individual data sets in the CT18 global analysis. In the case of CDF measurement, the distribution is mostly sensitive to the d-quark PDFs at the intermediate x region that is largely constrained by the DIS and Drell-Yan data on the deuteron target, as well as the Tevatron lepton charge asymmetry data.

CONTENTS

I. Introduction	2
II. PDF dependence of the kinematic distribution	3
A. The CDF measurement	3
B. The ATLAS measurement	8
III. Lagrange multiplier scan	9
A. PDF induced correlations	10
B. Constraints in CT18	11
C. Discussions	14
IV. Summary	16
Acknowledgments	17
References	17
jung49@sjtu.edu.cn	

[†] dianyu.liu@sjtu.edu.cn

[‡] xiekeping@pitt.edu

I. INTRODUCTION

Recently, the CDF collaboration released their latest high-precision measurement of the W boson mass with the Tevatron 1.96 TeV proton-antiproton collision with 8.8 fb⁻¹ integrated luminosity [1]. The reported result is

$$M_W = 80,433.5 \pm 6.4_{\text{stat}} \pm 6.9_{\text{syst}} \text{ MeV},$$
 (1)

which departs from the Standard Model electroweak precision fit $M_W = 80,357 \pm 6 \text{ MeV}^1$ [3, 4] by 7 standard deviations. This new measurement triggers a lot of discussions concerning possible new physics effects (see Refs. [5–89] as examples), Standard Model Effective Theory (SMEFT) implications [90–93], as well as evaluations of various theoretical uncertainties [94–98]. Previously, there are also direct measurements at the LHC 7 TeV from the ATLAS collaboration with $M_W = 80,370 \pm 7_{\text{stat}} \pm 18_{\text{syst}}$ MeV [99], at the LHC 13 TeV from the LHCb collaboration with $M_W = 80,354 \pm 23_{\text{stat}} \pm 22_{\text{syst}}$ MeV [100], and ealier from Tevatron [101] and LEP [102]. While there are discussions concerning disagreements between the new CDF measurement and previous ones, in this study we only focus on the impact of the parton distributions (PDFs) on the extracted W boson mass. In the CDF, ATLAS, and LHCb measurements mentioned earlier, they reported PDF uncertainties of about 3.9, 8, and 9 MeV respectively, being one of the dominant theoretical uncertainties in all cases. We note the three collaborations use very different inputs for the evaluation of the PDF uncertainties. For example, the quoted PDF uncertainty from CDF is purely based on NNPDF3.1 PDFs [103] though the impact of different PDFs has been investigated. For the ATLAS measurement, the quoted PDF uncertainty includes those estimated from CT10 PDFs [104] adding in quadrature with differences observed for using PDFs from several groups. In the LHCb measurement, they take the arithmetic average of the PDF uncertainties predicted by CT18 [105], NNPDF3.1 [103] and MSHT20 [106] PDFs. LHCb also reports a spread of central values of the extracted W boson mass from the three PDFs, which is as large as 11 MeV and is not counted in the final uncertainty.

The way that PDFs change the modeling on the kinematics of the decayed leptons in the W boson production can be understood as below. The fully differential cross sections of the decayed leptons can be written as

$$\frac{\mathrm{d}^2 \sigma}{\mathrm{d}p_1 \mathrm{d}p_2} = \left[\frac{\mathrm{d}\sigma(m)}{\mathrm{d}m}\right] \left[\frac{\mathrm{d}\sigma(y)}{\mathrm{d}y}\right] \left[\frac{\mathrm{d}^2 \sigma(p_T, y)}{\mathrm{d}p_T \mathrm{d}y} \left(\frac{\mathrm{d}\sigma(y)}{\mathrm{d}y}\right)^{-1}\right] \\ \times \left[(1 + \cos^2\theta) + \sum_{i=0}^7 A_i(p_T, y) P_i(\cos\theta, \phi)\right], \tag{2}$$

where $p_{1(2)}$ are the lepton and anti-lepton momentum. m, p_T , and y are the invariant mass, transverse momentum, and rapidity of the dilepton system. θ and ϕ are the polar angle and azimuth of p_1 in the rest frame of the dilepton system. A_i are angular coefficients, and P_i are spherical harmonics. The cross sections are factorized in such a way since in the experimental analyses each part on the right-handed side of Eq. (2) is modelled or corrected separately by using different MC programs [99]. The impact of PDF uncertainties on the individual components can be understood. For example, the effects of PDF variations on the angular

¹ The HEPfit group gives a consistent global fit as $M_W = 80,354.5 \pm 5.7$ MeV [2].

coefficients and the invariant mass distribution is found to be small in the W boson mass measurements. Most of the PDF uncertainties on the extracted W boson mass arise due to the impact on the rapidity distribution of the W boson. The PDF variations especially those from the gluon PDF will also affect the transverse momentum distribution at large- p_T . Complication about the p_T distribution is that the experimental analyses use a data-driven method by normalizing it to their measured transverse momentum distribution of the Zboson, in order to reduce the theoretical uncertainties. Thus concerning the component of p_T distribution, only the theoretical uncertainties on the ratio of the p_T spectrum of the Wboson and the Z boson should be included.

In this study, we carry out a comprehensive comparison of the kinematic distribution of the decayed leptons using a variety of up-to-date PDFs focusing on the CDF and the ATLAS measurement. There also exist previous studies on the PDF uncertainties in the Wboson mass measurements [107–111]. We show variations in the shape of the transverse mass distribution from different PDF groups as well as from different generations within the same group, and estimate the possible shift on the extracted W boson mass. Furthermore, using the method of Lagrange multiplier (LM) scan, we evaluate the constraints on the prescribed distribution as imposed by different experimental data sets in the CT18 global analysis of PDFs. Other theoretical uncertainties, including factorization and renormalization scales, the strong coupling constant, and the W-boson decay width are examined as well in the CDF scenario. The rest of our paper is organized as follows. In Sec. II, we present results on the kinematic distribution and on the extracted W boson mass. In Sec. III, we show results on PDF sensitivities and on the understanding of constraints within CT18 analysis using the LM method. Finally, our summary and conclusions are presented in Sec. IV.

II. PDF DEPENDENCE OF THE KINEMATIC DISTRIBUTION

In this section, we show the dependence of the transverse mass distribution of the charged lepton and the missing energies on the PDFs, as well as on the change of the W boson mass, for both the setups of the CDF measurement and the ATLAS 7 TeV measurement. We note that in both the CDF and ATLAS measurements the PDF uncertainties are fully correlated for results using three different kinematic variables, and are almost the same in size. We calculate the mean value of the transverse mass to quantify the impact of different PDFs on the shape of the kinematic distribution. We further propose a simplified prescription to identify PDF impact on the extracted W boson mass and validate it against a method of using log-likelihood χ^2 fit. We clarify that the purpose of our study is trying to understand the PDF uncertainties in the W boson mass measurements especially using the most up-to-date PDFs, rather than to reproduce exact PDF dependence in the actual experimental analyses.

A. The CDF measurement

The event selection criterion follows the CDF Run II measurement [1]

$$30 < p_T^{\ell,\nu} < 55 \text{ GeV}, \ u_T < 15 \text{ GeV}, \ 60 < M_T < 100 \text{ GeV},$$
 (3)

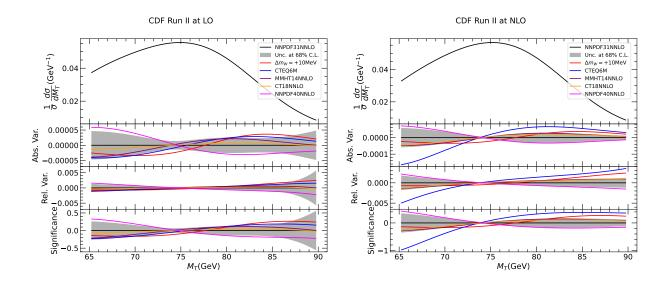


FIG. 1. Transverse mass distribution of the charged lepton and missing energies for the scenario of CDF measurement calculated at LO and NLO with various PDFs and different choices of the W boson mass (increased by 10 MeV). From top to bottom are the normalized distribution, absolute and relative changes with respect to a common reference of the prediction obtained with NNPDF3.1 NNLO PDFs and nominal W boson mass. The lowest panel shows the changes normalized to the experimental statistical uncertainties.

where $u_T = |\vec{p}_T^{\ell} + \vec{p}_T^{\nu}|$ is the transverse momentum of W boson. The transverse mass of W boson is defined $M_T = \sqrt{2(p_T^{\ell} p_T^{\nu} - \vec{p}_T^{\ell} \cdot \vec{p}_T^{\nu})}$. The charged lepton is further required to be in the central pseudo-rapidity region

$$|\eta| < 1. \tag{4}$$

The transverse mass distribution of the charged lepton and missing energies are calculated using the program MCFM-6.8 [112, 113] with above selections and at either leading order (LO) or next-to-leading order (NLO) in QCD, and with APPLgrid interface [114] for fast interpolations with arbitrary PDFs. We have not considered the QCD resummation effects on the transverse momentum of the W boson as they are supposed to be less pronounced for the M_T distribution and also because constraints of repeating the calculations for a large number of PDF sets with sufficient numerical accuracy. For the same reasons we have not included the next-to-next-to-leading order (NNLO) QCD corrections and we expect they will not change our conclusion concerning PDF dependence much. The factorization and renormalization scales are chosen to be invariant mass of charged lepton and neutrino pair, $\mu_F = \mu_R = M_{\ell\nu}$. We apply a Gaussian smearing on distributions from theoretical calculations assuming a detector resolution of 7% for M_T , which is consistent with the resolution on hadronic recoils reported in the CDF paper [1]. We check that the prescribed smearing effects can reproduce well the shape of the experimental distribution especially for close to the peak region. In principle, one can apply more sophisticated detector effects with energy-dependent resolution for individual objects. We do not expect a large difference especially since we are focusing on the mean value of the kinematic distribution that is less affected by smearing effects.

In Fig. 1 we show the predictions on the normalized M_T distribution at LO and NLO for several choices of the PDFs and with different choices of the W boson mass. From top to bottom it shows the normalized distribution, the absolute and relative variations compared to a common reference calculated with the central set of NNPDF3.1 NNLO PDFs [103]. The red curve represents the variation due to a W boson mass change of ± 10 MeV, and the gray band indicates the PDF uncertainties at 68% Confidence Level (C.L.) for NNPDF3.1. Different PDFs considered include CTEQ6M [115] NLO PDFs, and CT18 [105], MMHT14 [116] and NNPDF4.0 [117] NNLO PDFs. In the lower panel of each figure, the variations are divided by the statistical uncertainty in each bin to show the significance. We choose a bin width of 0.5 GeV and normalize the total number of events to the number of muon events in the CDF measurement for the calculation of the statistical uncertainty. There are several interesting observations. First, we found there can be a significant difference in the PDF dependence when going from LO to NLO, while the variation due to W boson mass is much more stable. That can be understood as due to the gluon contributions at NLO which boost the W boson in the transverse direction. Especially, the gluon PDF is quite different in CTEQ6M compared to the recent NNLO PDFs which leads to the large differences seen in the NLO plot. That can be traced back to the fact that the CTEQ6M analysis uses a zero-mass scheme for the heavy-quark effects in DIS rather than variable flavor number schemes. However, we stress that in the experimental analyses since they use data on Z boson p_T spectrum to model the W boson p_T spectrum, only PDF uncertainties on the ratio of the W and Z boson p_T spectrum should be considered concerning the p_T modeling, unlike the rapidity distribution of the W boson. We will focus on the predictions calculated at NLO unless specified. We find the PDF uncertainty of NNPDF3.1 tends to be similar in size comparing to the impact of varying M_W by 5 MeV, and CT18 and MMHT14 prefer a harder spectrum that is within the uncertainty of NNPDF3.1. That is in qualitative agreement with the CDF results concerning PDF uncertainty and dependence. The PDF variations of NNPDF4.0 are on the opposite side of CT18 and MMHT14, and are close to the boundaries of the uncertainty of NNPDF3.1.

We construct a principle variable to describe the impact of different PDFs on the shape of the M_T distribution. That is the mean value of M_T within a select window of [70, 90] GeV, denoted as $\langle M_T \rangle$. We choose this window in accordance with the CDF analysis, also because kinematic bins in this range show the largest significance when varying M_W . In Fig. 2, we plot various predictions on $\langle M_T \rangle$ at NLO and LO including PDF uncertainties at 68% C.L. by normalizing to a common reference of the central prediction of NNPDF3.1. Here we further include the CT10 [104], CT14 [118], CT18Z [105], MSTW2008 [119], NNPDF2.3 [120], MSHT20 [106], ABMP16 [121], HERAPDF2.0 [122], ATLASepWZVjet20 [123] and CJ15 [124] PDFs for comparisons. We also show the range of $\langle M_T \rangle$ when varying M_W by ± 5 MeV. One can see predictions from all different NNLO PDFs agree within uncertainties in general. The spread of their central values at NLO can be as large as the shift of varying M_W by 15 MeV if not taking into account those from HERA and ATLAS PDFs. The number is smaller and about 10 MeV for LO predictions. The size of PDF uncertainties is consistent among NNLO PDFs with CT18 being the largest, about twice of that from NNPDF3.1. Besides, when comparing results using up-to-date PDFs to previous ones of the same PDF group, we find the PDF uncertainties can even increase in many cases. The NLO PDFs predict larger $\langle M_T \rangle$ in general comparing to NNLO PDFs.

Fig. 2 motivates a simplified prescription of using $\langle M_T \rangle$ to quantify the shift of extracted W boon mass when using different PDFs and the associated uncertainties. Ideally one can think of the shift of M_W to compensate for the change of $\langle M_T \rangle$ induced by variation of PDFs. We summarize the estimated shift of extracted M_W with respect to NNPDF3.1 and

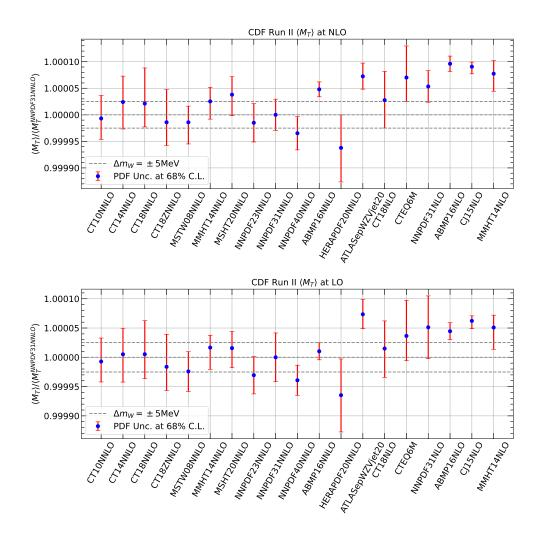


FIG. 2. Mean transverse mass of the charged lepton and missing energies for the scenario of CDF measurement calculated at NLO or LO with various PDFs, normalized to the central prediction of NNPDF3.1 NNLO PDFs. The error bars represent PDF uncertainties at 68% C.L. and the horizontal lines indicate variations induced by a W boson mass change of ± 5 MeV.

associated PDF uncertainties in Table. I, and compare to those results in the CDF analysis when available. Using the $\langle M_T \rangle$ prescription NNPDF3.1 gives a PDF uncertainty of 5.7 MeV of the extracted W boson mass at NLO, compared to a value of 3.9 MeV in the CDF analysis. The envelope of extracted M_W values from central sets of NNPDF3.1, CT18, and MMHT14 is about 5.0 MeV while the envelope is 4.2 MeV from the CDF analysis. Thus the simplified prescription is in a reasonable agreement with the dedicated simulation in the CDF analysis. However, using the $\langle M_T \rangle$ prescription we find a δM_W value of -14 MeV comparing CTEQ6M with NNPDF3.1 while the value is -3.3 MeV from the CDF analysis. The shift is reduced to -7.3 MeV when using LO calculations of $\langle M_T \rangle$. Another interesting observation is that for the most recent NNLO PDFs, namely CT18, MMHT20, and NNPDF4.0, the envelope of extracted M_W from their central sets has been enlarged to 15(11) MeV at NLO(LO), larger than those of the previous generation. That further motivates analyzing of the W boson mass data using up-to-date PDFs.

In the CDF analysis dependence of the extracted M_W on PDFs are studied by fitting

to pseudo-experiments. We perform similar studies assuming a pseudo-measurement of the M_T distribution equals our prediction of using NNPDF3.1 NNLO PDFs. We calculate the χ^2 as a function of M_W for using predictions from various PDFs, taking into account only statistical uncertainties since they are dominant over experimental systematic uncertainties. From there we can estimate the shift of extracted M_W as well as the statistical and PDF uncertainties that are included in Table. I for comparisons. We can see the χ^2 fit indicates a statistical uncertainty on the extracted M_W of 8.0 MeV that is consistent with 9.2 MeV from the CDF measurement on the muon channel alone. The χ^2 fit shows very good agreements on the projected shift of extracted M_W for different PDFs with respect to previous simplified prescription of using $\langle M_T \rangle$. The estimated PDF uncertainties are slightly smaller than previous ones because the χ^2 fit does account for higher moments of the kinematic distribution.

δM_W in MeV	sta.	NNPDF3.1	CT18	MMHT14	NNPDF4.0	MSHT20	CTEQ6M
$\langle M_T \rangle$ (LO)	-	$0^{+8.3}_{-8.3}$	$-1.0^{+8.3}_{-11.4}$	$-3.3^{+7.4}_{-4.2}$	$+7.8^{+5.1}_{-5.1}$	$-3.1^{+6.7}_{-5.7}$	$-7.3^{+8.4}_{-12.0}$
χ^2 fit (LO)	8.0	$0^{+7.6}_{-7.6}$	$-1.0^{+5.4}_{-8.6}$	$-3.3^{+6.1}_{-3.0}$	$+8.0^{+3.7}_{-3.7}$	$-3.0^{+5.0}_{-4.0}$	$-7.3^{+5.6}_{-9.3}$
$\langle M_T \rangle$ (NLO)	-	$0^{+5.9}_{-5.9}$	$-4.2^{+8.8}_{-13.3}$	$-5.0^{+6.7}_{-5.3}$	$+6.9^{+6.2}_{-6.2}$	$-7.6^{+7.9}_{-6.7}$	$-14.0^{+9.0}_{-11.9}$
χ^2 fit (NLO)	8.0	$0^{+4.2}_{-4.2}$	$-4.3^{+5.4}_{-10.1}$	$-5.1^{+4.8}_{-3.4}$	$+7.1^{+4.5}_{-4.5}$	$-7.8^{+5.7}_{-4.5}$	$-14.6^{+5.8}_{-5.4}$
CDF	9.2	$0^{+3.9}_{-3.9}$	_	_	_	_	-3.3

TABLE I. Estimated shifts and PDF uncertainties at 68% C.L. on the extracted W boson mass for the CDF scenario for various PDF sets with respect to a common reference of using NNPDF3.1 NNLO central PDF. We show results using the simplified prescription, compared to those from a χ^2 fit as well as results reported in the CDF analysis. In the case of the χ^2 fit, we also show the expected experimental statistical error of the extracted W boson mass compared to the actual one in the CDF analysis.

Besides the PDF dependence, we have also explored other theoretical uncertainties, including the factorization and renormalization scales, the strong coupling constant and the W-boson decay width, based on a χ^2 fit of the transverse mass distribution at NLO with CT18 NNLO PDFs, with results summarised in Tab. II. We discuss them in sequence as follows.

• The scale uncertainty is estimated with the envelope of 7-point variation,

$$(\mu_F, \mu_R) = \{ (1/2, 1/2), (1/2, 1), (1, 1/2), (1, 1), (1, 2), (2, 1), (2, 2) \} M_{\ell\nu}.$$
(5)

It is found that maximal shifts on M_W are -3.0 and +3.1 MeV, respectively. However, we expect the impact of scale variations to be largely reduced once higher order corrections are included.

• The strong coupling constant can impact M_W extraction in two ways. First, starting from NLO, high-order corrections to W boson production directly involve in the QCD interaction. Second, different choices of strong coupling in the QCD global analysis will lead to different

Variation	$\mu_{F,R}$ (7-point)	$\alpha_s = 0.118 \pm 0.002$	$\Gamma_W = 2,085 \pm 42 \text{ MeV}$
χ^2 fit (NLO)	$0^{+3.1}_{-3.0}$	$0^{+1.2}_{-1.3}$	$0^{+7.1}_{-6.8}$

TABLE II. Dependence of M_W extraction on the factorization and renormalization scales, the strong coupling and the W-boson decay width for the CDF scenario.

• Currently, the most precise measurements of W-boson decay width Γ_W come from LEP [102] and Tevatron [125], which gave a combined result of $\Gamma_W = 2,085 \pm 42$ MeV [4]. In experimental analysis, CDF collaboration adopted the electroweak global fitting value 2,089.5 \pm 0.6 MeV [4], and found that uncertainty induced by the input width is negligible. However, if allowing the W-boson width to vary by 42 MeV, the error from direct measurements, we found the normalized M_T distribution can deviate significantly (up to 2% around $M_T \sim 90$ GeV). As a result, the extracted M_W value can shift by -6.8 (+7.1) MeV, comparable to the full uncertainty in the CDF measurement. That suggests a simultaneous fit of the W-boson mass and width is possible and may result in comparable precision on the width measurement.

B. The ATLAS measurement

We repeat a similar exercise for the ATLAS 7 TeV measurement. The event selection criterion follows [99]

$$p_T^{\ell,\nu} > 30 \text{ GeV}, \ u_T < 30 \text{ GeV}, \ M_T > 60 \text{ GeV}.$$
 (6)

The pseudo-rapidity of the charged lepton is required to satisfy

$$|\eta| < 2.4. \tag{7}$$

We use the same theoretical setups as in the calculations for the CDF scenario except that we need to calculate separately for the W^+ and W^- production. We assume a detector resolution of 10% on M_T in order to reproduce well the shape of the measured distribution.

In Fig. 3, we show the predictions on the normalized M_T distribution at NLO for several choices of the PDFs and with different choices of the W boson mass, for both the W^+ and W^- production. We find the PDF variations are about twice of those shown in Fig. 1 for the CDF scenario while the dependence on the W boson mass is similar in size. The PDFs clearly alter the W^+ and W^- production in different ways as evident that the NNPDF4.0 central predictions lie on opposite sides of CT10 for W^+ and W^- . The PDF uncertainties of CT10 are larger for W^- production than W^+ production possibly due to the relatively larger contributions from the strange quark in the former case. The significance in the lowest panel is calculated assuming a total number of events equals to that from the ATLAS measurement of the muon channel and with a bin width of 0.5 GeV.

Similar to the CDF case, we now plot in Fig. 4 the mean transverse mass within a window of [65, 100] GeV for the W^+ and W^- production respectively, for various choices of PDFs. All predictions are normalized to the central prediction from CT10 NNLO PDFs including those with a W boson mass change of ± 5 MeV. We find a wider spread of predictions from different PDFs and larger PDF uncertainties comparing to Fig. 2, consistent with observations in the normalized distributions. We can again use the simplified prescription to estimate the expected shift on the extracted W boson mass and the associated PDF uncertainties, which are summarized in Table. III. For example, we estimate a PDF uncertainty of about 13 and 14 MeV with CT10 NNLO PDFs for W^+ and W^- respectively, while the ATLAS report 15

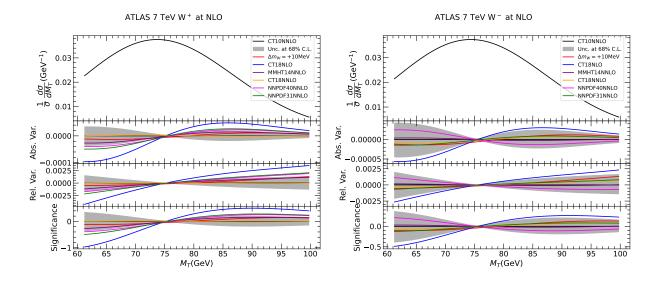


FIG. 3. Transverse mass distribution of the charged lepton and missing energies for the scenario of the ATLAS measurement for W^+ and W^- with various PDFs and different choices of the W boson mass (increased by 10 MeV) calculated at NLO. From top to bottom are the normalized distribution, absolute and relative changes with respect to a common reference of the prediction obtained with CT10 NNLO PDFs and nominal W boson mass. The lowest panel shows the changes normalized to the experimental statistical uncertainties.

and 14 MeV. We also note that both the central sets of NNPDF4.0 and MSHT20 prefer a downward shift of M_W of almost 20 MeV for the W^+ production compared to CT10. The shifts are generally smaller for the W^- production. We take an unweighted average of the W^+ and W^- results on $\langle M_T \rangle$ and show the shift of the extracted W boson mass in Table. III denoted as W^{\pm} . The combinations show less spread on the expected shift of M_W , and the PDF uncertainties are in general reduced. The PDF uncertainty on the W boson mass for W^{\pm} goes down slightly to 11 MeV for CT10 NNLO PDFs. We notice in the ATLAS analysis the combined W^{\pm} results show a PDF uncertainty of about 7 MeV, largely reduced compared to those of W^+ and W^- alone as been explained due to the anti-correlations of PDF dependence in the two. We do observe a similar pattern for CT10 if using LO calculations instead of NLO, namely excluding PDF uncertainties due to the modeling of the W boson p_T . The corresponding results are also summarized in Table. III.

III. LAGRANGE MULTIPLIER SCAN

In this section, we are dedicated to studying PDF uncertainties of the W boson mass measurements in the context of the CT18 global analysis. We focus on the observable of the mean transverse mass that is strongly anti-correlated with the extracted W boson mass as been shown. We first show correlations between $\langle M_T \rangle$ and PDFs of different flavors and at different x values, and of $\langle M_T \rangle$ in different measurements. That is followed by a series of Lagrange multiplier scans on understanding constraints as imposed by individual data sets in the CT18 global analysis.

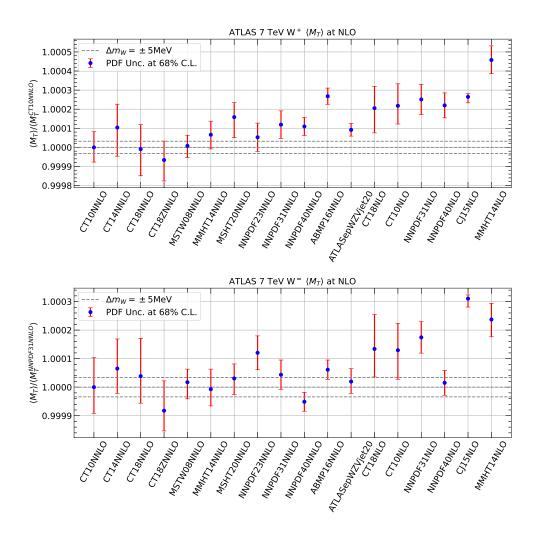


FIG. 4. Mean transverse mass of the charged lepton and missing energies for the scenario of ATLAS measurement calculated at NLO with various PDFs, normalized to the central prediction of CT10 NNLO PDFs, for W^+ and W^- production respectively. The error bars represent PDF uncertainties at 68% C.L. and the horizontal lines indicate variations induced by a W boson mass change of ± 5 MeV.

A. PDF induced correlations

We study the PDF induced correlations of the observables proposed in the last section, namely the mean transverse mass of the charged lepton and missing energies in the CDF and the ATLAS measurements. The correlations are calculated using CT18 NNLO PDFs and with the transverse mass distributions at NLO by default. In Fig. 5 we plot the correlations between $\langle M_T \rangle$ and the PDF of various flavors at different x values and with Q = 100 GeV. For the scenario of the CDF measurement, $\langle M_T \rangle$ is anti-correlated with d-quark at $x \sim 0.01$ since that corresponds to a W boson produced in large rapidity regions where the decayed lepton has a smaller average p_T , as will be explained later in Sec. III C. For the same reason $\langle M_T \rangle$ in the case of the W^+ production at ATLAS 7 TeV is anti-correlated with the \bar{d} quark but now at $x \sim 0.002$. In the W^- production at ATLAS 7 TeV, various sea quarks show moderate anti-correlations including the strange quark. For the average $\langle M_T \rangle$ of W^+ and

δM_W in MeV	CT10	CT18	MMHT14	NNPDF4.0	CT14	MSHT20
$W^+ \langle M_T \rangle$ (NLO)	$0^{+12.1}_{-12.9}$	$+1.4^{+21.8}_{-20.0}$		$-17.1^{+7.4}_{-7.4}$	$-16.2^{+23.5}_{-19.1}$	$-24.8^{+16.8}_{-11.9}$
$W^- \langle M_T \rangle$ (NLO)	$0^{+13.5}_{-15.2}$		$+1.1^{+8.6}_{-10.3}$	$+7.5^{+4.9}_{-4.9}$	$-9.6^{+12.8}_{-15.3}$	$-4.5^{+8.3}_{-7.5}$
$W^{\pm} \langle M_T \rangle$ (NLO)	$0^{+9.8}_{-11.4}$	$-2.3^{+14.4}_{-16.8}$	$-4.5^{+8.2}_{-8.5}$	$-4.4^{+4.6}_{-4.6}$	$-12.8^{+16.6}_{-15.1}$	$-14.3^{+10.9}_{-8.0}$
$W^+ \langle M_T \rangle$ (LO)	$0^{+10.8}_{-11.4}$	$-6.5^{+14.1}_{-10.0}$	$-5.7^{+8.1}_{-7.1}$	$-14.1^{+5.8}_{-5.8}$	$-4.1^{+15.0}_{-12.9}$	$-14.4^{+10.2}_{-7.3}$
$W^- \langle M_T \rangle$ (LO)	$0^{+8.9}_{-11.4}$	$-7.2^{+10.1}_{-12.5}$	$+3.1^{+8.3}_{-9.9}$	$+3.5^{+4.5}_{-4.5}$	$-7.0^{+6.2}_{-8.9}$	$+2.1^{+6.3}_{-4.9}$
$W^{\pm} \langle M_T \rangle$ (LO)	$0^{+5.2}_{-7.0}$	$-0.6^{+7.6}_{-7.4}$	$-1.2^{+5.3}_{-5.9}$	$-5.0^{+3.0}_{-3.0}$	$-5.6^{+8.0}_{-8.4}$	$-5.9^{+5.9}_{-4.2}$
W^+ ATLAS	$0^{+14.9}_{-14.9}$	_	_	_	_	_
W^- ATLAS	$0^{+14.2}_{-14.2}$	_	_	—	_	_
W^{\pm} ATLAS	$0^{+7.4}_{-7.4}$	_	_	—	_	_

TABLE III. Estimated shifts and PDF uncertainties at 68% C.L. of the extracted W boson mass for the ATLAS scenario for various PDF sets with respect to a common reference of using CT10 NNLO central PDF. We show results using the simplified prescription and calculations at NLO and LO, and compare to the numbers in the ATLAS analysis.

 W^- production at ATLAS, the correlations show an average pattern between the two.

We plot the 68% C.L. relative error ellipse for each pair of the observables in Fig. 6 at both NLO and LO. One can see the PDF uncertainty of $\langle M_T \rangle$ at ATLAS is about twice of that at CDF, which is consistent with results shown in an earlier section, and also the two are largely uncorrelated. That means the PDF uncertainty on the extracted M_W can be further reduced when combining the CDF and the ATLAS measurements. On another hand, the PDF uncertainties of $\langle M_T \rangle$ for W^+ and W^- production at the ATLAS are only partially correlated at the NLO or anti-correlated at the LO. Combining $\langle M_T \rangle$ of W^+ and W^- will reduce the PDF uncertainty especially at the LO as it is evident from Table. III.

B. Constraints in CT18

LM scan is a robust method to estimate PDF uncertainties, which was originally developed in Refs. [126, 127]. In this method, PDF uncertainties of an observable can be determined from the profiled χ^2 as a function of the observable, without relying on any assumptions about the specific behavior of the χ^2 around the global minimum. However, the LM method requires a detailed scan of the PDF parameter space for every observable studied, which is usually time-consuming. To overcome this drawback, we take advantage of Neural Networks (NNs) and machine learning techniques to model profile of the χ^2 and $\langle M_T \rangle$ for multi-dimensional parameter space, which works beyond the quadratic approximations and meanwhile ensures efficient scans of the full parameter space. The setup of the NNs and further details can be found in Ref. [128].

In Fig. 7 we show the results of LM scans on $\langle M_T \rangle$ based on the aforementioned NNs. The black and the red solid line indicate $\Delta \chi^2$ and $\Delta \chi^2 + P$ respectively, where P, called Tier-2 penalty [118, 129], is introduced to ensure the tolerance will be reached as soon as any data set shows disagreement at 90% C.L. The PDF uncertainty of $\langle M_T \rangle$ at 90% C.L. can be determined by requiring $\Delta \chi^2 + P = 100$ following the CT18 analysis. The dot and the dash lines represent the contributions to $\Delta \chi^2$ from individual data sets. The blue and the green vertical dot-dash lines indicate the uncertainties at 90% C.L. determined with the LM method and with the Hessian method from the published CT18 NNLO PDFs, respectively.

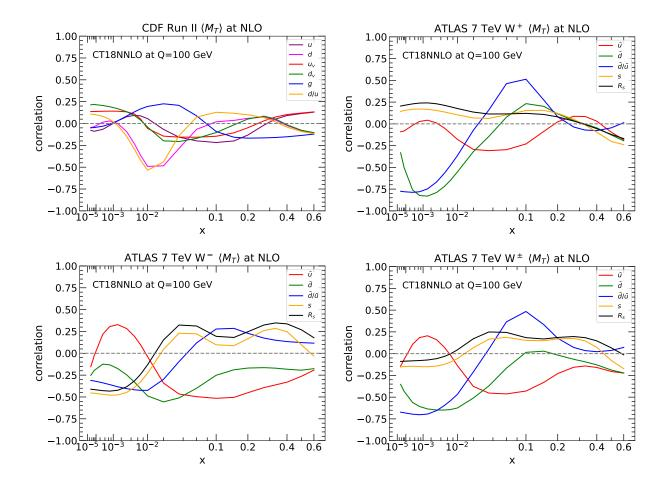


FIG. 5. Correlations between $\langle M_T \rangle$ calculated at NLO and PDFs of different flavors as a function of x for the scenario of the CDF measurement and the ATLAS measurements of W^+ , W^- and combined, using CT18 NNLO PDFs.

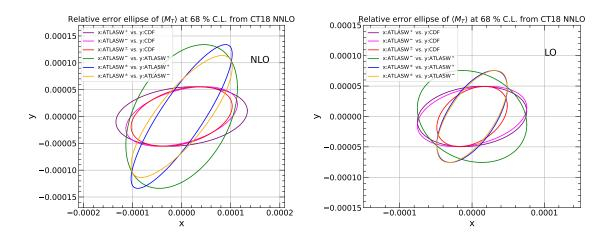


FIG. 6. Relative error ellipse at 68% C.L. for each pair of $\langle M_T \rangle$ for the scenario of the CDF measurement and the ATLAS measurements of W^+ , W^- and combined, calculated at NLO and LO using CT18 NNLO PDFs.

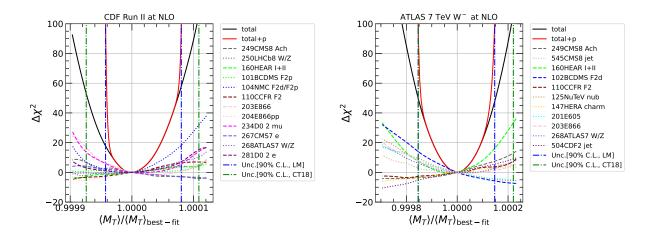


FIG. 7. LM scans on $\langle M_T \rangle$. The black and the red solid line represent $\Delta \chi^2$ and $\Delta \chi^2 + P$ respectively. The dot and the dash lines indicate the contributions to $\Delta \chi^2$ from individual data sets. The blue and the green vertical dot-dash lines represent the uncertainties at 90% C.L. determined with the LM method and with the Hessian method from the published CT18 NNLO PDFs, respectively.

It can be seen that the profile of the total $\Delta \chi^2$ and individual $\Delta \chi^2$ show almost a quadratic dependence on the variable at the neighborhood of the global minimum. For the case of the CDF measurement, in the left panel, the NMC deuteron to proton ratio data together with the D0 Run II charge asymmetry data and the E866 Drell-Yan deuteron to proton ratio data give the dominant constraints. The penalty term contributes largely to the total constraints and cuts off the uncertainty range well before the global $\Delta \chi^2$ reaches the tolerance. The LM method gives a smaller PDF uncertainty than the estimation based on the Hessian method. For the case of the W^- production at ATLAS 7 TeV, in the right panel, we find that the BCDMS deuteron data together with the HERA inclusive DIS data and the CMS 8 TeV charge asymmetry data give the dominant constraints. In addition, the BCDMS deuteron data prefer a larger $\langle M_T \rangle$, which results in a large penalty term. The LM method again predicts a slightly smaller uncertainty than the Hessian method.

The contribution from an individual experimental data set can also be evaluated by LM scans with data subtracted. We remove one data set at a time and repeat the LM scans on $\langle M_T \rangle$ with the rest of the data sets. The difference between the fit with and without the data set can be an assessment of its contribution. In Fig. 8, we show the results of LM scans on the $\langle M_T \rangle$ with data subtracted. The results are normalized to the central value determined with full data sets. For the case of the CDF measurement, in the upper panel, we find that after the removal of most of the data set, the $\langle M_T \rangle$ value and its uncertainty are only changed slightly, as represented by those error bars compared to the uncertainty from LM scans with full data sets represented by the gray band. The E866 Drell-Yan ratio data (Exp. ID = 203) together with the D0 Run II charge asymmetry data (Exp. ID = 234) and the NMC deuteron data (Exp. ID = 104) give strong constraints, which is consistent with the left panel of Fig. 7. In addition, we find that the E866 Drell-Yan ratio data prefer a larger $\langle M_T \rangle$. For the case of the W^{\pm} production at ATLAS 7 TeV, in the lower panel, the constraints from the HERA inclusive DIS data (Exp. ID = 160), the E866 Drell-Yan ratio data (Exp. ID = 203) and the CMS 8 TeV charge asymmetry data (Exp. ID = 249) predominate as expected. After the inclusion of the HERA inclusive DIS data or the E866

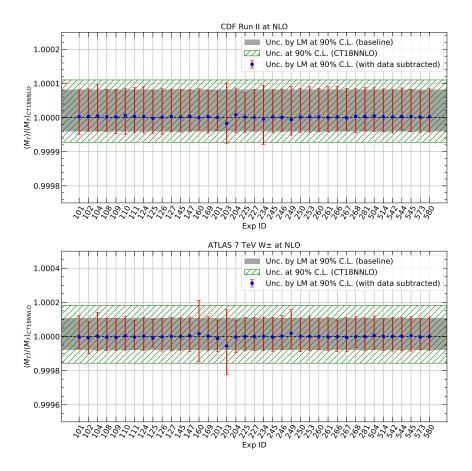


FIG. 8. The results of LM scans on $\langle M_T \rangle$ with data subtracted. The results are normalized to the central value determined with full data sets. The horizontal axis represents the experimental data set removed from the LM scans. The blue mark and the red error bar respectively indicate the central value and uncertainties at 90% C.L. determined with the LM method with the rest of the data sets. The green hatched area and the gray band represent the uncertainties at 90% C.L. determined with the Hessian method and the LM method with full data sets respectively.

Drell-Yan ratio data, the uncertainties of $\langle M_T \rangle$ are reduced by almost 50%. In addition, the E866 Drell-Yan ratio data prefer a larger $\langle M_T \rangle$ contrasted with the HERA inclusive DIS data and CMS 8 TeV charge asymmetry data which prefers a smaller value.

C. Discussions

In the following, we perform a simple analysis to further understand the dependences of the leptonic distributions on the PDFs focusing on p_T of the charged lepton for the CDF scenario. Note at the LO p_T equals half of the transverse mass discussed earlier. We defined θ^* as the polar angle between the decayed positron and the anti-proton directions, and y^* as the rapidity of the positron with respect to the proton direction, both in the rest frame of the W^+ boson. The following relations on kinematics hold at the LO,

$$\cos\theta^* = -\tanh y^*, \ p_T = \frac{m_W}{2} \frac{1}{\cosh y^*}.$$
(8)

For the dominant partonic channel of $u\bar{d}$ annihilation, the LO partonic differential cross section with respect to $\cos\theta^*$ is proportional to $(1 + \cos\theta^*)^2$ due to the V - A structure of the weak-charged current. That can be translated into

$$\frac{d\hat{\sigma}}{dy^*} \sim (1 - \tanh y^*)^2 / \cosh^2 y^*,\tag{9}$$

and a p_T weighted distribution

$$p_T \frac{d\hat{\sigma}}{dy^*} \sim \frac{m_W}{2} (1 - \tanh y^*)^2 / \cosh^3 y^*.$$
 (10)

From the above equations, one can calculate the mean transverse momentum of the positron equals $\frac{15\pi}{128} m_W \sim 0.368 m_W$. However, in the CDF analysis, due to the selection cut on the transverse momentum of the charged lepton, that imposes a cut of $|y^*| \leq 0.8$. Furthermore, if the W boson is boosted with a rapidity of y_b , the rapidity selection of the charged lepton also requires $|y^* + y_b| < 1$. Thus the actual mean transverse momentum and acceptance of the charged lepton depend on y_b in a non-trivial way as plotted in Fig. 9. We also show the distribution in y^* in Fig. 9 which peaks at a negative value since the positron is aligned with the \bar{d} quark. The inequalities indicate the y^* region that contributes to the cross sections after selections for a fixed y_b . The mean transverse momentum peaks at a y_b value of about -0.8 since that excludes the peak region in y^* which has a relatively smaller p_T . The mean transverse momentum drops at large $|y_b|$ values because there only high $|y^*|$ regions are left which have rather low p_T . The acceptance is largest in the central region of y_b .

On another hand, the transverse momentum distribution is a superposition of contributions from all possible rapidity of the W boson. The distribution of the later is determined exactly by PDFs as

$$\frac{d\sigma}{dy_b} \sim f_{u/p}(x_1,\mu) f_{\bar{d}/\bar{p}}(x_2,\mu),\tag{11}$$

at the LO for the $u\bar{d}$ partonic channel, with $x_{1,2} = m_W/\sqrt{s} e^{\pm y_b}$. The normalized rapidity distribution of the W boson based on the above equation is shown in Fig. 10 for a variety of PDFs, with lepton acceptance shown in Fig. 9 applied. By combining Figs. 9 and 10 we are now able to understand several features shown in Sec. II A. For instance, by comparing the y_b distributions from CT18, MSHT20, NNPDF3.1, and NNPDF4.0 NNLO PDFs, we can see the ratios of NNPDF4.0 to others show a clear positive slope across y_b . That leads to a reduction of the mean transverse momentum of the positron since it is in an average smaller for $y_b > 0$, and also a reduction of the mean transverse mass of the leptons. The behavior of NNPDF4.0 can be traced back as due to a suppression of the *d*-quark PDF at large-*x* region compared to its previous generation, which suppresses the rapidity distribution in the anti-boost region. Similarly, it can be explained that the NLO PDFs give a larger mean transverse mass than NNLO PDFs in general, as can be seen, the ratios of NLO to NNLO PDFs show a negative slope from the middle panel of Fig. 10. However, this situation can change for different PDF groups as CT18 and MMHT14 show more stable predictions when

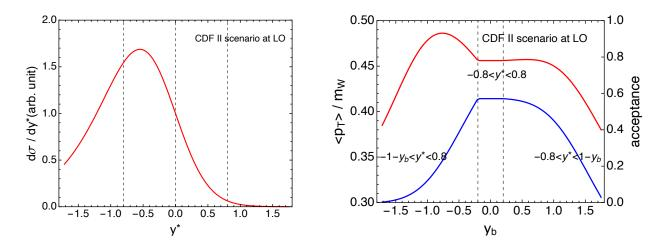


FIG. 9. Left: rapidity distribution of the positron in the rest frame of the W^+ boson for the scenario of the CDF measurement calculated at LO for the $u\bar{d}$ partonic channel; right: mean transverse momentum (red color with a scale on the left) and acceptance (blue color with a scale on the right) of the positron after selections as a function of the rapidity of the W boson. The inequalities indicate the y^* region that contribute to the cross sections after selections for a fixed y_b .

using NLO PDFs compared to NNLO.

IV. SUMMARY

In summary, we study the dependence of the transverse mass distribution of the charged lepton and the missing energies on PDFs focusing on the W boson mass measurements by the CDF and ATLAS collaborations. We compare the shape of the distribution for predictions using various up-to-date PDFs. In particular, we compare the mean transverse mass adapted to each of the measurement. We find that spread of predictions from different PDF sets can be much larger than the PDF uncertainty predicted by a specific PDF set. The mean transverse mass is strongly anti-correlated with the extracted W boson mass as validated by the χ^2 fit and by comparing to experimental numbers of mass shift on PDF dependence. Thus we suggest analyzing the experimental data using up-to-date PDFs could be highly desirable, especially considering tensions between different W boson mass measurements. We also examine theoretical uncertainties induced by factorization and renormalization scales, the strong coupling constant, and the W-boson decay width in the CDF context and find the width effect can be comparable to the experimental full uncertainty. We further carry out a series of Lagrange multiplier scans to identify the constraints on the transverse mass distribution imposed by individual data sets in the CT18 global analysis of PDFs. In the case of the CDF measurement, the distribution is mostly sensitive to the d-quark PDFs at intermediate x region that are largely constrained by the DIS and Drell-Yan data on deuteron target, as well as the Tevatron lepton charge asymmetry data. For the ATLAS measurement, the strongest constraints arise from the HERA inclusive DIS data, the E866 Drell-Yan ratio data, and the CMS lepton charge asymmetry data.

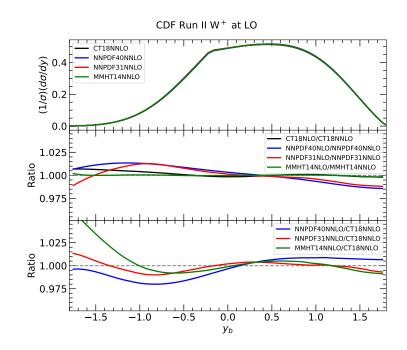


FIG. 10. Rapidity distribution of the W^+ boson at Tevatron Run II calculated at the LO and with lepton acceptance applied, for $u\bar{d}$ annihilation channel using a variety of NLO and NNLO PDFs.

ACKNOWLEDGMENTS

We would like to thank Pavel Nadolsky, C.-P. Yuan, as well as other CTEQ-TEA collaborators for helpful discussions and comments. JG would like to thank Hong-Jian He for useful discussions. KX would give thanks to PITT PACC colleagues for many stimulating discussions, in particular to Tao Han for bringing up the W decay width effect. The work of JG and DL is supported by the National Natural Science Foundation of China under Grants No. 11875189 and No. 11835005. The work of KX is supported by the U.S. Department of Energy under grant No. DE-SC0007914, U.S. National Science Foundation under Grant No. PHY-2112829, and in part by the PITT PACC.

- [1] **CDF** Collaboration, T. Aaltonen *et al.*, "High-precision measurement of the W boson mass with the CDF II detector," *Science* **376** no. 6589, (2022) 170–176.
- J. de Blas, M. Ciuchini, E. Franco, A. Goncalves, S. Mishima, M. Pierini, L. Reina, and L. Silvestrini, "Global analysis of electroweak data in the Standard Model," arXiv:2112.07274 [hep-ph].
- [3] J. Haller, A. Hoecker, R. Kogler, K. Mönig, T. Peiffer, and J. Stelzer, "Update of the global electroweak fit and constraints on two-Higgs-doublet models," *Eur. Phys. J. C* 78 no. 8, (2018) 675, arXiv:1803.01853 [hep-ph].
- [4] Particle Data Group Collaboration, P. A. Zyla *et al.*, "Review of Particle Physics," *PTEP* 2020 no. 8, (2020) 083C01.

- [5] C.-T. Lu, L. Wu, Y. Wu, and B. Zhu, "Electroweak Precision Fit and New Physics in light of W Boson Mass," arXiv:2204.03796 [hep-ph].
- [6] C.-R. Zhu, M.-Y. Cui, Z.-Q. Xia, Z.-H. Yu, X. Huang, Q. Yuan, and Y. Z. Fan, "GeV antiproton/gamma-ray excesses and the W-boson mass anomaly: three faces of ~ 60 - 70 GeV dark matter particle?," arXiv:2204.03767 [astro-ph.HE].
- Y.-Z. Fan, T.-P. Tang, Y.-L. S. Tsai, and L. Wu, "Inert Higgs Dark Matter for New CDF W-boson Mass and Detection Prospects," arXiv:2204.03693 [hep-ph].
- [8] A. Strumia, "Interpreting electroweak precision data including the W-mass CDF anomaly," arXiv:2204.04191 [hep-ph].
- [9] J. M. Yang and Y. Zhang, "Low energy SUSY confronted with new measurements of W-boson mass and muon g-2," arXiv:2204.04202 [hep-ph].
- [10] T.-P. Tang, M. Abdughani, L. Feng, Y.-L. S. Tsai, and Y.-Z. Fan, "NMSSM neutralino dark matter for W-boson mass and muon g - 2 and the promising prospect of direct detection," arXiv:2204.04356 [hep-ph].
- [11] X. K. Du, Z. Li, F. Wang, and Y. K. Zhang, "Explaining The Muon g 2 Anomaly and New CDF II W-Boson Mass in the Framework of (Extra)Ordinary Gauge Mediation," arXiv:2204.04286 [hep-ph].
- [12] C. Campagnari and M. Mulders, "An upset to the standard model," Science 376 no. 6589, (2022) abm0101.
- [13] G. Cacciapaglia and F. Sannino, "The W boson mass weighs in on the non-standard Higgs," arXiv:2204.04514 [hep-ph].
- [14] M. Blennow, P. Coloma, E. Fernández-Martínez, and M. González-López, "Right-handed neutrinos and the CDF II anomaly," arXiv:2204.04559 [hep-ph].
- [15] K. Sakurai, F. Takahashi, and W. Yin, "Singlet extensions and W boson mass in the light of the CDF II result," arXiv:2204.04770 [hep-ph].
- [16] B.-Y. Zhu, S. Li, J.-G. Cheng, R.-L. Li, and Y.-F. Liang, "Using gamma-ray observation of dwarf spheroidal galaxy to test a dark matter model that can interpret the W-boson mass anomaly," arXiv:2204.04688 [astro-ph.HE].
- [17] F. Arias-Aragón, E. Fernández-Martínez, M. González-López, and L. Merlo, "Dynamical Minimal Flavour Violating Inverse Seesaw," arXiv:2204.04672 [hep-ph].
- [18] X. Liu, S.-Y. Guo, B. Zhu, and Y. Li, "Unifying gravitational waves with W boson, FIMP dark matter, and Majorana Seesaw mechanism," arXiv:2204.04834 [hep-ph].
- [19] A. Paul and M. Valli, "Violation of custodial symmetry from W-boson mass measurements," arXiv:2204.05267 [hep-ph].
- [20] K. S. Babu, S. Jana, and V. P. K., "Correlating W-Boson Mass Shift with Muon g 2 in the 2HDM," arXiv:2204.05303 [hep-ph].
- [21] J. Gu, Z. Liu, T. Ma, and J. Shu, "Speculations on the W-Mass Measurement at CDF," arXiv:2204.05296 [hep-ph].
- [22] L. Di Luzio, R. Gröber, and P. Paradisi, "Higgs physics confronts the M_W anomaly," arXiv:2204.05284 [hep-ph].
- [23] J. J. Heckman, "Extra W-Boson Mass from a D3-Brane," arXiv:2204.05302 [hep-ph].
- [24] H. M. Lee and K. Yamashita, "A Model of Vector-like Leptons for the Muon g-2 and the W Boson Mass," arXiv:2204.05024 [hep-ph].
- [25] Y. Cheng, X.-G. He, Z.-L. Huang, and M.-W. Li, "Type-II Seesaw Triplet Scalar and Its VEV Effects on Neutrino Trident Scattering and W mass," arXiv:2204.05031 [hep-ph].

- [26] H. Bahl, J. Braathen, and G. Weiglein, "New physics effects on the W-boson mass from a doublet extension of the SM Higgs sector," arXiv:2204.05269 [hep-ph].
- [27] H. Song, W. Su, and M. Zhang, "Electroweak Phase Transition in 2HDM under Higgs, Z-pole, and W precision measurements," arXiv:2204.05085 [hep-ph].
- [28] P. Asadi, C. Cesarotti, K. Fraser, S. Homiller, and A. Parikh, "Oblique Lessons from the W Mass Measurement at CDF II," arXiv:2204.05283 [hep-ph].
- [29] P. Athron, M. Bach, D. H. J. Jacob, W. Kotlarski, D. Stöckinger, and A. Voigt, "Precise calculation of the W boson pole mass beyond the Standard Model with FlexibleSUSY," arXiv:2204.05285 [hep-ph].
- [30] Y. Heo, D.-W. Jung, and J. S. Lee, "Impact of the CDF W-mass anomaly on two Higgs doublet model," arXiv:2204.05728 [hep-ph].
- [31] A. Crivellin, M. Kirk, T. Kitahara, and F. Mescia, "Correlating $t \to cZ$ to the W Mass and B Physics with Vector-Like Quarks," arXiv:2204.05962 [hep-ph].
- [32] M. Endo and S. Mishima, "New physics interpretation of W-boson mass anomaly," arXiv:2204.05965 [hep-ph].
- [33] X. K. Du, Z. Li, F. Wang, and Y. K. Zhang, "Explaining The New CDF II W-Boson Mass Data In The Georgi-Machacek Extension Models," arXiv:2204.05760 [hep-ph].
- [34] K. Cheung, W.-Y. Keung, and P.-Y. Tseng, "Iso-doublet Vector Leptoquark solution to the Muon g - 2, R_{K,K*}, R_{D,D*}, and W-mass Anomalies," arXiv:2204.05942 [hep-ph].
- [35] L. Di Luzio, M. Nardecchia, and C. Toni, "Light vectors coupled to anomalous currents with harmless Wess-Zumino terms," arXiv:2204.05945 [hep-ph].
- [36] T. Biekötter, S. Heinemeyer, and G. Weiglein, "Excesses in the low-mass Higgs-boson search and the W-boson mass measurement," arXiv:2204.05975 [hep-ph].
- [37] N. V. Krasnikov, "Nonlocal generalization of the SM as an explanation of recent CDF result," arXiv:2204.06327 [hep-ph].
- [38] M.-D. Zheng, F.-Z. Chen, and H.-H. Zhang, "The Wℓν-vertex corrections to W-boson mass in the R-parity violating MSSM," arXiv:2204.06541 [hep-ph].
- [39] Y. H. Ahn, S. K. Kang, and R. Ramos, "Implications of New CDF-II W Boson Mass on Two Higgs Doublet Model," arXiv:2204.06485 [hep-ph].
- [40] K.-S. Sun, W.-H. Zhang, J.-B. Chen, and H.-B. Zhang, "The lepton flavor violating decays of vector mesons in the MRSSM," arXiv:2204.06234 [hep-ph].
- [41] J. Kawamura, S. Okawa, and Y. Omura, "W boson mass and muon g-2 in a lepton portal dark matter model," arXiv:2204.07022 [hep-ph].
- [42] Z. Péli and Z. Trócsányi, "Vacuum stability and scalar masses in the superweak extension of the standard model," arXiv:2204.07100 [hep-ph].
- [43] A. Ghoshal, N. Okada, S. Okada, D. Raut, Q. Shafi, and A. Thapa, "Type III seesaw with R-parity violation in light of m_W (CDF)," arXiv:2204.07138 [hep-ph].
- [44] P. Fileviez Perez, H. H. Patel, and A. D. Plascencia, "On the W-mass and New Higgs Bosons," arXiv:2204.07144 [hep-ph].
- [45] K. I. Nagao, T. Nomura, and H. Okada, "A model explaining the new CDF II W boson mass linking to muon g 2 and dark matter," arXiv:2204.07411 [hep-ph].
- [46] S. Kanemura and K. Yagyu, "Implication of the W boson mass anomaly at CDF II in the Higgs triplet model with a mass difference," arXiv:2204.07511 [hep-ph].
- [47] P. Mondal, "Enhancement of the W boson mass in the Georgi-Machacek model," arXiv:2204.07844 [hep-ph].
- [48] R. A. Wilson, "A toy model for the W/Z mass ratio," arXiv:2204.07970 [hep-ph].

- [49] K.-Y. Zhang and W.-Z. Feng, "Explaining W boson mass anomaly and dark matter with a U(1) dark sector," arXiv:2204.08067 [hep-ph].
- [50] V. Cirigliano, W. Dekens, J. de Vries, E. Mereghetti, and T. Tong, "Beta-decay implications for the W-boson mass anomaly," arXiv:2204.08440 [hep-ph].
- [51] D. Borah, S. Mahapatra, D. Nanda, and N. Sahu, "Type II Dirac Seesaw with Observable ΔN_{eff} in the light of W-mass Anomaly," arXiv:2204.08266 [hep-ph].
- [52] T. A. Chowdhury, J. Heeck, S. Saad, and A. Thapa, "W boson mass shift and muon magnetic moment in the Zee model," arXiv:2204.08390 [hep-ph].
- [53] G. Arcadi and A. Djouadi, "The 2HD+a model for a combined explanation of the possible excesses in the CDF $\mathbf{M}_{\mathbf{W}}$ measurement and $(\mathbf{g} \mathbf{2})_{\mu}$ with Dark Matter," arXiv:2204.08406 [hep-ph].
- [54] O. Popov and R. Srivastava, "The Triplet Dirac Seesaw in the View of the Recent CDF-II W Mass Anomaly," arXiv:2204.08568 [hep-ph].
- [55] L. M. Carpenter, T. Murphy, and M. J. Smylie, "Changing patterns in electroweak precision with new color-charged states: Oblique corrections and the W boson mass," arXiv:2204.08546 [hep-ph].
- [56] A. Bhaskar, A. A. Madathil, T. Mandal, and S. Mitra, "Combined explanation of W-mass, muon g 2, $R_{K^{(*)}}$ and $R_{D^{(*)}}$ anomalies in a singlet-triplet scalar leptoquark model," arXiv:2204.09031 [hep-ph].
- [57] K. Ghorbani and P. Ghorbani, "W-Boson Mass Anomaly from Scale Invariant 2HDM," arXiv:2204.09001 [hep-ph].
- [58] M. Du, Z. Liu, and P. Nath, "CDF W mass anomaly from a dark sector with a Stueckelberg-Higgs portal," arXiv:2204.09024 [hep-ph].
- [59] Y.-P. Zeng, C. Cai, Y.-H. Su, and H.-H. Zhang, "Extra boson mix with Z boson explaining the mass of W boson," arXiv:2204.09487 [hep-ph].
- [60] A. Batra, S. K. A., S. Mandal, and R. Srivastava, "W boson mass in Singlet-Triplet Scotogenic dark matter model," arXiv:2204.09376 [hep-ph].
- [61] D. Borah, S. Mahapatra, and N. Sahu, "Singlet-Doublet Fermion Origin of Dark Matter, Neutrino Mass and W-Mass Anomaly," arXiv:2204.09671 [hep-ph].
- [62] J. Cao, L. Meng, L. Shang, S. Wang, and B. Yang, "Interpreting the W mass anomaly in the vectorlike quark models," arXiv:2204.09477 [hep-ph].
- [63] S. Baek, "Implications of CDF W-mass and $(g-2)_{\mu}$ on $U(1)_{L_{\mu}-L_{\tau}}$ model," arXiv:2204.09585 [hep-ph].
- [64] J. Heeck, "W-boson mass in the triplet seesaw model," arXiv:2204.10274 [hep-ph].
- [65] A. Addazi, A. Marciano, A. P. Morais, R. Pasechnik, and H. Yang, "CDF II W-mass anomaly faces first-order electroweak phase transition," arXiv:2204.10315 [hep-ph].
- [66] Y. Cheng, X.-G. He, F. Huang, J. Sun, and Z.-P. Xing, "Dark photon kinetic mixing effects for CDF W mass excess," arXiv:2204.10156 [hep-ph].
- [67] E. d. S. Almeida, A. Alves, O. J. P. Eboli, and M. C. Gonzalez-Garcia, "Impact of CDF-II measurement of M_W on the electroweak legacy of the LHC Run II," arXiv:2204.10130 [hep-ph].
- [68] S. Lee, K. Cheung, J. Kim, C.-T. Lu, and J. Song, "Status of the two-Higgs-doublet model in light of the CDF m_W measurement," arXiv:2204.10338 [hep-ph].
- [69] C. Cai, D. Qiu, Y.-L. Tang, Z.-H. Yu, and H.-H. Zhang, "Corrections to electroweak precision observables from mixings of an exotic vector boson in light of the CDF W-mass anomaly," arXiv:2204.11570 [hep-ph].

- [70] R. Benbrik, M. Boukidi, and B. Manaut, "W-mass and 96 GeV excess in type-III 2HDM," arXiv:2204.11755 [hep-ph].
- [71] T. Yang, S. Qian, S. Deng, J. Xiao, L. Gao, A. M. Levin, Q. Li, M. Lu, and Z. You, "The physics case for a neutrino lepton collider in light of the CDF W mass measurement," arXiv:2204.11871 [hep-ph].
- [72] A. Batra, S. K. A, S. Mandal, H. Prajapati, and R. Srivastava, "CDF-II W Boson Mass Anomaly in the Canonical Scotogenic Neutrino-Dark Matter Model," arXiv:2204.11945 [hep-ph].
- [73] A. E. Faraggi and M. Guzzi, "Z's and sterile neutrinos from heterotic string models: exploring Z' mass exclusion limits," arXiv:2204.11974 [hep-ph].
- [74] H. B. T. Tan and A. Derevianko, "Implications of W-boson mass anomaly for atomic parity violation," arXiv:2204.11991 [hep-ph].
- [75] H. Abouabid, A. Arhrib, R. Benbrik, M. Krab, and M. Ouchemhou, "Is the new CDF M_W measurement consistent with the two higgs doublet model?," arXiv:2204.12018 [hep-ph].
- [76] R. Rahaman, "On two-body and three-body spin correlations in leptonic $t\bar{t}Z$ production and anomalous couplings at the LHC," arXiv:2204.12152 [hep-ph].
- [77] T.-K. Chen, C.-W. Chiang, and K. Yagyu, "Explanation of the W mass shift at CDF II in the Georgi-Machacek Model," arXiv:2204.12898 [hep-ph].
- [78] R. Dermisek, J. Kawamura, E. Lunghi, N. McGinnis, and S. Shin, "Leptonic cascade decays of a heavy Higgs boson through vectorlike leptons at the LHC," arXiv:2204.13272 [hep-ph].
- [79] R. S. Gupta, "Running away from the T-parameter solution to the W mass anomaly," arXiv:2204.13690 [hep-ph].
- [80] V. Basiouris and G. K. Leontaris, "Sterile neutrinos, $0\nu\beta\beta$ decay and the W-boson mass anomaly in a Flipped SU(5) from F-theory," arXiv:2205.00758 [hep-ph].
- [81] J.-W. Wang, X.-J. Bi, P.-F. Yin, and Z.-H. Yu, "Electroweak dark matter model accounting for the CDF W-mass anomaly," arXiv:2205.00783 [hep-ph].
- [82] F. J. Botella, F. Cornet-Gomez, C. Miró, and M. Nebot, "Muon and electron g-2 anomalies in a flavor conserving 2HDM with an oblique view on the CDF M_W value," arXiv:2205.01115 [hep-ph].
- [83] J. Kim, "Compatibility of muon g 2, W mass anomaly in type-X 2HDM," arXiv:2205.01437 [hep-ph].
- [84] J. Kim, S. Lee, P. Sanyal, and J. Song, "CDF m_W and the muon g 2 through the Higgs-phobic light pseudoscalar in type-X two-Higgs-doublet model," arXiv:2205.01701 [hep-ph].
- [85] B. Barman, A. Das, and S. Sengupta, "New W-Boson mass in the light of doubly warped braneworld model," arXiv:2205.01699 [hep-ph].
- [86] S.-P. He, "A leptoquark and vector-like quark extended model for the simultaneous explanation of the W boson mass and muon g 2 anomalies," arXiv:2205.02088 [hep-ph].
- [87] X.-Q. Li, Z.-J. Xie, Y.-D. Yang, and X.-B. Yuan, "Correlating the CDF W-boson mass shift with the $b \rightarrow s\ell^+\ell^-$ anomalies," arXiv:2205.02205 [hep-ph].
- [88] R. Dcruz and A. Thapa, "W boson mass, dark matter and $(g-2)_{\ell}$ in ScotoZee neutrino mass model," arXiv:2205.02217 [hep-ph].
- [89] A. W. Thomas and X. G. Wang, "Constraints on the dark photon from parity-violation and the W-mass," arXiv:2205.01911 [hep-ph].

- [90] J. de Blas, M. Pierini, L. Reina, and L. Silvestrini, "Impact of the recent measurements of the top-quark and W-boson masses on electroweak precision fits," arXiv:2204.04204 [hep-ph].
- [91] J. Fan, L. Li, T. Liu, and K.-F. Lyu, "W-Boson Mass, Electroweak Precision Tests and SMEFT," arXiv:2204.04805 [hep-ph].
- [92] E. Bagnaschi, J. Ellis, M. Madigan, K. Mimasu, V. Sanz, and T. You, "SMEFT Analysis of m_W," arXiv:2204.05260 [hep-ph].
- [93] R. Balkin, E. Madge, T. Menzo, G. Perez, Y. Soreq, and J. Zupan, "On the implications of positive W mass shift," arXiv:2204.05992 [hep-ph].
- [94] P. Athron, A. Fowlie, C.-T. Lu, L. Wu, Y. Wu, and B. Zhu, "The W boson Mass and Muon g-2: Hadronic Uncertainties or New Physics?," arXiv:2204.03996 [hep-ph].
- [95] M. Pellen, R. Poncelet, A. Popescu, and T. Vitos, "Angular coefficients in W+j production at the LHC with high precision," arXiv:2204.12394 [hep-ph].
- [96] L.-B. Chen, L. Dong, H. T. Li, Z. Li, J. Wang, and Y. Wang, "One-loop squared amplitudes for hadronic tW production at next-to-next-to-leading order in QCD," arXiv:2204.13500 [hep-ph].
- [97] Z. Liu and L.-T. Wang, "Physics at Future Colliders: the Interplay Between Energy and Luminosity," in 2022 Snowmass Summer Study. 4, 2022. arXiv:2205.00031 [hep-ph].
- [98] J. Isaacson, Y. Fu, and C. P. Yuan, "ResBos2 and the CDF W Mass Measurement," arXiv:2205.02788 [hep-ph].
- [99] **ATLAS** Collaboration, M. Aaboud *et al.*, "Measurement of the *W*-boson mass in pp collisions at $\sqrt{s} = 7$ TeV with the ATLAS detector," *Eur. Phys. J. C* **78** no. 2, (2018) 110, arXiv:1701.07240 [hep-ex]. [Erratum: Eur.Phys.J.C 78, 898 (2018)].
- [100] LHCb Collaboration, R. Aaij et al., "Measurement of the W boson mass," JHEP 01 (2022) 036, arXiv:2109.01113 [hep-ex].
- [101] CDF, D0 Collaboration, T. A. Aaltonen *et al.*, "Combination of CDF and D0 W-Boson Mass Measurements," *Phys. Rev. D* 88 no. 5, (2013) 052018, arXiv:1307.7627 [hep-ex].
- [102] ALEPH, DELPHI, L3, OPAL, LEP Electroweak Collaboration, S. Schael *et al.*, "Electroweak Measurements in Electron-Positron Collisions at W-Boson-Pair Energies at LEP," *Phys. Rept.* 532 (2013) 119-244, arXiv:1302.3415 [hep-ex].
- [103] NNPDF Collaboration, R. D. Ball et al., "Parton distributions from high-precision collider data," Eur. Phys. J. C 77 no. 10, (2017) 663, arXiv:1706.00428 [hep-ph].
- [104] J. Gao, M. Guzzi, J. Huston, H.-L. Lai, Z. Li, P. Nadolsky, J. Pumplin, D. Stump, and C. P. Yuan, "CT10 next-to-next-to-leading order global analysis of QCD," *Phys. Rev. D* 89 no. 3, (2014) 033009, arXiv:1302.6246 [hep-ph].
- [105] T.-J. Hou et al., "New CTEQ global analysis of quantum chromodynamics with high-precision data from the LHC," Phys. Rev. D 103 no. 1, (2021) 014013, arXiv:1912.10053 [hep-ph].
- [106] S. Bailey, T. Cridge, L. A. Harland-Lang, A. D. Martin, and R. S. Thorne, "Parton distributions from LHC, HERA, Tevatron and fixed target data: MSHT20 PDFs," *Eur. Phys. J. C* 81 no. 4, (2021) 341, arXiv:2012.04684 [hep-ph].
- [107] P. M. Nadolsky, "Theory of W and Z boson production," AIP Conf. Proc. 753 no. 1, (2005) 158–170, arXiv:hep-ph/0412146.
- [108] G. Bozzi, L. Citelli, and A. Vicini, "Parton density function uncertainties on the W boson mass measurement from the lepton transverse momentum distribution," *Phys. Rev. D* 91 no. 11, (2015) 113005, arXiv:1501.05587 [hep-ph].

- [109] S. Farry, O. Lupton, M. Pili, and M. Vesterinen, "Understanding and constraining the PDF uncertainties in a W boson mass measurement with forward muons at the LHC," *Eur. Phys. J. C* 79 no. 6, (2019) 497, arXiv:1902.04323 [hep-ex].
- [110] E. Bagnaschi and A. Vicini, "Parton Density Uncertainties and the Determination of Electroweak Parameters at Hadron Colliders," *Phys. Rev. Lett.* **126** no. 4, (2021) 041801, arXiv:1910.04726 [hep-ph].
- [111] M. Hussein, J. Isaacson, and J. Huston, "A Study of the Role of the PDF Uncertainty on the LHC W-Boson Mass Measurement," J. Phys. G 46 no. 9, (2019) 095002, arXiv:1905.00110 [hep-ph].
- [112] J. M. Campbell and R. K. Ellis, "An Update on vector boson pair production at hadron colliders," *Phys. Rev. D* 60 (1999) 113006, arXiv:hep-ph/9905386.
- [113] J. M. Campbell, R. K. Ellis, and C. Williams, "Vector boson pair production at the LHC," JHEP 07 (2011) 018, arXiv:1105.0020 [hep-ph].
- [114] T. Carli, D. Clements, A. Cooper-Sarkar, C. Gwenlan, G. P. Salam, F. Siegert,
 P. Starovoitov, and M. Sutton, "A posteriori inclusion of parton density functions in NLO QCD final-state calculations at hadron colliders: The APPLGRID Project," *Eur. Phys. J. C* 66 (2010) 503-524, arXiv:0911.2985 [hep-ph].
- [115] D. Stump, J. Huston, J. Pumplin, W.-K. Tung, H. L. Lai, S. Kuhlmann, and J. F. Owens, "Inclusive jet production, parton distributions, and the search for new physics," *JHEP* 10 (2003) 046, arXiv:hep-ph/0303013.
- [116] L. A. Harland-Lang, A. D. Martin, P. Motylinski, and R. S. Thorne, "Parton distributions in the LHC era: MMHT 2014 PDFs," *Eur. Phys. J. C* 75 no. 5, (2015) 204, arXiv:1412.3989 [hep-ph].
- [117] R. D. Ball et al., "The Path to Proton Structure at One-Percent Accuracy," arXiv:2109.02653 [hep-ph].
- [118] S. Dulat, T.-J. Hou, J. Gao, M. Guzzi, J. Huston, P. Nadolsky, J. Pumplin, C. Schmidt, D. Stump, and C. P. Yuan, "New parton distribution functions from a global analysis of quantum chromodynamics," *Phys. Rev. D* 93 no. 3, (2016) 033006, arXiv:1506.07443 [hep-ph].
- [119] A. D. Martin, W. J. Stirling, R. S. Thorne, and G. Watt, "Parton distributions for the LHC," Eur. Phys. J. C 63 (2009) 189–285, arXiv:0901.0002 [hep-ph].
- [120] R. D. Ball et al., "Parton distributions with LHC data," Nucl. Phys. B 867 (2013) 244-289, arXiv:1207.1303 [hep-ph].
- [121] S. Alekhin, J. Blümlein, S. Moch, and R. Placakyte, "Parton distribution functions, α_s, and heavy-quark masses for LHC Run II," *Phys. Rev. D* 96 no. 1, (2017) 014011, arXiv:1701.05838 [hep-ph].
- [122] H1, ZEUS Collaboration, H. Abramowicz et al., "Combination of measurements of inclusive deep inelastic e[±]p scattering cross sections and QCD analysis of HERA data," Eur. Phys. J. C 75 no. 12, (2015) 580, arXiv:1506.06042 [hep-ex].
- [123] ATLAS Collaboration, G. Aad *et al.*, "Determination of the parton distribution functions of the proton from ATLAS measurements of differential W and Z boson production in association with jets," *JHEP* 07 (2021) 223, arXiv:2101.05095 [hep-ex].
- [124] A. Accardi, L. T. Brady, W. Melnitchouk, J. F. Owens, and N. Sato, "Constraints on large-x parton distributions from new weak boson production and deep-inelastic scattering data," *Phys. Rev. D* 93 no. 11, (2016) 114017, arXiv:1602.03154 [hep-ph].

- [125] Tevatron Electroweak Working Group Collaboration, ABC, "Combination of CDF and D0 Results on the Width of the W boson," arXiv:1003.2826 [hep-ex].
- [126] J. Pumplin, D. R. Stump, and W. K. Tung, "Multivariate fitting and the error matrix in global analysis of data," *Phys. Rev. D* 65 (2001) 014011, arXiv:hep-ph/0008191.
- [127] D. Stump, J. Pumplin, R. Brock, D. Casey, J. Huston, J. Kalk, H. L. Lai, and W. K. Tung, "Uncertainties of predictions from parton distribution functions. 1. The Lagrange multiplier method," *Phys. Rev. D* 65 (2001) 014012, arXiv:hep-ph/0101051.
- [128] D. Liu, C. Sun, and J. Gao, "Machine learning of log-likelihood functions in global analysis of parton distributions," arXiv:2201.06586 [hep-ph].
- [129] J. Gao, L. Harland-Lang, and J. Rojo, "The Structure of the Proton in the LHC Precision Era," Phys. Rept. 742 (2018) 1-121, arXiv:1709.04922 [hep-ph].