UnrealNAS: Can We Search Neural Architectures with Unreal Data?

Zhen Dong^{1*}, Kaicheng Zhou^{1*}, Guohao Li^{4*}, Qiang Zhou³, Mingfei Guo², Bernard Ghanem⁴, Kurt Keutzer¹, and Shanghang Zhang² \boxtimes

¹ University of California, Berkeley ² Peking University ³ Tsinghua University ⁴ King Abdullah University of Science and Technology {zhendong, caseyzhou, keutzer}@berkeley.edu, {guohao.li,Bernard.Ghanem}@kaust.edu.sa, bamboosdu@gmail.com, {mingfeiguo,shanghang}@pku.edu.cn

Abstract. Neural architecture search (NAS) has shown great success in the automatic design of deep neural networks (DNNs). However, the best way to use data to search network architectures is still unclear and under exploration. Previous work ([19,46]) has analyzed the necessity of having ground-truth labels in NAS and inspired broad interest. In this work, we take a further step to question whether real data is necessary for NAS to be effective. The answer to this question is important for applications with limited amount of accessible data, and can help people improve NAS by leveraging the extra flexibility of data generation. To explore if NAS needs real data, we construct three types of unreal datasets using: 1) randomly labeled real images; 2) generated images and labels; and 3) generated Gaussian noise with random labels. These datasets facilitate to analyze the generalization and expressivity of the searched architectures. We study the performance of architectures searched on these constructed datasets using popular differentiable NAS methods. Extensive experiments on CIFAR, ImageNet and CheXpert [12] show that the searched architectures can achieve promising results compared with those derived from the conventional NAS pipeline with real labeled data, suggesting the feasibility of performing NAS with unreal data.

1 Introduction

Advances in designing neural architectures have substantially contributed to the success of deep learning. In addition to manual design based on domain knowledge, neural architecture search (NAS) algorithms enable the automated search for effective network architectures. Approaches to exploring the modelarchitecture design space include reinforcement learning [48,49,28,35], evolutionary algorithms [21,31,11], sampling-based methods [33,43,9], and differentiable

Equal contribution. Corresponding author: Shanghang Zhang, E-mail: shanghang@pku.edu.cn

methods [22,38,8,5,39,7,17,42]. Although current approaches have demonstrated their effectiveness, the best way to use data to evaluate design points and search effectively for neural-architectures in a computationally efficient manner is still under exploration. Some NAS algorithms partially train the networks in the design space under consideration on the training set (or a subset of training set) and use the performance on the validation set as a criterion. This is valid with the assumption that the best-performing networks during the partial training process will consistently outperform the others during the whole training process. Other NAS algorithms take advantage of transferability and evaluate the network on proxy tasks such as a similar but smaller dataset (a common example is CIFAR-10), or a simpler task comparing to the original one. The success of these methods shows a strong correlation of the network performance among a variety of tasks, suggesting there are some data-agnostic factors of an architecture that determine its effectiveness on learning. In this paper, we aim to analyze such factors and investigate what tasks and datasets can be used to evaluate them.

It has been shown in previous literature that the performance of a neural network architecture depends on its effective capacity rather than solely on its expressivity [19,46]. In addition to aforementioned proxy methods, Un-NAS [19] proposed to use pretext tasks in self-supervised learning as an evaluation of the effective capacity. Specifically, UnNAS replace the original supervised learning objective in DARTS (Differentiable Architecture Searching) [22] with rotation prediction, colorization and jigsaw puzzles, which leads to decent results with only self-supervised labeling. RLNAS [46] made a step further by randomly labelling the dataset and selecting neural architectures based on the ease-of-convergence hypothesis, which assumes a network with higher convergence speed tends to have a higher effective capacity. Intrigued by these works exploring characteristics of tasks and training, in our work, we propose Unreal-NAS to investigate the network generalization and expressivity of the searched architectures from the perspective of input data. Specifically, we want to explore if the original real data is a necessity to search good neural architectures? How will different forms of input data affect the searching results? What relationship between input data and labelling works the best for evaluating the effective capacity? In order to answer these questions, we come up with three experimental settings with unreal data and labels: 1) real data with random labels; 2) generated data with random labels; and 3) random noise with random labels. Based on the assumption that difficult tasks are beneficial to evaluate the effective capacity, we analyze the difficulty of the proposed settings and compare them with the original setting that has real data and ground-truth labels. Our finding is that generally these proposed settings are more difficult than the original one, and are consequently useful to be applied on NAS. Furthermore, it should be noted that the feasibility of using unreal data unlock potentials for designing better NAS algorithms with the extra flexibility of designing data.

With this in mind, we conduct thorough evaluations on CIFAR-10, CIFAR-100, ImageNet and CheXpert [12] based on the standard differentiable architecture searching pipeline (e.g. [22]). Our UnrealNAS achieves 15.9% test error on CIFAR-100 with 4.3M parameters. On ImageNet, UnrealNAS is able to find neural architectures with results (24.4% Top-1 test error) comparable to state-ofthe-arts. To further examine the generalization capability of the searched neural architectures, we apply UnrealNAS on medical dataset CheXpert (details in Appendix). We show that the real-data independent property of UnrealNAS is crucial, particularly in terms of finding appropriate neural architectures for scenarios with limited amount of available data.

Our contributions are summarized as follows:

- 1. We analyze the difficulty of proposed settings with unreal data and labels, showing the superiority of difficult tasks to better select neural architectures with higher effective capacity.
- 2. We find counter-intuitive experimental results that UnrealNAS can achieve competitive performance without using real data or labels. Extensive experiments and ablation study validate the effectiveness of different unreal settings on selecting effective neural architectures. For instance, UnrealNAS with generated data achieves 24.4% Top-1 test error on ImageNet using DARTS, while DARTS with original real training data and ground-truth labels can only get 26.7% test error.
- 3. Data generation in UnrealNAS can be customized to strengthen the generalization ability of searched networks towards other tasks. It shows potentials for people to design better NAS algorithms together with the data they are trained on.

2 Related Work

Neural Architecture Search. [48] made the first attempt to search neural architectures with reinforcement learning on hundreds of GPUs. To reduce search cost, NASNet [49], ENAS [28] and PNAS [20] proposed techniques such as searching cell-based architectures, parameter sharing, and sequential model-based optimization strategy. However, thousands of GPU hours were still required to search one architecture. More recent one-shot/sampling-based NAS methods [2,1,11,33,43] have been proposed to reduce the search time by training a single over-parameterized supernetwork. DARTS [22] represented one important direction of research [38,37,25,47,39,7,17,42,36] that relaxed the discrete architecture selection in an end-to-end differentiable manner. In this work, we examine another element of NAS efficiency and robustness by taking a closer look at differentiable NAS methods from a data-centric perspective. These findings can be beneficial for other NAS methods as well.

Model Generalization and Capacity. Recently, the generalization and capacity of DNNs have been actively studied to design more reliable network architectures [15,6,16,30,27]. [44] demonstrate CNNs trained with stochastic gradient methods can easily fit random labeled training data. [26] find simply accounting for complexity in terms of the number of parameters is not sufficient to explain

the generalization capability of neural networks. To investigate the model generalization and capacity, works [29,24] study what neural networks learn when trained with random labels. In this work, we take one further step to explore what NAS algorithms would find if trained with unreal input data and random labels.

NAS with Random/Self-Labeled Data. UnNAS [19] proposes to combine the self-supervised objective into DARTS so that ground-truth labels are not required. Another pioneering work is RLNAS [46] which takes original input data with only random labels for the single-path-one-shot searching (SPOS) [11]. Compared with UnNAS and RLNAS (as shown in Table 1), UnrealNAS further explores the necessity of using real data. By applying a customized process of generating data with appropriate resolution and categories, UnrealNAS improves the generalization capability of searched networks to the target application. UnrealNAS can help better understand the mechanism behind NAS algorithms and explore the design space of dataset that NAS is performed on.

Method	Data	Label	Selection Metric
DARTS	Original	Ground-Truth	Val Acc
UnNAS	Original	Self-Supervised	Val Acc
RLNAS	Original	Random	Angle
UnrealNAS	Unreal	Random	Val Acc

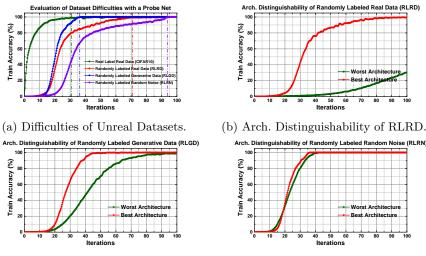
Table 1. Different settings in DARTS, UnNAS, RLNAS and UnrealNAS.

3 Method and Analysis

3.1 Motivation & Analyses of NAS with Unreal Dataset

To reduce the search cost, most NAS methods adopt a two-stage pipeline that searches for a good architecture on a proxy dataset, such as the CIFAR10 dataset, and then transfer the obtained architecture to a targeted dataset such as ImageNet, where the selected network is trained from scratch. However, identifying the key to obtaining a good architecture using NAS on a proxy dataset is underexplored. First of all, do we really need a real dataset to identify a good architecture? If a constructed dataset is enough to distinguish a good architecture from the poor ones, we may not need to collect any annotated dataset in order to find a good architecture. Inspired by [45] and [13], we create three kinds of unreal datasets which consist of only randomly labeled images, only generative images, and only generated Gaussian noise.

Intuitively, to identify a good architecture, the datasets should not be trivial to overfit by any architecture in the search space. To further investigate the characteristics of the unreal datasets, we conduct two empirical analyses: (1) evaluating the difficulties of unreal datasets using a randomly sampled architecture from



(c) Arch. Distinguishability of RLGD.

(d) Arch. Distinguishability of RLRN.

Fig. 1. Analyses of Unreal Dataset Difficulties and Distinguishability. (a) The convergence speeds of the probe net on different datasets show that the difficulties of unreal datasets are higher than CIFAR-10. (b-d) The learning curves of reference models show the architectural distinguishability of unreal datasets.

the DARTS's search space as a probe net; and (2) evaluating the distinguishability of unreal datasets on the performance of architectures. In Figure 1 (a), we train the probe net from scratch on the unreal datasets and CIFAR-10. As can be seen, the randomly sampled probe net converges in different speed. Similar to [34], we use the epoch to convergence as our scoring metric, where CIFAR-10, randomly labeled CIFAR-10, generative images and generated Gaussian noise score 31, 71, 36 and 94 respectively. We observe that the probe net trained on CIFAR-10 (real data) converges fastest, and the training curve quickly reaches a plateau, which indicates the dataset is easy to overfit. The other constructed (unreal) datasets are shown to be more difficult to overfit than CIFAR-10. In Figure 1 (b-d), we analyze the distinguishability of unreal datasets. We randomly sample two reference architectures from the DARTS search space and train them from scratch on CIFAR-100 to obtain the final test accuracies. Based on the accuracies, the two architectures are denoted as *best* and *worst*, respectively. We retrain the two reference models on unreal datasets and observe that the accuracies of reference architectures on unreal datasets at a probe (50-th) epoch are highly correlated to their accuracy ranking on CIFAR-100 (the best model consistently outperforms the *worst* model on unreal datasets). To further validate this finding, we randomly sample 80 architectures (20 on real dataset, RLRD, RLGD, RLRN respectively) and perform the same analysis. We calculate the Kendall Tau correlation ratio as a proxy to the correlation between rankings of CIFAR-100 accuracy and the 50th epoch training accuracy. The Kendall

Tau correlation is 0.64 for RLRD, 0.60 for RLGD and 0.58 for RLRN, which suggests that training accuracy on unreal dataset has a strong correlation with CIFAR-100 accuracy. From these observations, we hypothesize that:

If a dataset is difficult enough to distinguish architectures, it can be used for searching good architectures with a high effective capacity.

3.2 Differentiable Neural Architecture Search

Cell-based NAS methods [49,20,31] learn scalable and transferable architectures by defining the search problem as finding the best cell structure. The architectures usually consist of repeating cell structures with different weights. A cell can be represented as a directed acyclic-graph (DAG) with N nodes, where the *i* topological ordered node $x^{(i)}$ denotes an intermediate feature representation. Each directed edge (i, j) is associated with an operation $o^{(i,j)}$ from the operation space \mathcal{O} . DARTS [22] relaxes the discrete selection of operations to a continuous optimization problem by a softmax function. Each edge is parameterized by architectural parameters $\alpha^{(i,j)}$ as a mixture operation of all the candidate operations within \mathcal{O} during the search phase, *i.e.* $\bar{o}^{(i,j)}(x^{(i)}) =$ $\sum_{o \in \mathcal{O}} \frac{\exp(\alpha_o^{(i,j)})}{\sum_{o' \in \mathcal{O}} \exp(\alpha_{o'}^{(i,j)})} o(x^{(i)})$. The feature map of each intermediate node is a summation of its predecessors, $x^{(j)} = \sum_{i < j} \bar{o}^{(i,j)}(x^{(i)})$. The feature map of the output node is a concatenation of its several predecessors. Let \mathcal{W} denotes the weights of the supernet and \mathcal{A} denotes the architectural parameters. \mathcal{A} and \mathcal{W} are jointly learned via a bi-level optimization:

$$\min_{\mathcal{A}} \quad \mathcal{L}_{val}(\mathcal{W}^*(\mathcal{A}), \mathcal{A}) \tag{1}$$

s.t.
$$\mathcal{W}^*(\mathcal{A}) = \operatorname{argmin}_{\mathcal{W}} \mathcal{L}_{train}(\mathcal{W}, \mathcal{A})$$
 (2)

 \mathcal{L}_{train} and \mathcal{L}_{val} denote the losses on the training set \mathcal{D}_{train} and validation set \mathcal{D}_{val} respectively. The final cell is derived by selecting the operation with highest weight from each mixture operation, $o^{(i,j)} = \operatorname{argmax}_{o \in \mathcal{O}} \alpha_o^{(i,j)}$.

3.3 UnrealNAS

In this work, we aim to perform NAS without real annotations or real images. We explore three different ways to construct unreal datasets for image classification. In the following section, we first discuss the generating process of three types of unreal datasets with the training set \mathcal{D}_{train} containing *n* distinct data points $\{(x_i, y_i)\}$, where x_i are $H \times W \times C$ images and y_i are *d*-dimensional one-hot labels. We then explain how to search neural architectures with these unreal datasets.

Randomly Labeled Real Data (RLRD). Following DARTS, we randomly take n = 25K images { (x_i, y_i) } from the training set of CIFAR-10 as the training images. Instead of using the true labels y_i , we randomly generate d^{rand} -dimensional one-hot labels for x_i . The randomly labeled datasets can easily

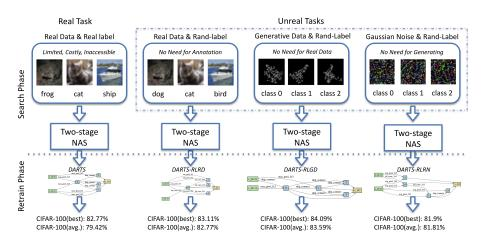


Fig. 2. UnrealNAS vs. Conventional Two-Stage NAS Methods. UnrealNAS keeps all the settings identical to the original NAS method except for using unreal datasets for searching architectures. CIFAR-100 best and average performances are reported with 5 repetitions. The best result of DARTS is obtained by retraining DARTS-V1 ([22]). Average result is obtained from ([42]) where they adopt identical setting and 5 repetitions. By simply changing searching datasets, UnrealNAS obtains substantial improvement over original methods.

achieve low Silhouettes scores [32], which means they are harder to classify. Since the images can be labeled in an arbitrary number of classes, we also investigate different numbers of classes with $d^{rand} \in \{2, 50, 100, 200, 1000, 2000, 5000, 10000\}$. In practice, we generate the one-hot y_i^{rand} label for x_i with a discrete uniform distribution $\Pr(y_{ij}^{rand} = 1 | \sum_j y_{ij}^{rand} = 1) = 1/d^{rand}$. In this way, we construct a randomly labeled CIFAR dataset $\{(x_i^{real}, y_i^{rand})\}$.

Randomly Labeled Generative Data (RLGD). Inspired by the FractalDB dataset [13], we generate a formula-driven dataset with fractal images based on the iterated function system (IFS). We assigned 100 [category] × 600 [instance] as a basic dataset size. The categories are associated with a set of six parameters $i = (a_i, b_i, c_i, d_i, e_i, f_i)$ for rotation and shifting. Intra-category images are generated by changing one of the parameters a_i, b_i, c_i, d_i , and e_i, f_i with weighting parameter w. Following the setting of FractalDB, we apply a 3×3 patch filter to generate fractal images in addition to the rendering at each 1×1 point with the filling rate of 0.2. The generated fractal images have the same size (32 × 32 × 3) as CIFAR-10. The labels of fractal images are also randomly assigned as the randomly labeled CIFAR dataset with $d^{rand} = \{2, 50, 100, 200, 1000, 2000, 5000, 10000\}$ dimensions. As a result, we construct a randomly labeled fractal dataset $\{(x_i^{frac}, y_i^{rand})\}$.

Randomly Labeled Random Noise (RLRN). For the random noise data, x_i are randomly generated tensors with a resolution of 32×32 and a channel size of C = 3. The value of each pixel and channel in x_i is sampled independent.

CIFAR-10	20			Dataset Name	Dataset Source	Dataset Size	$H \times W$	#ch	#cls
-		. 38 ² °	सरे उ	RLRD	Real World (CIFAR10)	train: 25k val: 25k	32×32	3	1k
e FracDB-100		a waana	e esta esta esta esta esta esta esta est	RLGD	Generative (IFS)	train: 25k val: 25k	32×32	3	5k
Rand-Noise				RLRN	Normal Distribution ($\mu = 0, \ \sigma = 1$)	train: 25k val: 25k	32×32	3	5k

Fig. 3. Illustrations and statistics of unreal datasets. Following the standard data split of DARTS, one half of the 50k total samples are used for training and the other half are used for validation. For random labeled classes, 1k classes are assigned to CIFAR-10 and 5k random classes are assigned to the random noise and generated data.

dently from a standard normal distribution $\mathcal{N}(0, 1)$. The labels of random noise images are also randomly assigned based on a uniform distribution with a labeling dimension $d^{rand} = \{10, 100, 1000, 5000, 7500, 10000\}$. We denote the RLRN dataset as $\{(x_i^{noise}, y_i^{rand})\}$.

Search architectures with Unreal Data. To perform the bi-level optimization (Equation 2) in DARTS, the validation sets of unreal datasets are constructed from the training sets $\{(x_i^{real}, y_i^{rand})\}, \{(x_i^{frac}, y_i^{rand})\}$ and $\{(x_i^{noise}, y_i^{rand})\}$ respectively by transforming the input images x_i to x'_i through a standard data augmentation while leaving the labels unchanged.

We show some illustrations and the statistics for each unreal dataset in Figure 3. We compare UnrealNAS with the conventional two-stage NAS pipeline in Figure 2. The only modification needs to be made to conduct UnrealNAS from existing NAS methods is to change the dataset loader, which makes UnrealNAS easy to be applied for different searching algorithms. Due to the flexibility of manipulating our unreal dataset, different settings such as dataset size, the input resolution, the number of categories, and the prediction tasks can be adapted for the targeted downstream tasks with minimum effort. This exhibits the potential of UnrealNAS in searching architectures for various tasks in many real world applications.

4 Experiments

We evaluate three tasks on unreal data or labels, which can be used to perform differentiable architecture search, and find even better architectures than searching on real-world data with ground-truth labels. The experiments are primarily conducted on DARTS search space. Since recent works [40,18,41] question the distinguishability of architecture searching on DARTS search space, we also apply UnrealNAS on top of more advanced NAS algorithm SGAS [17]. On the search phase, we replace the original dataset with 1) CIFAR-10 data with random labels, 2) FracDB-100 generated data with random labels and 3) random noise with random labels. On the retrain phase, we retrain the selected architectures on CIFAR-100, ImageNet and CheXerpt (a medical dataset), comparing results with architectures searched on real-world data.

4.1 Experimental Setup

Dataset. In the search phase, we experiment on three types of data: CIFAR-10. FracDB-100 (generated data) and random noise. CIFAR-10 consists of realworld images with 10 classes. It has 50,000 images for training and 10,000 for validation. FracDB-100 is a dataset generated using iterative fractal function. It has 100 classes and each label is denoted using the set of initial parameters. The resolution of FracDB-100 is equivalent to CIFAR-10, namely 32×32 with 3 channels. Random noise data are generated by pure Gaussian noise with each pixel belongs to Gaussian distribution (mean = 0 and std = 1). The size of random noise dataset and the data resolution are equivalent to CIFAR-10, with the only difference that the random pixels are in floating point values instead of unsigned int8 gray scales. In the retrain phase, we use CIFAR-10, CIFAR-100, ImageNet and CheXpert to validate the generalization performance of our selected architectures. CIFAR-100 consists of 50,000 training images and 10,000 validation images with 100 classes. ImageNet (ILSVRC2012) consists of over 1.2M training images and 50K images for validation. CheXpert contains chest x-ray images and is used to diagnose 5 different thoracic pathologies: atelectasis, cardiomegaly, consolidation, edema and pleural effusion (more information in Appendix).

Unreal Task Formulation. We replace ground-truth in the datasets with random labels, where the label of each class is assigned with uniform probability. Since we use random labels, the number of classes is adaptive in UnrealNAS. In our experiments, we use randomly labeled 1000 classes for CIFAR-10, 5000 classes for FracDB-100, and 5000 classes for random noise setting. In the search phase, we split the original training set in half to form the actual training set and validation set, following the same setting in DARTS. For the training set, we only apply normalization as preprocessing, while for the validation set, we use the standard horizontal flip as an augmentation. This is helpful to differ the data distribution of training and validation set, so that the validation accuracy can better evaluate the effective capacity of searched networks by evaluating both their memorization and generalization ability.

Implementation Details. In our experiments, we search 55 epochs in total with 5 warm-up epochs. To enable the ability of fitting unreal task, we set arch weight decay and weight decay all as 0. Since we only focus on the input data, all hyperparameters are kept identical to DARTS (more details in the Appendix).

4.2 Results

CIFAR10/100. As shown in Table 2, for CIFAR-100, UnrealNAS with generated data achieves 15.91% test error using DARTS, while DARTS with original

Architecture Test Err. (%)		· · /	Params Search Cost			Search	
	CIFAR10	CIFAR100	(M)	(GPU-days)	Data	Label	
NASNet-A [49]	2.65	-	3.3	1800	CIFAR10	Real Label	
AmoebaNet-B [49]	2.55 ± 0.05	-	2.8	3150	CIFAR10	Real Label	
PNAS [49]	3.41 ± 0.09	-	3.2	225	CIFAR10	Real Label	
ENAS [31]	2.89	-	3.3	0.5	CIFAR10	Real Label	
NAONet [31]	3.18	15.67	10.6	200	CIFAR10	Real Label	
DARTS [42]	2.91 ± 0.25	20.58 ± 0.44	3.3	1.5	CIFAR10	Real Label	
DARTS [22]	3.0 ± 0.14	17.23	3.3	1.5	CIFAR10	Real Label	
SNAS (moderate) [38]	2.85	-	2.8	1.5	CIFAR10	Real Label	
ProxylessNAS [3]	2.08	-	5.7	4	CIFAR10	Real Label	
P-DARTS [5]	2.50	16.55	3.4	0.3	CIFAR10	Real Label	
P-DARTS [5]	2.62	15.92	3.6	-	CIFAR100	Real Label	
ASAP [47]	2.49 ± 0.04	15.6	2.5	0.2	CIFAR10	Real Label	
PC-DARTS [39]	$2.57 {\pm} 0.07$	-	3.6	0.1	CIFAR10	Real Label	
FairDARTS [7]	2.54 ± 0.05	-	$3.32{\pm}0.46$	-	CIFAR10	Real Label	
R-DARTS(L2) [42]	2.95 ± 0.21	18.01 ± 0.26	-	-	CIFAR10	Real Label	
SGAS (Cri.2)[17]	$2.67 {\pm} 0.21$	-	4.1	0.25	CIFAR10	Real Label	
UnrealNAS-DARTS-RLRD	2.62(2.71±0.08)	$16.89(17.23\pm0.24)$	3.0	1.5	CIFAR10	Random Label	
UnrealNAS-SGAS-RLGD	$2.44(2.60\pm0.11)$	$15.75(16.29 \pm 0.26)$	4.0	0.25	FracDB-100(generative) Random Label	
UnrealNAS-DARTS-RLGE	$2.46(2.62\pm0.10)$	$15.91(16.42\pm0.27)$	4.3	1.5	FracDB-100(generative) Random Label	
UnrealNAS-DARTS-RLRN	$2.61(2.73\pm0.12)$	$17.26(17.54 \pm 0.24)$	3.0	1.5	Gaussian Noise	Random Label	

Table 2. Results with different architectures on CIFAR10/100. Both the average and best results of UnrealNAS are reported.

training data and ground-truth labels can only get 17.23% test error. In addition to the best performance, we also report the average test error 16.42% with standard deviation 0.27%, which consistently outperforms the original DARTS while having a smaller parameter size. Furthermore, to show the effectiveness of UnrealNAS, we compare it with other advanced NAS algorithms such as P-DARTS [5], FairDARTS [7] and R-DARTS [42]. As we can see, UnrealNAS can obtain very competitive results compared to the state-of-the-art NAS algorithms, with only generated data and random labels. When using real CIFAR-10 data with random labels, the final results on CIFAR-100 become 0.8% worse than generated data, but with a smaller parameter size (3.0M compared to 4.3M). For the setting with randomly labeled random noise, the final results on CIFAR-100 become 0.3% worse than randomly labeled real data, while still being comparable to other NAS methods using real data and labels. We find similar trend for UnrealNAS and state-of-the-art methods on CIFAR-10 results. In order to show the effectiveness of UnrealNAS on top of other method and space, we also provide the results on SGAS. As can be seen, our UnrealNAS-SGAS results outperform SGAS on both accuracy and parameter efficiency (more results in Table 5 in Appendix).

ImageNet. In Table 3, we compare UnrealNAS results on ImageNet with networks searched by state-of-the-art NAS methods. As can be seen, UnrealNAS with CIFAR-10 data and random labels achieves 25.8% test error, which outperforms the 26.7% of DARTS by a large margin. Using randomly labeled random noise can yield similar results as CIFAR-10 data. When taking generated data and labels as inputs, UnrealNAS is able to achieve 24.4% test error, which surpasses most of the state-of-the-art results while being comparable to strong baselines like BayesNAS [47]. UnNAS [19] achieves 24.1% test error with self-

Architecture	Test I	Err. (%)	Param	s Search Cost	Search	Search
	top-1	top-5	(M)	(GPU-days)	Data	Label
NASNet-A [49]	26	8.4	5.3	1800	CIFAR10	Real Label
AmoebaNet-A [31]	25.5	8	5.1	3150	CIFAR10	Real Label
FairNAS-A [7]	24.7	7.6	4.6	12	CIFAR10	Real Label
PNAS [20]	25.8	8.1	5.1	225	CIFAR10	Real Label
MnasNet-92 [35]	25.2	8	4.4	-	CIFAR10	Real Label
DARTS [22]	26.7	8.7	4.7	4.0	CIFAR10	Real Label
SNAS (mild) [38]	27.3	9.2	4.3	1.5	CIFAR10	Real Label
ProxylessNAS [3]	24.9	7.5	7.1	8.3	ImageNet	Real Label
P-DARTS [5]	24.4	7.4	4.9	0.3	CIFAR10	Real Label
BayesNAS [47]	26.5	8.9	3.9	0.2	CIFAR10	Real Label
PC-DARTS [39]	25.1	7.8	5.3	0.1	CIFAR10	Real Label
SemiNAS [23]	23.5	6.8	6.3	4	ImageNet	Real Label
SGAS (Cri.1)[17]	24.4	7.3	5.3	0.25	CIFAR10	Real Label
UnNAS [19]	24.1	-	5.2	2	ImageNet	Self-Supervised Label
RLNAS [46]	24.4	7.5	5.3	-	CIFAR-10	Random Label
RLNAS [46]	24.1	7.1	5.5	-	ImageNet	Random Label
UnrealNAS-DARTS-RLRD	25.8	8.1	4.4	4.0	CIFAR10	Random Label
UnrealNAS-SGAS-RLGD	24.4	7.5	6.4	0.25	FracDB-100(generative)	Random Label
UnrealNAS-DARTS-RLGD	24.4	7.6	5.8	4.0	FracDB-100(generative)	Random Label
UnrealNAS-DARTS-RLRN	25.4	8.1	4.7	4.0	Gaussian Noise	Random Label

Table 3. Comparison with state-of-the-art NAS methods on ImageNet. We transfer the top 2 architectures searched on unreal dataset to ImageNet.

supervised label (Jigsaw Puzzles), which outperforms UnrealNAS by 0.3%. However, it should be noted that UnNAS is directly performed on ImageNet data (unlike other state-of-the-art NAS that are on CIFAR-10). The same trend applies for RLNAS [46] where UnrealNAS achieves comparable final accuracy without access to original data. Based on these comparisons, we can conclude that unreal data with random labels are capable to select decent network architectures on ImageNet.

CheXpert. In Table 4, we compare the performance of state-of-the-art neural network models on CheXpert(results from [14]) with our UnrealNAS results. We follow the same training strategy as [14]. It can be seen that the network architecture found by generated data can achieve better accuracy (with or without pretraining on ImageNet) while achieving smaller parameter size. This indicates the effectiveness of our UnrealNAS searched architectures on different image domain and on different tasks.

5 Ablation Study

5.1 Selected Cells and Search Tasks Discussion

The experiment results above is counter-intuitive because the search tasks are unreal but can lead to decent architecture. We visualize the obtained cells in Figure 4, where we observe that the cells searched on unreal tasks actually contain operators with reasonable effective capacity and receipt fields. In addition, the overall structure of searched cells are non-shallow. The decency of cells searched

11

Architecture	Params (M)	w/o pretrain (%)	w/ pretrain (%)
EfficientNetB0	4.03	83.6	85.9
EfficientNetB1	6.53	83.8	85.8
MobileNetV3	4.22	82.7	85.9
ResNet18	11.7	84.5	86.2
ResNet50	25.6	85.4	85.9
UnrealNAS-DARTS-RLRD	3.17	83.8	85.0
UnrealNAS-DARTS-RLGD	4.32	85.4	86.1
UnrealNAS-DARTS-RLRN	2.99	83.8	85.2

Table 4. Comparison with SOTA Models on CheXpert.

with our random setting suggests that we may need to rethink the mechanism behind prevailing NAS algorithms.

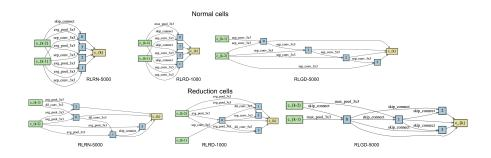


Fig. 4. Cell of best structures searched by UnrealNAS. The normal cells and reduce cells are shown. The obtained cells searched by UnrealNAS have reasonable capacity and receptive fields. Please zoom for better view.

5.2 Analysis of Skip Connections Collapsing

We show the search dynamics analysis in Figure 5. As can be seen, DARTS on real data demonstrates serious collapse issue. When the search epochs reach over 57, the number of skip connections is exploding to 6, while typically architecture with too many skip-connections tend to become shallow with low effective capacity. In contrast, DARTS on unreal datasets has alleviated the collapsing issue, where we run 100 search epochs and find that the number of skip connections is still within a reasonable range.

5.3 Impact of randomly labeled classes

As Figure 6 shows, the number of random label classes have considerable impact on selecting good architectures. The number of random label classes is related

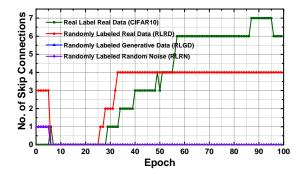


Fig. 5. Num of skip-connections. *vs.* Search epochs. The traditional DARTS (search on real data) demonstrates the issue of collapse in skip-connection operators. For UnrealNAS-DARTS, there is no sign of collapse even till 100 epochs.

to the task difficulty. When data per classes is sufficient, more random classes will positively help select architectures with high effective capacity (Randomly Labeled CIFAR and Generated Data with a class number from 2-1000). When the data per class is too few, more classes will negatively influence the selection method and even cause some instability of searching performance (Random Noise with class number over 100).

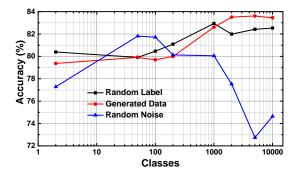


Fig. 6. Impact of different random labeled number of classes on test accuracy on CIFAR-100. We ablate the number of classes from 2 to 10000. The search performance gains with a properly larger number of classes.

6 Conclusion

A key element of NAS is the data used to evaluate the searched architectures. We explore whether NAS can be conducted with unreal data by proposing UnrealNAS. We analyze the difficulty of proposed settings with unreal data and labels, showing the superiority of difficult tasks to better select neural architectures with higher effective capacity. Extensive experiments and ablation study validate the effectiveness of different settings on selecting effective neural architectures. UnrealNAS achieves competitive results without using real data or labels. Aside from the fundamental importance of investigating the role of data in NAS, the use of unreal data has important practical impact, for the data or annotations may not be available in many applications due to privacy or cost constraint.

References

- 1. Bender, G.: Understanding and simplifying one-shot architecture search (2019)
- Brock, A., Lim, T., Ritchie, J.M., Weston, N.: Smash: one-shot model architecture search through hypernetworks. arXiv preprint arXiv:1708.05344 (2017)
- Cai, H., Zhu, L., Han, S.: Proxylessnas: Direct neural architecture search on target task and hardware. arXiv preprint arXiv:1812.00332 (2018)
- Cai, Y., Yao, Z., Dong, Z., Gholami, A., Mahoney, M.W., Keutzer, K.: Zeroq: A novel zero shot quantization framework. In: Proceedings of the IEEE/CVF Conference on Computer Vision and Pattern Recognition. pp. 13169–13178 (2020)
- 5. Chen, X., Xie, L., Wu, J., Tian, Q.: Progressive differentiable architecture search: Bridging the depth gap between search and evaluation. arXiv preprint arXiv:1904.12760 (2019)
- Cheng, H., Lian, D., Gao, S., Geng, Y.: Evaluating capability of deep neural networks for image classification via information plane. In: Proceedings of the European Conference on Computer Vision (ECCV). pp. 168–182 (2018)
- Chu, X., Zhou, T., Zhang, B., Li, J.: Fair DARTS: Eliminating Unfair Advantages in Differentiable Architecture Search. In: 16th European Conference On Computer Vision (2020), https://arxiv.org/abs/1911.12126.pdf
- Dong, X., Yang, Y.: Searching for a robust neural architecture in four gpu hours. In: Proceedings of the IEEE Conference on Computer Vision and Pattern Recognition (CVPR). pp. 1761–1770 (2019)
- Dong, Z., Gao, Y., Huang, Q., Wawrzynek, J., So, H.K., Keutzer, K.: Hao: Hardware-aware neural architecture optimization for efficient inference. In: 2021 IEEE 29th Annual International Symposium on Field-Programmable Custom Computing Machines (FCCM). pp. 50–59. IEEE (2021)
- Dong, Z., Yao, Z., Arfeen, D., Gholami, A., Mahoney, M.W., Keutzer, K.: Hawq-v2: Hessian aware trace-weighted quantization of neural networks. Advances in neural information processing systems 33, 18518–18529 (2020)
- Guo, Z., Zhang, X., Mu, H., Heng, W., Liu, Z., Wei, Y., Sun, J.: Single path oneshot neural architecture search with uniform sampling. In: European Conference on Computer Vision. pp. 544–560. Springer (2020)
- Irvin, J., Rajpurkar, P., Ko, M., Yu, Y., Ciurea-Ilcus, S., Chute, C., Marklund, H., Haghgoo, B., Ball, R., Shpanskaya, K., et al.: Chexpert: A large chest radiograph dataset with uncertainty labels and expert comparison. In: Proceedings of the AAAI conference on artificial intelligence. vol. 33, pp. 590–597 (2019)
- Kataoka, H., Okayasu, K., Matsumoto, A., Yamagata, E., Yamada, R., Inoue, N., Nakamura, A., Satoh, Y.: Pre-training without natural images. In: Asian Conference on Computer Vision (ACCV) (2020)
- Ke, A., Ellsworth, W., Banerjee, O., Ng, A.Y., Rajpurkar, P.: Chextransfer: performance and parameter efficiency of imagenet models for chest x-ray interpretation. In: Proceedings of the Conference on Health, Inference, and Learning. pp. 116–124 (2021)
- Keskar, N.S., Mudigere, D., Nocedal, J., Smelyanskiy, M., Tang, P.T.P.: On largebatch training for deep learning: Generalization gap and sharp minima. arXiv preprint arXiv:1609.04836 (2016)
- Lee, H., Ge, R., Ma, T., Risteski, A., Arora, S.: On the ability of neural nets to express distributions. In: Conference on Learning Theory. pp. 1271–1296. PMLR (2017)

- 16 Z. Dong et al.
- Li, G., Qian, G., Delgadillo, I.C., Müller, M., Thabet, A., Ghanem, B.: Sgas: Sequential greedy architecture search. In: Proceedings of IEEE Conference on Computer Vision and Pattern Recognition (CVPR) (2020)
- Li, L., Talwalkar, A.: Random search and reproducibility for neural architecture search. In: Uncertainty in artificial intelligence. pp. 367–377. PMLR (2020)
- Liu, C., Dollár, P., He, K., Girshick, R., Yuille, A., Xie, S.: Are labels necessary for neural architecture search? In: European Conference on Computer Vision. pp. 798–813. Springer (2020)
- Liu, C., Zoph, B., Neumann, M., Shlens, J., Hua, W., Li, L.J., Fei-Fei, L., Yuille, A., Huang, J., Murphy, K.: Progressive neural architecture search. In: Proceedings of the European Conference on Computer Vision (ECCV). pp. 19–34 (2018)
- 21. Liu, H., Simonyan, K., Vinyals, O., Fernando, C., Kavukcuoglu, K.: Hierarchical representations for efficient architecture search (2017)
- Liu, H., Simonyan, K., Yang, Y.: Darts: Differentiable architecture search. arXiv preprint arXiv:1806.09055 (2018)
- Luo, R., Tan, X., Wang, R., Qin, T., Chen, E., Liu, T.Y.: Semi-supervised neural architecture search. Advances in Neural Information Processing Systems 33, 10547–10557 (2020)
- Maennel, H., Alabdulmohsin, I., Tolstikhin, I., Baldock, R.J., Bousquet, O., Gelly, S., Keysers, D.: What do neural networks learn when trained with random labels? arXiv preprint arXiv:2006.10455 (2020)
- Nayman, N., Noy, A., Ridnik, T., Friedman, I., Jin, R., Zelnik-Manor, L.: Xnas: Neural architecture search with expert advice. arXiv preprint arXiv:1906.08031 (2019)
- Neyshabur, B., Bhojanapalli, S., McAllester, D., Srebro, N.: Exploring generalization in deep learning. arXiv preprint arXiv:1706.08947 (2017)
- Novak, R., Bahri, Y., Abolafia, D.A., Pennington, J., Sohl-Dickstein, J.: Sensitivity and generalization in neural networks: an empirical study. arXiv preprint arXiv:1802.08760 (2018)
- Pham, H., Guan, M.Y., Zoph, B., Le, Q.V., Dean, J.: Efficient neural architecture search via parameter sharing. arXiv preprint arXiv:1802.03268 (2018)
- Pondenkandath, V., Alberti, M., Puran, S., Ingold, R., Liwicki, M.: Leveraging random label memorization for unsupervised pre-training. arXiv preprint arXiv:1811.01640 (2018)
- Raghu, M., Poole, B., Kleinberg, J., Ganguli, S., Sohl-Dickstein, J.: On the expressive power of deep neural networks. In: international conference on machine learning. pp. 2847–2854. PMLR (2017)
- Real, E., Aggarwal, A., Huang, Y., Le, Q.V.: Regularized evolution for image classifier architecture search. In: Proceedings of the AAAI Conference on Artificial Intelligence. vol. 33, pp. 4780–4789 (2019)
- Rousseeuw, P.J.: Silhouettes: a graphical aid to the interpretation and validation of cluster analysis. Journal of computational and applied mathematics 20, 53–65 (1987)
- Ru, B., Esperanca, P., Carlucci, F.: Neural architecture generator optimization. arXiv preprint arXiv:2004.01395 (2020)
- Scheidegger, F., Istrate, R., Mariani, G., Benini, L., Bekas, C., Malossi, C.: Efficient image dataset classification difficulty estimation for predicting deep-learning accuracy. The Visual Computer pp. 1–18 (2020)
- 35. Tan, M., Chen, B., Pang, R., Vasudevan, V., Sandler, M., Howard, A., Le, Q.V.: Mnasnet: Platform-aware neural architecture search for mobile. In: Proceedings of

17

the IEEE Conference on Computer Vision and Pattern Recognition. pp. 2820–2828 (2019)

- Wang, R., Cheng, M., Chen, X., Tang, X., Hsieh, C.J.: Rethinking architecture selection in differentiable NAS. In: International Conference on Learning Representations (2021), https://openreview.net/forum?id=PKubaeJkw3
- 37. Wu, B., Dai, X., Zhang, P., Wang, Y., Sun, F., Wu, Y., Tian, Y., Vajda, P., Jia, Y., Keutzer, K.: Fbnet: Hardware-aware efficient convnet design via differentiable neural architecture search. In: Proceedings of the IEEE Conference on Computer Vision and Pattern Recognition. pp. 10734–10742 (2019)
- Xie, S., Zheng, H., Liu, C., Lin, L.: Snas: stochastic neural architecture search. arXiv preprint arXiv:1812.09926 (2018)
- 39. Xu, Y., Xie, L., Zhang, X., Chen, X., Qi, G.J., Tian, Q., Xiong, H.: Pc-darts: Partial channel connections for memory-efficient differentiable architecture search. arXiv preprint arXiv:1907.05737 (2019)
- Yang, A., Esperança, P.M., Carlucci, F.M.: Nas evaluation is frustratingly hard. arXiv preprint arXiv:1912.12522 (2019)
- 41. Yu, K., Sciuto, C., Jaggi, M., Musat, C., Salzmann, M.: Evaluating the search phase of neural architecture search. arXiv preprint arXiv:1902.08142 (2019)
- Zela, A., Elsken, T., Saikia, T., Marrakchi, Y., Brox, T., Hutter, F.: Understanding and robustifying differentiable architecture search. In: International Conference on Learning Representations (2020)
- Zela, A., Klein, A., Falkner, S., Hutter, F.: Towards automated deep learning: Efficient joint neural architecture and hyperparameter search. arXiv preprint arXiv:1807.06906 (2018)
- 44. Zhang, C., Bengio, S., Hardt, M., Recht, B., Vinyals, O.: Understanding deep learning requires rethinking generalization. arXiv preprint arXiv:1611.03530 (2016)
- Zhang, C., Bengio, S., Hardt, M., Recht, B., Vinyals, O.: Understanding deep learning requires rethinking generalization. ICLR (2017)
- 46. Zhang, X., Hou, P., Zhang, X., Sun, J.: Neural architecture search with random labels. In: Proceedings of the IEEE/CVF Conference on Computer Vision and Pattern Recognition. pp. 10907–10916 (2021)
- 47. Zhou, H., Yang, M., Wang, J., Pan, W.: Bayesnas: A bayesian approach for neural architecture search (2019)
- 48. Zoph, B., Le, Q.V.: Neural architecture search with reinforcement learning. arXiv preprint arXiv:1611.01578 (2016)
- Zoph, B., Vasudevan, V., Shlens, J., Le, Q.V.: Learning transferable architectures for scalable image recognition. In: Proceedings of the IEEE conference on computer vision and pattern recognition. pp. 8697–8710 (2018)

7 Implementation Details

7.1 Searching Phase

Data Pipeline. We load half of the training data as train set. For Real Label Real Data setting, the other half of training is used as validation data. The data augmentation for train set is composed of random crop, horizotal flip (p=0.5) and normalization of CIFAR10 mean/std. The data augmentation for validation set is only normalization. For all unreal datasets, validation set is using the same half training data as train set. We only apply normalization on the train set. To maintain certain correlation with the train set, while also having some divergence from the train set, we apply horizontal flip and normalization on the validation set.

Search Hyperparameter. We train a tiny network with 8 cells (normal cell and reduction cell) for 5 warm-up epochs and 50 searching epochs with batch size of 64. We mainly search on single GPU. We use momentum SGD as optimizer (momentum = 0.9, weight decay = 0 for unreal tasks, weight decay = 0.0003 for real tasks). The initial learning rate is 0.025 with cosine schedule annealing to zero without restart. To ensure equal attention for all operators, zero initialization is used to initialize architecture variables. For updating architecture weights, Adam is set as optimizer with initial learning rate = 0.0003, momentum = (0.5, 0.99) and arch weight decay = 0 for unreal tasks, 0.001 for real tasks.

7.2 Retraining Phase

CIFAR10/100. We train 500 epochs for a large network of 20 cells with 36 channels. The batch size is 96 and the training is on one single GPU.

ImageNet. We use input resolution 224×224 . The whole network consists of 14 cells. To make retraining time manageable, we train it for 200 epochs with 1024 batch size on 8 GPU. We use an initial SGD learning rate of 0.5 decayed by a factor of 0.97 for each epoch.

8 Medical data - CheXpert

CheXpert [12] is a large dataset of chest X-rays and competition for automated chest x-ray interpretation, which features uncertainty labels and radiologistlabeled reference standard evaluation sets. CheXpert contains 224,316 chest radiographs of 65,240 patients. It captures uncertainties labels of 14 observations in radiograph interpretation. The validation set of CheXpert contains 200 chest radiographic studies which were manually annotated by 3 board-certified radiologists. And the test set is composed of 500 chest radiographic studies annotated by a consensus of 5 board-certified radiologists (atelectasis, cardiomegaly, consolidation, edema and pleural effusion).

19

9 Algorithm Agnostic

To show the generalization ability of UnrealNAS, we also conduct ablation studies with anothter different NAS method SGAS [17]. We replace the search dataset with the proposed Unreal datasets and keep all the search and training setting the same as SGAS. The obtained architectures are denoted as UnrealNAS-SGAS-RLRD, UnrealNAS-SGAS-RLGD and UnrealNAS-SGAS-RLRN respectively for architectures derived from different datasets. In our experiments, we find that searching on Unreal datasets yields comparable results as SGAS (slightly less accuracy with smaller parameter size), which validates the generalization ability of UnrealNAS. We also think that Unreal datasets can be applied on other NAS methods based on reinforcement learning or evolutionary strategies, which we leave as our future work.

Architecture	Test Err. (%) CIFAR10	Params (M)	Search Data	Search Label
DARTS [42]	$2.91 {\pm} 0.25$	3.3	CIFAR10	Real Label
DARTS [22]	$3.0 {\pm} 0.14$	3.3	CIFAR10	Real Label
UnrealNAS-DARTS-RLRD	$2.62(2.71\pm0.08)$	3.0	CIFAR10	Random Label
UnrealNAS-DARTS-RLGD	$2.46(2.62\pm0.10)$	4.3	FracDB-100(generative)	Random Label
UnrealNAS-DARTS-RLRN	$2.61 (2.73 {\pm} 0.12)$	3.0	Gaussian Noise	Random Label
SGAS [17]	$2.39(2.66 \pm 0.24)$	3.7	CIFAR10	Real Label
UnrealNAS-SGAS-RLRD	$2.74(2.9\pm0.09)$	3.1	CIFAR10	Random Label
UnrealNAS-SGAS-RLGD	$2.44(2.6\pm0.11)$	4.0	FracDB-100(generative)	Random Label
UnrealNAS-SGAS-RLRN	$2.71(2.84 \pm 0.09)$	2.9	Gaussian Noise	Random Label

Table 5. Comparison with NAS results on CIFAR10. The average and bestperformance of UnrealNAS are reported.

10 Broad Impact

Deep learning has brought great success to various tasks such as computer vision and natural language processing, improving the life of human beings. However, existing deep neural networks require a lot of human effort to design the network architecture and annotate the training data. In this paper, we design an automatic way to search the optimal network architecture with three types of unreal data: 1) only randomly labeled images; 2) generated images and labels; and 3) generated Gaussian noise with random labels. Our method achieves competitive results without using real data or labels, which significantly saves the cost and human effort to collect and annotate data. Besides, our method can also help protect the privacy of the training data used for NAS. These advantages enable our method to have significant practical impact, because the data or annotations may not be available in many applications due to privacy or cost

constraint. The potential negative societal impact of our work can be the energy cost for searching the network architectures. However, our method has already shown more efficient searching process than the baselines. Additionally, there are existing methods [11,10,4] that can make training and inference of networks more efficient, which can be integrated into our searching pipeline. We will keep improving the efficiency in the future work.