# NICO<sup>++</sup>: Towards Better Benchmarking for Domain Generalization

Xingxuan Zhang<sup>†</sup>, Yue He<sup>†</sup>, Renzhe Xu, Han Yu, Zheyan Shen, Peng Cui\*

Department of Computer Science, Tsinghua University

xingxuanzhang@hotmail.com, heyue18@mails.tsinghua.edu.cn, xrz199721@gmail.com, yuh21@mails.tsinghua.edu.cn, shenzy17@mails.tsinghua.edu.cn, cuip@tsinghua.edu.cn

#### **Abstract**

Despite the remarkable performance that modern deep neural networks have achieved on independent and identically distributed (I.I.D.) data, they can crash under distribution shifts. Most current evaluation methods for domain generalization (DG) adopt the leave-one-out strategy as a compromise on the limited number of domains. We propose a large-scale benchmark with extensive labeled domains named NICO $^{++\ddagger}$  along with more rational evaluation methods for comprehensively evaluating DG algorithms. To evaluate DG datasets, we propose two metrics to quantify covariate shift and concept shift, respectively. Two novel generalization bounds from the perspective of data construction are proposed to prove that limited concept shift and significant covariate shift favor the evaluation capability for generalization. Through extensive experiments, NICO $^{++}$  shows its superior evaluation capability compared with current DG datasets and its contribution in alleviating unfairness caused by the leak of oracle knowledge in model selection.

### 1 Introduction

Machine learning has illustrated its excellent capability in a wide range of areas [Kipf and Welling, 2016; Simonyan and Zisserman, 2014; Young et al., 2018]. Most current algorithms minimize the empirical risk in training data relying on the assumption that training and test data are independent and identically distributed (I.I.D.). However, this ideal hypothesis is hardly satisfied in real applications, especially those high-stake applications such as healthcare [Castro et al., 2020; Miotto et al., 2018], autonomous driving [Alcorn et al., 2019; Dai and Van Gool, 2018; Levinson et al., 2011] and security systems [Berman et al., 2019], owing to the limitation of data collection and intricacy of the scenarios. The distribution shift between training and test data may lead to the unreliable performance of most current approaches in practice. Hence, instead of generalization within the training distribution, the ability to generalize under distribution shift, namely domain generalization (DG) [Wang et al., 2021; Zhou et al., 2021a], is of more critical significance in realistic scenarios.

<sup>&</sup>lt;sup>†</sup>Equal contribution

<sup>\*</sup>Corresponding Author

<sup>&</sup>lt;sup>‡</sup>The dataset can be found at https://www.dropbox.com/sh/u2bq2xo8sbax4pr/AADbhZJAy0AAbap76cg\_XkAfa?dl=0. The Github repository for the paper is at https://github.com/xxgege/NICO-plus.

In the field of computer vision, benchmarks that provide the common ground for competing approaches often play a role of catalyzer promoting the advance of research [Deng et al., 2009]. An advanced DG benchmark should provide sufficient diversity in distributions for both training and evaluating DG algorithms [Xu et al., 2020; Volpi et al., 2018] while ensuring essential common knowledge of categories for inductive inference across domains [Huang et al., 2020; Zhao et al., 2019; Ilse et al., 2020]. The first property drives generalization challenging, and the second ensures the solvability [Ye et al., 2021]. This requires adequate distinct domains and instructive features for each category shared among all domains.

Current DG benchmarks, however, either lack sufficient domains (e.g., 4 domains in PACS [Li et al., 2017], VLCS [Fang et al., 2013] and Office-Home [Venkateswara et al., 2017] and 6 in DomainNet [Peng et al., 2019]) or too simple or limited to simulating significant distribution shifts in real scenarios [Ganin and Lempitsky, 2015; Arjovsky et al., 2019; Hendrycks and Dietterich, 2019]. To enrich the diversity and perplexing distribution shifts in training data as much as possible, most of the current evaluation methods for DG adopt the leave-one-out strategy, where one domain is considered as test domain and the others for training. This is not an ideal evaluation for generalization but a compromise due to the limited number of domains in current datasets, which impairs the evaluation capability since the model is tested only on one specific distribution instead of multiple unseen distributions every time after training.

To benchmark DG methods comprehensively and simulate real scenarios where a trained model may encounter any possible test data while providing sufficient diversity in the training data, we construct a large-scale DG dataset named NICO<sup>++</sup> with extensive domains and two protocols supported by aligned and flexible domains across categories, respectively, for better evaluation. Our dataset consists of 80 categories, 10 aligned common domains for all categories, 10 unique domains specifically for each category, and more than 200,000 images. Abundant diversity in both domain and category supports flexible assignments for training and test, controllable degree of distribution shifts, and extensive evaluation on multiple target domains. Images collected from real-world photos and consistency within category concepts provide sufficient common knowledge for recognition across domains on NICO<sup>++</sup>.

To evaluate DG datasets in depth, we investigate distribution shift on images (covariate shift) and common knowledge for category discrimination across domains (concept agreement) within them. Formally, we present quantification for covariate shift and the opposite of concept agreement, namely concept shift, via two novel metrics. We propose two novel generalization bounds and analyze them from the perspective of data construction instead of models. Through these bounds, we prove that limited concept shift and significant covariate shift favor the evaluation capability for generalization.

Moreover, a critical yet common problem in DG is the model selection and the potential unfairness in the comparison caused by leveraging the knowledge of target data to choose hyperparameters that favors test performance [Gulrajani and Lopez-Paz, 2021; Arpit et al., 2021]. This issue is exacerbated by the notable variance of test performance with various algorithm irrelevant hyperparameters on current DG datasets. Intuitively, strong and unstable concept shift such as confusing mapping relations from images to labels across domains embarrasses training convergence and enlarges the variance.

We conduct extensive experiments on three levels. First, we evaluate  $NICO^{++}$  and current DG datasets with the proposed metrics and show the superiority of  $NICO^{++}$  in evaluation capability. Second, we conduct copious experiments on  $NICO^{++}$  to benchmark current representative methods with the proposed protocols. Results show that the room for improvement of generalization methods on  $NICO^{++}$  is spacious. Third, we show that  $NICO^{++}$  helps alleviate the issue by squeezing the possible improvement space of oracle leaking and contributes as a fairer benchmark

to the evaluation of DG methods, which meets the proposed metrics.

#### 2 Related Works

In this section, we review the literature related to this paper, including benchmark datasets and domain generalization methods.

Benchmark Datasets. After the high-speed development benefited from the datasets, like PAS-CAL VOC [Everingham et al., 2015], ImageNet [Deng et al., 2009] and MSCOCO [Lin et al., 2014], in IID scenarios, a range of image datasets have been raised for the research of domain generalization in visual recognition. The first branch modifies traditional image datasets with synthetic transformations, such as special data selection policies, perturbations or interventions, to simulate distribution shifts, typically including the ImageNet variants [Hendrycks et al., 2021a; Hendrycks and Dietterich, 2019; Hendrycks et al., 2021b], MNIST variants [Arjovsky et al., 2019; Ghifary et al., 2015] and Waterbirds [Sagawa et al., 2019]. Another branch considers collecting data coming from different source domains, including PACS [Li et al., 2017], Office-Home [Venkateswara et al., 2017], WILDS [Koh et al., 2021], DomainNet [Peng et al., 2019], Terra Incognita [Beery et al., 2018], NICO [He et al., 2021], and VLCS [Fang et al., 2013]. In specific scenarios, Camelyon17 [Bandi et al., 2018] has tissue slides sampled and post-processed in different hospitals; FMoW [Christie et al., 2018] contains the satellites in distinct time and locations. However, these datasets utilize a simple criterion to distinguish distributions, e.g. image style, not enough to cover the complexity in reality. In addition, the domains of most current DG datasets are limited, leading to inadequate diversity in training or test data. iWildCam [Beery et al., 2021], a large-scale dataset, takes pictures of wild animals with cameras at different locations and produces realistic distributional shifts. But it lacks the ability to control the strength of distribution shift to simulate diverse DG settings. The last version of NICO [He et al., 2021] is insufficient to support some typical settings such as DA and DG since the domains are not aligned across categories.

Domain Generalization. There are several streams of literature studying the domain generalization problem in vision. With extra information on test domains, domain adaptation methods [Ben-David et al., 2006; Fang et al., 2020; Ghafoorian et al., 2017; Sener et al., 2016; Sugiyama et al., 2007a,b; Tahmoresnezhad and Hashemi, 2017; Xu et al., 2021a; Zhang et al., 2016] show effectiveness in addressing the distribution shift problems. By contrast, domain generalization aims to learn models that generalize well on unseen target domains while only data from several source domains are accessible. According to [Shen et al., 2021], DG methods can be divided into three branches, including representation learning [Blanchard et al., 2017, 2011; Gan et al., 2016; Grubinger et al., 2015; Jin et al., 2021; Muandet et al., 2013; Nam and Kim, 2018; Ghifary et al., 2016; Hu et al., 2020], training strategies [Ding and Fu, 2017; Wang et al., 2020; Segu et al., 2020; Mancini et al., 2018; Zhang et al., 2021b; Liao et al., 2020; Carlucci et al., 2019; Ryu et al., 2019; Li et al., 2019; Huang et al., 2020], and data augmentation methods [Yue et al., 2019; Tobin et al., 2017; Peng et al., 2018; Khirodkar et al., 2019; Tremblay et al., 2018; Prakash et al., 2019; Shankar et al., 2018; Volpi et al., 2018; Zhou et al., 2020]. More comprehensive surveys on domain generalization methods can be found in [Wang et al., 2021; Zhou et al., 2021b].

# 3 NICO<sup>++</sup>: Domain-Extensive Large Scale Domain Generalization Benchmark

In this section, we introduce a novel large-scale domain generalization benchmark NICO $^{++}$ , which contains extensive domains and categories. Similar to the original version of NICO [He et al., 2021], each image in NICO $^{++}$  consists of two kinds of labels, namely the category label and the domain label. The category labels correspond to the objective concept (*e.g.*, cat and dog) while the domain labels represent other visual information (*e.g.*, on grass, in water) in the images. To boost the heterogeneity in the dataset to support the thorough evaluation of generalization ability in domain generalization scenarios, we greatly enrich the types of categories and domains and collect a larger amount of images in NICO $^{++}$ .

#### 3.1 Constructions of the Category / Domain Labels

We first select 80 categories and then build 10 common and 10 category-specific domains upon them. We provide detailed discussions on the selection of the categories and domains in Appendix.

**Categories.** Total 80 categories are provided with a hierarchical structure in NICO<sup>++</sup>. Four broad categories *Animal, Plant, Vehicle*, and *Substance* lie on the top level. For each of *Animal, Plant*, and *Vehicle*, there exist narrow categories derived from it (e.g., *felida* and *insect* belong to *Animal*) in the middle level. Finally, 80 concrete categories are assigned to their super-category respectively. The hierarchical structure ensures the diversity and balance<sup>1</sup> of categories in NICO<sup>++</sup>, which is vital to simulate realistic domain generalization scenarios in wild environments. Detailed category structure is in Appendix.

**Common domains.** Towards the settings of domain generalization or domain adaption, we design 10 common domains that are aligned across all categories. Each of the selected common domains refers to a family of concrete contexts with similar semantics so that they are general and common enough to generate meaningful combinations with all categories. For example, the common domain *water* contains contexts of *swimming*, *in pool*, *in river*, etc. Comparison between common domains in NICO<sup>++</sup> and domains in current DG datasets is in Appendix.

Unique domains. To increase the number of domains and support the flexible DG scenarios where the training domains are not aligned with respect to categories, we further attain unique domains specifically for each of the 80 categories. We select the unique domains according to the following conditions: 1) they are different from the common domains; 2) they can include various concepts, such as attributes (e.g. action, color), background, camera shooting angle, and accompanying objects, etc.; 3) different types of them hold a balanced proportion for diversity.

#### 3.2 Data Collection and Statistics

NICO<sup>++</sup> has 10 common domains, covering nature, season, humanity and illumination, for total 80 categories, and 10 unique domains for each category. The capacity of most common domains and unique domains is at least 200 and 50, respectively. The images from most domains are collected by searching a combination of a category name and a phrase extend from the domain name (e.g. "dog sitting on grass" for the category *dog* and the domain *grass*). Over 32,000 combinations are adopted

<sup>&</sup>lt;sup>1</sup>The ratio of the number of categories in *Animal*, *Plant*, *Vehicle* and *Substance* is 40 : 12 : 14 : 14.

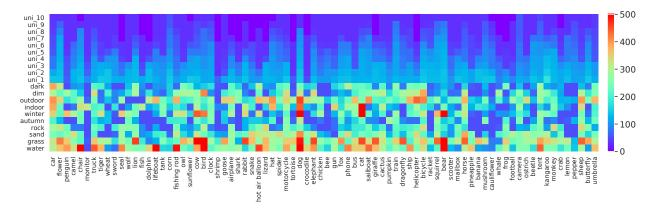


Figure 1: Statistical overview of NICO<sup>++</sup>. The figure shows the number of instances in each domain and each category. The horizontal axis is for categories and the vertical axis for domains. The color of each bin corresponds to the number of instances in each (*category*, *domain*) pair. The 10 domains at the bottom are common domains and identical for all categories, while the 10 at the top are unique domains that vary across categories and are represented with {uni\_1, uni\_1, ..., uni\_10}.

for searching images. The downloaded data contain a large portion of outliers that require artificial annotations. Each image is assigned to two annotators and passes the selection when agreed by both annotators. After the annotation process, 232.4k images are selected from over 1.0 million images downloaded from the search engines.

The scale of NICO<sup>++</sup> is enormous enough to support the training of deep convolutional networks (*e.g.*, ResNet-50) from scratch in types of domain generalization scenarios. A statistical overview of the dataset is shown Figure 1.

# 4 Covariate Shift and Concept Shift

Consider a dataset with data points sampled from a joint distribution P(X,Y) = P(Y|X)P(X). Distribution shift within the dataset can be caused by the shift on P(X) (*i.e.*, covariate shift) and shift on P(Y|X) (*i.e.*, concept shift) [Shen et al., 2021]. We give quantification for these two shifts in any labeled dataset and analyze the preference of them from a perspective of the DG benckmark via presenting two generalization bounds for multi-class classification. Then we evaluate NICO<sup>++</sup> and current DG datasets empirically with the proposed metrics and show the superiority of NICO<sup>++</sup>.

**Notations** We use  $\mathcal{X}$  and  $\mathcal{Y}$  to denote the space of input X and outcome Y, respectively. We use  $\Delta_{\mathcal{Y}}$  to denote a distribution on  $\mathcal{Y}$ . A domain d corresponds to a distribution  $\mathcal{D}_d$  on  $\mathcal{X}$  and a labeling function  $f_d: \mathcal{X} \to \Delta_{\mathcal{Y}}$ . The training and test domains are specified by  $(\mathcal{D}_{tr}, f_{tr})$  and  $(\mathcal{D}_{te}, f_{te})$ , respectively. We use  $p_{tr}(x)$  and  $p_{te}(x)$  to denote the probability density function on training and test domains. Let  $\ell: \Delta_{\mathcal{Y}} \times \Delta_{\mathcal{Y}} \to \mathbb{R}_+$  define a loss function over  $\Delta_{\mathcal{Y}}$  and  $\mathcal{H}$  define a function class mapping  $\mathcal{X}$  to  $\Delta_{\mathcal{Y}}$ . For any hypotheses  $h_1, h_2 \in \mathcal{H}$ , the expected loss  $\mathcal{L}_{\mathcal{D}}(h_1, h_2)$  for distribution  $\mathcal{D}$  is given as  $\mathcal{L}_{\mathcal{D}}(h_1, h_2) = \mathbb{E}_{x \sim \mathcal{D}}\left[\ell(h_1(x), h_2(x))\right]$ . To simplify the notations, we use  $\mathcal{L}_{tr}$  and  $\mathcal{L}_{te}$  to denote the expected loss  $\mathcal{L}_{\mathcal{D}_{tr}}$  and  $\mathcal{L}_{\mathcal{D}_{te}}$  in training and test domain, respectively. In addition, we use  $\varepsilon_{tr}(h) = \mathcal{L}_{tr}(h, f_{tr})$  and  $\varepsilon_{te}(h) = \mathcal{L}_{te}(h, f_{te})$  to denote the loss of a function  $h \in \mathcal{H}$  w.r.t. to the true labeling function  $f_{tr}$  and  $f_{te}$ , respectively.

<sup>&</sup>lt;sup>2</sup>We use  $\Delta_{\mathcal{Y}}$  here to denote that the labeling function may not be deterministic. This formulation also includes deterministic labeling function cases.

## 4.1 Metrics for Covariate shift and Concept shift

The distribution shift between the training domain  $(\mathcal{D}_{tr}, f_{tr})$  and test domain  $(\mathcal{D}_{te}, f_{te})$  can be decomposed into covariate shift (*i.e.*, shift between  $\mathcal{D}_{tr}$  and  $\mathcal{D}_{te}$ ) and concept shift (*i.e.*, shift between  $f_{tr}$  and  $f_{te}$ ). We propose the following metrics to measure the covariate shift and concept shift.

**Definition 4.1** (Metrics for covariate shift and concept shift). Let  $\mathcal{H}$  be a set of functions mapping  $\mathcal{X}$  to  $\Delta_{\mathcal{Y}}$  and let  $\ell: \Delta_{\mathcal{Y}} \times \Delta_{\mathcal{Y}} \to \mathbb{R}_+$  define a loss function over  $\Delta_{\mathcal{Y}}$ . For the two domains  $(\mathcal{D}_{tr}, f_{tr})$  and  $(\mathcal{D}_{te}, f_{te})$ , then

- the covariate shift is measured as the discrepancy distance [Mansour et al., 2009] (provided in Definition 4.2) between  $\mathcal{D}_{tr}$  and  $\mathcal{D}_{te}$  under  $\mathcal{H}$  and  $\ell$ , *i.e.*,

$$\mathcal{M}_{cov}\left(\mathcal{D}_{tr}, \mathcal{D}_{te}; \mathcal{H}, \ell\right) \triangleq disc\left(\mathcal{D}_{tr}, \mathcal{D}_{te}; \mathcal{H}, \ell\right), \tag{1}$$

- the concept shift is measured as the maximum / minimum loss when using  $f_{tr}$  on the test domain or using  $f_{te}$  on the training domain, *i.e.*,

$$\begin{cases}
\mathcal{M}_{\text{cpt}}^{\min}\left(\mathcal{D}_{\text{tr}}, \mathcal{D}_{\text{te}}, f_{\text{tr}}, f_{\text{te}}; \ell\right) \triangleq \min\left\{\mathcal{L}_{\text{tr}}(f_{\text{tr}}, f_{\text{te}}), \mathcal{L}_{\text{te}}(f_{\text{tr}}, f_{\text{te}})\right\}, \\
\mathcal{M}_{\text{cpt}}^{\max}\left(\mathcal{D}_{\text{tr}}, \mathcal{D}_{\text{te}}, f_{\text{tr}}, f_{\text{te}}; \ell\right) \triangleq \max\left\{\mathcal{L}_{\text{tr}}(f_{\text{tr}}, f_{\text{te}}), \mathcal{L}_{\text{te}}(f_{\text{tr}}, f_{\text{te}})\right\}.
\end{cases} \tag{2}$$

**Remark.** We introduce two metrics for concept shift terms in Equation 2 because they both provide meaningful characterizations of the concept shift. In addition, both  $\mathcal{M}_{\mathrm{cpt}}^{\min}$  and  $\mathcal{M}_{\mathrm{cpt}}^{\max}$  have close connections with DG performance as shown in Theorem 4.2 and Theorem 4.3 in Section 4.2. The covariate shift is widely discussed in recent literature [Duchi et al., 2020; Ruan et al., 2021; Shen et al., 2021] yet none of them give the quantification with function discrepancy, which favors the analysis of DG performance and shows remarkable properties when  $\mathcal{H}$  is large (such as the function space supported by current deep models). The concept shift can be considered as the discrepancy between the labeling rule  $f_{\mathrm{tr}}$  on the training data and the labeling rule  $f_{\mathrm{te}}$  on the test data. Intuitively, consider that a circle in the training data is labeled as class A in training domains and class B in test domains, models can hardly learn the labeling function on the test data (mapping the circle to class B) without knowledge about test domains.

The discrepancy distance mentioned above is defined as follows.

**Definition 4.2** (Discrepancy Distance [Mansour et al., 2009]). Let  $\mathcal{H}$  be a set of functions mapping  $\mathcal{X}$  to  $\Delta_{\mathcal{Y}}$  and let  $\ell: \Delta_{\mathcal{Y}} \times \Delta_{\mathcal{Y}} \to \mathbb{R}_+$  define a loss function over  $\Delta_{\mathcal{Y}}$ . The discrepancy distance disc  $(\mathcal{D}_1, \mathcal{D}_2; \mathcal{H}, \ell)$  between two distributions  $\mathcal{D}_1$  and  $\mathcal{D}_2$  over  $\mathcal{X}$  is defined by

$$\operatorname{disc}\left(\mathcal{D}_{1}, \mathcal{D}_{2}; \mathcal{H}, \ell\right) \triangleq \sup_{h_{1}, h_{2} \in \mathcal{H}} \left| \mathcal{L}_{\mathcal{D}_{1}}(h_{1}, h_{2}) - \mathcal{L}_{\mathcal{D}_{2}}(h_{1}, h_{2}) \right|. \tag{3}$$

We give formal analysis of metrics for covariate shift ( $\mathcal{M}_{cov}$ ) and concept shift ( $\mathcal{M}_{cpt}^{min}/\mathcal{M}_{cpt}^{max}$ ) below and the graphical explanation is shown in Figure 2.

The covariate shift term  $\mathcal{M}_{cov}$ . When the capacity of function class  $\mathcal{H}$  is large enough and  $\ell$  is bounded,  $\mathcal{M}_{cov}$  is in terms of the  $\ell_1$  distance between two distributions, given by the following proposition.

**Proposition 4.1.** Let  $\mathcal{H}$  be the set of all functions mapping  $\mathcal{X}$  to  $\Delta_{\mathcal{Y}}$  and the range of the loss function is [0, M], then for any two distributions  $\mathcal{D}_{tr}$  and  $\mathcal{D}_{te}$  on  $\mathcal{X}$  with probability density function  $p_{tr}$  and  $p_{te}$  respectively,

$$\mathcal{M}_{\text{cov}}\left(\mathcal{D}_{tr}, \mathcal{D}_{te}; \mathcal{H}, \ell\right) = \frac{M}{2} \ell_1\left(\mathcal{D}_{tr}, \mathcal{D}_{te}\right) = \frac{M}{2} \int_{\mathcal{X}} |p_{tr}(x) - p_{te}(x)| \, \mathrm{d}x. \tag{4}$$

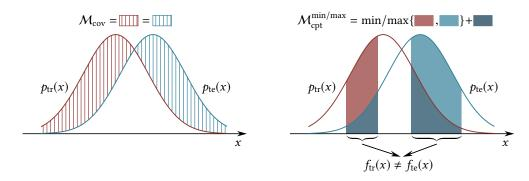


Figure 2: Graphical explanations of our proposed metric  $\mathcal{M}_{cov}$  and  $\mathcal{M}_{cpt}^{min}/\mathcal{M}_{cpt}^{max}$  when  $\mathcal{H}$  is the set of all functions mapping  $\mathcal{X}$  to  $\Delta_{\mathcal{Y}}$  and  $\ell$  is the 0-1 loss.

It is clear that the covariate shift metric  $\mathcal{M}_{cov}$  is determined by the accumulated bias between the distribution  $\mathcal{D}_{tr}$  and  $\mathcal{D}_{te}$  defined on  $\mathcal{X}$  and without contribution from  $\mathcal{Y}$ , which meets the definition of covariate shift.

The concept shift term  $\mathcal{M}_{\mathrm{cpt}}^{\min}$  and  $\mathcal{M}_{\mathrm{cpt}}^{\max}$ . When  $\ell$  is set as the 0-1 loss, *i.e.*, the loss  $\ell(f_{\mathrm{tr}}(x), f_{\mathrm{te}}(x))$  is 0 if and only if  $f_{\mathrm{tr}}(x) = f_{\mathrm{te}}(x)$ ,  $\mathcal{M}_{\mathrm{cpt}}^{\min}$  and  $\mathcal{M}_{\mathrm{cpt}}^{\max}$  can be written as follows.

$$\mathcal{M}_{\text{cpt}}^{\min} = \min \left\{ \int_{\mathcal{X}} \mathbb{I}[f_{\text{tr}}(x) \neq f_{\text{te}}(x)] p_{\text{tr}}(x) dx, \int_{\mathcal{X}} \mathbb{I}[f_{\text{tr}}(x) \neq f_{\text{te}}(x)] p_{\text{te}}(x) dx \right\}$$

$$\mathcal{M}_{\text{cpt}}^{\max} = \max \left\{ \int_{\mathcal{X}} \mathbb{I}[f_{\text{tr}}(x) \neq f_{\text{te}}(x)] p_{\text{tr}}(x) dx, \int_{\mathcal{X}} \mathbb{I}[f_{\text{tr}}(x) \neq f_{\text{te}}(x)] p_{\text{te}}(x) dx \right\}$$
(5)

Here  $\mathbb{I}[f_{tr}(x) \neq f_{te}(x)]$  is an indicator function on whether  $f_{tr}(x) \neq f_{te}(x)$ . Intuitively, the two terms in the min/max functions represent the probabilities of inconsistent labeling function in training and test domains.  $\mathcal{M}_{cpt}^{min}$  and  $\mathcal{M}_{cpt}^{max}$  further take the minimal and maximal value of the two probabilities, respectively. It is rational that the concept shift is actually the integral of  $p_{tr}(x)$  (or  $p_{te}(x)$ ) over any points x where its corresponding label on training data differs from that on test data. In practice, we estimate  $f_{tr}$  and  $f_{te}$  with models trained on source domains and target domains, respectively. More discussion and comparison of discrepancy distance and other metrics for distribution distance is in Appendix.

#### 4.2 Dataset Evaluation with the Metrics

To use the covariate shift metric  $\mathcal{M}_{cov}$  and concept shift metrics  $\mathcal{M}_{cpt}^{min}$ ,  $\mathcal{M}_{cpt}^{max}$  for dataset evaluation, we show that larger covariate shift and smaller concept shift favors a discriminative domain generalization benchmark. Intuitively, the critical point of datasets for domain generalization lies in 1) significant covariate shift between domains that drives generalization challenging [Quiñonero-Candela et al., 2008] and 2) common knowledge about categories across domains on which models can rely on to conduct valid predictions on unseen domains [Zhao et al., 2019; Ilse et al., 2020]. The common knowledge requires the alignment between labeling functions of source domains and target domains, *i.e.*, a moderate concept shift. When there is a strong inconsistency between labeling rules on training and test data, the classification loss instructing biased connections between visual features and concepts is misleading for generalization to test data. Thus models can hardly learn strong predictors for test data without knowledge of test domain.

To analyze the intuitions theoretically, we first propose an upper bound for the expected loss in the test domain for any hypothesis  $h \in \mathcal{H}$ .

**Theorem 4.2.** Suppose the loss function  $\ell$  is symmetric and obeys the triangle inequality. Suppose  $f_{tr}$ ,  $f_{te} \in \mathcal{H}$ . Then for any hypothesis  $h \in \mathcal{H}$ , the following holds

$$\varepsilon_{te}(h) \le \varepsilon_{tr}(h) + \mathcal{M}_{cov}(\mathcal{D}_{tr}, \mathcal{D}_{te}; \mathcal{H}, \ell) + \mathcal{M}_{cot}^{min}(\mathcal{D}_{tr}, \mathcal{D}_{te}, f_{tr}, f_{te}; \ell).$$
(6)

Remark. Theorem 4.2 is closely related to generalization bounds in domain adaptation (DA) literature [Ben-David et al., 2006; Zhang et al., 2019; Zhao et al., 2019; Zhang et al., 2020]. In detail, [Ben-David et al., 2006] first studied the generalization bound from a source domain to a target domain in binary classification problems and [Zhang et al., 2019, 2020] further extended the results to multi-class classification problems. However, the bounds in their results depend on a specific term  $\lambda^* \triangleq \min_{h \in \mathcal{H}} \varepsilon_{tr}(h) + \varepsilon_{te}(h)$ , which is conservative and relatively loose and can not be measured as concept shift directly [Zhao et al., 2019]. As a result, [Zhao et al., 2019] developed a bound which explicitly takes concept shift (termed as conditional shift by them) into account. However, their results are only applied to binary classifications and  $\ell_1$  loss function. By contrast, Theorem 4.2 can be applied to multi-class classifications problems and any loss functions that are symmetric and obeys the triangle inequality.

Theorem 4.2 quantitatively gives an estimation about the biggest gap between the performance of a model on training and test data. If we consider  $\mathcal{H}$  as a set of deep models trained on training data with different learning strategies, the estimation indicates the upper bound of range in which their performance varies. If we consider h as a model that fits training data, the bound gives an estimation of how much the distribution shift of the dataset contributes to the performance drop between training and test data.

Furthermore, we propose a lower bound for the expected loss in the test domain for any hypothesis  $h \in \mathcal{H}$  to better understand how the proposed metrics  $\mathcal{M}_{cpt}$  and  $\mathcal{M}_{cov}$  affects discrimination ability of datasets.

**Theorem 4.3.** Suppose the loss function  $\ell$  is symmetric and obeys the triangle inequality. Suppose  $f_{tr}$ ,  $f_{te} \in \mathcal{H}$ . Then for any hypothesis  $h \in \mathcal{H}$ , the following holds

$$\varepsilon_{te}(h) \ge \mathcal{M}_{cpt}^{max}(\mathcal{D}_{tr}, \mathcal{D}_{te}, f_{tr}, f_{te}; \ell) - \mathcal{M}_{cov}(\mathcal{D}_{tr}, \mathcal{D}_{te}; \mathcal{H}, \ell) - \varepsilon_{tr}(h).$$
(7)

As shown in Theorem 4.3, for any hypothesis  $h \in \mathcal{H}$ , the term  $(\mathcal{M}_{cpt} - \mathcal{M}_{cov})$  determines the lower bound of the test loss and further determines the upper bound of the test performance of h. The bound is critical to evaluate a dataset since the performance of any well-trained model on test data is upper bounded by the properties (concept shift and covariate shift) of the dataset, disregarding how the model is designed or learned. Specifically, consider the stop training condition of a any possible model h is that the loss on the training data is smaller than  $\gamma$ , which is rational with most of current training strategies, the performance of the model on test data is upper bounded by  $\gamma - \mathcal{M}_{cpt} + \mathcal{M}_{cov}$ , which is irrelevant to the choice of h and the learning protocol. Intuitively, when the discrepancy between labeling functions between training and test data, the better the model fits training data, the worse it generalizes to test domains. Conversely, with more aligned labeling functions, the common knowledge between training and test data is richer and more instructive, so that the ceiling of generalization is higher. Moreover, the covariate shift  $\mathcal{M}_{cov}$  contributes positively to the upper bound of the test performance, given that the concept shift  $\mathcal{M}_{cpt}$  can be considered as integral of probability density  $p_{tr}(x)$  (or  $p_{te}(x)$ ) over points with unaligned labeling functions, where the covariate shift  $\mathcal{M}_{cov}$  helps to counteract the impact of labeling mismatch.

Table 1: Results of estimated covariate shift and concept shift of NICO<sup>++</sup> and current DG datasets.  $\uparrow$  donates that the higher the metric is, the better and  $\downarrow$  is the opposite. The best results of all datasets are highlighted with the bold font.

	I.I.D.	PACS	DomainNet	VLCS	Office-Home	MNIST-M	NICO <sup>++</sup>
$\mathcal{M}_{ ext{cov}}\uparrow$	0	$0.325(\pm 0.053)$	$0.302(\pm 0.039)$	$0.256(\pm 0.041)$	$0.238(\pm 0.049)$	$0.225(\pm 0.034)$	$0.338 (\pm 0.031)$
$\mathcal{M}_{ ext{cpt}}^{ ext{min}}\downarrow$	0	$0.434(\pm 0.023)$	$0.247(\pm 0.055)$	$0.303(\pm 0.064)$	$0.353(\pm 0.086)$	$0.243(\pm 0.048)$	$0.152(\pm 0.034)$
$\mathcal{M}_{ ext{cpt}}^{ ext{max}}\downarrow$	0	$0.537 (\pm 0.054)$	$0.612(\pm 0.057)$	$0.523(\pm 0.044)$	$0.505(\pm 0.084)$	$0.449(\pm 0.030)$	$0.192(\pm 0.040)$

As a result, the drop given by Theorem 4.3 is unsolvable for algorithms but modifiable by suppressing the concept shift or enhancing the covariate shift. To better evaluate generalization ability, an DG benchmark requires small concept shift and large covariate shift. The empirical versions of Theorem 4.2 and Theorem 4.3 are provided in Appendix.

#### 4.3 Empirical Evaluation

We compare NICO<sup>++</sup> with current DG datasets in both covariate shift  $\mathcal{M}_{cov}$  and concept shift  $\mathcal{M}_{cpt}^{min}$ ,  $\mathcal{M}_{cpt}^{max}$ .

For the covariate shift term, we first train two models from scratch jointly by optimizing the following two objective function, namely

$$\mathcal{L}_{\text{disc}}^{(1)} = \mathcal{L}_{\mathcal{D}_{\text{tr}}}(h_1, h_2) - \mathcal{L}_{\mathcal{D}_{\text{te}}}(h_1, h_2), \quad \mathcal{L}_{\text{disc}}^{(2)} = \mathcal{L}_{\mathcal{D}_{\text{tr}}}(h_1, h_2) - \mathcal{L}_{\mathcal{D}_{\text{te}}}(h_1, h_2).$$
(8)

We take the bigger one of the absolute value of  $\mathcal{L}_{disc}^{(1)}$  and  $\mathcal{L}_{disc}^{(2)}$  as the final indicator for covariate shift  $\mathcal{M}_{cov}$ . We adopt raw ResNet50 [He et al., 2016] as the model for NICO<sup>++</sup>, PACS, DomainNet, VLCS, and Office-Home and shallower CNNs (the structure is shown in Appendix) for MNIST-M [Ganin and Lempitsky, 2015] as its image size is small. For a fair comparison, we randomly select 2 domains as the source and 2 domains as the target for all datasets. Since there are only 5 categories in VLCS, we randomly select 5 categories from each domain for each run and report the average of 5 runs. Source and target domains from different datasets are set to approximately the same capacity of images. The learning rate for all models is set to 0.1, batch size is 64, and the number of training epoch is 20.

For the concept shift, we estimate  $f_{tr}$  and  $f_{te}$  with models that fit the source set and target set, respectively. Specifically, we learn two models on the source and target set of a given dataset, respectively, with the objective of category recognition and each of them on both source and target data. More details of implementation can be found in Appendix.

Results are shown in Table 1. Concept shift on NICO<sup>++</sup> is significantly lower than other datasets, indicating more aligned labeling rules across domains and more instructive common knowledge of categories can be learned by models. The covariate shifts of NICO<sup>++</sup>, PACS, and DomainNet are comparable, which demonstrates that the distribution shift on images caused by the background can be as strong as style shifts. It is worthy to notice that the term  $\mathcal{M}_{cpt} - \mathcal{M}_{cov}$  in Theorem 4.3 is larger than 0 on current DG datasets while lower than 0 on NICO<sup>++</sup>, indicating that the drop caused by a shift of labeling function across domains is significant enough to damage the upper generalization bound while the common knowledge across domains in NICO<sup>++</sup> is sufficient for models to approach the oracle performance.

# 5 Experiments

Inspired by [Zhang et al., 2021a], we present two evaluation settings, namely *classic domain generalization* and *flexible domain generalization* and perform extensive experiments on both settings. We design experimental settings to evaluate current DG methods on NICO<sup>++</sup> and illustrate how NICO<sup>++</sup> contributes to filling in the evaluation on generalization to multiple unseen domains. Due to space limitations, we only report major results, and more experiments and implementation details are provided in Appendix.

#### 5.1 Evaluation Metrics for Algorithms

Despite the fact that the widely adopted evaluation methods in DG effectively shows the generalization ability of models to the unseen target domain, they fail to sufficiently simulate real scenarios in application. For example, the most popular evaluation method, namely leave-one-out evaluation [Li et al., 2017; Shen et al., 2021], tests models on a single target domain for each training process, while in real applications, a trained model is required to be reliable under any possible scenarios with various data distributions. The compromise on the limitation of domain numbers in current benchmarks, including PACS, VLCS, DomainNet, Office-Home, can be addressed by NICO<sup>++</sup> with sufficient aligned and unique domains. The superiority supports designing more realistic evaluation metrics to test models' generalization ability comprehensively.

We consider three simple metrics to evaluate DG algorithm, namely average accuracy, overall accuracy, and the standard deviation of accuracy across domains. The metrics are defined as follows.

Average = 
$$\frac{1}{K} \sum_{k=1}^{K} \operatorname{acc}_{k}$$
, Overall =  $\frac{1}{\sum_{k=1}^{K} N_{k}} \sum_{k=1}^{K} N_{k} \operatorname{acc}_{k}$ ,
$$\operatorname{Std} = \sqrt{\frac{1}{K-1} \sum_{k=1}^{K} (\operatorname{acc}_{k} - \operatorname{Average})^{2}}.$$
(9)

Here K is the number of domains in the test data,  $N_k$  is the number of samples in the k-th domain, and  $\operatorname{acc}_k$  is the prediction accuracy in the k-th domain. The metric Average is widely used in the literature of DG, where both training and test domains for different categories are aligned. The metric Overall is more reasonable when the domains can be various for different categories or the test data are a mixture of unknown domains, and thus the accuracy for each domain is incalculable. The metric Std indicates the standard deviation of the performance across different domains. Since learning models that are consistently reliable in any possible environment is the target of DG and many methods are designed to learn invariant representations [Ganin et al., 2016], Std is rational and instructive. Please note that Std is insignificant in the leave-one-out evaluation method where models tested on different target domains are trained on different combinations of source domains, while domains of NICO<sup>++</sup> are rich enough to evaluate models on various target domains with fixed source domains.

#### 5.2 Benchmark for Classic Domain Generalization

The common domains in NICO<sup>++</sup> are consistent for all categories, which supports the experimental designs of DG with aligned domains. They can be further grouped into 3 clusters with respect to the kind of distribution shift (detailed discussions are in Appendix), namely location (e.g., indoor or outdoor), background (e.g., around water or on grass), and time (e.g., dim or dark, winter or

Table 2: Results of the DG setting on NICO<sup>++</sup>. We report the accuracy on each target domain, overall accuracy, mean accuracy, and variance of accuracies across all target domains. We reimplement state-of-the-art unsupervised methods on DomainNet with ResNet-50 [He et al., 2016] as the backbone network for all the methods unless otherwise specified. Oracle donates the ResNet-50 trained with data sampled from the target distribution (yet none of test images is seen in the training). Ova. and Avg. indicate the overall accuracy of all the test data and the arithmetic mean of the accuracy of 3 domains, respectively. Note that they are different because the capacities of different domains are not equal. The reported results are average over three repetitions of each run. The best results of all methods are highlighted with the bold font and the second best with underlined font.

Method		Trainin	g doma	ins: G,	Wa, R, <i>A</i>	A, I, Di			Trainiı	ng doma	ains: S,	G, Wa, I	R, I, O	
	S	Wi	O	Da	Ova.	Avg.	Std	A	Wi	Da	Di	Ova.	Avg.	Std
Deepall	80.95	79.96	73.30	76.27	77.50	77.62	3.05	81.47	79.53	78.13	77.19	79.20	79.08	1.61
SWAD [Cha et al., 2021]	82.71	81.92	76.15	77.20	79.54	79.50	2.86	82.95	80.33	79.16	77.58	79.82	80.00	1.96
MMLD [Matsuura and Harada, 2020]	76.45	80.11	76.25	76.91	77.40	77.43	1.57	80.25	78.27	78.56	76.23	78.15	78.33	1.43
RSC [Huang et al., 2020]	80.07	80.22	76.67	76.14	78.37	78.27	1.88	81.22	80.61	78.45	77.60	79.42	79.47	1.49
AdaClust [Thomas et al., 2021]	79.57	78.53	71.75	74.91	76.06	76.19	3.09	80.40	78.63	76.53	75.82	77.96	77.85	1.80
SagNet [Nam et al., 2021]	80.31	79.24	72.97	75.84	76.96	77.09	2.90	80.85	79.11	77.50	76.56	78.63	78.51	1.63
EoA [Arpit et al., 2021]	82.30	81.63	75.02	78.83	79.32	<u>79.45</u>	2.87	82.88	81.14	79.57	79.10	80.76	80.67	1.48
Mixstyle [Zhou et al., 2021b]	80.74	79.59	73.80	76.39	77.51	77.63	2.73	81.02	79.20	77.67	77.25	78.87	78.78	1.48
MLDG [Li et al., 2018a]	81.46	80.28	73.73	76.92	77.96	78.10	3.02	81.88	79.95	78.74	77.79	79.71	79.59	1.53
MMD [Li et al., 2018b]	81.37	80.63	73.82	77.10	78.12	78.23	3.01	81.93	80.28	78.71	77.85	79.81	79.69	1.56
CORAL [Sun and Saenko, 2016]	82.66	81.36	74.70	78.25	79.09	79.24	3.07	82.84	81.08	79.49	78.82	80.67	80.56	1.55
StableNet [Zhang et al., 2021a]	81.52	80.36	76.17	77.29	78.85	78.84	2.18	82.56	82.21	78.35	77.46	80.12	80.15	2.27
FACT [Xu et al., 2021b]	80.83	79.66	76.30	78.05	78.61	78.71	1.71	81.37	79.39	78.06	78.58	79.37	79.35	1.26
JiGen [Carlucci et al., 2019]	81.67	80.36	76.54	78.17	79.08	79.18	1.98	81.64	79.84	78.14	78.89	79.63	79.63	1.31
GroupDRO [Sagawa et al., 2019]	81.08	79.92	73.39	76.58	77.61	77.74	3.01	81.35	79.50	78.14	77.23	79.17	79.05	1.55
IRM [Arjovsky et al., 2019]	70.59	72.02	61.83	69.28	68.33	68.43	3.93	72.96	71.52	67.31	69.43	70.25	70.31	2.14
Oracle	86.42	86.68	84.44	84.59	85.55	85.53	1.02	87.79	87.86	84.33	85.18	86.29	86.29	1.57

autumn) shift. In this section we consider two levels of distribution shift, where domains across clusters are selected for test and domains within the same cluster for test, respectively. Six domains are selected for training and the others for test and the results of current representative methods with ResNet-50 as the backbone are shown in Table 2. Models generally show better generalization when tested on a single cluster of common domains than the opposite, indicating that generalization to diverse unseen domains is more challenging. Current SOTA methods such as EoA, CORAL, and StableNet show their effectiveness, yet a significant gap between them and the oracle performance shows that the room for improvement is spacious. More splits and implementation details are in Appendix.

#### 5.3 Benchmark for Flexible Domain Generalization

Compared current DG setting where domains are aligned across categories, flexible combination of categories and domains in both training and test data can be more realistic and challenging [Zhang et al., 2021a; Shen et al., 2021]. In such cases, the level of the distribution shifts varies in different classes, requiring a strong ability of generalization to tell common knowledge of categories from various domains. We present two settings, namely *random* and *compositional*. We randomly select two domains out of common domains as dominant ones, 12 out of the remaining domains as minor ones and the other 6 domains as test data for each category for the *random* setting. There can be spurious correlations between domains and labels since a domain can be with class *A* in training data and class *B* in test data, while there can not be with class *A* in both training and test data. For the *compositional* setting, 4 domains are chosen as exclusive training domains and others as sharing domains. Then 2 domains are randomly selected from exclusive training domains as majority, 12 from sharing domains as minority and the remaining 4 in sharing domains for test. Thus there is no

Table 3: Results of the flexible DG setting on NICO<sup>++</sup>.

Method	Deepall	SWAD	MMLD	RSC	AdaClust	SagNet	EoA	MixStyle	StableNet	FACT	JiGen	Oracle
Rand.	74.19	75.62	73.25	75.20	73.39	72.79	76.22	73.47	77.37	75.34	75.44	84.60
Comp.	78.01	76.97	76.85	75.76	76.64	76.15	79.62	77.01	78.19	<u>79.39</u>	78.77	86.18
Avg.	76.10	76.30	75.05	75.48	75.02	74.47	77.92	75.24	<u>77.78</u>	77.37	<i>7</i> 7.11	85.39

Table 4: Standard deviation across epochs and seeds on different datasets.

	]	PACS		Do	mainNe	et		VLCS		Off	iceHon	ne	NI	CO++	
Method	Epoch	Seed	Gap	Epoch	Seed	Gap	Epoch	Seed	Gap	Epoch	Seed	Gap	Epoch	Seed	Gap
Deepall	0.96	0.82	2.66	0.61	0.57	0.46	0.83	0.58	3.59	0.77	0.59	0.81	0.22	0.10	0.39
SWAD	0.41	0.76	1.61	0.35	0.30	0.39	0.74	0.49	0.58	0.31	0.25	0.30	0.07	0.05	0.06
MMLD	1.68	2.02	3.25	1.03	0.50	0.85	2.33	1.12	3.97	1.25	0.47	0.56	0.25	0.10	0.15
RSC	0.76	0.81	0.93	0.55	0.35	0.56	1.02	0.61	0.80	0.85	0.37	0.89	0.18	0.05	0.10
AdaClust	1.06	1.74	1.54	0.98	0.41	0.72	1.32	1.79	1.34	1.36	1.30	0.28	0.22	0.04	0.13
SagNet	0.74	2.44	2.78	0.92	0.23	0.54	0.94	1.74	4.19	0.80	0.30	0.44	0.11	0.31	0.61
EoA	0.11	0.36	0.18	0.22	0.16	0.02	0.15	0.45	0.21	0.05	0.29	0.08	0.02	0.04	0.13
MixStyle	1.53	0.63	1.69	0.60	0.36	0.42	1.27	1.78	3.40	0.72	0.43	0.56	0.17	0.16	0.00
MLDG	0.82	1.02	1.24	0.53	0.25	0.55	1.15	1.01	4.14	1.03	0.09	0.23	0.10	0.08	0.12
MMD	1.13	2.39	0.66	0.82	0.24	0.50	1.98	1.32	3.72	0.61	0.02	1.34	0.11	0.11	0.16
CORAL	1.09	1.02	1.18	0.52	0.48	0.47	0.77	0.94	3.18	0.49	0.28	0.50	0.06	0.17	0.19
StableNet	0.90	1.25	1.03	0.34	0.71	0.82	0.86	0.69	0.88	0.44	0.21	0.48	0.09	0.05	0.09
FACT	0.31	0.46	0.52	0.14	0.16	0.37	0.64	0.85	1.17	0.21	0.27	0.68	0.06	0.19	1.09
JiGen	0.33	1.15	0.70	0.16	0.18	0.39	0.51	0.67	1.30	0.20	0.69	0.25	0.05	0.09	0.10
GroupDRO	1.27	0.96	2.09	0.96	0.37	0.54	1.18	0.85	4.93	0.63	0.47	0.55	0.16	0.10	0.16
IRM	3.77	3.02	4.14	2.17	0.89	0.00	6.00	1.74	5.77	2.10	1.59	0.00	0.90	0.54	0.00

spurious correlations between dominant domains and labels. We select all images from dominant domains and 50 images from each minor domain for training and 50 images from each test domain for test. Results are shown in Table 3. Current SOTA algorithm outperforms ERM by a noticeable margin, yet the gap to Oracle remains significant. More splits, discussions and implementation details are in Appendix.

#### 5.4 Test Variance and Model Selection

Model selection (including the choice of hyperparameters, training checkpoints and architecture variants) effects DG evaluation considerably [Arpit et al., 2021; Gulrajani and Lopez-Paz, 2021; Shen et al., 2021]. The leak of knowledge of test data in training or model selection phase is criticized yet still usual in current algorithms [Gulrajani and Lopez-Paz, 2021; Arpit et al., 2021]. This issue is exacerbated by the variance of test performance across random seeds, training iterations and other hyperparameters in that one can choose the best seed or the model from the best epoch under the guidance of released oracle validation set for a noticeable improvement. NICO<sup>++</sup> presents a feasible approach by reducing the test variance and thus decreasing the possible improvement by leveraging the leak.

As shown in Section 4, the gap between the performance of a model on training and test data is bounded by the sum of covariant shift and concept shift between source and target domains. Intuitively, test variance on NICO<sup>++</sup> is lower than other current DG datasets given that NICO<sup>++</sup> guarantees a significantly lower concept shift. Strong concept shift between source domains introduces confusing mapping relations between input X and output Y, embarrassing the convergence and enlarging the variance. Since most current deep models are optimized by stochastic gradient

descent (SGD), the test accuracy is prone to jitter as the input sequence determined by random seeds varies. Moreover, concept shift also grows the mismatch between the performance on validation data and test data, further widening the gap between target guided and source guided model selection.

Empirically, we compare the test variance and the improvement of leveraging oracle knowledge on NICO<sup>++</sup> with other datasets across various seeds and training epochs in Table 4. For the test variance across random seeds, we train 3 models for each method with 3 random seeds and calculate the test variance among them. For the test variance across epochs, we calculate the test variance of the models saved on the last 10 epochs for each random seed and show the mean value of 3 random seeds. NICO<sup>++</sup> shows a lower test variance compared with other datasets across both various random seeds and training epochs, indicating a more stable estimation of generalization ability robust to the choice of algorithm irrelevant hyperparameters. As a result, NICO<sup>++</sup> alleviates the oracle leaking issue by significantly squeezing the possible improvement space, leading to a fairer comparison for DG methods.

### 6 Conclusion

In this paper, we investigated the common grounds of advanced approaches for domain generalization in vision. To facilitate the progressive research, we proposed a context-extensive large-scale benchmark named NICO<sup>++</sup> along with more rational evaluation methods for comprehensively evaluating DG algorithms. Two metrics to quantify covariate shift and concept shift are proposed to evaluate DG datasets upon two novel generalization bounds. Extensive experiments showed the superiority of NICO<sup>++</sup> over current datasets and benchmarked DG algorithms comprehensively.

#### References

- Michael A Alcorn, Qi Li, Zhitao Gong, Chengfei Wang, Long Mai, Wei-Shinn Ku, and Anh Nguyen. Strike (with) a pose: Neural networks are easily fooled by strange poses of familiar objects. In *Proceedings of the IEEE/CVF Conference on Computer Vision and Pattern Recognition*, pages 4845–4854, 2019.
- Martin Arjovsky, Léon Bottou, Ishaan Gulrajani, and David Lopez-Paz. Invariant risk minimization. *arXiv preprint arXiv:*1907.02893, 2019.
- Devansh Arpit, Huan Wang, Yingbo Zhou, and Caiming Xiong. Ensemble of averages: Improving model selection and boosting performance in domain generalization. *arXiv preprint arXiv:2110.10832*, 2021.
- Haoyue Bai, Rui Sun, Lanqing Hong, Fengwei Zhou, Nanyang Ye, Han-Jia Ye, S-H Gary Chan, and Zhenguo Li. Decaug: Out-of-distribution generalization via decomposed feature representation and semantic augmentation. *arXiv* preprint arXiv:2012.09382, 2020.
- Peter Bandi, Oscar Geessink, Quirine Manson, Marcory Van Dijk, Maschenka Balkenhol, Meyke Hermsen, Babak Ehteshami Bejnordi, Byungjae Lee, Kyunghyun Paeng, Aoxiao Zhong, et al. From detection of individual metastases to classification of lymph node status at the patient level: the camelyon17 challenge. *IEEE transactions on medical imaging*, 38(2):550–560, 2018.
- Peter L Bartlett and Shahar Mendelson. Rademacher and gaussian complexities: Risk bounds and structural results. *Journal of Machine search*, 3(Nov):463–482, 2002.
- Sara Beery, Grant Van Horn, and Pietro Perona. Recognition in terra incognita. In *Proceedings of the European conference on computer vision (ECCV)*, pages 456–473, 2018.
- Sara Beery, Arushi Agarwal, Elijah Cole, and Vighnesh Birodkar. The iwildcam 2021 competition dataset. *arXiv preprint arXiv:2105.03494*, 2021.
- Shai Ben-David, John Blitzer, Koby Crammer, and Fernando Pereira. Analysis of representations for domain adaptation. *Advances in neural information processing systems*, 19, 2006.
- Daniel S Berman, Anna L Buczak, Jeffrey S Chavis, and Cherita L Corbett. A survey of deep learning methods for cyber security. *Information*, 10(4):122, 2019.
- Gilles Blanchard, Gyemin Lee, and Clayton Scott. Generalizing from several related classification tasks to a new unlabeled sample. *NeurIPS*, 24:2178–2186, 2011.
- Gilles Blanchard, Aniket Anand Deshmukh, Urun Dogan, Gyemin Lee, and Clayton Scott. Domain generalization by marginal transfer learning. *arXiv* preprint arXiv:1711.07910, 2017.
- Fabio M Carlucci, Antonio D'Innocente, Silvia Bucci, Barbara Caputo, and Tatiana Tommasi. Domain generalization by solving jigsaw puzzles. In *Proceedings of the IEEE/CVF Conference on Computer Vision and Pattern Recognition*, pages 2229–2238, 2019.
- Daniel C Castro, Ian Walker, and Ben Glocker. Causality matters in medical imaging. *Nature Communications*, 11(1):1–10, 2020.
- Junbum Cha, Sanghyuk Chun, Kyungjae Lee, Han-Cheol Cho, Seunghyun Park, Yunsung Lee, and Sungrae Park. Swad: Domain generalization by seeking flat minima. *Advances in Neural Information Processing Systems*, 34, 2021.

- Gordon Christie, Neil Fendley, James Wilson, and Ryan Mukherjee. Functional map of the world. In *Proceedings of the IEEE Conference on Computer Vision and Pattern Recognition*, pages 6172–6180, 2018.
- Dengxin Dai and Luc Van Gool. Dark model adaptation: Semantic image segmentation from daytime to nighttime. In 2018 21st International Conference on Intelligent Transportation Systems (ITSC), pages 3819–3824. IEEE, 2018.
- Jia Deng, Wei Dong, Richard Socher, Li-Jia Li, Kai Li, and Li Fei-Fei. Imagenet: A large-scale hierarchical image database. In 2009 IEEE conference on computer vision and pattern recognition, pages 248–255. Ieee, 2009.
- Zhengming Ding and Yun Fu. Deep domain generalization with structured low-rank constraint. *IEEE Transactions on Image Processing*, 27(1):304–313, 2017.
- John Duchi, Tatsunori Hashimoto, and Hongseok Namkoong. Distributionally robust losses for latent covariate mixtures. *arXiv* preprint arXiv:2007.13982, 2020.
- Mark Everingham, SM Eslami, Luc Van Gool, Christopher KI Williams, John Winn, and Andrew Zisserman. The pascal visual object classes challenge: A retrospective. *International journal of computer vision*, 111(1):98–136, 2015.
- Chen Fang, Ye Xu, and Daniel N Rockmore. Unbiased metric learning: On the utilization of multiple datasets and web images for softening bias. In *Proceedings of the IEEE International Conference on Computer Vision*, pages 1657–1664, 2013.
- Tongtong Fang, Nan Lu, Gang Niu, and Masashi Sugiyama. Rethinking importance weighting for deep learning under distribution shift. *Advances in Neural Information Processing Systems*, 33: 11996–12007, 2020.
- Chuang Gan, Tianbao Yang, and Boqing Gong. Learning attributes equals multi-source domain generalization. In *CVPR*, pages 87–97, 2016.
- Yaroslav Ganin and Victor Lempitsky. Unsupervised domain adaptation by backpropagation. In *International conference on machine learning*, pages 1180–1189. PMLR, 2015.
- Yaroslav Ganin, Evgeniya Ustinova, Hana Ajakan, Pascal Germain, Hugo Larochelle, François Laviolette, Mario Marchand, and Victor Lempitsky. Domain-adversarial training of neural networks. *The journal of machine learning research*, 17(1):2096–2030, 2016.
- Mohsen Ghafoorian, Alireza Mehrtash, Tina Kapur, Nico Karssemeijer, Elena Marchiori, Mehran Pesteie, Charles RG Guttmann, Frank-Erik de Leeuw, Clare M Tempany, Bram van Ginneken, et al. Transfer learning for domain adaptation in mri: Application in brain lesion segmentation. In *International conference on medical image computing and computer-assisted intervention*, pages 516–524. Springer, 2017.
- Muhammad Ghifary, W Bastiaan Kleijn, Mengjie Zhang, and David Balduzzi. Domain generalization for object recognition with multi-task autoencoders. In *Proceedings of the IEEE international conference on computer vision*, pages 2551–2559, 2015.
- Muhammad Ghifary, David Balduzzi, W Bastiaan Kleijn, and Mengjie Zhang. Scatter component analysis: A unified framework for domain adaptation and domain generalization. *IEEE TPAMI*, 39(7):1414–1430, 2016.

- Thomas Grubinger, Adriana Birlutiu, Holger Schöner, Thomas Natschläger, and Tom Heskes. Domain generalization based on transfer component analysis. In *International Work-Conference on Artificial Neural Networks*, pages 325–334. Springer, 2015.
- Ishaan Gulrajani and David Lopez-Paz. In search of lost domain generalization. In *International Conference on Learning Representations*, 2021.
- Kaiming He, Xiangyu Zhang, Shaoqing Ren, and Jian Sun. Deep residual learning for image recognition. In *Proceedings of the IEEE conference on computer vision and pattern recognition*, pages 770–778, 2016.
- Yue He, Zheyan Shen, and Peng Cui. Towards non-iid image classification: A dataset and baselines. *Pattern Recognition*, 110:107383, 2021.
- Dan Hendrycks and Thomas Dietterich. Benchmarking neural network robustness to common corruptions and perturbations. *arXiv* preprint arXiv:1903.12261, 2019.
- Dan Hendrycks, Steven Basart, Norman Mu, Saurav Kadavath, Frank Wang, Evan Dorundo, Rahul Desai, Tyler Zhu, Samyak Parajuli, Mike Guo, et al. The many faces of robustness: A critical analysis of out-of-distribution generalization. In *Proceedings of the IEEE/CVF International Conference on Computer Vision*, pages 8340–8349, 2021a.
- Dan Hendrycks, Kevin Zhao, Steven Basart, Jacob Steinhardt, and Dawn Song. Natural adversarial examples. In *Proceedings of the IEEE/CVF Conference on Computer Vision and Pattern Recognition*, pages 15262–15271, 2021b.
- Shoubo Hu, Kun Zhang, Zhitang Chen, and Laiwan Chan. Domain generalization via multidomain discriminant analysis. In *Uncertainty in Artificial Intelligence*, pages 292–302. PMLR, 2020.
- Zeyi Huang, Haohan Wang, Eric P Xing, and Dong Huang. Self-challenging improves cross-domain generalization. In *European Conference on Computer Vision*, pages 124–140. Springer, 2020.
- Maximilian Ilse, Jakub M Tomczak, Christos Louizos, and Max Welling. Diva: Domain invariant variational autoencoders. In *Medical Imaging with Deep Learning*, pages 322–348. PMLR, 2020.
- Xin Jin, Cuiling Lan, Wenjun Zeng, and Zhibo Chen. Style normalization and restitution for domaingeneralization and adaptation. *arXiv preprint arXiv:2101.00588*, 2021.
- Rawal Khirodkar, Donghyun Yoo, and Kris Kitani. Domain randomization for scene-specific car detection and pose estimation. In 2019 IEEE Winter Conference on Applications of Computer Vision (WACV), pages 1932–1940. IEEE, 2019.
- Daniel Kifer, Shai Ben-David, and Johannes Gehrke. Detecting change in data streams. In *VLDB*, volume 4, pages 180–191. Toronto, Canada, 2004.
- Thomas N Kipf and Max Welling. Semi-supervised classification with graph convolutional networks. *arXiv preprint arXiv:1609.02907*, 2016.
- Pang Wei Koh, Shiori Sagawa, Henrik Marklund, Sang Michael Xie, Marvin Zhang, Akshay Balsubramani, Weihua Hu, Michihiro Yasunaga, Richard Lanas Phillips, Irena Gao, et al. Wilds: A benchmark of in-the-wild distribution shifts. In *International Conference on Machine Learning*, pages 5637–5664. PMLR, 2021.

- Jesse Levinson, Jake Askeland, Jan Becker, Jennifer Dolson, David Held, Soeren Kammel, J Zico Kolter, Dirk Langer, Oliver Pink, Vaughan Pratt, et al. Towards fully autonomous driving: Systems and algorithms. In 2011 IEEE intelligent vehicles symposium (IV), pages 163–168. IEEE, 2011.
- Da Li, Yongxin Yang, Yi-Zhe Song, and Timothy M Hospedales. Deeper, broader and artier domain generalization. In *Proceedings of the IEEE international conference on computer vision*, pages 5542–5550, 2017.
- Da Li, Yongxin Yang, Yi-Zhe Song, and Timothy M Hospedales. Learning to generalize: Metalearning for domain generalization. In *Thirty-Second AAAI Conference on Artificial Intelligence*, 2018a.
- Da Li, Jianshu Zhang, Yongxin Yang, Cong Liu, Yi-Zhe Song, and Timothy M Hospedales. Episodic training for domain generalization. In *Proceedings of the IEEE/CVF International Conference on Computer Vision*, pages 1446–1455, 2019.
- Haoliang Li, Sinno Jialin Pan, Shiqi Wang, and Alex C Kot. Domain generalization with adversarial feature learning. In *Proceedings of the IEEE conference on computer vision and pattern recognition*, pages 5400–5409, 2018b.
- Yixiao Liao, Ruyi Huang, Jipu Li, Zhuyun Chen, and Weihua Li. Deep semisupervised domain generalization network for rotary machinery fault diagnosis under variable speed. *IEEE Transactions on Instrumentation and Measurement*, 69(10):8064–8075, 2020.
- Tsung-Yi Lin, Michael Maire, Serge Belongie, James Hays, Pietro Perona, Deva Ramanan, Piotr Dollár, and C Lawrence Zitnick. Microsoft coco: Common objects in context. In *European conference on computer vision*, pages 740–755. Springer, 2014.
- Massimiliano Mancini, Samuel Rota Bulo, Barbara Caputo, and Elisa Ricci. Best sources forward: domain generalization through source-specific nets. In 2018 25th IEEE international conference on image processing (ICIP), pages 1353–1357. IEEE, 2018.
- Yishay Mansour, Mehryar Mohri, and Afshin Rostamizadeh. Domain adaptation: Learning bounds and algorithms. *arXiv preprint arXiv:0902.3430*, 2009.
- Toshihiko Matsuura and Tatsuya Harada. Domain generalization using a mixture of multiple latent domains. In *Proceedings of the AAAI Conference on Artificial Intelligence*, volume 34, pages 11749–11756, 2020.
- Riccardo Miotto, Fei Wang, Shuang Wang, Xiaoqian Jiang, and Joel T Dudley. Deep learning for healthcare: review, opportunities and challenges. *Briefings in bioinformatics*, 19(6):1236–1246, 2018.
- Krikamol Muandet, David Balduzzi, and Bernhard Schölkopf. Domain generalization via invariant feature representation. In *ICML*, pages 10–18. PMLR, 2013.
- Hyeonseob Nam and Hyo-Eun Kim. Batch-instance normalization for adaptively style-invariant neural networks. *arXiv preprint arXiv:1805.07925*, 2018.
- Hyeonseob Nam, HyunJae Lee, Jongchan Park, Wonjun Yoon, and Donggeun Yoo. Reducing domain gap by reducing style bias. In *Proceedings of the IEEE/CVF Conference on Computer Vision and Pattern Recognition*, pages 8690–8699, 2021.

- Xingchao Peng, Qinxun Bai, Xide Xia, Zijun Huang, Kate Saenko, and Bo Wang. Moment matching for multi-source domain adaptation. In *Proceedings of the IEEE/CVF international conference on computer vision*, pages 1406–1415, 2019.
- Xue Bin Peng, Marcin Andrychowicz, Wojciech Zaremba, and Pieter Abbeel. Sim-to-real transfer of robotic control with dynamics randomization. In 2018 IEEE international conference on robotics and automation (ICRA), pages 3803–3810. IEEE, 2018.
- Aayush Prakash, Shaad Boochoon, Mark Brophy, David Acuna, Eric Cameracci, Gavriel State, Omer Shapira, and Stan Birchfield. Structured domain randomization: Bridging the reality gap by context-aware synthetic data. In 2019 International Conference on Robotics and Automation (ICRA), pages 7249–7255. IEEE, 2019.
- Joaquin Quiñonero-Candela, Masashi Sugiyama, Anton Schwaighofer, and Neil D Lawrence. *Dataset shift in machine learning*. Mit Press, 2008.
- Yangjun Ruan, Yann Dubois, and Chris J Maddison. Optimal representations for covariate shift. *arXiv preprint arXiv*:2201.00057, 2021.
- Jongbin Ryu, Gitaek Kwon, Ming-Hsuan Yang, and Jongwoo Lim. Generalized convolutional forest networks for domain generalization and visual recognition. In *ICLR*, 2019.
- Shiori Sagawa, Pang Wei Koh, Tatsunori B Hashimoto, and Percy Liang. Distributionally robust neural networks for group shifts: On the importance of regularization for worst-case generalization. *arXiv* preprint arXiv:1911.08731, 2019.
- Mattia Segu, Alessio Tonioni, and Federico Tombari. Batch normalization embeddings for deep domain generalization. *arXiv preprint arXiv:2011.12672*, 2020.
- Ozan Sener, Hyun Oh Song, Ashutosh Saxena, and Silvio Savarese. Learning transferrable representations for unsupervised domain adaptation. *Advances in neural information processing systems*, 29, 2016.
- Shiv Shankar, Vihari Piratla, Soumen Chakrabarti, Siddhartha Chaudhuri, Preethi Jyothi, and Sunita Sarawagi. Generalizing across domains via cross-gradient training. *arXiv preprint arXiv:1804.10745*, 2018.
- Zheyan Shen, Jiashuo Liu, Yue He, Xingxuan Zhang, Renzhe Xu, Han Yu, and Peng Cui. Towards out-of-distribution generalization: A survey. *arXiv* preprint arXiv:2108.13624, 2021.
- Karen Simonyan and Andrew Zisserman. Very deep convolutional networks for large-scale image recognition. *arXiv preprint arXiv:1409.1556*, 2014.
- Masashi Sugiyama, Matthias Krauledat, and Klaus-Robert Müller. Covariate shift adaptation by importance weighted cross validation. *Journal of Machine Learning Research*, 8(5), 2007a.
- Masashi Sugiyama, Shinichi Nakajima, Hisashi Kashima, Paul Buenau, and Motoaki Kawanabe. Direct importance estimation with model selection and its application to covariate shift adaptation. *Advances in neural information processing systems*, 20, 2007b.
- Baochen Sun and Kate Saenko. Deep coral: Correlation alignment for deep domain adaptation. In *European conference on computer vision*, pages 443–450. Springer, 2016.

- Jafar Tahmoresnezhad and Sattar Hashemi. Visual domain adaptation via transfer feature learning. *Knowledge and information systems*, 50(2):585–605, 2017.
- Xavier Thomas, Dhruv Mahajan, Alex Pentland, and Abhimanyu Dubey. Adaptive methods for aggregated domain generalization. *arXiv preprint arXiv:2112.04766*, 2021.
- Josh Tobin, Rachel Fong, Alex Ray, Jonas Schneider, Wojciech Zaremba, and Pieter Abbeel. Domain randomization for transferring deep neural networks from simulation to the real world. In 2017 *IEEE/RSJ international conference on intelligent robots and systems (IROS)*, pages 23–30. IEEE, 2017.
- Jonathan Tremblay, Aayush Prakash, David Acuna, Mark Brophy, Varun Jampani, Cem Anil, Thang To, Eric Cameracci, Shaad Boochoon, and Stan Birchfield. Training deep networks with synthetic data: Bridging the reality gap by domain randomization. In *CVPR workshops*, pages 969–977, 2018.
- Hemanth Venkateswara, Jose Eusebio, Shayok Chakraborty, and Sethuraman Panchanathan. Deep hashing network for unsupervised domain adaptation. In *Proceedings of the IEEE conference on computer vision and pattern recognition*, pages 5018–5027, 2017.
- Riccardo Volpi, Hongseok Namkoong, Ozan Sener, John C Duchi, Vittorio Murino, and Silvio Savarese. Generalizing to unseen domains via adversarial data augmentation. *Advances in neural information processing systems*, 31, 2018.
- Jindong Wang, Cuiling Lan, Chang Liu, Yidong Ouyang, Wenjun Zeng, and Tao Qin. Generalizing to unseen domains: A survey on domain generalization. *arXiv preprint arXiv:2103.03097*, 2021.
- Shujun Wang, Lequan Yu, Kang Li, Xin Yang, Chi-Wing Fu, and Pheng-Ann Heng. Dofe: Domain-oriented feature embedding for generalizable fundus image segmentation on unseen datasets. *IEEE TMI*, 39(12):4237–4248, 2020.
- Haoran Xu, Seth Ebner, Mahsa Yarmohammadi, Aaron Steven White, Benjamin Van Durme, and Kenton Murray. Gradual fine-tuning for low-resource domain adaptation. *arXiv preprint arXiv:2103.02205*, 2021a.
- Keyulu Xu, Mozhi Zhang, Jingling Li, Simon S Du, Ken-ichi Kawarabayashi, and Stefanie Jegelka. How neural networks extrapolate: From feedforward to graph neural networks. *arXiv preprint arXiv:*2009.11848, 2020.
- Qinwei Xu, Ruipeng Zhang, Ya Zhang, Yanfeng Wang, and Qi Tian. A fourier-based framework for domain generalization. In *Proceedings of the IEEE/CVF Conference on Computer Vision and Pattern Recognition*, pages 14383–14392, 2021b.
- Nanyang Ye, Kaican Li, Lanqing Hong, Haoyue Bai, Yiting Chen, Fengwei Zhou, and Zhenguo Li. Ood-bench: Benchmarking and understanding out-of-distribution generalization datasets and algorithms. *arXiv preprint arXiv:2106.03721*, 2021.
- Tom Young, Devamanyu Hazarika, Soujanya Poria, and Erik Cambria. Recent trends in deep learning based natural language processing. *ieee Computational intelligenCe magazine*, 13(3):55–75, 2018.
- Xiangyu Yue, Yang Zhang, Sicheng Zhao, Alberto Sangiovanni-Vincentelli, Kurt Keutzer, and Boqing Gong. Domain randomization and pyramid consistency: Simulation-to-real generalization without accessing target domain data. In *ICCV*, pages 2100–2110, 2019.

- Lei Zhang, Wangmeng Zuo, and David Zhang. Lsdt: Latent sparse domain transfer learning for visual adaptation. *IEEE Transactions on Image Processing*, 25(3):1177–1191, 2016.
- Xingxuan Zhang, Peng Cui, Renzhe Xu, Linjun Zhou, Yue He, and Zheyan Shen. Deep stable learning for out-of-distribution generalization. In *Proceedings of the IEEE/CVF Conference on Computer Vision and Pattern Recognition*, pages 5372–5382, 2021a.
- Xingxuan Zhang, Linjun Zhou, Renzhe Xu, Peng Cui, Zheyan Shen, and Haoxin Liu. Domain-irrelevant representation learning for unsupervised domain generalization. *arXiv preprint arXiv:2107.06219*, 2021b.
- Yabin Zhang, Bin Deng, Hui Tang, Lei Zhang, and Kui Jia. Unsupervised multi-class domain adaptation: Theory, algorithms, and practice. *IEEE Transactions on Pattern Analysis and Machine Intelligence*, 2020.
- Yuchen Zhang, Tianle Liu, Mingsheng Long, and Michael Jordan. Bridging theory and algorithm for domain adaptation. In *International Conference on Machine Learning*, pages 7404–7413. PMLR, 2019.
- Han Zhao, Remi Tachet Des Combes, Kun Zhang, and Geoffrey Gordon. On learning invariant representations for domain adaptation. In *International Conference on Machine Learning*, pages 7523–7532. PMLR, 2019.
- Shanshan Zhao, Mingming Gong, Tongliang Liu, Huan Fu, and Dacheng Tao. Domain generalization via entropy regularization. *Advances in Neural Information Processing Systems*, 33:16096–16107, 2020.
- Kaiyang Zhou, Yongxin Yang, Timothy Hospedales, and Tao Xiang. Deep domain-adversarial image generation for domain generalisation. In *Proceedings of the AAAI Conference on Artificial Intelligence*, volume 34, pages 13025–13032, 2020.
- Kaiyang Zhou, Ziwei Liu, Yu Qiao, Tao Xiang, and Chen Change Loy. Domain generalization: A survey. *arXiv e-prints*, pages arXiv–2103, 2021a.
- Kaiyang Zhou, Yongxin Yang, Yu Qiao, and Tao Xiang. Domain generalization with mixstyle. *arXiv* preprint arXiv:2104.02008, 2021b.

#### A More Theoretical Results and Discussions

### A.1 Empirical version of Theorem 4.2 and Theorem 4.3

Let  $\hat{\mathcal{D}}_{tr}$  and  $\hat{\mathcal{D}}_{te}$  be the empirical training/testing distribution and  $\hat{\varepsilon}_{tr}$  be the empirical loss with finite samples. We first introduce the empirical Rademacher complexity.

**Definition A.1** (Empirical Rademacher Complexity [Bartlett and Mendelson, 2002]). Let  $\mathcal{G}$  be a set of real-valued functions defined over  $\mathcal{X}$ . Given a sample  $S \in \mathcal{X}^n$ , the empirical Rademacher Complexity of  $\mathcal{G}$  is defines as follows:

$$\hat{\mathfrak{R}}_{S}(\mathcal{G}) = \frac{2}{n} \mathbb{E}_{\sigma} \left[ \sup_{g \in \mathcal{G}} \left| \sum_{i=1}^{n} \sigma_{i} g\left(x^{(i)}\right) \right| \right| S = \left(x^{(1)}, x^{(2)}, \dots, x^{(n)}\right) \right]. \tag{10}$$

Here  $\sigma = {\sigma_i}_{i=1}^n$  and  $\sigma_i$  are *i.i.d.* uniform random variables taking values in  $\{+1, -1\}$ .

With Definition A.1, we can provide data-dependent bounds from empirical samples for Theorem 4.2 and Theorem 4.3.

**Theorem A.1.** Suppose the loss function  $\ell$  is symmetric, bounded by M > 0, and obeys the triangle inequality. Suppose  $f_{tr}$ ,  $f_{te} \in \mathcal{H}$ . Then for any  $\delta > 0$ , with probability at least  $1 - \delta$  over samples  $S_{tr}$  of size  $n_{tr}$  and  $S_{te}$  of size  $n_{te}$ , the following inequality holds for all  $h \in \mathcal{H}$ ,

$$\varepsilon_{te}(h) \leq \widehat{\varepsilon}_{tr}(h) + \mathcal{M}_{cpt}\left(\hat{\mathcal{D}}_{tr}, \hat{\mathcal{D}}_{te}; \mathcal{H}, \ell\right) + \mathcal{M}_{cpt}^{min}\left(\mathcal{D}_{tr}, \mathcal{D}_{te}, f_{tr}, f_{te}; \ell\right) \\
+ \hat{\mathfrak{R}}_{S_{tr}}(\mathcal{L}_{\mathcal{H}}) + \hat{\mathfrak{R}}_{S_{te}}(\mathcal{L}_{\mathcal{H}}) + \hat{\mathfrak{R}}_{S_{tr}}(\ell \circ \mathcal{H}) + O\left(\sqrt{\frac{\log(1/\delta)}{n_{tr}}} + \sqrt{\frac{\log(1/\delta)}{n_{te}}}\right). \tag{11}$$

Here 
$$\mathcal{L}_{\mathcal{H}} \triangleq \{x \mapsto \ell(h(x), h'(x)) : h, h' \in \mathcal{H}\}\$$
and  $\ell \circ \mathcal{H} \triangleq \{(x, y) \mapsto \ell(h(x), y) : h \in \mathcal{H}\}.$ 

**Theorem A.2.** Suppose the loss function  $\ell$  is symmetric, bounded by M > 0, and obeys the triangle inequality. Suppose  $f_{tr}$ ,  $f_{te} \in \mathcal{H}$ . Then for any  $\delta > 0$ , with probability at least  $1 - \delta$  over samples  $S_{tr}$  of size  $n_{tr}$  and  $S_{te}$  of size  $n_{te}$ , the following inequality holds for all  $h \in \mathcal{H}$ ,

$$\varepsilon_{te}(h) \geq \mathcal{M}_{cpt}^{max} \left( \mathcal{D}_{tr}, \mathcal{D}_{te}, f_{tr}, f_{te}; \ell \right) - \mathcal{M}_{cpt} \left( \hat{\mathcal{D}}_{tr}, \hat{\mathcal{D}}_{te}; \mathcal{H}, \ell \right) - \hat{\varepsilon}_{tr}(h) \\
- \hat{\mathfrak{R}}_{S_{tr}}(\mathcal{L}_{\mathcal{H}}) - \hat{\mathfrak{R}}_{S_{te}}(\mathcal{L}_{\mathcal{H}}) - \hat{\mathfrak{R}}_{S_{tr}}(\ell \circ \mathcal{H}) - O\left( \sqrt{\frac{\log(1/\delta)}{n_{tr}}} + \sqrt{\frac{\log(1/\delta)}{n_{te}}} \right). \tag{12}$$

Here 
$$\mathcal{L}_{\mathcal{H}} \triangleq \{x \mapsto \ell(h(x), h'(x)) : h, h' \in \mathcal{H}\}$$
 and  $\ell \circ \mathcal{H} \triangleq \{(x, y) \mapsto \ell(h(x), y) : h \in \mathcal{H}\}.$ 

Theorem A.1 and Theorem A.2 quantify the effect of finite sample size to the bounds given by Theorem 4.2 and Theorem 4.3. Generally the bounds are tighter as the sample size increases and when the sample size tends towards infinity the bounds are identical to those given in Theorem 4.2 and Theorem 4.3, which meets the intuition.

## A.2 An Intuitively Explanation of Proposed Metrics

Intuitively, the covariate shift in a dataset, which indicates how diversity of images across domains, should be strongly correlated with the distinction of domains. So that we connect the proposed metrics with the classification on domains.

As shown in [Mansour et al., 2009], the discrepancy distance is a general formulation of the  $d_A$ -distance proposed in [Ben-David et al., 2006], which is defined as follows.

**Definition A.2** ( $d_A$ -Distance [Kifer et al., 2004]). Let A be a set of subsets of X. The  $d_A$ -distance between two distributions  $\mathcal{D}_{tr}$  and  $\mathcal{D}_{te}$  (with probability density  $p_{tr}$  and  $p_{te}$  respectively) over X is defined as

$$d_{\mathcal{A}}(\mathcal{D}_{tr}, \mathcal{D}_{te}) \triangleq \sup_{a \in \mathcal{A}} |p_{tr}(a) - p_{te}(a)|. \tag{13}$$

According to [Mansour et al., 2009], when  $\mathcal{H} = \{f : \mathcal{X} \to \{0,1\}\}$  is a set of binary classification functions and  $\ell$  is set as the 0-1 classification loss, the discrepancy distance  $\mathrm{disc}(\mathcal{D}_{\mathrm{tr}}, \mathcal{D}_{\mathrm{te}}; \mathcal{H}, \ell)$  coincides with the  $d_{\mathcal{A}}$ -distance with  $\mathcal{A} = \{\{x : h(x) = 1\} : \forall h \in \tilde{\mathcal{H}}\}$  and  $\tilde{\mathcal{H}} = \mathcal{H}\Delta\mathcal{H} \triangleq \{|h'-h|: h, h' \in \mathcal{H}\}$ . Furthermore,

$$d_{\mathcal{A}}(\mathcal{D}_{tr}, \mathcal{D}_{te}) = \sup_{a \in \mathcal{A}} |p_{tr}(a) - p_{te}(a)| = \sup_{h \in \tilde{\mathcal{H}}} |\mathbb{E}_{x \in \mathcal{D}_{tr}}[h(x)] - \mathbb{E}_{x \in \mathcal{D}_{te}}[h(x)]|$$

$$= 2 \sup_{h \in \tilde{\mathcal{H}}} \underbrace{\frac{1}{2} \left( \mathbb{E}_{x \in \mathcal{D}_{tr}}[h(x)] + \mathbb{E}_{x \in \mathcal{D}_{te}}[1 - h(x)] \right)}_{\text{prediction accuracy on domains}} - 1$$
(14)

The last equality is due to the property that  $h \in \tilde{\mathcal{H}} \Longrightarrow 1 - h \in \tilde{\mathcal{H}}$ . Therefore, the  $d_{\mathcal{A}}$ -distance is in terms of the optimal accuracy when classifying domains with functions in  $\tilde{\mathcal{H}}$ .

As a result, the proposed covariate shift metric is strongly connected to a binary classification on training/test domains. If we split a dataset into training and test subsets according to domains, the more distinguishable these subsets are, the stronger covariate shift is within the dataset.

## A.3 Comparison between the Proposed Metrics and Kullback-Leibler Divergence

We slightly abuse notations here to use  $\mathcal{D}_{tr}$  and  $\mathcal{D}_{te}$  to denote the training distribution and testing distribution on  $\mathcal{X} \times \mathcal{Y}$  with probability density function  $p_{tr}(x,y)$  and  $p_{te}(x,y)$  respectively. In addition, we use  $\mathcal{D}_{tr}^{\mathcal{X}}$  and  $\mathcal{D}_{te}^{\mathcal{X}}$  to denote the marginal distribution of  $\mathcal{D}_{tr}$  and  $\mathcal{D}_{te}$  on  $\mathcal{X}$ .

$$D_{KL} (\mathcal{D}_{tr} || \mathcal{D}_{te})$$

$$= \int_{\mathcal{X}} \int_{\mathcal{Y}} p_{tr}(x, y) \log \frac{p_{tr}(x, y)}{p_{te}(x, y)} dxdy$$

$$= \int_{\mathcal{X}} \int_{\mathcal{Y}} p_{tr}(x, y) \log \frac{p_{tr}(y | x)}{p_{te}(y | x)} dxdy + \int_{\mathcal{X}} \int_{\mathcal{Y}} p_{tr}(x, y) \log \frac{p_{tr}(x)}{p_{te}(x)} dxdy$$

$$= \int_{\mathcal{X}} p_{tr}(x) \int_{\mathcal{Y}} p_{tr}(y | x) \log \frac{p_{tr}(y | x)}{p_{te}(y | x)} dydx + \int_{\mathcal{X}} p_{tr}(x) \log \frac{p_{tr}(x)}{p_{te}(x)} dx$$

$$= \underbrace{\mathbb{E}_{x \sim \mathcal{D}_{tr}^{\mathcal{X}}} \left[ D_{KL} \left( p_{tr}(y | x) || p_{te}(y | x) \right) \right]}_{Concept \text{ shift}} + \underbrace{D_{KL} \left( \mathcal{D}_{tr}^{\mathcal{X}} || \mathcal{D}_{te}^{\mathcal{X}} \right)}_{Covariate \text{ shift}}.$$
(15)

Similar to our proposed metric  $\mathcal{M}_{cov}$  and  $\mathcal{M}_{cpt}$ , the KL divergence between the training domain and testing domain could be divided into two parts, which measures the concept shift and covariate shift, respectively. However, compared to the RHS of Equation 15, our proposed metrics could bring two advantages. Firstly, our proposed metrics are easier to approximate with finite samples in practice (as shown in Section 4.3 in the main paper and A.1 and A.2 in Appendix) while the estimation of KL divergence is challenging [Wang et al., 2021; Zhao et al., 2020]. Secondly, our proposed metrics have close connections with the error of models (as shown in Theorem 4.2 and Theorem 4.3), so that they are more befitting the evaluation of DG datasets for benchmarking DG algorithms. As a result, we adopt  $\mathcal{M}_{cov}$  and  $\mathcal{M}_{cpt}$  defined in the main body as the measures of covariate shift and concept shift.

## A.4 Comparison with Other Metrics

Recently, some work tried to identify and measure distribution shifts in DG datasets [Bai et al., 2020; Ye et al., 2021]. Specifically, [Ye et al., 2021] proposed to group current DG datasets to two clusters, namely ones dominated by diversity shift and ones dominated by correlation shift. It assumes that 1) both training and test domains share the same labeling rule (*i.e.*,  $f_{tr} = f_{te}$ ) and 2) there is no label shift across domains (*i.e.*,  $p_{tr}(Y) = p_{te}(Y)$ ), which are unrestricted in our theorems. Especially, the metric *concept shift* is proposed to measure how strong the labeling rule shifts between training and test domains. Moreover, the circumscription and calculation of diversity shift and correlation shift in [Ye et al., 2021] is based on variables related to X but irrelevant to Y, and they require to be identified and split from X initially, which can be challenging and even unsolvable [Shen et al., 2021; Zhang et al., 2021a]. While our metrics are defined according to X itself and straightforward to estimate.

# **B** Important Lemmas and Omitted Proofs

# **B.1** Important lemmas

**Lemma B.1** (Rademacher Bound [Mansour et al., 2009]). Let  $\mathcal{G}$  be a class of functions mapping  $\mathcal{Z} = \mathcal{X} \times \mathcal{Y}$  to [0, M] and  $S = (z_1, z_2, \dots, z_n)$  a finite sample drawn i.i.d. according to a distribution  $\mathcal{D}$ . Then for any  $\delta > 0$ , with probability at least  $1 - \delta$  over samples S of size n, the following inequality holds for all  $g \in \mathcal{G}$ ,

$$\mathcal{L}_{\mathcal{D}}(g) \leq \hat{\mathcal{L}}_{\mathcal{D}}(g) + \hat{\mathfrak{R}}_{S}(\mathcal{G}) + 3M\sqrt{\frac{\log(2/\delta)}{2n}}.$$

**Lemma B.2** (Generalization bound for discrepancy distance [Mansour et al., 2009]). Assume that the loss function  $\ell$  is bounded by M > 0. Let  $\mathcal{D}$  be a distribution over  $\mathcal{X}$  and let  $\hat{\mathcal{D}}$  denote the corresponding empirical distribution for a sample  $S = (x_1, x_2, \ldots, x_n)$ . Then for any  $\delta > 0$ , with probability at least  $1 - \delta$  over sample S of size n drawn according to P,

$$\operatorname{disc}\left(\mathcal{D}, \hat{\mathcal{D}}; \mathcal{H}, \ell\right) \leq \hat{\mathfrak{R}}_{S}(\mathcal{L}_{\mathcal{H}}) + 3M\sqrt{\frac{\log(2/\delta)}{2n}}.$$

Here  $\mathcal{L}_{\mathcal{H}} \triangleq \{x \mapsto \ell(h(x), h'(x)) : h, h' \in \mathcal{H}\}.$ 

#### **B.2** Proof of Proposition 4.1

*Proof.* First, we know that

$$\begin{aligned} &\operatorname{disc}(\mathcal{D}_{1}, \mathcal{D}_{2}; \mathcal{H}, \ell) \\ &= \sup_{h_{1}, h_{2} \in \mathcal{H}} |\mathcal{L}_{\mathcal{D}_{1}}(h_{1}, h_{2}) - \mathcal{L}_{\mathcal{D}_{2}}(h_{1}, h_{2})| \\ &= \max \left\{ \sup_{h_{1}, h_{2} \in \mathcal{H}} \mathcal{L}_{\mathcal{D}_{1}}(h_{1}, h_{2}) - \mathcal{L}_{\mathcal{D}_{2}}(h_{1}, h_{2}), \sup_{h_{1}, h_{2} \in \mathcal{H}} \mathcal{L}_{\mathcal{D}_{2}}(h_{1}, h_{2}) - \mathcal{L}_{\mathcal{D}_{1}}(h_{1}, h_{2}) \right\}. \end{aligned}$$

When  $\mathcal{H}$  is the set of all possible functions,

$$\begin{split} \sup_{h_1,h_2 \in \mathcal{H}} \mathcal{L}_{\mathcal{D}_1}(h_1,h_2) - \mathcal{L}_{\mathcal{D}_2}(h_1,h_2) \\ &= \sup_{h_1,h_2 \in \mathcal{H}} \int_{\mathcal{X}} \ell(h_1(x),h_2(x))(p_1(x) - p_2(x)) \mathrm{d}x \\ &= \int_{\mathcal{X}} \left( \sup_{y_1,y_2 \in \mathcal{Y}} \ell(y_1,y_2)(p_1(x) - p_2(x)) \right) \mathrm{d}x \\ &= M \int_{\mathcal{X}} \max \left\{ p_1(x) - p_2(x), 0 \right\} \mathrm{d}x \\ &= \frac{M}{2} \int_{\mathcal{X}} |p_1(x) - p_2(x)| \mathrm{d}x = \frac{M}{2} \ell_1(\mathcal{D}_1,\mathcal{D}_2). \end{split}$$

Similarly, we can get that  $\sup_{h_1,h_2\in\mathcal{H}}\mathcal{L}_{\mathcal{D}_2}(h_1,h_2)-\mathcal{L}_{\mathcal{D}_1}(h_1,h_2)=\frac{M}{2}\ell_1(\mathcal{D}_1,\mathcal{D}_2)$ . Now the claim follows.

#### **B.3** Proof of Theorem 4.2

*Proof.*  $\forall h \in \mathcal{H}$ ,

$$\begin{split} \varepsilon_{te}(h) &= \mathcal{L}_{te}(f_{te}, h) \leq \mathcal{L}_{tr}(f_{te}, h) + \text{disc}\left(\mathcal{D}_{tr}, \mathcal{D}_{te}; \mathcal{H}, \ell\right) \\ &\leq \text{disc}\left(\mathcal{D}_{tr}, \mathcal{D}_{te}; \mathcal{H}, \ell\right) + \mathcal{L}_{tr}(f_{tr}, f_{te}) + \mathcal{L}_{tr}(f_{tr}, h) \\ &= \varepsilon_{tr}(h) + \text{disc}\left(\mathcal{D}_{tr}, \mathcal{D}_{te}; \mathcal{H}, \ell\right) + \mathcal{L}_{tr}(f_{tr}, f_{te}). \end{split}$$

The first inequality is due to the definition of discrepancy distance and the assumption  $f_{te} \in \mathcal{H}$ . And the second inequality is according to the triangle inequality of  $\ell$ . Similarly, we have

$$\begin{split} \varepsilon_{\text{te}}(h) &= \mathcal{L}_{\text{te}}(f_{\text{te}}, h) \leq \mathcal{L}_{\text{te}}(f_{\text{tr}}, f_{\text{te}}) + \mathcal{L}_{\text{te}}(f_{\text{tr}}, h) \\ &\leq \text{disc}\left(\mathcal{D}_{\text{tr}}, \mathcal{D}_{\text{te}}; \mathcal{H}, \ell\right) + \mathcal{L}_{\text{te}}(f_{\text{tr}}, f_{\text{te}}) + \mathcal{L}_{\text{tr}}(f_{\text{tr}}, h) \\ &= \varepsilon_{\text{tr}}(h) + \text{disc}\left(\mathcal{D}_{\text{tr}}, \mathcal{D}_{\text{te}}; \mathcal{H}, \ell\right) + \mathcal{L}_{\text{te}}(f_{\text{tr}}, f_{\text{te}}). \end{split}$$

Now the claim follows from the above two inequalities.

#### **B.4** Proof of Theorem 4.3

*Proof.*  $\forall h \in \mathcal{H}$ ,

$$\begin{split} \varepsilon_{\text{te}}(h) &= \mathcal{L}_{\text{te}}\left(f_{\text{te}}, h\right) \geq \mathcal{L}_{\text{tr}}\left(f_{\text{te}}, h\right) - \text{disc}\left(\mathcal{D}_{\text{tr}}, \mathcal{D}_{\text{te}}; \mathcal{H}, \ell\right) \\ &\geq \mathcal{L}_{\text{tr}}\left(f_{\text{tr}}, f_{\text{te}}\right) - \mathcal{L}_{\text{tr}}\left(f_{\text{tr}}, h\right) - \text{disc}\left(\mathcal{D}_{\text{tr}}, \mathcal{D}_{\text{te}}; \mathcal{H}, \ell\right) \\ &= \mathcal{L}_{\text{tr}}\left(f_{\text{tr}}, f_{\text{te}}\right) - \text{disc}\left(\mathcal{D}_{\text{tr}}, \mathcal{D}_{\text{te}}; \mathcal{H}, \ell\right) - \varepsilon_{\text{tr}}(h). \end{split}$$

The first inequality is due to the definition of discrepancy distance and the assumption  $f_{te} \in \mathcal{H}$ . And the second inequality is according to the triangle inequality of  $\ell$ . Similarly, we have,

$$\begin{split} \varepsilon_{\text{te}}(h) &= \mathcal{L}_{\text{te}}\left(f_{\text{te}}, h\right) \geq \mathcal{L}_{\text{te}}\left(f_{\text{tr}}, f_{\text{te}}\right) - \mathcal{L}_{\text{te}}\left(f_{\text{tr}}, h\right) \\ &\geq \mathcal{L}_{\text{te}}\left(f_{\text{tr}}, f_{\text{te}}\right) - \text{disc}\left(\mathcal{D}_{\text{tr}}, \mathcal{D}_{\text{te}}; \mathcal{H}, \ell\right) - \mathcal{L}_{\text{tr}}\left(f_{\text{tr}}, h\right) \\ &= \mathcal{L}_{\text{te}}\left(f_{\text{tr}}, f_{\text{te}}\right) - \text{disc}\left(\mathcal{D}_{\text{tr}}, \mathcal{D}_{\text{te}}; \mathcal{H}, \ell\right) - \varepsilon_{\text{tr}}(h). \end{split}$$

Now the claim follows from the above two inequalities.

#### B.5 Proof of Theorem A.1

*Proof.* According to Theorem 4.2 and triangle inequality of  $\operatorname{disc}(\cdot,\cdot;\mathcal{H},\ell)$  [Mansour et al., 2009],

$$\begin{split} \varepsilon_{te}(h) &\leq \varepsilon_{tr}(h) + \mathcal{M}_{cov}\left(\mathcal{D}_{tr}, \mathcal{D}_{te}; \mathcal{H}, \ell\right) + \mathcal{M}_{cpt}^{min}\left(\mathcal{D}_{tr}, \mathcal{D}_{te}, f_{tr}, f_{te}; \ell\right) \\ &= \varepsilon_{tr}(h) + \operatorname{disc}\left(\mathcal{D}_{tr}, \mathcal{D}_{te}; \mathcal{H}, \ell\right) + \min\left\{\mathcal{L}_{tr}(f_{tr}, f_{te}), \mathcal{L}_{te}(f_{tr}, f_{te})\right\} \\ &\leq \varepsilon_{tr}(h) + \operatorname{disc}\left(\mathcal{D}_{tr}, \hat{\mathcal{D}}_{tr}; \mathcal{H}, \ell\right) + \operatorname{disc}\left(\hat{\mathcal{D}}_{tr}, \hat{\mathcal{D}}_{te}; \mathcal{H}, \ell\right) + \operatorname{disc}\left(\hat{\mathcal{D}}_{te}, \mathcal{D}_{te}; \mathcal{H}, \ell\right) \\ &+ \min\left\{\mathcal{L}_{tr}(f_{tr}, f_{te}), \mathcal{L}_{te}(f_{tr}, f_{te})\right\}. \end{split}$$

According to Lemma B.1, with probability at least  $1 - \delta/3$ ,  $\forall h \in \mathcal{H}$ ,

$$\begin{split} \varepsilon_{\mathrm{tr}}(h) &= \mathcal{L}_{\mathcal{D}_{\mathrm{tr}}}(h) \leq \hat{\mathcal{L}}_{\mathrm{tr}}(h) + \hat{\mathfrak{R}}_{S_{\mathrm{tr}}}(\ell \circ \mathcal{H}) + 3M\sqrt{\frac{\log(6/\delta)}{2n_{\mathrm{tr}}}} \\ &= \hat{\varepsilon}_{\mathrm{tr}}(h) + \hat{\mathfrak{R}}_{S_{\mathrm{tr}}}(\ell \circ \mathcal{H}) + 3M\sqrt{\frac{\log(6/\delta)}{2n_{\mathrm{tr}}}}. \end{split}$$

In addition, according to Lemma B.2, with probability at least  $1 - \delta/3$ ,

$$\operatorname{disc}\left(\mathcal{D}_{\operatorname{tr}}, \hat{\mathcal{D}}_{\operatorname{tr}}; \mathcal{H}, \ell\right) \leq \hat{\mathfrak{R}}_{S_{\operatorname{tr}}}(\mathcal{L}_{\mathcal{H}}) + 3M\sqrt{\frac{\log(6/\delta)}{2n_{\operatorname{tr}}}}.$$

And with probability at least  $1 - \delta/3$ ,

$$\operatorname{disc}\left(\mathcal{D}_{\text{te}}, \hat{\mathcal{D}}_{\text{te}}; \mathcal{H}, \ell\right) \leq \hat{\mathfrak{R}}_{S_{\text{te}}}(\mathcal{L}_{\mathcal{H}}) + 3M\sqrt{\frac{\log(6/\delta)}{2n_{\text{te}}}}.$$

Now the claim follows from the three inequalities above.

#### **B.6** Proof of Theorem A.2

*Proof.* According to Theorem 4.3 and triangle inequality of disc $(\cdot, \cdot; \mathcal{H}, \ell)$  [Mansour et al., 2009],

$$\begin{split} \varepsilon_{te}(h) &\geq \mathcal{M}_{cpt}^{max}\left(\mathcal{D}_{tr}, \mathcal{D}_{te}, f_{tr}, f_{te}; \ell\right) - \mathcal{M}_{cov}\left(\mathcal{D}_{tr}, \mathcal{D}_{te}; \mathcal{H}, \ell\right) - \varepsilon_{tr}(h) \\ &= \max\left\{\mathcal{L}_{tr}(f_{tr}, f_{te}), \mathcal{L}_{te}(f_{tr}, f_{te})\right\} - \operatorname{disc}\left(\mathcal{D}_{tr}, \mathcal{D}_{te}; \mathcal{H}, \ell\right) - \varepsilon_{tr}(h) \\ &\geq \max\left\{\mathcal{L}_{tr}(f_{tr}, f_{te}), \mathcal{L}_{te}(f_{tr}, f_{te})\right\} - \varepsilon_{tr}(h) \\ &- \left(\operatorname{disc}\left(\mathcal{D}_{tr}, \hat{\mathcal{D}}_{tr}; \mathcal{H}, \ell\right) + \operatorname{disc}\left(\hat{\mathcal{D}}_{tr}, \hat{\mathcal{D}}_{te}; \mathcal{H}, \ell\right) + \operatorname{disc}\left(\hat{\mathcal{D}}_{te}, \mathcal{D}_{te}; \mathcal{H}, \ell\right)\right). \end{split}$$

Similar to the proof of Theorem A.1, the claim follows from the forementioned three inequalities.  $\Box$ 

# C More Experiments and Discussions

We present more experimental results and discussion about other backbones, pretraining methods and other split of NICO<sup>++</sup>.

Table 5: Results of the DG setting on NICO<sup>++</sup>. We report the accuracy on each target domain, overall accuracy, mean accuracy, and variance of accuracies across all target domains. We reimplement state-of-the-art unsupervised methods on NICO<sup>++</sup> with ResNet-18 as the backbone network for all the methods unless otherwise specified. Oracle donates the ResNet-18 trained with data sampled from the target distribution (yet none of test images is seen in the training). Ova. and Avg. indicate the overall accuracy of all the test data and the arithmetic mean of the accuracy of 3 domains, respectively. Note that they are different because the capacities of different domains are not equal. The reported results are average over three repetitions of each run. The best results of all methods are highlighted with the bold font.

Method		Trainin	g doma	ins: G,	Wa, R, A	A, I, Di			Trainiı	ng doma	ains: S,	G, Wa, I	R, I, O	
	S	Wi	О	Da	Ova.	Avg.	Std	A	Wi	Da	Di	Ova.	Avg.	Std
Deepall	72.27	71.64	63.89	65.97	68.38	68.44	3.60	73.86	71.38	69.99	68.00	71.02	70.81	2.14
AdaClust	65.40	65.90	58.16	59.76	62.32	62.30	3.40	67.36	64.62	63.00	60.45	64.11	63.86	2.51
SagNet	71.76	70.90	63.54	64.88	67.72	67.77	3.61	74.04	71.08	70.05	67.96	71.00	70.78	2.19
EoA	74.12	73.78	65.65	69.11	70.58	70.67	3.51	75.52	73.30	71.39	70.59	72.83	72.70	1.90
Mixstyle	72.25	70.73	63.55	65.63	67.92	68.04	3.57	73.28	70.53	66.82	67.52	70.33	69.54	2.57
MLDG	73.29	72.21	64.90	66.38	69.12	69.19	3.61	74.64	71.61	70.96	68.43	71.66	71.41	2.21
MMD	72.32	71.55	64.07	66.09	68.44	68.51	3.51	73.59	70.79	70.03	68.32	70.87	70.68	1.90
CORAL	74.77	73.50	66.43	68.97	70.80	70.92	3.37	75.84	73.37	72.12	71.04	73.23	73.09	1.79
StableNet	74.02	73.53	68.11	68.25	71.07	70.98	2.80	75.37	72.02	70.88	71.40	72.24	72.42	1.75
FACT	73.49	73.08	68.69	69.62	71.19	71.22	2.10	75.13	72.27	71.07	71.28	72.49	72.44	1.62
JiGen	74.10	72.88	68.41	69.75	71.19	71.29	2.30	75.04	72.59	70.74	71.42	72.47	72.45	1.64
GroupDRO	72.26	71.25	63.49	65.70	68.08	68.18	3.68	73.95	70.97	69.92	67.95	70.91	70.70	2.17
IRM	68.46	69.26	59.45	64.61	65.38	65.45	3.88	72.51	70.84	67.43	67.99	69.74	69.69	2.08
Oracle	81.53	82.21	78.34	78.57	80.22	80.16	1.73	82.23	82.83	77.19	80.51	80.54	80.69	2.19
Oracle*	85.69	84.26	82.22	82.92	83.72	83.77	1.33	85.51	84.26	82.92	82.85	83.93	83.88	1.09

#### C.1 Benchmark with ResNet-18 as Backbone

As a large scale dataset, NICO<sup>++</sup> is diverse and rich enough to support training of ResNet-50 and ResNet-18. In the main paper we present Benchmark of classic DG and flexible DG with ResNet-50 as the backbone for current DG algorithms. In this section we benchmark current DG algorithms with ResNet-18 as the backbone. We keep the experimental settings and data split the same as those in Section 5.2 and 5.3 in the main paper and results of classic DG setting are in Table 5 and results of flexible DG setting are in Table 6.

Please note we adopt two methods to calculate the oracle results for with and without domain labels. Specifically, in the first approach we randomly split all data in target domains into training, validation and test sets with the ratio of 7:1:2 and train the model with ERM on the training subset, so that the model is trained with a mixture of target domains. In the second approach, we randomly split each target domain into training, validation and test sets with the ratio of 7:1:2, and train a model for each of target domains, so that both the training and test data are from a single domain in each training. We report the results of the first approach which is lower than the second approach in Table 2 and Table 3 in main paper donated as *oracle*. We donate the results of the first approach as *oracle* and the second as *oracle*\* here in Table 5.

SOTA methods including EoA, CORAL and StableNet still show outstanding performance with ResNet-18 as the backbone, which is consistent with results in Section 5.2 in the main paper, indicating the stability and consistency when benchmarking with NICO<sup>++</sup> across different backbones.

Table 6: Results of the flexible DG setting on NICO<sup>++</sup> with ResNet-18 as backbone.

Method	Deepall	SWAD	MMLD	RSC	AdaClust	SagNet	EoA	MixStyle	StableNet	FACT	JiGen	Oracle
Rand.	64.76	67.14	66.09	65.97	63.29	64.51	67.13	64.59	67.29	68.42	67.44	76.01
Comp.	68.93	70.25	68.20	68.22	66.33	68.43	70.85	67.86	70.72	71.70	70.64	78.63
Avg.	66.84	68.70	67.15	67.10	64.81	66.47	68.99	66.23	69.00	70.06	69.04	77.32

Table 7: Results of the DG setting on NICO<sup>++</sup> with randomly initialized ResNet-50 as the backbone.

Method		Trainin	g doma	ins: G, \	Wa, R, <i>A</i>	A, I, Di			Trainir	ng doma	ains: S,	G, Wa, F	R, I, O	
Tyredried	S	Wi	О	Da	Ova.	Avg.	Std	A	Wi	Da	Di	Ova.	Avg.	Std
Deepall	57.25	57.88	50.54	50.39	54.01	54.02	4.69	58.16	50.45	60.14	51.15	55.57	54.98	4.24
SagNet	58.85	58.46	55.38	50.03	55.85	55.68	3.53	59.23	55.30	59.28	50.10	56.79	55.98	3.76
EoA	58.03	57.39	54.15	50.22	54.82	54.95	3.10	58.82	54.27	58.20	51.55	56.19	55.71	2.97
Mixstyle	56.40	56.34	54.03	49.46	54.21	54.06	2.82	60.29	54.35	59.07	50.34	56.65	56.01	3.96
MMD	55.22	54.76	52.47	46.69	52.45	52.29	3.39	58.15	51.76	57.93	46.12	54.34	53.49	4.97
CORAL	58.09	56.89	54.52	47.88	54.50	54.35	3.95	58.56	54.51	58.89	47.98	55.76	54.99	4.40
StableNet	59.02	59.58	54.49	52.15	56.30	56.31	3.11	59.96	53.25	61.14	50.07	56.87	56.11	4.60
JiGen	57.28	55.68	55.78	51.32	55.06	55.02	2.23	58.17	54.01	56.28	51.74	55.40	55.05	2.41
GroupDRO	57.88	56.53	55.76	48.90	54.91	54.77	3.47	58.29	53.00	59.11	47.84	55.35	54.56	4.53

# C.2 Pretraining Methods

Though the pretraining on ImageNet [Deng et al., 2009] is widely adopted in current visual recognition algorithms as the initialization of the model, the mapping from visual features to category labels can be biased and misleading given that ImageNet can be considered as a set of data sampled from latent domains [Shen et al., 2021; He et al., 2021] which can be different from those in a given DG benchmark. For example, the images in ImageNet are similar to the ones in domain *photo* in PACS and *real* in DomainNet while contrasting with other domains, so that ImageNet can be considered as an extension of specific domains, causing unbalance and bias in domains. Moreover, if we consider the background of a image is its domain, then the diversity of background in ImageNet can leak knowledge about target domains which are supposed to be unknown in the training phase. Thus this is a critical problem in DG yet remains undiscussed.

We benchmark current DG methods with random initialization instead of pretrained on ImageNet. We adopt randomly initialized ResNet-50 as the backbone and keep the experimental settings and data split the same as those in Section 5.2 and 5.3 in the main paper. The results are shown in Table 7. Without pretraining, both ERM and most current DG methods still show valid results. We fail to achieve valid results with IRM and MLDG, which may be caused by the requirement of careful tunning and subtle choice of hyperparameters.

## C.3 Other Splits of Domains

Given that NICO<sup>++</sup> contains 10 common domains and 10 unique domains, extensive experimental settings with controllable degree and type of contribution shifts can be constructed with various selection of domains for training and test data. In the main paper we select *grass, water, rock, autumn, indoor* and *dim* as source domains and *sand, winter, outdoor, dark* as target domains in the first split in Section 5.2 while *autumn, winter, dark* and *dim* as target domains and others as source domains in the second split. Here we benchmark DG methods with other split of training and testing domains. We randomly select *rock, indoor, outdoor* and *dim* for testing and others for training. The results are in Table 9. The consistency of outstanding performance of some SOTA methods including EoA,

Table 8: Results of the DG setting on NICO<sup>++</sup> with randomly initialized ResNet-50 as the backbone.

Method	Deepall	SWAD	MMLD	RSC	SagNet	EoA	MixStyle	StableNet	JiGen
Rand.	51.13	52.05	49.85	51.98	52.55	51.52	50.29	52.95	51.80
Comp.	53.39	54.43	53.27	53.11	53.71	53.79	53.92	53.28	54.21
Avg.	52.26	53.24	51.56	52.55	53.13	52.66	52.11	53.12	53.01

Table 9: Results of the DG setting on other split of NICO<sup>++</sup> with ImageNet pretrained ResNet-50 as the backbone. The training domains are *grass*, *water*, *rock*, *autumn*, *indoor* and *dim* while the others are test domains.

Method		Train	ing domai	ns: S, Wi, I	Da, G, Wa,	A	
1/1011/001	R	I	O	Di	Ova.	Avg.	Std
Deepall	79.87	58.18	77.39	74.91	72.79	72.59	8.50
AdaClust	78.51	55.72	75.34	72.72	70.76	70.57	8.82
SagNet	79.45	56.44	76.69	75.20	72.14	71.94	9.08
EoA	81.30	60.69	78.75	76.06	74.39	74.20	8.02
Mixstyle	79.42	57.34	76.64	75.74	72.46	72.29	8.73
MLDG	80.13	59.03	77.49	75.23	73.15	72.97	8.23
MMD	80.60	59.15	77.96	75.73	73.55	73.36	8.38
CORAL	81.32	59.52	78.44	76.64	74.15	73.98	8.51
StableNet	80.98	59.88	78.65	76.11	74.11	73.91	8.28
FACT	79.89	57.53	77.27	77.63	73.25	73.08	9.03
JiGen	80.45	56.99	77.29	77.56	73.22	73.07	9.37
GroupDRO	80.06	58.44	77.62	75.21	73.04	72.83	8.49
IRM	70.19	48.96	66.16	61.76	61.90	61.77	7.97
Oracle	83.69	79.14	83.58	84.27	82.72	82.67	2.05
Oracle*	89.95	84.31	90.25	89.33	88.57	88.46	2.42

CORAL and StableNet across different splits indicates that the concept shifts between domains are comparable and small enough, so that common knowledge are strong and rich enough for models to learn. Please note the gap between *oracle*\* and *oracle* is considerable and the improvement space on NICO<sup>++</sup> for DG methods is significant.

### C.4 Implementation Details

**Data generation.** The MNIST-M are generated by blending digit figures from the original MNIST dataset over patches extracted from images in BSDS500 dataset. The backgrounds are cropped from 200 images, resulting in 200 domains. The backgrounds from the same domain may be different given they are randomly cropped from the same image.

**Datasets evaluation.** For experiments of datasets evaluation in Section 4.3 in the main paper, we adopt ResNet-50 [He et al., 2016] as the backbone for NICO<sup>++</sup>, PACS, DomainNet, VLCS, and Office-Home and shallower CNNs for MNIST-M as its image size is small. We show the structure of the used shallow CNNs in Table 12. We set the learning rate to 0.1 and batch to 64 for 20 epochs of training.

**DG benchmarks.** <sup>3</sup> For experiments of benchmarking DG algorithms, we adopt weights pretrained on ImageNet as the initialization in Section 5.2, 5.3 and 5.4 in the main paper. The batch size is 192, the training epoch number is 60, learning rate is 2e-3 and decays to 2e-4 at epoch 30, and weight decay is 1e-3. For experiments without pretrained initialization in Section C.2, the batch size is 192, the training epoch number is 90, learning rate is 2e-2 with a cosine decay process, and weight decay is 1e-4.

# D More Statics and Example Images of NICO<sup>++</sup>

We show the detailed statistics of common and unique domains of the NICO<sup>++</sup> dataset in Table 10 and Table 11, respectively. We present all the names of unique domains and image numbers for each category.

We show example images of the common and unique domains in NICO<sup>++</sup> in Figure 3 and Figure 4, respectively.

<sup>&</sup>lt;sup>3</sup>Both NICO<sup>++</sup> and the code for benchmarking can be found at https://github.com/xxgege/NICO-plus.

Table 10: Detailed statistics of common domains in the NICO $^{++}$  dataset.

Category         water         grass         sand         rock         autum         winter         indoor         outdoor         dim         data         Place           car         306         321         244         285         206         348         386         402         300         388         184           flower         336         319         222         322         218         218         220         214         98         196           penguin         336         350         330         83         50         296         80         220         214         98         196           camel         332         263         330         83         50         296         332         276         145         111         237           chair         503         213         232         174         218         236         276         150         190         191         143         237         192         192         150         192         192         192         192         192         192         192         192         192         192         192         192         192         192         192         192		1				Commo	n Domain	s				
Flower   358	Category	water	grass	sand	rock	autumn	winter	indoor	outdoor	dim	dark	Total
penguin         396         355         258         233         50         364         50         174         276         50         220           camel         328         263         330         83         50         296         80         220         214         98         1962           chair         1503         213         216         81         234         236         332         276         145         111         2347           montor         50         62         50         50         50         313         67         50         50         72           truck         442         359         213         232         174         218         204         246         331         213         239         194           wheat         106         290         50         50         137         133         50         139         199         115         126           sword         71         173         66         193         50         355         50         269         115         50         114           seal         141         290         284         272         50         355 </td <td>car</td> <td>306</td> <td>321</td> <td>244</td> <td>285</td> <td>206</td> <td>348</td> <td>386</td> <td>402</td> <td>300</td> <td>386</td> <td>3184</td>	car	306	321	244	285	206	348	386	402	300	386	3184
camel         328         263         330         83         50         296         80         220         214         98         1962           chair         503         213         216         81         234         236         332         276         145         111         2347           monitor         50         62         50         50         50         303         367         50         50         50           truck         142         359         213         232         174         218         204         246         331         213         2632           tiger         374         297         50         201         126         328         218         78         73         199         194           g         106         290         50         50         137         133         50         159         155         10         191         115         160           sword         71         173         66         193         50         57         178         87         89         50         101           seal         414         290         284         272         50	flower	358	419	222	322	128	218	229	341	221	319	2777
chair         503         213         216         81         234         236         332         276         145         111         2347           monitor         50         62         50         50         50         50         313         67         50         50         792           truck         442         359         213         232         174         218         204         246         331         213         2632           tiger         374         297         50         201         126         328         218         78         73         199         1944           wheat         106         290         284         272         50         355         50         139         190         115         50         191         194         194         194         90         50         50         355         50         269         115         50         110           seal         414         290         284         272         50         355         50         269         115         50         114           wolf         277         239         120         255         235         281 </td <td>penguin</td> <td>396</td> <td>355</td> <td>258</td> <td>233</td> <td>50</td> <td>364</td> <td>50</td> <td>174</td> <td>276</td> <td>50</td> <td>2206</td>	penguin	396	355	258	233	50	364	50	174	276	50	2206
monitor         50         62         50         50         50         313         67         50         50         792           truck         442         359         213         232         174         218         204         246         331         213         2632           tiger         374         297         50         201         126         328         218         78         73         199         194           wheat         106         290         50         50         137         133         50         139         199         115         1269           sword         71         173         66         193         50         57         178         87         89         50         1014           seal         414         290         284         272         50         355         50         269         155         50         101         19         115         150         101           seal         414         290         225         235         281         107         50         114         310         176         428         126           fish         248         186	camel	328	263	330	83	50	296	80	220	214	98	1962
truck         442         359         213         232         174         218         204         246         331         213         263           tiger         374         297         50         201         126         328         218         78         73         199         1944           wheat         106         290         50         50         137         133         50         139         199         115         1269           sword         71         173         66         193         50         57         178         87         89         50         1014           seal         414         290         284         272         50         355         50         269         115         50         2149           wolf         277         239         120         265         235         281         100         150         247         266         50         294         278         248           fish         248         186         94         95         50         50         114         310         176         54         1350           lifeboat         543         125         1	chair	503	213	216	81	234	236	332	276	145	111	2347
tiger         374         297         50         201         126         328         218         78         73         199         115         1269           wheat         106         290         50         50         137         133         50         139         199         115         1269           sword         71         173         66         193         50         57         178         87         89         50         1014           seal         414         290         284         272         50         355         50         269         115         50         2149           wolf         277         239         120         265         235         281         107         50         113         50         244         281         180         180         116         180         113         130         137         137         180           fish         248         186         94         95         50         50         311         50         82         278         248           fish         343         125         189         123         50         118         151         152	monitor	50	62	50	50	50	50	313	67	50	50	792
wheat         106         290         50         50         137         133         50         139         199         115         126           sword         71         173         66         193         50         57         178         87         89         50         1014           seal         414         290         284         272         50         355         50         269         115         50         2149           wolf         277         239         120         265         235         281         107         50         179         137         1890           life on         253         460         270         256         125         246         236         50         294         278         2468           fish         248         186         94         95         50         50         311         50         82         209         268           dolphin         343         188         180         50         50         247         258         234         66         166           difeboat         545         185         185         68         50         186         78	truck	442	359	213	232	174	218	204	246	331	213	2632
sword         71         173         66         193         50         57         178         87         89         50         1014           seal         414         290         284         272         50         355         50         269         115         50         2149           wolf         277         239         120         265         235         281         107         50         179         137         1890           lion         253         460         270         256         125         246         236         50         294         228         2488           fish         248         186         94         95         50         50         311         50         82         100         1266           dolphin         340         88         118         50         50         50         114         310         176         54         180           lifeboat         543         125         189         123         50         118         151         379         60         1616           corn         155         195         68         50         50         247         258 <td>tiger</td> <td>374</td> <td>297</td> <td>50</td> <td>201</td> <td>126</td> <td>328</td> <td>218</td> <td>78</td> <td>73</td> <td>199</td> <td>1944</td>	tiger	374	297	50	201	126	328	218	78	73	199	1944
seal         414         290         284         272         50         355         50         269         115         50         2149           wolf         277         239         120         265         235         281         107         50         179         137         1890           lion         253         460         270         256         125         246         236         50         294         278         2468           fish         248         186         94         95         50         50         311         50         82         100         1266           dolphin         340         88         118         50         50         50         114         310         176         54         130           lifeboat         543         125         189         123         50         118         151         310         176         54         130           tank         162         252         202         50         50         247         258         234         65         96         1616           corn         155         195         68         50         186         78 </td <td>wheat</td> <td>106</td> <td>290</td> <td>50</td> <td>50</td> <td>137</td> <td>133</td> <td>50</td> <td>139</td> <td>199</td> <td>115</td> <td>1269</td>	wheat	106	290	50	50	137	133	50	139	199	115	1269
wolf         277         239         120         265         235         281         107         50         179         137         1890           lion         253         460         270         256         125         246         236         50         294         278         2468           fish         248         186         94         95         50         50         311         50         82         100         1266           dolphin         340         88         118         50         50         50         114         310         176         54         130           lifeboat         543         125         189         123         50         118         151         375         94         100         1868           tank         162         252         202         50         50         247         258         234         65         96         1616           corn         155         195         68         50         186         78         150         186         151         152         1371           fishing rod         492         223         313         249         190	sword	71	173	66	193	50	57	178	87	89	50	1014
lion         253         460         270         256         125         246         236         50         294         278         248           fish         248         186         94         95         50         50         311         50         82         100         1266           dolphin         340         88         118         50         50         50         114         310         176         54         1350           lifeboat         543         125         189         123         50         118         151         375         94         100         1868           tank         162         252         202         50         50         247         258         234         65         96         1616           corn         155         195         68         50         186         78         150         186         151         152         1371           fishing rod         492         223         313         249         190         317         195         379         265         69         2692           owl         230         378         167         123         193	seal	414	290	284	272	50	355	50	269	115	50	2149
fish         248         186         94         95         50         50         311         50         82         100         126           dolphin         340         88         118         50         50         50         114         310         176         54         1350           lifeboat         543         125         189         123         50         118         151         375         94         100         1868           tank         162         252         202         50         50         247         258         234         65         96         1616           corn         155         195         68         50         186         78         150         186         151         152         1371           fishing rod         492         223         313         249         190         317         195         379         265         69         2692           owl         230         378         167         123         193         328         166         197         290         251         2323           sunflower         198         327         124         97         54	wolf	277	239	120	265	235	281	107	50	179	137	1890
dolphin         340         88         118         50         50         50         114         310         176         54         130           lifeboat         543         125         189         123         50         118         151         375         94         100         1868           tank         162         252         202         50         50         247         258         234         65         96         1616           com         155         195         68         50         186         78         150         186         151         152         1371           fishing rod         1492         223         313         249         190         317         195         379         265         69         2692           owl         1230         378         167         123         193         328         166         197         290         251         1232           sunflower         198         327         124         97         54         165         63         209         289         216         1742           cow         387         861         323         150         233 <td>lion</td> <td>253</td> <td>460</td> <td>270</td> <td>256</td> <td>125</td> <td>246</td> <td>236</td> <td>50</td> <td>294</td> <td>278</td> <td>2468</td>	lion	253	460	270	256	125	246	236	50	294	278	2468
lifeboat         543         125         189         123         50         118         151         375         94         100         1868           tank         162         252         202         50         50         247         258         234         65         96         1616           corn         155         195         68         50         186         78         150         186         151         152         1371           fishing rod         492         223         313         249         190         317         195         379         265         69         2692           owl         230         378         167         123         193         328         166         197         290         251         2323           sunflower         198         327         124         97         54         165         63         209         289         216         1742           cow         387         861         323         150         233         445         296         263         268         128         3354           bird         606         595         229         301         180 </td <td>fish</td> <td>248</td> <td>186</td> <td>94</td> <td>95</td> <td>50</td> <td>50</td> <td>311</td> <td>50</td> <td>82</td> <td>100</td> <td>1266</td>	fish	248	186	94	95	50	50	311	50	82	100	1266
tank         162         252         202         50         50         247         258         234         65         96         1616           com         155         195         68         50         186         78         150         186         151         152         1371           fishing rod         492         223         313         249         190         317         195         379         265         69         2692           owl         230         378         167         123         193         328         166         197         290         251         2323           sunflower         198         327         124         97         54         165         63         209         289         216         1742           cow         387         861         323         150         233         445         296         263         268         128         3354           bird         606         595         229         301         180         423         176         203         414         149         3276           clock         213         283         182         84         252	dolphin	340	88	118	50	50	50	114	310	176	54	1350
corn         155         195         68         50         186         78         150         186         151         152         1371           fishing rod         492         223         313         249         190         317         195         379         265         69         2692           owl         230         378         167         123         193         328         166         197         290         251         2323           sunflower         198         327         124         97         54         165         63         209         289         216         1742           cow         387         861         323         150         233         445         296         263         268         128         3354           bird         606         595         229         301         180         423         176         203         414         149         3276           clock         213         283         182         84         252         259         239         267         94         171         2044           shrimp         260         190         117         50         50<	lifeboat	543	125	189	123	50	118	151	375	94	100	1868
fishing rod         492         223         313         249         190         317         195         379         265         69         2692           owl         230         378         167         123         193         328         166         197         290         251         2323           sunflower         198         327         124         97         54         165         63         209         289         216         1742           cow         387         861         323         150         233         445         296         263         268         128         3354           bird         606         595         229         301         180         423         176         203         414         149         3276           clock         213         283         182         84         252         259         239         267         94         171         2044           shrimp         260         190         117         50         50         50         86         50         50         56         959           goose         278         391         106         57         146 <td>tank</td> <td>162</td> <td>252</td> <td>202</td> <td>50</td> <td>50</td> <td>247</td> <td>258</td> <td>234</td> <td>65</td> <td>96</td> <td>1616</td>	tank	162	252	202	50	50	247	258	234	65	96	1616
owl         230         378         167         123         193         328         166         197         290         251         2323           sunflower         198         327         124         97         54         165         63         209         289         216         1742           cow         387         861         323         150         233         445         296         263         268         128         3354           bird         606         595         229         301         180         423         176         203         414         149         3276           clock         213         283         182         84         252         259         239         267         94         171         2044           shrimp         260         190         117         50         50         50         86         50         50         56         959           goose         278         391         106         57         146         154         87         349         193         50         1811           airplane         256         276         281         268         71	corn	155	195	68	50	186	78	150	186	151	152	1371
sunflower         198         327         124         97         54         165         63         209         289         216         1742           cow         387         861         323         150         233         445         296         263         268         128         3354           bird         606         595         229         301         180         423         176         203         414         149         3276           clock         213         283         182         84         252         259         239         267         94         171         2044           shrimp         260         190         117         50         50         50         86         50         50         56         959           goose         278         391         106         57         146         154         87         349         193         50         1811           airplane         256         276         281         268         71         295         243         345         229         221         2485           shark         289         123         209         50         50	fishing rod	492	223	313	249	190	317	195	379	265	69	2692
cow         387         861         323         150         233         445         296         263         268         128         3354           bird         606         595         229         301         180         423         176         203         414         149         3276           clock         213         283         182         84         252         259         239         267         94         171         2044           shrimp         260         190         117         50         50         50         86         50         50         56         959           goose         278         391         106         57         146         154         87         349         193         50         1811           airplane         256         276         281         268         71         295         243         345         229         221         2485           shark         289         123         209         50         50         50         52         257         255         162         1497           rabbit         160         457         232         122         126	owl	230	378	167	123	193	328	166	197	290	251	2323
bird         606         595         229         301         180         423         176         203         414         149         3276           clock         213         283         182         84         252         259         239         267         94         171         2044           shrimp         260         190         117         50         50         50         86         50         50         56         959           goose         278         391         106         57         146         154         87         349         193         50         1811           airplane         256         276         281         268         71         295         243         345         229         221         2485           shark         289         123         209         50         50         50         52         257         255         162         1497           rabbit         160         457         232         122         126         342         309         167         88         67         2070           snake         252         364         347         206         150	sunflower	198	327	124	97	54	165	63	209	289	216	1742
clock         213         283         182         84         252         259         239         267         94         171         2044           shrimp         260         190         117         50         50         50         86         50         50         56         959           goose         278         391         106         57         146         154         87         349         193         50         1811           airplane         256         276         281         268         71         295         243         345         229         221         2485           shark         289         123         209         50         50         50         52         257         255         162         1497           rabbit         160         457         232         122         126         342         309         167         88         67         2070           snake         252         364         347         206         150         74         197         187         50         142         1969           hot air balloon         460         270         319         254         147 </td <td>cow</td> <td>387</td> <td>861</td> <td>323</td> <td>150</td> <td>233</td> <td>445</td> <td>296</td> <td>263</td> <td>268</td> <td>128</td> <td>3354</td>	cow	387	861	323	150	233	445	296	263	268	128	3354
shrimp         260         190         117         50         50         50         86         50         50         56         959           goose         278         391         106         57         146         154         87         349         193         50         1811           airplane         256         276         281         268         71         295         243         345         229         221         2485           shark         289         123         209         50         50         50         52         257         255         162         1497           rabbit         160         457         232         122         126         342         309         167         88         67         2070           snake         252         364         347         206         150         74         197         187         50         142         1969           hot air balloon         460         270         319         254         147         328         50         367         227         291         2713           lizard         369         374         312         344         130	bird	606	595	229	301	180	423	176	203	414	149	3276
goose         278         391         106         57         146         154         87         349         193         50         1811           airplane         256         276         281         268         71         295         243         345         229         221         2485           shark         289         123         209         50         50         50         52         257         255         162         1497           rabbit         160         457         232         122         126         342         309         167         88         67         2070           snake         252         364         347         206         150         74         197         187         50         142         1969           hot air balloon         460         270         319         254         147         328         50         367         227         291         2713           lizard         369         374         312         344         130         57         161         346         50         106         2249           spider         246         268         339         98 <t< td=""><td>clock</td><td>213</td><td>283</td><td>182</td><td>84</td><td>252</td><td>259</td><td>239</td><td>267</td><td>94</td><td>171</td><td>2044</td></t<>	clock	213	283	182	84	252	259	239	267	94	171	2044
airplane         256         276         281         268         71         295         243         345         229         221         2485           shark         289         123         209         50         50         50         52         257         255         162         1497           rabbit         160         457         232         122         126         342         309         167         88         67         2070           snake         252         364         347         206         150         74         197         187         50         142         1969           hot air balloon         460         270         319         254         147         328         50         367         227         291         2713           lizard         369         374         312         344         130         57         161         346         50         106         2249           hat         280         285         295         73         210         142         376         404         147         92         2304           spider         246         268         339         98 <th< td=""><td>shrimp</td><td>260</td><td>190</td><td>117</td><td>50</td><td>50</td><td>50</td><td>86</td><td>50</td><td>50</td><td>56</td><td>959</td></th<>	shrimp	260	190	117	50	50	50	86	50	50	56	959
shark         289         123         209         50         50         50         52         257         255         162         1497           rabbit         160         457         232         122         126         342         309         167         88         67         2070           snake         252         364         347         206         150         74         197         187         50         142         1969           hot air balloon         460         270         319         254         147         328         50         367         227         291         2713           lizard         369         374         312         344         130         57         161         346         50         106         2249           hat         280         285         295         73         210         142         376         404         147         92         2304           spider         246         268         339         98         50         88         179         248         194         212         1922           motorcycle         390         350         265         266 <t< td=""><td>goose</td><td>278</td><td>391</td><td>106</td><td>57</td><td>146</td><td>154</td><td>87</td><td>349</td><td>193</td><td>50</td><td>1811</td></t<>	goose	278	391	106	57	146	154	87	349	193	50	1811
rabbit         160         457         232         122         126         342         309         167         88         67         2070           snake         252         364         347         206         150         74         197         187         50         142         1969           hot air balloon         460         270         319         254         147         328         50         367         227         291         2713           lizard         369         374         312         344         130         57         161         346         50         106         2249           hat         280         285         295         73         210         142         376         404         147         92         2304           spider         246         268         339         98         50         88         179         248         194         212         1922           motorcycle         390         350         265         266         258         220         285         347         331         239         2951           tortoise         292         357         300         199	airplane	256	276	281	268	71	295	243	345	229	221	2485
snake         252         364         347         206         150         74         197         187         50         142         1969           hot air balloon         460         270         319         254         147         328         50         367         227         291         2713           lizard         369         374         312         344         130         57         161         346         50         106         2249           hat         280         285         295         73         210         142         376         404         147         92         2304           spider         246         268         339         98         50         88         179         248         194         212         1922           motorcycle         390         350         265         266         258         220         285         347         331         239         2951           tortoise         292         357         300         199         68         50         134         291         64         50         1805           dog         886         488         410         240	shark	289	123	209	50	50	50	52	257	255	162	1497
hot air balloon         460         270         319         254         147         328         50         367         227         291         2713           lizard         369         374         312         344         130         57         161         346         50         106         2249           hat         280         285         295         73         210         142         376         404         147         92         2304           spider         246         268         339         98         50         88         179         248         194         212         1922           motorcycle         390         350         265         266         258         220         285         347         331         239         2951           tortoise         292         357         300         199         68         50         134         291         64         50         1805           dog         886         488         410         240         311         831         437         456         322         239         4620           crocodile         343         255         272         151	rabbit	160	457	232	122	126	342	309	167	88	67	2070
lizard         369         374         312         344         130         57         161         346         50         106         2249           hat         280         285         295         73         210         142         376         404         147         92         2304           spider         246         268         339         98         50         88         179         248         194         212         1922           motorcycle         390         350         265         266         258         220         285         347         331         239         2951           tortoise         292         357         300         199         68         50         134         291         64         50         1805           dog         886         488         410         240         311         831         437         456         322         239         4620           crocodile         343         255         272         151         50         50         138         327         77         157         1820	snake	252	364	347	206	150	74	197	187	50	142	1969
hat         280         285         295         73         210         142         376         404         147         92         2304           spider         246         268         339         98         50         88         179         248         194         212         1922           motorcycle         390         350         265         266         258         220         285         347         331         239         2951           tortoise         292         357         300         199         68         50         134         291         64         50         1805           dog         886         488         410         240         311         831         437         456         322         239         4620           crocodile         343         255         272         151         50         50         138         327         77         157         1820	hot air balloon	460	270	319	254	147	328	50	367	227	291	2713
spider         246         268         339         98         50         88         179         248         194         212         1922           motorcycle         390         350         265         266         258         220         285         347         331         239         2951           tortoise         292         357         300         199         68         50         134         291         64         50         1805           dog         886         488         410         240         311         831         437         456         322         239         4620           crocodile         343         255         272         151         50         50         138         327         77         157         1820	lizard	369	374	312	344	130	57	161	346	50	106	2249
motorcycle         390         350         265         266         258         220         285         347         331         239         2951           tortoise         292         357         300         199         68         50         134         291         64         50         1805           dog         886         488         410         240         311         831         437         456         322         239         4620           crocodile         343         255         272         151         50         50         138         327         77         157         1820	hat	280	285	295	73	210	142	376	404	147	92	2304
tortoise   292   357   300   199   68   50   134   291   64   50   1805   dog   886   488   410   240   311   831   437   456   322   239   4620   crocodile   343   255   272   151   50   50   138   327   77   157   1820	spider	246	268	339	98	50	88	179	248	194	212	1922
dog         886         488         410         240         311         831         437         456         322         239         4620           crocodile         343         255         272         151         50         50         138         327         77         157         1820	motorcycle	390	350	265	266	258	220	285	347	331	239	2951
crocodile   343 255 272 151 50 50 138 327 77 157   1820	tortoise	292	357	300	199	68	50	134	291	64	50	1805
1	dog	886	488	410	240	311	831	437	456	322	239	4620
elephant   402 455 326 85 50 169 96 286 338 168   2375	crocodile	343	255	272	151	50	50	138	327	77	157	1820
	elephant	402	455	326	85	50	169	96	286	338	168	2375

Dec	chicken	210	268	138	50	80	291	211	272	51	50	1621
fox         186         401         236         152         217         271         172         161         133         193         2122           phone         417         219         340         130         100         156         284         234         106         311         2297           bus         348         332         195         187         162         262         280         367         202         220         225           cat         353         455         238         187         162         669         518         249         241         228         3392           sailboat         434         332         222         236         92         226         78         402         251         205         2478           giraffe         368         444         247         149         89         117         135         214         277         86         2126           cactus         298         319         299         205         50         202         306         203         300         2140           raitinin         271         346         2121         219         243	bee	155	226	104	50	50	59	50	146	50	50	940
Phone	gun	290	283	51	71	73	130	346	224	91	160	1719
bus         348         332         195         187         162         262         280         367         202         220         2555           cat         353         455         238         187         224         699         518         249         241         228         3392           sailboat         434         332         222         236         92         226         78         402         251         205         2478           giraffe         368         444         247         149         89         117         135         214         277         86         2126           catus         298         319         299         205         50         202         306         203         310         211         2403           pumpkin         212         236         129         75         289         64         137         240         167         89         1638           train         271         346         212         219         243         279         115         202         238         263         2388           dragonfly         226         447         138         188 <th< td=""><td>fox</td><td>186</td><td>401</td><td>236</td><td>152</td><td>217</td><td>271</td><td>172</td><td>161</td><td>133</td><td>193</td><td>2122</td></th<>	fox	186	401	236	152	217	271	172	161	133	193	2122
cat         353         455         238         187         224         699         518         249         241         228         3392           sailboat         434         332         222         236         92         226         78         402         251         205         2478           giraffe         368         444         247         149         89         117         135         214         277         86         2126           cactus         298         319         299         205         50         202         306         203         310         211         2403           pumpkin         212         236         129         75         289         64         137         240         167         89         1638           train         271         346         212         219         243         279         115         202         238         263         2388           dragonfly         226         447         138         188         94         50         50         250         291         80         1814           ship         402         203         225         205         7	phone	417	219	340	130	100	156	284	234	106	311	2297
sailboat         434         332         222         236         92         226         78         402         251         205         2478           giraffe         368         444         247         149         89         117         135         214         277         86         2126           cactus         298         319         299         205         50         202         306         203         310         211         240           pumpkin         212         236         129         75         289         64         137         240         167         89         1638           train         271         346         212         219         243         279         115         202         238         263         2388           dragonfly         226         447         138         188         94         50         50         250         291         80         181814           ship         402         203         225         205         74         213         200         378         302         244         2446           belicycle         327         362         215         327	bus	348	332	195	187	162	262	280	367	202	220	2555
giraffe         368         444         247         149         89         117         135         214         277         86         2126           cactus         298         319         299         205         50         202         306         203         310         211         2403           pumpkin         212         236         129         75         289         64         137         240         167         89         1638           train         271         346         212         219         243         279         115         202         238         263         2388           dragonfly         226         447         138         188         94         50         50         50         291         80         1814           ship         402         203         225         205         74         213         200         378         302         244         2446           helicopter         249         308         388         225         73         241         287         436         314         233         215           racket         135         241         113         50 <th< td=""><td>cat</td><td>353</td><td>455</td><td>238</td><td>187</td><td>224</td><td>699</td><td>518</td><td>249</td><td>241</td><td>228</td><td>3392</td></th<>	cat	353	455	238	187	224	699	518	249	241	228	3392
cactus         298         319         299         205         50         202         306         203         310         211         2403           pumpkin         212         236         129         75         289         64         137         240         167         89         1638           train         271         346         212         219         243         279         115         202         238         263         2388           dragonfly         226         447         188         188         94         50         50         250         291         80         1814           ship         402         203         225         205         74         213         200         378         302         244         2446           helicopter         249         308         338         225         73         241         287         436         314         233         2704           bicycle         327         302         215         327         208         321         202         415         385         253         3015           racket         135         241         133         145	sailboat	434	332	222	236	92	226	78	402	251	205	2478
pumpkin         212         236         129         75         289         64         137         240         167         89         1638           train         271         346         212         219         243         279         115         202         238         263         2388           dragonfly         226         447         138         188         94         50         50         250         291         80         1814           ship         402         203         225         205         74         213         200         378         302         244         2446           helicopter         249         308         338         225         73         241         287         436         314         233         2704           bicycle         337         362         215         327         208         321         202         415         385         253         3015           racket         135         241         113         50         50         53         162         207         76         64         1151           squirrel         209         437         299         241	giraffe	368	444	247	149	89	117	135	214	277	86	2126
train         271         346         212         219         243         279         115         202         238         263         2388           dragonfly         226         447         138         188         94         50         50         250         291         80         1814           ship         402         203         225         205         74         213         200         378         302         244         2446           helicopter         249         308         338         225         73         241         287         436         314         233         2704           bicycle         327         362         215         327         208         321         202         415         385         253         3015           racket         135         241         113         50         50         53         162         207         76         64         1151           squirrel         209         437         299         241         272         376         80         266         107         91         12378           bear         550         665         154         193         <	cactus	298	319	299	205	50	202	306	203	310	211	2403
dragonfly         226         447         138         188         94         50         50         250         291         80         1814           ship         402         203         225         205         74         213         200         378         302         244         2446           helicopter         249         308         338         225         73         241         287         436         314         233         2704           bicycle         327         362         215         327         208         321         202         415         385         253         3015           racket         135         241         113         50         50         53         162         207         76         64         1151           squirrel         209         437         299         241         272         376         80         266         107         91         2378           bear         550         665         154         193         145         624         239         131         164         132         2997           scooter         132         240         103         110	pumpkin	212	236	129	75	289	64	137	240	167	89	1638
ship         402         203         225         205         74         213         200         378         302         244         2446           helicopter         249         308         338         225         73         241         287         436         314         233         2704           bicycle         327         362         215         327         208         321         202         415         385         253         3015           racket         135         241         113         50         50         53         162         207         76         64         1151           squirrel         209         437         299         241         272         376         80         266         107         91         2378           bear         550         665         154         193         145         624         239         131         164         132         299           scooter         132         240         103         110         179         130         119         222         71         99         1405           mailbox         92         309         227         234 <t< td=""><td>train</td><td>271</td><td>346</td><td>212</td><td>219</td><td>243</td><td>279</td><td>115</td><td>202</td><td>238</td><td>263</td><td>2388</td></t<>	train	271	346	212	219	243	279	115	202	238	263	2388
helicopter         249         308         338         225         73         241         287         436         314         233         2704           bicycle         327         362         215         327         208         321         202         415         385         253         3015           racket         135         241         113         50         50         53         162         207         76         64         1151           squirrel         209         437         299         241         272         376         80         266         107         91         2378           bear         550         665         154         193         145         624         239         131         164         132         2997           scooter         132         240         103         110         179         130         119         222         71         99         1405           mailbox         92         309         227         234         89         239         73         229         78         50         1620           horse         305         438         386         174 <td< td=""><td>dragonfly</td><td>226</td><td>447</td><td>138</td><td>188</td><td>94</td><td>50</td><td>50</td><td>250</td><td>291</td><td>80</td><td>  1814</td></td<>	dragonfly	226	447	138	188	94	50	50	250	291	80	1814
bicycle         327         362         215         327         208         321         202         415         385         253         3015           racket         135         241         113         50         50         53         162         207         76         64         1151           squirrel         209         437         299         241         272         376         80         266         107         91         2378           bear         550         665         154         193         145         624         239         131         164         132         2997           scooter         132         240         103         110         179         130         119         222         71         99         1405           mailbox         92         309         227         234         89         239         73         229         78         50         1620           horse         305         438         386         174         239         319         293         375         318         162         3009           pineapple         363         240         249         50	ship	402	203	225	205	74	213	200	378	302	244	2446
racket         135         241         113         50         50         53         162         207         76         64         1151           squirrel         209         437         299         241         272         376         80         266         107         91         2378           bear         550         665         154         193         145         624         239         131         164         132         2997           scooter         132         240         103         110         179         130         119         222         71         99         1405           mailbox         92         309         227         234         89         239         73         229         78         50         1620           horse         305         438         386         174         239         319         293         375         318         162         3009           pineapple         363         240         249         50         50         63         125         154         50         59         1403           banana         116         367         50         50         50	helicopter	249	308	338	225	73	241	287	436	314	233	2704
squirrel         209         437         299         241         272         376         80         266         107         91         2378           bear         550         665         154         193         145         624         239         131         164         132         2997           scooter         132         240         103         110         179         130         119         222         71         99         1405           mailbox         92         309         227         234         89         239         73         229         78         50         1620           horse         305         438         386         174         239         319         293         375         318         162         3009           pineapple         363         240         249         50         50         63         125         154         50         59         1403           banana         116         367         50         50         50         50         184         130         50         50         1097           mushroom         96         321         155         50         254 <td>bicycle</td> <td>327</td> <td>362</td> <td>215</td> <td>327</td> <td>208</td> <td>321</td> <td>202</td> <td>415</td> <td>385</td> <td>253</td> <td>3015</td>	bicycle	327	362	215	327	208	321	202	415	385	253	3015
bear         550         665         154         193         145         624         239         131         164         132         2997           scooter         132         240         103         110         179         130         119         222         71         99         1405           mailbox         92         309         227         234         89         239         73         229         78         50         1620           horse         305         438         386         174         239         319         293         375         318         162         3009           pineapple         363         240         249         50         50         63         125         154         50         59         1403           banana         116         367         50         50         50         50         184         130         50         50         1097           mushroom         96         321         155         50         254         111         173         245         99         129         1633           cauliflower         84         79         50         50         50 <td>racket</td> <td>135</td> <td>241</td> <td>113</td> <td>50</td> <td>50</td> <td>53</td> <td>162</td> <td>207</td> <td>76</td> <td>64</td> <td>  1151</td>	racket	135	241	113	50	50	53	162	207	76	64	1151
scooter         132         240         103         110         179         130         119         222         71         99         1405           mailbox         92         309         227         234         89         239         73         229         78         50         1620           horse         305         438         386         174         239         319         293         375         318         162         3009           pineapple         363         240         249         50         50         63         125         154         50         59         1403           banana         116         367         50         50         50         50         184         130         50         50         1097           mushroom         96         321         155         50         254         111         173         245         99         129         1633           cauliflower         84         79         50         50         50         101         79         50         50         60           whale         2222         87         205         60         50         103	squirrel	209	437	299	241	272	376	80	266	107	91	2378
mailbox         92         309         227         234         89         239         73         229         78         50         1620           horse         305         438         386         174         239         319         293         375         318         162         3009           pineapple         363         240         249         50         50         63         125         154         50         59         1403           banana         116         367         50         50         50         50         184         130         50         50         1097           mushroom         96         321         155         50         254         111         173         245         99         129         1633           cauliflower         84         79         50         50         50         119         79         50         50         661           whale         2222         87         205         60         50         103         50         214         282         73         1346           frog         296         351         233         258         208         99	bear	550	665	154	193	145	624	239	131	164	132	2997
horse         305         438         386         174         239         319         293         375         318         162           3009           pineapple         363         240         249         50         50         63         125         154         50         59         1403           banana         116         367         50         50         50         50         184         130         50         50         1097           mushroom         96         321         155         50         254         111         173         245         99         129         1633           cauliflower         84         79         50         50         50         50         119         79         50         50         661           whale         2222         87         205         60         50         103         50         214         282         73         1346           frog         296         351         233         258         208         99         50         106         54         248         1903           football         140         235         306         50         60	scooter	132	240	103	110	179	130	119	222	71	99	1405
pineapple         363         240         249         50         50         63         125         154         50         59           1403           banana         116         367         50         50         50         50         184         130         50         50         1097           mushroom         96         321         155         50         254         111         173         245         99         129         1633           cauliflower         84         79         50         50         50         50         119         79         50         50         661           whale         2222         87         205         60         50         103         50         214         282         73         1346           frog         296         351         233         258         208         99         50         106         54         248         1903           football         140         235         306         50         60         133         101         278         163         50         1516           camera         254         255         253         126         249	mailbox	92	309	227	234	89	239	73	229	78	50	1620
banana         116         367         50         50         50         50         184         130         50         50         1097           mushroom         96         321         155         50         254         111         173         245         99         129         1633           cauliflower         84         79         50         50         50         50         119         79         50         50         661           whale         222         87         205         60         50         103         50         214         282         73         1346           frog         296         351         233         258         208         99         50         106         54         248         1903           football         140         235         306         50         60         133         101         278         163         50         1516           camera         254         255         253         126         249         208         275         211         261         139         2231           ostrich         252         286         310         113         50	horse	305	438	386	174	239	319	293	375	318	162	3009
mushroom         96         321         155         50         254         111         173         245         99         129         1633           cauliflower         84         79         50         50         50         50         119         79         50         50         661           whale         2222         87         205         60         50         103         50         214         282         73         1346           frog         296         351         233         258         208         99         50         106         54         248         1903           football         140         235         306         50         60         133         101         278         163         50         1516           camera         254         255         253         126         249         208         275         211         261         139         2231           ostrich         252         286         310         113         50         163         118         336         153         50         1831           beetle         170         295         258         214         114	pineapple	363	240	249	50	50	63	125	154	50	59	1403
cauliflower         84         79         50         50         50         50         119         79         50         50         661           whale         222         87         205         60         50         103         50         214         282         73         1346           frog         296         351         233         258         208         99         50         106         54         248         1903           football         140         235         306         50         60         133         101         278         163         50         1516           camera         254         255         253         126         249         208         275         211         261         139         2231           ostrich         252         286         310         113         50         163         118         336         153         50         1831           beetle         170         295         258         214         114         53         50         138         65         109         1466           tent         441         389         270         250         265	banana	116	367	50	50	50	50	184	130	50	50	1097
whale         222         87         205         60         50         103         50         214         282         73         1346           frog         296         351         233         258         208         99         50         106         54         248         1903           football         140         235         306         50         60         133         101         278         163         50         1516           camera         254         255         253         126         249         208         275         211         261         139         2231           ostrich         252         286         310         113         50         163         118         336         153         50         1831           beetle         170         295         258         214         114         53         50         138         65         109         1466           tent         441         389         270         250         265         279         163         288         280         288         2913           kangaroo         252         346         304         110         76 <td>mushroom</td> <td>96</td> <td>321</td> <td>155</td> <td>50</td> <td>254</td> <td>111</td> <td>173</td> <td>245</td> <td>99</td> <td>129</td> <td>  1633</td>	mushroom	96	321	155	50	254	111	173	245	99	129	1633
frog         296         351         233         258         208         99         50         106         54         248         1903           football         140         235         306         50         60         133         101         278         163         50         1516           camera         254         255         253         126         249         208         275         211         261         139         2231           ostrich         252         286         310         113         50         163         118         336         153         50         1831           beetle         170         295         258         214         114         53         50         138         65         109         1466           tent         441         389         270         250         265         279         163         288         280         288         2913           kangaroo         252         346         304         110         76         250         102         197         257         120         2014           monkey         251         322         139         337         9	cauliflower	84	79	50	50	50	50	119	79	50	50	661
football         140         235         306         50         60         133         101         278         163         50         1516           camera         254         255         253         126         249         208         275         211         261         139         2231           ostrich         252         286         310         113         50         163         118         336         153         50         1831           beetle         170         295         258         214         114         53         50         138         65         109         1466           tent         441         389         270         250         265         279         163         288         280         288         2913           kangaroo         252         346         304         110         76         250         102         197         257         120         2014           monkey         251         322         139         337         93         222         253         231         184         99         2131           crab         178         287         242         184	whale	222	87	205	60	50	103	50	214	282	73	1346
camera         254         255         253         126         249         208         275         211         261         139         2231           ostrich         252         286         310         113         50         163         118         336         153         50         1831           beetle         170         295         258         214         114         53         50         138         65         109         1466           tent         441         389         270         250         265         279         163         288         280         288         2913           kangaroo         252         346         304         110         76         250         102         197         257         120         2014           monkey         251         322         139         337         93         222         253         231         184         99         2131           crab         178         287         242         184         50         50         144         128         117         124         1504           lemon         235         312         54         50         60 </td <td>frog</td> <td>296</td> <td>351</td> <td>233</td> <td>258</td> <td>208</td> <td>99</td> <td>50</td> <td>106</td> <td>54</td> <td>248</td> <td>1903</td>	frog	296	351	233	258	208	99	50	106	54	248	1903
ostrich         252         286         310         113         50         163         118         336         153         50         1831           beetle         170         295         258         214         114         53         50         138         65         109         1466           tent         441         389         270         250         265         279         163         288         280         288         2913           kangaroo         252         346         304         110         76         250         102         197         257         120         2014           monkey         251         322         139         337         93         222         253         231         184         99         2131           crab         178         287         242         184         50         50         144         128         117         124         1504           lemon         235         312         54         50         60         50         94         131         50         50         1086           pepper         142         134         50         50         128	football	140	235	306	50	60	133	101	278	163	50	1516
beetle         170         295         258         214         114         53         50         138         65         109         1466           tent         441         389         270         250         265         279         163         288         280         288         2913           kangaroo         252         346         304         110         76         250         102         197         257         120         2014           monkey         251         322         139         337         93         222         253         231         184         99         2131           crab         178         287         242         184         50         50         144         128         117         124         1504           lemon         235         312         54         50         60         50         94         131         50         50         1086           pepper         142         134         50         50         128         50         50         123         50         50         827           sheep         292         438         237         335         273	camera	254	255	253	126	249	208	275	211	261	139	2231
tent         441         389         270         250         265         279         163         288         280         288         2913           kangaroo         252         346         304         110         76         250         102         197         257         120         2014           monkey         251         322         139         337         93         222         253         231         184         99         2131           crab         178         287         242         184         50         50         144         128         117         124         1504           lemon         235         312         54         50         60         50         94         131         50         50         1086           pepper         142         134         50         50         128         50         50         123         50         50         827           sheep         292         438         237         335         273         239         329         395         303         135         2976           butterfly         111         388         159         255         132	ostrich	252	286	310	113	50	163	118	336	153	50	1831
kangaroo         252         346         304         110         76         250         102         197         257         120         2014           monkey         251         322         139         337         93         222         253         231         184         99         2131           crab         178         287         242         184         50         50         144         128         117         124         1504           lemon         235         312         54         50         60         50         94         131         50         50         1086           pepper         142         134         50         50         128         50         50         123         50         50         827           sheep         292         438         237         335         273         239         329         395         303         135         2976           butterfly         111         388         159         255         132         76         58         248         182         82         1691	beetle	170	295	258	214	114	53	50	138	65	109	1466
monkey         251         322         139         337         93         222         253         231         184         99         2131           crab         178         287         242         184         50         50         144         128         117         124         1504           lemon         235         312         54         50         60         50         94         131         50         50         1086           pepper         142         134         50         50         128         50         50         123         50         50         827           sheep         292         438         237         335         273         239         329         395         303         135         2976           butterfly         111         388         159         255         132         76         58         248         182         82         1691	tent	441	389	270	250	265	279	163	288	280	288	2913
crab         178         287         242         184         50         50         144         128         117         124         1504           lemon         235         312         54         50         60         50         94         131         50         50         1086           pepper         142         134         50         50         128         50         50         123         50         50         827           sheep         292         438         237         335         273         239         329         395         303         135         2976           butterfly         111         388         159         255         132         76         58         248         182         82         1691	kangaroo	252	346	304	110	76	250	102	197	257	120	2014
lemon         235         312         54         50         60         50         94         131         50         50         1086           pepper         142         134         50         50         128         50         50         123         50         50         827           sheep         292         438         237         335         273         239         329         395         303         135         2976           butterfly         111         388         159         255         132         76         58         248         182         82         1691	monkey	251	322	139	337	93	222	253	231	184	99	2131
pepper           142         134         50         50         128         50         50         123         50         50         827           sheep           292         438         237         335         273         239         329         395         303         135           2976           butterfly           111         388         159         255         132         76         58         248         182         82         1691	crab	178	287	242	184	50	50	144	128	117	124	1504
sheep     292     438     237     335     273     239     329     395     303     135     2976       butterfly     111     388     159     255     132     76     58     248     182     82     1691	lemon	235	312	54	50	60	50	94	131	50	50	1086
butterfly   111 388 159 255 132 76 58 248 182 82   1691	pepper	142	134	50	50	128	50	50	123	50	50	827
	sheep	292	438	237	335	273	239	329	395	303	135	2976
umbrella   364 303 238 119 232 208 196 372 250 246   2528	butterfly	111	388	159	255	132	76	58	248	182	82	1691
	umbrella	364	303	238	119	232	208	196	372	250	246	2528

Table 11: Detailed statistics of unique domains in the NICO $^{++}$  dataset.

Category					Unique l	Domains					Total
car	red	green	on track	across bridge	repair- ing	aside people	in gas station	with- out roof	on booth	aside traffic light	669
	139	114	77	77	57	51	47	40	37	30	
flower	peony	in vase	bou- quet	carna- tion	rose	in glass dome	chrysan- the- mum	hold- ing	wreath	on ear	1073
	140	133	132	125	122	122	115	89	65	30	
penguin	with hair	brown	lying	blue	in mud	watch- ing egg	in cave	open- ing mouth	with shadow	with child	402
	62	56	53	47	34	30	30	30	30	30	
camel	people riding	sitting	lying	carry- ing goods	white	with single hump	on leash	roar- ing	with triple humps	in cave	698
	125	124	93	87	80	69	30	30	30	30	
chair	wooden	arm- chair	rock- ing chair	with cush- ion	circle	lying	people sitting on	green	in class- room	red	959
	137	132	124	117	107	98	94	90	30	30	
monitor	ultraw- ide	curved	beside key- board	white	touch- ing	beside laptop	micro	in box	on table	turned off	426
	93	63	52	38	30	30	30	30	30	30	
truck	aban- don	with crane	carry- ing con- trainer	yellow	repair- ing	armed	in gas station	in race	out of tunnel	with- out con- tainer	784
	122	119	111	105	81	73	58	52	33	30	
tiger	lying	white	eating	roar- ing	pass- ing the ring of fire	in cave	in mud	with shadow	with chain	in hos- pital	648
	143	128	121	54	41	41	30	30	30	30	
wheat	ear of wheat	green	being har- vested	wheat on hand	in jar	on table	hang- ing	in mouth	tied up by red ribbon	through magni- fier	697
	142	139	117	97	52	30	30	30	30	30	
sword	wooden	hold- ing	dagger	on rack	in scab- bard	fenc- ing	golden	with shield	with tassel	in mud	684
	123	105	104	100	81	41	40	30	30	30	
seal	spot- ted	in aquar- ium	white	belly up	stand- ing	play- ing with ball	diving	sitting	grey	with baby	502
	119	79	72	42	35	35	30	30	30	30	
wolf	white	run- ning	cub wolf	in cave	roar- ing	in mud	stick outing tongue	with shadow	belly up	under moon	559

	127	124	98	30	30	30	30	30	30	30	
lion	cub lion	sleep- ing	run- ning	eating	white	lioness	roar- ing	in mud	in cave	prey- ing on hippo	800
	132	131	127	124	85	61	50	30	30	30	
fish	black gold- fish	open- ing mouth	in tank	glow- ing	red cru- cian	in net	on hand	in ice	with baby	eating	429
	118	57	44	30	30	30	30	30	30	30	
dolphin	play- ing with ball	jump- ing	in aquar- ium	white	black	through ring	with baby	stand- ing	diving	aside people	617
	134	134	114	53	32	30	30	30	30	30	
lifeboat	with people	hang- ing	en- closed	on wave	yellow	rubber	with paddle	white	across bridge	repair- ing	662
	120	107	102	85	83	43	32	30	30	30	
tank	with soldier	firing	with air de- fense	am- phibi- ous	carry- ing missile	in smoke	in swamp	with flag	green	turn over	577
	106	101	93	84	37	34	32	30	30	30	
corn	hold- ing	in basket	eating	red	eaten	with cob	on a stick	with leaf	color- ful	roasted	946
	143	136	121	100	99	81	81	74	58	53	
fishing rod	on rack	on hand	wooden	blue	straight	in bucket	on railing	with wind- ing wheel	curved	in bag	618
	108	89	75	74	59	58	53	42	30	30	
owl	sleep- ing	flying	white	lying	prey- ing	in cave	on shoul- der	under moon	run- ning	on arm	555
	123	117	94	36	35	30	30	30	30	30	
sunflower	with sun- glass	under sun	red	wilted	potted	white	in glass dome	aside people	beside wind- mill	with cloud	738
	144	118	117	101	82	55	31	30	30	30	
cow	lying	baby cow	being milked	Indian cow	with curly hair	with long horn	spot- ted	aside people	jump- ing	on steroids	813
	137	125	117	117	77	60	57	48	45	30	
bird	long beak	yellow	flying	on hand	green	open- ing mouth	eating	in nest	on shoul- der	walk- ing	804
	114	112	99	97	83	81	76	73	39	30	
clock	me- chani- cal watch	pendu- lum clock	alarm	pocket watch	timer	on tower	on wall	electric	on table	on arm	847
	121	118	110	108	96	95	64	58	47	30	
shrimp	on hand	trans- parent	cooked	in net	dark Brown- shelled Shrimp	lobster	in ice	giving birth	glow- ing	eating	334

ĺ	64	30	30	30	30	30	30	30	30	30	
goose	flap- ping wings	in wet- land	eating	hatch- ing	in mud	on roof	black	being caught	in egg	aside people	441
ĺ	114	57	44	39	37	30	30	30	30	30	
airplane	taking off	fighter	bi- plane	with plane ladder	civil	with rain- bow	aside pilot	on ship	with cloud	with the sun	671
j	130	124	95	90	60	52	30	30	30	30	
shark	great white shark	open- ing mouth	in aquar- ium	belly up	being preyed	hard- back dwarf shark	prey- ing	diving	wounded	beside cage	492
ĺ	117	85	76	34	30	30	30	30	30	30	
rabbit	red eye	eating carrot	black	jump- ing	angus rabbit	on hand	with clother	with ribbon	in cave	belly up	668
	137	128	124	95	62	32	30	30	30	30	
snake	eating	stick- ing out tongue	in hole	white	cir- cling	in egg	attack- ing	on hand	cobra	on stick	562
	106	99	78	57	52	50	30	30	30	30	
hot air balloon	yellow	on fire	on ground	nearby tower	festival	black	pink	with rain- bow	red	black	367
İ	100	74	37	32	32	32	30	30	30	30	
lizard	stick- ing out tongue	on hand	orange	eating worms	in cave	in mud	green	on stick	stand- ing	prey- ing	481
j	127	126	120	48	30	30	30	30	30	30	
hat	straw hat	top hat	blue	with mask	woolen	hang- ing	helmet	woolly	be- sides sun- glass	flat cap	836
ĺ	125	112	107	105	94	88	63	52	30	30	30
spider	hairy	yellow	on hand	spin- ing silk	speci- men	white	in spider web	in hole	lying	crawl	711
	116	109	99	81	78	74	52	42	30	30	
motorcycle	repair- ing	on track	red	in gas station	aside people	aban- don	with con- tainer	with shade	open- ing head- light	aside traffic light	706
ĺ	139	125	123	71	64	54	40	30	30	30	
tortoise	on hand	belly up	in cave	green	eating earth- worms	in net	mouth opened	carry- ing baby	carry- ing box	with people	337
	61	36	30	30	30	30	30	30	30	30	
dog	lying	pug dog	wear- ing clothes	run- ning	with dog chain	teddy dog	eating	on stairs	in cave	stick outing tongue	995
	144	137	127	121	112	107	98	89	30	30	
crocodile	prey- ing	tied mouth	forest	in cage	aside people	in cave	on tile	belly up	in egg	wounded	317

So   37   30   30   30   30   30   30   30												
		50	37	30	30	30	30	30	30	30	30	
	elephant	ing	in mud	ele-				of ele-		ele-	ing	764
Public   P		132	109	109	96	95	73	56	34	30	30	
Beal	chicken	black		flying						eating	in mud	529
Part		106	83	69	64	48	39	30	30	30	30	
gun         small pistol         long-barrelled barrelled air rifle balted barrelled barrelled air rifle balted barrelled air rifle balted barrelled barrelled air rifle balted barrelled barrelled air rifle balted barrelled barrelle	bee	flying	in hive	honey	green	in hole		in jar		lying	on net	597
gun         small pistol         long-pistol         air rifle pistol         lin holster         on table table         firing milror         sight bullet belt         raise belt         arch rack rack         558           120         101         66         64         49         37         31         30		106	103	88	80	65	35	30	30	30	30	
Fox	gun		long- barrelled	air rifle			firing	sight- ing	bullet	raise	arm-	558
Figure   F		120	101	66	64	49	37	31	30	30	30	
Phone   In   In   In   In   In   In   In	fox		baby	white		eating	sitting			in cave		785
Phone   Hand   Calling   able   laptop   tripod   board   pocket   Silde   pillow   table   780		134	122	111	105	88	81	54	30	30	30	
	phone		calling						slide			780
Description		135	128	115	114	88	80	30	30	30	30	
cat         walk-ing         ragdoll cat         maine cat         eating jumping         in bag laptop         beside laptop         in cave laptop         washing face         in mud face         857           sailboat         ketch         122         120         119         113         85         64         47         31         30         842           sailboat         ketch         ful sails         with sails         sloop         on wave         barque         aside people         across bridge         racing         842           124         113         108         106         101         86         86         53         35         30         30           giraffe         sitting of giraffe         run-ning         being fed         white sleep-ing         in cave tongue out tongue out tongue out with baby         racing baby         723           tactus         in flower-ing         colum-nar white hair         red         blue flaky         flaky         with-out thorns         touched out thorns         spheroidal by haid         695           pumpkin         green         top half         white white hand         on halloween         Spheri-holloween         holloween         leaf         nar         555	bus	decker	lated						traffic	zebra cross-		543
cat         walk-ragion ing         radio cat         mane cating ing         in bag laptop in bag laptop         beside laptop         in cave face         ing face         in mud face         857           126         122         120         119         113         85         64         47         31         30           sailboat         ketch         color-ful sails         with sails         single sail         sloop on wave         barque people         aside people         across bridge         racing bridge         842           giraffe         sitting of giraffe         head of giraffe         run-ning fed         white         sleep-ing white         in cave out         tongue out tongue out fink-out ing         with baby         723           cactus         flower-ing pot         in columnary pot         with white red hair         blue flaky         flaky         cactus with out thorns         spheroidal by hand         695           pumpkin         green         top view         half         white         on hall-hand loween         Spherihand loween         hol-loween         leaf         nar         555           106         97         84         59         47         40         32         30         30         30		124	108	53	49	47	41	31	30	30	30	
sailboat         ketch         color-ful sails         with sails         single sail         sloop         on wave         barque people         aside people         across bridge         racing         842           124         113         108         106         101         86         86         53         35         30           giraffe         sitting of giraffe         head of giraffe         run-ning         being fed         white sleeping         in cave out         tongue out         drink-with with paby         723           132         132         124         82         78         55         30         30         30         30         30           cactus         flower-ing         flower-ing         colum-hair         with white red thorns         blue flaky         spheroidal by with out thorns         flower-ing         flaky         spheroidal by hand         695           pumpkin         green         top view         half         white on hand loween         Spheritolal loween         holoween         leaf         nar         555           106         97         84         59         47         40         32         30         30         30	cat		_		eating		in bag		in cave	ing	in mud	857
sailboat         ketch         ful sails         with sails         sloop sail         on wave         barque people         across people         racing         842           giraffe         124         113         108         106         101         86         86         53         35         30           giraffe         head of giraffe         run-ning fed         white sleeping fed         in cave out         tongue out out drink-out ing         with baby         723           132         132         124         82         78         55         30		126	122	120	119	113	85	64	47	31	30	
giraffe sitting bead of giraffe run-ning being fed white sleep-ing in cave out sing being of giraffe run-ning fed white sleep-ing in cave out sing being out sing with baby out sing being run-ning fed white sleep-ing in cave out sing being with baby 723  Lactus flower-ing spheroidal by thorns flower-ing pot shalf white red hair shorns blue flaky blue flaky with-out thorns spheroidal by hand hand loween spheroidal by hand spheroi	sailboat	ketch	ful			sloop		barque			racing	842
giraffe sitting of giraffe ning fed white sleep in cave out ing baby 723    132   132   124   82   78   55   30   30   30   30   30		124	113	108	106	101	86	86	53	35	30	
cactus flowering pot columnar with white hair red thorns blue flaky without spheroidal by hand flowering pot 127 122 120 82 68 52 34 30 30 30 30 for pumpkin green top view half white on hand loween cal loween leaf nar 1555 for people getting train gless bridge ways green of train station tunnel 162 for people getting flower flaky with out with out thorns spheroidal by hand for pour half white on half loween cal loween leaf nar 1555 for people getting from manages on sub-pridge ways green flower station tunnel 162 for people getting flower flower flower flower flaky with columnary flower flo	giraffe	sitting	of			white	sleep- ing	in cave				723
cactus flowering flowering pot rain green train getting train gless flowering flowerin		132	132	124	82	78	55	30	30	30	30	
pumpkin green top view half white on hald loween cal loween leaf nar 555  106 97 84 59 47 40 32 30 30 30  steam people getting train gley bridge way green of train station tupnel 962	cactus		flower-		white	red	blue	flaky	with- out	spheroid	al by	695
pumpkin view hall write hand loween cal loween leaf nar 555    106   97   84   59   47   40   32   30   30   30		127	122	120	82	68	52	34	30	30	30	
steam people ma- on sub- green head at cross getting train glay bridge way green of train station tupnel 962	pumpkin	green		half	white							555
train train getting tram glay bridge way green of train station tunnel 962		106	97	84	59	47	40	32	30	30	30	
	train		getting	tram				green				962

1	127	117	113	112	107	106	89	83	78	30	
dragonfly	blue	side view	on rope	flying	speci- men	pink	on hand	be prey- ing	white	on bricks	684
ĺ	123	103	83	80	74	68	56	35	32	30	- 
ship	cruise	mili- tary	cargo ship	an- chored	with flag	with steam	sink- ing	green	with spray	civil	682
	123	116	106	72	71	46	46	42	30	30	
helicopter	com- bat heli- copter	small chop- per	land- ing	camou- flage	aside pilot	smoky	trans- port	landed	clipart	diving	397
	121	88	74	48	36	30	30	30	30	30	
bicycle	repair- ing	yellow	tan- dem	with train- ing wheel	in velo- drome	green	electric	aside people	with con- tainer	aside traffic light	898
	142	136	125	120	111	92	60	52	30	30	<u> </u>
racket	with tennis ball	broken	on hand	wooden	blue	racket in front of face	white	hang- ing	with bad- minton	in bag	798
	132	129	124	105	95	55	48	45	35	30	
squirrel	eating	black	on hand	fat	lying	jump- ing	in hole	on table	hang- ing	carry- ing cone	999
ĺ	131	128	122	117	114	109	101	73	71	33	
bear	lying	in cage	brown	polar bear	black	wom- bat	roar- ing	sitting	panda	teddy bear	1081
	138	137	130	128	125	119	102	92	80	30	
scooter	with child	blue	white	pink	double wheel	triple wheel	folded	on zebra cross- ing	with basket	swings	529
	100	84	71	69	43	41	31	30	30	30	<u> </u>
mailbox	red	green	wooden	open	with flag	square	with lamp	closed	colum- nar	aside people	689
	137	124	110	99	60	39	30	30	30	30	
horse	lying	run- ning	car- riage	racing	with saddle	open- ing mouth	pony	aside people	across hurdle	kissed by people	787
ĺ	130	127	118	78	77	66	60	58	43	30	
pineapple	peeled pineap- ple	with sun- glasses	rotten	people eating pineap- ple	grilled	being cutted	on stick	in bas- kets	green	in bag	561
					4-	4.5	4.4	31	30	20	1
	115	113	54	54	45	45	44		30	30	
banana	unripe banana	peeled banana	54 in hand	54 people eating banana	fried	on stick	with fork	broken	in bas- kets	in bag	669

mushroom	red	purple	flam- mulina velu- tipes	lenti- nus edodes	rus- sula lactea?	dehy- drated	tri- choloma	in basket	pleuro- tus eryngii	green	887
	142	131	111	94	93	84	75	62	60	35	
cauliflower	ro- manesco broc- coli	purple	sprout- ing broc- coli	with leaf	in basket	cooked	on plate	orange	on hand	in pot	717
	139	121	82	80	79	67	49	38	32	30	
whale	white	open- ing mouth	blue	spray- ing water	with baby	jump- ing	be preyed	diving	wounded	belly up	470
	87	77	73	53	30	30	30	30	30	30	<u> </u>
frog	on lotus leaf	in mud	prey- ing	breath- ing	jump- ing	choco- late frog	red eyes	on hand	in cage	black eyes	471
	113	95	39	38	36	30	30	30	30	30	
football	kick- ing	head- ing	in mud	de- flated	goal	on hand	in bag	gold	color- ful	on head	421
	89	58	55	39	30	30	30	30	30	30	<u> </u>
camera	on hand	on tripod	po- laroid	on ceiling	long lens camera	hang- ing	green	in bag	dual lens camera	flash- ing	803
	120	106	97	82	80	75	64	60	60	59	
ostrich	run- ning	in nest	sitting	riding	red neck	Open- ing mouth	flap- ping wings	sleep- ing	with egg	aside people	548
	113	91	87	73	34	30	30	30	30	30	
beetle	longi- corn	crawl- ing	on hand	weevil	scarab	lady- bird	flying	in hole	on rope	on screen	871
	137	124	117	111	107	107	78	30	30	30	
tent	mon- golia yurt	dome tent	yellow	bell tent	beside bonfire	blue	spire	frame	mili- tary	aside people	898
	125	112	110	108	99	96	75	68	62	43	
kangaroo	with baby in pouch	jump- ing	lying	stand- ing	white	grey	tongue out	red	on all fours	fed by human	934
	174	147	135	131	108	88	60	31	30	30	
	golden mon- key	ba- boon	walk- ing	eating	slow loris	sitting	on rope	on stairs	on shoul- der	hand- stand- ing	881
	130	127	125	123	121	79	73	43	30	30	<u> </u>
crab	spot- ted crab	blue crab	tied up	in hole	belly up	cancer pagu- rus	in net	on plate	in pot	in hand	583
	114	114	94	65	40	36	30	30	30	30	
lemon	rotten	half lemon	people eating	on glass	on hand	green	on plate	with fork	in bag	being cutted	785
			lemon								

pepper	yellow	orange	green	Chilli	on chop- ping board	in basket	on plate	half	Span- ish pa- prika	Strip shape	767
	111	108	102	93	80	72	61	58	52	30	
sheep	lamb	longhorn	on cliff	hairy	sleep- ing	sheared	on leash	black	aside people	with droopy ears	599
	117	106	94	54	47	41	39	38	33	30	
butterfly	on hand	swal- lowtail butter- fly	speci- men	side view	blue	in cocoon	flying	in glass dome	on mask	on rope	872
	143	130	124	104	98	90	70	53	30	30	
umbrella	rain- bow	hat	long	blue	on hand	in sun- light	folding	on stand	trans- parent	stowed	659
	121	105	103	57	55	51	47	44	38	38	

Table 12: The structure of shallow CNNs for MNIST-M

Layer	Details
Input	$3 \times 28 \times 28$
Conv	Kernel Size 7, Stride 1, Out Channel 32, BN, ReLU
Conv	Kernel Size 5, Stride 2, Out Channel 32, BN, ReLU
Dropout	p = 0.4
Conv	Kernel Size 3, Stride 1, Out Channel 64, BN, ReLU
Conv	Kernel Size 3, Stride 2, Out Channel 64, BN, ReLU
Dropout	p = 0.4
FC	Out Channel 16, ReLU
SoftMax	Class_Num

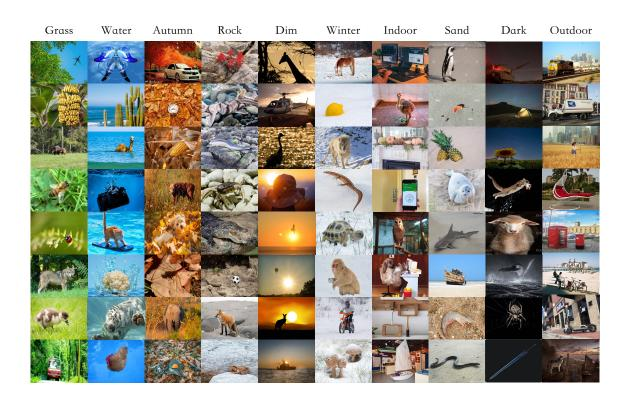


Figure 3: Example Images of common domains in NICO<sup>++</sup>.




Figure 4: Example Images of unique domains in NICO<sup>++</sup>.