FedCau: A Proactive Stop Policy for Communication and Computation Efficient Federated Learning**

Afsaneh Mahmoudi¹, Hossein S. Ghadikolaei², José Mairton Barros Da Silva Júnior³, and Carlo Fischione^{1,4}

Abstract—This paper investigates efficient distributed training of a Federated Learning (FL) model over a wireless network of wireless devices. The communication iterations of the distributed training algorithm may be substantially deteriorated or even blocked by the effects of the devices' background traffic, packet losses, congestion, or latency. We abstract the communicationcomputation impacts as an 'iteration cost' and propose a costaware causal FL algorithm (FedCau) to tackle this problem. We propose an iteration-termination method that trade-offs the training performance and networking costs. We apply our approach when workers use the slotted-ALOHA, carrier-sense multiple access with collision avoidance (CSMA/CA), and orthogonal frequency-division multiple access (OFDMA) protocols. We show that, given a total cost budget, the training performance degrades as either the background communication traffic or the dimension of the training problem increases. Our results demonstrate the importance of proactively designing optimal cost-efficient stopping criteria to avoid unnecessary communication-computation costs to achieve a marginal FL training improvement. We validate our method by training and testing FL over the MNIST and CIFAR-10 dataset. Finally, we apply our approach to existing communication efficient FL methods from the literature, achieving further efficiency. We conclude that cost-efficient stopping criteria are essential for the success of practical FL over wireless networks.

Index Terms—Federated learning, communication protocols, cost-efficient algorithm, latency, unfolding federated learning.

I. INTRODUCTION

The recent success of artificial intelligence and largescale machine learning heavily relies on the advancements of distributed optimization algorithms [1]. The main objective of such algorithms is better training/test performance for prediction and inference tasks, such as image recognition [2]. However, the costs of running the algorithms over a wireless network may hinder achieving the desired training accuracy due to the communication and computation costs. The stateof-the-art of such algorithms requires powerful computing platforms with vast amounts of computational and communication resources. Although such resources are available in modern data centers that use wired networks, they are not easily available in wireless devices due to communication and energy resource constraints. Yet, there is a need to extend machine learning tasks to wireless communication scenarios. Use cases as machine leaning over IoT, edge computing, or public wireless networks serving many classes of traffic [3].

One of these prominent algorithms is Federated Learning (FL), which is a new machine learning paradigm where each individual worker has to contribute to the learning process without sharing their own data with other workers and the master node. Specifically, FL methods refer to a class of privacy-preserving distributed learning algorithms in which individual workers [M] execute some local iterations and share only their parameters, with a central controller for global model aggregation [4]. The FL problem consists in optimizing a finite sum of M differentiable functions f_i , $j \in [M]$, which take inputs from \mathbb{R}^d for some positive d and give their outputs in \mathbb{R} , i.e., $\{f_j: \mathbb{R}^d \mapsto \mathbb{R}\}_{j \in [M]}$ with corresponding local parameters $\{ \boldsymbol{w}^j \in \mathbb{R}^d \}_{j \in [M]}$. The common solution to such a problem involves an iterative procedure wherein at each global communication iteration k, workers have to find the local parameter $\{oldsymbol{w}_k^{\jmath}\}_{j\in[M]}$ and upload them to a central controller. Then, the master node updates the model parameters as w_{k+1} and broadcasts it to all the nodes to start the next iteration [5].

The FL algorithm alleviates computation and privacy by parallel computations at workers using their local private data [5]. However, such an algorithm introduces a communication cost: parameter vectors, such as weight and bias, must be communicated between the master and the workers to run a new iteration. The weights can be vectors of huge sizes whose frequent transmissions and reception may deplete the battery of wireless devices. Therefore, every communication iteration of these algorithms suffers some costs ¹, e.g., computation, latency, communication resource utilization, and energy. As we argue in this paper, the communication cost can be orders of magnitude larger than the computation costs, thus making the iterative procedure over wireless networks potentially very inefficient. Moreover, due to the diminishing return rule [6], the accuracy improvement of the final model gets smaller with every new iteration. Yet, it is necessary to pay an expensive communication cost to run every new communication iteration

^{**} This paper version has been accepted to be published in IEEE Transactions on Wireless Communications, DOI: 10.1109/TWC.2024.3378351.

¹School of Electrical Engineering and Computer Science, KTH Royal Institute of Technology, Stockholm, Sweden ({afmb, carlofi}@kth.se).

²Ericsson, Stockholm, Sweden (hossein.shokri.ghadikolaei@ericsson.com).

³Department of Information Technology, Uppsala University, Uppsala, Sweden (mairton.barros@it.uu.se).

³José Mairton B. Da Silva Jr. was jointly supported by the European Union's Horizon Europe research and innovation program under the Marie Skłodowska-Curie project FLASH, with grant agreement No 101067652; the Ericsson Research Foundation, and the Hans Werthén Foundation.

⁴Carlo Fischione was partially supported by Digital Futures and VR.

¹Throughout the paper, we use "communication-computation cost" and "iteration cost" interchangeably.

of marginal importance for training purposes.

In this paper, we investigate the problem of FL over wireless networks to ensure an efficient communication-computation cost. Specifically, we define our FL over wireless networks as follows. We consider a star network topology and focus on avoiding the extra communication-computation cost paid in FL training to attain a marginal improvement. We show that a negligible improvement in training spends valuable resources and hardly results in test accuracy progress. We propose novel and causal cost-efficient FL algorithms (Fed-Cau) for both convex and non-convex loss functions. We show the significant performance improvements introduced by FedCau through experimental results, where we train the FL model over the wireless networks with slotted-ALOHA, CSMA/CA, and OFDMA protocols. We apply FedCau on top of two well-known communication-efficient methods, Topq [7], and LAQ [8] and the results show that FedCau algorithms further improve the communication efficiency of other communication-efficient methods from the literature. Our extensive results show that the FedCau methods can save the valuable resources one would spend through unnecessary iterations of FL, even when applied on top of existing methods from literature focusing on resource allocation problems [5], [9]-[11].

A. Literature Survey

Cost-efficient distributed training is addressed in the literature through communication-efficiency [4], [12]–[19] or tradeoff between computation and communication primarily by resource allocation [11], [20]. Mainly, we have two classes of approaches for communication-efficiency in the literature focusing on 1) data compression, like quantization and sparsification of the local parameters in every iteration, and 2) communication iteration reduction.

The first class of approaches focuses on data compression, which reduces the amount of information exchanged in bits among nodes, thereby saving communication resources. However, we may need more iterations to compensate for quantization errors than the unquantized version. Recent studies have shown that proper quantization approaches, together with some error feedback, can maintain the convergence of the training algorithm and the asymptotic convergence rate [12], [13]. However, the improved convergence rates depend on the number of iterations, thus, requiring more computation resources to perform those iterations. Sparsification is an alternative approach to quantization to reduce the amount of exchanged data for running every iteration [14]. A prominent example of this approach is top-q sparsification, where a node sends only the q most significant entries, such as the ones with the highest modulus, of the stochastic gradient [12], [15].

The second class of approaches focuses on the reduction of the communication iterations by eliminating the communication between some of the workers and the master node in some iterations [16]. The work [16] has proposed lazily aggregated gradient (LAG) for communication-efficient distributed learning in master-worker architectures. In LAG, each worker reports its gradient vector to the master node only

if the gradient changes from the last communication iteration are large enough. Hence, some nodes may skip sending their gradients at some iterations, which saves communication resources. LAG has been extended in [17] by sending quantized versions of the gradient vectors. In [19], local SGD techniques reduce the number of communication rounds needed to solve an optimization problem. In a generic FL setting, adding more local iterations may reduce the need for frequent global aggregation, leading to a lower communication overhead [4]. Moreover, it allows the master node to update the global model with only a (randomly chosen) subset of the nodes at every iteration, which may further reduce the communication overhead and increase the robustness. The work in [18] has improved the random selection of the nodes and proposed the notion of significance filter, where each worker updates its local model and transmits it to the master node only when there is a significant change in the local parameters. Furthermore, [18] has shown that adding a memory unit at the master node and using ideas from SAGA [21] reduce the upload frequency of each worker, thus improving the communication efficiency.

The two classes mentioned above present opportunities for reducing the cost of running distributed training algorithms and adapting them to wireless communication protocols. However, these classes focus primarily on the complexity of the iterative algorithm in terms of bits per communication round or the number of communication rounds [9]. Moreover, they neglect other crucial costs associated with solving federated learning (FL) problems, such as latency [3] and energy consumption [20]. These costs can render distributed algorithms ineffective in bandwidth or battery-limited wireless networks, where latency and energy consumption are critical factors.

Recent works have explored the co-design of optimization problems and communication networks, particularly in the context of computational offloading [10], [11], [22]. These works have addressed task offloading, resource allocation optimization, and joint learning of wireless resource allocation and user selection. In contrast to existing literature, our approach differs by proactively designing stopping criteria to optimize tradeoffs rather than treating them as hyper-parameters set through cross-validations. This distinction makes our approach original and distinct from current state-of-the-art algorithms.

In our preliminary works, we have characterized the overall communication-computation of solving a distributed gradient descent problem where the workers had background traffic and followed a channel from medium access control (MAC) protocols using random access, such as slotted-ALOHA [23] or CSMA/CA [24] in the uplink. Going beyond such papers, to achieve a cost-aware training workflow, we need to consider the diminishing return rule of the optimization algorithms, which reveals that as the number of iterations increases, the improvement in training accuracy decreases. Then, we need to balance iteration cost and achievable accuracy before the algorithm's design phase. This paper constitutes a major step in addressing this important research gap. Previously in [23], [24], we proposed a cost-efficient framework considering the cost of each iteration of gradient descent algorithms along with minimizing a convex loss function. However, the theory

of these papers was only limited to convex loss functions, the iteration costs did not consider the FedAvg algorithm and the computation latency, and there was no adequate study between the achievable test accuracy and the iteration costs. Hence, this paper proposes a new and original study compared to our preliminary works by

- 1) Considering FedAvg algorithm;
- 2) Assuming both convex and non-convex loss functions;
- 3) Developing a novel theoretical framework for FedAvg that includes the communication-computation costs.

We apply the proposed framework to several wireless communication protocols and other communication-efficient algorithms for which we show original training and testing results.

B. Contributions

We investigate the trade-off between achievable FL loss and the overall communication-computation cost of running the FL over wireless networks as an optimization problem. This work focuses on training a cost-efficient FedAvg algorithm in a "causal way", meaning that our approach does not require the future information of the training to decide how much total cost, e.g., computation, latency, or communication energy, the training algorithm needs to spend before terminating the iterations. Different than our approach, most papers in the literature aim to train the FedAvg algorithm in resourceconstraint conditions and propose the best resource allocation policies "before" performing the training [11], [20]. These approaches rely mainly on approximating the future training information by using some lower and upper bounds of that information. In this work, we propose to train the FedAvg algorithm in a causal, communication, and computation efficient way. To this end, we utilize the well-known multiobjective optimization approach according to the scalarization procedure in [25]. Therefore, we propose FedCau to improve the FedAvg algorithm by training in a cost-efficient manner without any need to know the future training information or any upper and lower bounds on them. To the best of our knowledge, this is the first work that considers such causal approaches to train the FedAvg algorithm in a communication and computation efficient manner. The main contributions of this work are summarized as:

- We propose a new multi-objective cost-efficient optimization that trades off model performance and communication costs for an FL training problem over wireless networks;
- We develop three novel causal solution algorithms, named FedCau, for the multi-objective optimization above, one with a focus on original FL and the others with a focus on stochastic FL. We establish the convergence of these algorithms for FL training problems using both convex and non-convex loss functions;
- We investigate the training and test performance of the proposed algorithms using MNIST and CIFAR-10 datasets, over the communication protocols: slotted-ALOHA, CSMA/CA, and OFDMA. We consider these protocols because they are the dominant communication protocols in most wireless local area networks, such as

IEEE 802.11-based products [26], or fixed assignment access protocol like OFDMA [27];

- We apply our proposed FedCau on top of top-q sparsification and lazily aggregated quantized gradient (LAQ) methods showing vast applications of the FedCau [7], [8];
- The experimental results highlight the ability of our proposed FedCau to achieve efficient and accurate training.
 We conclude that a co-design of distributed optimization algorithms and communication protocols is essential for the success of cost-efficient FL over wireless networks, including its applications to edge computing and IoT.

The rest of this paper is organized as follows. Section II describes the general system model and problem formulation. In Section III, we derive some useful results and propose our non-causal and causal FL algorithms (FedCau), which are by design intended to run over communication networks. In the analysis, we consider both convex and non-convex loss functions. In Section IV, we apply our algorithms to slotted-ALOHA, CSMA/CA, and OFDMA. In Section V, we analyze the performance of the FedCau algorithms. We then conclude the paper in Section VI. We moved all the proofs and extra materials to the Appendix.

Notation: Normal font w, bold font small-case w, bold-font capital letter W, and calligraphic font \mathcal{W} denote scalar, vector, matrix, and set, respectively. We define the index set $[N] = \{1, 2, \dots, N\}$ for any integer N. We denote by $\|\cdot\|$ the l_2 -norm, by $|\mathcal{A}|$ the cardinality of set \mathcal{A} , by $[w]_i$ the entry i of vector w, by w^T the transpose of w, and $\mathbb{1}_x$ is an indicator function taking 1 if and only if x is true, and takes 0 otherwise.

II. SYSTEM MODEL AND PROBLEM FORMULATION

In this section, we represent the system model and the problem formulation. First, we discuss the FedAvg algorithm, and afterward, we propose the main approach of this paper.

A. Federated Learning

Consider a star network of M workers that cooperatively solve a distributed training problem involving a loss function $f(\boldsymbol{w})$. Consider D as the whole dataset distributed among each worker $j \in [M]$ with D_j data samples. Let tuple $(\boldsymbol{x}_{ij}, y_{ij})$ denote data sample i of $|D_j|$ samples of worker j and $\boldsymbol{w} \in \mathbb{R}^d$ denote the model parameter at the master node. Considering $\sum_{j=1}^M |D_j| = |D|$, and $j, j' \in [M]$, $j \neq j'$, we assume $D_j \cap D_{j'} = \emptyset$, and defining $\rho_j := |D_j|/|D|$, we formulate the following training problem

$$\boldsymbol{w}^* \in \arg\min_{\boldsymbol{w} \in \mathbb{R}^d} f(\boldsymbol{w}) = \sum_{j=1}^M \rho_j f_j(\boldsymbol{w}),$$
 (1)

where $f_j(\boldsymbol{w}) := \sum_{i=1}^{|D_j|} f(\boldsymbol{w}; \boldsymbol{x}_{ij}, y_{ij}) / |D_j|$. Optimization problem (1) applies to a large group of functions as convex and non-convex (such as deep neural networks).

The standard iterative procedure to solve problem (1) with the initial vector w_0 is

$$\boldsymbol{w}_k = \sum_{j=1}^{M} \rho_j \boldsymbol{w}_k^j, \quad k = 1, \dots, K.$$
 (2)

For a differentiable loss function f(w), we choose to perform (2) by the Federated Averaging (FedAvg) algorithm.

Initializing the training process with w_0 , Federated Averaging (FedAvg) is a distributed learning algorithm in which the master node sends w_{k-1} to the workers at the beginning of each iteration $k \geq 1$. Every worker $j \in [M]$ performs a number E of local iterations, $i = 1, \ldots, E$, of stochastic gradient descent [7] with data subset of $\xi_k^j \leq |D_j|$, and computes its local parameter $w_{i,k}^j$, considering the initial point of $w_{0,k}^j = w_{k-1}$, [28], for any $k = 1, \ldots, K$,

$$\mathbf{w}_{i,k}^{j} = \mathbf{w}_{i-1,k}^{j} - \frac{\alpha_k}{\xi_k^j} \sum_{n=1}^{\xi_k^j} \nabla_{\mathbf{w}} f(\mathbf{w}_{i-1,k}^j; \mathbf{x}_{nj}, y_{nj}),$$
 (3)

where $\boldsymbol{w}_k^j = \boldsymbol{w}_{E,k}^j$. Then each worker transmits \boldsymbol{w}_k^j to the master node for updating \boldsymbol{w}_k according to (2). Note that in FedAvg, when E=1 and we use the exact gradient vector in the place of the stochastic gradient, we achieve the basic FL algorithm. Considering the FedAvg solver (3) for the updating process in (2), and without enforcing convexity for $f(\boldsymbol{w})$, we use the following Remark throughout the paper.

Remark 1. [Theorem 11.7 of [29]] Consider any differentiable loss function $f(\mathbf{w}) : \mathbb{R}^d \mapsto \mathbb{R}$ with Lipschitz continuous gradient $\nabla \mathbf{w} f(\mathbf{w})$, i.e., $\|\nabla \mathbf{w} f(\mathbf{w}_1) - \nabla \mathbf{w} f(\mathbf{w}_2)\| \le L\|\mathbf{w}_1 - \mathbf{w}_2\|$, for some constant $0 < L < \infty$, and let $\mathbf{w}_1, \ldots, \mathbf{w}_k$ be the sequence obtained from the FL algorithm updates in Eq. (2). Then, by $\alpha_k \ge \gamma \|\nabla_{\mathbf{w}} f(\mathbf{w}_k)\|^2$ and for an appropriate constant $\gamma > 0$, the following inequality holds: $f(\mathbf{w}_1) \ge \ldots \ge f(\mathbf{w}_k)$.

The workers use the FedAvg algorithm (3) to compute their local parameters \boldsymbol{w}_k^j , while the master node performs the iterations of (2) until a convergence criteria for $\|f(\boldsymbol{w}_k) - f(\boldsymbol{w}^*)\|$ is met [30]. We denote by K the first iteration at which the stopping criteria of the FedAvg algorithm is met, namely

$$K := \text{the first value of } k \mid ||f(\boldsymbol{w}_k) - f(\boldsymbol{w}^*)|| < \epsilon, \quad (4)$$

where $\epsilon>0$ is the decision threshold for terminating the algorithm at iteration K and $f(\boldsymbol{w}^*)$ is the optimum of the loss function at the optimal parameter \boldsymbol{w}^* . The state-of-the-art literature defines the threshold ϵ independently before training. However, an optimal threshold must be designed to optimize communication-computation resources in solving (1). Since knowing $f(\boldsymbol{w}^*)$ beforehand is not realistic, we propose an alternative approach to find K in (4) without this prior knowledge. Our main contribution is determining K as a function of the communication-computation cost and the loss function of the FedAvg algorithm (3). We will substantiate this significant result in Section II-B.

Let $c_k > 0$, $k = 1, 2, \ldots$ denote the cost of performing a complete communication iteration k. Accordingly, when we run FedAvg, namely an execution of (2) and (3), the complete training process will cost $\sum_{k=1}^{K} c_k$. Some examples of c_k in real-world applications are:

• Communication cost: c_k is the number of bits transmitted in every communication iteration k;

- Energy consumption: c_k is the energy needed for performing a global iteration to receive w_k at a worker and send $\{w_j^k\}_{j\in[M]}$ to the master node over the wireless channel;
- Latency: c_k is the overall delay to compute and send parameters from and to the workers and the master node over the wireless channel [11].

Considering latency as the iteration cost, the term c_k for running every training iteration of the FedAvg algorithm (3) is generally given by the sum of four latency components:

- 1) $\ell_{1,k}$: communication latency in broadcasting parameters by master node;
- 2) $\ell_{2,k}$: the computation latency in computing w_k^j for every worker j;
- 3) $\ell_{3,k}$: communication latency in sending w_k^j to master node:
- 4) $\ell_{4,k}$: computation latency in updating parameters at the master node.

See Section IV for more detailed modeling of the components of c_k for slotted-ALOHA, CSMA/CA, and OFDMA protocols.

B. Problem Formulation

To solve optimization problem (1) over a wireless network, the FedAvg algorithm (3) faces two major challenges:

- Computation-communication cost: It lacks the incorporation of computation and communication costs related to local parameters and model updates. These costs depend on factors such as computation power, communication protocols, energy consumption, and overall communication resources of the local device;
- 2) Number of iterations: The termination iteration K in (4) significantly impacts the communication-computation cost of the algorithm (3). A lower K would consume fewer resources while leading to a negligible degradation in training performance, compared to a higher K that can result in substantial communication-computation costs without significant improvements in training optimality.

The termination iteration K in (4) strongly impacts the overall training costs for solving the optimization problem (1). Thus, selecting an appropriate value for K is crucial to prevent potentially adverse effects on communication-computation resource utilization in FedAvg (3) over wireless networks.

We propose an original optimization of the termination iteration K in the FedAvg algorithm (3) to tackle the mentioned challenges. By explicitly considering the cost of training iterations, we aim at obtaining an optimal stopping iteration

that solves the following optimization problem.

$$\underset{K}{\text{minimize}} \quad \left[f(\boldsymbol{w}_K), \sum_{k=1}^K c_k \right]$$
(5a)

subject to
$$\mathbf{w}_k = \sum_{j=1}^{M} \rho_j \mathbf{w}_k^j$$
, $k = 1, \dots, K$ (5b)

$$\mathbf{w}_{0,k}^{j} = \mathbf{w}_{k-1}, \quad k = 1, \dots, K$$
 (5c)
 $\mathbf{w}_{i,k}^{j} = \mathbf{w}_{i-1,k}^{j} -$

$$\frac{\alpha_k}{\xi_k^j} \sum_{n=1}^{\xi_k^j} \nabla_{\boldsymbol{w}} f(\boldsymbol{w}_{i-1,k}^j; \boldsymbol{x}_{nj}, y_{nj}), \ k \leq K,$$

where $\sum_{k=1}^K c_k$ quantifies the overall iteration-cost expenditure for the training of loss function f(w) when transmitting in a particular wireless channel in uplink. Note that (5a) represents a multi-objective function, which aims at minimizing the training loss function f(w), and the overall iteration cost $\sum_{k=1}^K c_k$. Note that the values of c_k , for $k \leq K$, can be, in general, a function of the parameter w_k , but neither c_k nor w_k are optimization variables of problem (5a). Optimization problem (5) states to devote communication-computation resources as efficiently as possible while performing FedAvg algorithms (3) to achieve an accurate training result for loss function f(w). Thus, by solving optimization problem (5a), we can obtain the optimal number of iterations for FedAvg algorithm (3), which minimizes the communication-computation costs while also minimizing the loss function of FedAvg.

Remark 2. We have formulated optimization problem (5) according to the "unfolding method" of iterative algorithms [31], where it is ideally assumed that the optimizer knows beforehand (before iterations (2) and (3) occur) what the cost of each communication iteration in (2) would be and when they would terminate. Such an ideal formulation cannot occur in the real world since it assumes knowledge of the future, thus being called "non-causal setting". However, this formulation is useful because its solution gives the best optimal value of the stopping iteration k^* . In this paper, we show that we can convert such a non-causal solution of problem (5) into a practical algorithm in a so-called "causal setting". We will show that the solution to the causal setting given by the practical algorithm is very close to k^* .

Solving (5) presents several challenges: it is multi-objective, involves integer variables, and contains non-analytical objective and constraint functions with non-explicit dependencies on K. Additionally, the problem is non-causal, making it difficult to determine the optimal K without knowing \mathbf{w}_k 's in advance. Thus, addressing such non-explicit and non-causal optimization problems can be highly challenging [25]. In the next section, we propose a practical solution to problem (5).

III. SOLUTION ALGORITHMS

In this section, we present preliminary technical results, propose an iterative solution to (5), and demonstrate that the proposed methods achieve optimal or sub-optimal solutions while converging in a finite number of iterations.

A. Preliminary Solution Steps

In this subsection, we develop some preliminary results to arrive at a solution to the optimization problem (5). We start by transforming (5) according to the scalarization procedure of multi-objective optimization [25]. Specifically, we define the joint communication-computation cost and the loss function of FedAvg algorithm (3) as a scalarization of the overall iteration-cost function $\sum_{k=1}^{K} c_k$ and the loss function $f(w_K)$. Note that such a joint cost is general in the sense that, depending on the values of c_k , it can naturally model many communication-computation costs, including constant charge per computation and mission-critical applications.

We transform the multi-objective optimization problem (5) into its scalarized version as

$$k^* \in \underset{K}{\operatorname{arg\,min}} G(K)$$
 (6a)

subject to
$$\mathbf{w}_k = \sum_{j=1}^{K} \rho_j \mathbf{w}_k^j, \quad k \le K$$
 (6b)

$$\boldsymbol{w}_{0,k}^{j} = \boldsymbol{w}_{k-1}, \quad k \le K \tag{6c}$$

$$\boldsymbol{w}_{i,k}^j = \boldsymbol{w}_{i-1,k}^j - \tag{6d}$$

$$\frac{\alpha_k}{\xi_k^j} \sum_{n=1}^{\xi_k^j} \nabla_{\boldsymbol{w}} f(\boldsymbol{w}_{i-1,k}^j; \boldsymbol{x}_{nj}, y_{nj}), \ k \leq K,$$

where G(K) and C(K) are defined as

$$G(K) := (\beta C(K) + (1 - \beta)f(\boldsymbol{w}_K)), \qquad (7)$$

$$C(K) := \sum_{k=1}^{K} c_k.$$
 (8)

C(K) is the iteration-cost function representing all the costs the network spends from the beginning of the training until the termination iteration K and $\beta \in (0,1)$ is the scalarization factor of the multi-objective scalarization method [25].

The following lemma states that if G(K) is monotonically decreasing, we can find k^* where G(K) is minimized.

Lemma 1. Consider optimization problem (6). Let G(K) be a non-increasing function of all $K \leq k^*$. Then, k^* indicates the index at which the sign of discrete derivation [32] of G(K) changes for the first time, i.e.

$$k^* \in \min\{K | G(K+1) - G(K) > 0\}$$
 (9)

In the following section, we present three algorithms to solve optimization problem (6). First, we discuss the non-causal setting for characterizing the minimizer, then, introduce a causal setting to design algorithms that achieve practical minimizers for convex and non-convex loss functions. Finally, we establish the optimality and convergence of the algorithms.

B. Non-causal Setting

An ideal approach to solve problem (6) is an exhaustive search over the discrete set of $K \in [0, +\infty)$. However, this approach requires knowing in advance the sequences $(f(w_k))k$ and $(c_k)k$ for all $k \in [0, +\infty)$, which is not practical as the

Algorithm 1: Cost-efficient batch FedCau.

```
1: Inputs: w_0, (x_{ij}, y_{ij})_{i,j}, \alpha_k, M, \{|D_j|\}_{j \in [M]}, \rho_j
2: Initialize: k_c = +\infty, G(0) = +\infty
 3: Master node broadcasts w_0 to all nodes
4: for k \leq k_c do

⊳ Global iterations

         for j \in [M] do
              Calculate f_k^j := \sum_{i=1}^{|D_j|} f(\boldsymbol{w}_k; \boldsymbol{x}_{ij}, y_{ij})/|D_j|
6:
7:
              Set \boldsymbol{w}_{0,k+1}^j = \boldsymbol{w}_k
8:
               for h \in [E] do
                                                                                            9.
                   Compute \boldsymbol{w}_{h,k+1}^{j} \leftarrow \boldsymbol{w}_{h-1,k+1} - \alpha_k \nabla_w f_k^j
10:
11:
               Set \boldsymbol{w}_{k+1}^{j} = \boldsymbol{w}_{E,k+1}^{j}
                Send \boldsymbol{w}_{k+1}^{j} and f_{k}^{j} to the master node
12:
13:
14:
           Wait until master node collects all \{\boldsymbol{w}_{k+1}^j\}_j and set \boldsymbol{w}_{k+1}
     \sum_{j=1}^{M} \rho_j \boldsymbol{w}_{k+1}^j
          Calculate f(\boldsymbol{w}_k) := \sum_{j=1}^{M} \rho_j f_k^j
15:
16:
          Calculate c_k and G(k)
17:
          if G(k) < G(k-1) then

    Evaluating (9)

18:
               Master node broadcasts w_{k+1} to the workers
19:
                Set k_c = k, Break and go to line 24
          Set k \leftarrow k+1
     end for
24: Return \boldsymbol{w}_{k_c}, k_c, G(k_c)
```

sequence of parameters $(\boldsymbol{w}_k)_k$, and consequently $(f(\boldsymbol{w}_k))_k$, are not available in advance. For analytical purposes, our noncausal setting assumes that all these values are available at k=0, enabling us to find the ultimate minimizer k^* . While this approach is not feasible in practice, we investigate it to establish a benchmark for the performance evaluation of subsequent causal solution algorithms (see Section V).

C. FedCau for Convex Loss Functions

Here, we propose an approximation of the optimal stopping iteration k^* , referred to as k_c . Our analysis demonstrates that k_c can be practically computed using a causal setting scenario. Under certain conditions, we establish that k_c corresponds to k^* or k^*+1 . Specifically, when $k^*=K^{\max}$, with K^{\max} denoting the maximum allowable number of iterations, we have $k_c=k^*$, otherwise, $k_c=k^*+1$ (see Section III-E). Thus, we develop three implementation variations of FedAvg algorithm (3), Algorithms 1-3, with our causal termination approach, FedCau, for solving (6). Algorithms 1 and 2 are batch and mini-batch implementations using convex loss functions, while Algorithm 3 considers non-convex loss functions.

In the batch update of Algorithm 1, workers compute $\{\boldsymbol{w}_k^j, f_k^j\}_{j \in [M]}$ and transmit them to the master node (see lines 6-12). We assume that the local parameter of each worker consists of the value of local FL model \boldsymbol{w}_k^j and the local loss function f_k^{j} . The master node updates \boldsymbol{w}_k and $f(\boldsymbol{w}_k)$ upon receiving all local parameters $\{\boldsymbol{w}_k^j, f_k^j\}_{j \in [M]}$ from workers at each iteration k (see lines 14-15). Then, the iteration cost c_k , representing the iteration cost, is calculated. To prevent termination in the first iteration, we initialize $G(0) = +\infty$, and subsequently, the multi-objective cost function G(k) is

 2 We assumed that $f_k^j \in \mathbb{R}$ and $\boldsymbol{w}_k^j \in \mathbb{R}^d$, then the communication overhead, in term of the number of bits, for transmission of f_k^j is negligible compared to the local FL model \boldsymbol{w}_k^j . Thus, we consider the local parameters to consist of both the local FL model and the local loss function value.

updated (line 16). A comparison between G(k) and its previous value G(k-1) is made (see line 17) to determine the termination of iterations (see lines 19-24).

In FedAvg, there are many scenarios where specific workers can upload their local parameters to the master node, resulting in implicit sub-sampling and approximations of $f(w_k)$ denoted as $\hat{f}(w_k)$. This sub-sampling results in approximating the joint communication-computation and FL cost function, $\hat{G}(K)$. Algorithm 2 employs mini-batch updates to avoid excessive resource consumption for marginal test accuracy improvements. It leverages the descent property of FedAvg algorithm (3) for a monotonic decreasing loss function f(w), as described in Remark 1. Algorithm 2 aims at achieving non-increasing sequences of $f(w_k)_k$ and $G(k)_{k < k^*}$.

Algorithm 2 introduces partial worker participation and fairness in training FedCau. \mathcal{M}_k^n represents the node selection subset at each communication iteration k, and Fair-count[j] denotes the counter for the number of successfully-sent local parameters by worker $j \in \mathcal{M}_k^n$. We introduce a "Fairness-Factor" $F_f \leq K^{\text{max}}$ that restricts workers from transmitting more than F_f local parameters until all workers satisfy F_f local parameter transmission. At the first communication iteration k=1, once a worker $j\in\mathcal{M}_1^n$ successfully transmits its local parameter w_1^j , it is removed from the selected node subset \mathcal{M}_1^n (see lines7-21). Thus, worker j will not transmit any packets until all workers send their local parameters. The master node computes the resource used to perform the first communication iteration as T_s . It considers T_s as a benchmark to determine $T \leq T_s$ as the maximum allowable time slots for future iterations k = 2, ..., K (see line 25) ³. Note that in k = 1, low-power workers have a higher probability of transmitting their local parameter, and the latency T is smaller compared to full worker participation. After completing communication iteration k = 1, partial worker participation begins at $k \ge 2$ when the master node updates \mathcal{M}_{k+1}^2 (see line 26).

For $k \geq 2$, the selected workers $j \in \mathcal{M}_k^n$ have a time budget T to compute and transmit their local parameters. This constraint creates competition among the selected workers to communicate with the master node. However, some workers may fail to send their local parameters. To address this challenge, we introduce the set \mathcal{M}_k^a , which contains the indexes of the successful workers $j_s \in \mathcal{M}_k^n$ that managed to transmit during iteration k (see line 31). Additionally, the fairness counter of each successful worker, Fair-count $[j_s]$, is increased (see line 32) to influence future selections for communication iterations. Afterward, the master node updates the global parameter by the local parameters it has received, $\boldsymbol{w}_{k}^{j}, j \in \mathcal{M}_{k}^{a}$, and then replaces the missing local parameters by the values of the previous iteration, for the local parameters $\boldsymbol{w}_{k}^{j'} = \boldsymbol{w}_{k-1}^{j'}, j' \notin$ \mathcal{M}_k^{a} and local functions $f_k^{j'}=f_{k-1}^{j'}, j'\notin\mathcal{M}_k^a$ (see lines 30-31). Algorithm 2 utilizes this replacement strategy to ensure the non-increasing behavior of $G(k), k = 1, ..., k^*$, and maintain a descent sequence of $f(w_k), k = 1, \dots, k^*$. Since

³Here, we allocate an equal portion of the resource to each iteration. However, one can assign a different portion of resources to each iteration, which is out of the scope of this paper.

⁴For simplicity, we use the notation $f_k^j := f_j(\boldsymbol{w}_k)$.

Algorithm 2: Stochastic cost-efficient mini-batch FedCau.

```
1: Inputs: w_0, (x_{ij}, y_{ij})_{i,j}, \rho_j, F_f, \alpha_k, M, \{|D_j|\}_{j \in [M]}
2: Initialize: k_c = +\infty, T_s = +\infty, j_s = 0, \hat{G}(0) = +\infty, \mathcal{M}_n^1 = \{[M]\}, and Fair-Count = \mathbf{1}_{M \times 1}, t_1^s = 1
3: Master node broadcast \boldsymbol{w}_0 to all nodes
 4: for k \leq k_c do
                                                                                                     5:
          \mathcal{M}_k^a = \{\}
 6:
                Calculate f_k^j := \sum_{i=1}^{|D_j|} f(\boldsymbol{w}_k; \boldsymbol{x}_{ij}, y_{ij}) / |D_j|
 7:
                 Set \boldsymbol{w}_{0,k+1}^{j} = \boldsymbol{w}_{k}
 8:
 9.
                 for h \in [E] do
                                                                                                         10:
                       Compute \boldsymbol{w}_{h,k+1}^{j} \leftarrow \boldsymbol{w}_{h-1,k+1} - \alpha_k \nabla_w f_k^{j}
11:
12:
                  Set \boldsymbol{w}_{k+1}^j = \boldsymbol{w}_{E,k+1}^j
                  if j \in \mathcal{M}_k^n then
13:
                                                                                                 ▶ Partial participation
14:
                       Send \boldsymbol{w}_{k+1}^{j} and f_{k}^{j} to the master node
15:
16:
17:
             end for
            if k = 1 then master node:
                  for t_1^s \leq T_s do until \mathcal{M}_k^n = \{\}
18:
                                                                                                        \triangleright Computing T_s
                       \mathcal{M}_k^a \leftarrow \mathcal{M}_k^a \cup \{j_s\}
19:
20.
                       \mathcal{M}_k^n \leftarrow \mathcal{M}_k^n \setminus \mathcal{M}_k^a
                                                                                                21:
22:
                  Set T_s = t_1^s
                  Set \boldsymbol{w}_{k+1} \leftarrow \sum_{j=1}^{M} \rho_j \boldsymbol{w}_{k+1}^j
23:

⊳ Global update

24:
                  Calculate f(\boldsymbol{w}_k) := \sum_{j=1}^{M} \rho_j f_k^j and G(k)
25:
                  Set a time budget T \leq T_s, and t_k^s = 0
26:
                  Set \mathcal{M}_{k+1}^n = \{[M]\}
27:
28:
            else
                                                                                                                  \triangleright if k \ge 2
                  for t_k^s \leq T do
                                                                                        \triangleright Assigning time budget T
                       Every node j \in \mathcal{M}_k^n send \boldsymbol{w}_{k+1}^j
29:
30:
                       if Successful node j_s \in \mathcal{M}_n then
31:
                             \mathcal{M}_k^a \leftarrow \mathcal{M}_k^a \cup \{j_s\}
                             Fair-Count[j_s] = Fair-Count[j_s] + 1
33:
                  end for
                  Master node set

⊳ Global update with replacements

             \boldsymbol{w}_{k+1} \leftarrow \sum_{j \in \mathcal{M}_{h}^{a}} \rho_{j} \boldsymbol{w}_{k+1}^{j} + \sum_{j' \notin \mathcal{M}_{h}^{a}} \rho_{j'} \boldsymbol{w}_{k}^{j'}
                  Master node calculate
36:
             \hat{f}(\boldsymbol{w}_k) := \sum_{j \in \mathcal{M}_k^a} \rho_j f_k^j + \sum_{j' \notin \mathcal{M}_k^a} \rho_{j'} f_{k-1}^{j'} and \hat{G}(k)
37:
                  Master node update
             \mathcal{M}_k^n = \{j | \text{Fair-Count}[j] < F_f \}
                                                                                                  38:
                  if \mathcal{M}_k^n = \{\} then
39:
                       \mathcal{M}_{k+1}^n = \{[M]\}
                                                                                     ▶ Update partial participation
40:
                       Fair-Count = \mathbf{0}_{M \times 1}
41:
42:
                  end if
            end if
43:
            if \hat{G}(k) < \hat{G}(k-1) then

    Evaluating (9)

44:
                 Master node broadcast w_{k+1} to the workers
45:
                  Set k_c = k, and \hat{m{w}}_{k_c} \leftarrow m{w}_{k+1}
46:
47:
                  Break and go to line 51
                                                                                            > Terminating the training
48:
            end if
            Set k \leftarrow k+1, and t_{k+1}^s = 1
      end for
51: Return \hat{\boldsymbol{w}}_{k_c}, k_c, \hat{G}(k_c)
```

Algorithm 2 considers convex loss functions, the replacement of missing parameters guarantees the descent behavior of the sequence $\hat{f}(\boldsymbol{w}_k), k=1,\ldots,k^*$ (Lemma 2). Additionally, the master node updates the selected workers based on the fairness factor, ensuring fair worker participation for the upcoming communication iterations (see lines 37-40). This process requires the master node to retain a memory of all previous local parameters. The remaining part of Algorithm 2 (lines 43-51) handles parameter updates and checks for the potential stopping iteration k_c , similar to lines 12-20 in Algorithm 1.

Lemma 2. Let f_k^j be the local loss function at the communication iteration k for each worker $j \in [M]$. Suppose that $f_j(\mathbf{w})$

be a convex function w.r.t. w. Then, Algorithm 2 guarantees the decreasing behavior of $\hat{f}(w_k)$, $\forall k$.

As explained above, Algorithm 2 allows for both full and partial participation, offering fairness in worker participation based on the parameter T. The distinction between full and partial participation lies in the fact that in partial participation, the update of the global parameter w_k depends on the new local parameters from the subset \mathcal{M}_k^n . However, it remains uncertain which workers within the subset successfully transmit their local parameters and which ones fail, particularly when workers possess non-iid training data. To address this challenge, we introduce the fairness-factor F_f to mitigate the impact on the global update. The value of F_f can be tailored to the specific training application, enabling customization of the partial participation scheme.

Another challenge in the partial participation of Algorithm 2 is determining the appropriate time budget T for each iteration. Algorithm 2 suggests selecting a value for $T < T_s$ by causally computing T_s in the first iteration, considering full worker participation and excluding background traffic. However, the choice of T depends on the specific learning application, such as healthcare, autonomous driving, or video surveillance. One should consider a suitable time budget of T based on the requirements of the learning application. For latency-sensitive scenarios like autonomous driving, where quick decisions are crucial to prevent accidents, a smaller value of T is preferred.

D. FedCau for Non-convex Loss Functions

Here, we extend Algorithms 1 and 2 to include non-convex loss functions. We consider FedAvg [5], where each worker j performs $E \geq 1$ local iterations over its local data subset, $\xi_k^j \leq |D_j|$. The master node updates the global parameter \boldsymbol{w}_{k+1} by averaging and broadcasting the local parameters to the workers. Additionally, the master node calculates $\tilde{F}(\boldsymbol{w}_k)$ by averaging the local loss functions of the workers [5].

We design a cost-efficient algorithm which optimizes $\tilde{G}(K)$, an estimate of the multi-objective cost function G(K) defined as $\tilde{G}(K) := \beta C(K) + (1-\beta)\tilde{F}(\boldsymbol{w}_K)$, where recall that C(K) is the iteration-cost function at K. We design such an estimate since the stochastic nature of the sequences of $(\tilde{F}(\boldsymbol{w}_k))_k$, arises from the local updates by $\xi_k^j \leq |D_j|$ using mini-batches, results in a stochastic sequence of $(\tilde{G}(k))_k$. This sequence $(\tilde{G}(k))_k$ hinders the application of Algorithms 1, 2 and might lead to their early stopping at a communication iteration. Thus, we need to develop an alternative algorithm.

We propose a causal approach to establish non-increasing upper and lower bounds, $G_u(K)$ and $G_l(K)$, for the stochastic sequence $(\tilde{G}(k))_k$. As this sequence is not necessarily non-increasing and may have multiple local optimum points, we aim at obtaining an interval $k_c^u \leq k_c \leq k_c^l$, where k_c^u and k_c^l represent the stopping iteration for $G_u(K)$ and $G_l(K)$ functions, respectively. According to the definition of G(K) function, we define $G_u(K)$, and $G_l(K)$ functions as

$$G_u(K) := \beta C(K) + (1 - \beta) F_u(\mathbf{w}_K),$$
 (10a)

$$G_l(K) := \beta C(K) + (1 - \beta) F_l(\boldsymbol{w}_K), \qquad (10b)$$

Algorithm 3: Stochastic non-convex cost-efficient mini-batch FedCau.

```
1: Inputs: w_0, (x_{ij}, y_{ij})_{i,j}, \alpha_k, M, \{|D_j|\}_{j \in [M]}, \rho_j, E, \xi_k^j
2: Initialize: k_c^u = k_c^l = 0, k_{\max}^{l} = 2
 3: Master node broadcasts w_0 to all nodes
4: for k \ge 1 do
5: \mathcal{M}_a = \{\}
                                                                                                                  Each node j calculates:

for j \in [M] do

if k = 0 then
                                                                                                                      ▶ local iterations
 6:
 7:
8:
                         Randomly select a subset of data with size \xi_{L}^{j}
                         F_0^j := \sum_{i=1}^{\xi_k^j} F(\boldsymbol{w}_0; \boldsymbol{x}_{ij}, y_{ij}) / \xi_k^j
 9:
10:
                    Set \mathbf{w}_{0,k+1}^{j} = \mathbf{w}_{k}, F_{0,k+1}^{j} = F_{k}^{j}
for i \in [E] do
11:
12:
13:
                          Randomly select a subset of data with size \xi_k^j
                          \boldsymbol{w}_{i,k+1}^{j} \leftarrow \boldsymbol{w}_{i_{E-1},k+1} - \alpha_k \nabla_w F_{i_{E-1},k+1}^{j}
14:
                          F_{i,k+1}^{j} = \sum_{i=1}^{\xi_{k}^{j}} F(\mathbf{w}_{i,k+1}^{j}; \mathbf{x}_{ij}, y_{ij}) / \xi_{k}^{j}
15:
16:
                    Set \boldsymbol{w}_{E,k+1}^j = \boldsymbol{w}_{k+1}^j, and F_{k+1}^j = F_{E,k+1}^j
17:
18.
                    Send \mathbf{w}_{k+1}^{j} and F_{k+1}^{j} to the master node
19:
              end for
      Master node calculates:

⊳ Global update with replacement

20:
              \mathcal{M}_a \leftarrow \mathcal{M}_a \cup \{\text{Successful workers}\}\
21:
              \boldsymbol{w}_{k+1} \leftarrow \sum_{j \in \mathcal{M}_a} \rho_j \boldsymbol{w}_{k+1}^j + \sum_{j' \notin \mathcal{M}_a} \rho_{j'} \boldsymbol{w}_k^{j'}
              \tilde{F}(\boldsymbol{w}_k) := \sum_{j \in \mathcal{M}_a} \rho_j F_k^j + \sum_{j' \notin \mathcal{M}_a} \rho_{j'} F_{k-1}^{j'}
22:
             Update C(k)
if k \le 2 then
23:
24:
25:
26:
                    Set F_u(\boldsymbol{w}_k) = F_l(\boldsymbol{w}_k) = \tilde{F}(\boldsymbol{w}_k)
                                                                                          \triangleright Update F_u(\boldsymbol{w}_k) and F_l(\boldsymbol{w}_k)
27:
                    if \tilde{F}(\boldsymbol{w}_k) \geq \tilde{F}(\boldsymbol{w}_{k-1}) then
                          \operatorname{Set}_{\boldsymbol{x}} F_u(\boldsymbol{w}_k) = \tilde{F}(\boldsymbol{w}_k)
28:
29:
                          if \tilde{F}(\boldsymbol{w}_k) \geq F_u(\boldsymbol{w}_{k-1}) then
30:
                                k_{\max}^u = \max_{k,u \leq k} \{k_u | F_u(\boldsymbol{w}_{k_u}) > \tilde{F}(\boldsymbol{w}_k)\}
31:
                                Update (F_u(\boldsymbol{w}_i))_{i=k_{\max}^u,\dots,k} as (11)
32:
33:
                          Calculate \delta_k^u = F_u(\boldsymbol{w}_k) - F_u(\boldsymbol{w}_{k-1})
34:
                          Set F_l(\boldsymbol{w}_k) = F_l(\boldsymbol{w}_{k-1}) + \delta_k^u
35:
                          Update (G_u(K))_{K=k_{\max}^u,...,k} and G_l(k)
                                                                                                        \triangleright \tilde{F}(\boldsymbol{w}_k) < \tilde{F}(\boldsymbol{w}_{k-1})
36:
37:
                          if \tilde{F}(\boldsymbol{w}_k) < F_l(\boldsymbol{w}_{k_{\max}^l}) then
                                Set F_l(\boldsymbol{w}_k) = \tilde{F}(\boldsymbol{w}_k)
38:
39:
                                Update (F_l(\boldsymbol{w}_i))_{i=k_{\max}^l,\dots,k} as (11)
40:
                                Calculate \delta_k^l = F_l(\boldsymbol{w}_k) - F_l(\boldsymbol{w}_{k-1})
41:
                                Set F_u(\boldsymbol{w}_k) = F_u(\boldsymbol{w}_{k-1}) + \delta_k^l
42:
                                Update (G_l(K))_{K=k_{\max}^l,\dots,k} and G_u(k)
43:
                                Set k_{\text{max}}^l = k
                                                                                                \triangleright If \tilde{F}(\boldsymbol{w}_k) \geq F_l(\boldsymbol{w}_{k_{max}^l})
44:
45:
                                Set F_u(\boldsymbol{w}_k) = \tilde{F}(\boldsymbol{w}_k)
46:
                                Calculate \delta_k^u = F_u(\boldsymbol{w}_k) - F_u(\boldsymbol{w}_{k-1})
47:
                                Set F_l(\boldsymbol{w}_k) = F_l(\boldsymbol{w}_{k-1}) + \delta_k^u
48:
                                Update G_u(k) and G_l(k)
49:
50:
                    end if
51:
             end if
                                                                                              \triangleright Evaluate (9) for G_l and G_u
52:
             k_c^l = \min\{K|G_l(K) > G_l(K-1)\}
53:
             k_c^u = \min\{K | G_u(K) > G_u(K-1)\}
             if k_c^u \neq 0, k_c^l \neq 0 then
55:
56:
57:
                    Break and go to line 60
                                                                                                      > Terminating the training
                    Master node broadcast \boldsymbol{w}_{k+1} to the workers
       end for
61: Return k_c^l, k_c^u, (\boldsymbol{w}_k)_{k=k_c^l,\dots,k_c^u}
```

where $F_u(\boldsymbol{w}_K)$ and $F_l(\boldsymbol{w}_K)$ represent the estimation of the loss function at upper and lower bounds. To obtain the sequences of $(G_u(k))k$ and $(G_l(k))k$, the master node computes the upper and lower bounds for $\tilde{F}(\boldsymbol{w}_k)$ while ensuring the monotonic decreasing behavior of $(F_u(\boldsymbol{w}_k))k$ and $(F_l(\boldsymbol{w}_k))_k$ to satisfy Remark 1. In the following, we now concentrate on

the process of obtaining the bounds for $\tilde{F}(w_k)$.

Algorithm 3 shows the steps required for the costefficient FedAvg with causal setting and non-convex loss function F(w). Lines 3-18 summarize the local and global iterations of FedAvg. Here, we introduce \mathcal{M}_a as the set of workers which successfully transmit their local parameters to the master node (see line 20). We initialize $F_n(\mathbf{w}_k) =$ $F_l(\boldsymbol{w}_k) = F(\boldsymbol{w}_k), k \leq 2$ for the first two iterations (see line 25). For iterations $k \geq 3$, if the new value of loss function fulfils $F(w_k) \geq F(w_{k-1})$, the algorithm updates $F_u(\boldsymbol{w}_k) = \tilde{F}(\boldsymbol{w}_k)$ (see line 28). Then, the algorithm checks if $\tilde{F}(\boldsymbol{w}_k)$, which is now equal to $F_u(\boldsymbol{w}_k)$, is greater than the previous value of $F_u(\boldsymbol{w}_{k-1})$ (see line 29). This checking is important because we must develop a monotonic decreasing sequence of $F_u(\boldsymbol{w}_i)_{i=1:k_c^u}$. When $F(\boldsymbol{w}_k) \geq F_u(\boldsymbol{w}_{k-1})$, the master node returns to the history of $F_u(\mathbf{w}_i)_{i=1:k-1}$ and checks for i < k, when the condition $F_u(\mathbf{w}_i) > F_u(\mathbf{w}_k)$ is satisfied. Since at each communication iteration k we carefully check the monotonic behavior of $F_u(\boldsymbol{w}_k)$, we are sure that if we find the proper maximum communication iteration i that fulfills i < k, for which $F_u(\mathbf{w}_{i+1}) < F_u(\mathbf{w}_k) < F_u(\mathbf{w}_i)$, we have the result of $F_u(\boldsymbol{w}_j) < F_u(\boldsymbol{w}_k), j < i$. Let us define this communication iteration i as k_{max}^u (see line 30). Thus, it is enough to find such i to update the sequence of $F_u(\mathbf{w}_{i_1}), i_1 = i, \dots, k.$

Now, we need to update the sequences of $F_u(\boldsymbol{w}_{i_2}), i_2 = k_{\max}^u, \dots, k$ to obtain the monotonic decreasing upper bound. We choose the monotonic linear function because it satisfies the sufficient decrease condition (see [29], Section 11.5). Therefore, we satisfy the decreasing behavior for $F_u(\boldsymbol{w}_k)$ and the upper bound behavior, which means that the maximum values of $\tilde{F}(\boldsymbol{w}_k)$ are always lower than $F_u(\boldsymbol{w}_k)$. Thus, we update the sequences of $F_u(\boldsymbol{w}_i), i = k_{\max}^u, \dots, k$ according to (11), with $k_1 = k_{\max}^u$, $k_2 = k$, and $F_u(k_i) = F_{\text{linear}}(k_i), k_i \in [k_1, k_2]$. We define $F_{\text{Apxt}}(k)$ as the linear approximation of $F(\boldsymbol{w}_k)$ in an interval $k \in [k_1, k_2]$

$$F_{\text{Apxt}}(k_i) = ak_i + b, \quad k_1 \le k_i \le k_2,$$
 (11)

where

$$a = \frac{\tilde{F}(\boldsymbol{w}_{k_2}) - \tilde{F}(\boldsymbol{w}_{k_1})}{k_2 - k_1},$$
(12a)

$$b = F(\boldsymbol{w}_{k_2}) - ak_2. \tag{12b}$$

Next, we need to update $F_l(\boldsymbol{w}_k)$. Here, let us define the difference between two consecutive values of $F_u(\boldsymbol{w}_k)$ and $F_u(\boldsymbol{w}_{k-1})$ as δ_k^u , and the difference between $F_l(\boldsymbol{w}_k)$ and $F_l(\boldsymbol{w}_{k-1})$ as δ_k^l . Then, we update the corresponding values for $(G_u(K))_{K=k_{\max}^u,\dots,k}$ and $G_l(k)$, respectively (see lines 34-35). Afterward, we need to check the condition at which $\tilde{F}(\boldsymbol{w}_k) < F_l(\boldsymbol{w}_{k_{\max}^l})$, where k_{\max}^l represents the last communication iteration at which the value of $\tilde{F}(\boldsymbol{w}_{k_{\max}^l})$ has been considered as $F_l(\boldsymbol{w}_{k_{\max}^l})$. If $\tilde{F}(\boldsymbol{w}_k) < \tilde{F}(\boldsymbol{w}_{k_{\max}^l})$, we need to update the lower bound sequences (see lines 37-38) to avoid overdecreasing the lower bound function $F_l(\boldsymbol{w}_k)$ by the approximation of line 34. Subsequently, we need to calculate $\delta_k^l = F_l(\boldsymbol{w}_k) - F_l(\boldsymbol{w}_{k-1})$, then update $F_u(\boldsymbol{w}_k) = F_u(\boldsymbol{w}_{k-1}) + \delta_k^l$ and the value of $k_{\max}^l = k$ (see lines 41-43).

The last condition to check is when $F_l(\boldsymbol{w}_{k_{\max}^l}) < \tilde{F}(\boldsymbol{w}_k) < \tilde{F}(\boldsymbol{w}_{k-1})$. In this condition, the monotonic decreasing behavior of $\tilde{F}(\boldsymbol{w}_k)$ is satisfied, whereas the decreasing behavior is not satisfied for the lower bound $F_l(\boldsymbol{w}_k)$. Thus we set $F_u(\boldsymbol{w}_k) = \tilde{F}(\boldsymbol{w}_k)$, and $\delta_k^u = F_u(\boldsymbol{w}_k) - F_u(\boldsymbol{w}_{k-1})$, $F_l(\boldsymbol{w}_k) = F_l(\boldsymbol{w}_{k-1}) + \delta_k^u$, and update $G_u(k)$ and $G_l(k)$ (see lines 45-48). Finally, lines 52-61 show when to stop the algorithm.

E. Optimality and Convergence Analysis

In this subsection, we investigate the existence and optimality of the solution to problem (6) and the convergence of the algorithms that return the optimal solutions. We are ready to give the following proposition, which provides us with the required analysis of Algorithms 1, and 2.

First, we start with the monotonic behavior of G(K), $K \le k^*$. In practice, we have this desired monotonically decreasing behavior, as we show in the following proposition:

Proposition 1. Consider G(K) defined in Eq. (7). Define $\Delta_k := f_{k-1} - f_k$, $\Delta_0 = f_0$, by choosing β as

$$0 < \frac{1}{1 + \frac{\max_k c_k}{\Delta_0}} \le \beta \le \frac{1}{1 + \frac{\min_k c_k}{\Delta_0}} < 1, \quad k \le k^*, \quad (13)$$

the function G(K), $K \leq k^*$, is non-increasing at K.

Remark 3. The previous proposition implies that, without loss of generality, we can assume that $\max_k c_k$ is high enough and $\min_k c_k$ is close to zero (setting the initial cost to zero, for example). Thus β can, in practice, vary between 0 and 1, without restricting the applicability range of the multi-objective optimization.

Proposition 2. Optimization problem (6) has a finite optimal solution k^* .

Proposition 2 implies that when G(K) is monotonically decreasing with K, k^* is equal to K^{\max} . According to the training setup, the maximum number of iterations is set as K^{\max} at the beginning of the training. Thus, monotonically decreasing G(K) results in $k^* = K^{\max}$, which means that the value of the FL loss function is dominant in G(K), and the FedCau procedure is similar to the FedAvg method.

The following Theorem clarifies an important relation between the non-causal and causal solutions of Algorithms 1 and 2.

Theorem 1. Let k^* be the solution to optimization problem (6), and let k_c denote the approximate solution obtained in the non-causal and causal settings of Algorithm 1, and 2, respectively. Then, the following statements hold

$$k_c \in \{k^*, k^* + 1\},$$
 (14a)

$$f(\boldsymbol{w}_{k_c}) \le f(\boldsymbol{w}_{k^*}), \text{ and}$$
 (14b)

$$G(k_c) \ge G(k^*) . \tag{14c}$$

Proof: See Appendix A-E in [33].

Remark 4. Note that k^* and k_c are fundamentally different. k_c is obtained from Algorithms 1 or 2, while k^* is the optimal

stopping iteration that we would compute if we knew beforehand the evolution of the iterations of FedAvg algorithm (3), thus non-causal. Nevertheless, we show that the computation of the stopping iteration k_c that we propose in the causal setting of Algorithms 1 and 2 is almost identical to k^* .

Theorem 1 is a central result in our paper, showing that we can develop a simple yet close-to-optimal algorithm for optimization problem (6). In other words, Algorithms 1 and 2 in causal setting solve problem (6) by taking at most one extra iteration compared to the non-causal to compute the optimal termination communication iteration number.

Next, we focus on the convergence analysis of Algorithm 3. From Section III-D, we define $F_u(\boldsymbol{w}_k)$ and $F_l(\boldsymbol{w}_k)$ as the upper and lower bound functions for $\tilde{F}(\boldsymbol{w}_k)$, respectively, such that for every $k \geq 1$, inequalities $F_l(\boldsymbol{w}_k) \leq \tilde{F}(\boldsymbol{w}_k) \leq F_u(\boldsymbol{w}_k)$ hold. The following remark highlights the important monotonic behavior of $F_u(\boldsymbol{w}_k)$ and $F_l(\boldsymbol{w}_k)$.

Remark 5. The proposed functions $F_u(\mathbf{w}_k)$ and $F_l(\mathbf{w}_k)$ are monotonic decreasing w.r.t. k, i.e., $F_u(\mathbf{w}_k) < F_u(\mathbf{w}_{k-1})$, and $F_l(\mathbf{w}_k) < F_l(\mathbf{w}_{k-1})$ for $\forall k \geq 1$. These results hold because we consider a linear function, which is monotonically decreasing, w.r.t. k, for updating each value of $F_l(\mathbf{w}_k)$ and $F_u(\mathbf{w}_k)$ for $k \geq 1$. Since the monotonically decreasing linear function fulfills the sufficient decreasing condition (see [29], Section 11.5), we claim that $F_u(\mathbf{w}_k)$ and $F_l(\mathbf{w}_k)$ are monotonic decreasing w.r.t. k.

Remark 5 indicates that we can apply the batch FedCau update of Algorithm 1 to obtain the causal stopping point for $G_u(K)$ and $G_l(K)$ denoted as k_c^u and k_c^l , respectively. Therefore, according to Proposition 2, there are finite optimal stopping iterations for minimizing $G_u(K)$ and $G_l(K)$. Thus, Theorem 1 is valid for k_c^u and k_c^l , and we guarantee the convergence of $G_u(K)$ and $G_l(K)$. The following Proposition characterizes the relation of causal stopping iteration k_c of $\tilde{G}(K)$ with k_c^u and k_c^l .

Proposition 3. Let k_c , k_c^u , and k_c^l be the causal stopping iterations for minimizing $\tilde{G}(K)$, $G_u(K)$, and $G_l(K)$, respectively. Then, the inequalities $k_c^u \leq k_c \leq k_c^l$ hold.

Proof: See Appendix A-F in [33].
$$\Box$$

Proposition 3 characterizes an interval in which k_c can take values to stop Algorithm 3. As $k_c^u \leq k_c \leq k_c^l$, it is enough that we find k_c^u and terminate the algorithm. However, the maximum allowable number of iterations is k_c^l , which can be achieved if the resource budget allows us. Using Proposition 3, we can obtain a sub-optimal k_c by applying the FedCau update Algorithm 3 to non-convex loss functions.

Lemma 3. Let $F_u(\mathbf{w}_k)$ and $F_l(\mathbf{w}_k)$ be respectively the upper bound and the lower bound of $\tilde{F}(\mathbf{w}_k)$ obtained from the stochastic non-convex cost-efficient mini-batch FedCau Algorithm 3. Let us define $\tilde{F}_{\max} := \max_{k \in [2,K]} \tilde{F}(\mathbf{w}_k)$ and $\tilde{F}_{\min} := \min_{k \in [2,K]} \tilde{F}(\mathbf{w}_k)$. Assuming that $|\tilde{F}(\mathbf{w}_k)| < \infty, k = 1, \ldots, K$, then $|F_u(\mathbf{w}_k) - F_l(\mathbf{w}_k)| \le \tilde{F}_{\max} - \tilde{F}_{\min}$ is the tightness between the upper bound $F_u(\mathbf{w}_k)$ and the lower bound $F_l(\mathbf{w}_k)$.

Lemma 3 specifies that the maximum distance between the upper and lower bound functions $F_u(\boldsymbol{w}_k)$ and $F_l(\boldsymbol{w}_k)$, $k=1,\ldots,K$, is determined by the variations of non-convex sequence $\tilde{F}(\boldsymbol{w}_k), k=1,\ldots,K$. In the following Proposition, we investigate the tightness of the interval (k_c^u, k_c^l) .

Proposition 4. Let K^{max} , k_c^u and k_c^l be the maximum number of iterations, the causal stopping iteration for minimizing $G_u(K)$, and the causal stopping iteration for minimizing $G_l(K)$, respectively. Recall the definition of k_{\max}^u in line 29 of Algorithm 3. Then,

$$k_c^l = 1 + \tag{15}$$

$$\max \left\{ k_c^u, k_{\text{max}}^u + \left\lceil \frac{(1-\beta)}{\beta c_{k_d}} \left\{ F_u(\boldsymbol{w}_{k_{\text{max}}^u}) - \tilde{F}(\boldsymbol{w}_{k_d}) \right\} \right\rceil \right\},$$

where, for $k \in [k_c^u + 1, K^{max}]$,

$$k_d := \text{the first value of } k \mid \tilde{F}(\boldsymbol{w}_k) > F_u(\boldsymbol{w}_{k-1}).$$
 (16)

Proposition 4 denotes that the tightness of the interval (k_c^u, k_c^l) is mainly determined by c_k and the variations of the non-convex sequence $\tilde{F}(\boldsymbol{w}_k), k = k_c^u + 1, \dots, K^{\text{max}}$.

To summarize, FedCau is applicable for both full and partial worker participation, as well as when $f(w_k)$ is monotonically decreasing and not monotonic decreasing. Specifically, we have used the FedCau theory to propose Algorithm 3 that obtains a suboptimal solution for k_c when $f(w_k)$ is not monotonically decreasing.

F. Complexity Analysis of Algorithms 1-3

In this part, we analyze the computation complexities of Algorithms 1-3 and compare them with the computation complexity of FedAvg. Recall that in FedCau of Algorithms 1-3, the stopping iteration $k_c \leq K^{\text{max}}$, K^{max} is the number of FedAvg global iterations. By assuming the training is done considering a neural network with N_l number of layers, d_N as the maximum number of neurons, the backpropagation of local gradients in each worker j after E local iterations, results in a complexity of $\mathcal{O}(EN_ld_N^3)$. Thus, Algorithm 1 has the complexity of $\mathcal{O}(k_c E(|D|d + N_l d_N^3))$, which is less than or equal to the complexity of FedAvg as $\mathcal{O}(K^{\max}E(|D|d +$ $N_l d_N^3$). Similarly, the complexity of Algorithm 2 is obtained as $\mathcal{O}(|D|Ed + (k_c - 1)F_f^{-1}|D|Ed + Ek_cN_ld_N^3)$. Finally, the complexity of Algorithm 3, by considering the complexity from the neural network setting we mentioned before, is obtained as $\mathcal{O}(|D|Ed(k_c^l)^3 + Ek_c^l N_l d_N^3)$.

IV. APPLICATION TO COMMUNICATION PROTOCOLS

We consider wireless communication scenarios with a broadcast channel in the downlink from the master node to the workers. In the uplink, we consider three communication protocols, slotted-ALOHA [34] and CSMA/CA [26] with a binary exponential backoff retransmission policy [35], and OFDMA [27] by which the workers transmit their local parameters to the master node. We assume that in each communication iteration k, local parameters are set at the head of the line of each node's queue and ready to be transmitted.

Thus, upon receiving w_k , each worker $j \in [M]$ computes its local parameter w_k^j and puts it in the head of the line of its transmission queue. In a parallel process, each worker may generate some background traffic and put them on the same queue, and send them by the first-in-first-out queuing policy. We obtain the average end-to-end communication-computation latency at each iteration k, denoted by c_k , for slotted-ALOHA and CSMA/CA protocols: by taking an average over the randomness of the protocols. Hence, at the end of each communication iteration K, the network has faced a latency equal to $\sum_{k=1}^K c_k$. It means that we consider each time slot (in ms) and sum up the spent computation delay and time slots in each communication iteration k to achieve c_k , thus following the Algorithms 1, 2, and 3 to solve optimization problem (6).

The critical point to consider is that we should choose a stable network in which packet saturation will not happen. We only consider the latency of transmitting local parameters, positioned at the head of line queues, which is influenced by the number of workers M, transmission probability p_x , and packet arrival probability p_r at each time slot. Local parameters at each iteration k are distinct from background traffic packets influenced by the probability of p_r .

Recall the definition of the communication-computation cost components $\ell_{1,k}, \ell_{2,k}, \ell_{3,k}$ and $\ell_{4,k}$ in Section II-A. For $\ell_{1,k}$, we consider a broadcast channel with data rate R bits/s and parameter size of b bits (which includes the payload and headers), leading to a constant latency of $\ell_{1,k} = b/R$ s. Also, it is natural to assume that $\ell_{4,k}$ is a given constant for updating parameters at the master node [36]. The computation latency $\ell_{2,k}^j$ in each iteration k at each worker $j \in [M]$ is calculated as $\ell^j_{2,k} = a^j_k |D^j_k|/\nu^j_k$, where a^j_k is the number of processing cycles to execute one sample of data (cycles/sample), $|D_k^j| \leq |D_j|$ is a subset of local dataset each worker chooses to update its local parameter w_k^j , and v_k^j is the central processing unit (cycles/s) [37]. Without any loss of generality, we consider that $|D_k^j| = |D_j|, k = 1, ..., K$. We assume that all the worker nodes start transmitting their local parameters simultaneously. Thus, the network must wait for the slowest worker to complete its computation. Therefore, $\ell_{2,k} = \max_{j \in [M]} \ell_{2,k}^{j}$. The third term, $\ell_{3,k}$, is determined by the channel capacity, resource allocation policy, and network traffic. We characterize this term for two batch and mini-batch update cases with a defined time budget. Further, every specific broadcast channel imposes a particular R and b, which do not change during the optimizing process. Therefore, to compute the iteration-cost function $\sum_k c_k$, we take into account the $\ell_{3,k}$ and $\ell_{2,k}$ terms and ignore the latency terms of $\ell_{1,k}$, and $\ell_{4,k}$ because they do not play a role in the optimization problem (6) in the presence of shared wireless channel for the uplink. Note that in this paper, without loss of generality, $c_k := \ell_{2,k} + \ell_{3,k}$, in which $\ell_{2,k}$ is independent of the communication channels/protocols. We wish to obtain the upper bound for communication delay when the users in the network follow MAC protocols, such as slotted-ALOHA and CSAMA/CA, to transmit their local parameters of FedAvg algorithm (3) to the master node [35], [38]. There are many papers in the literature computing the average transmission delay for MAC

protocols. However, we have a specific assumption that at each communication iteration k, each worker puts its local parameter at the head of the line in its queue and makes it ready for transmission. Note that in FedAvg algorithm (3), the master node needs to receive all the local parameters to update the new global parameter w_k . Accordingly, we calculate the average latency of the system while all workers must successfully transmit at least one packet to the master node. The following Proposition establishes bounds of the average transmission latency $\ell_{3,k}$.

Proposition 5. Consider random access MAC protocols in which the local parameters of FedAvg algorithm (3) are head-of-line packets at each iteration k. Let M, p_x , and p_r be the number of nodes, the transmission probability at each time slot, and the background packet arrival probability at each time slot. Consider each time slot to have a duration of t_s seconds. Then, the average transmission delay, $\mathbb{E}\{\ell_{3,k}\}$ is bounded by

$$\sum_{i=0}^{M-1} t_s p_{i,i+1} \le \mathbb{E}\left\{\ell_{3,k}\right\} \le \sum_{i=0}^{M-1} t_s \left\{p_{i,i+1} + \frac{p_{i,i}}{(1 - p_{i,i})^2}\right\},\tag{17}$$

where

$$p_{i,i} = \hat{p} + (1 - p_x)^{M-i}, i = 0, 1$$

$$p_{i,i} = ip_r p_x \sum_{j=1}^{i-1} \frac{(i-1)!}{j!(i-1-j)!} \left\{ p_r^j (1 - p_x)^j (1 - p_r)^{i-1-j} \right\}$$

$$+ \hat{p} + (1 - p_x)^M, i > 2$$

and

$$p_{i,i+1} =$$

$$(M-i)(1-p_x)^{M-i-1}p_x\sum_{j=1}^{i}p_r^j(1-p_x)^j(1-p_r)^{i-j},$$

where \hat{p} is the probability of an idle time slot.

Proposition 5 introduces the bounds for transmission delay, thus for c_k , while considering slotted-ALOHA and CSMA/CA communication protocols. Recall that $c_k = \ell_{2,k} + \ell_{3,k}$, then by considering the slowest worker in local iteration, the iteration cost c_k is bounded by

$$\sum_{i=0}^{M-1} t_s p_{i,i+1} + \min_{j \in [M]} \left\{ \frac{|D_j| a_k^j}{\nu_k^j} \right\} \le c_k \le$$

$$|D| \max_{j \in [M]} \left\{ \frac{a_k^j}{\nu_k^j} \right\} + t_s \sum_{i=0}^{M-1} \left\{ p_{i,i+1} + \frac{p_{i,i}}{(1 - p_{i,i})^2} \right\}, \quad (18)$$

which helps us to design the communication-computation parameters for FedCau. Note that we consider a setup where the transmission starts simultaneously for all the workers. This is an important setup by which we have developed Algorithms 1-3 and the bounds on the iteration-cost c_k in Proposition 5 and inequalities (18). The assumption that all workers transmit at each iteration k is only for Algorithm 1. However, in the updated Algorithm 2, we can consider either partial or full worker participation, which allows us to skip the

slowest worker and not wait for it at each iteration k. Finally, in Algorithm 3, we have developed a general approach by which FedCau can be applied to any scenario, e.g., full or partial worker participation, non-convex loss functions f(w) or any G(K) with various local optimum points. Thus, the assumption that workers start transmissions to the master node simultaneously does not contradict the cost-efficiency of FedCau because we have considered various scenarios, like full or partial worker participation, in Algorithms 1-3.

Finally, in OFDMA, we consider uplink transmissions in a single-cell wireless system with $s=1,\ldots,S_c$ orthogonal subchannels [39]. Let h_l^s , p_l^s be the channel gain and the transmit power of link l on subchannel s by which worker j sends its local parameters to the master node. Therefore, the signal-to-noise ratio (SNR) for the uplink is defined $\mathrm{SNR}(p_l^s,h_l^s):=p_l^sh_l^s/\sigma_l^s$. The corresponding data rate (bps/Hz) is as $R_p(\mathrm{SNR})=\sum_{s=1}^{S_c}\log_2(1+\mathrm{SNR}(p_l^s,h_l^s))$. The master node randomly decides at each iteration k which worker should use which subchannel link, and the remaining workers will not participate in the parameter uploading.

V. NUMERICAL RESULTS

In this section, we illustrate our results from the previous sections. We numerically show the extensive impact of the iteration costs when running the FedAvg algorithm (3) training problem over a wireless network. We use a network with M workers and simulation to implement slotted-ALOHA, CSMA/CA (both with binary exponential backoff), and the OFDMA. In each of these networks, we apply our proposed Algorithms 1, 2, and 3. We train the FedCau by the wellknown MNIST dataset with non-iid distribution among workers and the CIFAR-10 dataset with both iid and non-iid cases. For the non-iid implementation, we first sort the dataset w.r.t. the label numbers of $y_i = i$, where $i \in \{0, 1, \dots, 9\}$, where i is the index of each data sample with size $|D_i|$. Moreover, in the MNIST dataset, the labels are the same as the digits, while in CIFAR-10, the labels demonstrate airplane, automobile, bird, cat, deer, dog, frog, horse, ship, and truck. Afterward, we assign an equal portion of data to each worker $i \in \{1, \dots, M\}$, starting from the beginning of the sorted dataset. According to the size of each dataset, CIFAR-10 with 50000 and MNIST with 60000 data samples, the data portion of every class in the datasets assigned to each worker is different. Finally, we apply our proposed FedCau on top of existing methods from the literature, such as top-q and LAQ.

A. Simulation Settings

First, we consider solving a convex regression problem over a wireless network using a real-world dataset. To this end, we extract a binary dataset from MNIST (hand-written digits) by keeping samples of digits 0 and 1 and then setting their labels to -1 and +1, respectively. We then randomly split the resulting dataset of 12600 samples among M workers, each having $\{(\boldsymbol{x}_{ij},y_{ij})\}$, where $\boldsymbol{x}_{ij} \in \mathbb{R}^{784}$ is a data sample i, and

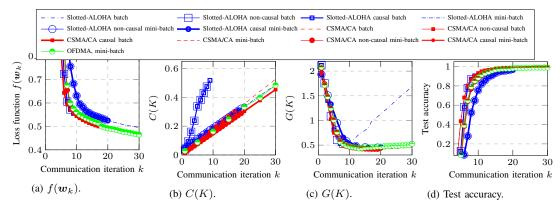


Fig. 1: Illustration of non-causal and FedCau batch update of Algorithm 1 and FedCau mini-batch update of Algorithm 2 with T=0.3s the presence of slotted ALOHA and CSMA/CA, and OFDMA for M=100, $p_x=1$, and $p_r=0.2$. a) Loss function $f(\boldsymbol{w}_k)$ b) Iteration-cost function C(K) c) Multi-objective cost function G(K), and d) Test accuracy.

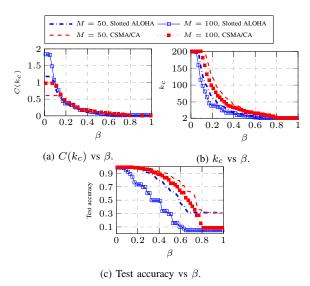


Fig. 2: Illustration of the effect of β on the performance of batch FedCau update of Algorithm 1, M=50,100 and CSMA/CA with $p_x=1$, $p_r=0.01$. a) The causal iteration-cost $C(k_c)$ decreases while β increases. b) The causal stopping iteration k_c is smaller for larger β . c) Test accuracy also decreases when β increases.

a vectorized image at node $j \in [M]$ with corresponding digit label $y_{ij} \in \{-1, +1\}$. We use the loss function [40]

$$f(\boldsymbol{w}) = \sum_{j=1}^{M} \rho_{j} \sum_{i=1}^{|D_{j}|} \frac{1}{|D_{j}|} \log \left(1 + e^{-\boldsymbol{w}^{T} \boldsymbol{x}_{ij} y_{ij}} \right), \quad (19)$$

where we consider that each worker $j \in [M]$ has $|D_j| = |D_i| = |D|/M, \forall i, j \in [M]$.

Second, we consider a non-convex image classification problem with the workers using convolutional neural networks (CNNs) with a cross-entropy loss function. The architecture of the CNN consists of a convolutional layer, Conv2D(32, (3, 3)), a MaxPooling2D layer with a pool size of (2, 2), a Flatten layer, two Dense (fully connected) layers with size 64 and 10, and a final layer that produces probability distributions over 10 classes of the CIFAR-10 dataset. Overall, the CNN has 462410 parameters.

We implement the network with M workers performing local updates of $\mathbf{w}_k^j, \forall j \in [M]$ and imposing computation

latency of $\ell_{2,k}$ to the system. We assume a synchronous network in which all workers start the local iteration of \boldsymbol{w}_{k}^{j} simultaneously right after receiving \boldsymbol{w}_{k-1} . Note that the latency counting of c_k at each iteration k starts from the beginning of the local iterations until the uplink process is complete. Regarding the computation latency, we consider $\nu_k \in [10^6, 3 \times 10^9]$ cycles/s, and $a_k = [10, 30]$ cycle/sample for $k = 1, \dots, M$. In slotted-ALOHA, we consider a capacity of one packet per slot and a slot duration of 1 ms. In CSMA/CA, we consider the packet length of 10 kb with a packet rate of 1 k packets per second, leading to a total rate of 1 Mbps. We set the duration of SIFS, DIFS, and each time slot to be 10 μs, 50 μs, and 10 μs respectively [41] and run the network for 1000 times. In the OFDMA setup, we consider the uplink in a single cell system with the coverage radius of $r_c = 1$ Km. There are L_p cellular links on S_c subchannels. We model the subchannel power gain $h_l^s = \zeta/r^3$, following the Rayleigh fading, where ζ has an exponential distribution with unitary mean. We consider the noise power in each subchannel as -170 dBm/Hz and the maximum transmit power of each link as 23 dBm. We assume that $S_c = 64$ subchannels, the total bandwidth of 10 MHz, and the subchannel bandwidth of 150 KHz. We define c_k as the latency caused by the slowest worker to send the local parameters to the master node.

B. Performance of FedCau Update from Algorithms 1, 2 and Non-causal Approach

Fig. 1 characterizes the non-causal and causal behaviors along with the performance of FedCau update of Algorithms 1 and 2 for slotted-ALOHA and CSMA/CA protocols. The general network setup has $M=100,\ p_x=1,\ p_r=0.2,$ and the mini-batch time budget of T=0.3s. We observe that while the behavior of $f(\boldsymbol{w}_k)$ is similar across the protocols in Fig. 1(a), the iteration-cost function C(K) of the batch update for slotted-ALOHA is much larger among all the setups in Fig. 1(b). This behavior affects the multi-objective function G(K) in Fig. 1(c) and causes an earlier stop. However, the test accuracy is not sacrificed, as shown in Fig. 1(d). From Fig. 1, we conclude that the batch update of Algorithm 1 satisfies the causal setting and preserves the test accuracy

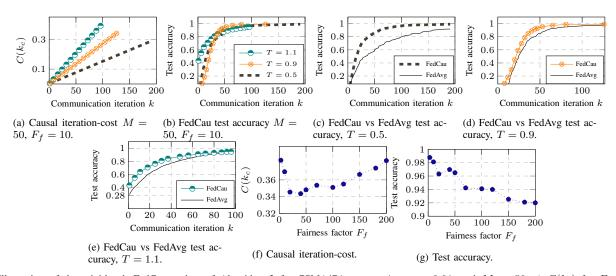


Fig. 3: Illustration of the mini-batch FedCau update of Algorithm 2 for CSMA/CA, $p_x=1$, $p_r=0.01$, and M=50. a) $C(k_c)$ for $F_f=10$, T=0.5,0.9,1.1s, b) Test accuracy for $F_f=10$, T=0.5,0.9,1.1s, c) Test accuracy for T=0.5s FedCau vs FedAvg, d) Test accuracy for T=0.9s FedCau vs FedAvg, e) Test accuracy for T=1.1s FedCau vs FedAvg, f) Iteration-cost function $C(k_c)$ for T=1.1s vs different fairness factor F_f , and g) Test accuracy for T=1.1s vs F_f .

while optimizing both the loss function $f(w_k)$ and the latency over the communication protocols.

Fig. 2 characterizes the effect of β on the performance of batch FedCau update of Algorithm 1 with M=50,100 and CSMA/CA protocol for parameter upload. Fig. 2(a) shows that $C(k_c)$ decreases while β takes the values between (0,1). This decreasing behavior is a valid result since the higher values of β increase the effect of the term C(K) in scalarized version (6). Since C(K) is an increasing function of K, the higher values of C(K) result in stopping at the smaller causal iterations, called k_c . Finally, Fig. 2(c) demonstrates the test accuracy we achieve while changing β . Since k_c decreases as β increases, the corresponding test accuracy decreases. Therefore, choosing $\beta \in [0.2, 0.5]$ gives us a lower causal iteration cost and sub-optimal test accuracy.

Fig. 3 represents the mini-batch FedCau update of Algorithm 2 and the FedAvg baseline for CSMA/CA with $p_x = 1$, $p_r = 0.01$ and M = 50. Figs. 3(a)-3(b) show the results for M = 50, with T = 0.5, 0.9, 1.1s. Fig. 3(a) highlights that with a smaller time budget, $C(k_c)$ decreases, while Fig. 3(b) shows the similarity in the test accuracy. Fig. 3(c)-3(e) compare the test accuracy of FedCau in Algorithm 2 with the FedAvg by assigning the time budget T = 0.5, 0.9, 1.1 respectively. For the time budget T = 0.5, 0.9, 1.1s, the test accuracy of FedAvg is lower than the results of mini-batch FedCau update of Algorithm 2 with a similar time budget T. These results highlight the role of F_f combined with T, where F_f ensures participation fairness, especially for the smaller T, such as T=0.5. Therefore, with the equal T, the FedCau in Algorithm 2 outperforms FedAvg in test accuracy and fairness in worker participation. Figs. 3(f)-3(g) reveal the behavior of the mini-batch FedCau causal latency and test accuracy for M = 50, and T = 1.1s w.r.t. F_f . Fig. 3(a) demonstrates that the causal latency increases for small and large fairness factors F_f . Meanwhile, Fig. 3(g) shows that the test accuracy decreases while F_f increases due to the lack of participation fairness. For smaller F_f , the participation fairness results in

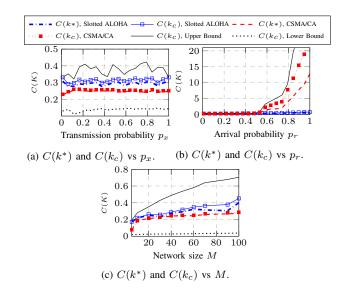


Fig. 4: Illustration of the batch FedCau update Algorithm 1: iteration-cost $C(k^*)$ and $C(k_c)$ and the bounds of Eq. (17) vs transmission probability p_x , arrival probability p_r , and network size M.

better test accuracy, while a higher causal latency arises from more frequent transmission of low-power workers.

C. Impact of Communication Parameters on FedCau Performance

Fig. 4 characterizes the iteration-cost function C(K) for the same setup as in Fig. 1. The iteration-cost function for slotted-ALOHA is larger than CSMA/CA, as we see in Figs. 4(a) and 4(c). On the other hand, the iteration-cost function for CSMA/CA increases exponentially when the probability p_r increases, as shown in Fig. 4(b). This result also holds for the bounds of the iteration cost in Eq. (17), as Fig. 4 shows. Furthermore, the results from Fig. 4(c) show that $C(k_c)$ increases on a slower rate than M increases, such that

$$\frac{C(k_{c_2}) - C(k_{c_1})}{M_2 - M_1} < 1, \quad M_2 > M_1, \tag{20}$$

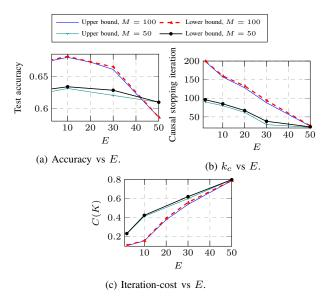


Fig. 5: Illustration of the effect of number of local iterations E on the performance of mini-batch FedCau update of Algorithm 3 for non-convex loss functions with CIFAR-10 iid dataset and CSMA/CA, $M=50,100,\,p_x=0.8,\,$ and $p_r=0.01.$

where M_2 and M_1 are number of workers, and $C(k_{c_2})$ and $C(k_{c_1})$ are the total communication-computation with the stopping causal iterations k_{c_2} and k_{c_1} , respectively. Thus, considering full worker participation as the worst case when investigating the scalability, we conclude that the total communication-computation cost of FedCau is scalable in M.

D. Performance of Non-convex FedCau from Algorithm 3

The experimental results presented in Fig. 5 investigate the impact of the number of local iterations (E) on the performance of mini-batch FedCau updates of Algorithm 3. The study focuses on the CIFAR-10 iid dataset and CNN architecture, employing CSMA/CA with different values of M = 50 and M = 100, along with $p_x = 0.8$ and $p_r = 0.01$. Fig. 5(a) reveals distinct behaviors in the causal test accuracy concerning E for M = 50 and M = 100. While the changes in test accuracy are less pronounced for M = 50, the corresponding values are lower than M=100. Fig. 5(b) showcases the causal stopping iterations (k_c^u and k_c^l), which decrease as E increases. Additionally, the tightness of the interval (k_c^u, k_c^l) established in Proposition 4 is validated, according to the variations in the non-convex sequences of $\tilde{F}(\boldsymbol{w}_k)$. Moreover, Fig. 5(c) shows the causal iteration-cost C(K) as a function of E, which increases as E increases. This observation highlights the significant impact of computation latency on the performance of the FedCau. Based on the findings in Fig. 5, selecting E=10 as the optimal number of local iterations is recommended, which provides the best accuracy with a lower causal iteration cost compared to E > 10. These results offer valuable insights into selecting E and understanding the trade-off between E, test accuracy, iteration cost, and causal stopping iterations.

Fig. 6 compares the performance of mini-batch FedCau update of Algorithm 3 in iid and non-iid data distribution

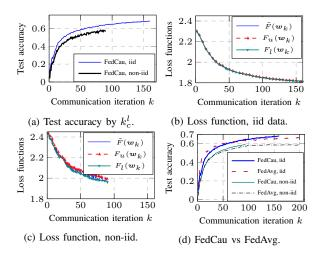


Fig. 6: Performance comparison of CIFAR-10 iid and non-iid data in minibatch FedCau of Algorithm 3 for non-convex loss functions with CSMA/CA, $M=100, E=10, K^{\max}=200, p_x=0.8$, and $p_r=0.01$. a) Test accuracy of CIFAR-10 iid and non-iid dataset obtained by the lower bound causal stopping iteration k_c^l . b) Loss function $\tilde{F}(\boldsymbol{w}_k)$ with its upper bound $F_u(\boldsymbol{w}_k)$ and lower bound $F_l(\boldsymbol{w}_k)$ for iid data, and c) non-iid data. d) Comparison between FedCau and FedAvg.

of CIFAR-10, for non-convex loss functions with CSMA/CA, $M = 100, E = 10, p_x = 0.8, \text{ and } p_r = 0.01. \text{ Fig. 6(a)}$ compares the test accuracy of training the mini-batch FedCau update of Algorithm 3 by iid and non-iid data obtained by k_c^l , the highest test accuracy achieved by Algorithm 3 for any non-convex loss function. We observe that for the iid case, with $k_c^l = 160$, the test accuracy is higher than the case for non-iid with $k_c^l = 93$. Figs. 6(b) and 6(c) show the loss functions $\tilde{F}(w_k)$ and the corresponding upper and lower bounds $F_u(\boldsymbol{w}_k)$ and $F_l(\boldsymbol{w}_k)$. The comparison between Fig. 6(b) and Fig. 6(c) reveals that the iid case results in a lower value of loss function and a higher test accuracy, as shown in Fig. 6(a). Moreover, the difference between the upper bound and the lower bound functions $F_u(\boldsymbol{w}_k)$ and $F_l(\boldsymbol{w}_k)$ are small in Figs. 6(b) and 6(c), which shows the high tightness of the bounds. Fig. 6(d) compares the test accuracy of FedCau and FedAvg with stopping iterations k_c^l and $K^{\rm max}=200$ after 100 realizations to have smoother curves. Notably, FedAvg with $K^{\text{max}} = 200$ increases the total iteration cost by 55% (non-iid) and 20% (iid), but the test accuracy improvement over FedCau is only 2.2% (non-iid) and 0.65% (iid). We observe that non-iid FedCau terminates at iteration $k_c^l = 93$ while the FedAvg test accuracy curve becomes flat at iteration k = 101. Moreover, the test accuracy of non-iid FedCau with $k_c^l = 93$ is 1.2% higher than noniid FedAvg at iteration k = 101. The communication costs of the local parameters for every extra iteration are high; thus, stopping the training at a proper iteration saves a huge amount of communication resources (14.7Mbits per iteration per worker). As a result, FedCau, with the knowledge of when to terminate the training, i.e., $k_c^l = 93$, is significantly superior to FedAvg in terms of saving communication-computation resources and achieving higher test accuracy.

TABLE I: Comparison between FedCau and FedAvg with and without LAQ and Top- $q,\ M=50,$ and $K^{\max}=200.$

Method	Stop it-	Total	Test accu-
	eration	cost (Mbits)	racy (%)
FedCau LAQ, $b = 2$	57	4.56	94.2
FedCau LAQ, $b = 10$	43	16.92	87.8
FedCau Top- q , $q = 0.1$	49	6.19	92.4
FedCau Top- q , $q = 0.6$	43	32.4	80.9
FedAvg, \overrightarrow{LAQ} , $\overrightarrow{b} = 2$	55	4.4	91.13
FedAvg, LAQ, $b = 2$	60	4.8	94.46
FedAvg	55	68.992	94.08
FedAvg	56	70.24	95.9
FedCau	56	70.24	96.4
FedAvg	57	71.5	96.54
FedAvg	60	75.264	96.782
FedAvg	200	250.88	99.02

E. Performance of FedCau Update from Algorithm 1 on Top of LAQ and Top-q

We choose LAQ because it achieves the same linear convergence as the gradient descent while effecting major savings in the communication resources [8]. Among all the compression methods, we choose top-q sparsification because it suffers the least from non-i.i.d. data, and the training converges. Moreover, applying top-q for the logistic regression classifier trained on MNIST, the convergence does not slow down [7]. Despite the previous numerical results, which characterize the overall latency as the iteration-cost $c_k, k \geq 1$, here we consider the number of bits per each communication iteration as $c_k, k \geq 1$. In LAQ, b shows the element-wise number of bits for the local parameters, and we train the FedAvg algorithm over the MNIST dataset. Moreover, in the top-q method, we change the percentage of the dimension of each local parameter as $0 < q \le 1$, but considering that each element contains 32 bits. TABLE I compares FedAvg and FedCau with and without considering the communication-efficient methods LAQ and Top-q. In Table I, FedCau LAQ with b=2 achieves 94.2% test accuracy, using the least number of bits (total cost of 4.56Mbits).

To explore the trade-off between communication cost and test accuracy in the FedAvg baseline, we examine three stopping iterations, namely 55, 56, 57, and 60, which are close to the FedCau stopping iteration of $k_c = 56$. We set these FedAvg stopping iterations because we have obtained k_c in FedCau. We choose the stopping iterations close to k_c for FedAvg for fair comparison and to show the superiority of FedCau in test accuracy and overall communication cost. We highlight that these stopping iterations for FedAvg cannot be set beforehand in practice. When terminating FedAvg at iteration 55, the achieved accuracy is 2.32% lower than Fed-Cau, while offering a 1.82% reduction in communication cost. Similarly, FedAvg, with a stopping iteration of 57, requires a 1.82% increase in communication cost to achieve a marginal improvement of 0.14% in test accuracy compared to FedCau. Furthermore, considering FedAvg at stopping iteration 60, FedCau significantly saves 7.2% in the total cost with only a minor reduction of 0.382% in test accuracy compared to FedAvg. These findings highlight the effectiveness of FedCau in selecting the appropriate stopping iteration, ensuring that terminating the training before k_c proves inefficient in terms of test accuracy while continuing after k_c becomes costly with minimal improvements in accuracy. Moreover, the results for FedAvg with stopping iteration of 56, the same as FedCau, show that FedCau with causal termination k_c outperforms FedAvg in test accuracy. Furthermore, we compare FedCau LAQ b=2 and $k_c=57$ with FedAvg LAQ b=2 and stop iterations of 55 and 60. The test accuracy results indicate that FedCau LAQ with b=2 outperforms FedAvg by increasing the test accuracy by 3.07% at the cost of 3.6% higher iteration cost. Thus, FedCau achieves the optimal causal stopping iteration in the context of LAQ with b = 2, considering the tradeoff between test accuracy and iteration cost. Furthermore, comparing FedCau with FedAvg at a stopping iteration of 60, FedAvg achieves a test accuracy of 94.46% with an iteration cost of 4.8 Mbits. Compared to FedCau at $k_c = 57$, FedAvg incurs a 5.27% increase in iteration cost while gaining only a marginal 0.26% improvement in test accuracy. This comparison highlights that beyond k_c , the increase in iteration cost becomes significantly higher compared to the increase in test accuracy.

We conclude that FedCau obtains the optimal stopping iteration regarding the iteration cost and the achievable test accuracy, even when applying it on top of existing communication-efficient methods, such as LAQ and top-q.

VI. CONCLUSION

In this paper, we proposed a framework to design cost-aware FL over networks. We characterized the communication-computation cost of running iterations of generic FL algorithms over a shared wireless channel regulated by slotted-ALOHA, CSMA/CA, and OFDMA protocols. We posed the communication-computation latency as the iteration-cost function of FL. We optimized the iteration-termination criteria to minimize the trade-off between FL's achievable objective value and the overall training cost. To this end, we proposed a causal setting, FedCau, utilized in two convex scenarios for batch and mini-batch updates, and for non-convex scenarios as well.

The numerical results showed that in the same background traffic, time budget, and network situation, CSMA/CA has less communication-computation cost than slotted-ALOHA. We also showed that the mini-batch FedCau update could perform more cost-efficiently than the batch update by choosing the proper time budgets. Moreover, the numerical results of the non-convex scenario provided a sub-optimal interval of the causal optimal solution close to the optimal interval, which provides many opportunities for non-convex FL problems. In the end, we applied the FedCau method on top of the existing methods like top-q sparsification and LAQ with characterizing the iteration cost as the number of communication bits. We concluded that FedCau, with or without LAQ and top-q, obtains the causal termination iteration and, compared to FedAvg, achieves a significantly better trade-off between test accuracy and the total iteration cost of training.

Our future work will extend the FedCau update of nonconvex scenarios and design communication protocols for cost-efficient FL considering power allocation.

APPENDIX A

A. Proof of Lemma 3

The proof is directly obtained from the definitions of $F_u(\boldsymbol{w}_k)$, $F_l(\boldsymbol{w}_k)$, δ_k^u and δ_k^l in Algorithm 3. Recall that $F_u(\boldsymbol{w}_k) = \tilde{F}(\boldsymbol{w}_k)$ (see line 24, 27, 30, 44) or $F_u(\boldsymbol{w}_k) = F_u(\boldsymbol{w}_{k-1}) + \delta_k^l$ (see line 40) and the same arguments considering are valid for $F_l(\boldsymbol{w}_k) = \tilde{F}(\boldsymbol{w}_k)$ or $F_l(\boldsymbol{w}_k) = F_l(\boldsymbol{w}_{k-1}) + \delta_k^u$ (see lines 24, 33, 37, 46). Thus, by assuming a finite sequence of $|\tilde{F}(\boldsymbol{w}_k)|, k = 1, \dots, K$, the inequality $|F_u(\boldsymbol{w}_k) - F_l(\boldsymbol{w}_k)| \leq \tilde{F}_{\max} - \tilde{F}_{\min}$ is the tightness between the upper bound $F_l(\boldsymbol{w}_k)$ and the lower bound $F_l(\boldsymbol{w}_k)$.

B. Proof of Proposition 4

The stopping iteration k_c given by Algorithm 3 is in the form of an interval of $k_c \in [k_c^u, k_c^l]$. This interval's tightness depends on different scenarios, as we explain in the following. Assuming that Algorithm 3 has obtained k_c^u , after which we face several situations for updating $F_l(\boldsymbol{w}_k)$ according to the behavior of $\tilde{F}(\boldsymbol{w}_k)$ for $k \geq k_c^u + 1$. There are three different scenarios, which are explained in the following:

• $\tilde{F}(\boldsymbol{w}_k) < \tilde{F}(\boldsymbol{w}_{k-1})$ and $\tilde{F}(\boldsymbol{w}_k) > F_l(\boldsymbol{w}_{k-1})$: According to Algorithm 3 (see lines 44-47), for $k = k_c^u + 1$, we have $F_u(\boldsymbol{w}_k) = \tilde{F}(\boldsymbol{w}_k)$ and $F_l(\boldsymbol{w}_k) = F_l(\boldsymbol{w}_{k-1}) + \delta_k^u$ where $\delta_k^u = F_u(\boldsymbol{w}_k) - F_u(\boldsymbol{w}_{k-1}) = \tilde{F}(\boldsymbol{w}_k) - F_u(\boldsymbol{w}_{k-1})$. Moreover, since $k \geq k_c^u + 1$, the inequality of $G_u(k) > G_u(k)$ gives us

$$G_{u}(k) - G_{u}(k_{c}^{u}) = (\beta C(k) + (1 - \beta)F_{u}(\mathbf{w}_{k}))$$
 (21)

$$- (\beta C(k - 1) + (1 - \beta)F_{u}(\mathbf{w}_{k-1})) = \beta c_{k}$$

$$- (1 - \beta)(F_{u}(\mathbf{w}_{k-1}) - F_{u}(\mathbf{w}_{k})) > 0.$$

Then, we compute $G_l(k)$ as in Eq (10b):

$$G_{l}(k) = \beta C(k) + (1 - \beta)F_{l}(\boldsymbol{w}_{k})$$

$$= \beta C(k - 1) + \beta c_{k} + (1 - \beta)(F_{l}(\boldsymbol{w}_{k-1}) + \delta_{k}^{u})$$

$$= \beta c_{k} + \beta C(k - 1) +$$

$$(1 - \beta)\left(F_{l}(\boldsymbol{w}_{k-1}) - F_{u}(\boldsymbol{w}_{k-1}) + \tilde{F}(\boldsymbol{w}_{k})\right)$$

$$= \beta c_{k} + G_{l}(k - 1) -$$

$$(1 - \beta)\left(F_{u}(\boldsymbol{w}_{k-1}) - \tilde{F}(\boldsymbol{w}_{k})\right) \stackrel{(21)}{>} G_{l}(k - 1).$$

Therefore, $k_c^l = k_c^u + 1$.

• $\tilde{F}(\boldsymbol{w}_k) < \tilde{F}(\boldsymbol{w}_{k-1})$ and $\tilde{F}(\boldsymbol{w}_k) < F_l(\boldsymbol{w}_{k_{\max}})$: According to Algorithm 3 (see lines 36-44), for $k = k_c^u + 1$, we have $F_l(\boldsymbol{w}_k) = \tilde{F}(\boldsymbol{w}_k)$, and $F_u(\boldsymbol{w}_k) = F_u(\boldsymbol{w}_{k-1}) + \delta_k^l$, where $\delta_k^l = F_l(\boldsymbol{w}_k) - F_l(\boldsymbol{w}_{k-1}) = \tilde{F}(\boldsymbol{w}_k) - F_l(\boldsymbol{w}_{k-1})$. Thus, we calculate $G_l(k)$ as

$$G_{l}(k) = \beta C(k) + (1 - \beta)F_{l}(\mathbf{w}_{k})$$

$$= \beta C(k - 1) + \beta c_{k} + (1 - \beta)\tilde{F}(\mathbf{w}_{k})$$

$$= \beta C(k - 1) + \beta c_{k} +$$

$$(1 - \beta)(F_{u}(\mathbf{w}_{k}) + F_{l}(\mathbf{w}_{k-1}) - F_{u}(\mathbf{w}_{k-1}))$$

$$= (1 - \beta)(-F_{u}(\mathbf{w}_{k-1}) + F_{u}(\mathbf{w}_{k})) +$$

$$G_{l}(k - 1) + \beta c_{k} \stackrel{(21)}{>} G_{l}(k - 1),$$

$$(23)$$

which results in $k_c^l = k_c^u + 1$.

• $\tilde{F}(\boldsymbol{w}_k) > F_u(\boldsymbol{w}_{k-1})$ (see lines 28-34 in Algorithm 3): In this case, the update of $F_u(\boldsymbol{w}_k)$ and $F_l(\boldsymbol{w}_k)$ are according to the linear update we proposed in Section III-D in the revised manuscript. Thus, the update of δ_k^u is as

$$\delta_k^u = \frac{\tilde{F}(w_k) - F_u(w_{k_{\max}^u})}{k - k_{\max}^u}, \quad k \ge k_c^u + 1,$$
 (24)

and $F_l(\boldsymbol{w}_k) = F_l(\boldsymbol{w}_{k-1}) + \delta_k^u$, and $F_u(\boldsymbol{w}_k) = \tilde{F}(\boldsymbol{w}_k)$. Next, we calculate $G_l(k)$ as

$$G_{l}(k) = \beta C(k) + (1 - \beta)F_{l}(\boldsymbol{w}_{k})$$

$$= \beta C(k - 1) + \beta c_{k} + (1 - \beta)(F_{l}(\boldsymbol{w}_{k-1}) + \delta_{k}^{u})$$

$$= G_{l}(k - 1) + \beta c_{k} + (1 - \beta)\delta_{k}^{u},$$
(25)

where $G_l(k) - G_l(k-1) = \beta c_k + (1-\beta)\delta_k^u$. Thus, k_c^l is obtained when $\beta c_k > -(1-\beta)\delta_k^u$,

$$-\delta_k^u = \frac{F_u(\boldsymbol{w}_{k_{\max}^u}) - \tilde{F}(\boldsymbol{w}_k)}{k - k_{\max}^u} < \frac{\beta}{1 - \beta} c_k, \quad k \ge k_c^u + 1,$$
(26)

where k_c^l is

$$k_c^l = k_{\text{max}}^u + \left[(1 - \beta) \frac{F_u(\boldsymbol{w}_{k_{\text{max}}^u}) - \tilde{F}(\boldsymbol{w}_k)}{\beta c_k} \right] + 1.$$
 (27)

Therefore, according to the mentioned scenarios, we obtain

$$k_c^l = 1 + \tag{28}$$

$$\max \left\{ k_c^u, k_{\text{max}}^u + \left[\frac{(1-\beta)}{\beta c_{k_d}} \left\{ F_u(\boldsymbol{w}_{k_{\text{max}}^u}) - \tilde{F}(\boldsymbol{w}_{k_d}) \right\} \right] \right\},$$

where, for $k \in [k_c^u + 1, K^{\text{max}}],$

 $k_d := \text{the first value of } k \mid \tilde{F}(\boldsymbol{w}_k) > F_u(\boldsymbol{w}_{k-1}).$ (29)

REFERENCES

- M. Jordan et al., "Machine learning: Trends, perspectives, and prospects," Science, vol. 349, no. 6245, pp. 255–260, 2015.
- [2] O. Simeone, "A very brief introduction to machine learning with applications to communication systems," *IEEE Transactions on Cognitive Communications and Networking*, vol. 4, no. 4, pp. 648–664, 2018.
- [3] J. Park et al., "Wireless network intelligence at the edge," Proc. IEEE, vol. 107, no. 11, pp. 2204–2239, 2019.
- [4] P. Kairouz et al., "Advances and open problems in Federated Learning," Foundations and Trends® in Machine Learning, vol. 14, no. 1–2, pp. 1–210, 2021.
- [5] J. Konečný et al., "Federated Learning: Strategies for improving communication efficiency," arXiv preprint arXiv:1610.05492, 2016.
- [6] N. C. Thompson et al., "Deep Learning's diminishing returns: The cost of improvement is becoming unsustainable," *IEEE Spectrum*, vol. 58, no. 10, pp. 50–55, 2021.
- [7] F. Sattler et al., "Robust and communication-efficient Federated Learning from non-i.i.d. data," *IEEE Transactions on Neural Networks and Learning Systems*, vol. 31, no. 9, pp. 3400–3413, 2020.
- [8] J. Sun et al., "Lazily Aggregated Quantized Gradient (LAQ) innovation for communication-efficient federated learning," *IEEE Transactions on Pattern Analysis and Machine Intelligence*, vol. 44, no. 4, pp. 2031–2044, 2022.
- [9] S. Caldas et al., "Expanding the reach of Federated Learning by reducing client resource requirements," arXiv preprint arXiv:1812.07210, 2018.
- [10] Q. Fan et al., "Application aware workload allocation for edge computing-based IoT," *IEEE Internet of Things Journal*, vol. 5, no. 3, pp. 2146–2153, 2018.
- [11] Z. Yang, M. Chen et al., "Energy efficient federated learning over wireless communication networks," *IEEE Transactions on Wireless Communications*, pp. 1–1, 2020.

- [12] S. Stich et al., "Sparsified SGD with memory," in Advances in Neural Information Processing Systems, 2018, pp. 4447–4458.
- [13] S. Di et al., "Efficient lossy compression for scientific data based on pointwise relative error bound," *IEEE Transactions on Parallel and Distributed Systems*, vol. 30, no. 2, pp. 331–345, 2018.
- [14] K. Yuan et al., "Communication-efficient decentralized event monitoring in wireless sensor networks," *IEEE Transactions on Parallel and Distributed Systems*, vol. 26, no. 8, pp. 2198–2207, 2014.
- [15] J. o. Wangni, "Gradient sparsification for communication-efficient distributed optimization," in *Advances in Neural Information Processing* Systems, 2018, pp. 1299–1309.
- [16] T. Chen et al., "LAG: Lazily aggregated gradient for communicationefficient distributed learning," in Advances in Neural Information Processing Systems, 2018, pp. 5050–5060.
- [17] J. Sun et al., "Communication-efficient distributed learning via lazily aggregated quantized gradients," in Advances in Neural Information Processing Systems, 2019, pp. 3370–3380.
- [18] K. Hsieh et al., "GAIA: Geo-distributed machine learning approaching {LAN} speeds," in 14th {USENIX} Symposium on Networked Systems Design and Implementation ({NSDI} 17), 2017, pp. 629–647.
- [19] H. Yu et al., "Parallel restarted SGD for non-convex optimization with faster convergence and less communication," arXiv preprint arXiv:1807.06629, 2018.
- [20] S. Luo et al., "HFEL: Joint edge association and resource allocation for cost-efficient Hierarchical Federated Edge Learning," *IEEE Transactions* on Wireless Communications, vol. 19, no. 10, pp. 6535–6548, 2020.
- [21] A. Defazio et al., "SAGA: A fast incremental gradient method with support for non-strongly convex composite objectives," in Advances in Neural Information Processing Systems, vol. 27. Curran Associates, Inc., 2014.
- [22] M. Chen et al., "A joint learning and communications framework for Federated Learning over wireless networks," *IEEE Transactions on Wireless Communications*, vol. 20, no. 1, pp. 269–283, 2021.
- [23] A. Mahmoudi et al., "Cost-efficient distributed optimization in machine learning over wireless networks," in *IEEE International Conference on Communications (ICC)*, 2020.
- [24] —, "Machine learning over networks: Co-design of distributed optimization and communications," in *IEEE International Workshop on* Signal Processing Advances in Wireless Communications (SPAWC), 2020.
- [25] S. Boyd et al., Convex Optimization. USA: Cambridge University Press, 2004.
- [26] E. Ziouva and T. Antonakopoulos, "CSMA/CA performance under high traffic conditions: Throughput and delay analysis," *Computer communi*cations, vol. 25, no. 3, pp. 313–321, 2002.
- [27] D. Bankov et al., "OFDMA uplink scheduling in IEEE 802.11ax networks," in 2018 IEEE International Conference on Communications (ICC), 2018, pp. 1–6.
- [28] X. Li et al., "On the convergence of FedAvg on non-iid data," arXiv preprint arXiv:1907.02189, 2019.
- [29] I. Griva et al., Linear and Nonlinear Optimization (2. ed.). SIAM, 2008.
- [30] D. Bertsekas et al., Parallel and distributed computation: numerical methods. Prentice hall Englewood Cliffs, NJ, 1989, vol. 23.
- [31] A. Balatsoukas-Stimming et al., "Deep unfolding for communications systems: A survey and some new directions," in 2019 IEEE International Workshop on Signal Processing Systems (SIPS). IEEE, 2019, pp. 266– 271.
- [32] H.-G. Weigand, "A discrete approach to the concept of derivative," ZDM, vol. 46, no. 4, pp. 603–619, 2014.
- [33] A. Mahmoudi et al., "FedCau: A proactive stop policy for communication and computation efficient Federated Learning," arXiv preprint arXiv:2204.07773, 2022.
- [34] D. Bertsekas *et al.*, *Data networks, second edition*. Prentice-Hall International New Jersey, 2004, vol. 2.
- [35] Y. Yang and T. Yum, "Delay distributions of slotted ALOHA and CSMA," *IEEE Transactions on Communications*, vol. 51, no. 11, pp. 1846–1857, Nov. 2003.
- [36] F. S. Samani et al., "Efficient learning on high-dimensional operational data," in 15th IEEE International Conference on Network and Service Management (CNSM), 2019.
- [37] V. D. Nguyen et al., "Efficient federated learning algorithm for resource allocation in wireless IoT networks," *IEEE Internet of Things Journal*, 2020.
- [38] E. Casini et al., "Contention resolution diversity slotted ALOHA (CRDSA): An enhanced random access scheme for satellite access

- packet networks," *IEEE Transactions on Wireless Communications*, vol. 6, no. 4, pp. 1408–1419, 2007.
- [39] Hoang et al., "Joint prioritized scheduling and resource allocation for OFDMA-based wireless networks," *IEEE Transactions on Wireless Communications*, vol. 17, no. 1, pp. 310–323, 2018.
- [40] K. Koh *et al.*, "An interior-point method for large-scale ℓ₁-regularized logistic regression," *Journal of Machine Learning Research*, vol. 8, no. Jul, pp. 1519–1555, 2007.
- [41] "IEEE Standard for Information technology—Telecommunications- Part 11: Wireless LAN Medium Access Control (MAC) and Physical Layer (PHY) Specifications," *IEEE Std* 802.11-2016, pp. 1–3534, 2016.