# Single-grasp Deformable Object Discrimination: the Effect of Gripper Morphology, Sensing Modalities, and Action Parameters

Michal Pliska<sup>1</sup>, Shubhan Patni<sup>1</sup>, Michal Mares<sup>1</sup>, Pavel Stoudek<sup>1</sup>, Zdenek Straka<sup>1</sup>, Karla Stepanova<sup>2</sup>, and Matej Hoffmann<sup>1</sup>

Abstract—In haptic object discrimination, the effect of gripper embodiment, action parameters, and sensory channels has not been systematically studied. We used two anthropomorphic hands and two 2-finger grippers to grasp two sets of deformable objects. On the object classification task, we found: (i) among classifiers, SVM on sensory features and LSTM on raw time series performed best across all grippers; (ii) faster compression speeds degraded performance; (iii) generalization to different grasping configurations was limited; transfer to different compression speeds worked well for the Barrett Hand only. Visualization of the feature spaces using PCA showed that the gripper morphology and the action parameters were the main source of variance, rendering generalization across embodiment or grasp configurations very hard. On the highly challenging dataset consisting of polyurethane foams alone, only the Barrett Hand achieved excellent performance. Tactile sensors can thus provide a key advantage even if recognition is based on stiffness rather than shape. The dataset with 24000 measurements is publicly available.

# I. INTRODUCTION

Although visual object recognition has seen tremendous progress in the last years, not all object properties can be perceived using distal sensing. In particular, physical object properties like stiffness, roughness, or mass are better acquired through manipulation. Object recognition from haptic exploration can be also more robust as it is insensitive to lighting conditions and object attributes that may be irrelevant for a task and may pose a challenge for visual perception (e.g., transparent objects [1]). Deformable objects constitute an important case in which haptic recognition can be particularly effective.

Sanchez et al. [2] provide a survey of robotic manipulation and sensing of deformable objects. Objects are considered deformable if they have (1) no compression strength (ropes and clothes) or (2) have a large strain<sup>1</sup> or present a large displacement. Additionally, classification to 4 types based on geometry is presented. In this work, we leave objects of Type I-III (linear, planar, cloth-like) aside and focus on Type IV:

<sup>1</sup> Department of Cybernetics, Faculty of Electrical Engineering, Czech Technical University in Prague; matej.hoffmann@fel.cvut.cz .

<sup>2</sup>Czech Institute of Informatics, Robotics, and Cybernetics, Czech Technical University in Prague; karla.stepanova@cvut.cz .

This work was co-funded by the European Union under the project Robotics and advanced industrial production (reg. no. CZ.02.01.01/00/22\_008/0004590). K.S. was additionally supported by the Czech Science Foundation (project no. GA21-31000S).

<sup>1</sup>Young's modulus of elasticity smaller than around 10 MPa.

triparametric objects—solid objects such as sponges or plush toys, which are also the least researched object type [2].

Unlike works that employ robot hands with tactile arrays and complex haptic exploratory procedures (e.g., [3], [4]), we focus on single-grasp recognition [5] that should immediately classify the object—e.g., fruit based on its ripeness or plastic/paper/metal on a single-stream recycling line [6], [7]. Such tasks are currently extremely labor intensive due to the need for manual object sorting. However, for example, plastic, paper, and metal differ significantly in their material properties and can be sorted through manipulation [6].

Object recognition based on simulations of the interactions with deformable objects (see [8] for a review) has enormous computational costs that prevents online recognition. The alternative are data-driven methods that directly process the time series generated by the interaction with the object. In this case, detailed characteristics of the sensory streams become critical. This involves not only their number and type (force, touch, encoders/position sensors) but also the way they are generated—the gripper morphology and the parameters of the grasping action profoundly shape what is perceived (see *morphology facilitating perception* in [9] for a theoretical account and [10] for applying this idea to terrain recognition by a running robot). In this paper, we study these effects on various setups and show that they are stronger than the choice of features or classifiers.

Contribution. First, we employed 4 different robot hands/grippers to grasp two sets of deformable objects. Our dataset comprising over 24000 measurements across different grippers, objects, and action parameters is made publicly available [11]. Second, depending on the gripper type, we analyze the effect of grasp parameters-grasping configuration and compression speed-and the generalization of the trained classifiers to different action parameters. Third, we study the effect of individual sensory channels by performing object classification with a subset of the sensory channels. Fourth, we provide baseline discrimination performance using 4 different classifiers (feature-based k-NN and SVM; feature-less k-NN and LSTM) and demonstrate that most of the observations regarding the effect of gripper morphology, action parameters, and sensory channels generalize across the input type and classifier. Fifth, we performed an unsupervised analysis of the feature space (PCA) to assess the relative effects of the parameters under investigation (gripper, action parameters, and object).

# II. RELATED WORK

Here we review the current works focused on recognition of deformable objects. We also review which sensory channels, features, classifiers, and exploratory actions were used in these works to classify objects based on deformation cues.

# A. Stiffness-based object recognition

Surveys of haptic or tactile robot perception are provided by [12], [13]. The object's *hardness* might be probed by tapping on the object, while the *object stiffness* or *material elasticity* by pressing it against a surface or squeezing it between the gripper jaws. If multiple modalities can be perceived such as when using the BioTac sensors (normal and shear force, vibrations, and temperature) [4], [14], [3] or the skin modules (normal force, proximity sensor, acceleration, and temperature) [15], it becomes possible to discriminate objects based on a combination of these properties.

The focus of this work is not tactile object recognition as an endeavor exploiting several submodalities of touch (normal and tangential force, vibration, temperature) and involving exploration of the object's surface. Instead, we focus on compressing the object between the fingers of a parallel jaw gripper or a robot hand and using only the mechanical response from squeezing the object—the stress/strain curve for discrimination. Only one of the devices we used, the Barrett Hand, was equipped with tactile sensors, making it possible to assess their specific contribution.

Stress-strain models were used to gain information about deformable materials without explicitly extracting stiffness/elasticity values in [16]. Yao et al. [17] used the compression action to create three-dimensional stiffness maps of household objects. Chin et al. [6] acquired data during squeezing of the object with a custom-made soft two-finger gripper with pressure and strain sensors. An underactuated compliant two-finger gripper with 8 tactile sensors on every finger was used in [18], [5]. More standard parallel jaw grippers with tactile sensors were used in [7], [19], [20].

Multi-finger hands allow for more sophisticated manipulation. Delgado et al. [21] used the Shadow hand to grasp deformable objects and computed the deformability ratio to infer the maximum force allowed to be exerted on the object. Abderrahmane et al. [22] developed a zero-shot learning algorithm that was capable of recognizing unknown objects as well.

#### B. Sensory channels, features, classifiers, actions

**Sensory channels.** Devices used for haptic object recognition can be split to those that are capable of multimodal sensing (e.g., [4], [14], [3], [15]), tactile arrays which are composed of several sensors perceiving normal force/pressure [23], [24], [7], [18], [19], [5], and perceiving the force-displacement (stress-strain) relationship only through the gripper (typically from the motor effort). Tactile sensing from fingertips may be combined with motor positions and currents [25]. For parallel jaw grippers, tactile arrays or pressure sensors may be put on gripper jaws [19], [7], [20]. In this work, we compare

three devices with only two sensory channels (position and effort) with the Barrett hand which is heavily sensorized (3 modalities, 107 channels).

**Sensory features.** Typically, compressing an object gives rise to a time series with a minimum of two channels: a position channel (like distance between gripper jaws) and force channel (resistance perceived by the gripper or pressure sensed by tactile sensors). Other channels might include joint angles or readings from tactile/pressure sensors.

The most common approach in the literature has been to compute features from these time series. There are two distinct events: (i) the moment of contact with the object and (ii) the final position when compression is stopped. In [18], [5], these events were explicitly exploited, using sensor readings only at these instances. Others used features calculated over the whole time series. The features may be physically motivated like the change in force/pressure over the compression [3] or max, force, contact area, and contact motion in [23], or more generic (mean, variance, maximum, minimum, range features in [7]). For multimodal data like from the BioTac sensors, more complex feature sets can be constructed [4], [14]. Tatiya et al. [26], [27] converted visual and tactile feedback data from different robots into higher dimensional, shared latent spaces that allowed the transfer of object knowledge across robotic setups. Dimensionality reduction techniques like Principal Component Analysis (PCA) can be applied on top of the features [23] or on raw time series data [14]. In this work, we use a set of general features, similar to [10], as well as raw time series from individual channels on the input.

**Classifiers.** The most popular classifiers to classify objects based on deformation cues were Support Vector Machines (SVM) [7], [14], [28], [18], [20], *k*-nearest neighbor (*k*-NN) [23], [24], [20], random forests [14], [18], naïve Bayes [14], [20], Hidden Markov Models [24], feed-forward neural networks like Multi-Layer Perceptron [25], [20], and recurrent neural networks—Jordan type [29] or, more recently, LSTMs [30], [24], [25]. Recurrent neural networks can be fed directly with time series data, as used in [29]. Here we compare performance of *k*-NN over raw data and features, SVM over features, and LSTM over raw data.

**Exploratory actions.** Leaving sequences of exploratory actions aside (see [31] for recent work comparing such sequences with a single grasp), the action parameters of a single compression action—its speed and maximum force—are rarely studied. Often, open loop control with a given velocity is applied until a stopping condition (e.g. force threshold or steady state position). The maximum force threshold should be set correctly in order to induce sufficient compression while at the same time not damaging the object (compressing beyond the elastic limit) [20]. Some works take the opposite approach maintaining a constant force and measuring deformation [3]. Different compression velocities were tested in [20]. In this work, we study the effects of different compression speeds and finger configurations for multi-finger hands and parallel jaw grippers.

# A. Objects set

We considered two sets of deformable objects. The *ordinary objects set* consisted of 9 mostly cuboid objects with a different size and degree of deformability (Sec. III-A1). The *polyurethane foams set* consisted of 20 polyurethane foam blocks of similar size, along with reference values for elasticity and density provided by the manufacturer (Sec. III-A2). The deformation can be regarded as elastic—objects returning to their undeformed shapes once the external force is removed.

1) Ordinary objects set: This set of 9 deformable objects is visualized in Fig. 1a, approximately spread out by the stiffness/elasticity of the objects and the width of the side of the object along which it is pressed by the gripper. The *yellowcube* is composed of the same material as the *yellowsponge*—it has been cut out from another exemplar of the same sponge, aiming at the dimension of the *kinovacube*. The same is true for *bluedie* and *bluecube*. Conversely, *whitedie*, *kinovacube*, *yellowcube* and *bluecube* have roughly same dimensions but different material composition and hence stiffness. The dataset has been deliberately designed in this way, in order to test which of the object properties are key for model-free haptic object recognition.

2) Polyurethane foams set: We used 20 polyurethane foams (Fig. 1b), samples provided by a manufacturer of mattresses. Their labels encode also reference values for key physical properties: elasticity and density – see Table I.

Label	Density	Elasticity	Label	Density	Elasticity
V4515	45	1.5	V5015	50	1.5
GV5030	50	3.0	GV5040	50	4.0
N4072	40	7.2	NF2140	21	4.0
T1820	18	2.0	T2030	20	3.0
T3240	32	4.0	T2545	25	4.5
RL3529	35	2.9	RL4040	40	4.0
RL5045	50	4.5	RP1725	17	2.5
RP2440	24	4.0	RP27045	270	4.5
RP30048	300	4.8	RP3555	35	5.5
RP2865	28	6.5	RP50080	500	8.0

TABLE I: Polyurethane foams set. Label – code from manufacturer. Density is in  $kg \cdot m^{-3}$ . Elasticity is the  $CV_{40}$  in kPa – "compression stress value at 40% strain" [32].

# B. Robot grippers and hands

Four different devices were employed, with different morphology and hence degree of anthropomorphism (industrial type parallel-jaw grippers vs. robot hands with fingers), different options for controlling the squeezing action (compression speed and, if available, gripper configuration), and different type and dimension of feedback—see Fig. 2 for a schematic overview. Below we detail technical parameters of every gripper: the action parameters, the sensory channels, the stopping criterion of the grasping action and the sampling rate.

1) **qb** SoftHand (Research edition): This is an anthropomorphic robotic hand with five fingers controlled via a single electric motor—synchronous opening or closing of all fingers. Thanks to passive compliance in the joints, it will conform to differently shaped objects. It can reach a grasp

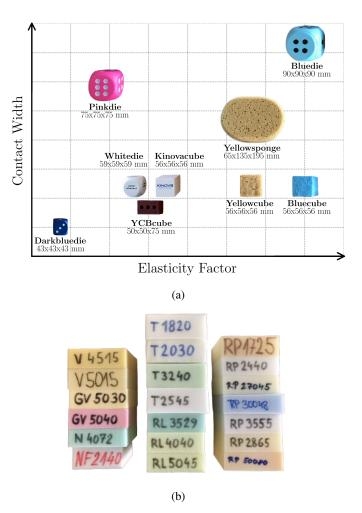


Fig. 1: (a) Ordinary objects set approximately spread out on the elasticity and contact width axes (reference values for this object set are not available). (b) Polyurethane foams set.

force of 62 N and has a nominal payload of 1.7 kg. Snapshots from the grasping experiments of two objects with two hand configurations (actions) are shown in Figs. 3a, 3b.

Action parameters: We considered two hand configurations or "actions": action1/a1 (Fig. 3a) to minimize contact with the thumb and action2/a2 (Fig. 3b) to maximize it. The hand is controlled by setting way points to the single motor. We achieved two closing velocities by setting the closing time to 2.5 s (v1) and 1.5 s (v2).

*Sensory channels*: 2 channels: motor position and motor current. Since the single motor drives all coupled fingers together, these values indirectly (and ambiguously) code for the position and effort between the fingers and the object.

Stopping criterion: None. Open-loop control of grasping action.

Sampling rate: 10 Hz. Each sample contained 28 (17) data points in every channel for v1 (v2), respectively.

2) **Robotiq 2F-85**: The gripper has 2 fingers with 85 mm stroke with a grip force from 20 N to 235 N. The fingertips can be approximated to a rectangle of  $37.5 \times 22$  mm. Snapshots from the grasping experiments of two objects are shown in Figs. 3c, 3d.




Fig. 2: Robot hands and grippers. Two parallel jaw / twofinger grippers were employed: Robotiq 2F-85 and OnRobot RG6, with gripper position and effort (current/force) feedback. The qb SoftHand has five fingers but only one motor and its position and current as feedback. The Barrett hand has three fingers that can be rotated around the wrist, 96 tactile sensors, 3 fingertip torque sensors, and 8 joint encoders. For qb SoftHand, 2 action configurations (a1: minimizing contact with thumb, a2: maximizing contact with thumb) are shown. For Barrett Hand there are two finger configurations (a1: opposing fingers, a2: lateral fingers).

Action parameters: Velocity control was used for the closing. This is quoted in % of the maximum closing speed. Four different nominal closing speeds were executed: 0.68% (v0.0068, approx. 1.6 mm/s), 20.69% (v0.21, 46 mm/s), 63.42% (v0.63, 80 mm/s), and 100% (v1.0, 131.33 mm/s).

Sensory channels: 2 channels: gripper position (gap between jaws 0-85 cm), motor current (A).

*Stopping criterion*: Position did not change anymore (empirical threshold: 8 samples).

Sampling rate: 100 Hz. An average sample contained around 760 points (v0.0068), 439 (v0.21), 356 (v0.63), and 319 (v1.0) data points in every channel, respectively.

3) **OnRobot RG6:** The gripper has a 160 mm stroke and adjustable maximum force threshold. The gripper fingertips' surface area is  $866 \text{ mm}^2$ . Snapshots from the grasping experiments of two objects are shown in Figs. 3e, 3f.

Action parameters: Force threshold (we used 39N and 109N) and closing velocity. Force thresholds affect the gripper closing speed and were chosen such that the closing speed approximately corresponds to the speeds used on the Barrett Hand (see Section III-B5): v1 = 46 and v2 = 93 mm/s.

*Sensory channels*: 2 channels: gripper position (gap between jaws), motor current.

Stopping criterion: Force threshold reached.

Sampling rate: 15 Hz. Each sample contained around 45 (41) points in every channel for v1 (v2), respectively.

4) **Barrett Hand**: The Barrett Hand (model BH8-282) has three fingers, of which two can rotate around the base. This design allows numerous configurations of the three fingers, with the only restriction that the spread joints of Finger 1 and 2 are mirroring each other.




Fig. 3: Experimental setup illustration. (a) qb SoftHand *action1*; (b) qb SoftHand *action2*; (c-d) Robotiq 2F-85; (e-f) OnRobot RG6; (g) Barrett Hand *action1*; (h) Barrett Hand *action2*.

Action parameters: We used two different finger configurations to press the object in the hand: opposing fingers (action1 or a1; Fig. 3g) and lateral configuration with all fingers on one side pressing against the palm (action2 or a2; Fig. 3h). Velocity control was used with two different joint velocities: v1 = 0.6, and v2 = 1.2 rad/s. For action2 we used forward kinematics to calculate an approximation of the object compression velocity to be 46 and 93 mm/s, respectively.

*Sensory channels*: 96 pressure-sensitive cells (24 per fingertip and 24 on palm) and 3 fingertip torque sensors. In addition, 8 joint angles from encoders were recorded. *Stopping criterion*: One of three conditions was met: (i) joints not moving anymore, (ii) joint limit reached, (iii) maximum pressure reached.

Sampling rate: All data was recorded at 200 Hz, but the effective rate of tactile sensor readings was around 25 Hz. Each sample contained around 260 (220) data points in every channel for v1 (v2), respectively.

5) All grippers – Compression velocity matching: To the extent that this was possible, the nominal compression velocities (with empty gripper) were chosen such that they were comparable. The 39 N threshold on the RG6 results in closing speed of approximately 46 mm/s, which corresponds to 21% closing speed for the Robotiq 2F-85.

### IV. TIME SERIES AND CLASSIFICATION

Fig. 4 shows examples of raw data from individual grippers for different action parameters and selected objects.

## A. Time series data processing

We used (i) raw sensory data signals or (ii) a vector of hand-crafted features as input for classification. Number of data points per time series was the same for all trials (all objects) with a given device and settings (compression speed). If that was not possible—trial was terminated when no further compression was possible (Barrett Hand, Robotiq 2F-85)—the data was padded with zeros from the beginning.

We used features proposed in [10]: minimum, mean, skewness, maximum, kurtosis, median, standard deviation, sum of values, and amplitude of Hilbert transform. All features were computed for each sensory channel, concatenated in one multidimensional vector, and normalized with the zero mean and unit standard deviation across all dimensions of the feature vector.

## B. Classification

Problem formulation: Consider the space of all possible measurements  $X = \mathbb{R}^{s \times n}$ , where s represents the number of sensory channels and n the number of measurements (timesteps). Let  $Y = \{0, 1, \ldots, C\}$   $Y = \mathbb{R}$  be the space of labels, where C+1 is the number of object categories. We are searching for a function g, which will map an input  $\mathbf{x} \in X$  to a label  $y \in Y : g : X \to Y$ .

We compared performance of the following classifiers (implementation from Scikit-learn and PyTorch): kNN, SVM, and LSTM. The trained models and selected hyperparameters are available at [11].

1) k-nearest neighbors (k-NN): The k-NN classifier was trained either on raw sensory data or on hand-crafted features. Euclidean metric wa used and K selected empirically by evaluating the performance on the validation set. Each gripper had thus its own optimal K on the object set (objects / foams).

2) Support Vector Machine (SVM): The SVM Classifier was trained on hand-crafted features. We utilized a grid search strategy to find the optimal values for hyperparameters (kernel, C, and  $\gamma$ ) tailored to a specific gripper, action parameters, and object set. For our experiments, we considered three

types of kernels: linear, sigmoid, and RBF. The values for C were logarithmically distributed, ranging from  $10^{-5}$  to  $10^{-3}$ , typically exploring 7-10 samples within this range. For the  $\gamma$  values, when applicable, we selected from a logarithmically spaced set between  $10^{-5}$  and  $10^{-3}$ , usually considering 7-10 samples. The combination that yielded the best performance for each specific gripper, action parameter, and object set was

3) Long-Short Term memory Neural Network (LSTM): The LSTM classifier was trained on raw data padded with zeros to the length of the longest measurement, keeping the information about the original length. The output of the last LSTM cell (representing the LSTM-computed features) with nonzero input was selected. The features were then passed into two linear layers to compute the output. Object category was selected using the softmax layer. During training, the network weights were modified. Gradient descent (Adam [33]) was performed to minimize the cross entropy loss. We used grid search to find the optimal values of the hyperparameters for a given gripper, action parameters, and object set. The search was through the number of LSTM hidden layers (2/4), size of the hidden layer (32/64/128/256), learning rate (log. distribution over  $[10^{-5}, 10^{-3}]$ ). Batch size was determined empirically to comply with the available memory resources. This resulted in 336 different LSTM models. The model performing the best on the validation set was selected (typically networks with 4 LSTM layers and 256 neurons in the hidden layer).

chosen as the optimal set of hyperparameters.

4) Training, validation, and testing sets: The datasets used were divided into training, validation and testing subsets. Testing and validation subsets were distinct but had the same size. The details of all the experiments done and the dataset compiled are provided in Table II. The dataset sizes indicate the number of time series—one time series corresponds to a single object compression. The number of sensory channels depends on the gripper. The data is available at [11].

### C. Unsupervised analysis of time series data

In order to understand what the dominant sources of variability in the data are—the different grippers, the objects explored, the way they are manipulated, the sensory channels used—unsupervised learning techniques can be employed. For data in the form of features, standard dimensionality reduction techniques such as Principal Component Analysis (PCA) can be used to visualize the data. More recently, other techniques like Gaussian Process Latent Variable Models [34] or t-SNE [35] were introduced. We experimented with PCA and t-SNE. As the visualizations were qualitatively similar, only results from PCA are shown here. Interested readers can generate their own visualizations using both PCA and t-SNE through the interactive tool we provide at [11].

# V. RESULTS - CLASSIFICATION

# A. Ordinary objects set - classification results

Time series from the four different hands/grippers compressing the 9 objects were used to train and evaluate classifiers. An overview of the classification results for the different devices is in Fig. 5. The performance of different classifiers

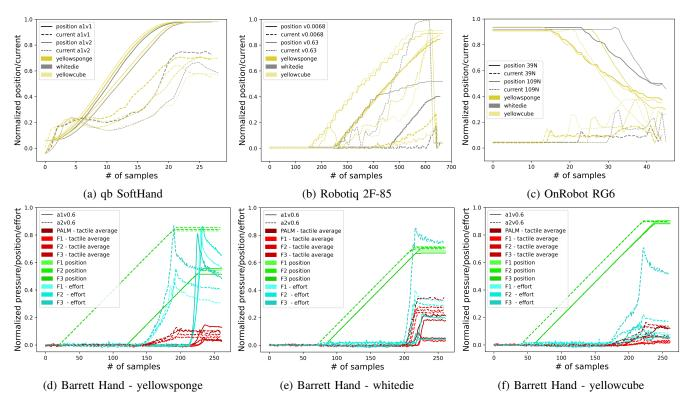


Fig. 4: Visualisation of raw data for individual grippers. The effect of action parameters and grasped object. *yellowsponge* and *yellowcube* are from the same material; *yellowcube* and *whitedie* have the same size.

Robotic Gripper	Sensory Channels	Action P	Total data samples collected			
		Gripper Configuration	Velocity Control	Training	Testing/Validation	
QB Softhand	Motor position, Motor	Minimal thumb contact	Closing times: 1.5s, 2.5s	1179	360	
	current at gripper base	Maximum thumb contact	Closing times. 1.55, 2.55	1117	360	
Robotiq 2F-85	Gripper separation, Motor current at gripper base	N/A	Compression speeds:1.6, 46, 80, 131.33 mm/s	2620	540	
	Gripper separation,	Force threshold 39N	Compression speeds: 46,	270	135	
Onrobot RG6	Motor current at gripper base	Force threshold 109 N	93mm/s	270	135	
	96 Tactile sensing units,	Anti-parallel finger configuration		666	270	
Barrett Hand	3 fingertip torque sensors, 8 Joint angle encoders	Parallel finger configuration	Compression speeds: 46, 93mm/s	692	270	

TABLE II: Overview of experiments performed. One sample is are time series from all sensory channels during object compression.

is in rows of every panel. Overall, the choice of classifier did not play an important role, with *k*-NN on features (*kNN(feat.)*) performing slightly worse. Different action parameters—grasp velocity or configuration—are compared in the columns of every panel (see Sec.V-C) for detailed analysis of effect of velocity on accuracy). Three of the devices—OnRobot RG6, Robotiq 2F-85, and Barrett Hand—achieved close to perfect performance (above 98%). For selected action parameters, Barrett Hand and Robotiq 2F-85 achieved 100%. The qb SoftHand achieved comparatively worse results on the classification tasks—the best performing SVM around 86% for the slowest speed.

# B. Polyurethane foams set - classification results

In order to pose a bigger challenge, we tested the Robotiq 2F-85, OnRobot RG6, and the Barrett hand on the set of 20 polyurethane foams (Section III-A2 and Fig. 1b). Note that this is a highly challenging dataset, impossible for humans to classify correctly. The results are summarized in Fig. 6. The best results were achieved by Barrett Hand (95% for SVM; 90% with LSTM), followed by OnRobot RG6 (75%)

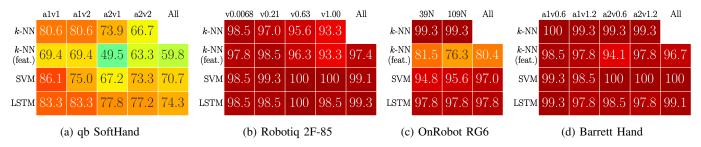


Fig. 5: Objects set – classification accuracy. Rows – different classifiers. Columns – action parameters. (a) qb SoftHand (b) Robotiq 2F-85 (c) OnRobot RG6 (d) Barrett Hand. Chance level accuracy: 11%.

with LSTM) and Robotiq 2F-85 gripper (70% with SVM). k-NN is lagging behind SVM and LSTM.

#### C. Effect of action parameters

First, we studied the effect of speed of object compression. The results are in the columns of Figs. 5 and 6. We applied up- and downsampling techniques to make the number of data points for different speeds equal. There is a trend that faster compression speeds degrade classification performance, suggesting that the mechanical response of the objects at slower compression speed facilitates discrimination.

On the anthropomorphic hands, different configurations of the hand (Barrett Hand) or different placement of the object in the hand (qb SoftHand) were possible—labeled as *a1* or *a2* in Figs. 5 and 6. The configuration has an important effect on the qb SoftHand only (*a1* giving better results).

## D. Generalization across action parameters

Fig. 7 provides an overview how classifiers trained on a dataset with certain action parameters—compression speed or finger configuration—generalize to data collected with different parameters. First, if training is performed on all datasets (last row in individual subplots), the performance on individual testing sets is as good as that of classifiers trained on that specific condition (diagonal). Second, for the parallel jaw gripper Robotiq 2F-85 (Fig. 7b and 7c), there is limited generalization to other compression speeds. On the Barrett Hand (Fig. 7f, 7g), generalization to other compression speeds is much more successful, as the quadrants with the same configuration (a1/a2) demonstrate.

#### E. Effect of sensory channels

We studied which sensory channels are responsible for the classification performance, as shown in Fig. 8. The performance on the ordinary objects set is shown for the qb SoftHand in Fig. 8a, the Robotiq 2F-85 in Fig. 8b, the OnRobot RG6 gripper in Fig. 8d, and the Barrett Hand in Fig. 8f. For the parallel jaw grippers (Fig. 8b, 8d), the position channel alone gives very good performance, similar to position and current (effort) together. This may be explained by the fact that a stopping criterion based on sensory values was applied to the grasping action. The unique combinations of object dimensions and stiffness possibly yielded unique final gripper apertures, facilitating object discrimination. The current sensor

alone performed worse for both grippers. For the qb SoftHand on the objects set, Fig. 8a, the pattern is different than for the parallel jaw grippers—the current sensor is performing better than the position sensor. One key difference was that due to the underactuated and compliant nature of the hand, the grasping control was open loop. On the Barrett Hand, Fig. 8f, position and effort sensors together or tactile sensors alone provide excellent performance. The fingertip torque sensors alone (effort) have worse performance.

The performance on the foams dataset is shown for the Robotiq 2F-85 in Fig. 8c, the OnRobot RG6 gripper in Fig. 8e, and the Barrett Hand in Fig. 8g. The pattern for the 2-finger grippers is similar—position alone has similar performance to position and current together—but the overall performance is lower. Only the Barrett Hand is capable of discriminating well between the 20 polyurethane foams. Looking at the different sensory channels and their performance, the tactile sensors stand out. Position sensors are importantly more successful in the opposing finger configuration (*a1*).

Finally, we studied the contribution of individual sensory modalities of the Barrett Hand on classification of the polyurethane foams set: see Fig. 8. The tactile modality (96 channels) performs almost as well as all the modalities together. For fingertip torque (3) only or joint encoders only (8), performance drops significantly. Still, mean accuracy of around 40 % is not bad on the 20 foams dataset. The fingertip torques have very incomplete information. The joint encoders perform better, as their evolution probably indirectly encodes the object stiffness—with higher resistance, joint speed goes down.

#### VI. RESULTS - UNSUPERVISED ANALYSIS

In order to understand what the dominant sources of variability in the data are—the different objects explored, the way they are manipulated, the sensory channels used—we employed Principal Component Analysis (PCA). Due to space limitations, only selected six plots are shown and interpreted below. Additional visualizations are available at [11] (Visualizations using PCA). An interactive tool featuring both PCA and t-SNE is available as well.

# A. Variability across grippers

First, we assessed the effect of gripper morphology on the variability in the sensory data. Only data (sensory features)




Fig. 6: Polyurethane foams set – classification accuracy. Rows – different classifiers. Columns – action parameters. (a) Robotiq 2F-85 (b) OnRobot RG6 (c) Barrett Hand. Chance level accuracy: 5%.

a	ılv1	a1v2	a2v1	a2v2	All		v0.0068	v0.21	v0.63	v1.00	All		v0.0068	v0.21	v0.63	v1.00	All
alv1 8	3.3	12.8	41.1	17.2	36.3	v0.0068	98.5	12.6	20.0	9.6	35.2	v0.0068	77.0	5.7	5.3	4.3	23.0
a1v2 <mark>1</mark>	1.1	83.3	11.1	40.6	34.0	v0.21	31.1	99.3	21.5	24.4	44.1	v0.21	9.7	77.0	5.7	11.0	25.8
a2v1 <mark>3</mark>	6.7	15.0	77.2	15.0	33.8	v0.63	30.4	8.9	100	11.1	37.6	v0.63	5.0	9.3	71.7	5.3	22.8
a2v2 2	1.7	48.3	11.1	77.8	38.5	v1.00	15.6	27.4	22.2	100	41.3	v1.00	5.0	5.0	4.3	68.0	25.4
all 7	5.6	81.7	71.7	78.9	74.3	all	99.3	100	100	97.0	99.1	all	73.0	71.3	66.7	61.3	68.1
(a) SoftHand						(b) Ro	botiq 2	F-85 –	objects			(c) Robotiq 2F-85 - foams					
		39N	109N	All													
	39N	94.8	11.1	53.0													
	109N	35.5	95.6	65.5		_	a1v0.6	a1v1.2	a2v0.6	a2v1.2	All		a1v0.6	a1v1.2	a2v0.6	a2v1.2	All
	all	97.0	97.0	97.0		a1v0.6	99.3	83.7	17.8	11.1	53.0	a1v0.6	97.3	70.7	10.0	9.7	46.9
	(d) (		t RG6 -	5	8	a1v1.2	97.0	98.5	20.0	11.1	56.7	a1v1.2	61.3	98.7	4.3	3.7	42.0
	39N	39N 73.0	109N 6.3	All 39.7		a2v0.6	29.6	23.0	100	100	63.1	a2v0.6	5.0	4.7	95.7	43.3	37.2
	109N			28.5		a2v1.2	27.4	28.9	77.0	100	58.3	a2v1.2	5.0	5.0	72.3	94.0	44.1
	all	72.3	51.0	61.7		$\operatorname{all}$	100	100	100	100	100	all	95.0	96.7	95.7	90.7	94.5
(e) OnRobot RG6 – foams				-	(f) Barrett Hand – objects (g) Barrett Hand – foams												
0 20						40	Accu	racy (%		60			80	1			

Fig. 7: Generalizing to new action parameters – classification accuracy. In individual panes, rows are marked with training set and columns with testing set. Chance level performance for the objects set is 11%; for the foams set, it is 5%.

from the devices with two sensory channels—OnRobot RG6, Robotiq 2F-85, and qb SoftHand—could be analyzed together. Fig. 9a shows the the first two principal components (PC) on the objects dataset. As expected, the different devices shown by different markers form the principal clusters. The qb SoftHand, across configurations and speeds, forms a compact

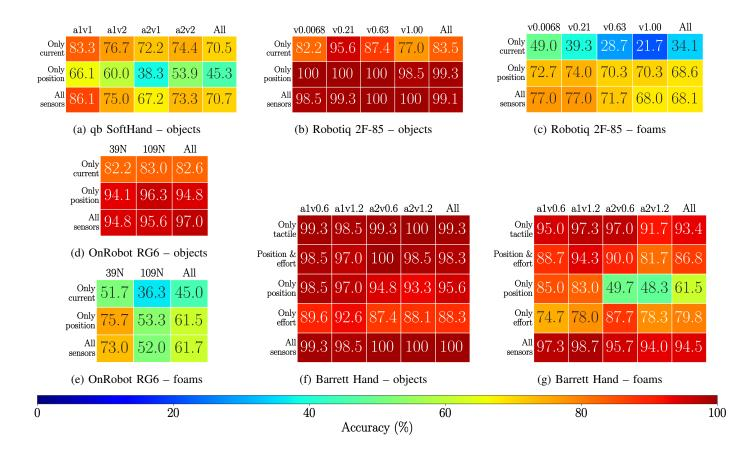


Fig. 8: Effect of sensory channels – classification accuracy. Sensory channels used marked in rows. SVM classifier used in all cases. Chance level performance for the objects set is 11%; for the foams set, it is 5%.

cluster on the left. The OnRobot RG6 gripper occupies the upper part (mainly PC2), with subclusters according to the action parameters. The Robotiq 2F-85 data occupies the bottom central part, with subclusters corresponding to the compression velocities. Interestingly, the different objects (colors) are best separable for the Robotiq 2F-85 gripper, which matches with the classification accuracy.

A similar pattern can be seen on the foams dataset in Fig. 9b, with only the two parallel jaw grippers. The first PC clearly separates the two devices. Interestingly, the second component separates the closing speeds, preserving their order (higher speeds on the top).

#### B. Robotiq 2F-85 gripper

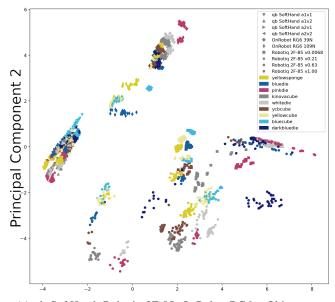
On the objects set (Fig. 9c), the first PC is dominated by the compression velocity, with the two slow speeds grouped together. The second PC is then taken up by the object characteristics, dominated by their stiffness. On the foams dataset, Figs. 9d, the velocity dominates forming the principal clusters. Note also that the slower speeds better separate the foams.

# C. Barrett Hand

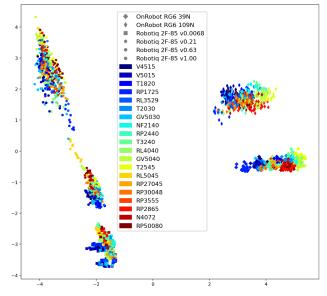
On the objects set, the first principal component is taken mainly by the grasping configuration with the opposing fingers (a1) on the left side of Fig. 9e. Material elasticity seems to dominate PC2 with the softer objects at the bottom. The compression velocity appears to be the smallest source of variability. Unlike on the objects set, on the foams dataset visualized in Fig. 9f, two distinct principal clusters are visible corresponding to the grasping finger configuration.

# D. Unsupervised analysis – summary

For every gripper individually, the first principal component was dominated by the action parameters—the compression speed for OnRobot RG6 gripper, qb SoftHand (see [11]), Robotiq 2F85, and by grasping configuration for Barrett Hand (for Barrett Hand the compression velocity seems to be the smallest source of variability). The second component is connected to object characteristics—stiffness in the case of OnRobot RG6 gripper, Robotiq 2F85, and Barrett hand, and volume of the objects for qb SoftHand. Similar conclusions can be drawn for the foams set. Note also that for Robotiq 2F-85 gripper, the slower speeds better separate the foams. Finally, when sensory data from multiple grippers are combined together (Figs. 9a, 9b), it is clearly the morphology or embodiment of the devices that is the main source of variability.



(a) qb SoftHand, Robotiq 2F-85, OnRobot RG6 - Objects set



(b) Robotiq 2F-85, OnRobot RG6 - Polyurethane foams set

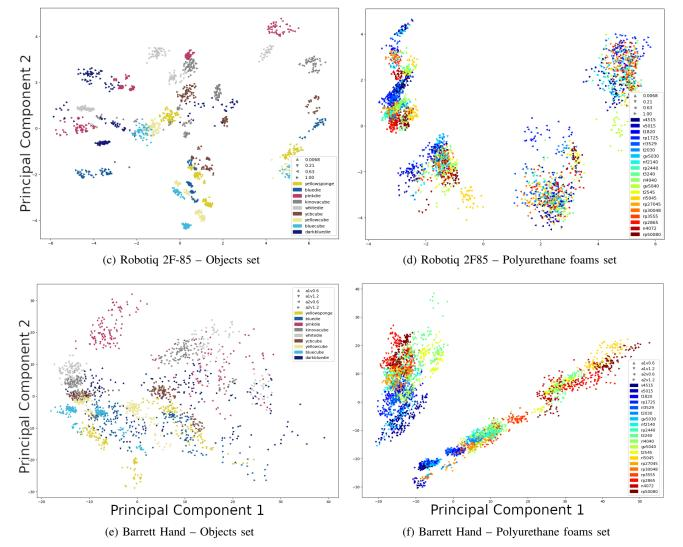


Fig. 9: Comparing sources of variability Using PCA – different grippers and/or action parameters (markers) and objects grasped (colors).

# VII. CONCLUSION

We studied the discrimination of deformable objects by grasping them using 4 different robot hands / grippers: gb SoftHand (5 fingers, 1 motor, position and current feedback), two industrial type parallel jaw grippers with position and effort feedback (Robotiq 2F-85 and OnRobot RG6), and the Barrett hand (3 fingers with adjustable configuration, 96 tactile, 8 position, 3 torque sensors). A set of 9 ordinary objects differing in size and stiffness and another highly challenging set of 20 polyurethane foams differing in material properties only was used. We systematically compared the grippers' performance, together with the effects of: (1) type of classifier (k-NN, SVM, LSTM) operating on raw time series or on features, (2) action parameters (grasping configuration and speed of squeezing), (3) contribution of sensory modalities. We found: (i) all the grippers but the qb SoftHand could reliably distinguish the ordinary objects set; (ii) Barrett Hand reached around 95% accuracy on the foams; Robotig 2F-85 around 70%; (iii) across all grippers, SVM over features and LSTM on raw time series performed best; (iv) faster compression speeds degrade classification performance; (v) transfer learning between compression speeds worked well for the Barrett Hand only; transfer between grasping configurations is limited; (vi) ablation experiments provided intriguing insights-sometimes a single sensory channel suffices for discrimination. Overall, the Barrett Hand as the most complex device with rich sensory feedback provided best results. The 96 tactile sensors were found to be most informative sensory modality, compared to the 3 fingertip torque sensors and 8 joint encoders. However, depending on the problem difficulty (objects vs. foams dataset), uncalibrated parallel jaw grippers without tactile sensors can have sufficient performance for single-grasp object discrimination based on position and effort data only.

We complemented classification results with visualization of the sensory data collected while grasping the objects using PCA, providing a unique window into the different sources of variability. For every hand or gripper individually, the action parameters (hand configuration or compression speed) show up as the main source of variability, while the different objects grasped are responsible for the variance to a much smaller extent. This means that sensory data collected using grasping actions with different parameters should never be mixed together but either kept separately or the action parameters should be explicitly included in the classification processsimilarly to the conclusions arrived at in [10]. Furthermore, when data from multiple robot hands or grippers are combined, the clusters corresponding to the different devices are even more pronounced. This puts in question the possibility of learning or generalizing across robot embodiment (e.g., [36]). Perhaps such "knowledge transfer" is possible on tasks where the embodiment is weak (e.g., visual inputs, robot commands in Cartesian space, task planning for only two-finger grippers), but there may be intrinsic limitations in haptic perception and grasping, where the sensory data is importantly shaped by the embodiment and the action parameters.

# REFERENCES

- S. Li, H. Yu, W. Ding, H. Liu, L. Ye, C. Xia, X. Wang, and X.-P. Zhang, "Visual-tactile fusion for transparent object grasping in complex backgrounds," *IEEE Transactions on Robotics*, 2023.
- [2] J. Sanchez, J.-A. Corrales, B.-C. Bouzgarrou, and Y. Mezouar, "Robotic manipulation and sensing of deformable objects in domestic and industrial applications: a survey," *The International Journal of Robotics Research*, vol. 37, no. 7, pp. 688–716, 2018.
- [3] D. Xu, G. E. Loeb, and J. A. Fishel, "Tactile identification of objects using bayesian exploration," in 2013 IEEE International Conference on Robotics and Automation. IEEE, 2013, pp. 3056–3061.
- [4] V. Chu, I. McMahon, L. Riano, C. G. McDonald, Q. He, J. M. Perez-Tejada, M. Arrigo, N. Fitter, J. C. Nappo, T. Darrell *et al.*, "Using robotic exploratory procedures to learn the meaning of haptic adjectives," in 2013 IEEE International Conference on Robotics and Automation. IEEE, 2013, pp. 3048–3055.
- [5] A. J. Spiers, M. V. Liarokapis, B. Calli, and A. M. Dollar, "Single-grasp object classification and feature extraction with simple robot hands and tactile sensors," *IEEE Transactions on Haptics*, vol. 9, no. 2, pp. 207– 220, 2016.
- [6] L. Chin, J. Lipton, M. C. Yuen, R. Kramer-Bottiglio, and D. Rus, "Automated recycling separation enabled by soft robotic material classification," in 2019 2nd IEEE International Conference on Soft Robotics (RoboSoft). IEEE, 2019, pp. 102–107.
- [7] D. Guo, H. Liu, B. Fang, F. Sun, and W. Yang, "Visual affordance guided tactile material recognition for waste recycling," *IEEE Transactions on Automation Science and Engineering*, 2021.
- [8] V. E. Arriola-Rios, P. Guler, F. Ficuciello, D. Kragic, B. Siciliano, and J. L. Wyatt, "Modeling of deformable objects for robotic manipulation: A tutorial and review," *Fr. Robotics and AI*, vol. 7, p. 82, 2020.
- [9] V. Müller and M. Hoffmann, "What is morphological computation? on how the body contributes to cognition and control," *Artificial Life*, vol. 23, no. 1, pp. 1–24, 2017.
- [10] M. Hoffmann, K. Stepanova, and M. Reinstein, "The effect of motor action and different sensory modalities on terrain classification in a quadruped robot running with multiple gaits," *Robotics and Autonomous Systems*, vol. 62, no. 12, pp. 1790–1798, 2014.
- [11] M. Pliska and M. Hoffmann, 2023. [Online]. Available: https: //osf.io/zetg3/
- [12] S. Luo, J. Bimbo, R. Dahiya, and H. Liu, "Robotic tactile perception of object properties: A review," *Mechatronics*, vol. 48, pp. 54–67, 2017.
- [13] Q. Li, O. Kroemer, Z. Su, F. F. Veiga, M. Kaboli, and H. J. Ritter, "A review of tactile information: Perception and action through touch," *IEEE Transactions on Robotics*, 2020.
- [14] J. Hoelscher, J. Peters, and T. Hermans, "Evaluation of tactile feature extraction for interactive object recognition," in *International Conference* on Humanoid Robots. IEEE, 2015, pp. 310–317.
- [15] M. Kaboli, D. Feng, and G. Cheng, "Active tactile transfer learning for object discrimination in an unstructured environment using multimodal robotic skin," *International Journal of Humanoid Robotics*, vol. 15, no. 01, p. 1850001, 2018.
- [16] A. Longhini, M. Moletta, A. Reichlin, M. C. Welle, A. Kravberg, Y. Wang, D. Held, Z. Erickson, and D. Kragic, "Elastic context: Encoding elasticity for data-driven models of textiles," in 2023 IEEE International Conference on Robotics and Automation (ICRA 2023), 2023, pp. 1764–1770.
- [17] S. Yao and K. Hauser, "Estimating tactile models of heterogeneous deformable objects in real time," in 2023 IEEE International Conference on Robotics and Automation (ICRA 2023), 2023, pp. 12583–12589.
- [18] M. V. Liarokapis, B. Calli, A. J. Spiers, and A. M. Dollar, "Unplanned, model-free, single grasp object classification with underactuated hands and force sensors," in *International Conference on Intelligent Robots* and Systems (IROS), 2015, pp. 5073–5080.
- [19] L. Scimeca, P. Maiolino, D. Cardin-Catalan, A. P. del Pobil, A. Morales, and F. Iida, "Non-destructive robotic assessment of mango ripeness via multi-point soft haptics," in *International Conference on Robotics and Automation*. IEEE, 2019, pp. 1821–1826.
- [20] L. Wang, Q. Li, J. Lam, and Z. Wang, "Tactual recognition of soft objects from deformation cues," *IEEE Robotics and Automation Letters*, vol. 7, no. 1, pp. 96–103, 2022.
- [21] A. Delgado, C. A. Jara, D. Mira, and F. Torres, "A tactile-based grasping strategy for deformable objects' manipulation and deformability estimation," in 2015 12th International Conference on Informatics in Control, Automation and Robotics, vol. 2. IEEE, 2015, pp. 369–374.

- [22] Z. Abderrahmane, G. Ganesh, A. Crosnier, and A. Cherubini, "Haptic zero-shot learning: Recognition of objects never touched before," *Robotics and Autonomous Systems*, vol. 105, pp. 11–25, 2018.
- [23] T. Bhattacharjee, J. M. Rehg, and C. C. Kemp, "Haptic classification and recognition of objects using a tactile sensing forearm," in *International Conference on Intelligent Robots and Systems*, 2012, pp. 4090–4097.
- [24] ——, "Inferring object properties with a tactile-sensing array given varying joint stiffness and velocity," *International Journal of Humanoid Robotics*, vol. 15, no. 01, p. 1750024, 2018.
- [25] M. Kerzel, E. Strahl, C. Gaede, E. Gasanov, and S. Wermter, "Neurorobotic haptic object classification by active exploration on a novel dataset," in *Int. Joint Conf. on Neural Networks*. IEEE, 2019, pp. 1–8.
- [26] G. Tatiya, Y. Shukla, M. Edegware, and J. Sinapov, "Haptic knowledge transfer between heterogeneous robots using kernel manifold alignment," in 2020 IEEE/RSJ International Conference on Intelligent Robots and Systems (IROS). IEEE, 2020, pp. 5358–5363.
- [27] G. Tatiya, J. Francis, and J. Sinapov, "Transferring implicit knowledge of non-visual object properties across heterogeneous robot morphologies," in 2023 IEEE International Conference on Robotics and Automation (ICRA 2023), 2023, pp. 11315–11321.
- [28] S. Decherchi, P. Gastaldo, R. S. Dahiya, M. Valle, and R. Zunino, "Tactile-data classification of contact materials using computational intelligence," *IEEE Transactions on Robotics*, vol. 27, no. 3, pp. 635– 639, 2011.
- [29] K. Hosoda and T. Iwase, "Robust haptic recognition by anthropomorphic bionic hand through dynamic interaction," in *International Conference* on *Intelligent Robots and Systems*, 2010, pp. 1236–1241.
- [30] J. Bednarek, M. Bednarek, P. Kicki, and K. Walas, "Robotic touch: Classification of materials for manipulation and walking," in 2019 2nd IEEE International Conference on Soft Robotics, 2019, pp. 527–533.
- [31] E. Kirby, R. Zenha, and L. Jamone, "Comparing single touch to dynamic exploratory procedures for robotic tactile object recognition," *IEEE Robotics and Automation Letters*, vol. 7, no. 2, pp. 4252–4258, 2022.
- [32] "Polymeric materials, cellular flexible Determination of stressstrain characteristics in compression, Part 1: Low-density materials," 1986. [Online]. Available: https://www.iso.org/obp/ui/#iso:std:iso:3386: -1:ed-2:v1:en
- [33] D. Kingma and J. Ba, "Adam: A method for stochastic optimization," International Conference on Learning Representations, 2015.
- [34] N. D. Lawrence and J. Quinonero-Candela, "Local distance preservation in the gp-lvm through back constraints," in *Proceedings of the 23rd international conference on Machine learning*, 2006, pp. 513–520.
- [35] L. Van der Maaten and G. Hinton, "Visualizing data using t-sne," *Journal* of machine learning research, vol. 9, no. 11, 2008.
- [36] A. Padalkar, A. Pooley, A. Jain, A. Bewley, A. Herzog, A. Irpan, A. Khazatsky, A. Rai, A. Singh, A. Brohan *et al.*, "Open xembodiment: Robotic learning datasets and rt-x models," *arXiv preprint arXiv:2310.08864*, 2023.