Vision-Based American Sign Language Classification Approach via Deep Learning

Nelly Elsayed[†], Zag ElSayed[†], Anthony S. Maida[§]

[†]University of Cincinnati [§] University of Louisiana at Lafayette

Abstract

Hearing-impaired is the disability of partial or total hearing loss that causes a significant problem for communication with other people in society. American Sign Language (ASL) is one of the sign languages that most commonly used language used by Hearing impaired communities to communicate with each other. In this paper, we proposed a simple deep learning model that aims to classify the American Sign Language letters as a step in a path for removing communication barriers that are related to disabilities.

Hearing-impaired is the description of a hearing disorder that is considered as any degree of hearing loss (Demorest and Erdman 1987). Sign language is one of the most common communication ways that is used among hearing-impaired people (Pfau, Steinbach, and Woll 2012). Sign language includes gestures, body movements, and facial expressions to represent words, tone, and emotions instead of using sounds (Sandler and Lillo-Martin 2006). According to the World Federation of the Deaf (WFD), over 72 million people around the earth are deaf. In addition, there are more than 300 different sign languages that exist and are used by different deaf and hard-of-hearing people around the world (United Nations 2021). Sign languages do not maintain the same grammatical properties as spoken languages. Nevertheless, the sign languages maintain similar linguistic properties as the spoken languages (Battison 1974). The Americal Sign Language (ASL) is the most commonly used sign language in the United States and several parts of Canada (Hill, Lillo-Martin, and Wood 2018). The ASL is considered to be originated in 1817 at the American School of Deaf (ASD) (Bahan 1996) where the signs have been adopted from the French sign language (Valli and Lucas 2000). Figure 1 shows the ASL alphabet signs (APSEA 2021). Fingers spelling is a standard system used in different sign languages to spell names, locations, words, and phrases that do not have a specific sign and also to clarify words when a specific sign was not well provided. Interpreting sign language to a speech is essential to remove communication barriers and provide a higher quality of life for deaf and hard of hearing people worldwide. The ASL letters classification is a complex problem due to the large

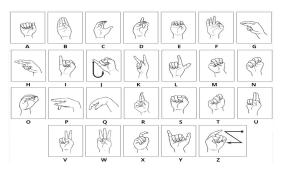


Figure 1: The American Sign Language (ASL) alphabet (APSEA 2021).

variety of different representations for the same letter due to the different physical abilities to move fingers to represent the letter and the length of the fingers. There were few attempts to solve that problem, such as (Abdulhussein and Raheem 2020) that targeted the ASL letters classification by applying a deep learning model and edge detection for the hand and fingers. However, this work did not summarize prediction results on a classification problem regarding each alphabet letter. In addition, the dataset contained only 240 images where ten different samples represented each letter. (Ameen and Vadera 2017) proposed a convolution model that attempted to classify the ASL letters. This work focused on using different types of features that were used in (Rioux-Maldague and Giguere 2014) combined by the convolution neural network. The model had higher accuracy than the (Rioux-Maldague and Giguere 2014) approaches. However, the lack of a dataset and the model implementation complexity was the major issue of this model.

This paper proposed an ASL classification approach via a deep convolution neural network. The proposed model can classify ASL hand postures images to their corresponding letters. In this paper, we addressed the major issues of the ALS sign classification problem. The contribution of this paper is as follows: we employed data augmentation (Antoniou, Storkey, and Edwards 2017) via multiple augmentation approaches to solving the data limitations in the ASL letters classification problem. In addition, we empirically designed a simple convolution neural network-based model that achieved a classification accuracy and can be trained

Copyright © 2022by the authors. All rights reserved.

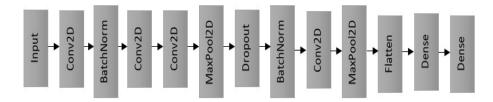


Figure 2: The proposed model for ASL lettes classification architecture.

Table 1: The proposed model for ASL letters classification summary.

Layer	Output Shape	# Parameters
Input layer	[(None, 50, 50, 3)]	0
Conv2D	(None, 48, 48, 32)	896
Batch Normalization	(None, 48, 48, 32)	128
Conv2D	(None, 46, 46, 64)	18496
Conv2D	(None, 44, 44, 128)	73856
MaxPooling2D	(None, 22, 22, 128)	0
Dropout	(None, 22, 22, 128)	0
Batch Normalization	(None, 22, 22, 128)	512
Conv2D	(None, 20, 20, 256)	295168
MaxPooling2D	(None, 10, 10, 256)	0
Flatten	(None, 25600)	0
Dense	(None, 64)	1638464
Dense	(None, 30)	1950

rapidly compared to the other existing models. Moreover, this model does not require any data preprocessing other than image size adjustment. Furthermore, the model performs the classification without additional segmentation algorithms or transfer learning techniques. Finally, this model is employed within a system that interprets the American Sign Language letters to caption words that help readers understand the ASL speakers and remove the communication barriers.

Proposed Model

The proposed model is mainly based on the convolution neural network architecture (CNN) as a robust algorithm for images classification task (Lawrence et al. 1997; Howard 2013; Yadav and Jadhav 2019). The proposed model design has been selected based on empirical evaluations of different convolution layers models. The choice has been set to the lightest model design while maintaining comparable accuracy. The proposed model design consists of 13-layered architecture is shown in Figure 2. For all the convolution layers, kernel sizes were set to 3×3 . The number of kernels (filters) in the convolution layers was set to 32, 64, 128, and 256. We used the glorot_uniform (Hanin and Rolnick 2018; Glorot and Bengio 2010) to initialize the kernel weights and the biases were initialized by zeros. The dropout was set to 20%. We used the Adam optimization function (Kingma and Ba 2014) with initial learning rate $\alpha = 0.01$, and $\beta_1 = 0.9$, and $\beta_2 = 0.999$. The maximum pooling pool was set to 2×2, the padding was set as *valid*, and the strides were set to 1×1 . The Flatten layer is used to adjust the input data size before the fully connected dense layer. The dense layer units were

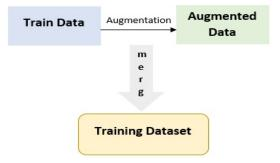


Figure 3: The dataset preparation by applying data augmentation.

set to 64. The weights of the dense layer were initialized using *glorot_uniform* function, and the ReLU function was used as the activation function as it has minimal cost compared to the other non-linear activation functions (Teh and Hinton 2000; Elsayed, Maida, and Bayoumi 2018). Finally, the softmax layer was used to classify the 26 letters of the ASL and the three gesture signs: space, delete, and nothing. The proposed model summary is shown in Table 1.

Data Preparation

Data augmentations are techniques that aim to increase the existing data by performing some different modifications on the copies of the original data. Data augmentation has been used in several data analysis and machine learning tasks where there was a lack of training data availability to train the model. In addition, data augmentation acts as a model regularizer that helps reduce and prevent the overfitting problem during the model training. Our model applied four types of data augmentation: gaussian noise (Lopes et al. 2019), image rotation by 90 degrees, image rotation by 30 degrees, and image rotation by -60 degrees (Shorten and Khoshgoftaar 2019). Each augmentation type was applied to a randomly selected quarter of the dataset, maintaining the uniqueness of each image selection for the augmentation. Applying augmentation increased the dataset size. We used the ASL Alphabet dataset, which is available on Kaggle (Sai 2021). The augmentation process is shown in Figure 3. The original dataset size was 87,000 images, and the dataset size was increased to 108,627 images after employing the data augmentation. Then, we performed the data normalization and image cropping to 50×50 as a data preprocessing stage before the data splitting. After augmentation and data preprocessing, we split the dataset into 60% for




Figure 4: The training versus validation accuracy throught the 100 epochs.




Figure 5: The training versus validation loss throught the 100 epochs.

training, 20% for validation, and 20% for testing. The images in this dataset have different pixels intensity.

Experiments and Results

Our experiments were performed on a Window 10 OS, Intel(R) Core(TM) i-9 CPU @ 3.00 GHz processor, and NVIDIA GeForce RTX 2080 Ti. We used Tensorflow 2.4.0, Python 3.8, and NumPy 1.19.5. The model was trained for 100 epochs. The batch size was set to 128. The RMSProp has been used as the model optimization function (Hinton, Srivastava, and Swersky 2012). The loss function was set to the categorical crossentropy function (Ketkar 2017). The training versus validation accuracy is shown in Figure 4. The loss of training versus validation is shown in Figure 5. The empirical results of our proposed model are shown in Table 2. Figure 6 shows the confusion matrix of the proposed model, where the numbers 0 to 29 indicate the alphabet letter starting from the letter A to letter Z, in addition to the nothing, delete, and space gesture signs.

Table 3 shows the comparison results between our pro-

Table 2: The emperical result of our proposed model.

Comparison	Value
Train Accuracy	99.949%
Test Accuracy	99.889%
Train Time	55.77(min)
Test Time	0.2363(sec)
Precision	0.9849
Recall	0.9924
F1-score	0.9925
Total Parameters	2,029,470
Trainable Parameters	2,029,150
Non-trainable Parameters	320

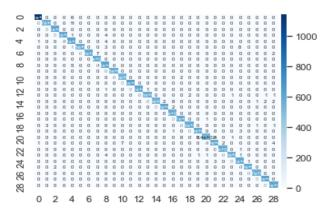


Figure 6: The confusion matrix of the poposed model testing results.

posed model with other research works that address the sign language gesture classification problem using different gesture-based datasets.

Conclusion and Future Work

The communication gap between the hearing-impaired and hearing people has been one of the significant issues in all societies for decades. The proposed model aims to reduce the misunderstanding gap between hearing-impaired and hearing people by understanding the American Sign Language (ASL) letter via classification. The proposed model achieved significantly high accuracy for the correct classification of the ASL letters.

As future work, this model is a part of a project to translate the classified letters into transcript words that can also be converted to voice. That could help eliminate the communication gap between hearing-impaired and hearing people and provide a better quality of life for deaf and hard of hearing people, which can significantly improve social communication and understanding.

References

Abdulhussein, A. A., and Raheem, F. A. 2020. Hand gesture recognition of static letters american sign language (asl) using deep learning. *Engineering and Technology Journal* 38(6):926–937.

Ameen, S., and Vadera, S. 2017. A convolutional neural network to classify american sign language fingerspelling from depth and colour images. *Expert Systems* 34(3):e12197.

Ansari, Z. A., and Harit, G. 2016. Nearest neighbour classification of indian sign language gestures using kinect camera. *Sadhana* 41(2):161–182.

Antoniou, A.; Storkey, A.; and Edwards, H. 2017. Data augmentation generative adversarial networks. *arXiv preprint arXiv:1711.04340*.

APSEA, A. P. S. E. A. 2021. American sign language abc and number stories.

Bahan, B. J. 1996. *Non-manual realization of agreement in American Sign Language*. Ph.D. Dissertation, Boston University.

Table 3: A comparison between different gestures classification models from the method, dataset, number of signs, and accuracy aspects.

Author	Method	Dataset	#Signs	Accuracy(%)
(Elpeltagy et al. 2018)	(HOG-PCA) + (COV3DJ) + (CCA)	ChaLearn	20	83.12%
(Ansari and Harit 2016)	ANNs, 100 - neurons	Indian-reduced	20	37.27%
(Ansari and Harit 2016)	ANNs, 400 - neurons	Indian-reduced	2	90.979%
(Elpeltagy et al. 2018)	(HOG-PCA) + (CCA)	Indian	140	60.40%
(Ansari and Harit 2016)	SIFT	Indian	140	49.07%
(Quinn and Olszewska 2019)	HOG - SVM - RBF	British	26	99.00%
(Quinn and Olszewska 2019)	HOG - SVM - Linear	British	26	98.89%
(Nagarajan and Subashini 2013)	EOH + SVM	British	26	93.75%
(Barkoky and Charkari 2011)	ANN – Backpropagation	Digits	10	96.62%
(Barbhuiya, Karsh, and Jain 2021)	VGG16 + SVM	ASL	36	99.76%
(Barbhuiya, Karsh, and Jain 2021)	AlexNet + SVM	ASL	36	99.82%
Our	Simple CNN	ASL	29	99.94 %

Barbhuiya, A. A.; Karsh, R. K.; and Jain, R. 2021. Cnn based feature extraction and classification for sign language. *Multimedia Tools and Applications* 80(2):3051–3069.

Barkoky, A., and Charkari, N. M. 2011. Static hand gesture recognition of persian sign numbers using thinning method. In *2011 International Conference on Multimedia Technology*, 6548–6551. IEEE.

Battison, R. 1974. Phonological deletion in american sign language. *Sign language studies* 5(1):1–19.

Demorest, M. E., and Erdman, S. A. 1987. Development of the communication profile for the hearing impaired. *Journal of Speech and Hearing Disorders* 52(2):129–143.

Elpeltagy, M.; Abdelwahab, M.; Hussein, M. E.; Shoukry, A.; Shoala, A.; and Galal, M. 2018. Multi-modality-based arabic sign language recognition. *IET Computer Vision* 12(7):1031–1039.

Elsayed, N.; Maida, A. S.; and Bayoumi, M. 2018. Empirical activation function effects on unsupervised convolutional lstm learning. In 2018 IEEE 30th International Conference on Tools with Artificial Intelligence (ICTAI), 336–343.

Glorot, X., and Bengio, Y. 2010. Understanding the difficulty of training deep feedforward neural networks. In *Proceedings of the thirteenth international conference on artificial intelligence and statistics*, 249–256. JMLR Workshop and Conference Proceedings.

Hanin, B., and Rolnick, D. 2018. How to start training: The effect of initialization and architecture. *Advances in Neural Information Processing Systems* 31.

Hill, J. C.; Lillo-Martin, D. C.; and Wood, S. K. 2018. *Sign languages: Structures and contexts*. Routledge.

Hinton, G.; Srivastava, N.; and Swersky, K. 2012. Neural networks for machine learning lecture 6a overview of minibatch gradient descent. *Cited on* 14(8):2.

Howard, A. G. 2013. Some improvements on deep convolutional neural network based image classification. *arXiv* preprint arXiv:1312.5402.

Ketkar, N. 2017. Introduction to keras. In *Deep learning* with Python. Springer. 97–111.

Kingma, D. P., and Ba, J. 2014. Adam: A method for stochastic optimization. *arXiv preprint arXiv:1412.6980*.

Lawrence, S.; Giles, C. L.; Tsoi, A. C.; and Back, A. D. 1997. Face recognition: A convolutional neural-network approach. *IEEE transactions on neural networks* 8(1):98–113.

Lopes, R. G.; Yin, D.; Poole, B.; Gilmer, J.; and Cubuk, E. D. 2019. Improving robustness without sacrificing accuracy with patch gaussian augmentation. *arXiv preprint arXiv:1906.02611*.

Nagarajan, S., and Subashini, T. 2013. Static hand gesture recognition for sign language alphabets using edge oriented histogram and multi class svm. *International Journal of Computer Applications* 82(4).

Pfau, R.; Steinbach, M.; and Woll, B. 2012. *Sign language*. De Gruyter Mouton.

Quinn, M., and Olszewska, J. I. 2019. British sign language recognition in the wild based on multi-class svm. In 2019 Federated Conference on Computer Science and Information Systems (FedCSIS), 81–86. IEEE.

Rioux-Maldague, L., and Giguere, P. 2014. Sign language fingerspelling classification from depth and color images using a deep belief network. In *2014 Canadian Conference on Computer and Robot Vision*, 92–97. IEEE.

Sai, D. 2021. ASL (American Sign Language) alphabet dataset.

Sandler, W., and Lillo-Martin, D. 2006. *Sign language and linguistic universals*. Cambridge University Press.

Shorten, C., and Khoshgoftaar, T. M. 2019. A survey on image data augmentation for deep learning. *Journal of big data* 6(1):1–48.

Teh, Y. W., and Hinton, G. E. 2000. Rate-coded restricted boltzmann machines for face recognition. *Advances in neural information processing systems* 13.

United Nations. 2021. International day of sign languages 23 september.

Valli, C., and Lucas, C. 2000. *Linguistics of American sign language: An introduction*. Gallaudet University Press.

Yadav, S. S., and Jadhav, S. M. 2019. Deep convolutional neural network based medical image classification for disease diagnosis. *Journal of Big Data* 6(1):1–18.