Autoencoding Language Model Based Ensemble Learning for Commonsense Validation and Explanation

Ngo Quang Huy, Tu Minh Phuong, Ngo Xuan Bach Department of Computer Science, Posts and Telecommunications Institute of Technology, Hanoi, Vietnam ngoquanghuy19991p@gmail.com; {phuongtm,bachnx}@ptit.edu.vn

Abstract

An ultimate goal of artificial intelligence is to build computer systems that can understand human languages. Understanding commonsense knowledge about the world expressed in text is one of the foundational and challenging problems to create such intelligent systems. As a step towards this goal, we present in this paper ALMEn, an Autoencoding Language Model based Ensemble learning method for commonsense validation and explanation. By ensembling several advanced pre-trained language models including RoBERTa, DeBERTa, and ELECTRA with Siamese neural networks, our method can distinguish natural language statements that are against commonsense (validation subtask) and correctly identify the reason for making against commonsense (explanation selection subtask). Experimental results on the benchmark dataset of SemEval-2020 Task 4 show that our method outperforms state-of-the-art models, reaching 97.9% and 95.4% accuracies on the validation and explanation selection subtasks, respectively.

1 Introduction

Natural language understanding (NLU) is a longstanding goal of artificial intelligence. To understand natural languages, computer systems need to have the ability to capture not only the semantic of text but also the commonsense knowledge expressed in the languages. Existing studies on commonsense understanding usually test computer systems whether they are equipped with commonsense knowledge in dealing with language processing tasks (Cui et al., 2020; Mihaylov et al., 2018; Ostermann et al., 2018; Talmor et al., 2019; Wang et al., 2018; Zellers et al., 2018; Zhang et al., 2017). Little work has been conducted to directly evaluate commonsense validation, where the lack of annotated datasets is one of the main reasons.

To promote research in commonsense understanding and related areas, SemEval-2020, the International Workshop on Semantic Evaluation, devotes Task 4 for commonsense validation and explanation (Wang et al., 2020). The aim of the task is to directly test whether a computer system can distinguish natural language statements, that make sense from those that do not, and propose the suitable explanation. The task consists of three subtasks: validation, explanation selection, and explanation generation, in which the computer system need to identify the against-commonsense statement among similar ones, to choose the best explanation for the nonsensical¹ statement among several provided options, and to generate a reasonable explanation automatically, respectively.

In this paper, we focus on the first two subtasks, i.e. the validation subtask and the explanation selection subtask. As illustrated in Figure 1, the input of the first subtask consists of two statements expressed in similar words. Among them, one statement is in commonsense and the other is not, and a system need to identify the against-commonsense one. In the second subtask, the system is provided with an against-commonsense statement and three

¹Words "commonsense" (against-commonsense) and "sensical" (non-sensical) are used interchangeably in this paper.

1. The validation subtask
Input: two statements
S ₁ : John put an elephant into the fridge
S ₂ : John put a turkey into the fridge
Output : the against-commonsense statement (S_1 in this case)
2 The explanation selection subtask

2. The explanation selection subtask
Input: an against-commonsense statement and three explanation options
S: John put an elephant into the fridge
O₁: An elephant is much bigger than a fridge
O₂: Elephants are usually white while fridges are usually white
O₃: An elephant cannot eat a fridge
Output: the correct reason for the statement (O₁ in this case)

Figure 1: Commonsense validation and explanation selection subtasks (Wang et al., 2020).

explanation options, and the goal is to select the correct reason for the statement.

Various methods have been introduced to deal with the commonsense validation and explanation selection subtasks. Most of them leverage Autoencoding Language Models (ALMs) pre-trained on a huge amount of plain text to capture knowledge about the world expressed in the text (Liu et al., 2020a; Srivastava et al., 2020; Wang et al., 2020; Xing et al., 2020; Zhang et al., 2020; Zhao et al., 2020). The advantage of ALMs is that it can model bidirectional contexts by reconstructing the original text from the corrupted input ([MASK]) in some way. With the availability of pre-trained language models, this approach can directly develop models for commonsense validation and explanation from annotated training datasets. To improve the performance, some works proposed to exploit external knowledge bases, which contain explicit and structured knowledge (Zhang et al., 2020; Zhao et al., 2020), in addition to unstructured text.

Here, we present an ensemble learning method for commonsense validation and explanation selection subtasks. Our key idea is to build multiple models using different pre-trained ALMs, which are then trained further on a closely related task. Each single model employs a Siamese neural network, which uses the same weights while working simultaneously on two or three different input vectors to compute comparable output vectors. The final decision is the weighted combination of single systems' outputs where the weights are optimized using differential evolution search. We empirically verify the effectiveness of the proposed method on the benchmark dataset of SemEval-2020 Task 4. Experimental results show that our method outperforms existing models including methods that utilize external knowledge bases.

The rest of this paper is organized as follows. Section 2 describes related work. Section 3 introduces our proposed method for commonsense validation and explanation. Experimental setup and results are presented in Sections 4 and 5, respectively. Finally, Section 6 concludes the paper and discusses future work.

2 Related Work

This section describes related work on autoencoding language models and existing methods for commonsense validation and explanation selection.

Autoencoding Language Models (ALMs). Unlike autoregressive language models which aim to predict data from the past input (unidirectional), autoencoding language models can capture both left and right contexts by reconstructing the original sentence from the corrupted input. ALMs are pretrained on a huge amount of plain text to build bidirectional representations of the whole sentences. They can be fine-tuned and achieve state-of-the-art results on many natural language processing tasks, including sentence classification, token classification, text generation, and question answering (Clark et al., 2020; Devlin et al., 2019; He et al., 2021; Liu et al., 2019). Here, we give a brief review of notable ALMs, including BERT, RoBERTa, DeBERTa, and ELECTRA.

Introduced by Devlin et al. (Devlin et al., 2019), BERT (<u>B</u>idirectional <u>Encoder Representations from <u>T</u>ransformers) is a typical ALM. The key idea of BERT is using a deep bidirectional Transformer (Vaswani et al., 2017), which allows the model to fuse the left and the right context of token representations. The model is pre-trained with two objectives: 1) the masked language model objective (Taylor, 1953), which reconstructs the original vocabulary of the masked tokens from the input; and 2) the next sentence prediction task, which predicts whether a sentence B is actually the next sentence that follows a sentence A in a monolingual corpus.</u> RoBERTa (Robustly optimized BERT approach), proposed by Liu et al. (Liu et al., 2019), uses the same architecture of BERT but it modifies hyperparameters, removes the next sentence prediction pre-training objective, and trains with much larger mini-batches and learning rates. Besides, there are other modifications such as using dynamic masking (tokens are masked differently at each epoch) and a larger byte-level with byte-pair encoding (Sennrich et al., 2016). Following the success of BERT and RoBERTa, He et al. (He et al., 2021) present DeBERTa (Decoding-enhanced BERT with disentangled attention), that improves the BERT and RoBERTa models using a disentangled attention mechanism and an enhanced mask decoder. Unlike BERT, RoBERTa, and DeBERTa which are masked language models, ELECTRA (Efficiently Learning an Encoder that Classifies Token Replacements Accurately) (Clark et al., 2020) uses a more sampleefficient pre-training task called replaced token detection. The model corrupts the input by replacing some tokens with plausible alternatives sampled from a small generator network, and the pre-training objective is predicting whether each token in the corrupted input was replaced by a generator sample or not

Methods for Commonsense Validation and Ex-Existing methods for commonsense planation. validation and explanation selection usually utilize ALMs such as BERT (Devlin et al., 2019), RoBERTa (Liu et al., 2019), and ALBERT (Lan et al., 2020), which are adopted by fine-tuning on the training set of two subtasks. Xing et al. (Xing et al., 2020) with IIE-NLP-NUT, Srivastava et al. (Srivastava et al., 2020) with Solomon, Liu et al. (Liu et al., 2020a) with LMVE, Saeedi et al. (Saeedi et al., 2020) with CS-NLP, Dash et al. (Dash et al., 2020) with CS-NET, Doxolodeo and Mahendra (Doxolodeo and Mahendra, 2020) with UI, and Teo (Teo, 2020) with TR, are examples of such methods, among the others. Some of them are intermediate pre-trained on Natural Language Inference (NLI) datasets before fine-tuning. Zhang et al. (Zhang et al., 2020) and Zhao et al. (Zhao et al., 2020) propose to exploit external structured knowledge bases in addition to unstructured text. Their systems, CN-HIT-IT.NLP and ECNU-SenseMaker, achieve the best results on the dataset of SemEval2020 Task 4. While the former system enhances the language representations of the text by injecting relevant triples from the ConceptNet (Speer et al., 2017) to build a knowledge-rich sentence tree, the later one integrates knowledge from ConceptNet using a knowledge-enhanced graph attention network.

Perhaps the most closely related work to ours are the methods of Liu (Liu, 2020) and Mohammed and Abdullah (Mohammed and Abdullah, 2020). Both of them use ensemble learning of pre-trained language models for commonsense validation and explanation. The proposed method in this paper, however, is different from those methods in some aspects. First, we utilize Siamese networks, which use the same weights while working simultaneously on multiple different input vectors, and therefore, are efficient to compare similar vectors. Second, we carefully select single models to ensemble, which have different characteristics and will be shown to be non-complete-overlapping in experiments. Finally, we use differential evolution search to optimize the weights of the ensemble model instead of using simple voting techniques. Experimental results show that our model outperforms those methods by large margins.

3 Method

3.1 Method Overview

The general idea of our approach is to build an ensemble model from several single ones. The single models share the same architecture but use different autoencoding language models (ALMs). Figure 2 shows the architecture of a single model for the commonsense validation subtask with three main components: input reconstruction, autoencoding language models with intermediate pre-training, and Siamese network.

- **Input reconstruction**: input statements are first reconstructed by adding more information and special tokens.
- ALMs with intermediate pre-training: modified statements are then fed into ALMs, which have been pre-trained on a huge amount of raw text and tuned (intermediate pre-trained) on Multi-genre Natural Language Inference (MNLI) dataset (Williams et al., 2018).

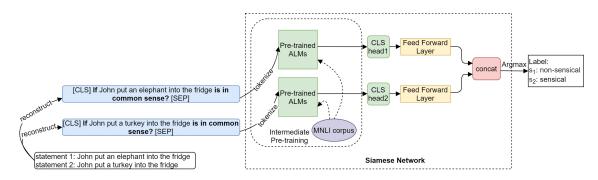


Figure 2: The architecture of single models.

• Siamese network: ALMs are integrated into a Siamese network, which contains two parameter-sharing similar subnets corresponding to two input statements. The output of the Siamese network is used to decide which statement is sensical, and therefore, which one is non-sensical.

Note that the single models for the explanation selection subtask also share this architecture except that they use three inputs for explanation candidates instead of two inputs for statements.

3.2 Input Reconstruction

Instead of just tokenizing each input sentence (statement or explanation option) and adding special tokens [CLS] and [SEP] at the very beginning and at the end of it, we reconstruct the sentence by adding additional context. Additional context, which can be thought of as a task descriptor given to the model, can define the task, help the language models to extract more detailed information of the commonsense so the model could understand the semantics of input sequences. This type of trick has been utilized widely since the introduction of BERT (Devlin et al., 2019). For commonsense validation and explanation selection, it is also used in IIE-NLP-NUT of Xing et al. (Xing et al., 2020).

In the first subtask, our system is required to find out the statement that is against commonsense from two given statements. We propose transforming an input statement S_i into the following retrieval based format: [CLS] If S_i is in common sense? [SEP], where $i \in \{1, 2\}$. For example, the statement "John put an elephant into the fridge" will become [CLS] If John put an elephant into the fridge is in common sense? [SEP]. In the second subtask, the mission is to select the most reasonable explanation from three given options to interpret for a false statement. We propose concatenating the false statement with each explanation option by a connector so that the final format of the input sequence like: [CLS] S_f does not make sense because O_j [SEP], where S_f denotes the false statement, O_j is an option, and $j \in \{1, 2, 3\}$. For example, with the false statement "John put an elephant into the fridge" and the explanation option "An elephant is much bigger than a fridge", we will have the input as follows: [CLS] John put an elephant into the fridge does not make sense because An elephant is much bigger than a fridge [SEP].

3.3 ALMs with Intermediate Pre-training

Any autoencoding language model (ALM) can be used in our single models. In this work, to create an effective ensemble model, we build three single models with RoBERTa, DeBERTa, and ELEC-TRA. RoBERTa (Liu et al., 2019) is a good choice for NLU tasks because it is built on BERT with some contributions to the amount of data and removing the next sentence prediction pre-training objective, which helps the model focus on language understanding. In fact, RoBERTa has been chosen in several systems for commonsense validation and explanation (Srivastava et al., 2020; Xing et al., 2020). DeBERTa (He et al., 2021) gives a solution for the disadvantage of self-attention mechanism (lacking a natural way to encode word position information) by using two vectors, which encode content and position respectively, instead of one vector that is the sum of word embedding and position embedding in BERT architecture. At the time of conducting this research, DeBERTa achieves the best results on many NLU tasks (He et al., 2021). Unlike BERT-based architectures such as RoBERTa and DeBERTa, which are pre-trained with the Masked Language Model (MLM) objective, ELECTRA (Clark et al., 2020) uses a different approach. Instead of masking a subset of tokens in the input, ELECTRA corrupts it by replacing some tokens with plausible alternatives sampled from a generator network. A discriminator network is then trained to predict whether each token in the corrupted input was replaced or not. This kind of pre-training is more efficient than the MLM objective because the task can be defined over all input tokens.

ALMs are pre-trained on massive, open-domain text corpora to understand the language and to capture world knowledge. Usually, a pre-trained language model is directly fine-tuned on training datasets to perform NLP classification tasks. A method to improve the classification performance is training the language model on an intermediate task before fine-tuning it on the downstream target task. So before adopting pre-trained ALMs on commonsense validation and explanation selection, we conduct intermediate pre-training on the commonsense corpus MNLI (Williams et al., 2018), which helps our model understands both the language and commonsense better.

3.4 Siamese Network

Let $(\mathbf{s}_1, \mathbf{s}_2)$ denote a pair of input statements. As illustrated in Figure 2, the Siamese network computes an output label as follows²:

$$\mathbf{c}_i = ALM(\mathbf{s}_i), score_i = FFN(\mathbf{c}_i),$$

 $\mathbf{x} = (score_1, score_2), label = Argmax(\mathbf{x}),$

where \mathbf{c}_i is the representations of the [CLS] token and $score_i$ denotes the estimated sensical score for statement \mathbf{s}_i (i = 1, 2); ALM(\cdot) is the pre-trained autoencoding language model; FFN(\cdot) indicates the feed forward network layer; and *label* is the predicted index of the sensical statement.

Let y denote the true index of the sensical statement, we define the loss functions for a single training sample and for a batch of samples as follows:

r 1)

$$\begin{split} \mathcal{L}(\mathbf{x}, y) &= -\log(\frac{\exp(\mathbf{x}[y])}{\sum_{i} \exp(\mathbf{x}[i])}) \\ &= -\mathbf{x}[y] + \log(\sum_{i} \exp(\mathbf{x}[i])), \text{and} \\ \mathcal{L}(\mathbf{X}, \mathbf{y}) &= \frac{1}{N} \sum_{j=1}^{N} \mathcal{L}(\mathbf{X}[j], \mathbf{y}[j]), \end{split}$$

where N denotes the batch size and $\mathbf{X}[j]$ and $\mathbf{y}[j]$ are the concatenation vector of the predicted sensical scores and the true index of the j^{th} sample. The parameters of single models are updated for each training batch.

3.5 Ensemble Learning

Figure 3 illustrates our ensemble learning model for the commonsense validation subtask. Two (reconstructed) input statements are fed into three single models, which use a Siamese network consisting of an ALM with intermediate pre-training followed by a feed forward network. The outputs of single models are then ensembled to produce the final prediction.

Let \mathbf{x}_1 , \mathbf{x}_2 , and \mathbf{x}_3 denote the outputs (concatenation vectors) of single models using RoBERTa, De-BERTa, and ELECTRA, respectively, the output \mathbf{x} of the ensemble model can be computed as follows:

$$\mathbf{x} = w_1 \mathbf{x}_1 + w_2 \mathbf{x}_2 + w_3 \mathbf{x}_3,$$

where w_i (i = 1, 2, 3) are real numbers (weights) which measure the contribution of single models. Recall that \mathbf{x}_i and \mathbf{x} are two-dimensional vectors consisting of two real numbers which estimate the sensical scores of input statements. The commonsense statement is then picked up through an Argmax operation, and therefore, the other statement is against-commonsense. To find the best values of weights w_i (i = 1, 2, 3), we utilize differential evolution search (Storn and Price, 1997), a stochastic population based method for global optimization problems. In our experiments w_i (i = 1, 2, 3) were optimized using the development set.

The ensemble model for the explanation selection subtask is the same as the model shown in Figure 3 except that it has three inputs for explanation options instead of two inputs for statements.

²For notation, we denote vectors with bold lower-case, matrices with bold upper-case, and scalars with italic lower-case.

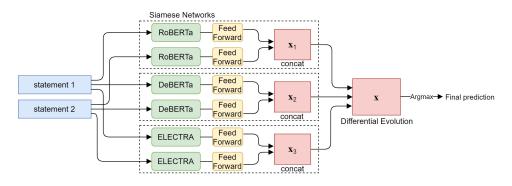


Figure 3: Our proposed ensemble learning model.

Table 1: Statistical information of SemEval-2020 Task 4 dataset (Wang et al., 2020)

	Train	Dev	Test		
Number of samples	10,000	997	1,000		
Average length					
Sensical statements	7.67	7.12	7.25		
Non-sensical Statements	7.69	7.16	7.36		
Correct Reasons	8.13	7.96	8.09		
Confusing Reasons	7.80	7.14	7.29		

4 Experimental Setup

4.1 Data and Evaluation Method

We conducted experiments using the benchmark dataset of SemEval-2020 Task 4. As shown in Table 1, the dataset consists of 11,997 data samples, divided into training/development/test subsets with 10,000/997/1,000 samples, respectively. Each sample contains a pair of sensical and non-sensical statements (for the validation subtask) and three reasons which explain why the non-sensical statement does not make sense (for the explanation selection subtask). One of the three reasons is correct while the others are confusing. The average length of different types of sentences in the dataset can also be found in Table 1.

For both the validation and explanation selection subtasks, systems were evaluated using accuracy on the test set. The training and development sets were used to train the systems and tune parameters, respectively.

4.2 Network Training

Our models were implemented in PyTorch³ using Huggingface's Transformers⁴, an open source library that provides thousands of pre-trained models to perform NLU/NLG tasks. Along with that, we also used Differential Evolution API provided by SciPy⁵, an open source library for scientific computing. We set the batch size to 32, 8, 24 for RoBERTa, DeBERTa, and ELECTA, respectively as they have varying number of parameters. The max sequence length was tuned in [30, 40, 50, 60, 80, 100] for all single models and the best value was 50 for both Our models were trained using the subtasks. AdamW optimizer (Loshchilov and Hutter, 2019), a stochastic optimization method that modifies the typical implementation of weight decay in the Adam optimizer (Kingma and Ba, 2015) by decoupling weight decay from the gradient update. The epsilon and weight decay were set to default values in Py-Torch, i.e. 1e-8 and 1e-2, respectively. The learning rate was tuned in [1e-5, 1.5e-5, 2e-5, 3e-5, 5e-5, 1e-4] with a linear warm up schedule in which the number of warm up steps was equal to 10% of the number of training steps. To reduce overfitting, we also added dropout with a dropout rate of 0.1 to all hidden layers. We trained our models for 10 epochs and tuned on the development set. The final values of the hyperparameters are shown in Table 2.

4.3 Models to Compare

We conducted experiments to compare our proposed models (ensemble model and three single ones with

³https://pytorch.org/

⁴https://huggingface.co/transformers/

⁵https://www.scipy.org/

Table 2: Final	values of t	the hyperparameters	5

Hyperparameter	Value
	32 (RoBERTa)
Batch sizes	8 (DeBERTa)
	24 (ELECTRA)
Maximal sequence length	50
Dropout rate	0.1
#epochs	10
Learning rate	1 <i>e</i> -4
Weight decay coefficient	1 <i>e</i> -2
Bounds of search space	[0.0:1.0]
#iterations of DE search	10,000
Relative tolerance	1 <i>e</i> -7

RoBERTa⁶, DeBERTa⁷, and ELECTRA⁸, respectively) and existing models (four best models on the dataset of SemEval-2020 Task 4, including CN-HIT-IT.NLP (Zhang et al., 2020), ECNU (Zhao et al., 2020), IIE-NLP-NUT (Xing et al., 2020), and Solomon (Srivastava et al., 2020); two ensemble models QiaoNing (Liu, 2020) and JUST (Mohammed and Abdullah, 2020)). Table 3 summarizes the models and their properties.

5 Experimental Results

5.1 Ensemble Model vs. Single Models

We first conducted experiments to compare our ensemble model (ALMEn) with the single models. The purpose of these experiments are two-fold: (1) to investigate the performance of the single models with different ALMs; and (2) to evaluate the performance of the ensemble model in comparison with the single models. Tables 4 and 5 show experimental results of our models on the commonsense validation and explanation selection subtasks, respectively. For both subtasks, the model with De-BERTa achieved the best results among the three single ones, 96.7% on validation and 94.2% on explanation selection. The above results are reasonable because DeBERTa is one of the latest models which has been shown to be better than other ALMs including RoBERTa and ELECTRA on many NLP tasks (He et al., 2021). As expected, ALMEn outperformed all three single models by large margins. ALMEn achieved 97.9% accuracy on the validation subtask and 95.4% accuracy on the explanation selection subtask, which improved 1.2% compared with the best single models in both subtasks.

5.2 Ensemble Model vs. Existing Systems

Next, we compared our ensemble model with existing systems on commonsense validation and explanation selection subtasks. For existing systems, we used the results published in their papers, which used the same training/development/test split of the SemEval-2020 Task 4 dataset. As showed in Tables 6 and 7, ALMEn outperformed the best existing models on both subtasks. For the first subtask, ALMEn improved 0.9% and 1.2% compared with the best models CN-HIT-IT.NLP and ECNU-SenseMaker, respectively. For the second one, AL-MEn also improved 0.4% and 0.6% in comparison with ECNU-SenseMaker and CN-HIT-IT.NLP. We also note that both CN-HIT-IT.NLP and ECNU-SenseMaker exploits external knowledge sources, i.e. ConceptNet, in addition to pre-trained language models. Compared with existing ensemble models, i.e. QiaoNing and JUST⁹, our model even outperformed by larger margins, 2.0% in the first subtask and 4.6% in the second one.

5.3 Contribution of Single Models

We also investigate the contribution of the single models to the success of ALMEn by looking more closely on the overlap of their results on the test set. Figure 4 shows Venn diagrams illustrating the overlap of the single models on two subtasks. Each section of the diagram for a subtask contains two numbers in the format $\alpha|\beta$, where α denotes the number of the test samples correctly classified by the only related single models, and β is the number of the test samples among them correctly predicted

⁶We used the pre-trained model of Facebook. Available at: https://github.com/pytorch/fairseq/blob/master/examples/roberta

⁷We used the pre-trained model of Microsoft. Available at: https://github.com/microsoft/DeBERTa

⁸We used the pre-trained model of Hugging Face. Available at: https://huggingface.co/ynie/ electra-large-discriminator-snli_mnli_ fever_anli_R1_R2_R3-nli

⁹JUST only shows the result on the validation subtask.

#	Model	Pre-trained LMs	Properties			
	Our proposed models					
1	Single-RoBERTa	RoBERTa	- Input reconstruction			
2	Single-DeBERTa	DeBERTa	- Intermediate pre-training			
3	Single-ELECTRA	ELECTRA	- Siamese network			
4	ALMEn	Ensemble (RoBERTa,	- Differential evolution search			
4		DeBERTa, ELECTRA)	- Differential evolution search			
	Existing models					
5	CN-HIT-IT.NLP	K-BERT (Liu et al., 2020b)	- Knowledge from ConceptNet			
6	ECNU		- Knowledge from ConceptNet			
0	ECNU		- Graph attention network			
7	IIE-NLP-NUT	RoBERTa	- Input reconstruction			
/	IIL-INLF-INU I	RODERTa	- Intermediate pre-training			
8	Solomon	RoBERTa				
9	OiseNing	Ensemble (RoBERTa,	Weighted sum			
9	QiaoNing	BERT, ALBERT, XLNet)	- Weighted sum			
10	JUST	Ensemble (RoBERTa,	- Voting			
10	1001	BERT, ALBERT, XLNet)	- voung			

Table 3: Our proposed models and existing models to be compared

Table 4: Results of the proposed models on the validation subtask

#	Model	Accuracy(%)
1	Single-RoBERTa	95.9
2	Single-DeBERTa	96.7
3	Single-ELECTRA	92.6
4	ALMEn	97.9
	Human	99.1

Table 5: Results of the proposed models on the explanation selection subtask

#	Model	Accuracy(%)
1	Single-RoBERTa	92.4
2	Single-DeBERTa	94.2
3	Single-ELECTRA	92.8
4	ALMEn	95.4
	Human	97.8

by ALMEn. For example, 4|2 on the left diagram means that there were 4 test samples correctly classified by RoBERTa model (incorrectly classified by DeBERTa and ELECTRA models), and only 2 of them were predicted correctly by ALMEn. 93|91 on the left diagram indicates that there were 93 test samples correctly classified by RoBERTa and DeBERTa models (incorrectly classified by ELECTRA model), and only 91 of them were predicted correctly by ALMEn.

Let A, B, and C denote the subsets of the test samples that were classified accurately by all the three single models, only two single models, and only one single model, respectively. It is straightforward to see that in both subtasks ALMEn gave correct answers for all samples in A. The next observation is that ALMEn predicted correctly almost all of samples in B (115 of 121 for validation; 58 of 58 for explanation selection). These results show that our ensemble model also reflects the majority voting strategy, a key principle of ensemble learning. Furthermore, ALMEn also dealt well with many samples in C (12 of 21 for validation; 12 of 26 for explanation selection). The fact that all three models contributed correct samples in C proves their important role in the ensemble model.

6 Conclusion

We have presented in this paper an ensemble learning method for commonsense validation and expla-

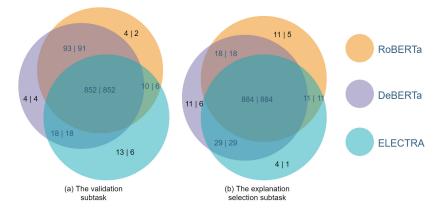


Figure 4: The overlap of single models on the test set.

Table 6: ALMEn vs. existing systems on the validation subtask (KB stands for knowledge base and En means ensemble learning)

#	Model	Acc(%)	KB?	En?
	Human	99.1		
4	(Our) ALMEn	97.9	No	Yes
5	CN-HIT-IT.NLP	97.0	Yes	No
6	ECNU	96.7	Yes	No
7	IIE-NLP-NUT	96.4	No	No
8	Solomon	96.0	No	No
9	QiaoNing	95.9	No	Yes
10	JUST	89.1	No	Yes

nation selection. By utilizing multiple autoencoding language models with Siamese neural networks, our method outperformed state-of-the-art models on the benchmark dataset of SemEval-2020 Task 4. Without using any external knowledge source, our method is easy to adapt to other languages. We plan to investigate autoencoding language model based ensemble learning for other natural language processing tasks, including sentence classification and sequence labeling, among the others.

References

- Clark, K., Luong, M.T., Le, Q.V., Manning, C.D. 2020. ELECTRA: Pre-Training Text Encoders as Discriminators Rather than Generators. In *Proceedings of ICLR*.
- Cui, L., Wu, Y., Liu, S., Zhang, Y., Zhou, M. 2020. Mu-Tual: A Dataset for Multi-Turn Dialogue Reasoning. In *Proceedings of ACL*, pages 1406–1416.

Table 7: ALMEn vs. existing systems on the explanation selection subtask (KB stands for knowledge base and En means ensemble learning)

#	Model	Acc(%)	KB?	En?
	Human	97.8		
4	(Our) ALMEn	95.4	No	Yes
6	ECNU	95.0	Yes	No
5	CN-HIT-IT.NLP	94.8	Yes	No
7	IIE-NLP-NUT	94.3	No	No
8	Solomon	94.0	No	No
9	QiaoNing	90.8	No	Yes
10	JUST	-	-	Yes

- Dash, R.S., Routray, S., Varshney, P., Modi, A. 2020. CS-NET at SemEval-2020 Task 4: Siamese BERT for ComVE. In *Proceedings of SemEval*, pages 501–506.
- Devlin, J., Chang, M.W., Lee, K., Toutanova, K. 2019. BERT: Pre-training of Deep Bidirectional Transformers for Language Understanding. In *Proceedings of NAACL-HLT*, pages 4171–4186.
- Doxolodeo, K., Mahendra, R. 2020. UI at SemEval-2020 Task 4: Commonsense Validation and Explanation by Exploiting Contradiction. In *Proceedings of SemEval*, pages 614–619.
- He, P., Liu, X., Gao, J., Chen, W. 2021. DeBERTa: Decoding-Enhanced BERT with Disentangled Attention. In *Proceedings of ICLR*.
- Kingma, D., Ba, J. 2015. Adam: A Method for Stochastic Optimization. In *Proceedings of ICLR*.
- Lan, Z., Chen, M., Goodman, S., Gimpel, K., Sharma, P., Soricut, R. 2020. ALBERT: A Lite BERT for Selfsupervised Learning of Language Representations. In *Proceedings of ICLR*.
- Liu, Y., Ott, M., Goyal, N., Du, J., Joshi, M.,

Chen, D., Levy, O., Lewis, M., Zettlemoyer, L., Stoyanov, V. 2019. RoBERTa: A Robustly Optimized BERT Pretraining Approach. *arXiv* preprint *arXiv*:1907.11692v1.

- Liu, S., Guo, Y., Li, B., Ren, F. 2020a. LMVE at SemEval-2020 Task 4: Commonsense Validation and Explanation using Pretraining Language Model. In *Proceedings of SemEval*, pages 562–568.
- Liu, W., Zhou, P., Zhao, Z., Wang, Z., Ju, Q., Deng, H., Wang, P. 2020b. K-BERT: Enabling Language Representation with Knowledge Graph. In *Proceedings of* AAAI, pages 2901–2908.
- Liu, P. 2020. QiaoNing at SemEval-2020 Task 4: Commonsense Validation and Explanation System Based on Ensemble of Language Model. In *Proceedings of SemEval*, pages 415–421.
- Loshchilov, I., Hutter, F. 2019. Decoupled Weight Decay Regularization. In *Proceedings of ICLR*.
- Mihaylov, T., Clark, P., Khot, T., Sabharwal, A. 2018. Can a Suit of Armor Conduct Electricity? A New Dataset for Open Book Question Answering. In *Proceedings of EMNLP*, pages 2381–2391.
- Mohammed, R., Abdullah, M. 2020. TeamJUST at SemEval-2020 Task 4: Commonsense Validation and Explanation Using Ensembling Techniques. In *Proceedings of SemEval*, pages 594–600.
- Ostermann, S., Roth, M., Modi, A., Thater, S., Pinkal, M. 2018. SemEval-2018 Task 11: Machine Comprehension Using Commonsense Knowledge. In *Proceedings SemEval*, pages 747–757.
- Saeedi, S., Panahi, A., Saeedi, S., C Fong, A. 2020. CS-NLP Team at SemEval-2020 Task 4: Evaluation of State-of-the-Art NLP Deep Learning Architectures on Commonsense Reasoning Task. In *Proceedings of SemEval*, pages 507–515.
- Sennrich, R., Haddow, B., Birch, A. 2016. Neural Machine Translation of Rare Words with Subword Units. In *Proceedings of ACL*, pp. 1715–1725.
- Speer, R., Chin, J., Havasi, C. 2017. ConceptNet 5.5: An Open Multilingual Graph of General Knowledge. In *Proceedings of AAAI*, pages 4444–4451.
- Srivastava, V., Kumar Sahoo, S., Hyang Kim, y., Rohit, R.r, Raj, M., Jaiswal, A. 2020. Team Solomon at SemEval-2020 Task 4: Be Reasonable: Exploiting Large-scale Language Models for Commonsense Reasoning. In *Proceedings of SemEval*, pages 585–593.
- Storn, R., Price, K. 1997. Differential Evolution a Simple and Efficient Heuristic for Global Optimization over Continuous Spaces. Journal of Global Optimization, volume 11, pages 341–359.
- Talmor, A., Herzig, J., Lourie, N., Berant, J. 2019. CommonsenseQA: A Question Answering Challenge Targeting Commonsense Knowledge. In *Proceedings of NAACL-HLT*, pages 4149–4158.

- Taylor, W.L. 1953. Cloze Procedure: A New Tool for Measuring Readability. Journalism Bulletin, volume 30, number 4, pages 415–433.
- Teo, D. 2020. TR at SemEval-2020 Task 4: Exploring the Limits of Language-model-based Common Sense Validation. In *Proceedings of SemEval*, pages 601–608.
- Vaswani, A., Shazeer, N., Parmar, N., Uszkoreit, J., Jones, J., Gomez, A.N., Kaiser, L., Polosukhin, I. 2017. Attention is all you need. In *Proceedings of NIPS*, pages 6000–6010.
- Wang, S., Durrett, G., Erk, K. 2018. Modeling Semantic Plausibility by Injecting World Knowledge. In *Proceedings of NAACL-HLT*, pages 303–308.
- Wang, C., Liang, S., Jin, Y., Wang, Y., Zhu, X., Zhang, Y. 2020. SemEval-2020 Task 4: Commonsense Validation and Explanation. In *Proceedings of SemEval*, pages 307–321.
- Williams, A., Nangia, N., Bowman, S. 2018. A Broad-Coverage Challenge Corpus for Sentence Understanding through Inference. In *Proceedings of NAACL-HLT*, pages 1112–1122.
- Xing, L., Xie, Y., Hu, Y., Peng, W. 2020. IIE-NLP-NUT at SemEval-2020 Task 4: Guiding PLM with Prompt Template Reconstruction Strategy for ComVE. In *Proceedings of SemEval*, pages 346–353.
- Zellers, R., Bisk, Y., Schwartz, R., Choi, Y. 2018. SWAG: A Large-Scale Adversarial Dataset for Grounded Commonsense Inference. In *Proceedings of EMNLP*, pages 93–104.
- Zhang, S., Rudinger, R., Duh, K., Van Durme, B. 2017. Ordinal Common-sense Inference. Transactions of the Association for Computational Linguistics, volume 5, pages 379–395.
- Zhang, Y., Lin, J., Fan, Y., Jin, P., Liu, Y., Liu, B. 2020. CN-HIT-IT.NLP at SemEval-2020 Task 4: Enhanced Language Representation with Multiple Knowledge Triples. In *Proceedings of SemEval*, pages 494–500.
- Zhao, Q., Tao, S., Zhou, J., Wang, L., Lin, X. 2020. ECNU-SenseMaker at SemEval-2020 Task 4: Leveraging Heterogeneous Knowledge Resources for Commonsense Validation and Explanation. In *Proceedings* of SemEval, pages 401–410.