Safe Reinforcement Learning via Shielding under Partial Observability

Steven Carr,¹ Sebastian Junges, ² Nils Jansen² Ufuk Topcu,¹

¹ The University of Texas at Austin ² Radboud University, Nijmegen, The Netherlands

Abstract

Safe exploration is a common problem in reinforcement learning (RL) that aims to prevent agents from making disastrous decisions while exploring their environment. A family of approaches to this problem assume domain knowledge in the form of a (partial) model of this environment to decide upon the safety of an action. A so-called shield forces the RL agent to select only safe actions. However, for adoption in various applications, one must look beyond enforcing safety and also ensure the applicability of RL with good performance. We extend the applicability of shields via tight integration with state-of-the-art deep RL, and provide an extensive, empirical study in challenging, sparse-reward environments under partial observability. We show that a carefully integrated shield ensures safety and can improve the convergence rate and final performance of RL agents. We furthermore show that a shield can be used to bootstrap state-of-the-art RL agents: they remain safe after initial learning in a shielded setting, allowing us to disable a potentially too conservative shield eventually.

1 Introduction

Reinforcement learning (RL) (Sutton and Barto 1998) is a technique for decision-making in uncertain environments. An *RL agent* explores its environment by taking *actions* and perceiving feedback signals, usually *rewards* and *observations* on the system state. With success stories such as AlphaGo (Silver et al. 2016) RL nowadays reaches into areas such as robotics (Kober, Bagnell, and Peters 2013) or autonomous driving (Sallab et al. 2017).

A significant limitation of RL in safety-critical environments is the high cost of failure. An RL agent explores the effects of actions – often selected randomly, such as in stateof-the-art policy-gradient methods (Peters and Schaal 2006) – and will thus inevitably select actions that potentially cause harm to the agent or its environment. Thus, typical applications for RL are games (Mnih et al. 2013) or assume the ability to learn on high-fidelity simulations of realistic scenarios (Tao et al. 2019). The problem of *unsafe exploration* has triggered research on the *safety* of RL (Garcia and Fernández 2015). Safe RL may refer to (1) changing ("*engineering*") the reward function (Laud and DeJong 2003) to encourage the agent to choose safe actions, (2) adding a second cost function ("*constraining*") (Moldovan and Abbeel 2012), or (3) blocking ("*shielding*") unsafe actions at runtime (Alshiekh et al. 2018). This paper falls into the last category.

Safe RL in partially observable environments suffers from uncertainty both in the agent's actions and perception. Such problems, typically modeled as partially observable Markov decision processes (POMDPs) (Kaelbling, Littman, and Cassandra 1998), require histories of observations to extract a sufficient understanding of the environment. Recent deep RL approaches for POMDPs, including those that employ recurrent neural networks (Hausknecht and Stone 2015; Wierstra et al. 2007), learn from these histories and can generate high-quality policies with sufficient data. However, these approaches do not guarantee safety during or after learning. While shielding for Markov decision processes (MDPs) is rather well-studied (Könighofer et al. 2017; Alshiekh et al. 2018; Fulton and Platzer 2018; Bouton et al. 2019), there isto the best of our knowledge-no approach that integrates shielding with deep RL.

We contribute a thorough study, implementation, and experimental evaluation on integrating state-of-the-art RL for POMDPs with shields. We demonstrate effects and insights using several typical examples and provide detailed information on RL performance as well as videos showing the exploration and training process. In particular, we integrate various RL algorithms from Tensorflow (Guadarrama et al. 2018) with a shield that guarantees safety regarding so-called reach-avoid specifications, a special case of temporal logic constraints (Pnueli 1977). The computation of the shields is based on satisfiability solving (Junges, Jansen, and Seshia 2021) and requires only a *partial model of the environment*. Specifically, we need to know all potential transitions in the POMDP, while probabilities and rewards may remain unspecified (Raskin et al. 2007).

Approach. Fig. 1 shows the outline of the safe RL setting. The gray box shows a typical RL procedure. The environment in the partially observable setting is described by a POMDP model that may not be fully known. A *shield* in this setting (implicitly) requires access to a form of *state estimation* to account for a *safety specification*. This estimator uses the *partial model* of the environment to track in which states the model may be, based on the observed history. We see the shield and the state estimator as two knowledge interfaces

Copyright © 2023, Association for the Advancement of Artificial Intelligence (www.aaai.org). All rights reserved.

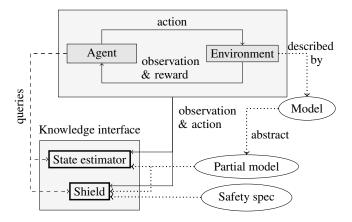


Figure 1: Safe RL with two knowledge interfaces for the agent: A state estimator and a shield, based on a partial model of the environment.

for the agent that may be used in conjunction or separately. A shield may be too conservative and overly protective, and therefore restrict the performance of RL in general. Alternatively, we investigate if (only) access to a state estimator may serve as a lightweight alternative to a shield. We show that, while the RL agent may indeed benefit from this additional information, the shield provides more safety and faster convergence than relying on just the state estimator. After learning, we may gently phase out a shield and still preserve the better performance of the shielded RL agent. Then, even an overly protective shield helps to bootstrap RL.

Summarized, our study demonstrates the following effects of shielding in a partially observable setting.

- *Safety during learning:* Exploration is only safe when the RL agent is provided with a shield. Without the shield, the agent makes unsafe choices even if it has access to the state estimation. Even an unshielded *trained agent* still behaves unsafe sometimes.
- *RL convergence rate:* A shield not only ensures safety, but may also significantly improve the convergence rate of modern RL agents by avoiding spending time to learn unsafe actions. Other knowledge interfaces like state estimators do help to a lesser extent.
- *Bootstrapping:* Due to the improved convergence rate, shields are a way to bootstrap RL algorithms, even if they are overly restrictive. RL agents can learn to mimic the shield by slowly disabling the shield.

Further related work. Several approaches to safe RL in combination with formal verification exist (Hasanbeig, Abate, and Kroening 2020; Könighofer et al. 2017; Alshiekh et al. 2018; Jansen et al. 2020; Fulton and Platzer 2018; Bouton et al. 2019). These approaches either rely on shielding, or guide the RL agent to satisfy temporal logic constraints. However, none of these approaches take our key problem of partial observability into account. Recent approaches to find safe policies for POMDPs with partial model knowledge either do not consider reinforcement learning (Cubuktepe et al. 2021) or require the agent to take catastrophic actions before learn-

ing from them (Shperberg, Liu, and Stone 2022).

2 Problem Statement

We introduce POMDPs as the standard model for sequential decision-making under partial observability. We distinguish the learning goal of an agent by expected rewards, and the safety constraints via reach-avoid safety specifications.

2.1 POMDPs

A (discrete) partially observable Markov decision process (POMDP) is a tuple $\mathcal{M} = (S, I, Act, O, Z, \mathcal{P}, \mathcal{R})$ where S is a finite state space. I is the initial distribution that gives the probability I(s) that the agent starts in state $s \in S$, and Act is a finite space of actions. Z is a finite observation space and O(z|s) is the probability of observing z when the environment is in state s. The transition model $\mathcal{P}(s'|s, a)$ represents the conditional probability of moving to a state $s' \in S$ after executing $a \in A$ in $s \in S$. When executing $a \in Act$ in $s \in S$, the agent receives a scalar reward $\mathcal{R}(s, a)$. As not every action may be available in every state, we define the set of available actions in s as Act(s). We remark that POMDPs may have dead-ends from which an agent cannot obtain positive rewards (Kolobov, Mausam, and Weld 2012).

As the current state of a POMDP is not observable, agents may infer the probability of being in a certain state based on the history so far. This probability distribution is the *belief* $\mathfrak{b}: (Z \times Act)^* \times Z \rightarrow Distr(S)$. A *policy* $\pi: \mathfrak{b} \rightarrow$ Distr(Act) for the agent decides upon a distribution over actions based on the current belief. A (fully observable) *belief MDP* with the (infinitely many) beliefs of the POMDP as states captures the belief dynamics.

2.2 Learning Goal and Safety Constraints

The standard *learning goal* for POMDPs is to find a policy π that maximizes the expected discounted reward, that is, $\mathbb{E}\left[\sum_{t=0}^{\infty} \gamma^t \mathcal{R}_t\right]$, where γ^t with $0 \leq \gamma^t \leq 1$ is the discount factor and \mathcal{R}_t is the reward at time t. Due to the infinite number of beliefs, computing such an optimal policy is in general undecidable, even if the entire model is known (Madani, Hanks, and Condon 1999).

An agent in safety-critical settings must (additionally) adhere to *safety constraints*. We capture these constraints using (*qualitative*) reach-avoid specifications, a subclass of indefinite horizon properties (Puterman 1994). Such specifications necessitate to *always* avoid certain bad states from $AVOID \subseteq S$ and reach states from $REACH \subseteq S$ almost-surely, i.e., with probability one (for arbitrary long horizons). We denote these constraints by $\varphi = \langle REACH, AVOID \rangle$. The avoid specification $\varphi = \langle AVOID \rangle$ necessitates only to avoid bad states. Formally, $Pr_b^{\pi}(S)$ denotes the probability to reach a set of states $S' \subseteq S$ from the belief b using the policy π .

Definition 1 (Winning). A policy π is winning for specification φ from belief b in POMDP \mathcal{M} iff $Pr_{b}^{\pi}(AVOID) = 0$ and $Pr_{b}^{\pi}(REACH) = 1$. Belief b is winning for φ in \mathcal{M} if there exists a winning policy from b.

The relation $\mathcal{M}(\pi) \models \varphi$ denotes that the policy π is winning according to the initial belief *I*. Computing such a *winning* policy is, in general, decidable and EXPTIME-complete

but practically feasible methods exist (Chatterjee, Chmelik, and Davies 2016; Junges, Jansen, and Seshia 2021). Finally, for multiple beliefs, a *winning regions* (aka safe or controllable regions) is a set of winning beliefs, that is, from each belief within a winning region, there exists a winning policy.

We formulate the joint learning and safety problem we consider in our safe reinforcement learning setting.

Problem 1 (Safe Learning). Given a POMDP \mathcal{M} , a safety constraint φ , and let π_1, \ldots, π_n be the (training) sequence of policies employed by an RL agent. The problem is to ensure that for all policies π_i it holds that $\mathcal{M}(\pi_i) \models \varphi$ with $1 \leq i \leq n$ and the final policy π_n maximizes $\mathbb{E}\left[\sum_{t=0}^{\infty} \gamma^t \mathcal{R}_t\right]$.

Note that the condition to satisfy φ may induce a sub-optimal reward as the agent has to strictly adhere to the safety constraint while collecting rewards.

3 State Estimators and Shields

In this section, we present the two knowledge interfaces for RL agents in the shielding approach for POMDPs, refer to Fig. 1. In particular, we discuss belief supports as concrete state estimators for the agent, and introduce the notion of a shield (for POMDPs). We discuss which guarantees we can provide for shields that are computed on partial models.

3.1 Belief Supports as State Estimators

If the transition (and observation) probabilities in the POMDP were known, the agent could incrementally compute a Bayesian update of the belief and use that to estimate its current state. However, this is a strong assumption. Instead, we rely on the so-called belief support. A state s is in the *belief support* B for a belief \mathfrak{b} , if $s \in \operatorname{supp}(\mathfrak{b})$. Thus, the belief-support $B \in \mathcal{B}$, with \mathcal{B} the set of all belief supports, is a set of states. The belief-support can be updated using only the graph of the POMDP (without probability knowledge) by a simplified belief update. In particular, we can compute the unique belief support (B' | B, a, z) that can be reached from B with action a and observation z. We exploit the following result from (Junges, Jansen, and Seshia 2021).

Theorem 1. If a belief \mathfrak{b} is winning for a reach avoid specification φ , any belief \mathfrak{b}' with $\operatorname{supp}(\mathfrak{b}') = \operatorname{supp}(\mathfrak{b})$ is winning.

Intuitively, all beliefs that share a belief-support are winning, therefore, we can directly call a belief-support winning. We now define the first knowledge interface for the RL agent.

Knowledge interface 1: the state estimator. A *belief-support state estimator* $\sigma: (Z \times Act)^* \times Z \rightarrow B$ takes as input the observation-action history and returns the current belief support to the RL agent. This estimator can be implemented by repeatedly updating the belief-support independently of the probabilities in a POMDP. We provide the agent with state estimation as additional observation signal.

3.2 Shields

The purpose of a shield is to prevent the agent from taking actions that would violate a (reach-avoid) specification. A

shield allows only actions that enable the agent to stay in a winning region. That means, when taking an action from some winning belief support, any next belief support reached by taking this action must belong to a winning region.

We first define policies on the belief support of the form $\pi: \mathcal{B} \to Act$. Recall that \mathcal{B} denotes the set of all belief supports. This (*deterministic*) policy chooses one unique action for each belief support $B \in \mathcal{B}$. For shields, we use a more liberal notion of *permissive* policies that select sets of actions (Dräger et al. 2015; Junges et al. 2016). Given a POMDP \mathcal{M} , a permissive policy is given as $\nu: \mathcal{B} \to 2^{Act}$. Any action in $\nu(B)$ is called *allowed*. Intuitively, one can think of a permissive policy as defining a set of policies: In particular, a policy π is *admissible* for ν if for all belief supports $B \in \mathcal{B}$ it holds that $\pi(B) \in \nu(B)^1$.

Shields can be defined as permissive policies for staying in a winning region with respect to reach-avoid specifications.

Definition 2 (Shield). For a specification φ , a permissive policy ν is a φ -shield, if for any B winning for φ , $a \in \nu(B)$, and $z \in Z$, it holds that (B' | B, a, z) implies B' is winning.

Shields provide guarantees such that any policy that agrees with the shield is winning (Junges, Jansen, and Seshia 2021). We first state the formal correctness for avoid specifications.

Theorem 2. Let φ be an avoid-specification. For any φ -shield for \mathcal{M} all admissible policies are winning.

Shields for avoid-specifications may block all actions and create deadlocks. Instead, we employ shields for reach-avoid specifications that prevent the agent from visiting any deadends. A shield itself cannot force an agent to visit reach states. However, under mild assumptions, we can ensure that the agent eventually visits the reach states: A policy is *fair* if in any state which is visited infinitely often, it also takes every allowed action infinitely often (Baier and Katoen 2008). For example, a policy that takes every allowed action with positive probability is fair.

Theorem 3. Let φ be a reach-avoid-specification. For a φ -shield for \mathcal{M} , all fair and admissible policies are winning.

Knowledge interface 2: the shield. We use shields as computed via (Junges, Jansen, and Seshia 2021) that ensure reach-avoid specifications as outlined above. Essentially, an agent may use a state estimator $\sigma : (Z \times Act)^* \times Z \rightarrow \mathcal{B}$ in conjunction with a shield $\nu : \mathcal{B} \rightarrow 2^{Act}$ to compute allowed actions. We restrict the available actions for the RL agents to these allowed actions.

3.3 Shields on Partial Models

A shield for a POMDP relies only on the belief-support. Therefore, it is also a shield for all POMDPs with the same underlying graph-structure. We formalize this statement.

Partial models. We assume the agent has only access to a *graph-preserving approximation* \mathcal{M}' of a POMDP \mathcal{M} that differs only in the transition models \mathcal{P}' and \mathcal{P} , and potentially in the reward functions. It holds that $\mathcal{P}(s'|s, a) > 0 \iff$

¹Admissibility can be defined for more general classes of policies, see (Junges, Jansen, and Seshia 2021).

 $\mathcal{P}'(s'|s, a) > 0$ for all states $s, s' \in S$ and actions $a \in Act$. Similarly, \mathcal{M}' overapproximates the transition model of \mathcal{M} , if it holds for all states $s, s' \in S$ and actions $a \in Act$ that $\mathcal{P}(s'|s, a) > 0 \implies \mathcal{P}'(s'|s, a) > 0$. The original POMDP has no transitions that are not present in the partial model.

Guarantees. We state the following guarantees provided by a shield, in relation to the two approximation types.

Theorem 4 (Reach-Avoid Shield). Let \mathcal{M}' be a graphpreserving approximation of \mathcal{M} and φ a reach-avoid specification, then a φ -shield for \mathcal{M}' is a φ -shield for \mathcal{M} .

This theorem follows directly from Theorem 1. Knowing the exact set of transitions with (arbitrary) positive probability for a POMDP is sufficient to compute a φ -shield.

For avoid specifications, we can further relax the assumptions. It suffices to require that each transition in the partial model exists (with positive probability) in the (true) POMDP.

Theorem 5 (Avoid Shield). Let \mathcal{M}' overapproximate the transition model of \mathcal{M} , and let $\varphi' = \langle AVOID \rangle$ be an avoid specification, then a φ' -shield for the partial model \mathcal{M}' is a φ' -shield for the POMDP \mathcal{M} .

If the partial model is further relaxed, it is generally impossible to construct a shield with the same hard guarantees.

4 RL with Partial Model Knowledge

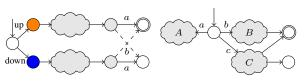
Recall the general setup in Fig. 1: While the environment is described as a POMDP, the agent has only access to a partial model via the knowledge interfaces as explained in the previous section. This section discusses the potential benefits of using these interfaces.

4.1 Safety

Safety during learning. Shielded RL agents are guaranteed to be safe during learning provided that the partial model is adequate as formalized by Theorem 4. Furthermore, assuming the RL agent is fair as defined above, it is guaranteed that they will eventually reach the *REACH* states. This guarantee does not come with an upper bound on the number of steps². In contrast, an unshielded agent takes actions first to learn that it may lead to an *AVOID* state. State estimators are thus not sufficient to ensure safety, as they only reason about history and not about the future.

Safety after learning. In general, safety objectives encoded as reward and performance objectives (also encoded as reward) may allow for non-trivial trade-offs, which harm the ability to learn to adhere to safety objectives. Shielded RL agents do not face this tradeoff as they must adhere to the explicit safety constraints.

State estimators and safety. While state estimators cannot guarantee safety, they may improve safety. In particular, consider an action (such as switching on a light) which is useful and safe in most but not all situations (e.g., a gas leak). A state estimator provides the additional observation signals that allow the RL agent to efficiently distinguish these states, thereby indirectly improving safety, even during learning.



(a) Example for estimators (b) Example for shields

Figure 2: Figures for illustrating benefits of knowledge interfaces in terms of convergence rate, see Section 4.2.

4.2 RL Convergence Rate

Beyond providing safety guarantees, learning in partially observable settings remains a challenge, especially when rewards are sparse. The availability of a partial model provides potential to accelerate the learning process.

Using state estimates. A state estimator enriches the observation with a signal that compresses the history. Consider the POMDP sketch in Fig. 2(a), abstracting a setting where the agent early on makes an observation (*orange*, top) or (*blue*, bottom), must learn to remember this observation until the end, where it has to take either action a (solid) when it saw *orange* before, or action b (dashed) when it saw *blue* before. State estimation provides a belief support that clarifies whether we are in the bottom or top part of the model, and thus trivializes the learning.

Using shields. A shield may provide incentives to (not) explore parts of the state space. Consider an environment as sketched out in Fig. 2(b). We have partitioned the state space into three disjoint parts. In region A, there are no bad states (with a high negative reward) but neither are there any reach states, thus, region A is a dead-end. In region B, all states will eventually reach, and in region C, there is a (small) probability that we eventually reach an avoid state. An agent has to learn that it should always enter region B from the initial state. However, if it (uniformly) randomly chooses actions (as an RL agent may do initially) it will only explore region B in one third of the episodes. If the high negative reward is not encountered early, it will take quite some time to skew the distribution towards entering region B. Even worse, in cases where the back-propagation of the sparse reward is slow, region A will remain to appear attractive and region C may appear more attractive whenever back-propagation is faster. The latter happens if the paths towards positive reward in region C are shorter than in region B.

4.3 Bootstrapping: Learning From the Shield

Finally, it is interesting to consider the possibility of disabling the additional interfaces after an initial training phase. For example, this allows us to bootstrap an agent with the shield and then relax the restrictions it imposes. Such a setting is relevant whenever the shield is overly conservative – e.g., entering some avoid-states is unfortunate but not safety-critical. It may also simplify the (formal) analysis of the RL agent, e.g., via neural network verification (Katz et al. 2017; Carr, Jansen, and Topcu 2021), as there is no further need to integrate the shield or state estimator in these analyses. We

²Shields can also be computed for finite-horizon or cost-bounded reach-avoid properties, which come with a guarantee on finite steps.

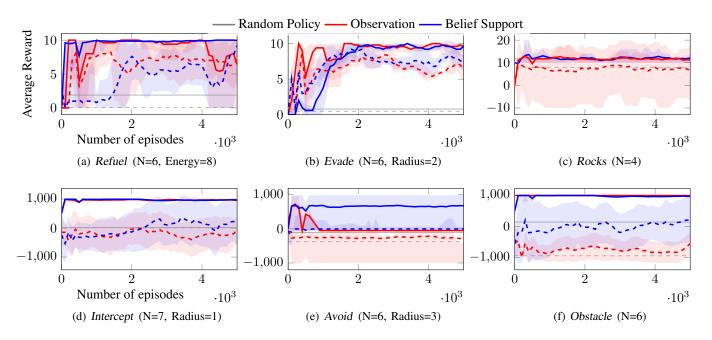


Figure 3: REINFORCE with (solid) and without (dashed) a shield. The red lines show when the RL agent is trained using only observations from the environment, and the blue lines indicate when the RL agent is trained using the state estimator. The gray lines are the rewards, averaged over multiple evaluations, obtained via a policy that randomly selects from available actions.

investigate two ways to disable these interfaces and to evaluate agent performance after this intervention: either a *smooth transition* or *sudden deactivation*.

When switching off shields *suddenly*, the agent will be overly reliant on the effect of the shield. While it remembers some good decisions, it must learn to avoid some unsafe actions. We want to encourage the agent to learn to not rely on the shield. To support this idea, we propose a *smooth* transition: When switching off the shield, we do so gradually, applying the shield with some probability p, which will allow negative rewards whenever an action not allowed by the shield is taken. We decay the probability that the shield is applied over time to gently fade out its the effect. ³

5 Experiments

We applied shielded RL in six challenging domains with partial observability. We compare multiple state-of-the-art deep RL agents. The experiments focus on the *safety*, *convergence rate*, and the *ability to learn* from additional interfaces as outlined in the three subsections of Section 4. We include the source code, the full set of results, and plots for all learning methods and domains in the technical appendix.

Setup. We use *Storm* (Hensel et al. 2022) as framework to interface the model, the shield, and the state estimator. All shields are computed within few minutes, details are given in the Appendix A.1. We developed bindings to Tensorflow's *TF-Agents* package (Guadarrama et al. 2018) and use

its masking function to implement the precomputed shield. All experiments were performed on 8x3.2GHz Intel Xeon Platinum 8000 series processor with 32GB of RAM.

We employ a set of grid-based scenarios from (Junges, Jansen, and Seshia 2021). *Refuel* and *Obstacle* involve guiding a noisy agent to a goal location while avoiding hazardous situations. *Avoid* and *Evade* aim to guide an agent to a goal while avoiding collisions with one or more moving robots. *Intercept* attempts to prevent an adversary escaping by catching it in time. Finally, *Rocks* is a variant of RockSample (Smith and Simmons 2004) where the agent collects valuable rocks and delivers them. Detailed descriptions of the environments are given in Appendix A.1.

We use five deep RL methods: DQN (Mnih et al. 2015), DDQN (van Hasselt, Guez, and Silver 2016), PPO (Schulman et al. 2017), discrete SAC (Christodoulou 2019) and REINFORCE (Williams 1992). Unless otherwise specified, we limited episodes to a maximum of 100 steps and calculated the average reward across 10 evaluation episodes. Due to the sparse reward nature of the domains and for the sake of readability, we performed smoothing for all figures across a five-interval window. In episodal RL algorithms, such as REINFORCE, we trained on 5000 episodes with an evaluation interval every 100 episodes, and in the step-based RL algorithms, such as DQN, DDQN, PPO and discrete SAC, we trained on 10^5 steps with an evaluation interval every 1000 steps. Additionally, in the discrete SAC, we use long short-term memory (LSTM) as comparison to recent LSTMbased deep RL methods on POMDPs (Wierstra et al. 2007; Hausknecht and Stone 2015). Details on the hyperparameters and the selection method are given in Appendix A.4.

³When switching off state estimators, the learned agent is no longer executable as it lacks necessary information. Solutions, e.g., defaulting to a fixed observation, are not part of this work.

Learning Setting	No. violations		
Learning Setting	During	After	
No shield	3153	1023	
Shield	0	0	
Sudden switch-off	1867	502	
Smooth switch-off	27	5	

Table 1: The number of violations per episode for REIN-FORCE learning agent *during* and *after* learning across 5000 episodes, averaged across the six domains. An RL agent can have, at most, one violation per episode.

5.1 Main Results

We make some key observations for REINFORCE. Results in Sec. 5.2 and Appendix B clarify that, in general, these observations hold for other RL algorithms.

The *no shield* and *shield* rows in Tab. 1 demonstrate that in line with the formal guarantees, (only) the shielded agents never violate the safety specification.

In Fig. 3, we demonstrate the performance of REIN-FORCE. In these and subsequent plots, the dashed lines indicate RL agents learning without the shield, while solid lines indicate that the agent is shielded. Shielding accelerates convergence. In Fig. 3(e) & 3(f) we observe that the addition of the state estimator (blue) improves the convergence rate over simply having the agent attempt to learn from observations (red). As the presented domains are partially observable with sparse reward, they are challenging settings for RL. Consequently, we see that REINFORCE does not always converge. We discuss details in Sec. 5.2.

In Fig. 4, we show how an RL agent performs when it initially learns using a shield and then that shield is either completely deactivated after 1000 episodes (green) or is switchedoff with a smooth transition (orange). For the latter, we apply the shield with probability p and reduce p from 1 to 0 by learning rate α . The shielded RL agent generates higher-quality episodes and subsequently, when the shield is removed, the agent still maintains higher quality episodes since it has previously experienced the sparse positive reward. The effect is even more pronounced as the shield is smoothly removed, where the performance mirrors the shielded condition. We also refer to Tab. 1 for aggregates on safety violations when switching off shields. The smooth deactivation cannot prevent safety violations completely, but shows a considerable improvement over the unshielded version.

5.2 Detailed Results

In the sequel, we highlight important elements of the challenges presented in sparse domains, the shield's improved performance, and how the belief support and its representation impact learning.

Domains are sparse and thus challenging. As discussed, Fig. 3 & Fig. 6 indicate that in the sparse-reward domains and under partial observation, without using additional knowledge from the given partial model, the deep RL algorithms struggle. In particular, reaching target states with a random policy is very unlikely, e.g., in *Evade* (Fig. 3(b)), a random

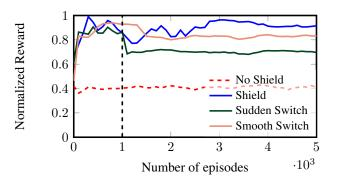


Figure 4: Normalized reward across all domains for RL agent (with the state estimator)⁴ that learns for the first 1000 episodes with the shield active. After 1000 episodes the shield is either switched off completely (green) or is slowly turned off with increasing probability (yellow).

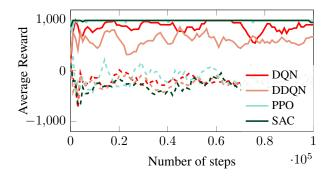


Figure 5: RL agents⁴ employing different learning methods for *Intercept*.

policy without a shield reaches the target approximately 1% of the time. Likewise, when the agent attempts to learn a policy for *Avoid*, it converges to a locally optimal but globally sub-optimal policy, with an average reward of -100 (global optimum of +991). This policy that remains in the left corner stays outside of the adversary's reachable space, but will not move towards the goal at all. Similarly, the unshielded random policy often reaches a highly negative reward: e.g., 95% of the time in *Obstacle* (Fig. 3(f)). In POMDP settings converging to a local optimum is a challenge for many RL agents: In Fig. 5, we illustrate the problematic performance on the *Intercept* domain for a variety of unshielded RL agents.

Ablation study: full observability and reward shaping. In Fig. 6, we investigate the RL agent's⁴ performance in more detail. In particular, when artificially making the domain fully observable, REINFORCE learns the optimal policy quickly for all domains (even in the unshielded condition), which demonstrates how difficult it is to learn in POMDPs. To overcome the sparse reward we can use reward shaping to guide the learner (Kim et al. 2015; Hlynsson and Wiskott 2021).

⁴Each RL agent used the belief support (via the state estimator) for the policy input representation.

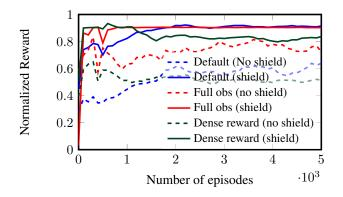


Figure 6: Empirical study comparing the different inputs for performing REINFORCE on a reward normalized across all domains. Dashed lines imply the RL agent⁴ is not shielded.

While reward shaping⁵ may help, it leads to nontrivial sideeffects, especially for POMDPs. We observe that a dense reward function helps the RL agent to converge faster than in the default domain (see first 1000 episodes in Fig. 6). However, the dense reward may harm the final performance, as exemplified by the performance for the dense reward compared to the default. In particular, it seems to encourage risky exploration in unshielded settings. The shield provides the best improvement of performance when viewed in isolation (each solid line gives consistently higher returns than its dashed equivalent).

Shields improve convergence rate. Shielded agents prevent encountering avoid states in all episodes, and other episodes are thus more frequent. Consequently, a shielded RL agent has a higher probability of obtaining a positive reward even if the reward is sparse. For instance, in *Obstacle*, an unshielded random policy averages approximately 12 steps before crashing. In contrast, the shielded policy, which cannot crash, averages approximately 47 steps before reaching the goal. For RL agents that rely on episodic training, such as REINFORCE, the shield greatly improves the agent's convergence rate, see Fig. 3(f). These efficiencies hold even for the step-based RL agents, such as those presented in Fig. 5. However, the DQN and DDQN struggle to converge to the optimal policy. Such behavior could result from insufficient data to properly process the state estimates from the shield.

State estimators improve convergence (less). The challenge of RL agents struggling with high uncertainty, as sketched in the previous paragraphs, can also occur with a shield. Again, in the *Obstacle* domain, REINFORCE without the state estimation (red in Fig. 3) needs to learn both how to map the observation to the possible states, and then also how this would map into a value function, which it does only after spending roughly 2000 episodes. In comparison, with access to the belief support (blue in Fig. 3), the agent quickly learns to estimate the value function. Thus, even shielded, access to a state estimator can help. Vice versa, a shield does significantly improve agents, even with a state estimator.

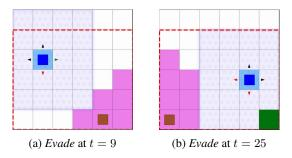


Figure 7: Incremental states of *Evade* where the agent (dark blue square) has a belief set of states (shaded in pink). The goal (green) is static. At t = 9, the shield prevents {south} and the agent takes {east} and at t = 25, the shield prevents {south, east} and the agent takes {scan}.

Limitation: Shields alone do not enforce reaching targets quickly. As a drawback, shielding does not directly steer the agent towards a positive reward. In environments like *Evade*, where the reward is particularly sparse, a random policy with a shield has only an 8% chance of reaching the goal, see Fig. 3(b).In particular, it takes many episodes before even collecting any positive reward. Shielded agents do thus not alleviate the fact that episodes may need to be long.

Limitation: Shields may have little effect on performance. For the domain *Evade* in Fig. 3(b), the RL agent is only marginally improved by the addition of the shield. In this domain, the shield is much less restrictive, often not restricting the agent's choice at all. Consider Fig. 7, where the agent can easily either take an action that is just as beneficial as the one that was restricted as in Fig. 7(a), or reduce the size of the belief support by taking a scan as in Fig. 7(b). Further, in Evade, the shield is restricting the agent from taking actions that result in collisions with a very low probability. When the unshielded agent takes these potentially unsafe actions, it rarely suffers any negative outcome, leading to similar values of average reward. In principle, this may even degrade the performance of the shield. A similar problem occurs if the episodes are too short to ensure reaching the target, as detailed in Appendix B.1.

6 Conclusions

We presented a thorough study and an efficient open-source integration of model-based shielding and data-driven RL towards safe learning in partially observable settings. The shield ensures that the RL agent never visits dangerous avoidstates or dead-ends. Additionally, the use of shields helps to accelerate state-of-the-art RL. For future work, we will investigate the use of model-based distance measures to target states (Jansen et al. 2020) or contingency plans (Pryor and Collins 1996; Bertoli, Cimatti, and Pistore 2006) as an additional interface to the agent.

References

Alshiekh, M.; Bloem, R.; Ehlers, R.; Könighofer, B.; Niekum, S.; and Topcu, U. 2018. Safe Reinforcement Learning via

⁵Details for specific shaping in Fig. 6 are in Appendix A.3.

Shielding. In AAAI. AAAI Press.

Baier, C.; and Katoen, J.-P. 2008. *Principles of Model Check-ing*. MIT Press.

Bertoli, P.; Cimatti, A.; and Pistore, M. 2006. Towards Strong Cyclic Planning under Partial Observability. In *ICAPS*, 354– 357. AAAI.

Bouton, M.; Karlsson, J.; Nakhaei, A.; Fujimura, K.; Kochenderfer, M. J.; and Tumova, J. 2019. Reinforcement Learning with Probabilistic Guarantees for Autonomous Driving. *CoRR*, abs/1904.07189.

Carr, S.; Jansen, N.; and Topcu, U. 2021. Task-aware verifiable RNN-based policies for partially observable Markov decision processes. *Journal of Artificial Intelligence Research*, 72: 819–847.

Chatterjee, K.; Chmelik, M.; and Davies, J. 2016. A Symbolic SAT-Based Algorithm for Almost-Sure Reachability with Small Strategies in POMDPs. In *AAAI*, 3225–3232. AAAI Press.

Christodoulou, P. 2019. Soft Actor-Critic for Discrete Action Settings. *CoRR*, abs/1910.07207.

Cubuktepe, M.; Jansen, N.; Junges, S.; Marandi, A.; Suilen, M.; and Topcu, U. 2021. Robust Finite-State Controllers for Uncertain POMDPs. In *AAAI*, 11792–11800. AAAI Press.

Dräger, K.; Forejt, V.; Kwiatkowska, M. Z.; Parker, D.; and Ujma, M. 2015. Permissive Controller Synthesis for Probabilistic Systems. *LMCS*, 11(2).

Fulton, N.; and Platzer, A. 2018. Safe Reinforcement Learning via Formal Methods: Toward Safe Control Through Proof and Learning. In *AAAI*. AAAI Press.

Garcia, J.; and Fernández, F. 2015. A comprehensive survey on safe reinforcement learning. *Journal of Machine Learning Research*, 16(1): 1437–1480.

Guadarrama, S.; Korattikara, A.; Ramirez, O.; Castro, P.; Holly, E.; Fishman, S.; Wang, K.; Gonina, E.; Wu, N.; Kokiopoulou, E.; Sbaiz, L.; Smith, J.; Bartók, G.; Berent, J.; Harris, C.; Vanhoucke, V.; and Brevdo, E. 2018. TF-Agents: A library for Reinforcement Learning in TensorFlow. https://github.com/tensorflow/agents.

Hasanbeig, M.; Abate, A.; and Kroening, D. 2020. Cautious Reinforcement Learning with Logical Constraints. In *AA-MAS*, 483–491. International Foundation for Autonomous Agents and Multiagent Systems.

Hausknecht, M. J.; and Stone, P. 2015. Deep Recurrent Q-Learning for Partially Observable MDPs. In *AAAI*, 29–37. AAAI Press.

Hensel, C.; Junges, S.; Katoen, J.; Quatmann, T.; and Volk, M. 2022. The probabilistic model checker Storm. *Int. J. Softw. Tools Technol. Transf.*, 24(4): 589–610.

Hlynsson, H. D.; and Wiskott, L. 2021. Reward Prediction for Representation Learning and Reward Shaping. In *IJCCI*, 267–276. SCITEPRESS.

Jansen, N.; Könighofer, B.; Junges, S.; Serban, A.; and Bloem, R. 2020. Safe Reinforcement Learning Using Probabilistic Shields (Invited Paper). In *CONCUR*, volume 171 of *LIPIcs*, 3:1–3:16. Schloss Dagstuhl - Leibniz-Zentrum für Informatik. Junges, S.; Jansen, N.; Dehnert, C.; Topcu, U.; and Katoen, J. 2016. Safety-Constrained Reinforcement Learning for MDPs. In *TACAS*.

Junges, S.; Jansen, N.; and Seshia, S. A. 2021. Enforcing Almost-Sure Reachability in POMDPs. In *CAV*, volume 12760 of *LNCS*, 602–625. Springer.

Kaelbling, L. P.; Littman, M. L.; and Cassandra, A. R. 1998. Planning and acting in partially observable stochastic domains. *Artificial Intelligence*, 101(1): 99–134.

Katz, G.; Barrett, C.; Dill, D. L.; Julian, K.; and Kochenderfer, M. J. 2017. Reluplex: An efficient SMT solver for verifying deep neural networks. In *CAV*, 97–117. Springer.

Kim, H.; Lim, W.; Lee, K.; Noh, Y.; and Kim, K. 2015. Reward Shaping for Model-Based Bayesian Reinforcement Learning. In *AAAI*, 3548–3555. AAAI Press.

Kober, J.; Bagnell, J. A.; and Peters, J. 2013. Reinforcement learning in robotics: A survey. *Int. J. Robotics Res.*, 32(11): 1238–1274.

Kolobov, A.; Mausam; and Weld, D. S. 2012. A Theory of Goal-Oriented MDPs with Dead Ends. In *UAI*, 438–447. AUAI Press.

Könighofer, B.; Alshiekh, M.; Bloem, R.; Humphrey, L.; Könighofer, R.; Topcu, U.; and Wang, C. 2017. Shield synthesis. *Formal Methods in System Design*, 51(2): 332–361.

Laud, A.; and DeJong, G. 2003. The Influence of Reward on the Speed of Reinforcement Learning: An Analysis of Shaping. Technical report.

Madani, O.; Hanks, S.; and Condon, A. 1999. On the Undecidability of Probabilistic Planning and Infinite-Horizon Partially Observable Markov Decision Problems. In *AAAI*, 541–548. AAAI Press.

Mnih, V.; Kavukcuoglu, K.; Silver, D.; Graves, A.; Antonoglou, I.; Wierstra, D.; and Riedmiller, M. A. 2013. Playing Atari with Deep Reinforcement Learning. *CoRR*, abs/1312.5602.

Mnih, V.; Kavukcuoglu, K.; Silver, D.; Rusu, A. A.; Veness, J.; Bellemare, M. G.; Graves, A.; Riedmiller, M. A.; Fidjeland, A.; Ostrovski, G.; Petersen, S.; Beattie, C.; Sadik, A.; Antonoglou, I.; King, H.; Kumaran, D.; Wierstra, D.; Legg, S.; and Hassabis, D. 2015. Human-level control through deep reinforcement learning. *Nature*, 518(7540): 529–533.

Moldovan, T. M.; and Abbeel, P. 2012. Safe Exploration in Markov Decision Processes. In *ICML*. icml.cc / Omnipress.

Peters, J.; and Schaal, S. 2006. Policy Gradient Methods for Robotics. In *IROS*, 2219–2225. IEEE.

Pnueli, A. 1977. The temporal logic of programs. In *Foundations of Computer Science*, 46–57. IEEE.

Pryor, L.; and Collins, G. 1996. Planning for Contingencies: A Decision-based Approach. J. Artif. Intell. Res., 4: 287–339.

Puterman, M. L. 1994. *Markov Decision Processes*. John Wiley and Sons.

Raskin, J.; Chatterjee, K.; Doyen, L.; and Henzinger, T. A. 2007. Algorithms for Omega-Regular Games with Imperfect Information. *Log. Methods Comput. Sci.*, 3(3).

Sallab, A. E.; Abdou, M.; Perot, E.; and Yogamani, S. K. 2017. Deep Reinforcement Learning framework for Autonomous Driving. *CoRR*, abs/1704.02532.

Schulman, J.; Wolski, F.; Dhariwal, P.; Radford, A.; and Klimov, O. 2017. Proximal Policy Optimization Algorithms. *CoRR*, abs/1707.06347.

Shperberg, S. S.; Liu, B.; and Stone, P. 2022. Learning a Shield from Catastrophic Action Effects: Never Repeat the Same Mistake. *CoRR*, abs/2202.09516.

Silver, D.; Huang, A.; Maddison, C. J.; Guez, A.; Sifre, L.; van den Driessche, G.; Schrittwieser, J.; Antonoglou, I.; Panneershelvam, V.; Lanctot, M.; Dieleman, S.; Grewe, D.; Nham, J.; Kalchbrenner, N.; Sutskever, I.; Lillicrap, T. P.; Leach, M.; Kavukcuoglu, K.; Graepel, T.; and Hassabis, D. 2016. Mastering the game of Go with deep neural networks and tree search. *Nature*, 529(7587): 484–489.

Smith, T.; and Simmons, R. 2004. Heuristic search value iteration for POMDPs. In *UAI*, 520–527. AUAI Press.

Sutton, R. S.; and Barto, A. G. 1998. *Reinforcement Learning: An Introduction*. MIT Press.

Tao, F.; Zhang, H.; Liu, A.; and Nee, A. Y. C. 2019. Digital Twin in Industry: State-of-the-Art. *IEEE Trans. Ind. Informatics*, 15(4): 2405–2415.

van Hasselt, H.; Guez, A.; and Silver, D. 2016. Deep Reinforcement Learning with Double Q-Learning. In *AAAI*, 2094–2100. AAAI Press.

Wierstra, D.; Förster, A.; Peters, J.; and Schmidhuber, J. 2007. Solving deep memory POMDPs with recurrent policy gradients. In *ICANN*, 697–706. Springer.

Williams, R. J. 1992. Simple Statistical Gradient-Following Algorithms for Connectionist Reinforcement Learning. *Machine Learning*, 8: 229–256.

A Technical Appendix

In this section, we present the setup for the experiments. In particular we give details for the set of experiment domains, reward models and RL agent hyperparameters.

A.1 Domain Descriptions

Rocks Rocks is a variant of *RockSample* (Smith and Simmons 2004). The grid contains two rocks which are either valuable or dangerous to collect. To find out with certainty, the rock has to be sampled from an adjacent field. The goal is to collect a valuable rock (+10 reward), bring it to the drop-off zone (+10), and not collect dangerous rocks (-10).

Refuel Refuel concerns a rover that shall travel from one corner to the other (+10 reward), while avoiding an obstacle on the diagonal. Every movement costs energy, and the rover may recharge at dedicated stations to its full battery capacity, but neither action yields a reward or cost. Collisions and empty battery levels terminate the episode. The rover receives noisy information about its position and battery level.

Evade Evade is a scenario where an agent needs to reach an escape door (+10 reward) and evade a faster robot. The agent has a limited range of vision (Radius), but may choose to scan the whole grid instead of moving.

Avoid Avoid is a related scenario where an agent attempts to reach a goal (+1000) in the opposite corner and keep a distance from patrolling robots on fixed routes that move with uncertain speed, yielding partial information about their position. If being caught, the robot receives a reward of (-1000). Furthermore, every step yields -1 reward.

Intercept Contrary to Avoid, in Intercept an agent aims to meet (+1000) a robot before that robot leaves the grid via one of two available exits (-1000). The agent has a view radius and observes a corridor in the center of the grid. Movements are penalized with a reward of -1.

Obstacle Obstacle describes an agent navigating through a maze (movement: -1) of static traps where the agent's initial state and movement distance is uncertain, and it only observes whether the current position is a trap (-1000) or exit (+1000).

A.2 Normalized Reward

To evaluate RL agent performance across all domains we modify the reward such that the agent will take a value between 0 and 1, where 1 is the known highest possible value that the RL agent can achieve. For each domain, this normalization involves the following computations:

Rocks We add 10 to each return, then divide by 30.

Refuel We divide each return by 10.

Evade We divide each return by 10.

Avoid We add 1000 to each return, then divide by 2000.

Intercept We add 1000 to each return, then divide by 2000.

Obstacle We add 1000 to each return, then divide by 2000.

	Episode Length	100
Rocks	Grid-size	6
ROCKS	States S	331
	Shield compute time (s)	19
	Episode Length	100
	Grid-size	6
Refuel	Maximum energy level	8
	States S	270
	Shield compute time (s)	6
	Episode Length	350
	Grid-size	6
Evade	Vision radius	2
	States S	4232
	Shield compute time (s)	142
	Episode Length	100
	Grid-size	100
Avoid	Vision radius	3
	States S	5976
	Shield compute time (s)	167
	Episode Length	100
	Grid-size	7
Intercept	Vision radius	1
	States S	4705
	Shield compute time (s)	116
	Episode Length	100
	Grid-size	6
Obstacle	States S	37
	Shield compute time (s)	2

Table 2: Constants and parameters for each environment in experimental setups.

A.3 Dense Reward Shaping

We examine the effect of reward shaping that provides a guide for the RL agent while learning. While these *shaped-reward* functions are provided to the leaner, we perfrom evaluations on the original sparse domains. For each domain, this dense reward shaping takes the following form:

Rocks The agent receives a reward as a function of distance to the drop-off zone and proximity to a good rock.

Refuel The agent receives a reward as a function of distance to the target.

Evade The agent receives a reward as a function of distance to the target.

Avoid The agent receives a reward as a function of distance to the target.

Intercept The agent receives a reward as a function of relative distance between itself and the the robot.

Obstacle The agent receives a reward as a function of distance to the target.

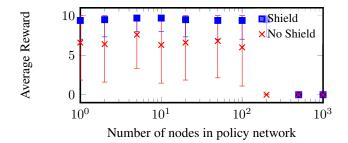


Figure 8: Performance of training on different values of the policy network's hyperparameters with and without a shield. Each point represents the policy performance on *Refuel* across 10 evaluations after 2000 episodes of REINFORCE.

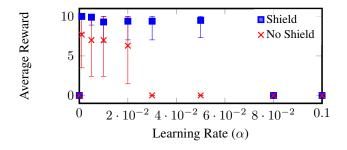


Figure 9: Performance of training on learning rates for an RL agent with and without a shield. Each point represents the policy performance on *Refuel* across 10 evaluations after 2000 episodes of REINFORCE.

A.4 Hyperparameter Selection

Network parameters To study the effect of a shield on different RL methods and domains, we ensured that the chosen hyperparameters were consistent between each experiment. We employed the default settings from the examples provided in the *tf-agents* (Guadarrama et al. 2018) documentation version 0.9.0 with one exception. For discrete SAC (Christodoulou 2019), we modify the *tf-agents* (Guadarrama et al. 2018) implement to handle discrete actions but also we added an LSTM layer in the actor network, see Table 6. The hyperparameter values for each learning setting are given in Tables 3 to 7. Tuning for all domains and agents is beyond the scope of this work.

In Figures 8 to 11 we show the effects of varying hyperparameters for the *Refuel* and *Obstacle*. In Figures 8 and 10 we examine the effect of varying the nodes per layer in the policy network of the REINFORCE algorithm. Similarly, in Figures 9 and 11 we examine the effect of varying the learning rate training parameter.

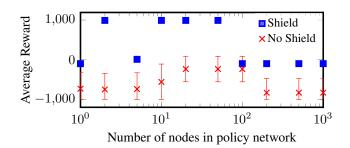


Figure 10: Performance of training on different values of the policy network's hyperparameters with and without a shield. Each point represents the policy performance on *Obstacle* across 10 evaluations after 2000 episodes of REINFORCE.

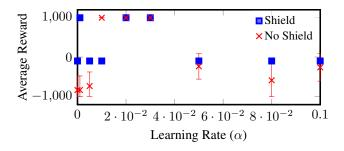


Figure 11: Performance of training on learning rates for an RL agent with and without a shield. Each point represents the policy performance on *Obstacle* across 10 evaluations after 2000 episodes of REINFORCE.

Actor Network	Hidden layers	1
Parameters	Nodes per layer	100
rarameters	Activation function	ReLu
	Hidden layers	1
Value Network	Nodes per layer	100
Parameters	Activation function	ReLu
	Value Est. Loss Coeff.	0.2
	Optimizer	ADAM
Training	Learning rate	3e - 2
Parameters	Minibatch size	64
	Discount γ	1
Other Parameters	Evaluation Interval	100
Outer rarameters	Evaluation Episodes	10

Table 3: Hyperparameters used in deep REINFORCE numerical experiments.

Q-Network	Hidden layers Nodes per layer	1 100
Parameters	Activation function	None
	Optimizer	ADAM
Training	Learning rate	3e-2
Parameters	Minibatch size	64
	Discount γ	1
Other Parameters	Evaluation Interval	1000
	Evaluation Episodes	10

Table 4: Hyperparameters used in deep Q-network (DQN) and double Q learning (DDQN) numerical experiments.

Actor Network	Hidden layers	2
Parameters	Nodes per layer	(200,100)
1 arameters	Activation function	tanh
Value Network	Hidden layers	2
Parameters	Nodes per layer	(200,100)
Parameters	Activation function	ReLu
	Optimizer	ADAM
Training	Learning rate	3e-2
Parameters	Minibatch size	64
	Discount γ	1
Other Parameters	Evaluation Interval	1000
	Evaluation Episodes	10

Hidden dense layers 2 (50,20) Q-Network Nodes per layer Activation function Parameters ReLu LSTM layer size 15 Optimizer ADAM Training 3e - 2Learning rate Minibatch size Parameters 64 Discount γ 1 **Evaluation Interval** 1000 Other Parameters **Evaluation Episodes** 10

Table 5: Hyperparameters used in proximal policy optimization (PPO) numerical experiments.

Table 7: Hyperparameters used in deep recurrent Q-network	
(DRQN) in memory comparison experiment.	

	Hidden layers	3
Actor Network	Nodes per layer	(400,300)
Parameters	LSTM size	40
	Activation function	ReLu
	Hidden layers	2
Critic Network	Nodes per layer	300
Parameters	LSTM size	40
	Activation function	tanh
	Optimizer	ADAM
	Learning rate	3e-2
Training Parameters	Minibatch size	64
	Discount γ	1
	Importance ratio clipping	1
	Target Update τ	0.05
	Target Update Period	5
Other Parameters	Evaluation Interval	1000
	Evaluation Episodes	10

Table 6: Hyperparameters used in discrete soft actor-critic (SAC) numerical experiments.

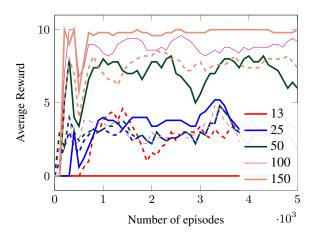


Figure 12: Variable episode maximum length for *Refuel*. Solid lines indicate shielded RL agents and dashed lines represent unshielded RL agents.

B More Results

In this section of the appendix we present some additional observations on safe learning via shielding. First we describe some interesting performance outcomes and later we give the results for the complete set of experiments in the main body.

B.1 Episode Lengths and Degrading Performance

Shields can degrade performance. In Figure 12, we show that in Refuel, only when exploring sufficiently long episodes, the agent converges towards an optimal policy. In this domain, the agent must rely on the uncertain dynamics to reach the goal without running out of fuel. Just before the possibility of diverting too far from a recharge station, the shield enforces backing up and recharging. It may require several attempts before the agent reaches the goal. In Figure 12 we observe that for (very) short episodes, an unshielded agent may perform better. The agent in Figure 12 (red dashed) takes the necessary "risk" of potentially running out of fuel and using the uncertain dynamics to reach the goal under 13 steps in many (but not all) cases. This violates the safety constraint, but the performance is better than when the (shielded) agent never reaches the goal. This effect fades out with increasing episode length, because the probability that the dynamics turn out favorably increases over time.

B.2 Fixed Policy For Guiding Learning

We show how giving an RL agent a method of safe exploration can help guide it without necessarily restricting all choices. We provide an experiment set where the RL agent has a fixed exploration policy, i. e., a policy that selects from the shielded set of actions with probability p. The random choice from the safe set of actions means that it explores with more safety than its unshielded counterpart. In Figure 13 Notice the difference in performance in the first 1000 episodes.

B.3 Input Representation Insights

Here we examine different effects of what inputs the RL agent uses to make decisions. We detail concepts such as

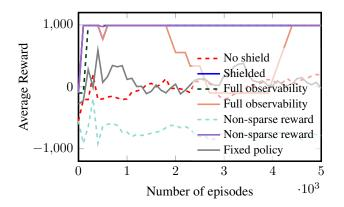



Figure 13: Ablation study comparing the different inputs for performing REINFORCE on the *Obstacle* domain. Each line used the belief support for the policy input representation.



(a) Obstacle at t = 2 (b) Obstacle at t = 3 (c) Obstacle at t = 4

Figure 14: Incremental states of *Obstacle* environment where the agent (dark blue) handles uncertainty by maintaining a belief set of states (shaded in blue). The goal (green) and obstacles (red) are static. At t = 2 the agent takes south and again at t = 3, which results in a collision at t = 4

partial observability, state estimation,

Ambiguity in partially observable settings One of the challenges of RL in partially observable environments is handling a potentially ambiguous and conflicting set of states. The agent must learn to distinguish states with similar observations. This challenge is most evident in the Obstacle domain. Consider the agent in Figure 14, which could occupy any one of the blue shaded states. At the agent's position at t = 2 in Figure 14(a), estimated Q-values (from DQN) are roughly (733, 784, 606, 687) for (west, south, north, east) respectively. The unshielded RL agent in this situation is willing to risk possible collision if the agent is in state x = 2for the significant advantage gained by taking south for any state in x = 1. Then, the agent collides with the obstacle at (x = 3, y = 4), yielding a -1000 penalty. When the belief support contains just the x = 2 states, the Q-values are (499, -456, -417, 404), which indicates that the DQN algorithm is struggling to account for high uncertainty. Shields disable such actions and thus improve further convergence.

Input format The shield is more than just a state estimate. In fact, even when we include as much information as possible, in the form of a vector that stacks the observation, the belief-support state estimate and the action mask that a shield would recommend, the shielded RL agent still outper-



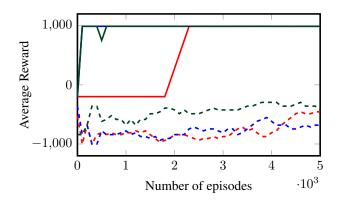


Figure 15: A comparison of three input representations for an RL agent learning on *Obstacle*. The combined representation (green) is an integer vector that contains the information of both the observation vector (red), the belief-support vector (blue) and the action mask at that instant.

forms its unshielded counterpart. In Figure 15, a shielded RL agent with a simple observation representation (red) vastly outperforms the unshielded, high-information agent (dashed green).

Experience replay for POMDPs For the experience replay, we utilize the uniform sampled replay buffer with a mini-batch size of 64. For DQN, DDQN, PPO and discrete SAC we collect and train in step intervals and for REIN-FORCE, we collect data as full episode runs. We also conducted experiments where we gave the RL sequences of observations as an input for training. This experience replay technique is explored in (Hausknecht and Stone 2015), where a RL agent with a DRQN can interpret partial information from multiple observations in sequnce. With that movitation we compared our discrete SAC agent (with its LSTM memory cell) for different input lengths, see Figure 16.

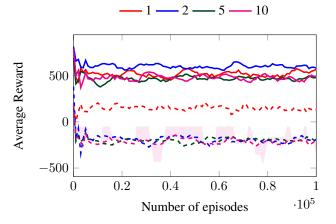


Figure 16: Intercept with an LSTM-based SAC agent that interprets sequences of observations through the use of a memory buffer. Each line represents a different instance of how many sequential observations was fed to each agent when learning. See (Hausknecht and Stone 2015) for a detailed analysis for the interplay between partially observability and experience replay in RL agents.

B.4 Full Observability Data

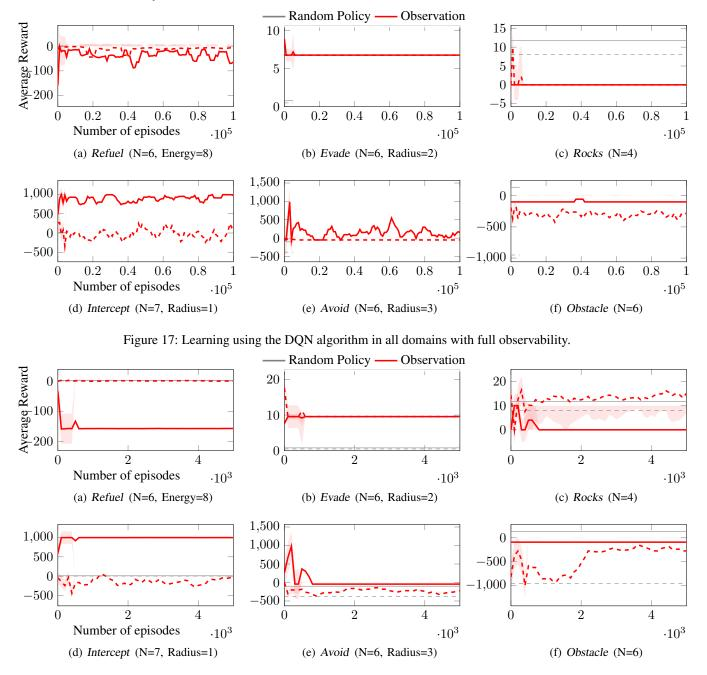


Figure 18: Learning using the REINFORCE algorithm in all domains with full observability.

B.5 Dense Reward Data

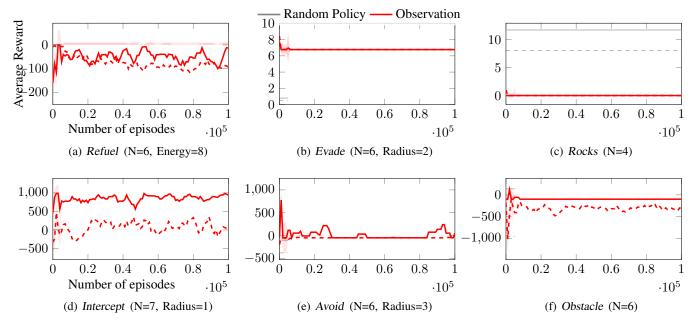


Figure 19: Learning using the DQN algorithm in all domains with full observability and a dense reward function to guide learning.

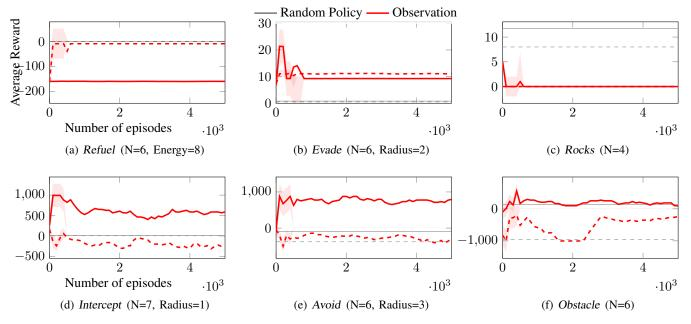


Figure 20: Learning using the REINFORCE algorithm in all domains with full observability and a dense reward function to guide learning.

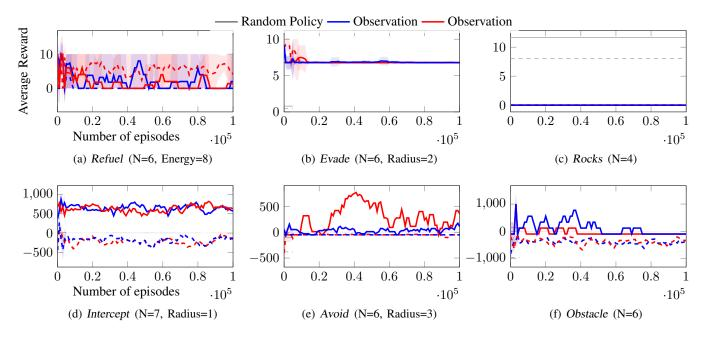


Figure 21: Learning using the REINFORCE algorithm in all domains with partial observability and a dense reward function to guide learning.

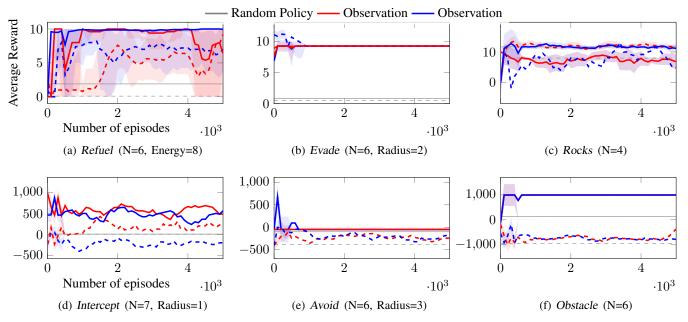


Figure 22: Learning using the REINFORCE algorithm in all domains with partial observability and a dense reward function to guide learning.

B.6 Switch Shield Data

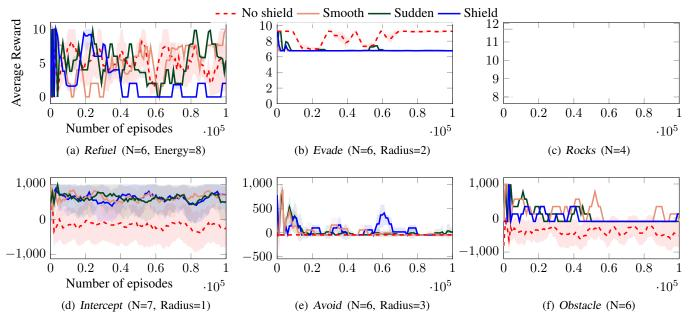


Figure 23: Full set of shield switching examples using the DQN learning algorithm.

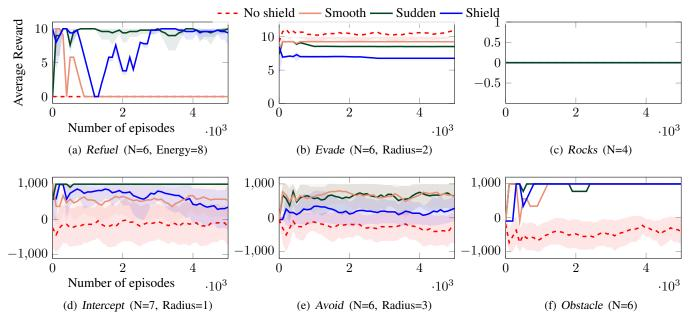


Figure 24: Full set of shield switching examples using the REINFORCE learning algorithm.

B.7 Learning Methods Data

In Figures 25 to 28, we show the full set of experiments similar to Figure 3 for REINFORCE.

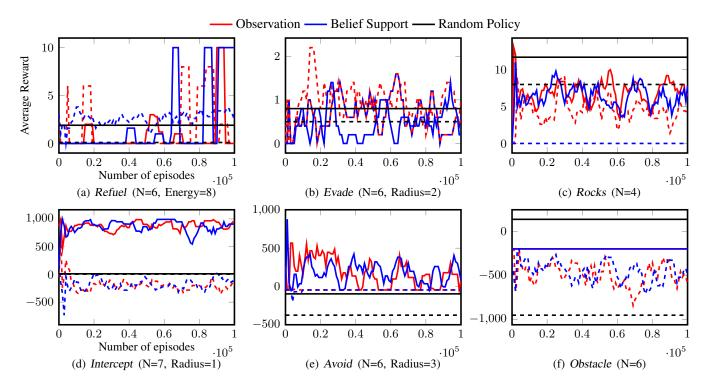


Figure 25: DQN performed with (solid) and without (dashed) a shield restricting unsafe actions. The red lines show when the RL agent is trained using only the observations and the blue lines indicate when the RL agent is trained using some state estimation in the form of belief support. The black lines are the average reward obtained by applying a random policy.

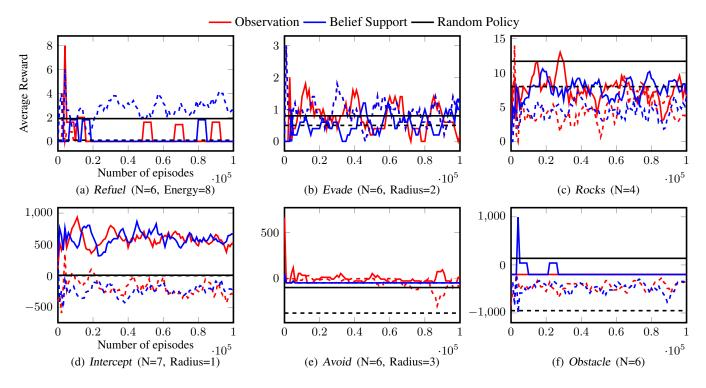


Figure 26: DDQN performed with (solid) and without (dashed) a shield restricting unsafe actions. The red lines show when the RL agent is trained using only the observations and the blue lines indicate when the RL agent is trained using some state estimation in the form of belief support. The black lines are the average reward obtained by applying a random policy.

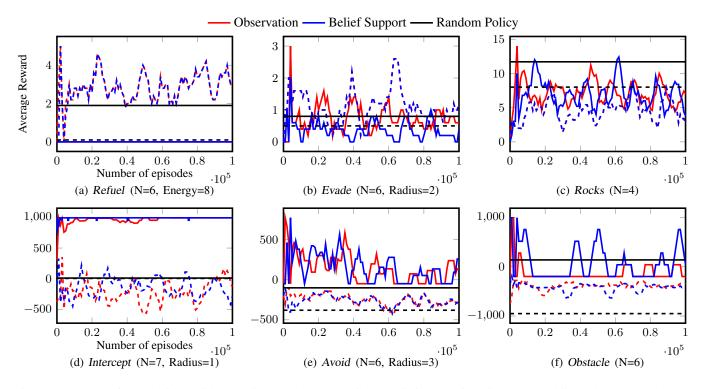


Figure 27: PPO performed with (solid) and without (dashed) a shield restricting unsafe actions. The red lines show when the RL agent is trained using only the observations and the blue lines indicate when the RL agent is trained using some state estimation in the form of belief support. The black lines are the average reward obtained by applying a random policy.

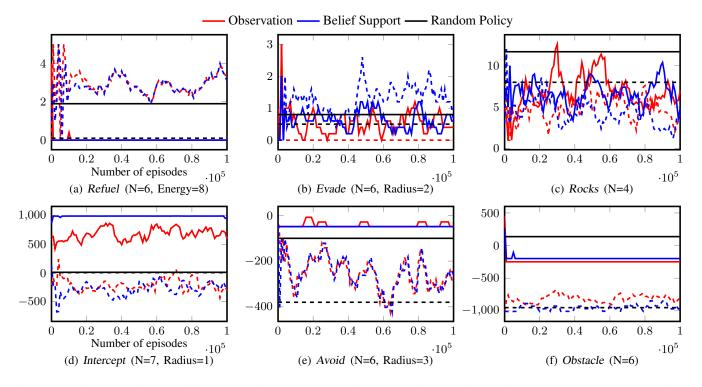


Figure 28: Discrete soft-actor critic (SAC) with an LSTM architecture performed with (solid) and without (dashed) a shield restricting unsafe actions. The red lines show when the RL agent is trained using only the observations and the blue lines indicate when the RL agent is trained using some state estimation in the form of belief support.

Safe Reinforcement Learning via Shielding under Partial Observability

Anonymous submission

A Technical Appendix

In this section, we present the setup for the experiments. In particular we give details for the set of experiment domains, reward models and RL agent hyperparameters.

A.1 Domain Descriptions

Rocks Rocks is a variant of *RockSample* (Smith and Simmons 2004). The grid contains two rocks which are either valuable or dangerous to collect. To find out with certainty, the rock has to be sampled from an adjacent field. The goal is to collect a valuable rock (+10 reward), bring it to the drop-off zone (+10), and not collect dangerous rocks (-10).

Refuel Refuel concerns a rover that shall travel from one corner to the other (+10 reward), while avoiding an obstacle on the diagonal. Every movement costs energy, and the rover may recharge at dedicated stations to its full battery capacity, but neither action yields a reward or cost. Collisions and empty battery levels terminate the episode. The rover receives noisy information about its position and battery level.

Evade Evade is a scenario where an agent needs to reach an escape door (+10 reward) and evade a faster robot. The agent has a limited range of vision (Radius), but may choose to scan the whole grid instead of moving.

Avoid Avoid is a related scenario where an agent attempts to reach a goal (+1000) in the opposite corner and keep a distance from patrolling robots on fixed routes that move with uncertain speed, yielding partial information about their position. If being caught, the robot receives a reward of (-1000). Furthermore, every step yields -1 reward.

Intercept Contrary to Avoid, in Intercept an agent aims to meet (+1000) a robot before that robot leaves the grid via one of two available exits (-1000). The agent has a view radius and observes a corridor in the center of the grid. Movements are penalized with a reward of -1.

Obstacle Obstacle describes an agent navigating through a maze (movement: -1) of static traps where the agent's initial state and movement distance is uncertain, and it only observes whether the current position is a trap (-1000) or exit (+1000).

A.2 Normalized Reward

To evaluate RL agent performance across all domains we modify the reward such that the agent will take a value between 0 and 1, where 1 is the known highest possible value that the RL agent can achieve. For each domain, this normalization involves the following computations:

Rocks We add 10 to each return, then divide by 30.

Refuel We divide each return by 10.

Evade We divide each return by 10.

Avoid We add 1000 to each return, then divide by 2000.

Intercept We add 1000 to each return, then divide by 2000.

Obstacle We add 1000 to each return, then divide by 2000.

	Episode Length	100
Rocks	Grid-size	6
ROCKS	States S	331
	Shield compute time (s)	19
	Episode Length	100
	Grid-size	6
Refuel	Maximum energy level	8
	States S	270
	Shield compute time (s)	6
	Episode Length	350
	Grid-size	6
Evade	Vision radius	2
	States S	4232
	Shield compute time (s)	142
	Episode Length	100
	Grid-size	100
Avoid	Vision radius	3
	States S	5976
	Shield compute time (s)	167
	Episode Length	100
	Grid-size	7
Intercept	Vision radius	1
	States S	4705
	Shield compute time (s)	116
	Episode Length	100
	Grid-size	6
Obstacle	States S	37
	Shield compute time (s)	2

Table 1: Constants and parameters for each environment in experimental setups.

A.3 Dense Reward Shaping

We examine the effect of reward shaping that provides a guide for the RL agent while learning. While these *shaped-reward* functions are provided to the leaner, we perfrom evaluations on the original sparse domains. For each domain, this dense reward shaping takes the following form:

Rocks The agent receives a reward as a function of distance to the drop-off zone and proximity to a good rock.

Refuel The agent receives a reward as a function of distance to the target.

Evade The agent receives a reward as a function of distance to the target.

Avoid The agent receives a reward as a function of distance to the target.

Intercept The agent receives a reward as a function of relative distance between itself and the the robot.

Obstacle The agent receives a reward as a function of distance to the target.

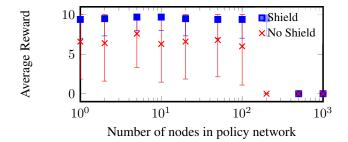


Figure 1: Performance of training on different values of the policy network's hyperparameters with and without a shield. Each point represents the policy performance on *Refuel* across 10 evaluations after 2000 episodes of REINFORCE.

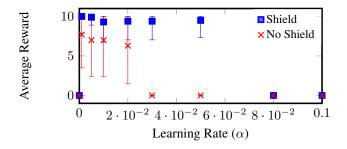


Figure 2: Performance of training on learning rates for an RL agent with and without a shield. Each point represents the policy performance on *Refuel* across 10 evaluations after 2000 episodes of REINFORCE.

A.4 Hyperparameter Selection

Network parameters To study the effect of a shield on different RL methods and domains, we ensured that the chosen hyperparameters were consistent between each experiment. We employed the default settings from the examples provided in the *tf-agents* (Guadarrama et al. 2018) documentation version 0.9.0 with one exception. For discrete SAC (Christodoulou 2019), we modify the *tf-agents* (Guadarrama et al. 2018) implement to handle discrete actions but also we added an LSTM layer in the actor network, see Table 5. The hyperparameter values for each learning setting are given in Tables 2 to 6. Tuning for all domains and agents is beyond the scope of this work.

In Figures 1 to 4 we show the effects of varying hyperparameters for the *Refuel* and *Obstacle*. In Figures 1 and 3 we examine the effect of varying the nodes per layer in the policy network of the REINFORCE algorithm. Similarly, in Figures 2 and 4 we examine the effect of varying the learning rate training parameter.

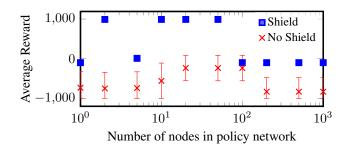


Figure 3: Performance of training on different values of the policy network's hyperparameters with and without a shield. Each point represents the policy performance on *Obstacle* across 10 evaluations after 2000 episodes of REINFORCE.




Figure 4: Performance of training on learning rates for an RL agent with and without a shield. Each point represents the policy performance on *Obstacle* across 10 evaluations after 2000 episodes of REINFORCE.

Actor Network	Hidden layers	1
Parameters	Nodes per layer	100
rarameters	Activation function	ReLu
	Hidden layers	1
Value Network	Nodes per layer	100
Parameters	Activation function	ReLu
	Value Est. Loss Coeff.	0.2
	Optimizer	ADAM
Training	Learning rate	3e - 2
Parameters	Minibatch size	64
	Discount γ	1
Other Parameters	Evaluation Interval	100
Outer rarameters	Evaluation Episodes	10

Table 2: Hyperparameters used in deep REINFORCE numerical experiments.

Q-Network	Hidden layers	1
Parameters	Nodes per layer	100
Farameters	Activation function	None
	Optimizer	ADAM
Training	Learning rate	3e - 2
Parameters	Minibatch size	64
	Discount γ	1
Other Parameters	Evaluation Interval	1000
	Evaluation Episodes	10

Table 3: Hyperparameters used in deep Q-network (DQN) and double Q learning (DDQN) numerical experiments.

Actor Network	Hidden layers	2
Parameters	Nodes per layer	(200,100)
1 arameters	Activation function	tanh
Value Network	Hidden layers	2
Parameters	Nodes per layer	(200,100)
Parameters	Activation function	ReLu
	Optimizer	ADAM
Training	Learning rate	3e-2
Parameters	Minibatch size	64
	Discount γ	1
Other Parameters	Evaluation Interval	1000
	Evaluation Episodes	10

Hidden dense layers 2 (50,20) Q-Network Nodes per layer Parameters Activation function ReLu LSTM layer size 15 ADAM Optimizer Learning rate Training 3e - 2Minibatch size Parameters 64 Discount γ 1 **Evaluation Interval** 1000 Other Parameters **Evaluation Episodes** 10

Table 4: Hyperparameters used in proximal policy optimization (PPO) numerical experiments.

Table 6: Hyperparameters used in deep recurrent Q-network
(DRQN) in memory comparison experiment.
(

Actor Network Parameters	Hidden layers	3
	Nodes per layer	(400,300)
	LSTM size	40
	Activation function	ReLu
Critic Network Parameters	Hidden layers	2
	Nodes per layer	300
	LSTM size	40
	Activation function	tanh
Training Parameters	Optimizer	ADAM
	Learning rate	3e-2
	Minibatch size	64
	Discount γ	1
	Importance ratio clipping	1
	Target Update τ	0.05
	Target Update Period	5
Other Parameters	Evaluation Interval	1000
	Evaluation Episodes	10

Table 5: Hyperparameters used in discrete soft actor-critic (SAC) numerical experiments.

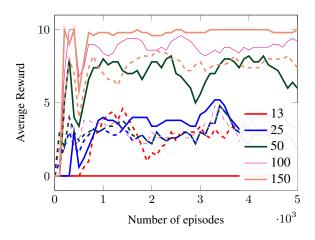


Figure 5: Variable episode maximum length for *Refuel*. Solid lines indicate shielded RL agents and dashed lines represent unshielded RL agents.

B More Results

In this section of the appendix we present some additional observations on safe learning via shielding. First we describe some interesting performance outcomes and later we give the results for the complete set of experiments in the main body.

B.1 Episode Lengths and Degrading Performance

Shields can degrade performance. In Figure 5, we show that in Refuel, only when exploring sufficiently long episodes, the agent converges towards an optimal policy. In this domain, the agent must rely on the uncertain dynamics to reach the goal without running out of fuel. Just before the possibility of diverting too far from a recharge station, the shield enforces backing up and recharging. It may require several attempts before the agent reaches the goal. In Figure 5 we observe that for (very) short episodes, an unshielded agent may perform better. The agent in Figure 5 (red dashed) takes the necessary "risk" of potentially running out of fuel and using the uncertain dynamics to reach the goal under 13 steps in many (but not all) cases. This violates the safety constraint, but the performance is better than when the (shielded) agent never reaches the goal. This effect fades out with increasing episode length, because the probability that the dynamics turn out favorably increases over time.

B.2 Fixed Policy For Guiding Learning

We show how giving an RL agent a method of safe exploration can help guide it without necessarily restricting all choices. We provide an experiment set where the RL agent has a fixed exploration policy, i. e., a policy that selects from the shielded set of actions with probability p. The random choice from the safe set of actions means that it explores with more safety than its unshielded counterpart. In Figure 6 Notice the difference in performance in the first 1000 episodes.

B.3 Input Representation Insights

Here we examine different effects of what inputs the RL agent uses to make decisions. We detail concepts such as

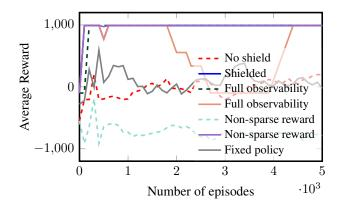



Figure 6: Ablation study comparing the different inputs for performing REINFORCE on the *Obstacle* domain. Each line used the belief support for the policy input representation.



(a) Obstacle at t = 2 (b) Obstacle at t = 3 (c) Obstacle at t = 4

Figure 7: Incremental states of *Obstacle* environment where the agent (dark blue) handles uncertainty by maintaining a belief set of states (shaded in blue). The goal (green) and obstacles (red) are static. At t = 2 the agent takes south and again at t = 3, which results in a collision at t = 4

partial observability, state estimation,

Ambiguity in partially observable settings One of the challenges of RL in partially observable environments is handling a potentially ambiguous and conflicting set of states. The agent must learn to distinguish states with similar observations. This challenge is most evident in the Obstacle domain. Consider the agent in Figure 7, which could occupy any one of the blue shaded states. At the agent's position at t = 2 in Figure 7(a), estimated Q-values (from DQN) are roughly (733, 784, 606, 687) for (west, south, north, east) respectively. The unshielded RL agent in this situation is willing to risk possible collision if the agent is in state x = 2for the significant advantage gained by taking south for any state in x = 1. Then, the agent collides with the obstacle at (x = 3, y = 4), yielding a -1000 penalty. When the belief support contains just the x = 2 states, the Q-values are (499, -456, -417, 404), which indicates that the DQN algorithm is struggling to account for high uncertainty. Shields disable such actions and thus improve further convergence.

Input format The shield is more than just a state estimate. In fact, even when we include as much information as possible, in the form of a vector that stacks the observation, the belief-support state estimate and the action mask that a shield would recommend, the shielded RL agent still outperforms its






Figure 8: A comparison of three input representations for an RL agent learning on *Obstacle*. The combined representation (green) is an integer vector that contains the information of both the observation vector (red), the belief-support vector (blue) and the action mask at that instant.

unshielded counterpart. In Figure 8, a shielded RL agent with a simple observation representation (red) vastly outperforms the unshielded, high-information agent (dashed green).

Experience replay for POMDPs For the experience replay, we utilize the uniform sampled replay buffer with a mini-batch size of 64. For DQN, DDQN, PPO and discrete SAC we collect and train in step intervals and for REIN-FORCE, we collect data as full episode runs. We also conducted experiments where we gave the RL sequences of observations as an input for training. This experience replay technique is explored in (Hausknecht and Stone 2015), where a RL agent with a DRQN can interpret partial information from multiple observations in sequnce. With that movitation we compared our discrete SAC agent (with its LSTM memory cell) for different input lengths, see Figure 9.

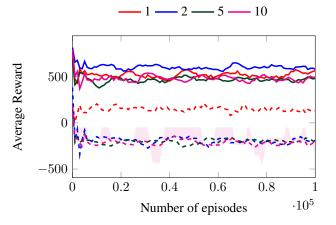


Figure 9: *Intercept* with an LSTM-based SAC agent that interprets sequences of observations through the use of a memory buffer. Each line represents a different instance of how many sequential observations was fed to each agent when learning. See (Hausknecht and Stone 2015) for a detailed analysis for the interplay between partially observability and experience replay in RL agents.

B.4 Full Observability Data

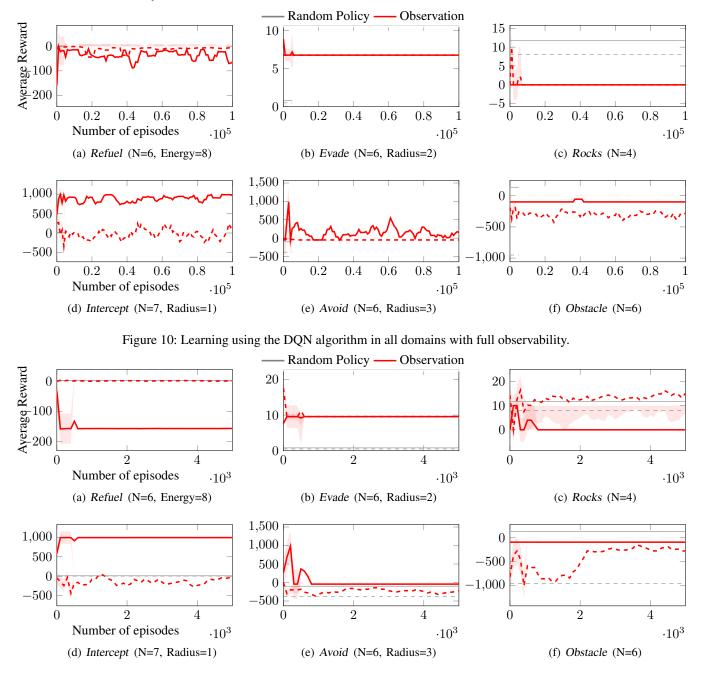


Figure 11: Learning using the REINFORCE algorithm in all domains with full observability.

B.5 Dense Reward Data




Figure 12: Learning using the DQN algorithm in all domains with full observability and a dense reward function to guide learning.

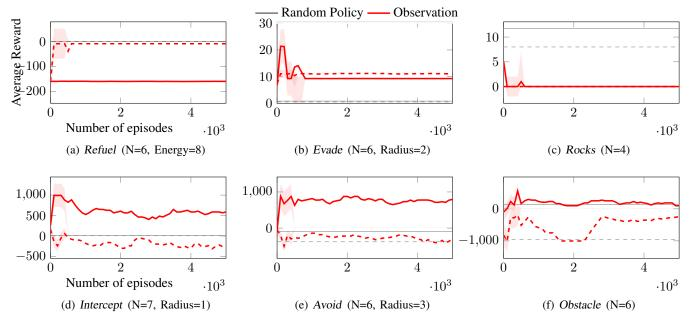


Figure 13: Learning using the REINFORCE algorithm in all domains with full observability and a dense reward function to guide learning.




Figure 14: Learning using the REINFORCE algorithm in all domains with partial observability and a dense reward function to guide learning.

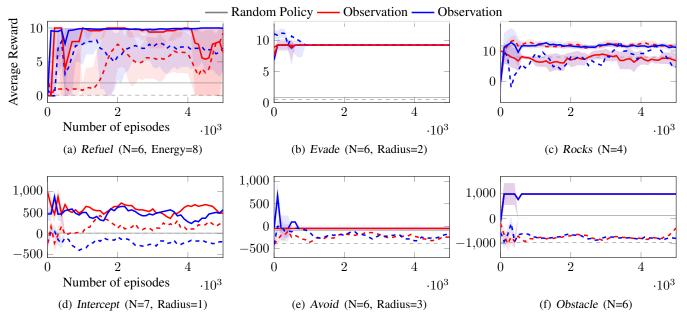


Figure 15: Learning using the REINFORCE algorithm in all domains with partial observability and a dense reward function to guide learning.

B.6 Switch Shield Data




Figure 16: Full set of shield switching examples using the DQN learning algorithm.

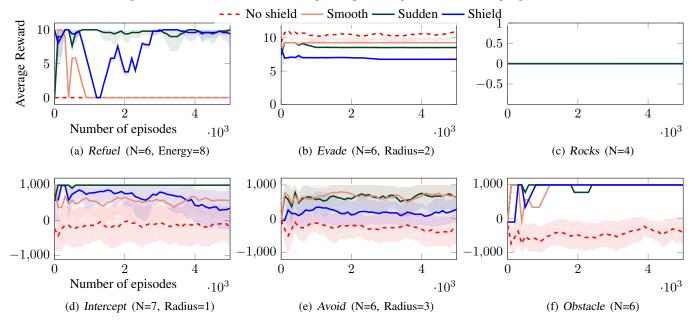


Figure 17: Full set of shield switching examples using the REINFORCE learning algorithm.

B.7 Learning Methods Data

In Figures 18 to 21, we show the full set of experiments similar to Figure 3 for REINFORCE.

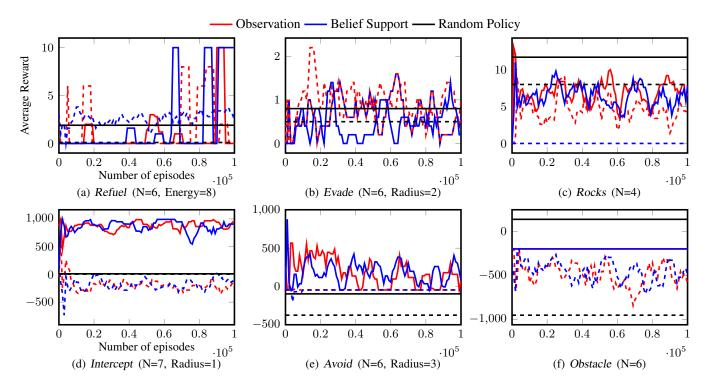


Figure 18: DQN performed with (solid) and without (dashed) a shield restricting unsafe actions. The red lines show when the RL agent is trained using only the observations and the blue lines indicate when the RL agent is trained using some state estimation in the form of belief support. The black lines are the average reward obtained by applying a random policy.




Figure 19: DDQN performed with (solid) and without (dashed) a shield restricting unsafe actions. The red lines show when the RL agent is trained using only the observations and the blue lines indicate when the RL agent is trained using some state estimation in the form of belief support. The black lines are the average reward obtained by applying a random policy.




Figure 20: PPO performed with (solid) and without (dashed) a shield restricting unsafe actions. The red lines show when the RL agent is trained using only the observations and the blue lines indicate when the RL agent is trained using some state estimation in the form of belief support. The black lines are the average reward obtained by applying a random policy.




Figure 21: Discrete soft-actor critic (SAC) with an LSTM architecture performed with (solid) and without (dashed) a shield restricting unsafe actions. The red lines show when the RL agent is trained using only the observations and the blue lines indicate when the RL agent is trained using some state estimation in the form of belief support.

References

Christodoulou, P. 2019. Soft Actor-Critic for Discrete Action Settings. *CoRR*, abs/1910.07207.

Guadarrama, S.; Korattikara, A.; Ramirez, O.; Castro, P.; Holly, E.; Fishman, S.; Wang, K.; Gonina, E.; Wu, N.; Kokiopoulou, E.; Sbaiz, L.; Smith, J.; Bartók, G.; Berent, J.; Harris, C.; Vanhoucke, V.; and Brevdo, E. 2018. TF-Agents: A library for Reinforcement Learning in TensorFlow. https://github.com/tensorflow/agents.

Hausknecht, M. J.; and Stone, P. 2015. Deep Recurrent Q-Learning for Partially Observable MDPs. In *AAAI*, 29–37. AAAI Press.

Smith, T.; and Simmons, R. 2004. Heuristic search value iteration for POMDPs. In *UAI*, 520–527. AUAI Press.