# **QUIP: Query-driven Missing Value Imputation**

Yiming Lin University of California, Irvine yiminl18@uci.edu

# ABSTRACT

This paper develops a query-time missing value imputation framework, entitled QUIP, that minimizes the joint costs of imputation and query execution. QUIP achieves this by modifying how relational operators are processed. It adds a cost-based decision function in each operator that checks whether the operator should invoke imputation prior to execution or to defer the imputations for downstream operators to resolve. QUIP implements a new approach to evaluating outer join that preserve missing values during query processing, and a bloom filter based index structure to optimize the space and running overhead. We have implemented QUIP using ImputeDB - a specialized database engine for data cleaning. Extensive experiments on both real and synthetic data sets demonstrates the effectiveness and efficiency of QUIP, which outperforms the state-of-the-art ImputeDB by 2 to 10 times on different query sets and data sets, and achieves the order-of-magnitudes improvement over offline approach.

#### **PVLDB Reference Format:**

Yiming Lin and Sharad Mehrotra. QUIP: Query-driven Missing Value Imputation. PVLDB, 14(1): XXX-XXX, 2022. doi:XX.XX/XXX.XX

#### **PVLDB Artifact Availability:**

The source code, data, and/or other artifacts have been made available at URL\_TO\_YOUR\_ARTIFACTS.

# **1** INTRODUCTION

# 1.1 Background

A large number of real-world datasets contain missing values. Reasons include human/machine errors in data entry, unmatched columns in data integration [29], etc. Failure to clean the missing data may result in the poor quality of answers to queries that may, in turn, negatively influence tasks such as machine learning [30], data analytics, summarization [22, 24], etc. built on top of data.

Missing value imputation has been extensively studied in the literature, especially from the perspective of ensuring accuracy [16, 31, 39, 44]. Traditional Extract, Transform and Load (ETL) data processing pipeline treats missing value imputation as part of an offline data preparation process that cleans all the data prior to making it available for analysis. Such an data preparation step is often costly if data is large and if cost per imputation is high.

Sharad Mehrotra

University of California, Irvine sharad@ics.uci.edu

SELECT U.name, T.time, T. room\_location
FROM Trajectories as T, Space as S, User as U
WHERE T.mac\_address = U.mac\_address AND
T.Room\_location = S.room AND S.building = 'DBH' AND
T.Room\_location in {2065, 2011, 2082, 2035, 2206}

### Figure 1: Query

With the recent drive towards Hybrid transaction/analytical processing (HTAP) systems [13] (that support real-time analysis on data as it arrives) and emergence of the extract-load-transform (ELT) process (wherein data is loaded into data lakes and transformed, e.g., cleaned, at a later time), we need to rethink how data cleaning should be performed in preparing data for analysis. In particular, database systems should support mechanisms to clean data lazily, when the need to clean the data arises during query processing. Compared to cleaning the entire dataset, cleaning only the portion needed for the query during query processing reduces the wasted effort and computational resources. Furthermore, cleaning the entire data set might not even be feasible in domains where datasets can be very large. Often, predicting the right dataset to clean is not feasible, specially when analysts may perform ad-hoc queries on the data. In such situations, the only recourse is to clean data needed to answer the query during query processing.

Query-time data cleaning opens the challenge of co-optimizing data cleaning with query processing. Since data cleaning as part of a query increases query latency, technique must be developed to minimize data that is cleaned in order to answer the query so as to reduce latency. Query-time data cleaning approaches have been previously studied for a variety of data cleaning tasks. For instance, [10, 11] developed query-time cleaning approaches for entity resolution while [21] develops a query-time cleaning approach for violation detection and repair. ImputeDB [17] develops a method for query-time missing value imputation (which is also the problem we study in this paper) and refer to it as *on-the-fly* imputation. We note that the term "On-the-fly" data cleaning has also been used in a different sense in some other works such as as [15, 25] where the goal is to clean the entire database but to make data available iteratively while the cleaning is in progress <sup>1</sup>.

# 1.2 QUIP

This paper develops *QUIP*, a *QU*ery-time approach for m*Is*sing value im*P*utation that exploits query semantics to reduce the cleaning overhead. Specifically, given as input an SQL query and a corresponding query plan generated by any commercial relational query optimizer (e.g., such as PostgreSQL) or a specialized optimizer designed to reduce imputation costs (e.g., such as ImputeDB [17]), QUIP develops an execution strategy that minimizes the overall (joint) cost of imputing missing data and executing the query based on the query plan.

This work is licensed under the Creative Commons BY-NC-ND 4.0 International License. Visit https://creativecommons.org/licenses/by-nc-nd/4.0/ to view a copy of this license. For any use beyond those covered by this license, obtain permission by emailing info@vldb.org. Copyright is held by the owner/author(s). Publication rights licensed to the VLDB Endowment.

Proceedings of the VLDB Endowment, Vol. 14, No. 1 ISSN 2150-8097. doi:XXXX/XXXXXX

<sup>&</sup>lt;sup>1</sup>Such a problem is complementary to the lazy cleaning approach at query time and should not be confused with query-time approaches.

Mac_address	Time	Room_location
4fep	12pm	2206
3a4b	2pm	NULL ( $N_1 = 3001$ )
4fep	1pm	NULL ( $N_2 = 2082$ )
25ya	3pm	NULL ( $N_3 = 2099$ )
fff1	1pm	3119
9aa4	2pm	2214

Table 1: Trajectories (T)

Room	Floor	Building
2214	2	NULL ( $N_4 = DBH$ )
2206	NULL ( $N_5 = 2$ )	DBH
2011	2	DBH
3119	3	NULL ( $N_6 = ICS$ )
2065	2	NULL ( $N_7 = DBH$ )

-				
Table 2:	Sp	ace	(S)	)

Name	Email	Mac_address			
Mike	mike@uci.edu	NULL ( $N_8 = fff1$ )			
Robert	robert@uci.edu	4fep			
John	john7@uci.edu	NULL ( $N_9 = 9aa4$ )			

Table 3: User (U)

We illustrate the key insights behind QUIP by using a motivating example. Consider a real data set, WiFi location data, collected by sensor data management system *TIPPERS* [36] in UCI. In Tables 1-3, we select a subset of WiFi location data, *Trajectories, Space* and *User. Trajectories* collects the room locations of devices with the corresponding time stamps, *Space* stores the metadata for room, floor and building where this room is located, and *User* records the user information that contains the name, email of the user and mac address of the device owned by this user. There are totally 9 missing values in Table 1, 2 and 3 (represented as NULL values, from  $N_1$  to  $N_9$ , and the blue colored values in brackets are real values that would result were we impute the missing values ), and we treat the imputation method to repair such missing values as black box.

Now consider a commonly used SPJ query in our scenario, in Figure 1, that computes the trajectories (i.e., time and room location) for all registered users (i.e., users in User table) in the locations of interest (e.g., specific rooms in Donald Bren Hall (DBH) building). To reduce number of unnecessary imputations, query execution could delay imputing a missing value until the tuple (with the missing value) encounters an operator that cannot be evaluated without imputation. Such an approach prevents cleaning data that is not necessary to answer the query, and has been used in systems such as [10] and in ImputeDB [17] in the context of missing value imputation. While delaying imputation (until an operators that require data to be cleaned is encountered) reduces the overhead, nonetheless, as we will show, much further improvement could be possible by modifying operator implementations to preserve tuples with missing values thereby enabling the possibility to further delay imputation to later in the query execution. Such a delay could prevent imputation if the tuple containing the missing value is discarded by downstream operators based on different predicates whose evaluation does not require missing value to be imputed. Let us see such a possibility of saving imputations using an example.

Consider first the strategy that cleans data as soon as it encounters an operator that requires it to be cleaned (as in ImputeDB). The total imputation cost will depend upon the query plan chosen to execute the query. For the query in Figure 1, several different query plans are possible. Consider, for instance, a plan where selections (on both tables T and S) are pushed before the join. Irrespective of the join order, all missing values for attributes, i.e., T.room\_location, S.Building, and those under join attributes, i.e., U.mac\_address, will be imputed resulting in a total of 8 imputations. An alternate plan might be to delay selections after the joins with the cost of potential high query processing overhead. If, for instance, T.room\_location=S.Room executes first, 3 imputations will be invoked to impute the missing values for the T.room\_location  $(N_1, N_2, N_3)$ . It will result in 3 matched tuples (with room location

as 2206, 3119, 2214). Next  $N_8$ ,  $N_9$  will need to be imputed to execute  $T \bowtie U$ , which returns further 3 matches (with mac address as 4fep, fff1 and 9aa4). Now it requires 2 further imputations ( $N_4$ ,  $N_6$ ) to evaluate selection predicate S.Building = 'DBH'. Thus, such a plan would result in 7 imputations. We note that a plan where T.Room\_location=S.room is executed first also needs 5 imputations. Finally, if we only delay one of the two selections, and clean as soon as an operator encounters missing value, we need 5 (or 6) imputations depending on which selection predicate is pushed down/pulled up.

In contrast, let us now consider a strategy that has the capability to delay imputations and preserve missing values in query processing. Such a strategy could delay imputing prior to selection operations, i.e., S.Building = 'DBH' and T.Room\_location = {2065, 2011, 2082, 2035, 2206}, and join operation T.Room\_location = S.Room and impute missing values U.mac\_address (2 missing values), when executing the join operation T.mac\_address = U.mac\_address. This will result in 2 matches (mac\_address = 4fep) and the other tuples will be eliminated. Then such a strategy will impute  $N_2$  which is equal to 2082, leading to no match in Space table and thus computing the query above with just 3 imputations.

While this is a toy example with modest savings of a few imputations, in real data set, where cardinality of Trajectories and User table are large (e.g., over 40 million trajectories tuples and 60k+ devices (users) tuples in 10 months UCI-WiFi data set), such an approach can provide an order of magnitude reduction in the number of imputations. With the imputation being expensive such savings can be very significant. Such savings in imputations, as will become clear later in the paper, do come with the increased overhead of preserving tuples with missing values in operators. The key is to design a solution that minimizes the overhead paid by operators to preserve such tuples, and to design a cost-based approach to judiciously decide whether to preserve tuples (and hence potentially reduce imputation costs) or to impute right away so as not to incur overhead of preserving tuples.

This paper develops QUIP, a lazy approach to imputing missing values during query processing, that decouples the need to impute data from the logic of operator implementation. QUIP makes two main modifications to existing query processing. First, it modifies current implementations of the relational operators to be aware that the data may contain missing values and extends the operator implementations to preserve such tuples. For example, consider the selection condition S.building = 'DBH' in the query shown in Figure 1. If the selection operator sees a missing value v, it decides on whether to impute v and evaluate the predicate precisely, or to defer imputation (and correspondingly selection condition evaluation) to downstream operators to handle. The benefit of delaying arises if the downstream operator eliminates the object (due to

its other associated predicate) thus preventing the need to impute the missing values *v*. QUIP develops efficient ways to implement preserving tuples with missing values without the overhead of quadratic increase in size as would be the case if join conditions were naively extended to preserve missing values. Instead, QUIP uses a carefully designed outer join for this purpose.

With operators extended to preserve tuples, QUIP successfully decouples imputation from operator implementation allowing for missing value imputations to be incorporated anywhere in the query tree. Such a capability allows QUIP to reduce the number of imputations in the example above. QUIP can delay imputing prior to selection operations, i.e., S.Building = 'DBH' and T.Room\_location = {2065, 2011, 2082, 2035, 2206}, and join operation T.Room\_location = S.Room and, instead, impute missing values U.mac\_address (2 missing values), when executing the join operation T.mac\_address = U.mac\_address. This will result in 2 matches (mac\_address = 4fep) and the other tuples will be eliminated. QUIP, then, imputes  $N_2$  which is equal to 2082, leading to no match in Space table. Thus, QUIP can process the query with the (minimal) number of imputations - viz., 3 in this case.

Note that, QUIP's goal is not just to minimize imputations. Instead, it minimizes the joint cost of imputing and query processing. If the imputation is cheap, QUIP will tend to first impute missing values instead of delaying them to reduce query execution overhead. To achieve such a goal, the second modification QUIP makes is to use a cost-based approach to automatically guide each operator on whether to impute or delay missing values by considering both imputation and query processing overheads.

**Contribution:** The paper introduces QUIP framework to answer SQL queries over data that may contain missing values. QUIP judiciously delays imputations to minimize the combined cost of imputing and query processing simultaneously. The key to QUIP is a time and space-efficient outer-join based mechanism to preserve missing values as well as several efficient data structures to wisely remove unnecessary missing values in query processing. QUIP outperforms the state-of-the-art solutions by 2 to 10 times on different query sets and data sets, and achieves the order-of-magnitudes improvement over offline approach. In the rest of the paper, in Section 2 and 3, we described the preliminaries and overview of the approach. Section 4 introduces data structures used in QUIP. Section 5 to 6 describe QUIP algorithm. Section 7 evaluates QUIP, and Section 8 concludes the paper.

# 2 PRELIMINARIES

# 2.1 Imputation Operation

As in [17], we view imputation approaches as *blocking* or *nonblocking* in terms of query processing. A blocking strategy reads the whole data to learn a model for imputation (before it imputes any missing value), while a non-blocking strategy can impute missing values independently reading only a (subset of related) tuples. Imputation approaches can roughly be characterized as statistics based, rule based, master data based, time-series based, or learning based approaches [31]. Of these, other than the learning based approaches, many techniques could be used in a non-blocking setting. For instance, ImputeDB [17] used a non-blocking statistics-based mean-value method that replaces a missing value with the mean of the available values in the same column using histograms. Since

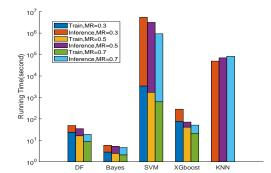


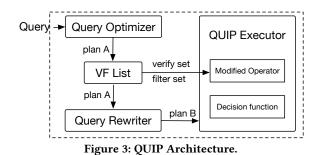
Figure 2: Training and Inference time for different MLs.

histograms are often maintained for query optimization and approximate processing [26, 41] such a technique is non-blocking. Strategies that use master data [19, 38, 42, 43] are also non-blocking since they look up a knowledge base and crowd source the imputations one tuple (or a set of tuples) at a time. Imputation strategies in time series data [14, 28, 32] are often performed by learning patterns over *historical* data to forecast *current* missing values or using the correlation across the time series. An example is LOCATER [32] that imputes each missing location of a user at one time stamp by learning user's pattern from historical data. Such methods also clean one tuple at a time and are, hence, non-blocking. Rule based imputation methods based on differential dependency [39] or editing rules [20] often impute missing values by replacing them with corresponding value of similar objects.

In non-blocking strategies the overall cost of imputation is proportional to the number of tuples imputed and hence, QUIP, which is designed to exploit query semantics to reduce number of imputations performed, can bring significant improvements.

In contrast to the above, learning-based approaches are often blocking. Such techniques, as in [37], may use models such as generative adversarial network (GAN) [12] that can take over hours to train. Such techniques are, hence, not suitable for being called from within online analysis queries due to long latency due to training prior to imputation. Given such a limitation, several prior works have explored reducing the training time of learning-based methods. Miao et al [37] select a small representative sample (about 5%) to speed training by about 4x while maintaining imputation accuracy guarantees. Two widely used learning approaches, XGboost [18] and LightGBM [27] use histograms to speed up training. (Their APIs are available in standard python packages [5]) Using histograms can reduce training time dramatically - e.g., Xgboost [5] using histograms takes 69.8s on a one-million size table with 10 attributes using 700k training samples and achieves accuracy of 0.985, while it takes only 1s while training on the 20k samples picked by Miao's approach [37] to achieve 0.971 accuracy. Sampling and histogram methods make learning-based methods amenable to online processing by dramatically reducing learning costs. If learning-costs can be brought down to make blocking strategies practical in online settings, QUIP can bring further improvements by reducing redundant imputations. This is specially the case when the models learnt are relatively complex with non-negligible inference times. Figure 2 lists several machine learning approaches widely used for missing value imputation<sup>2</sup>. The figure shows the training time versus total

<sup>&</sup>lt;sup>2</sup>All of these methods have standard Python packages (in sklearn or xgboost).



inference time by varying the percentage of missing values (called missing ratio (*MR*) for a table with 1M rows, 10 attributes where 1 column have missing values. For approaches with expensive inference, such as SVM and KNN (sklearn.impute.KNNImputer), QUIP achieve 5x to 15x speed-up over ImputeDB in real data by reducing the number of tuples imputed in experiment in Section 7.

In summary, QUIP is useful for non-blocking imputation approaches and also for blocking approaches when learning time is reduced (via sampling, histograms, etc.) so as not to dominate the total inference time, or when imputation of individual missing value itself is expensive (e.g., rule-based approaches).

# 2.2 Analysis-aware Data Cleaning

The work most relevant to us is ImputeDB [17] that we have already discussed. As mentioned earlier, while ImputeDB and QUIP overlap in their goals, they offer complementary solutions: while ImputeDB develops a novel optimizer that generates a query plan to minimize joint cost of imputation and query processing, QUIP takes a query plan, (e.g., the one generated by ImputeDB), and executes in a way so as to eliminate imputations as much as possible while executing the plan. Our experiments show that by steering the cleaning in the context of the ImputeDB query plan QUIP gets 2 to 10 times of improvement. Our work is also related to query-time cleaning approaches as in [10, 11, 21]. [21] explores repair of denial constraint violations on-demand to integrate data cleaning into the analysis by relaxing query results. QDA [10, 11] develops a lazy strategy for entity resolution to reduce entity resolution overhead during query processing. The method uses a sketch based approach as a filter to eliminate non-matching tuples to reduce cost of ER during queries. The approach developed is specific to ER setting with blocks and there is no effective way to use it for missing value imputation. A naive approach to use the strategy of [11] in our setting (as we will show in Section 7) leads to very high overhead.

#### **3 QUIP OVERVIEW**

This section provides an overview of QUIP that executes lazy evaluation of mixed imputation and query processing. The overall strategy is illustrated in Figure 3.

The goal of QUIP is to allow as much laziness as one needs to optimize the joint cost of imputations and query processing, essentially, ensuring *lazy but correct* execution, where correct execution means that the answers returned by QUIP for a query Q is identical to what would be returned had we imputed all the missing values prior to the query execution. Consider a query Q (as in Figure 1). QUIP uses a third-party optimizer, (e.g., a standard commercial system such as PostgreSQL or a specialized optimizer such as that supported by ImputeDB), to first generate a query plan (plan A in

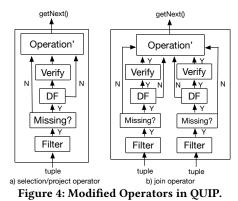


Figure 3). Given a plan, a data structure entitled VF List is created that will help guide how operators in the query plan are modified. In particular, for each operator in the plan, the meta-data stored in the data structure will help determine which tuples do not need to be imputed since they do not meet the query conditions associated with the operators downstream. After this step, the query plan is passed to a *Query Rewriter* that rewrites the plan using modified operators that QUIP implements. (plan *B* in Figure 3). Query rewriter does not change the structures of the query plan but replaces each operator with new modified operators can impute, process missing values, or delay imputations to later query processing based on a cost-based *decision function*.

The flow of data in the modified selection and join operators are illustrated in Figure 4. What QUIP modifies is how tuples are routed through the operator. For each tuple that passes through an operator, the modified operator first tests a filter condition to check if this tuple can be filtered due to an active predicate. Such a predicate helps determine if there exists a condition associated with a downstream operator that will not be satisfied by the tuple. For the tuple *t* that passes the filter, if there are no missing values on the attribute a on which the operator is defined, t is passed to the modified operation for processing. A modified operator, operation, follows the underlying implementations of the original operator but makes minor changes to how it handles NULL values (which may represent missing values). Otherwise, if attribute a on which the operator is defined has a missing value, a decision function, DF is invoked to decide whether or to *impute* or *delay* imputing the missing attribute value v prior to executing the operator. If DF decides to delay the imputation, the tuple is forwarded to the operator. Else, if DF decides to impute v, a verify step is further performed to check if the imputed value v would have failed to pass conditions associated with upstream (i.e., previously executed operators) had those operators seen the imputed value. The tuple with the imputed value is passed to the operator if it succeeds the verification. Details of how filter and verification tests are designed and how the operators are modified become clear in Section 5.

### **4 DATA STRUCTURES**

In this section we describe two data structures used in QUIP, *VF list* and *bloom filter*.

**VF List:** QUIP maintains two sets of predicates in the form of *VF List* (see Figure 5) that consist of a *verify set* and a *filter set* for each operator in the query tree (Figure 6-a,b is query tree for query in

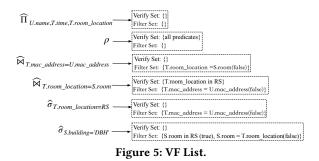


Figure 1.) These sets help implement the verify and filter operations respectively (see Figure 4). The idea of verify set is simple: whenever a missing value is imputed, it must satisfy the predicates associated with all previous operators that are applicable to it which it had skipped previously. Let an operator be o (e.g.,  $\widehat{\bowtie}_{T.room\ location=S.room}$  in the query plan tree (Figure 6-a) of the query (Figure 1)), and the value being imputed correspond to attributes Ao (e.g., T.room\_location and S.Room). We construct verify set for each operator *o* by using all the predicates that are below operator o in query tree and are applicable in attributes  $A_0$ . For example, the verify set of join operator  $\widehat{\bowtie}_{T.room \ location=S.Room}$  is {T.room\_location in RS}<sup>3</sup> since it is applicable to T.room\_location and its associated operator is below the join operator while no predicates are applicable to S.Room. When a missing value v in *T.room\_location* is imputed in  $\widehat{\bowtie}_{T.room\_location=S.room}$  operator, QUIP needs to ensure that v must satisfy T.room\_location in RS. In Figure 5,  $\rho$  is new operator added by QUIP that is put just *above* any selection and join operator in query tree, which will be detailed in Section 5.  $\rho$  will impute all the missing values in the attributes in query predicates for the received tuple, so its verify set carries all predicates in the upstream operators.

Filter set, on the other hand, maintains information to enable the *filter* operation (in Figure 4) to test if a tuple *t* that is input to the (relational) operator o can be filtered away or not. Let  $A_o$ be the attributes associated with o. Filter set is created for each operator in the given query plan tree. For each operator o, we first find all the predicates associated with its downstream operators that are applicable to the attributes of t other than  $A_0$ . As an example, consider selection operator  $o = \sigma_{S.Building='DBH'}$  in plan tree in Figure 6-a) and  $A_o = \{S.Building\}$ , we first add the predicate {*S*.*Room* = *T*.*room\_location*} into its filter set because it is from downstream operators of *o* and it is applicable in relation *S* other than S.Building. Then we extend filter set by finding the transitive closure of current filter set. In this example, predicate {S.Room in RS} will be added. We next associate with each join predicate in the filter set a bit (to denote its status) which is initialized to 0. The bit is modified during query processing to indicate when one of the attributes in the join has no remaining missing values. In such a case, the join condition can be used for pruning imputations. We will later develop an efficient mechanism in Section 5.3 to use it for filtering. To illustrate how filter operation works, consider the filter set for the above selection operator  $\sigma_{S.Building='DBH'}$ , i.e., {*S*.*Room* = *T*.*room\_location*, *S*.*Room in RS*}. We can use the selection predicate {S.Room in RS} right away for each tuple received

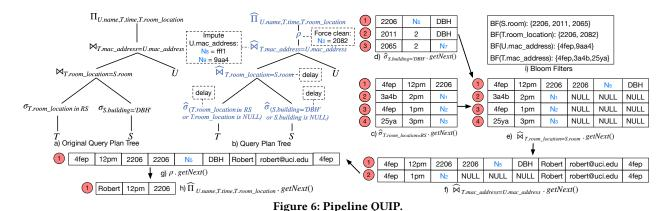
by  $\sigma_{S.Building='DBH'}$  to check if this tuple can be filtered first before imputing missing values under *S.Building* if any. However, {*S.Room* = *T.room\_location*} cannot not be used until there are no missing values in *T.room\_location* during pipeling processing. **Bloom Filter:** QUIP maintains a bloom filter [6] to store attribute values for equi-join operators. Let *BF*(*a*) be the bloom filter built for attribute *a*. In a pipeline implementation, when a tuple rises to the join operator (from either of the two operands), the associated value of the join attribute is inserted into the corresponding bloom filter, if it is not missing. Also, whenever a missing value for a join attribute is imputed (either as part of the join or a further downstream operator), it will be first verified and added into the corresponding bloom filter if it passes the verification.

We next define a concept of bloom Filter completeness with respect to a query Q. Intuitively, a bloom filter of an attribute a, BF(a), is complete wrt Q if BF(a) contains all the values of a that could result in tuples in the answer set of Q. Note that tuples that are filtered away by the selection/join operators will not appear in the query answer, and hence may not be in the bloom filter. Formally, we define the completeness of a bloom filter wrt Q as follows. Let  $Ans_Q$  the set of tuples that satisfies all predicates of Q. Note that if Q contains a final projection, some of the tuples in  $Ans_O$  might not appear in the final answer to Q. However, for the bloom filter BF(a) for attribute *a* to be complete, values of *a* in tuples that satisfy all predicates of *Q* must be in BF(a) even though the tuple is eliminated in the final answer. Tuple (1) in Figure 6-g) is the answer set of query Q in Figure 1. Consider attribute S.room and 2206 is its only one attribute value in query answer. The bloom filter of S.room in Figure 6 is complete because it contains 2206. Note that a complete bloom filter may contain the values that are not query answer, but it must not miss a value that will be part of query answer.

Let BFC(a) be the event that causes the bloom filter BF(a) to be complete. Such an event depends upon the specific implementation of the join algorithm. Consider a join  $L.a \bowtie R.b$ , if this join is implemented using nested loop, for inner relation R, bloom filter BF(R.b) contains all values in R.b (i.e., BFC(R.b) is reached) when the first pass of relation R is processed. For outer relation L, such a condition becomes true only when all tuples have been processed through the join operator. Prior to that we cannot be sure that all of L values that could result in output from the join are in the bloom filter BF(L.a). For hash joins, similar to nested loop, the bloom filter contains all values as soon as the hash table based on inner (build) relation has been built and for outer relation such a condition is reached when all tuples have been processed. For sort merge, or multi-pass hash join, the bloom filters for both relations L and R contains all values as soon as the sort or hash table build is finished. Note that a complete bloom filter BF(a) can only be reached after all the missing values under attribute a have either be imputed or eliminated.

Besides VF list and bloom filter, we also maintain an array, called *missing counter*, that records the number of missing values for each attribute. Such array could be easily initialized using the metadata or statistics in database. Whenever a missing value is imputed or dropped, we will update its corresponding entry in array.

 $<sup>{}^{3}</sup>RS = \{2065, 2011, 2082, 2035, 2206\}$  in query Figure 1 for short.



#### 5 IMPUTATION AND QUERY PROCESSING

In this section, we describe a general framework for query processing with imputations in QUIP treating the decision function in the modified operator as an oracle. Decision functions will be discussed in the next section. The cost-based design of decision function relies on estimating cost of imputing which relates back to how QUIP imputes missing value and executes query. The strategies to handle blocking or non-blocking imputations in QUIP are controlled by decision function and will also be discussed in Section 6. We focus this section on SPJ (select-join-project) query, discuss extensions to aggregate operator, union, set difference operators and nested queries in Section 9.3. Such extensions are relatively straightforward and not discussed in the paper due to length constraints.

QUIP modifies the original query tree input to it (Figure 6-a) based on an external optimizer replacing each operator by its modified counterpart without changing the structure of tree. Further, it adds a new imputation operator (denoted by  $\rho$ ) just above any join and selection operation (Figure 6-b), which will impute all the missing values in the attributes that appear in the predicates of the given query. SPJ operators are modified by changing how data flows through them as shown in Figure 4.

SPJ operators will internally check if a value is missing or not. In QUIP missing values are represented as NULLs. We extend the relational schema with an additional attribute which contains a bit per attribute of the relation. If the value of attribute a in a tuple t is NULL, and the corresponding bit is set to 1, we treat that NULL value of a as missing, else (i.e., the bit is not set) it is treated as a regular NULL. Using the bit by suitably modifying the associated predicate, the operators can differentiate missing values from NULLs. Henceforth (e.g., in Figure 6) we will also differentiate missing and NULL values.

Operators in QUIP are implemented using an *Iterator Interface*. • open(): initializes the operation.

• getNext(): return the next tuple that is satisfied by the modified operators to its father without materializing it.

• close(): all tuples are produced and close the iterations.

#### 5.1 Modified SP Operators

**Modified Selection Operator**, denoted by  $\hat{\sigma}$ . Consider a selection operation  $\hat{\sigma}_{pred}$ , where pred = a op v, where a is an attribute and v is a value, and let t be the tuple that has ascended to this operator. If t passes the *filter* test and t.a is not missing (i.e., the value is not NULL), then  $\hat{\sigma}_{pred}$  simply checks if t.a satisfies the predicate pred.

If *t.a* is missing and the decision function decides to impute *t.a*, then the verify set and predicate will be used to check the imputed value. Note that we can check for *t.a* to be missing by adding an appropriate disjunction in the predicate (as shown in example below). If decision function decides to delay imputation or *t* passes the verify test and the predicate *pred*, then *t* will be returned by  $\hat{\sigma}.getNext()$ . Otherwise, *t* will be discarded and  $\hat{\sigma}.getNext()$  will return the next tuple that satisfies the  $\hat{\sigma}$ .

*Example 5.1.* Figure 6 illustrates the pipeline implementation of query in Figure 1 in QUIP. In Figure 6-c) to h), the numbered red circle represents the order in which *getNext()* function returns these tuples for each operator. Figure 6-b) states the decisions taken by the decision functions in each operator. In selection operator, such as  $\hat{\sigma}_{S.Building='DBH'}$ , we add another condition *S.building is NULL* to read the missing values from relation *S.* <sup>4</sup> First, QUIP decides to delay imputations in two selection operator  $\hat{\sigma}_{T.room\_location\in RS}$  and  $\hat{\sigma}_{S.Building='DBH'}$ , and their getNext() tuples are shown in Figure 6-c) and Figure 6-d), respectively. Note that the tuples in Space table (Table 2) with Room value 2214 and 3119 are dropped because they failed to pass the filter set of  $\hat{\sigma}_{S.Building='DBH'}$  in Figure 5, i.e., {*S.Room in RS* = {2065, 2011, 2082, 2035, 2206}}.

**Modified Projection Operator**, denoted by  $\widehat{\Pi}$ . To keep it simple, we consider the case where projection operator is at the top of query tree. In this case, for a tuple *t* received by  $\widehat{\Pi}$ , if *t* passes the filter test using filter set in VF list, then  $\widehat{\Pi}$  will force imputation of all missing values under projected attributes if any, and the verify set will be called to verify the imputed tuple. The tuple *t* that passes the filter and verify tests will be returned by  $\widehat{\Pi}.getNext()$ . Otherwise,  $\widehat{\Pi}$  will search next satisfied tuple to return until all tuples are consumed.

# 5.2 Modified Join Operator

We denote a modified join operator by  $\widehat{\bowtie}$ . Consider a join between relations  $R^L$  and  $R^R$  based on attributes a and b respectively (i.e.,  $R^L.a \,\widehat{\bowtie} \, R^R.b$ ), where  $R^L$  and  $R^R$  are the left and right relations respectively, and a and b are join attributes. When there is no ambiguity, we will refer to  $R^L$  and  $R^R$  simply as L and R. Consider join operator  $L.a\widehat{\bowtie}R.b$ , and a tuple t in either L or R. For each such tuple, QUIP executes a *filter*, *decision function* and the *verify* operations as shown in Figure 4-b). Any tuple that fails to pass the

<sup>&</sup>lt;sup>4</sup>If index scan is implemented in scan operator, NULL values would be stored in index and be returned. This is supported in most current commercial databases, such as PostgreSQL [8].

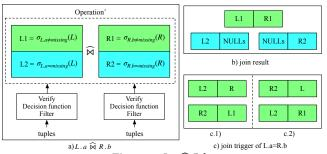


Figure 7:  $L.a \cong R.b.$ 

filter or verify set will be dropped. We focus our discussions on the modified actions (*operation*' box in Figure 4-b) for those tuples that pass filter and verify tests. We explain the *operation*' in Figure 7-a). Tuples that arrive to *operation*' pass the filter and verify nodes on either left or right side of the input can be classified into two types: 1) Tuples that do not contain missing values in the join attribute. (denoted as L1 or R1 in Figure 7-a)<sup>5</sup> 2) Tuples that contain missing values in the join attribute. (denoted as L2 or R2 in Figure 7-a)

Consider join operation  $L.a \bowtie R.b$ , as shown in Figure 7-a),  $L.a \bowtie R.b$  can be rewritten as  $L1 \bowtie R1 \cup L1 \bowtie R2 \cup L2 \bowtie R1$   $\cup L2 \bowtie R2$ . We next discuss how join is implemented based on whether neither, one or both attributes in the join contain missing values. If there are missing values in both or one side join attribute, then a full/left(right) outer join based modification is implemented for join algorithm as not to lose any missing value. If neither join attributes have missing values, then regular join with one difference that if there are tuples from previous outer-join which contain NULL value in join attribute, we need to pass this tuple above.

**Case 1: Both side** *L.a* and *R.b* do not contain missing values. ( $L2 = \emptyset$  and  $R2 = \emptyset$ ). In this case,  $L.a \bowtie R.b = L1 \bowtie R1$ , and tuples will be joined using the original join implementation in the operator. If these tuples are the outer-join result of previous tuples (they contain NULL values under join attributes), then QUIP simply lets them pass by concatenating NULL values for the attributes corresponding to the other side of the join operation. Such tuples arise if, for instance, a previous join operator had decided not to impute a missing value in its join attribute for this tuple. Otherwise, they will be joined as the original join condition. Consider join operation  $\widehat{\bowtie}_{T.mac\_address=U.mac\_address}$  in Figure 6-b), assuming the decision function decides to impute missing values  $N_8$  and  $N_9$  in attribute *U.mac\\_address*, tuples in *T* relation in Figure 6-e) will join relation *U* in Table 3, which leads to Figure 6-f).

**Case 2: Only one side attribute in join operation contains missing values.**  $(L2 = \emptyset \text{ or } R2 = \emptyset)$  Without loss of generality, let us consider the case where the left side of join attributes, L.a, has missing values. In this case, if tuples on the left side are of type 1), they will be joined with right side based on the original join predicate  $(L1 \bowtie R1 \cup L1 \bowtie R2)$ . Else, if the tuple in left side is of type 2), they will be returned as part of outer join by concatenating NULL values in the right columns. Consider join operator  $\widehat{\bowtie}_{T.room\_location=S.room}$  in Figure 6-e), where only  $T.room\_location$  has missing values. The tuple (1) in Figure 6-e), is a joined tuple from tuple ① in *T* relation in Figure 6-c) and tuple ① in *S* relation in Figure 6-d). All the other tuples, i.e., tuples ②-④ in Figure 6-e), are the left join results of *T* and *S* where the missing values  $N_1, N_2, N_3$  are preserved with NULLs in columns in *S* side. Note that we will not lose the missing value  $N_7$  in tuple ③ in Figure 6-d) although it does not show up in later query processing, because it will be brought back if the *S.building* value in tuple ③, i.e., 2065, is matched with any attribute value in *T.room\_location* by using the bloom filter  $BF(T.room_location)$ . In Section 5.3, we will detail how to achieve this using bloom filters.

Case 3: L.a and R.b both contain missing values in the join **attribute.** ( $L2 \neq \emptyset$  and  $R2 \neq \emptyset$ ) In this case, tuples of type 1) and 2) can be in both sides of the join column. Tuples of type 1) will be joined using the original join predicate in the operator ( $L1 \bowtie R1$ ). Tuples of type 2), that is, with missing values, will be preserved as in the outer join. That is, if a tuple of L contains a missing value in L.a, the modified operator will generate a tuple with values of L.a and with NULLs in all the attributes corresponding to R. Likewise, a similar tuple would be created with NULLs for attributes on L side for all tuples in *R* that arrives to the operator with a missing value for *R.b.* In this case, QUIP maintains the list of tuple-id,  $\mathcal{L}_{temp}$  for tuples in L2 or R2 whichever has lesser number of tuples, and use a *Flaq* to denote the side of relation to be stored (e.g., *Flaq* = *L* denotes tuple-ids for L2 is stored). The cardinality of L2 and R2 is simply the number of missing values in *L.a* and *R.b*, which corresponds to their respective missing counters. The reason for maintaining this set will become clear later when we discuss join triggers.

In realizing the implementation of the modified join operation, note that QUIP can exploit the existing join implementation(s) supported by the database in which QUIP is integrated since it only modifies how data flows through the operator and not the operator implementation. For instance, if the database implements a hash join, QUIP continues to use the hash join implementation for tuples with type 1). The only addition it makes is to check if an input tuple to the join has a NULL value in join attribute, in which case, it simply forward this tuple to the next downstream operator by first suitably padding NULLs in the requisite fields like the way an outer-join does.

# 5.3 Join Trigger

Imputation of missing values in the join operation  $L.a \bowtie R.b$  may result in QUIP triggering the execution of parts of the join that had not executed prior to the imputation (i.e.,  $L1 \bowtie R2$ ,  $L2 \bowtie R1$ , and  $L2 \bowtie R2$ ). QUIP triggers the execution of such partially executed joins as soon as enough imputations have been performed to make such a join possible. Consider a join  $L.a \bowtie R.b$ , the join that had not executed before, say  $L2 \bowtie R1$ , might be triggered when missing values in L2 are imputed. To compute such a join, QUIP exploits the previously constructed bloom filter on R to determine which tuples of L2 join. Note that since QUIP is based on streaming model, to compute  $L2 \bowtie R1$ , in addition to ensuring that all of the tuples of L2 are imputed (or eliminated), it is also necessary to ensure that the bloom filter for R is complete, i.e., BFC(R.b) is true, as defined in Section 4.

We describe join trigger of the join operation  $L.a \bowtie R.b$  in Algorithm 1 in format of ECA rules [35, 40], i.e., *when* event, *if* condition, *then* action. For each tuple  $t \in L$  whose *t.a* value was missing and

<sup>&</sup>lt;sup>5</sup>Tuples in *L*1 (or *R*1) might have contained missing values for the join attribute prior to reaching *operation*', but for such tuples, those missing values must have been imputed and passed the verify test (else, such tuples will not be of type 1).

**Algorithm 1:** Join Trigger of  $L.a \bowtie R.b$ .

Input: *L<sub>temp</sub>*, *Flag* 1 When t.a is imputed: if BFC(R.b) is true then 2  $BF_Join(t, BF(R.b), \mathcal{L}_{temp}, Flag)$ 3 4 else  $\mathcal{L}_{L\_Ready} \leftarrow \mathcal{L}_{L\_Ready} \cup \{ \text{tid of } t \}$ 5 6 When *t*.*b* is imputed: if BFC(L.a) is true then 7  $BF\_Join(t, BF(L.a), \mathcal{L}_{temp}, Flag)$ 8 9 else  $\mathcal{L}_{R\_Ready} \leftarrow \mathcal{L}_{R\_Ready} \cup \{ \text{tid of } t \}$ 10 11 When BFC(L.a) is true: for  $t \in \mathcal{L}_{R\_Ready}$  do 12  $BF_Join(t, BF(R.b), \mathcal{L}_{temp}, Flag)$ 13  $\mathcal{L}_{R\_Ready} \leftarrow \emptyset$ 14 15 When BFC(R,b) is true: for  $t \in \mathcal{L}_{L\_Ready}$  do 16  $BF_Join(t, BF(L.a), \mathcal{L}_{temp}, Flag)$ 17  $\mathcal{L}_{L\_Ready} \leftarrow \emptyset$ 18

had not been imputed during the execution of  $\widehat{\bowtie}_{L.a=R.b}$ , when *t.a* is imputed, if BFC(R.b) is true, then QUIP will use BF(R.b) for join by calling  $BF\_Join(t, BF(R.b), \mathcal{L}_{temp}, Flag)$  (Ln.2-3).

In *BF\_Join*(*t*, *BF*(*R.b*),  $\mathcal{L}_{temp}$ , *Flag*) in Algorithm 2, *t* will be dropped if *BF*(*R.b*) returns false. Note that if bloom filter returns false, *t* will not be joined with any tuple in relation *R*. Otherwise, *BL*(*R.b*) will return matched tuples, called *T*<sub>matched</sub>, in relation *R* by executing index look ups. (Ln.4) <sup>6</sup> Next the tuples with tuple-ids  $\mathcal{L}_{temp}$  will be removed from *T*<sub>matched</sub> if  $\mathcal{L}_{temp}$  and tuple *t* are in different relations of the triggered join operation. (Ln.5-6) <sup>7</sup>

When *t.a* is imputed, if BFC(R.b) is false, then QUIP will insert the tuple id of *t* into a list, denoted as  $\mathcal{L}_{L\_Ready}$ , such that such tuples will be joined later when BFC(R.b) becomes true. (Ln.4-5 in Algorithm 1.) Similarly, when *t.b* is imputed, if BFC(L.a) is true, then QUIP will use the complete bloom filter BL(L.a) to join tuple *t* with relation *L* using  $BF\_Join(t, BF(L), \mathcal{L}_{temp}, Flag$  (Ln.7-8). Else, if BFC(R.b) is false, then QUIP will insert the tuple id of *t* into a list, denoted as  $\mathcal{L}_{R\_Ready}$  (Ln.9-10).

When BFC(R.b) (or BFC(L.a)) becomes true, (Please refer to Section 4 where we describe how to detect when BFC() is true) QUIP performs join for all tuples in  $\mathcal{L}_{L_{Ready}}$  (or  $\mathcal{L}_{R_{Ready}}$ ) one by one calling  $BF_{Join}(.)$ , and  $\mathcal{L}_{L_{Ready}}$  (or  $\mathcal{L}_{R_{Ready}}$ ) will be set as empty to make sure such join is executed only once (Ln 11-18).

*Example 5.2.* Consider join operation *T.room\_location* = *S.room*, which is delayed due to delaying imputations in attribute *T.room\_location*, and only one side of attribute *T.room\_location* has missing values. Assume hash join is implemented in

<b>Algorithm 2:</b> $BF\_Join(t, BF(a), \mathcal{L}_{temp}, Flag)$	
1 if $BF(a) = \emptyset$ then	
2   t is eliminated;	
3 else	

4  $T_{matched} \leftarrow Index\_look\_up(BF(a))$ 

5 **if**  $(t \in \mathbb{R}^R \text{ and } Flag = L) \text{ or } (t \in \mathbb{R}^L \text{ and } Flag = R) \text{ then}$ 

 $6 \qquad \qquad \ \ \left\lfloor T_{matched} \leftarrow T_{matched} \setminus \mathcal{L}_{temp} \right.$ 

7 **return**  $t \bowtie T_{matched}$ 

 $\widehat{\bowtie}_{T.room\_location=S.room}$  and S.room is the build relation. In this case, the bloom filter BF(S.room) is complete, i.e., BFC(S.room) is true, after the hash table is built. For every tuple t received by the downstream operators of  $\widehat{\bowtie}_{T.room\_location=S.room}$ , when the missing value under T.room\\_location is imputed, e.g.,  $N_2$  in tuple (2) in Figure 6-f) (being imputed in  $\rho$  to be 2082 in Figure 6-b), QUIP uses  $BF(S.room) = \{2206, 2011, 2065\}$  to execute join for tuple (2). Tuple (2) will be dropped since its T.room\\_location value is 2082 which does not match any values in BF(S.room), and thus no matched tuples are found. Tuple (1) in Figure 6-f will be preserved as it is the joined tuple in  $\widehat{\bowtie}_{T.room\_location=S.room}$  operator.

**VF list Update**. When BFC(L.a) (BFC(R.b)) is true, such a complete bloom filter will not only be used to re-execute join, but also help drop temporary tuples and potentially reduce imputations to speed up query processing. When attribute R.b, such as T.room\_location, is activated, the VF list, as shown in Figure 5, will set the status of its associated predicate S.room = T.room\_location to be *true*. For any operator *o* that contains *S*.room = *T*.room location in its filter set, such as  $\hat{\sigma}_{S.building='DBH'}$ , QUIP uses bloom filter  $BF(T.room\_location)$  to check if t can be filtered away as follows. For tuple *t* received by  $\widehat{\sigma}_{S.building='DBH'}$ , if *S.room* is not missing and not NULL, we use BF(T.room\_location) to check if S.room has any matched values in BF(T.room\_location). If BF(T.room\_location) returns false, we drop tuple t. Else, we do nothing and let t pass. If *S.room* is missing, we call decision function and forward tuple t to later operations. Note that, in filter test, we only use bloom filter to do one-side checking. This check operation is safe because bloom filter does not have false negative, and it is also cheap (constant time). We do nothing when matches are found in bloom filter because there is no reason to do join in advance in selection operator  $\widehat{\sigma}_{S.building='DBH'}$ , which is also not feasible. Such tuple *t* will be evaluated by join condition S.room = T.room\_location anyway because it comes from the downstream operator.

**Discussion**: When a tuple with multiple missing values in attributes involved in query predicates reaches imputation operator  $\rho$ , we first impute and evaluate all the missing values whose attributes are in *selection predicates*. <sup>8</sup> If all of such imputed values passed selection predicates, then we impute and evaluate missing values involved in join predicates. Imputing attribute values in the selection predicates helps reduce query processing cost. The selection predicates are more selective than the join predicates. Alternative strategy can be first imputing the missing value with lowest imputation cost, which can be easily estimated as the average imputation cost of missing values under their attribute during query processing.

 $<sup>^6</sup>$ Index is assumed to be built for join attributes, otherwise QUIP can alternatively maintain additional linear pointers from attribute values to their tuples.

<sup>&</sup>lt;sup>7</sup>Simply doing join of  $t \in R^2$  using BF(L.a) and  $t \in L^2$  using  $BF(\overline{R}.b)$  will generate duplicated join tuples since the tuples from  $L^2 \bowtie R^2$  will be produced twice. To remove such duplicated results, we use  $\mathcal{L}_{temp}$ , the stored tuple-ids in the relation with smaller number of missing values, say  $R^2$ , to remove joined tuples originated from  $R^2$  to implement  $L^2 \bowtie R^1$ . On the other hand, tuples  $t \in R^2$  is joined using BF(L.a), i.e.,  $R^2 \bowtie L$ , which makes the join  $L.a \bowtie R.b$  complete.

<sup>&</sup>lt;sup>8</sup>This can be determined by looking up their verify set in VF list.

#### 6 DECISION NODE

Recall that in QUIP, each modified relational operator includes a decision node to help decide whether a missing attribute value should be imputed prior to the execution of the operator or should imputation be delayed for downstream operators. The strategy used to decide depends upon whether the imputation method is non-blocking or blocking.

We focus on an *adaptive* cost-based solution for non-blocking imputations, and describe *eager* and *lazy* strategies for blocking imputations for short. Eager strategy imputes missing values of the attribute(s) associated with the operator right away prior to evaluation of the operator, while lazy strategy always delays imputing until the tuple with the missing value reaches the imputation operator  $\rho$ . These two strategies are discussed and detailed in Section 9.1.

# 6.1 Obligated Attributes

Non-blocking imputations in QUIP can be placed anywhere in the query tree since QUIP, through operator modification, decouples imputation from the operator implementation. To guide the actions of each operator, we first define a concept of obligated attributes for relations in query *Q*. Intuitively, an attribute *a* in *R* is obligated if missing values of *a* in *R* "must" be imputed in order to answer the query, i.e., for such attributes its values cannot be eliminated as a result of other query conditions or due to imputation of other missing values.

*Definition 6.1.* **(Obligated Attributes)** Given the set of attributes in predicate set of a query Q (denoted by  $A_Q$ ), an attribute a in relation R is said to be obligated if

- attribute *a* appears in a predicate in *Q*, i.e., *a* ∈ *A<sub>Q</sub>*, or *a* is one of the attributes listed in a projection operator; and
- all attributes of *R* (other than attribute *a*) do not appear in any predicate in *Q*. That is, ∀a' ∈ *R* − *a*, a' ∉ A<sub>Q</sub>.

If an attribute  $a \in R$  is neither in the projection list nor in  $A_Q$ , imputing its missing values will not be required to answer Q and hence a would not be obligated. Likewise, if a predicate in  $A_Q$  contains an attribute b which is also in R, it is possible that such a predicate may result in the tuple of R to be eliminated thereby making imputation of the corresponding a value (in case it was missing) unnecessary. Thus, again, such a possibility would prevent a from being classified as obligated. As an example in Table 3, U.mac\_address is a obligated attribute because other attributes U.name and U.email are not in any predicate of query Q and U.mac\_address is in join predicate U.mac\_address=T.mac\_address.

Since missing values of obligated attributes must always be imputed, there is no benefit in delaying their imputations. In contrast, imputing could potentially reduce number of tuples during query processing. As a result, decision function in the QUIP operators never delay such imputations. For the remaining attributes, QUIP performs a cost-benefit analysis to decide whether to impute.

### 6.2 Decision function

For each operator o in query tree, QUIP associates a decision function df(a, o) for all attribute a that appears in the predicate associated with o. Decision to delay/impute missing values has implications on both imputation and query processing costs. Consider a tuple *t* in relation R = (a, b, c, d) and a query tree in Figure 8-a). Say  $t_1 = (N_1, 1, 2, 3)$  (*N* represents missing value), if we delay imputing  $t_1.a$ , and  $t_1.b$  does not join with any tuples in the other relation, we can avoid imputing  $t_1.a$ . On the other hand, imputing  $t_2.a$  for  $t_2 = (N_1, N_2, 2, 3)$ , could prevent imputation of  $t_2.b$ , if the imputed value of  $t_2.a$  is filtered in the selection operator. Imputing  $t_2.a$  may also reduce query processing time since it does not require the operator on attribute *b* to be executed.

Since decisions on whether to impute/delay are made per tuple containing missing values locally by the operator, the decision function must not incur significant overhead. In making a decision for operator  $o_1$  over attribute value t.a of a tuple t, QUIP assumes if tcontains other missing values in attributes, say t.b (on which predicates are defined in downstream operators), say  $o_2$ , those operators will decide to impute t.b if (and when) the tuple t reaches those operators. For instance, in query tree in Figure 8-a), in making a decision for imputing /delaying t.a, i.e.,  $N_1$ , in developing a cost model we assume that the missing value  $N_3$  (t.c) will be imputed right away. This prevents, QUIP to have to recursively consider a larger search space that enumerates (potentially exponential number of other possibilities wherein downstream operators may delay/impute.)

We build a cost model below to estimate impact of delay/impute decision on both the imputation cost and the query processing cost based on which the operators make decisions in QUIP. To compute the imputation and query processing costs associated of the decision for an operator, QUIP maintains the following statistics:

• *impute*(*a*): Cost of imputing a missing value of attribute *a*, computed as a running average over all imputations performed so far for missing values of *a*.

• Selectivity of selection operator  $o_i$ ,  $S_i = \frac{|T_s|}{|T_c|}$ , where  $T_c(T_s)$  are tuples that are processed (satisfy) the predicate associated with *i*.

• Selectivity of join operator between relation *L* and *R* computed as  $S_{o_i} = \frac{|T_s|}{|T_L||T_R|}$ , where  $T_L(T_R)$  are tuples in relation *L* (*R*) and  $T_s$ are tuples that satisfy  $o_i^9$ 

• *TTJoin*<sub>0</sub>: the average time taken to join two tuples in (join) operator o; <sup>10</sup>

•  $\mathcal{T}_o$ : the average number of evaluation tests to perform per tuple in operator *o* for tuples without missing values in the attribute to be evaluate in *o*. <sup>11</sup> If *o* is join operator, evaluation tests refer to join tests. Else, if *o* is selection operator, we set  $\mathcal{T}_o = 1$ .

To bootstrap the process of statistics collection, QUIP initially delays all imputations forcing tuples to rise up to the top of the tree (or be dropped if they fail some predicates en-route). During this process, QUIP collects imputed tuple samples to compute *impute(a)* and to determine other statistics such as  $\mathcal{T}(o)$ , join cost  $TTJoin_o$  and selectivity  $S_{o_i}$ . These statistics are then adaptively updated during query processing.

**Cost Model for Imputations.** We illustrate how to estimate the imputation cost using an example, and include the mathematical model for imputations and query processing (below) in Section 9.2. Consider a query tree in Figure 8-a), and a tuple  $t = (N_1, 2, N_2, 3)$ .

<sup>&</sup>lt;sup>9</sup>We exclude those tuples containing missing values from  $T_s$ ,  $T_c$ ,  $T_L$  and  $T_R$ .

<sup>&</sup>lt;sup>10</sup>We also use the notation  $TTjoin_o$  for selection operator, in this case,  $TTjoin_o = 0$ . <sup>11</sup>A tuple with missing value in the attribute that passes through o will be simply preserved to the above operator without evaluation immediately, and thus  $\mathcal{T}_o$  for such tuple is set to be 1.

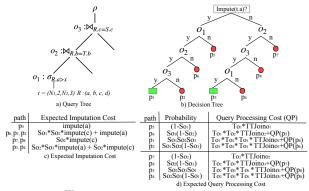


Figure 8: Decision Function Example.

To decide whether to impute or delay missing value t.a ( $N_1$ ), QUIP estimates the total imputation cost in case it chooses to impute or to delay imputing *t.a.* The set of possible executions that may result for either of the decisions are illustrated in the decision tree shown in Figure 8-b). Each path of the tree corresponds to a possible outcome based on the decision to impute/delay imputing t.a. For instance, in path  $p_5$ , t.a is imputed but fails the predicate in  $o_1$ , while in path  $p_3$ , *t.a* is delayed and *t* passes the predicates associated with  $o_2$  and  $o_3$ , and reaches the imputation operator  $\rho$ , where *t.a* is imputed and evaluated in  $\rho$  using predicate associate with  $o_1$ . The estimated imputation cost in the case of imputing (delaying) t.a, is the summation of the expected imputation cost of all paths in the left (right) side of tree, i.e., *p*<sub>1</sub>, *p*<sub>2</sub>, *p*<sub>5</sub>, *p*<sub>6</sub>. (*p*<sub>3</sub>, *p*<sub>4</sub>, *p*<sub>7</sub>, *p*<sub>8</sub>). The expected costs of various paths (shown in Figure 8-c) are computed as a weighted sum of imputations along the path, where the weight corresponds to the probability of execution of that imputation. For instance, for path  $p_1$ , we impute *t.a* with the probability of 1, and, subsequently impute *t.c* with the probability of  $S_{o_1}S_{o_2}$ . Thus, the cost of path  $p_1$  is  $impute(a) + S_{o_1}S_{o_2}impute(c)$ .

Cost Model for Query Processing. Since join costs dominate query execution, QUIP estimates query processing costs by the corresponding join costs. Consider the same decision tree in Figure 8-b). The expected query processing cost if we impute (delay) t.a is the sum of the expected query processing costs for all the paths in the left (right) side of the tree. Figure 8-d) lists the probability of each path, and also, its query processing cost. The probability is estimated based on selectivity of the predicates along the path, and the cost is estimated by summing execution cost of execution of operators along the path incurred in processing tuple(s) that are generated as a result of processing t. Take  $p_6$  as an example. Its corresponding probability is  $S_{o_1}(1 - S_{o_2})$  since t passes  $o_1$  but fails  $o_2$ . The estimated cost for processing t (shown in Figure 8-a) in operator  $o_1$ , denoted by  $QP(o_1)$ , is  $\mathcal{T}_{o_1} * TTJoin_{o_1}$  which is 0 in this example since  $o_1$  is a selection operator for which  $\mathcal{T}_o$  is 1 and  $TTJoin_{o_1} = 0$ . The cost  $QP(o_2) = \mathcal{T}_{o_1}\mathcal{T}_{o_2} * TTJoin_{o_2}$  since  $o_2$  is a join operator and  $\mathcal{T}_{o_1}\mathcal{T}_{o_2}$  is the estimated number of join tests to perform in  $o_2$ .

# 7 EVALUATION

In this section we evaluate QUIP over two real data sets and one synthetic data set. Similar to ImputeDB, we implemented QUIP on top of SimpleDB [3], a teaching database used at MIT, University of Washington, and Northwestern University, among others. We did so, so that we can directly measure further improvements due to QUIP on ImputeDB query plans. We run our evaluations in a single-node machine with 16GB memory, Apple M1 Pro chip and 1TB flash storage.

# 7.1 Data sets

**UCI WiFi.** The first data set, UCI-WiFi, is collected from real WiFi connectivity data in UCI campus by Tippers [36], a sensor data management system. UCI-WiFi has three tables, users, wifi and occupancy with 4018, 240, 065 and 194, 172 number of tuples, and totally 383, 676 missing values respectively. Wifi records the continuous connectivity data of devices - that is, which device is at which location in which time interval. occupancy has the occupancy (i.e., the number of people) of locations as a function of time.

**CDC NHANES**. We use the subset of 2013–2014 National Health and Nutrition Examination Survey (NHANES) data collected by U.S. Centers for Disease Control and Prevention (CDC) [1]. <sup>12</sup> CDC data set has three tables, demo, exams and labs, which are extracted from a larger complete CDC data set. demo, exams and labs have 10175, 9813, 9813 tuples, respectively, and all of them have 10 attributes. Among them, there are totally 24 attributes that contain missing values, whose missing rate ranges from 0.04% to 97.67%, with total 81, 714 missing values.

**Smart Campus**. We used the SmartBench [23] simulator to generate synthetic sensor and semantic data based on seed data collected from a real system at the UCI campus using Tippers [36]. In smart-campus data set, we generate 2 semantic tables, location, occupancy, 4 synthetic sensor tables, WiFi, Bluetooth, Temperature, Camera, as well as a space table and user table. smart-campus data set has totally approximately 2 million (1,892,500) tuples and 1.6 million missing values (1,634,720). The more detailed metadata for the above three data sets are shown in Section 9.4.

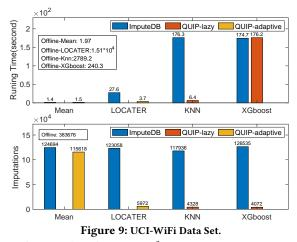
# 7.2 Query Set

We create three query workloads to evaluate QUIP, *random* (with random selectivity), *low-selectivity* and *high-selectivity*. In each query workload, the majority of queries are SPJ-aggregate queries that contains *select*, *project*, *join*, *aggregate* (*group by*) operations. SP queries are also included. Each query workload contains 20 queries.

# 7.3 Imputation Methods

We chose four imputation approaches, two blocking, i.e., Top-k nearest neighbor [7] (Knn) and XGBoost [5, 18], and two nonblocking, i.e., histogram-based mean value imputation [17] and LOCATER [32]. Among them, Knn, XGBoost and mean value imputations are widely used and their implementations are available in standard Python packages, such as sklearn or xgboost. LOCATER, which is an expensive time-series imputation approach, imputes missing location and occupancy in UCI-WiFi and Smart-Campus data set. This technology has already been deployed and running in UCI in several real location-based applications for over one year, such as occupancy [33] and crowd tracing [9]. Thus, we believe LOCATER is good fit for real testing in our live problem settings.

<sup>&</sup>lt;sup>12</sup>We thank ImputeDB [17] for providing this data set whose link can be found in [2, 4].



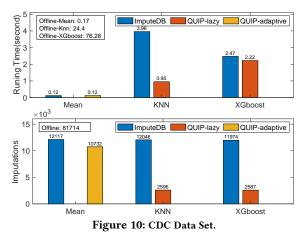
# 7.4 Strategies Compared

We evaluated QUIP with two versions, QUIP-lazy and QUIP-adaptive as defined in Section 6, and compared QUIP with Offline and ImputeDB. Offline approach first imputes all missing values in the data set and then execute query processing. ImputeDB [17] uses a parameter  $\alpha$  between 0 and 1 to trade-off efficiency with quality. In particular, ImputeDB drops tuples with missing values in order to improve efffiency, though dropping tuples can result in reduced quality. It uses  $\alpha$  as a parameter to explore such a tradeoff. higher the value of  $\alpha$ , more tuples with missing value will be dropped, leading to reduced quality. Since we are not exploring tradeoff between quality and efficiency in this paper (our interest is in reducing the number of imputations without loss of quality), when comparing against ImputeDB we set the value of  $\alpha$  to be 0 so as to prevent tuples with missing values from being dropped by ImputeDB. We note that ImputeDB's strategy for trading quality with efficiency can also be incorporated in QUIP though we do not explore such a strategy in this paper. We also compare QUIP with QuERy [11], and include the results in Section 9.4.

# 7.5 Results

Experiment 1: Runtime & Imputations. In Figure 9 and Figure 10 we evaluate the runtime and number of imputations, i.e., the number of missing values that are imputed for Offline, ImputeDB, QUIP-lazy and QUIP-adaptive approaches using the random query set. Among them, QUIP-lazy is applied on blocking imputations, i.e., KNN and XGboost while QUIP-adaptive is applied on non-blocking imputations, i.e., Mean and LOCATER. In CDC data set we only apply Mean imputation since LOCATER is not applicable. We make several observations. First, both lazy and adaptive versions of QUIP achieves big savings in the number of imputation. It requires only 4.7% and and 21% of imputations compared to ImputeDB over UCI UCI-WiFi dataset (in Figure 9) and CDC dataset ( in Figure 10) respectively when expensive imputations are used, i.e., KNN, LO-CATER and XGboost. Comparing with Offline approach, QUIP only imputes less than 1% of missing values to answer the query. In contrast, when cheap imputations are used such as Mean imputation, QUIP tends to impute data first since doing so will potentially save the query processing time by reducing temporary tuples, and thus has similar imputations as ImputeDB.

Second, QUIP has similar performance with ImputeDB when cheap imputations (Mean) or learning approaches with training



and inference phases are used whose training time dominates the imputation costs (e.g., as in XGboost) are used. For such learning approaches, reducing imputation numbers would not make a big improvement if inference cost is negligible comparing with training time. However, it would be expected to make a difference if the learning approach whose inference cost is comparable to training, as in the case of KNN and SVM (see Figure 2).

Third, QUIP outperforms ImputeDB and Offline by around 20x and 1000x in UCI-WiFi, and the improvements are around 4x and 85x in CDC when costly non-blocking imputations (LOCATER) or blocking imputations with expensive inference (KNN) are used.

The above observations demonstrate that QUIP by wisely delaying imputations can potentially achieve significant savings leading to great improvement of query execution time when imputations with expensive inference time are used.

Experiment 2: Quality of Query Answer. QUIP achieves the same answers as the eager strategy (that imputes all missing data prior to executing the query) irrespective of whether the imputation strategy is either blocking and non-blocking. ImputeDB, in contrast, may result in different answers when using a learningbased method. In ImputeDB, depending upon where the imputation operator is placed, the model learnt by the imputation operator may differ based on the subset of data that is input into the imputation operator. As a result, the quality of the answer may vary. To compare QUIP to ImputeDB in terms of quality under KNN imputation (which is blocking) using Symmetric-Mean-Absolute-Percentage-Error (SMAPE) [34]. This is the quality metric used in ImputeDB [17]. We compute SMAPE as tuple-wise absolute percentage deviations for each query. On the CDC and UCI-WiFi data set, SMAPE value for for ImputeDB is 0% to 4% in CDC data set and 0% to 3% in UCI-WiFi data set. In contrast, by design (and also validated experimentally) QUIP achieves a SMAPE of 0 in both data sets.

**Experiment 3: Query Selectivity Effects.** We first use the following query template to generate *low-selectivity* and *high-selectivity* query workloads: SELECT a, AVG(b) FROM  $R_1, ..., R_n$  WHERE [*Pred<sub>J</sub>*] [*Pred<sub>S</sub>*] GROUP BY a., where *Pred<sub>J</sub>* refers to the set of join predicates, { $R_i.x = R_j.x$ } among all relations, and *Pred<sub>S</sub>* refers to a set of selection predicates, { $R_i.a_i >= x_i$ } by choosing a random attribute  $a_i$  in every relation. We varies the selectivity of each selection predicate as 0, 0.2, 0.4, 0.6, 0.8, 1 by changing the operands  $x_i$ , and the selectivity of join predicate is set to be low and high by

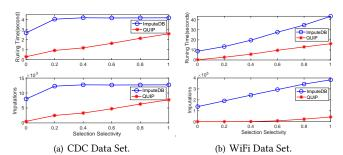
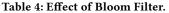


Figure 11: Selectivity Effects on Real Data Set.

	CDC	UCI-WiFi	SM-low	SM-high
$\triangle Runtime$	0	67ms	31ms	73ms
$\triangle$  TemporaryTuples	0	124,711	58,311	137,826
△Imputations	0	0	0	0



modifying the matching numbers of joined attribute values. KNN is applied in CDC data set, while in UCI-WiFi and Smart-Campus data set, LOCATER is used to impute location and occupancy, and Mean-value is used to impute other missing values. In CDC and UCI-WiFi data set, we report the effect from selectivity of selection predicates in Figure 11, and the effects from both join and selection selectivity are evaluated in synthetic data set in Figure 12.

With increasing selectivity of selection predicates, both ImputeDB and QUIP have an increase in imputation numbers and running time, and QUIP has a considerably lower imputations and running overhead than ImputeDB at all selectivity levels. In CDC data set where join operations are relatively selective, QUIP tends to delay imputations in selection operators because join predicates will help eliminate lots of temporary tuples and thus reduce the number of imputations in the case where imputation overhead is costly than query processing. In WiFi data set whose join attributes have missing values, instead of imputing all join attributes values before join as ImputeDB does, QUIP delays imputations due to following two reasons. First, imputations in join attributes can be saved if such delayed tuples can be dropped using filter set in VF list. Second, in a temporary tuple t containing missing values in join attributes, among several join and selection predicates, instead of imputing all missing values in tuple t, it is possible that only a few imputations will eliminate t because the imputed values failed their predicates stored in verify set in VF list.

In synthetic data set, it is interesting to note that when join selectivity is high, QUIP tends to first impute missing values in selection operators because join predicates would not help eliminate imputations much in this case, and thus QUIP's performance is closer to ImputeDB when the selection predicates is less selective. When the join operators are highly selective, i.e., selectivity is low, QUIP tends to delay imputing missing values in selection operators because low join selectivity would help eliminate most temporary tuples and thus save most imputations. In Figure 12(a), QUIP outperforms ImputeDB considerably in this case.

**Experiment 4: Bloom Filter Effect.** We evaluate the effect of bloom filter used in QUIP and report the results in Table 4 where SM stands for Smart-Campus. Specifically, let  $\triangle Runtime$  be the difference of running time between QUIP and QUIP without bloom

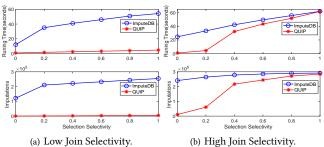


Figure 12: Selectivity Effects on Synthetic Data Set.

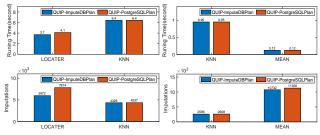


Figure 13: QUIP with Different Query Plans.

filter. Similarly,  $\triangle |TemporaryTuples|$  and  $\triangle Imputations$  measures the difference of number of temporary tuples and imputations. We observe that using bloom filter would not help reduce imputations but help save the number of temporary tuples and thus reduce the query processing time. Note that it only works when the join attributes have missing values, which exist in UCI-WiFi and Smart-Campus data set. If there are no missing values under join attributes, such as CDC data set, QUIP will not execute outer join and thus bloom filter will not be applied.

**Experiment 5: QUIP with Different Query Plans.** We compare the performance of QUIP that takes different query plans as input in real data sets in Figure 13. In particular, QUIP takes the query plan from ImputeDB and PostgreSQL on *random* query set. We observe that the performance of the lazy strategy of QUIP is not affected by the query plan it takes when blocking imputations (e.g., KNN) are used. This is because whatever the query tree is, all the missing values will be delayed in selection or join operator and imputed at imputation operator  $\rho$  that is on the top of query tree, and thus lead a stable performance. We also observe that when taking different plans for non-blocking operators, such as LOCATER, the plan generated by ImputeDB is better, which demonstrates the effectiveness of ImputeDB. But taking the plan by PostgreSQL also leads to an acceptable performance, which shows the robustness of QUIP to different underlying query plans.

#### 8 CONCLUSION

This paper studies query-driven missing value imputation and proposes QUIP, a technique to intermix query processing and missing value imputation to minimize query overhead by taking a reasonable good query plan as input. Specifically, QUIP co-optimizes imputation cost and query processing cost, and proposes a new implementation based on outer join to preserve missing values in query processing. Real experiments shows that QUIP outperforms the state-of-the-art technique ImputeDB 2 to 10 times and achieves order of magnitudes improvement over standard offline approach.

# 9 APPENDIX

# 9.1 Decision Functions for Blocking Imputations

In the context of blocking-based imputations, we need to differentiate between learning-based strategies that have a separate learning and inference (imputation) stages versus other strategies that do not have a learning phase.

Let us first consider blocking learning-based strategy with dominant learning part and its imputation cost dominates query processing costs. In this case, QUIP will take an *eager* strategy, where QUIP will impute missing values of the attribute(s) associated with the operator right away prior to evaluation of the operator. Such a strategy is exactly the one that ImputeDB takes.

For those learning-based imputations where learning cost is not dominant, or other blocking imputations which have high cost (e.g., rule-based approaches [20, 39]), it is advantageous to use a *lazy* strategy where QUIP always delays imputing until the tuple with the missing value reaches the top of query tree, i.e., imputation is performed inside the imputation operator  $\rho$  in Section 5. Note that in case of learning-based imputations where learning cost is not dominant and inference cost is comparable, the learning phase can be done eagerly and inference part becomes non-blocking, and thus our designed decision functions could be applied on inference. Both strategies can be simulated in QUIP by setting the decision function to always impute (eager) or to always delay (lazy).

# 9.2 Cost Models in Decision Function

**Cost Model for Imputations.** For a tuple *t* with missing value in attribute *a* received by operator *o* in query tree, df(a, o) computes the expected imputation cost in the case of impute or delay by building a decision tree, as shown in Figure 14-b). Consider a tuple  $t = (N_1, 2, N_2, 3)$  received in  $o_1$ , decision tree contains  $o_1$  and its downstream operators before imputation operator, i.e., o1, o2, o3. Let each root-to-leaf path in decision tree be  $p = \{decision, o_i, ..., o_j, result\}$ . For simplicity, we denote such a path by  $p = \{o_i, ..., o_i\}$ . Each of such path *p* corresponds to a possible evaluation result of t. Those paths with result as red colors means tuple t is eliminated while the green color means t passes all predicates. Each edge from a operator o denotes the evaluation result of t, i.e., y means t passes o while n means t fails o. For instance,  $p_5$  corresponds to the case where *t.a* is imputed and fails the predicate associate with  $o_1$ , while  $p_3$  means that the imputation of *t.a* is delayed (and thus cannot be evaluated in  $o_1$ ), and *t* passed the predicates in  $o_2$ ,  $o_3$ , then t.a is forced to be imputed in imputation operator and be re-evaluated using  $\sigma_{R,a>x}$  associated with  $o_1$ .

Let E[IMP(impute)] and E[IMP(delay)] be the expected imputation cost of tuple *t* based on imputing and delaying *t.a.* E[IMP(impute)] (E[IMP(delay)]) is computed by summarizing the expected cost of paths where *t.a* is imputed (delayed) in decision tree. For instance,  $E[IMP(impute)] = E[IMP(p_1)] + E[IMP(p_2)] + E[IMP(p_5)] + E[IMP(p_6)]$ . The expected cost of a path *p*,  $E[IMP(p)] = \sum_{o_i \in p \land t.a_i = missing impute(a_i) * Prob^I(o_i)$ , where  $a_i$  is the attribute of *t* to be evaluate in  $o_i$  and  $Prob^I(o_i)$  is the probability that *t* will reach operator,  $Prob^I(o_i) = \prod_{o_c \in f(o_i) \land t.a_c = missing So_i}$ , where  $f(o_i)$  is the ancestors of  $o_i$  in decision tree. If  $f(o_i) = \emptyset$ , then

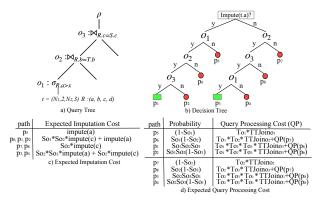


Figure 14: Decision Function Example.

 $Prob^{I}(o_{i}) = 1$ . Figure 14-c) lists the expected imputation cost of all paths. Taking  $p_{3}$  for example, if *t.a* is delayed and *t* could reach  $o_{3}$  with probability  $S_{o_{2}}$ , the expected imputation cost for *t.c* ( $N_{2}$ ) is  $S_{o_{2}} * impute(c)$ . Similarly, if *t* reach the imputation operator and *t.a* be imputed there with probability  $S_{o_{2}} * S_{o_{3}}$ , then the expected imputation cost of *t.a* is  $S_{o_{2}} * S_{o_{3}} * impute(a)$ .

Query Processing Cost. In SPJ query, we assume the join cost dominates the overall query processing cost, and thus we use the estimation of join cost to approximate query processing time. Based on the same decision tree built for deciding imputing *t.a* or not, let E[QP(impute)] and E[QP(delay)] be the expected query processing cost based on imputing or delaying t.a. Similarly, E[QP(impute)]is summation of the costs of the paths where imputing t.a is decided, i.e.,  $E[QP(impute)] = E[QP(p_1)] + E[QP(p_2)] + E[QP(p_5)] +$  $E[QP(p_6)]$ . The expected query processing cost of a path p is the summation of the expected cost in each operator in this path, i.e.,  $E[QP(p)] = \sum_{o_i \in p} (QP(o_i) * Prob^E(o_i))$ , where  $QP(o_i) =$  $(\prod_{o_c \in f(o_i) \cup o_i} \mathcal{T}_{o_i}) * TTJoin_{o_i}, \text{ and } Prob^E(o_i) = (\prod_{o_c \in f(o_i) \cup o_i} (I(o_c)S_{o_c}))$ +  $(1 - I(o_c)(1 - S_{o_c})))$ .  $I(o_c)$  is the indicator function that if t passes the predicate associated with  $o_c$ , then  $I(o_c) = 1$ , otherwise  $I(o_c) = 0$ . Figure 14-d) lists the expected imputation time cost for all paths in decision tree. Taking  $p_6$  for example, its probability is  $S_{o_1}(1 - S_{o_2})$ since t passes  $o_1$  but fails  $o_2$ . The estimated query processing time in  $o_1$ ,  $QP(o_1)$ , is simply  $\mathcal{T}_{o_1} * TTJoin_{o_1}$  which is 0 in this example since  $o_1$  is a selection operator, while  $QP(o_2) = \mathcal{T}_{o_1}\mathcal{T}_{o_2} * TTJoin_{o_2}$ since  $o_2$  is a join operator and  $\mathcal{T}_{o_1}\mathcal{T}_{o_2}$  is the estimated number of join tests to perform in  $o_2$ . (Note that as we mentioned before,  $\mathcal{T}_{l}$  is 1 if o is a selection operator.)

**Decision Making.** Based on the estimated imputation and query processing cost of *impute* and *delay* decisions for missing value *t.a*, decision function will impute *t.a* if (E(IMP(impute)-E(IMP(delay)))+E(QP(impute)) - E[QP(delay)] < 0; otherwise, decision function will delay imputing *t.a*.

#### 9.3 Extensions to Other Operators

In this section, we extend QUIP to handle aggregate, union, set minus operators and nested query. In addition, QUIP uses an optimization technique to speed up *max* and *min* query, and we show in Section 9.4.2 that the proposed optimization can improve MIN/MAX query around 2x to 4x in different query workloads.

Aggregate Operators. QUIP can be easily extended for aggregate operators, max, min, count, sum, avg, group by by adding them

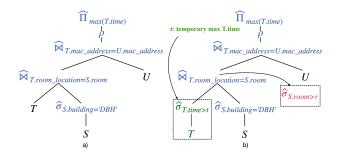


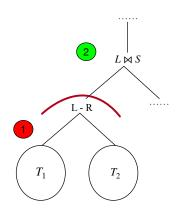
Figure 15: Optimization of max operator.

max T.time

FROM Trajectories as T, Space as S, User as U WHERE T.mac\_address = U.mac\_address AND T.Room\_location = S.room AND S.building = 'DBH' **Figure 16: Aggregation Query** 

in the top of query plan tree. Among them, QUIP specially optimizes for max and min operators, which are two of commonly used operators for data analysis. Consider aggregation query in Figure 16 which seeks to find the latest time stamp of WiFi connectivity events that happens in 'DBH' building. The query plan tree is shown in Figure 15-a correspondingly. During query processing, QUIP maintains a temporary maximum time t under T.time it has seen so far, and creates a selection operator  $\hat{\sigma}_{T,time>t}$ . QUIP then pushes this operator to the leaf as shown in Figure 15-b to filter out all the tuples in relation T whose time value is less than or equal to the current max time t. Likewise, for min operation, select min(T.time), QUIP would create a selection operator  $\hat{\sigma}_{T.time < t}$ where t corresponds to temporary minimum value for T.time. Note that tuples filtered by this selection condition do not affect the query result since they cannot be the part of query answer. To see why this optimization can be powerful, assume that the first temporal maximum value we see happens to be a large number, which is close to the final maximum. In such a case, the selection operator we added  $\hat{\sigma}_{T,time>t}$  will be very selective which could help filter most tuples in relation T.

To complete this technique, we need to specify when to maintain this temporal value and where to put the introduced selection operator. First, the temporal value QUIP maintains should be valid, which means that it should pass all the selection and join predicates. QUIP maintains this value just above any selection and join operators close to the root. Second, we push down the selection operator introduced similar as many query optimizers do to potentially remove more tuples. Thus generally, QUIP will push down this selection operator to the corresponding leaf node in the tree except in one special case. If the aggregate attribute a is in a relation R which is blocked in query processing, then the introduced selection operator related with a will be placed just above the first join operator associated with R. As an instance, if we want to find the room with maximum room ID, i.e., maxS.room, and a hash joined is implemented in join operator  $\widehat{\bowtie}_{T.room \ location=S.room}$ . Assume that the right relation S is build relation, which will be used to build a hash table. If we still put the introduced selection operator  $\hat{\sigma}_{S,room>r}$ at the leaf under this join operator, it will not help eliminate tuples because the first valid tuple in S relation will be popped up



#### Figure 17: Set Minus Operator.

only after all tuples in S have been scanned to build a hash table. In this case, QUIP will place  $\widehat{\sigma}_{S.room>r}$  above  $\widehat{\bowtie}_{T.room\_location=S.room}$ as shown in Figure 15. Note that as time goes by, the introduced selection operator will become more selective as the maintained temporal value should be closer to real one. We show in our experiments that this simple optimization for max and min query is powerful and will improve the query execution time up to 2x to 4x in our tested query sets.

**Union Operator**  $\cup$ **.** Consider a union operation  $L \cup R$ . We modify union operator based on the logic in Figure 4-b). For tuples received by union operator  $L \cup R$  in both relations *L* and *R*, we first apply filter by using filter set in VF list in Figure 5. Tuples that failed filter test will be dropped, and then for the other tuples, QUIP calls decision function to decide for all attributes, which are in L and R as well as appear in the given query predicates, whether to impute or delay imputations for missing values in the received tuples. For any missing value v in the received tuples, if the decision function decides to impute v, QUIP will call verify operation to evaluate the imputed value. If decision function decides to delay imputation, we just preserve the corresponding missing value in the tuple. A tuple whose all imputed values passed verification test will be forwarded above to next operator in query tree.  $L \cup R$  will simply return all tuples in *L* and *R* that passed filter and verify tests.

Set Minus Operator -. Consider a set minus (also known as EX-*CEPT* in PostgreSQL) operation L - R that returns tuples in relation L but not in R. Set minus operator is a blocking operator for QUIP, and all the tuples returned by set minus operators should be evaluated. In Figure 17, the red curve blocks a sub tree T'((1) in Figure 17) whose root is set minus operator L - R. For the sub trees in the left and right branch of operator L - R, i.e.,  $T_1$  and  $T_2$  in Figure 17, we apply QUIP normally on them to execute the query processing and missing value imputation. In addition, in operator L - R, all missing values in *L* and *R* will be imputed to make sure that the tuples in set minus operator L - R can be evaluated immediately. <sup>13</sup> Except tree T', QUIP will normally execute its functionality in other parts of the query tree, as shown in (2) in Figure 17. The reasons to eagerly evaluate L - R instead of delaying missing values in set minus operator are two-folds. First, if there are missing values in R and we delay imputations, this will cause the tuples in L to be delayed

 $<sup>^{13}</sup>$  If there are projection operators in the top of  $T_1$  and  $T_2,$  then all missing values in Land R will normally be imputed.

demo (10175 row)	demo (10175 rows) labs (9813 rows)		rs)	exams (9813 rows	s)
Attr	Missing	Attr	Missing	Attr	Missing
age_months	93.39%	albumin	17.95%	arm_circumference	5.22%
age_yrs	0.00%	blood_lead	46.86%	blood_pressure_secs	3.11%
gender	0.00%	blood_selenium	46.86%	blood_pressure_systolic	26.91%
id	0.00%	cholesterol	22.31%	body_mass_index	7.72%
income	1.31%	creatine	72.59%	cuff_size	23.14%
is_citizen	0.04%	hematocrit	12.93%	head_circumference	97.67%
marital_status	43.30%	id	0.00%	height	7.60%
num_people_household	0.00%	triglyceride	67.94%	id	0.00%
time_in_us	81.25%	vitamin_b12	45.83%	waist_circumference	11.74%
years_edu_children	72.45%	white_blood_cell_ct	12.93%	weight	0.92%

Table 5: CDC NHANES Data Set.

users (401	4018 rows) wifi (240,0		5 rows) occupancy (		194,173 rows)	
Attr	Missing	Attr	Missing	Attr	Missing	
name	0.00%	start_time	0.00%	lid	0.00%	
mac_addr	19.95%	end_time	0.00%	start_time	0.00%	
email	0.00%	lid	51.38%	end_time	0.00%	
group	89.77%	duration	0.00%	occupancy	71.17%	
		mac_addr	0.00%	type	61.50%	

Table 6: UCI-WiFi Data Set.

	# of Imputations		Runnir	RT	
Query	QUIP	QUIP-	QUIP	QUIP-	QUIP
CDC-Q6	81	81	102	104	0
CDC-Q7	9	882	127	376	9806
CDC-Q8	241	1781	197	732	8823
UCI-WiFi-Q5	983	1672	3461	4971	53755
UCI-WiFi-Q6	747	3464	2873	7045	34988

Table 7: MAX/MIN Optimizations.

SELECT U.name, T.time, T. room_location
FROM Trajectories as T, User as U
WHERE U.mac_address = T.mac_address AND
T.Room_location is in
{SELECT S.room from Space as S
WHERE S.Building = 'DBH'}

#### Figure 18: Nested Query

for evaluation because of the uncertainty in R. That is, we will not know if a tuple  $t \in L$  is *valid* or not.<sup>14</sup> If such tuples in L are pushed above for later query processing, more tuples joined with L will also not be valid, leading to *cascade evaluations*. Thus we choose to impute all missing values in R before evaluation. Similarly, if there are no missing values in R but L has missing values, and delay imputations in for missing values in L, then tuples in L will also not be valid, leading to cascade evaluations, which could potentially downgrade the query performance significantly.

**Nested Query.** If the nested query (also known as sub query) can be rewritten as flat query, then QUIP will be normally applied in new query tree without nested query. Otherwise, we apply QUIP in the sub tree corresponding to the nested query such that the output

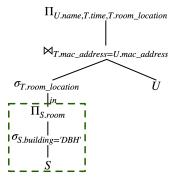


Figure 19: Nested Query Tree.

of nested query does not contain missing values in the attributes that the outside operator directly operates on. For example, consider the nested query in Figure 18. Its query tree is shown in Figure 19. For the sub tree T' that corresponds to the green box in Figure 19, we call QUIP to handle the query processing and missing value imputations there such that there are no missing values in the query answer *S.room* returned by this sub query. Note that in this query, the sub tree T' is blocking since we need to wait all satisfied *S.room* are returned and then values in *T.Room\_location* can be evaluated. For the other part of query tree, QUIP will be executed as normal.

#### 9.4 Evaluation

*9.4.1 Data Sets.* We report the metadata of two real data sets, CDC and UCI-WiFi, in Table 5 and Table 6, respectively. In particular, we show the schema and size (cardinality) of all relations in these data sets, as well as the percentage of missing values for each attribute.

9.4.2 Optimizations for Min/MAX Queries. In Table 7 we report the effect of MAX/MIN optimizations in Section 9.3 in real data sets using KNN imputations, and we denote QUIP and QUIP- as the QUIP with and without MAX/MIN optimization, and |RT| as the number of tuples removed by the extra selection operators introduced by this optimization technique. In most cases, the MAX/MIN optimization helps eliminate tuples aggressively and reduce the number of imputations by around 50% to 90%. It thus also speed ups the overall query running time considerably by around 2x to 4x in different queries. This optimization does not work well for CDC-Q6 because we observe that the introduced selection operator is in the rightmost leaf node in the query tree, which is a left deep

<sup>&</sup>lt;sup>14</sup>A tuple is valid if it satisfies all the predicates that are applicable in it.

Approach	CDC	UCI-WiFi	SM-low	SM-high
QUIP	201.6	997.7	800.2	9568.3
QuERy-Adaptive	441.4	8056.6	8713.5	17221.4
QuERy-Lazy	1 min	5 min	43 min	> 5h
QUIP	123.1	748.6	1280.7	3247.3
QuERy-Adaptive	131.2	1149.6	1673.5	10418.7
QuERy-Lazy	1 min	5 min	43 min	> 5h
QUIP	771	3559	773	$1.81 \times 10^{5}$
QuERy-Adaptive	4432	98672	$1.72 \times 10^{5}$	$1.83 \times 10^{5}$
QuERy-Lazy	735	3219	768	$1.79 \times 10^{5}$
	QUIP QuERy-Adaptive QuERy-Lazy QUIP QuERy-Adaptive QUERy-Lazy QUIP QuERy-Adaptive	III         201.6           QUIP         201.6           QuERy-Adaptive         441.4           QuERy-Lazy         1 min           QUIP         123.1           QuERy-Adaptive         131.2           QuERy-Lazy         1 min           QUIP         771           QUERy-Adaptive         4432	QUIP         201.6         997.7           QuERy-Adaptive         441.4         8056.6           QuERy-Lazy         1 min         5 min           QUIP         123.1         748.6           QuERy-Adaptive         131.2         1149.6           QuERy-Lazy         1 min         5 min           QUERy-Adaptive         131.2         1559           QUERy-Adaptive         4432         98672	QUIP         201.6         997.7         800.2           QuERy-Adaptive         441.4         8056.6         8713.5           QuERy-Lazy         1 min         5 min         43 min           QUIP         123.1         748.6         1280.7           QuERy-Adaptive         131.2         1149.6         1673.5           QuERy-Lazy         1 min         5 min         43 min           QUERy-Lazy         1 min         5 min         43 min           QUERy-Lazy         1 min         5 min         43 min           QUIP         771         3559         773           QuERy-Adaptive         4432         98672         1.72 ×10 <sup>5</sup>

Table 8: Comparing with QuERy.

tree. In this case, this extra selection operator is too close to the root and thus takes effect in the very end of pipeline processing, which will not improve the performance much.

9.4.3 Comparison with QuERy. We compare QUIP with QuERy [11] in Table 8. We first denote by T the total query execution time, which contains imputation costs and query processing time  $T_O$ , and we denote by #Imp the number of imputations performed. QuERy, that is designed for ER problem, will execute cartesian product when one of the join inputs contains dirty data. (blocks in ER problem or missing values in imputation problem) We consider two versions of QuERy and convert them to apply on the imputation problem. One is an adaptive solution, denoted by QuERy-Adaptive which adaptively cleans the dirty data based on q cost-based solution. We modify it to apply to imputation problem by first converting the join operation in QUIP from outer join to cartesian product 15 and then replacing implementation of decision function with sampling techniques in QuERy. The other is the lazy approach, denoted by QuERy-Lazy, which always delays cleaning to the very end of query processing. This can be achieved by disabling decision function and making it always return false to implement the lazy imputation strategy. We observe that in the CDC data set, where there are no missing values under join attributes, QuERy-Adaptive has similar query processing time T<sub>O</sub> to QUIP. However, more imputations in sampling phase by QuERy introduce extra overall overhead. In other data sets where missing values exist in join attributes, QUIP very significantly outperforms QuERy-Adaptive because the cost of join implementation by QuERy will push decision function to impute more missing values as early as possible, and thus the imputation costs increases. As for QuERy-Lazy approach, it achieves similar imputations as QUIP, but the costly join approach adds overheads significantly.

#### REFERENCES

- 2013-2014. Center for Disease Control. National Health and Nutrition Examination Survey. https://wwwn.cdc.gov/nchs/nhanes/ContinuousNhanes/Default.aspx? BeginYear=2013.
- [2] 2017. Github Codebase of ImputeDB. https://github.com/mitdbg/imputedb.git.
- [3] 2019. 6.830 Lab 1: SimpleDB. http://db.csail.mit.edu/6.830/assignments/lab1.html.
- [4] 2021. Github Codebase of Quip. https://github.com/yiminl18/QDMIDB.git.
- [5] 2021. Histogram-Based Gradient Boosting Ensembles. https:// machinelearningmastery.com/histogram-based-gradient-boosting-ensembles/.
- [6] 2021. https://en.wikipedia.org/wiki/Bloom\_filter.
   [7] 2022. https://scikit-learn.org/stable/modules/generated/sklearn.impu
- [7] 2022. https://scikit-learn.org/stable/modules/generated/sklearn.impute. KNNImputer.html.
- [8] 2022. PostgreSQL Index and Order. https://www.postgresql.org/docs/9.1/indexesordering.html.

- [9] 2022. UCI Real-time Occupancy Tracing Application. https://tippersweb.ics.uci.edu/ covid19/d/UUeKIMPMz/engineering-occupancy-counts?orgId=1&from=now-24h&to=now.
- [10] Hotham Altwaijry, Dmitri V Kalashnikov, and Sharad Mehrotra. 2013. Querydriven approach to entity resolution. *Proceedings of the VLDB Endowment* 6, 14 (2013), 1846–1857.
- [11] Hotham Altwaijry, Sharad Mehrotra, and Dmitri V Kalashnikov. 2015. Query: A framework for integrating entity resolution with query processing. *Proceedings* of the VLDB Endowment 9, 3 (2015), 120–131.
- [12] Martin Arjovsky, Soumith Chintala, and Léon Bottou. 2017. Wasserstein generative adversarial networks. In International conference on machine learning. PMLR, 214–223.
- [13] Manos Athanassoulis, Kenneth S Bøgh, and Stratos Idreos. 2019. Optimal column layout for hybrid workloads. *Proceedings of the VLDB Endowment* 12, 13 (2019), 2393–2407.
- [14] Parikshit Bansal, Prathamesh Deshpande, and Sunita Sarawagi. 2021. Missing value imputation on multidimensional time series. arXiv preprint arXiv:2103.01600 (2021).
- [15] Mikhail Bilenko, S Basil, and Mehran Sahami. 2005. Adaptive product normalization: Using online learning for record linkage in comparison shopping. In *Fifth IEEE International Conference on Data Mining (ICDM'05)*. IEEE, 8–pp.
- [16] Lane F Burgette and Jerome P Reiter. 2010. Multiple imputation for missing data via sequential regression trees. American journal of epidemiology 172, 9 (2010), 1070-1076.
- [17] José Cambronero, John K Feser, Micah J Smith, and Samuel Madden. 2017. Query optimization for dynamic imputation. *Proceedings of the VLDB Endowment* 10, 11 (2017), 1310–1321.
- [18] Tianqi Chen and Carlos Guestrin. 2016. Xgboost: A scalable tree boosting system. In Proceedings of the 22nd acm sigkdd international conference on knowledge discovery and data mining. 785–794.
- [19] Xu Chu, John Morcos, Ihab F Ilyas, Mourad Ouzzani, Paolo Papotti, Nan Tang, and Yin Ye. 2015. Katara: A data cleaning system powered by knowledge bases and crowdsourcing. In Proceedings of the 2015 ACM SIGMOD international conference on management of data. 1247–1261.
- [20] Wenfei Fan, Jianzhong Li, Shuai Ma, Nan Tang, and Wenyuan Yu. 2012. Towards certain fixes with editing rules and master data. *The VLDB journal* 21, 2 (2012), 213–238.
- [21] Stella Giannakopoulou, Manos Karpathiotakis, and Anastasia Ailamaki. 2020. Cleaning Denial Constraint Violations through Relaxation. In Proceedings of the 2020 ACM SIGMOD International Conference on Management of Data. 805–815.
- [22] John W Graham. 2009. Missing data analysis: Making it work in the real world. Annual review of psychology 60 (2009), 549–576.
- [23] Peeyush Gupta, Michael J Carey, Sharad Mehrotra, and oberto Yus. 2020. Smart-Bench: a benchmark for data management in smart spaces. Proceedings of the VLDB Endowment 13, 12 (2020), 1807–1820.
- [24] Melanie Herschel, Mauricio A Hernández, and Wang-Chiew Tan. 2009. Artemis: A system for analyzing missing answers. *Proceedings of the VLDB Endowment* 2, 2 (2009), 1550–1553.
- [25] Ekaterini Ioannou, Wolfgang Nejdl, Claudia Niederée, and Yannis Velegrakis. 2010. On-the-fly entity-aware query processing in the presence of linkage. *Proceedings* of the VLDB Endowment 3, 1-2 (2010), 429–438.
- [26] Hosagrahar Visvesvaraya Jagadish, Nick Koudas, S Muthukrishnan, Viswanath Poosala, Kenneth C Sevcik, and Torsten Suel. 1998. Optimal histograms with quality guarantees. In VLDB, Vol. 98. 24–27.
- [27] Guolin Ke, Qi Meng, Thomas Finley, Taifeng Wang, Wei Chen, Weidong Ma, Qiwei Ye, and Tie-Yan Liu. 2017. Lightgbm: A highly efficient gradient boosting decision tree. Advances in neural information processing systems 30 (2017).
- [28] Mourad Khayati, Alberto Lerner, Zakhar Tymchenko, and Philippe Cudré-Mauroux. 2020. Mind the gap: an experimental evaluation of imputation of missing values techniques in time series. In *Proceedings of the VLDB Endowment*, Vol. 13. 768–782.
- [29] Won Kim, Byoung-Ju Choi, Eui-Kyeong Hong, Soo-Kyung Kim, and Doheon Lee. 2003. A taxonomy of dirty data. *Data mining and knowledge discovery* 7, 1 (2003), 81–99.
- [30] Peng Li, Xi Rao, Jennifer Blase, Yue Zhang, Xu Chu, and Ce Zhang. 2021. CleanML: a study for evaluating the impact of data cleaning on ml classification tasks. In 36th IEEE International Conference on Data Engineering (ICDE 2020)(virtual). ETH Zurich, Institute for Computing Platforms.
- [31] Wei-Chao Lin and Chih-Fong Tsai. 2020. Missing value imputation: a review and analysis of the literature (2006–2017). Artificial Intelligence Review 53, 2 (2020), 1487–1509.
- [32] Yiming Lin et al. 2021. Locater: cleaning wifi connectivity datasets for semantic localization. Proceedings of the VLDB Endowment 3 (2021), 329 – 341.
- [33] Yiming Lin, Pramod Khargonekar, Sharad Mehrotra, and Nalini Venkatasubramanian. 2021. T-cove: an exposure tracing system based on cleaning wi-fi events on organizational premises. *Proceedings of the VLDB Endowment* 14, 12 (2021), 2783–2786.

<sup>&</sup>lt;sup>15</sup>Cartesian product is executed when missing values are seen under join attributes, otherwise, inner join will be applied.

- [34] Spyros Makridakis and Michele Hibon. 2000. The M3-Competition: results, conclusions and implications. *International journal of forecasting* 16, 4 (2000), 451–476.
- [35] Dennis McCarthy and Umeshwar Dayal. 1989. The architecture of an active database management system. ACM Sigmod Record 18, 2 (1989), 215–224.
- [36] Sharad Mehrotra et al. 2016. TIPPERS: A privacy cognizant IoT environment. In PerCom Workshops. 1–6.
- [37] Xiaoye Miao, Yangyang Wu, Lu Chen, Yunjun Gao, Jun Wang, and Jianwei Yin. 2021. Efficient and effective data imputation with influence functions. *Proceedings* of the VLDB Endowment 15, 3 (2021), 624–632.
- [38] Zhixin Qi, Hongzhi Wang, Jianzhong Li, and Hong Gao. 2018. FROG: Inference from knowledge base for missing value imputation. *Knowledge-Based Systems* 145 (2018), 77–90.
- [39] Shaoxu Song, Aoqian Zhang, Lei Chen, and Jianmin Wang. 2015. Enriching data imputation with extensive similarity neighbors. *Proceedings of the VLDB Endowment* 8, 11 (2015), 1286–1297.

- [40] CW Tan and Angela Goh. 1999. Implementing ECA rules in an active database. Knowledge-Based Systems 12, 4 (1999), 137–144.
- [41] Nitin Thaper, Sudipto Guha, Piotr Indyk, and Nick Koudas. 2002. Dynamic multidimensional histograms. In Proceedings of the 2002 ACM SIGMOD international conference on Management of data. 428–439.
- [42] Chen Ye, Hongzhi Wang, Jianzhong Li, Hong Gao, and Siyao Cheng. 2016. Crowdsourcing-enhanced missing values imputation based on Bayesian network. In *International Conference on Database Systems for Advanced Applications*. Springer, 67–81.
- [43] Chen Ye, Hongzhi Wang, Wenbo Lu, and Jianzhong Li. 2020. Effective Bayesian-network-based missing value imputation enhanced by crowdsourcing. *Knowledge-Based Systems* 190 (2020), 105199.
- [44] William Young, Gary Weckman, and W Holland. 2011. A survey of methodologies for the treatment of missing values within datasets: Limitations and benefits. *Theoretical Issues in Ergonomics Science* 12, 1 (2011), 15–43.