Shifting More Attention to Visual Backbone: Query-modulated Refinement Networks for End-to-End Visual Grounding

Jiabo Ye 1 Junfeng Tian 2 Ming Yan 2 Xiaoshan Yang 3 Xuwu Wang 4 Ji Zhang 2 Liang He 1 Xin Lin 1

¹East China Normal University, Shanghai, China ²Alibaba Group, Hangzhou, China ³NLPR, CASIA, Beijing, China ⁴Fudan University, Shanghai, China

jiabo.ye@stu.ecnu.edu.cn, {xlin,lhe}@cs.ecnu.edu.cn, xwwang18@fudan.edu.cn xiaoshan.yang@nlpr.ia.ac.cn, {tjf141457,ym119608,zj122146}@alibaba-inc.com

Abstract

Visual grounding focuses on establishing fine-grained alignment between vision and natural language, which has essential applications in multimodal reasoning systems. Existing methods use pre-trained query-agnostic visual backbones to extract visual feature maps independently without considering the query information. We argue that the visual features extracted from the visual backbones and the features really needed for multimodal reasoning are inconsistent. One reason is that there are differences between pretraining tasks and visual grounding. Moreover, since the backbones are query-agnostic, it is difficult to completely avoid the inconsistency issue by training the visual backbone end-to-end in the visual grounding framework. In this paper, we propose a Query-modulated Refinement Network (QRNet) to address the inconsistent issue by adjusting intermediate features in the visual backbone with a novel Queryaware Dynamic Attention (QD-ATT) mechanism and queryaware multiscale fusion. The QD-ATT can dynamically compute query-dependent visual attention at the spatial and channel levels of the feature maps produced by the visual backbone. We apply the QRNet to an end-to-end visual grounding framework. Extensive experiments show that the proposed method outperforms state-of-the-art methods on five widely used datasets. Our code is available at https: //github.com/LukeForeverYoung/QRNet.

1. Introduction

Visual grounding [27, 34, 39, 62], i.e., localizing the referent object in an image according to the given natural language query, is a fundamental component of multi-

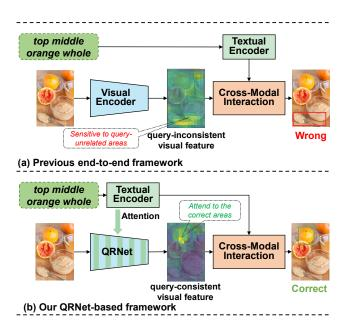


Figure 1. (a) A typical end-to-end visual grounding framework that uses two individual encoders to extract visual and textual features for cross-modal interaction. (b) Our visual grounding framework based on a Query-modulated Refinement Network (QRNet).

modal reasoning system. Compared with conventional object detection methods [41, 42] which can only recognize the restricted categories contained in the training data, visual grounding has the advantage of detecting novel combinations of categories and attributes expressed in free-form text. In recent years, it has attracted much attention in the field of computer vision and machine learning due to its potential applications in many downstream tasks, such as visual question answering [16, 53, 66], visually-grounded language navigation [2, 50] and image captioning [1, 8, 60].

The work was done when Jiabo Ye was working as an intern at Alibaba DAMO Academy.

The early methods of visual grounding focus on extending the popularly used one-stage and two-stage object detection architectures. One-stage methods [11, 24, 57, 59] use a pre-trained fully convolutional network (e.g. Darknet53 [41], ResNet [21]) to directly extract pixel-level feature maps and leverage manually-defined dense anchors to return the most likely candidate for the query text. These methods are easy and efficient for learning or inference, but they cannot perform well on complex queries that have various objects and relations. Two-stage methods [55, 56, 61] use an off-the-shelf detector (e.g. Faster R-CNN [42]) to extract the region proposals and return the one that best matches the query text using the modality-shared representations. These methods always have better performance than the one-stage ones by introducing more complicated multimodal fusion and reasoning mechanisms [35, 55, 56]. However, the complicated fusion modules cannot be jointly learned with the detectors, which may limit their ability in multimodal reasoning. More recently, Transformer [49] has been applied in visual grounding [11, 26] to conduct the multimodal reasoning more succinctly based on pixel-level feature maps without region proposals or dense anchors.

Although existing visual grounding methods, especially the Transformer-based methods [11, 26], have achieved promising results, we argue that they do not pay enough attention to the visual backbone which plays a crucial role in effective multimodal reasoning. Since the visual backbone determines whether all integral visual content in the image is successfully extracted for matching the query text. Currently, the most widely used backbones are the CNN model (e.g., ResNet [21]) pre-trained for image classification on ImageNet and the detector (e.g., Faster R-CNN [42] and Mask R-CNN [20]) pre-trained for general object detection of close-set categories. Therefore, the difference between the visual grounding task and the pre-training task of the backbones may lead to an **inconsistency** between the visual features produced by the backbones and the ones really needed for the multimodal reasoning. As shown in Figure 1(a), the pre-trained visual backbone extracts general purposed visual features sensitive to regions that may contain the objects of pre-defined categories. Whereas, the visual grounding requires the backbone to localize a different object referred to by the query. A straightforward way to alleviate the inconsistency is learning the visual grounding model in an end-to-end form as in [11]. However, it still cannot completely avoid the inconsistency because the backbone is query-agnostic. In other words, given the same image, the query-agnostic backbone will always output the same feature map no matter what the query sentences are.

In this paper, we propose a Query-modulated Refinement Network (QRNet) to address the **inconsistency** issue. As shown in Figure 1(b), the proposed QRNet can produce query-consistent features by adjusting the feature

maps of the visual backbone with the guidance of the query text, which benefits the cross-modal alignment between the query and the relevant region to make a correct prediction. The QRNet is designed based on Swin-Transformer [33] and a novel Query-aware Dynamic Attention (QD-ATT), which can help the QRNet extract query-refined visual feature maps from the visual backbone and fuse the multiscale features with the query guidance. The QD-ATT dynamically computes textual-dependent visual attentions at the spatial and channel level of the feature maps produced by the visual backbone. The spatial and channel attentions are further multiplied with the original feature maps to obtain query-refined hierarchical visual feature maps. To comprehensively consider the fine-grained visual features of the candidate regions at different scales, we aggregate the query-refined visual feature maps obtained at different stages of the QRNet by a query-aware multiscale fusion scheme.

We instantiate the proposed QRNet by building a flexible visual grounding framework based on the recently proposed TransVG [11]. We adopt the same multi-layer visual-linguistic transformer as in [11] to perform intra- and intermodal reasoning based on the output token sequence of the QRNet. The complete pipeline significantly outperforms existing methods, e.g., TransVG [11] (3.75% on Refer-ItGame and 2.85% on Flickr30K Entities). Note that the proposed QD-ATT can be easily applied to other pre-trained visual backbones, e.g., ResNet [21].

The main contributions of this paper are three-fold:

- We propose a query-modulated refinement network to address the inconsistency issue caused by the pretrained visual backbone through adjusting the visual feature maps with the guidance of query text.
- We propose a novel query-aware dynamic attention mechanism, which can dynamically compute querydependent spatial and channel attentions for refining visual features.
- We build a flexible visual grounding framework based on the query-modulated refinement network and demonstrate that it achieves significantly better performance than existing methods on five widely used public datasets.

2. Related Work

2.1. Visual Grounding

The visual grounding methods can be categorized into two-stage methods and one-stage methods.

Two-stage methods divide the visual grounding process into two steps: generation and ranking. Specifically, a module such as selective search [47], region proposal network [42], or pre-trained detector [17, 18, 42] is firstly used

to generate proposals that contain objects. Then a multimodal ranking network will measure the similarity between the query sentence and proposals and select the best matching result. Early works [23, 34, 44] only consider sentence-region level similarity. Yu et al. [61] decompose the query sentence and image into three modular components related to the subject, location, and relationship to model fine-grained similarity. Several studies [4, 35, 55, 56] incorporate graph learning to better model cross-modal alignment. The more related work to ours is Ref-NMS [7], which uses the query feature to guide the Non-Maximum Suppression on region proposals to increase the recall of critical objects. However, Ref-NMS [7] can only be integrated into two-stage methods. Moreover, it cannot affect the visual backbone in feature extraction and proposal generation.

One-stage methods extract visual feature maps that maintain the spatial structure and perform cross-modal interaction at pixel level. The fused feature maps are further used to predict bounding boxes. Yang et al. [58] use a Darknet [41] to extract feature maps and broadcast the query embedding to each spatial location. Several recent works [28, 57, 59] regard multimodal interaction as a multistep reasoning process to better understand the input query. Huang et al. [24] extract landmark features with the guidance of a linguistic description. The more recent work TransVG [11] incorporates DETR encoder to extract visual features and proposes a transformer-based visual grounding framework. Kamath et al. [26] model the visual grounding as a modulated detection task and propose a novel framework MDETR derived from the DETR detector.

2.2. Transformer-based Visual Backbones

Dosovitskiy et al. [13] propose to extract image features by applying a pure Transformer architecture on image patches. This method is called Vision Transformer (ViT) and achieves excellent results compared to state-of-the-art convolutional networks. Touvron et al. [46] introduce improved training strategies to train a data-efficient ViT. Yuan et al. [63] propose a Tokens-to-Token transformation to obtain a global representation and a deep-narrow structure to improve the efficiency. Some recent works [9, 19] modify the ViT architecture for better performance. Liu et al. [33] present a novel hierarchical ViT called Swin Transformer. It computes the representation with shifted windowing scheme to allow for cross-window connection. Due to the fixed window size, the architecture has linear computational complexity with respect to image size.

2.3. Multimodal Interaction

In early studies, multimodal systems use simple interaction methods such as concatenation, element-wise product, summation, and multilayer perception to learn the interaction [5, 64]. Fukui et al. [15] introduce a compact bilin-

ear pooling to learn a more complex interaction. Arevalo et al. [3] present a gated unit that can learn to decide how modalities influence the activation. [36, 37] use the crossattention mechanism to enable dense, bi-directional interactions between the visual and textual modalities. De Vries et al. [10] introduce Conditional Batch Normalization at channel-level to modulate visual feature maps by a linguistic embedding. Vaezi Joze et al. [48] use squeeze and excitation operations to fuse the multimodal features and recalibrate the channel-wise visual features. There are also methods [3, 5, 10, 48, 64] that only perform interaction at channel-level. However, spatial-level information is also important to some downstream tasks, e.g., visual grounding and visual commonsense reasoning. Other methods [15, 36, 37] maintain the spatial structure to perform interaction but have a high computational cost.

3. Approach

3.1. Architecture

In this section, we first formulate the visual grounding task and then present the architecture of the adopted framework.

Visual grounding task aims at grounding a query onto a region of an image. The query refers to an object in the image and can be a sentence or a phrase. It can be formulated as: given an image I and a query q, the model needs to predict a bounding box $\mathbf{b} = \{x, y, w, h\}$ which exactly contains the target object expressed by the query.

As shown in Figure 2 (a), our framework is designed based on a typical end-to-end visual grounding architecture TransVG [11]¹. Given an image and a query sentence, there is a linguistic backbone, typically a pre-trained BERT model, extracting a sequence of 1D feature $\mathbf{T} \in \mathbb{R}^{D_l \times N_l}$. For the visual backbone, we adopt a new Ouery-modulated Refinement Network (described in Section 3.2) to extract a flattened sequence of visual feature $\mathbf{V} \in \mathbb{R}^{D_v \times N_v}$. The major difference between the proposed Query-modulated Refinement Network and existing visual backbones is that we take the contextual textual feature from the linguistic backbone to guide the feature extraction and multiscale fusion with the help of Query-aware Dynamic Attention (described in Section 3.2.1). Two projection layers map the visual and linguistic features into the same feature space \mathbb{R}^D . The projected visual and linguistic features are denoted by $\mathbf{p}_v \in \mathbb{R}^{D \times N_v}$ and $\mathbf{p}_l \in \mathbb{R}^{D \times N_l}$. Then \mathbf{p}_v and \mathbf{p}_l are concatenated by inserting a learnable embedding (i.e., a [REG] token) at the beginning of the concatenated sequence. The joint sequence is formulated as:

$$\boldsymbol{X} = [\mathbf{p}_r, \underbrace{\mathbf{p}_v^1, \mathbf{p}_v^2, \cdots, \mathbf{p}_v^{N_v}}_{\text{visual tokens } \boldsymbol{p}_v}, \underbrace{\mathbf{p}_l^c, \mathbf{p}_l^1, \cdots, \mathbf{p}_l^{N_l}}_{\text{linguistic tokens } \boldsymbol{p}_l}], \quad (1)$$

¹https://github.com/djiajunustc/TransVG

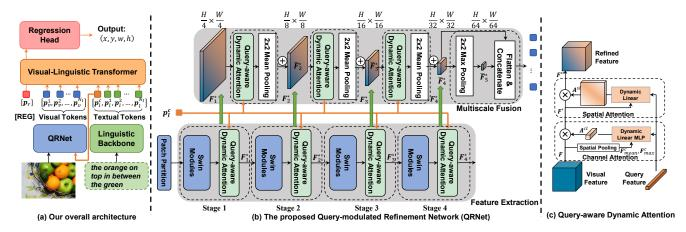


Figure 2. (a) The QRNet-based visual grounding framework used in this paper. (b) An overview of our Query-modulated Refinement Network. (c) Illustration of Query-aware Dynamic Attention.

where \mathbf{p}_r is the learnable embedding of [REG] token. \mathbf{p}_l^c is the [CLS] token's representation which is regarded as the contextual textual feature.

Next, a multi-layer visual-linguistic transformer is applied to perform intra- and inter-modal reasoning on the joint sequence. Finally, a prediction head takes the output representation of the [REG] token to predict the bounding box coordinates b. The smooth L1 loss [17] and giou loss [43] are used to train the framework. The training objective can be formulated as:

$$\mathcal{L} = \mathcal{L}_{smooth-l1}(\mathbf{b}, \hat{\mathbf{b}}) + \mathcal{L}_{giou}(\mathbf{b}, \hat{\mathbf{b}}), \tag{2}$$

where $\hat{\mathbf{b}}$ is the ground-truth box.

3.2. Query-modulated Refinement Network

In this section, we introduce the proposed visual backbone of Query-modulated Refinement Network (QRNet). An overview of the network is shown in Figure 2 (b). The network consists of two phases: (1) Query-refined Feature Extraction for extracting query-refined visual feature maps with a hierarchical structure, (2) Query-aware Multiscale Fusion for fusing the extracted feature maps at different scales with the guidance of the query feature. The two phases both rely on a novel Query-aware Dynamic Attention (QD-ATT), which dynamically computes textual-dependent visual attentions at spatial and channel levels, to enable to compute features with query guidance. In the following, we will first introduce the implementation of the Query-aware Dynamic Attention. Then we detail the Query-refined Feature Extraction and Multiscale Fusion.

3.2.1 Query-aware Dynamic Attention

Now, we will describe the details of our Query-aware Dynamic Attention (shown in Fig. 2(c)). We first introduce

the dynamic linear layer, which learns a linear transformation that can be applied to the visual features to compute the query-aware attentions. Different from the conventional trainable linear layer, the parameters of the dynamic linear layer are generated dynamically based on textual features. Next, we will illustrate how to use the dynamic linear layer to compute query-aware channel and spatial attentions and obtain the query-consistent visual features. A pseudo-code is presented in the Appendix for better comprehension.

Dynamic Linear Layer. Existing visual backbones use modules with static parameters to compute the visual feature maps, where feeding in the same image will output the same feature maps. However, in visual grounding, different queries for a single image may reveal different semantic information and intentions, which require different visual features. We present a dynamic linear layer which can leverage the contextual textual feature $\mathbf{p}_l^c \in \mathbb{R}^{D_l}$ to guide the mapping from an given input vector $\mathbf{z}_{in} \in \mathbb{R}^{D^{in}}$ to the output $\mathbf{z}_{out} \in \mathbb{R}^{D^{out}}$. The dynamic linear layer is formalized as follow:

$$\mathbf{z}_{out} = \text{DyLinear}_{\mathcal{M}_l}(\mathbf{z}_{in}) = \mathbf{W}_l^{\mathsf{T}} \mathbf{z}_{in} + \mathbf{b}_l$$
 (3)

where $\mathcal{M}_l = \{\mathbf{W}_l, \mathbf{b}_l\}$, $\mathbf{W}_l \in \mathbb{R}^{D^{in} \times D^{out}}$, $\mathbf{b}_l \in \mathbb{R}^{D^{out}}$. D^{in} and D^{out} are the dimensions of input and output, respectively.

We use a plain linear layer to generate the \mathcal{M}_l . The generator is denoted by $\mathcal{M}_l^{'} = \Psi(\mathbf{p}_l^c)$, where $\mathcal{M}_l^{'} \in \mathbb{R}^{(D^{in}+1)*D^{out}}$. In detail, we predict a $(D^{in}+1)*D^{out}$ vector which can be reshaped to \mathcal{M}_l . However, it is easy to find that the number of parameters in the generator, i.e., $D_l*(D^{in}+1)*D^{out}$), is too large. Such large-scale parameters will slow down the speed of the network and make it easier to be overfitting. Inspired by matrix factorization, we consider decomposing the \mathcal{M}_l into two factors

 $\mathbf{U} \in \mathbb{R}^{(D^{in}+1)\times K}$ and $\mathbf{S} \in \mathbb{R}^{K\times D^{out}}$, where \mathbf{U} is a matrix generated from \mathbf{p}_l^c , \mathbf{S} is a static learnable matrix, K is a hyper-parameter denoting the factor dimension. The factor generator $\{\mathbf{W}_l, \mathbf{b}_l\} = \Psi^*(\mathbf{p}_l^c)$ can be formulated as follow:

$$\mathbf{U} = \operatorname{Reshape}(\mathbf{W}_{g}^{\mathsf{T}} \mathbf{p}_{l}^{c} + \mathbf{b}_{g}),$$

$$\mathcal{M}_{l} = \mathbf{US},$$

$$\{\mathbf{W}_{l}, \mathbf{b}_{l}\} = \operatorname{Split}(\mathcal{M}_{l}),$$
(4)

where $\mathbf{W}_g \in \mathbb{R}^{D_l \times (D^{in}+1)*K}$ and $\mathbf{b}_g \in \mathbb{R}^{(D^{in}+1)*K}$ are trainable parameters of the factor generator. The parameter matrix \mathcal{M}_l of the dynamic linear layer can be reconstructed by multiplying \mathbf{U} and \mathbf{S} . The \mathbf{W}_l and \mathbf{b}_l can be split from the matrix \mathcal{M}_l along the first dimension. Finally, we reformulate the dynamic linear layer as follows:

$$\mathbf{z}_{out} = \text{DyLinear}_{\mathcal{M}_l}(\mathbf{z}_{in}) = \text{DyLinear}_{\Psi^*(\mathbf{p}_l^c)}(\mathbf{z}_{in}).$$
 (5)

Unless otherwise specified, we use $\operatorname{DyLinear}(\mathbf{z}_{in})$ to represent a dynamic linear layer with \mathbf{p}_l^c for simplify. And the different dynamic linear layers do not share parameters. When the input is a multidimensional tensor, the dynamic linear layer transforms the input at the last dimension.

Channel and Spatial Attention. As explained above, the pre-trained visual backbone is sensitive to all the objects it learned in the pre-training task. However, only the object which is referred to by the query text is useful. Besides, the features useful for the bounding box prediction highly depend on the semantics contained in the query sentence (e.g. entities, descriptions of attributes, and relationships). In other words, the importance of each channel or each region of the feature map should change dynamically according to the query sentence. Inspired by Convolutional Block Attention Module [54], we consider inferring channel and spatial attentions, i.e., \mathbf{A}^{cl} and \mathbf{A}^{sl} , along the separate dimensions of the feature map to obtain adaptively refined features for a better cross-modal alignment.

Specifically, for a given visual feature map $\mathbf{F} \in \mathbb{R}^{H \times W \times D_v}$, we first aggregate its spatial information by average and maximum pooling and produce \mathbf{F}^c_{max} , $\mathbf{F}^c_{mean} \in \mathbb{R}^{1 \times 1 \times D_v}$. Then, a dynamic multilayer perception consisting of two dynamic linear layers with a ReLU activation in the middle is built to process the pooled features. The output dimension is the same as the input dimension. To reduce the number of parameters, we set the dimension of multilayer perception's hidden states as D_v/r , where r=16 is a reduction ratio. By feeding the \mathbf{F}^c_{max} and \mathbf{F}^c_{mean} to the dynamic multilayer perception, a Sigmoid function is applied to the summation of the two output features. The channel

attention map \mathbf{A}^{cl} can be captured as follow:

$$\mathbf{F}_{mean}^{cl} = \text{DyLinear}_{1}(\text{ReLU}(\text{DyLinear}_{2}(\mathbf{F}_{mean}^{c})))$$

$$\mathbf{F}_{max}^{cl} = \text{DyLinear}_{1}(\text{ReLU}(\text{DyLinear}_{2}(\mathbf{F}_{max}^{c}))) \quad (6)$$

$$\mathbf{A}^{cl} = \text{Sigmoid}(\mathbf{F}_{mean}^{cl} + \mathbf{F}_{max}^{cl}).$$

We perform element-wise multiplication between \mathbf{F} and \mathbf{A}^{cl} to form the channel-wise refined visual feature, where the \mathbf{A}^{cl} is broadcast along the spatial dimension:

$$\mathbf{F}' = \mathbf{A}^{cl} \otimes \mathbf{F}.\tag{7}$$

To generate a spatial attention map, instead of squeezing the channel dimension, we leverage another dynamic linear layer to reduce the channel dimension to learn areas of interest to the query and apply an activation function Sigmoid to generate the attention map. In short, the computing process is formulated as follows:

$$\mathbf{A}^{sl} = \operatorname{Sigmoid}(\operatorname{DyLinear}_{3}(\mathbf{F}'))$$

$$\mathbf{F}'' = \mathbf{A}^{sl} \otimes \mathbf{F}'$$
(8)

where $\mathbf{A}^{sl} \in \mathbb{R}^{H \times W \times 1}$ is the spatial attention map and \mathbf{F}'' is the spatially refined visual feature and also the output of our Query-aware Dynamic Attention.

3.2.2 Query-refined Feature Extraction

To extract refined feature maps with the guidance of the query feature, we extend the Swin-Transformer² to a modulated visual feature extractor. As shown in Figure 2 (b), for a given image $I \in \mathbb{R}^{H \times W \times 3}$, a patch partition operation is firstly adopted to embed I to $\mathbf{F}_0 \in \mathbb{R}^{\frac{H}{4} \times \frac{W}{4} \times C}$, where C is the embed dimension. Then \mathbf{F}_0 is fed into four cascaded stages, where each stage consists of multiple Swin-Transformer blocks and a QD-ATT module. In this work, we take the [CLS] representation of the input query sentence from BERT [12] as the contextual query representation \mathbf{p}_{l}^{c} to compute the query-aware dynamic attention. The k-th stage receives the visual feature map \mathbf{F}_{k-1}^* (or \mathbf{F}_0 if k = 1) obtained in the previous stage and generates a transformed feature map \mathbf{F}_k through the Swin-Transformer blocks. Then, the QD-ATT module takes the transformed feature \mathbf{F}_k and produces a query-aware feature \mathbf{F}_k^* that will be further used in the next stage. The output of the queryrefined feature extractor is a list of hierarchical features $[\mathbf{F}_{1}^{*}, \mathbf{F}_{2}^{*}, \mathbf{F}_{3}^{*}, \mathbf{F}_{4}^{*}].$

3.2.3 Query-aware Multiscale Fusion

Multiscale features are beneficial to detecting objects at different scales [6]. However, because visual grounding requires fine-grained interaction after visual backbone (e.g.

²https://github.com/SwinTransformer/Swin-Transformer-Object-Detection

Cross Attention), high-resolution features will dramatically increase the computation. Therefore, previous works always use the low-resolution features or fuse the multiscale features in a query-agnostic manner, which will lose scale information or incorporate noise. Thanks to the hierarchical structure of the modulated Swin-Transformer, we can obtain multiscale features. We fuse the features obtained from different stages with the help of Query-aware Dynamic Attention mechanism and pooling operation. We flatten and concatenate the low-resolution features as the output token sequence of the backbone. Specifically, except for the first stage, each stage reduces the resolution of the feature map by a patch merging operator. In other words, the resolutions of the output feature maps at four stages are $\frac{H}{4} \times \frac{W}{4}$, $\frac{H}{8} \times \frac{W}{8}$, $\frac{H}{16} \times \frac{W}{16}$ and $\frac{H}{32} \times \frac{W}{32}$, respectively. Besides, the patch merging operator fuses the patch features into the channel which doubles the channel dimension. Thus the channel dimensions of the output at the four stages are C, 2C, 4C and 8C, respectively. Next, we will introduce how to efficiently fuse these multiscale features with the guidance of the query text.

As shown in Figure 2 (b), we propose to fuse the output features at different stages with the help of QD-ATT. Specifically, we first use four 1×1 convolutional layers to unify the channel dimensions to D. To filter out noisy signals in the feature maps, we build QD-ATT modules for the feature maps $\{\mathbf{F}_k^*|k=1,2,3\}$ of the first three stages. From \mathbf{F}_k^* , the QD-ATT module produces a weighted feature map with the same size as the input. We apply a 2×2 mean pooling with stride=2 to reduce the resolution to be the same as the next feature map \mathbf{F}_{k+1}^* and compute the average of them to obtain $\bar{\mathbf{F}}_{k+1}^*$. Finally, the last feature map $\bar{\mathbf{F}}_4^*$ contains features of interest to the query from all scales. To detect very large objects, we also apply a 2×2 max pooling to obtain a $\frac{H}{64}\times\frac{W}{64}$ feature map $\bar{\mathbf{F}}_5^*$. We flatten and concatenate the $\bar{\mathbf{F}}_4^*$ and $\bar{\mathbf{F}}_5^*$ as the output token sequence \mathbf{V} .

4. Experiments

4.1. Datasets and Evaluation

We evaluate our method on phrase grounding dataset Flickr30K Entities[39] and referring expression grounding datasets RefCOCO[62], RefCOCO+[62], RefCOCOg[34] and ReferItGame[27]. The details and statistics are summarized in Appendix. In phrase grounding the queries are phrases and in referring expression grounding, they are referring expressions corresponding to the referred objects. We follow the same metric used in [11]. Specifically, a prediction is right if the IoU between the grounding-truth box and the predicted bounding box is larger than 0.5.

4.2. Implementation Details

The QRNet is built based on Swin-Transformer, i.e., Swin-S pre-trained with Mask-RCNN on MSCOCO [29]³. We use BERT_{base}(uncased) for linguistic feature extraction. We set the intermediate dimension D=256 and the factor dimension K = 30. We follow the TransVG [11] to process the input images and sentences. We also follow the training setting used in TransVG, which uses a AdamW optimizer with weight decay 10^{-4} , sets the batch size to 64 and the dropout ratio to 0.1 for FFN in Transformer. The learning rate is set to 10^{-5} for pre-trained parameters and 10^{-4} for other parameters. The parameters without pretraining are randomly initialized with Xavier. We train our model for 160 epochs. The learning rate is multiplied by a factor of 0.1 at epoch 40 for Flickr30K Entities and at epoch 60 for other datasets. We also follow the commonly used data augmentation strategies in [28, 57, 58].

4.3. Quantitative Results

We show the comparison results on ReferItGame and Flickr30k Entities in Table 1. The ReferItGame collects queries by a cooperative game, requiring one player to write a referring expression for a specified object. The other one needs to click on the correct object. Queries in Flickr30k Entities are phrases in the caption. We observe that the proposed QRNet outperforms previous works. We replace the visual branch of TransVG with Swin-Transformer and denote it by TransVG(Swin) to explore the impact of backbone. The performance is similar to the original TransVG, indicating that the accuracy gains are not from Swin-Transformer.

We also present the accuracy comparison with state-of-the-art methods on ReferCOCO, ReferCOCO+, and ReferCOCOg in Table 2. In ReferCOCO and ReferCOCO+ datasets, referred objects are people in "testA" and could be common objects in "testB". The expressions in ReferCOCOg are much longer than the ones in other datasets. Note that TransVG uses a ResNet-101 and a DETR encoder split from a pre-trained DETR framework. Its backbone is more powerful than a single ResNet-101.

We observe that our QRNet greatly outperforms all two-stage and one-stage state-of-the-art methods. On RefCOCO and RefCOCO+ datasets, our method gains $1.84\% \sim 2.52\%$ absolute improvement in "testA" and $2.51\% \sim 4.32\%$ in "testB". When the referred objects are arbitrary, the inconsistent issue will be more serious, and our modulated backbone can better filter irrelevant objects and correct the representation with textual guidance. In the RefCOCOg test split, we notice that ISRL [45] performs better than TransVG [11]. It models the visual grounding as a Markov

³We excluded images in the validation and test set of the RefCOCO series from MSCOCO training set and retrained Swin-Transformer for fair comparison.

Module	Backbone	ReferItGame test	Flickr30K test			
Two-stage						
VC [65]	VGG16	31.13	-			
MAttNet [61]	ResNet-101	29.04	-			
Similarity net [51]	ResNet-101	34.54	50.89			
LCMCG [32]	ResNet-101	-	76.74			
DIGN [35]	VGG-16	<u>65.15</u>	<u>78.73</u>			
One-stage	One-stage					
FAOA [58]	DarkNet-53	60.67	68.71			
RCCF [28]	DLA-34	63.79	-			
ReSC-Large [57]	DarkNet-53	64.60	69.28			
SAFF [59]	DarkNet-53	66.01	70.71			
TransVG [11]	ResNet-101	70.73	79.10			
TransVG (Swin)	Swin-S	<u>70.86</u>	78.18			
QRNet (ours)	Swin-S	74.61	81.95			

Table 1. The performance comparisons (Acc@0.5) on Refer-ItGame and Flickr30K Entities.

decision process that handles long expressions iterative by filtering out irrelevant areas. However, the limited action space makes it easy to converge to a local optimum. Our model does not modify the Visual-Linguistic Transformer in the TransVG and only provides query-consistent visual features. The performance is greatly improved, which demonstrates that our query-aware refinement is more effective to model the representation for visual grounding.

4.4. Ablation Study

We conduct ablation studies on ReferItGame and Flickr30k to reveal the effectiveness of the proposed QR-Net.

We first study the effectiveness of QD-ATT in queryrefined feature extraction and query-aware multiscale fusion. As shown in Table 3, we use a checkmark to denote enabling QD-ATT in the corresponding module, and a cross mark to denote disabling QD-ATT and passing the feature without modification. When disabling QD-ATT in multiscale fusion, the performance is dropped by 2.52% in ReferItGame-test and 0.79% in Flickr30k-test, respectively. When disabling QD-ATT in query-refined feature extraction, the performance is dropped by 3.22% and 1.51%. When completely disabling OD-ATT, the performance is dropped by 3.75% and 3.77%. We find that QD-ATT is more important in query-refined feature extraction than in multiscale fusion. We also notice that, when compared with completely disabling QD-ATT, only enabling QD-ATT in multiscale fusion gains little improvement because the features from the transformer are still noise and queryinconsistent.

We further study the effectiveness of spatial attention and

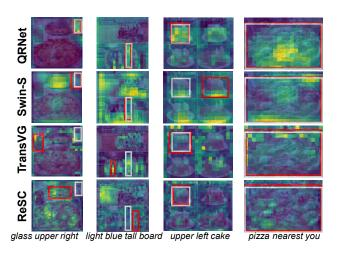


Figure 3. Visualization of activation maps from the backbone of our QRNet and other popular models. Red: the predicted box. White: the ground-truth box.

channel attention in the QD-ATT. Spatial attention can filter out irrelevant areas. And channel attention can redistribute the importance of the features to fit different query sentences. The results shown in the Table 4 demonstrate that spatial and channel attention are both effective.

4.5. Qualitative Results

We show the qualitative comparison between our QRNet and three popular methods in Figure 3. The feature maps are extract from the backbone of each model. We can see that previous methods are sensitive to many query-unrelated areas, which may lead to wrong predictions, e.g., the results of TransVG and ReSC for the queries of "glass upper righ" and "light blue tall board", and the result of Swin-S for the query of "upper left cake". In contrast, our QRNet generates query-consistent features and makes more accurate predictions. More results can be found in the supplementary.

5. Online Deployment

Previous experimental results have proven the advantages of our proposed QRNet, so we deploy it in a real-world online environment to test its practical performance. Specifically, we apply QRNet to enhance the search engine in Pailitao at Alibaba and perform A/B testing to evaluate the impact of our model. Details can be found in supplementary materials. We observe that QRNet decreases the no click rate by 1.47% and improves the number of transactions by 2.20% over the baseline. More specifically, the decrease of no click rate implies that QRNet can generate more accurate target boxes so that users are more likely to click. The improvement of the number of transactions means that the clicked item is exactly the users want to purchase, which also reveals the great performance of QRNet.

Models Backbone		F	RefCOCO		RefCOCO+		RefCOCOg			
Models	Dackbone	val	testA	testB	val	testA	testB	val-g	val-u	test-u
Two-stage										_
VC [65]	VGG16	-	73.33	67.44	-	58.40	53.18	62.30	-	_
MAttNet [61]	ResNet-101	76.65	81.14	69.99	65.33	71.62	56.02	_	66.58	67.27
Ref-NMS [7]	ResNet-101	78.82	82.71	73.94	66.95	71.29	58.40	_	68.89	68.67
LGRANs [52]	VGG16	_	76.60	66.40	-	64.00	53.40	61.78	-	-
RvG-Tree [22]	ResNet-101	75.06	78.61	69.85	63.51	67.45	56.66	_	66.95	66.51
CM-Att-Erase [31]	ResNet-101	78.35	83.14	71.32	68.09	73.65	58.03	68.67	-	-
NMTree [30]	ResNet-101	76.41	81.21	70.09	66.46	72.02	57.52	64.62	65.87	66.44
One-stage										
FAOA [58]	DarkNet-53	72.54	74.35	68.50	56.81	60.23	49.60	56.12	61.33	60.36
RCCF [28]	DLA-34	-	81.06	71.85	-	70.35	56.32	-	-	65.73
ReSC-Large [57]	DarkNet-53	77.63	80.45	72.30	63.59	68.36	56.81	63.12	67.30	67.20
SAFF [59]	DarkNet-53	79.26	81.09	76.55	64.43	68.46	58.43	_	68.94	68.91
HFRN [40]	ResNet-101	79.76	83.12	75.51	66.80	72.53	59.09	-	69.71	69.08
ISRL [45]	ResNet-101	-	74.27	68.10	-	71.05	58.25	-	-	70.05
LBYL-Net [24]	DarkNet-53	79.67	82.91	74.15	68.64	73.38	59.49	62.70	-	-
TransVG [11]	ResNet-101	81.02	82.72	78.35	64.82	70.70	56.94	67.02	68.67	67.73
TransVG (Swin)	Swin-S	82.33	84.01	79.83	64.94	70.19	56.47	<u>67.81</u>	69.34	68.99
QRNet (ours)	Swin-S	84.01	85.85	82.34	72.94	76.17	63.81	71.89	73.03	72.52

Table 2. The performance comparisons (Acc@0.5) on ReferCOCO, ReferCOCO+, and ReferCOCOg. The results of previous best two-stage and one-stage methods are highlighted with underlines. We highlight our results in bold. The results demonstrate that our method outperforms all state-of-the-art one-stage and two-stage methods.

Models	Feature Extraction	Multiscale Fusion	ReferI val	tGame test	Flick val	r30k test
QRNet	/	✓	76.84	74.61	80.83	81.95
(a)	/	×	74.31	72.09 71.39 70.86	80.09	81.16
(b)	X	/	73.63	71.39	79.35	80.44
(c)	X	X	73.25	70.86	77.17	78.18

Table 3. Ablation studies of QD-ATT in two phases of QRNet.

Models	Channel Attention	Spatial	ReferI	tGame	Flick	r30k
Models	Attention	Attention	val	test	val	test
QRNet	/	/	76.84	74.61	80.83	81.95
(d)	/	×	74.35	72.02	80.22	81.35
(e)	×	/	74.41	71.80	80.67	81.55

Table 4. Ablation studies of different attentions in QD-ATT.

6. Conclusion

In this paper, we argue that pre-trained visual backbones cannot produce visual features that are consistent with the requirement of visual grounding. To overcome the weaknesses, we propose a Query-modulated Refinement Network (QRNet) to adjust the visual feature maps with the guidance of query text. The QRNet is designed based on a novel Query-aware Dynamic Attention mechanism, which can dynamically compute query-dependent spatial and channel attentions for refining visual features. Extensive experiments indicate that the improved framework significantly outperforms the state-of-the-art methods. The proposed QRNet exhibits vast potential to improve multimodal reasoning. In future work, we plan to improve the fine-grained interaction ability of QRNet and discard the post-interaction modules to simplify the existing end-to-end visual grounding frameworks.

Acknowledgement We thank Zenghui Sun, Quan Zheng and Weilin Huang at Alibaba Group for their help on online deployment and the anonymous reviewers for their valuable suggestions. This work was supported by the National Innovation 2030 Major S&T Project of China (No.2020AAA0104200 & 2020AAA0104205), the Science and Technology Commission of Shanghai Municipality (No. 19511120200 & 21511100100 & 18DZ2270800), the Open Fund of PDL, and Alibaba Group through Alibaba Research Intern Program.

References

- [1] Peter Anderson, Xiaodong He, Chris Buehler, Damien Teney, Mark Johnson, Stephen Gould, and Lei Zhang. Bottom-up and top-down attention for image captioning and visual question answering. In *Proceedings of the IEEE conference on computer vision and pattern recognition*, pages 6077–6086, 2018. 1
- [2] Peter Anderson, Qi Wu, Damien Teney, Jake Bruce, Mark Johnson, Niko Sünderhauf, Ian Reid, Stephen Gould, and Anton Van Den Hengel. Vision-and-language navigation: Interpreting visually-grounded navigation instructions in real environments. In *Proceedings of the IEEE Conference* on Computer Vision and Pattern Recognition, pages 3674– 3683, 2018. 1
- [3] John Arevalo, Thamar Solorio, Manuel Montes-y Gómez, and Fabio A González. Gated multimodal units for information fusion. arXiv preprint arXiv:1702.01992, 2017. 3
- [4] Mohit Bajaj, Lanjun Wang, and Leonid Sigal. G3raphground: Graph-based language grounding. In *Proceedings of the IEEE/CVF International Conference on Computer Vision*, pages 4281–4290, 2019. 3
- [5] Tadas Baltrušaitis, Chaitanya Ahuja, and Louis-Philippe Morency. Multimodal machine learning: A survey and taxonomy. *IEEE transactions on pattern analysis and machine* intelligence, 41(2):423–443, 2018. 3
- [6] Zhaowei Cai, Quanfu Fan, Rogério Schmidt Feris, and Nuno Vasconcelos. A unified multi-scale deep convolutional neural network for fast object detection. In Bastian Leibe, Jiri Matas, Nicu Sebe, and Max Welling, editors, Computer Vision ECCV 2016 14th European Conference, Amsterdam, The Netherlands, October 11-14, 2016, Proceedings, Part IV, volume 9908, pages 354–370. Springer, 2016. 5
- [7] Long Chen, Wenbo Ma, Jun Xiao, Hanwang Zhang, and Shih-Fu Chang. Ref-nms: Breaking proposal bottlenecks in two-stage referring expression grounding. In *Proceedings of the AAAI Conference on Artificial Intelligence*, volume 35, pages 1036–1044, 2021. 3, 8
- [8] Shizhe Chen, Qin Jin, Peng Wang, and Qi Wu. Say as you wish: Fine-grained control of image caption generation with abstract scene graphs. In *Proceedings of the IEEE/CVF Conference on Computer Vision and Pattern Recognition*, pages 9962–9971, 2020.
- [9] Xiangxiang Chu, Bo Zhang, Zhi Tian, Xiaolin Wei, and Huaxia Xia. Do we really need explicit position encodings for vision transformers? arXiv e-prints, pages arXiv–2102, 2021. 3
- [10] Harm De Vries, Florian Strub, Jeremie Mary, Hugo Larochelle, Olivier Pietquin, and Aaron C Courville. Modulating early visual processing by language. In I. Guyon, U. V. Luxburg, S. Bengio, H. Wallach, R. Fergus, S. Vishwanathan, and R. Garnett, editors, *Advances in Neural Information Processing Systems*, volume 30. Curran Associates, Inc., 2017. 3
- [11] Jiajun Deng, Zhengyuan Yang, Tianlang Chen, Wengang Zhou, and Houqiang Li. Transvg: End-to-end visual grounding with transformers. *arXiv preprint arXiv:2104.08541*, 2021. 2, 3, 6, 7, 8, 12
- [12] Jacob Devlin, Ming-Wei Chang, Kenton Lee, and Kristina

- Toutanova. Bert: Pre-training of deep bidirectional transformers for language understanding. *arXiv preprint arXiv:1810.04805*, 2018. 5
- [13] Alexey Dosovitskiy, Lucas Beyer, Alexander Kolesnikov, Dirk Weissenborn, Xiaohua Zhai, Thomas Unterthiner, Mostafa Dehghani, Matthias Minderer, Georg Heigold, Sylvain Gelly, Jakob Uszkoreit, and Neil Houlsby. An image is worth 16x16 words: Transformers for image recognition at scale. In *International Conference on Learning Representa*tions, 2021. 3
- [14] Hugo Jair Escalante, Carlos A Hernández, Jesus A Gonzalez, Aurelio López-López, Manuel Montes, Eduardo F Morales, L Enrique Sucar, Luis Villasenor, and Michael Grubinger. The segmented and annotated iapr tc-12 benchmark. Computer vision and image understanding, 114(4):419–428, 2010, 12
- [15] Akira Fukui, Dong Huk Park, Daylen Yang, Anna Rohrbach, Trevor Darrell, and Marcus Rohrbach. Multimodal compact bilinear pooling for visual question answering and visual grounding. In *Proceedings of the 2016 Conference on Empirical Methods in Natural Language Processing*, pages 457–468, 2016. 3
- [16] Chuang Gan, Yandong Li, Haoxiang Li, Chen Sun, and Boqing Gong. Vqs: Linking segmentations to questions and answers for supervised attention in vqa and question-focused semantic segmentation. In *Proceedings of the IEEE inter*national conference on computer vision, pages 1811–1820, 2017.
- [17] Ross Girshick. Fast r-cnn. In Proceedings of the IEEE international conference on computer vision, pages 1440–1448, 2015. 2, 4
- [18] Ross Girshick, Jeff Donahue, Trevor Darrell, and Jitendra Malik. Rich feature hierarchies for accurate object detection and semantic segmentation. In *Proceedings of the IEEE conference on computer vision and pattern recognition*, pages 580–587, 2014. 2
- [19] Kai Han, An Xiao, Enhua Wu, Jianyuan Guo, Chunjing Xu, and Yunhe Wang. Transformer in transformer. arXiv preprint arXiv:2103.00112, 2021. 3
- [20] Kaiming He, Georgia Gkioxari, Piotr Dollár, and Ross Girshick. Mask r-cnn. In *Proceedings of the IEEE international conference on computer vision*, pages 2961–2969, 2017. 2
- [21] Kaiming He, Xiangyu Zhang, Shaoqing Ren, and Jian Sun. Deep residual learning for image recognition. In *Proceedings of the IEEE conference on computer vision and pattern recognition*, pages 770–778, 2016. 2, 12
- [22] Richang Hong, Daqing Liu, Xiaoyu Mo, Xiangnan He, and Hanwang Zhang. Learning to compose and reason with language tree structures for visual grounding. *IEEE transac*tions on pattern analysis and machine intelligence, 2019. 8
- [23] Ronghang Hu, Huazhe Xu, Marcus Rohrbach, Jiashi Feng, Kate Saenko, and Trevor Darrell. Natural language object retrieval. In *Proceedings of the IEEE Conference on Computer* Vision and Pattern Recognition, pages 4555–4564, 2016. 3
- [24] Binbin Huang, Dongze Lian, Weixin Luo, and Shenghua Gao. Look before you leap: Learning landmark features for one-stage visual grounding. In *Proceedings of the IEEE/CVF Conference on Computer Vision and Pattern Recognition*, pages 16888–16897, 2021. 2, 3, 8

- [25] Ting-Hao Huang, Francis Ferraro, Nasrin Mostafazadeh, Ishan Misra, Aishwarya Agrawal, Jacob Devlin, Ross Girshick, Xiaodong He, Pushmeet Kohli, Dhruv Batra, et al. Visual storytelling. In Proceedings of the 2016 Conference of the North American Chapter of the Association for Computational Linguistics: Human Language Technologies, pages 1233–1239, 2016. 14
- [26] Aishwarya Kamath, Mannat Singh, Yann LeCun, Gabriel Synnaeve, Ishan Misra, and Nicolas Carion. Mdetrmodulated detection for end-to-end multi-modal understanding. In *Proceedings of the IEEE/CVF International Confer*ence on Computer Vision, pages 1780–1790, 2021. 2, 3
- [27] Sahar Kazemzadeh, Vicente Ordonez, Mark Matten, and Tamara Berg. Referitgame: Referring to objects in photographs of natural scenes. In *Proceedings of the 2014 conference on empirical methods in natural language processing (EMNLP)*, pages 787–798, 2014. 1, 6, 12
- [28] Yue Liao, Si Liu, Guanbin Li, Fei Wang, Yanjie Chen, Chen Qian, and Bo Li. A real-time cross-modality correlation filtering method for referring expression comprehension. In Proceedings of the IEEE/CVF Conference on Computer Vision and Pattern Recognition, pages 10880–10889, 2020. 3, 6, 7, 8
- [29] Tsung-Yi Lin, Michael Maire, Serge Belongie, James Hays, Pietro Perona, Deva Ramanan, Piotr Dollár, and C Lawrence Zitnick. Microsoft coco: Common objects in context. In European conference on computer vision, pages 740–755. Springer, 2014. 6, 12
- [30] Daqing Liu, Hanwang Zhang, Feng Wu, and Zheng-Jun Zha. Learning to assemble neural module tree networks for visual grounding. In *Proceedings of the IEEE/CVF International Conference on Computer Vision*, pages 4673–4682, 2019. 8
- [31] Xihui Liu, Zihao Wang, Jing Shao, Xiaogang Wang, and Hongsheng Li. Improving referring expression grounding with cross-modal attention-guided erasing. In *Proceedings of the IEEE/CVF Conference on Computer Vision and Pattern Recognition*, pages 1950–1959, 2019. 8
- [32] Yongfei Liu, Bo Wan, Xiaodan Zhu, and Xuming He. Learning cross-modal context graph for visual grounding. In *Proceedings of the AAAI Conference on Artificial Intelligence*, volume 34, pages 11645–11652, 2020. 7
- [33] Ze Liu, Yutong Lin, Yue Cao, Han Hu, Yixuan Wei, Zheng Zhang, Stephen Lin, and Baining Guo. Swin transformer: Hierarchical vision transformer using shifted windows. *International Conference on Computer Vision (ICCV)*, 2021.
 2. 3
- [34] Junhua Mao, Jonathan Huang, Alexander Toshev, Oana Camburu, Alan L Yuille, and Kevin Murphy. Generation and comprehension of unambiguous object descriptions. In *Proceedings of the IEEE conference on computer vision and pattern recognition*, pages 11–20, 2016. 1, 3, 6, 12
- [35] Zongshen Mu, Siliang Tang, Jie Tan, Qiang Yu, and Yueting Zhuang. Disentangled motif-aware graph learning for phrase grounding. In *Proc 35 AAAI Conf on Artificial Intelligence*, 2021. 2, 3, 7
- [36] Arsha Nagrani, Shan Yang, Anurag Arnab, Aren Jansen, Cordelia Schmid, and Chen Sun. Attention bottlenecks for multimodal fusion. arXiv preprint arXiv:2107.00135, 2021.

- [37] Duy-Kien Nguyen and Takayuki Okatani. Improved fusion of visual and language representations by dense symmetric co-attention for visual question answering. In *Proceedings of the IEEE Conference on Computer Vision and Pattern Recognition*, pages 6087–6096, 2018. 3
- [38] Liqiang Nie, Wenjie Wang, Richang Hong, Meng Wang, and Qi Tian. Multimodal dialog system: Generating responses via adaptive decoders. In *Proceedings of the 27th ACM International Conference on Multimedia*, pages 1098–1106, 2019. 14
- [39] Bryan A Plummer, Liwei Wang, Chris M Cervantes, Juan C Caicedo, Julia Hockenmaier, and Svetlana Lazebnik. Flickr30k entities: Collecting region-to-phrase correspondences for richer image-to-sentence models. In *Pro*ceedings of the IEEE international conference on computer vision, pages 2641–2649, 2015. 1, 6, 12
- [40] Heqian Qiu, Hongliang Li, Qingbo Wu, Fanman Meng, Hengcan Shi, Taijin Zhao, and King Ngi Ngan. Languageaware fine-grained object representation for referring expression comprehension. In *Proceedings of the 28th ACM In*ternational Conference on Multimedia, pages 4171–4180, 2020. 8
- [41] Joseph Redmon and Ali Farhadi. Yolov3: An incremental improvement. *arXiv preprint arXiv:1804.02767*, 2018. 1, 2, 3, 12
- [42] Shaoqing Ren, Kaiming He, Ross Girshick, and Jian Sun. Faster r-cnn: Towards real-time object detection with region proposal networks. arXiv preprint arXiv:1506.01497, 2015. 1, 2
- [43] Hamid Rezatofighi, Nathan Tsoi, JunYoung Gwak, Amir Sadeghian, Ian Reid, and Silvio Savarese. Generalized intersection over union: A metric and a loss for bounding box regression. In *Proceedings of the IEEE/CVF Conference on Computer Vision and Pattern Recognition*, pages 658–666, 2019. 4
- [44] Anna Rohrbach, Marcus Rohrbach, Ronghang Hu, Trevor Darrell, and Bernt Schiele. Grounding of textual phrases in images by reconstruction. In *European Conference on Computer Vision*, pages 817–834. Springer, 2016. 3
- [45] Mingjie Sun, Jimin Xiao, and Eng Gee Lim. Iterative shrinking for referring expression grounding using deep reinforcement learning. In Proceedings of the IEEE/CVF Conference on Computer Vision and Pattern Recognition, pages 14060– 14069, 2021. 6, 8
- [46] Hugo Touvron, Matthieu Cord, Matthijs Douze, Francisco Massa, Alexandre Sablayrolles, and Herve Jegou. Training data-efficient image transformers distillation through attention. In *International Conference on Machine Learning*, volume 139, pages 10347–10357, July 2021. 3
- [47] Jasper RR Uijlings, Koen EA Van De Sande, Theo Gevers, and Arnold WM Smeulders. Selective search for object recognition. *International journal of computer vision*, 104(2):154–171, 2013.
- [48] Hamid Reza Vaezi Joze, Amirreza Shaban, Michael L. Iuzzolino, and Kazuhito Koishida. Mmtm: Multimodal transfer module for cnn fusion. In *Conference on Computer Vision and Pattern Recognition (CVPR)*, 2020. 3
- [49] Ashish Vaswani, Noam Shazeer, Niki Parmar, Jakob Uszkoreit, Llion Jones, Aidan N Gomez, Łukasz Kaiser, and Illia

- Polosukhin. Attention is all you need. In *Advances in neural information processing systems*, pages 5998–6008, 2017. 2
- [50] Adam Vogel and Dan Jurafsky. Learning to follow navigational directions. In *Proceedings of the 48th Annual Meeting of the Association for Computational Linguistics*, pages 806–814, 2010. 1
- [51] Liwei Wang, Yin Li, Jing Huang, and Svetlana Lazebnik. Learning two-branch neural networks for image-text matching tasks. *IEEE Transactions on Pattern Analysis and Machine Intelligence*, 41(2):394–407, 2018.
- [52] Peng Wang, Qi Wu, Jiewei Cao, Chunhua Shen, Lianli Gao, and Anton van den Hengel. Neighbourhood watch: Referring expression comprehension via language-guided graph attention networks. In *Proceedings of the IEEE/CVF Conference on Computer Vision and Pattern Recognition*, pages 1960–1968, 2019. 8
- [53] Xinyu Wang, Yuliang Liu, Chunhua Shen, Chun Chet Ng, Canjie Luo, Lianwen Jin, Chee Seng Chan, Anton van den Hengel, and Liangwei Wang. On the general value of evidence, and bilingual scene-text visual question answering. In Proceedings of the IEEE/CVF Conference on Computer Vision and Pattern Recognition, pages 10126–10135, 2020.
- [54] Sanghyun Woo, Jongchan Park, Joon-Young Lee, and In So Kweon. Cbam: Convolutional block attention module. In Proceedings of the European conference on computer vision (ECCV), pages 3–19, 2018. 5
- [55] Sibei Yang, Guanbin Li, and Yizhou Yu. Dynamic graph attention for referring expression comprehension. In *Proceedings of the IEEE/CVF International Conference on Computer Vision*, pages 4644–4653, 2019. 2, 3
- [56] Sibei Yang, Guanbin Li, and Yizhou Yu. Graph-structured referring expression reasoning in the wild. In *Proceedings of* the IEEE/CVF Conference on Computer Vision and Pattern Recognition, pages 9952–9961, 2020. 2, 3
- [57] Zhengyuan Yang, Tianlang Chen, Liwei Wang, and Jiebo Luo. Improving one-stage visual grounding by recursive subquery construction. In *Computer Vision–ECCV 2020: 16th European Conference, Glasgow, UK, August 23–28, 2020, Proceedings, Part XIV 16*, pages 387–404. Springer, 2020. 2, 3, 6, 7, 8, 12
- [58] Zhengyuan Yang, Boqing Gong, Liwei Wang, Wenbing Huang, Dong Yu, and Jiebo Luo. A fast and accurate onestage approach to visual grounding. In *Proceedings of the IEEE/CVF International Conference on Computer Vision*, pages 4683–4693, 2019. 3, 6, 7, 8
- [59] Jiabo Ye, Xin Lin, Liang He, Dingbang Li, and Qin Chen. One-stage visual grounding via semantic-aware feature filter. In *Proceedings of the 29th ACM International Conference on Multimedia*, pages 1702–1711, 2021. 2, 3, 7, 8
- [60] Quanzeng You, Hailin Jin, Zhaowen Wang, Chen Fang, and Jiebo Luo. Image captioning with semantic attention. In *Proceedings of the IEEE conference on computer vision and pattern recognition*, pages 4651–4659, 2016. 1
- [61] Licheng Yu, Zhe Lin, Xiaohui Shen, Jimei Yang, Xin Lu, Mohit Bansal, and Tamara L Berg. Mattnet: Modular attention network for referring expression comprehension. In *Pro*ceedings of the IEEE Conference on Computer Vision and Pattern Recognition, pages 1307–1315, 2018. 2, 3, 7, 8

- [62] Licheng Yu, Patrick Poirson, Shan Yang, Alexander C Berg, and Tamara L Berg. Modeling context in referring expressions. In *European Conference on Computer Vision*, pages 69–85. Springer, 2016. 1, 6, 12
- [63] Li Yuan, Yunpeng Chen, Tao Wang, Weihao Yu, Yujun Shi, Zihang Jiang, Francis EH Tay, Jiashi Feng, and Shuicheng Yan. Tokens-to-token vit: Training vision transformers from scratch on imagenet. arXiv preprint arXiv:2101.11986, 2021. 3
- [64] Amir Zadeh, Minghai Chen, Soujanya Poria, Erik Cambria, and Louis-Philippe Morency. Tensor fusion network for multimodal sentiment analysis. arXiv preprint arXiv:1707.07250, 2017. 3
- [65] Hanwang Zhang, Yulei Niu, and Shih-Fu Chang. Grounding referring expressions in images by variational context. In Proceedings of the IEEE Conference on Computer Vision and Pattern Recognition, pages 4158–4166, 2018. 7, 8
- [66] Yuke Zhu, Oliver Groth, Michael Bernstein, and Li Fei-Fei. Visual7w: Grounded question answering in images. In *Proceedings of the IEEE conference on computer vision and pattern recognition*, pages 4995–5004, 2016. 1

A. Dataset Analysis

We present the statistics about five datasets we used in our experiments. Table 5 shows the statistics.

ReferItGame: ReferItGame [27] contains images from SAIAPR12 [14] and collects expressions by a two-player game. In this game, the first player is shown an image with an object annotation and asked to write a natural language expression referring to the object. The second player is shown the same image and the written expression and asked to click the object's corresponding area. If the clicking is correct, the two players receive points and swap roles. If not, the new image would be presented.

RefCOCO, RefCOCO+, RefCOCOg: These three datasets contain images from MSCOCO [29]. Expressions in RefCOCO [62] and RefCOCO+ [62] are also collected by the two-player game proposed in ReferitGame [27]. There are two test splits called "testA" and "testB". Images in "testA" only contain multiple people annotation. In contrast, images in "testB" contain all other objects. Expressions in RefCOCOg [34] are collected on Amazon Mechanical Turk in a non-interactive setting. Thus, the expressions in RefCOCOg are longer and more complex. RefCOCOg has "google" and "umd" splits. The "google" split does not have a public test set. And there is an overlap between the training and validation image set. The "umd" split does not have this overlap. We denote these splits by "val-g", "val-u" and "test-u", respectively.

Flickr30k Entities: Flickr30k Entities [39] contains images in Flickr30k dataset. The query sentences are short noun phrases in the captions of the image. The queries are easier to understand.

B. QD-ATT in Other Vision Backbones

The experimental results in our paper have shown that the Query-aware Dynamic Attention can help improve the transformer-based visual backbone. In this section, we present the performance improvement in visual grounding by applying the Query-aware Dynamic Attention to Dark-Net53 [41] and ResNet [21] to show its generalizability in different backbones.

DarkNet53. We use a state-of-the-art one-stage visual grounding framework ReSC [57], which adopts the visual feature map from the 102-th convolutional layer of DarkNet53. We append Query-aware Dynamic Attention modules after the 78-th, 91-th and 102-th convolutional layer of DarkNet53. We take the visual feature map from the last Query-aware Dynamic Attention module as the output of the visual backbone.

Dataset	Images	Instances	Queries
RefCOCO	19,994	50,000	142,210
RefCOCO+	19,992	49,856	141,564
RefCOCOg	25,799	49,822	95,010
ReferItGame	20,000	19,987	120,072
Flickr30K Entities	31,783	427,000	427,000

Table 5. Data statistics of RefCOCO, RefCOCO+, RefCOCOg, ReferItGame and Flickr30K Entities.

Madal	ReferItGame			
Model	val	test		
DarkNet53				
ReSC-Base	66.78	64.33		
+QD-ATT	$67.85_{\pm 1.07}$	$65.21_{\pm 0.88}$		
ResNet50				
TransVG	71.60	69.76		
+QD-ATT	$75.01_{+3.41}$	$72.67_{+2.91}$		

Table 6. Performance of ReSC and TransVG when QD-ATT is adopted.

ResNet. We consider the TransVG [11] framework, which uses ResNet50 as the visual backbone. We apply Query-aware Dynamic Attention modules to the C2, C3, C4, and C5 layers.

The evaluation results using different visual backbones on the ReferItGame dataset are shown in Table 6. The proposed QD-ATT can also significantly improve the performance.

C. Ablation study on RefCOCO

We also present the ablation study results on RefCOCO dataset in Table 7 and Table 8. The experimental results reveal similar conclusions. We also notice that spatial attention is more useful in "testA" split and channel attention is more useful in "testB" split. It is because the referents in "testB" can be arbitrary objects but images in "testA" only contain multiple people annotation.

D. Analysis of hyper-parameter K

We study the impact of hyper-parameter K which denotes the factor dimension. We report the accuracy of our model with $K=\{10,30,50,70\}$ in Figure 4. When K is small, the QD-ATT cannot learn the transformation well. And when K is large, the QD-ATT is easy to overfit and performs worse on validation set. We take the best K=30 on the validation set as our default setting.

	RefCOCO					
	testA testB					
(a)	84.63	81.42				
(b)	84.46	80.96				
(c)	84.01	79.83				

Table 7. Ablation studies of QD-ATT in two phases of QRNet.

	RefCOCO				
	testA testB				
(d)	84.61	81.25			
(e)	85.43	80.91			

Table 8. Ablation studies of different attentions in QD-ATT.

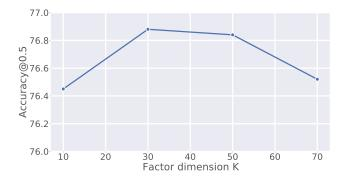


Figure 4. The effect of factor dimension K on the validation split of ReferItGame dataset.

E. Efficiency Analysis

We study the running time of our model with different factor dimensions in the Query-aware Dynamic Attention. We set $K = \{0, 10, 30, 50, 70\}$. K = 0 is a special setting which means the Query-aware Dynamic Attention directly returns the input feature without any computation. We conduct the experiment on a single NVIDIA RTX3090 GPU. The results are shown in Figure 5. We notice that the running time increases linearly with the growth of K. We also observe that incorporating the Query-aware Dynamic Attention does not introduce excessive computation cost, which means our QD-ATT is efficient and effective.

F. Qualitative Analysis

Feature Refinement Visualization. We present more visualize cases in Figure 6. It shows the ability of our QRNet to refine general purposed feature maps to query-aware feature maps.

Comparison with TransVG. We quantitatively compare the results predicted by our model and the TransVG in Figure 7. Green boxes are the ground truth. Yellow and red boxes are the predictions of our model and TransVG, re-

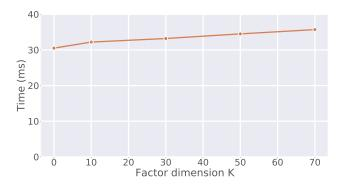


Figure 5. The running time (ms) of our model with different factor dimension K on the validation split of ReferItGame.

spectively. In the first row, we notice that the predictions of TransVG are close to the ground truth. However, sometimes the TransVG only localizes the significant areas of the target objects (e.g., "mountain on right"), and sometimes the predicted boxes cover the irrelevant areas around the target objects (e.g., "person in white"), resulting in failures. In the second row, the TransVG does not fully capture the semantics of queries and is vulnerable to the interference of significantly noisy objects in the image, resulting in incorrect predictions. Our model utilizes query sentence representation to guide the visual backbone to obtain query-aware visual features, which helps the framework give correct predictions.

Failure Cases. We show some typical failure cases in Figure 8. One type of error is the long tail description. For the first example, our model does not recognize "slats" correctly. During both the pre-training the fine-tuning, the samples of long-tail concepts are infrequent. Thus, our method fails. For the second image, we notice that "crazy" is an abstract word, and its visual appearance can be completely different in different contexts. Therefore, it is also hard for our model to learn. In the third example, we found that our model understands the query's intention, but it tends to predict a box containing some objects, and the annotator does not have such bias. For the last example, we find that our model may make mistakes when facing long sentence queries. Our model only takes the [CLS] representation rather than the complete sequence representation from BERT to refine the visual features, limiting the ability to understand long text.

G. Limitation

In this paper, we propose QD-ATT to extract queryconsistent features from the visual backbone. However, we only take the contextual textual representation of the query to keep it efficient. Due to the lack of fine-grained multi-

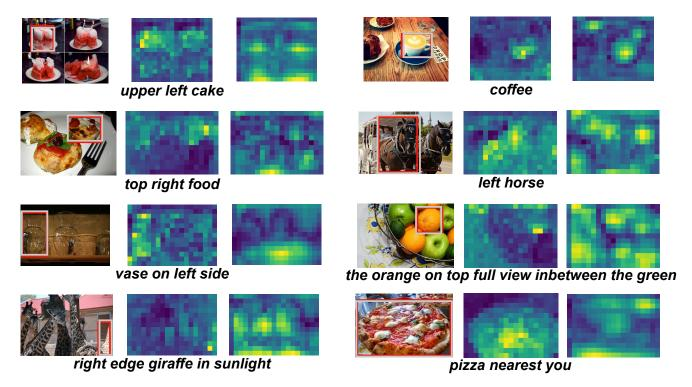


Figure 6. Visualization of activation maps from the backbone of our QRNet and original Swin-Transformer. Red: the predicted box. White: the ground-truth box.

modal interaction, we still need a post-interaction module in the visual grounding framework. It also hinders generalizing our module to the task requiring complex reasoning, *e.g.*, multimodal dialogue [38] and visual storytelling [25].

H. Online Deployment Setting

We apply QRNet to enhance the search engine in Pailitao at Alibaba and perform A/B testing. In order to reduce the discrepancy between the images from consumers and sellers, it is important to locate the target from the item image. Note that a detection-based two-stage method is already deployed online. The A/B testing system split online users equally into two groups and direct them into two separate buckets, respectively. Then in bucket A (i.e., the baseline group), the target boxes from images are generated by a detection-based method. While for users in the B bucket (i.e., the experimental group), the target boxes are generated by the proposed QRNet. All the conditions of the two buckets are identical except for the target grounding methods.

We calculate the clicked query rate and the number of transactions for all the categories in the two buckets. The online A/B testing lasts for two days, and over 1.5 million daily active users are in each bucket. We find that the performance in the experimental bucket (i.e., QRNet) is significantly better (p < 0.05) than that in the baseline bucket (i.e.,

detection-based) on both measures. QRNet decreases the no click rate by 1.47% and improves the number of transactions by 2.20% over the baseline. More specifically, the decrease of the no click rate implies that QRNet can generate more accurate target boxes so that users are more likely to click. The improvement of the number of transactions means that the clicked item is exactly what the users want to purchase, which also reveals the great performance of QRNet.

I. Pseudo-code of QD-ATT

We present a Pytorch-style pseudo-code in Listing 1.



Figure 7. Qualitative comparison with TransVG. Green boxes are the ground-truth, yellow boxes are the predictions of our model, and red boxes denote the predictions of TransVG.



Figure 8. The failure cases of our model. Green boxes are the ground-truth, yellow boxes are the predictions of our model.

```
# Perform linear transform to change the dimension of the vector space from in_dim to out_dim
2 # Inputs:
3 # F: the input visual features (B, H, W, D_in)
4 # q: the input linguistic feature (B, D_q)
5 # Return:
6 # F_q: the output transformed visual features (B, H, W, D_out)
7 # Parameters:
8 # linear: a plain linear layer to generate factor U
9 # S: a random-initialized factor matrix (K, D_out)
10 def dynamic_linear(F, q):
   # Parameter generation
   # K is the factor dimension
13
    # generate the factor matrix U
15
   U = reshape(linear(q), (B, D_in+1, K))
   # reconstructed matrix by U x S
17
   M = einsum("bik,kj->bij", U, S)
   Weight, bias = M[:,:-1], M[:,-1]
    # Perform linear transform
   F_q = einsum("b...d,bde->b...e", F, Weight) + bias
   return F_q
24
25 # Perform dynamic attention on visual feature map by textual guidance.
26 # Inputs:
27 # F: input visual feature map (B, H, W, C)
28 \# q: [CLS] token's last hiddenn states from BERT (B, D_q)
29 # Return:
     F_refined: refined visual feature (B, H, W, C)
31 def query_aware_dynamic_attention(F, q):
     # Channel Attention
32
33
     B,H,W,C = F.shape
     F_flatten = reshape(F, (B, -1, C))
34
      avg_pool = mean(F_flatten, dim=1)
35
      \# The mlp transform the channel dimension \, C -> C/16 -> C
36
37
     att_avg = dynamic_linear(relu((dynamic_linear(avg_pool, q))), q)
     max_pool = max(F_flatten, dim=1)
      att_max = dynamic_linear(relu((dynamic_linear(max_pool, q))), q)
39
      attn = sigmoid(att_avg + att_max)
     F = F * reshape(attn, (B, 1, 1, C))
41
     # Spatial Attention
     # dynamic_linear transform channel dimension C -> 1
      attn = sigmoid(dynamic_linear(F, q))
44
      F_refined = F * attn
      return F_refined
```

Listing 1. Pytorch-style pseudo-code of Query-aware Dynamic Attention