# A quantum-inspired tensor network method for constrained combinatorial optimization problems

Tianyi Hao,<sup>1</sup> Xuxin Huang,<sup>2,3</sup> Chunjing Jia,<sup>3,\*</sup> and Cheng Peng<sup>3,†</sup>

<sup>1</sup>Department of Computer Science, Stanford University, Stanford, California 94305, USA

<sup>2</sup>Department of Applied Physics, Stanford University, Stanford, California 94305, USA <sup>3</sup>Stanford Institute for Materials and Energy Sciences,

SLAC National Accelerator Laboratory, Menlo Park, California 94025, USA

Combinatorial optimization is of general interest for both theoretical study and real-world applications. Fast-developing quantum algorithms provide a different perspective on solving combinatorial optimization problems. In this paper, we propose a quantum inspired algorithm for general locally constrained combinatorial optimization problems by encoding the constraints directly into a tensor network state. The optimal solution can be efficiently solved by borrowing the imaginary time evolution from a quantum many-body system. We demonstrate our algorithm with the open-pit mining problem numerically. Our computational results show the effectiveness of this construction and potential applications in further studies for general combinatorial optimization problems.

<sup>\*</sup> chunjing@stanford.edu

 $<sup>^\</sup>dagger$  cpeng18@stanford.edu

#### CONTENTS

I.	Introduction	2
II.	A general tensor network algorithm for combinatorial optimization	3
	A. Hamiltonian construction/Problem mapping	3
	B. Postselection: a penalty-free approach	4
	C. Tensor network construction of the projected state	4
	D. Finding the optimal solution	5
III.	The open-pit mining problem A. Problem description	7 7
	B. The tensor network framework	8
IV.	Result and discussion	10
V.	Acknowledgement	11
	References	11

## I. INTRODUCTION

Combinatorial optimization is the process of finding an optimal object from a discrete and finite set of objects. Combinatorial optimization has extensive applications in various fields such as machine learning, artificial intelligence, and quantum many-body physics. The search space of a combinatorial optimization problem increases rapidly with the problem size, making an exhaustive search inapplicable for large-scale problems. Classical algorithms often employ heuristics and approximations to find nearly optimal solutions. Quantum algorithms, given a Hamiltonian representation of the problem of interest, can explore the solution set in a more efficient way, thus being naturally suitable for solving combinatorial optimization problems. The implementation of quantum algorithms is currently limited by small-scale, noisy, and error-prone contemporary hardware; nevertheless, they view the problems from a different perspective, motivating many quantum-inspired classical algorithms to appear.

Tensor networks (TNs) have undergone rapid development in the last two decades, gaining tremendous success in quantum many-body physics, quantum information sciences, statistical physics, and so on. Tensor network algorithms based on matrix product states (MPS)[1, 2], projected entangled pair states (PEPS)[13, 14], and variational renormalization group methods are very efficient in simulating a large class of quantum many-body systems. The tensor network structure can encode the combinatorial optimization problem with local constraints, providing an idea of utilizing the tensor network to solve combinatorial optimization problems.

This paper presents a quantum-inspired tensor network algorithm to solve constrained combinatorial optimization problems and demonstrates the algorithm with a particular problem with numerical results. The paper is structured as follows: The general quantum-inspired tensor network algorithm is proposed in Section 2, and the open-pit mining problem is provided as an example in Section 3. Section 4 shows our numerical results with the quantum-inspired tensor network algorithm and concludes with a discussion of open questions and directions for future work.

## **II. A GENERAL TENSOR NETWORK ALGORITHM FOR COMBINATORIAL OPTIMIZATION**

#### A. Hamiltonian construction/Problem mapping

We use an objective function f and a discrete set of feasible solutions  $\mathbf{x}$  to specify the combinatorial optimization problem. In many such problems, each solution involves a binary selection of the individual components under certain constraints, denoted as  $\mathbf{x} = (x_1, \dots, x_n)$  with binary variables  $x_n \in \{0, 1\}$ , satisfying constraints  $\mathbf{c} = (c_1, \dots, c_m)$ . The goal is to find the solution  $\mathbf{x}^*$  in all feasible solutions to maximize the objective function f, *i.e.*  $\mathbf{x}^* = \arg \max_{\mathbf{x} \in \{0,1\}^{\otimes n}} f(\mathbf{x})$ . This goal can be achieved by mapping the problem to a Hamiltonian and looking for the ground state in the Hilbert space. The Hamiltonian is written as

$$\hat{H} = \sum_{\mathbf{x} \in \{0,1\}^{\otimes n}} a_{\mathbf{x}} \left| \mathbf{x} \right\rangle \left\langle \mathbf{x} \right|,\tag{1}$$

where  $a_{\mathbf{x}}$  represents the elements of the Hamiltonian and  $|\mathbf{x}\rangle = |x_1\rangle \otimes |x_2\rangle \cdots \otimes |x_n\rangle$ . Note that in this paper, we are interested in problems that require *n* qubits, where *n* is the number of the binary variables. Each variable  $x_i$  of the set of solutions  $\mathbf{x}$  is assigned on the basis of the Pauli operator  $\hat{Z}_i$  on the *i*-th qubit, that is,  $\hat{Z}_i = |0\rangle \langle 0| - |1\rangle \langle 1|$  with  $|x_i\rangle \in \{|0\rangle, |1\rangle\}$ . Thus, a general quantum state can be expressed as

$$|\Psi\rangle = \sum_{\mathbf{x}\in\{0,1\}^{\otimes n}} b_{\mathbf{x}} |\mathbf{x}\rangle.$$
<sup>(2)</sup>

Here  $b_{\mathbf{x}}$  represents the linear coefficient that meets the normalized condition, i.e.  $\sum_{i=1}^{n} b_{x_i}^2 = 1$ . Consider a general unconstrained binary linear optimization problem:

$$\min\{\mathbf{w}^T\mathbf{x}:\mathbf{x}\in\{0,1\}^{\otimes n}\}\tag{3}$$

with weights  $\mathbf{w} = (w_1, \cdots, w_n)$ . Then the Hamiltonian is transformed as

$$\hat{H} = \sum_{i} \frac{w_i}{2} (\hat{Z}_i - \hat{I}), \tag{4}$$

where I is the identity. The ground state of this Hamiltonian, denoted as  $|\Psi_0\rangle$ , is the state that minimizes the energy defined as  $E(|\Psi\rangle) = \langle \Psi | \hat{H} | \Psi \rangle / \langle \Psi | \Psi \rangle$ . With an appropriate mapping, the original optimization problem is equivalent to solving the ground state of the Hamiltonian. Then the ground-state solving techniques in quantum many-body physics can be utilized to achieve an optimized solution of the combinational optimization problem.

#### B. Postselection: a penalty-free approach

For constrained problems, additional terms are usually needed in the Hamiltonian to penalize constraint violations. These penalty terms should be conditioned by multiplying with appropriate penalty factors to ensure that the overall Hamiltonian behaves as intended. Optimization of such a Hamiltonian containing penalty terms inevitably involves tuning of additional hyperparameters, which greatly increases the difficulty of the overall optimization process.

In our study, we present a hyperparameter-free algorithm that directly projects a randomized initial quantum state into a subspace that satisfies the constraints. We use a projector, defined as  $\hat{P} |\Psi\rangle = |\Psi_v\rangle$ , to eliminate states that violate constraints.  $|\Psi\rangle$  is an arbitrary state in the Hilbert space, and  $|\Psi_v\rangle$  is the projected state that belongs to the subspace denoted by V satisfying the constraints. The projector is then constructed as

$$\hat{P} = \sum_{\mathbf{x} \in V} |\mathbf{x}\rangle \langle \mathbf{x}|.$$
(5)

It satisfies  $\hat{P}^2 = \hat{P}$ . The ground state  $|\Psi_0\rangle$  under the projection is written as follows:

$$|\Psi_0\rangle = \min_{|\Psi\rangle} E(|\Psi\rangle),\tag{6}$$

$$E(|\Psi\rangle) = \frac{\langle \Psi_v | \hat{H} | \Psi_v \rangle}{\langle \Psi_v | \Psi_v \rangle} = \frac{\langle \Psi | \hat{P} \hat{H} \hat{P} | \Psi \rangle}{\langle \Psi | \hat{P} | \Psi \rangle}.$$
(7)

We can then extract the optimal solution to the combinatorial optimization problem encoded in  $|\Psi_0\rangle$ . It is worth noting that the solver only works for a normalized state, *i.e.*  $\langle \Psi | \Psi \rangle = 1$ , while the projected state are not normalized since a general projector  $\hat{P}$  is not unitary. However, with prior knowledge that the ground state is always a product state following the constraints, and thus  $\langle \Psi_0 | \hat{P} | \Psi_0 \rangle = 1$ , we could simply apply the solver for the normalized ground state of  $\hat{P}\hat{H}\hat{P}$ .

## C. Tensor network construction of the projected state

Directly constructing the projector  $\hat{P}$  incurs an exponential cost in time and memory. However, we can significantly reduce the cost by encoding the local constraints in a tensor network state. The general form of the tensor network state can be written as

$$|\Psi\rangle = \sum_{\{\alpha,\beta\cdots\}} \prod_{i=1}^{n} T^{[x_i]}_{\alpha_i\beta_1\cdots\beta_x} R^{[c_i]}_{\beta_1\cdots\beta_c} |\alpha_1\cdots\alpha_i\cdots\alpha_n\rangle.$$
(8)

There are two types of tensors,  $T^{[x]}$  and  $R^{[c]}$ . Each  $T^{[x]}$  has a single physical index labeled  $\alpha$  with a bond dimension d = 2 reflecting the binary variable, that is,  $\alpha = 0$  and 1, and multiple virtual indices labeled  $\beta$  also with the same bond dimension. Each auxiliary tensor  $R^{[c]}$  encodes the constraint c and connects to  $T^{[x]}$  tensors whose variable x is involved in the constraint c. To map the selection of the binary variable from the physical index to other indices,

5

 $T_{0\cdots 0}^{[x]}$  and  $T_{1\cdots 1}^{[x]}$  are set to 1. The  $R^{[c]}$  tensors are constructed by traversing the allowed assignments of the constrained variables and setting the elements located in the corresponding indices to 1. We initialize the  $T^{[x]}$  and  $R^{[c]}$  tensors as zeros. For example, if we have variables  $x_1, x_2, x_3 \in \{0, 1\}$  and a single constraint  $c_1 : x_1 + x_2 + x_3 \mod 2 = 1$ , then we can use four sparse tensors, i.e.  $T_{\alpha\beta_1}^{[x_1]}, T_{\alpha\beta_2}^{[x_2]}, T_{\alpha\beta_3}^{[x_3]}$  and  $R_{\beta_1\beta_2\beta_3}^{[c_1]}$  to encode this particular constrained problem, with nonzero elements of the tensors specified as:

$$T_{00}^{[x_1]} = T_{11}^{[x_1]} = 1 \tag{9}$$

$$T_{00}^{[x_2]} = T_{11}^{[x_2]} = 1 \tag{10}$$

$$T_{00}^{[x_3]} = T_{11}^{[x_3]} = 1 \tag{11}$$

$$R_{001}^{[c_1]} = R_{010}^{[c_1]} = R_{100}^{[c_1]} = R_{111}^{[c_1]} = 1.$$
(12)

The four possibilities to satisfy the constraint  $c_1$  have been included in  $R^{[c_1]}$ ; for example,  $R_{001}^{[c_1]} = 1$  with indices 001 represents  $x_1 = x_2 = 0$  and  $x_3 = 1$ . The construction of these tensors is visualized in Fig.1.

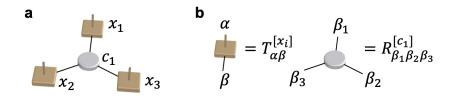


FIG. 1. Tensor network construction for a three-variable constrained problem. (a) The schematic for the threevariable constrained problem with  $x_1, x_2, x_3 \in \{0, 1\}$  and the constraint  $c_1$ . (b) The tensor definitions in the general form of the tensor network for the three-variable constrained problem, with  $\alpha$  as the physical index and  $\beta$  as the virtual index.

By this construction, we encode all feasible variable assignments in the initialized tensor network. Since traversing the allowed assignments of each constraint requires exponential time in the number of variables involved, the overhead of our method is much lower for problems with local constraints, compared to directly building the projector. Additionally, existing tensor algebra methods and tensor network algorithms are applicable to structured problems, helping us solve problems efficiently.

#### D. Finding the optimal solution

The optimal solution is one of the basis vectors in Eq. (8), denoted by  $|\alpha_1 \cdots \alpha_i \cdots \alpha_n\rangle$ , with  $\alpha_i = 0, 1$  on the *i*-th binary variable  $x_i$ . Having the superposition of all allowed variable assignments, we can screen out the optimal solution by imaginary time evolution (ITE), a technique to project the initial state to the ground state of an objective Hamiltonian. ITE effectively performs a power iteration by repetitively applying the ITE operator  $e^{-\tau \hat{H}_p}$  to find the ground state of  $\hat{H}$ . The ground state minimizes the energy, which is equivalent to minimizing or maximizing the

objective function. The simulation of the ITE takes the form of

$$|\Psi\rangle = \lim_{\tau \to \infty} \frac{e^{-\tau \hat{H}} |\Psi_0\rangle}{||e^{-\tau \hat{H}} |\Psi_0\rangle||},\tag{13}$$

where  $\tau$  is referred to as the imaginary time. We can set  $\tau$  as a relatively large number, such as  $\tau = 10$  if the Hamiltonian contains only commuting operators. To visualize the optimal solution, we borrow the concept of measuring the spin magnetic moment. The assignment of the variable  $x_i$  is calculated as

$$x_i^{\star} = \mathbb{1}(\frac{\langle \Psi | \hat{Z}_i | \Psi \rangle}{\langle \Psi | \Psi \rangle} < 0), \tag{14}$$

where  $\hat{Z}_i$  is the Pauli matrix. That is, if the expectation value is negative,  $x_i$  is 1; otherwise, it is 0. Note that there could be certain variables whose either assignment gives the same final objective and obeys the constraints, known as the degeneracy. However, if we prefer  $x_i$  to be assigned a specific value, for example zero, the measurement operator can be adjusted as

$$\hat{\tilde{Z}}_i = \begin{bmatrix} a & 0\\ 0 & -1 \end{bmatrix},\tag{15}$$

where a is a value larger than 1. Then we should measure

$$\tilde{x}_{i}^{\star} = \mathbb{1}(\frac{\langle \Psi | \tilde{\hat{Z}}_{i} | \Psi \rangle}{\langle \Psi | \Psi \rangle} < b), \tag{16}$$

where b is a threshold value related to a. In practice, a can be slightly larger than 1 and b is a small positive number approaching zero. Adjusting a, there is no more degeneracy when observing the newly defined operator in Eq. (15). Thus, the degenerate states are separated and we can find our preferred one by setting an appropriate threshold b.

We calculate the expectation values  $\langle \Psi | \tilde{\hat{Z}}_i | \Psi \rangle$  by performing tensor network contraction algorithm[12]. Singular value decomposition (SVD) and QR decomposition are regularly used in tensor network contractions to limit the rapidly increasing bond dimension. Specifically, we can preserve a predetermined number of columns and rows in the decomposed matrices with the largest singular values. An alternative common practice is to preserve columns and rows whose singular values are above a threshold. Moreover, for problems that have a structured tensor network construction, we can utilize existing tensor network algorithms to further optimize performance.

#### III. THE OPEN-PIT MINING PROBLEM

#### A. Problem description

We use a real-world combinatorial optimization problem, the open-pit mining problem, as an example to demonstrate our algorithm. The goal of designing optimal open-pit mines is to maximize ore production while avoiding unnecessary mining of rocks. The planning is also subject to a variety of constraints on the size, shape, and form of the mine, making it a computationally taxing process. Theoretical studies of the problem often apply simplifying assumptions, converting the problem into a simpler and more well-understood form [9]. In particular, the 2D open-pit mining problem can be formally stated as a combinatorial optimization problem. Consider an *n*-node directed graph with node weight  $w_i$  representing the profit associated with a mining block *i*. The coordinate of the block *i* is denoted as  $(i_x, i_y)$ . The optimized digging solution should follow physical constraints, *i.e.* if the block *i* is excavated, then all its child blocks *j* should be excavated as well. In this work, we consider the 45° slope constraint:  $j \in \{(i_x - 1, i_y - 1), (i_x - 1, i_y), (i_x - 1, i_y + 1)\}$ . The two-dimensional open-pit mining configuration and the corresponding directed graph for the optimization problem are shown in Fig. (2).

By assigning  $x_i = 0$  (unexcavated) or  $x_i = 1$  (excavated) to each node *i*, one tries to minimize the cost function  $C(\mathbf{x})$ :

$$C(\mathbf{x}) = -C_p(\mathbf{x}) + \lambda C_s(\mathbf{x}),\tag{17}$$

$$C_p(\mathbf{x}) = \sum_i w_i x_i,\tag{18}$$

$$C_s(\mathbf{x}) = \sum_{i,j \in p(i)} x_i (1 - x_j).$$
(19)

The profit term  $C_p(\mathbf{x})$  represents the revenue of a mining pattern, and the "smoothness" term  $C_s(\mathbf{x})$  in Eq. (19) is defined to penalize mining constraint violations.  $\lambda$  is a hyperparameter that controls the regularization of the smoothness term. Then the combination  $\mathbf{x}^*$  minimizing Eq. (17) encodes the optimized mining pattern for a given mining problem.

Due to its complex nature, the process of designing optimal open-pit mines is computationally taxing and often requires calculations on supercomputing clusters. Since exactly solving the problem is intractable, modern solutions often employ heuristic approximations. The Lerchs-Gorssman (LG) algorithm [3, 8], one of the most popular algorithms, considers it a maximum closure problem in graph theory. Subsequently, the same approach was taken and improved by the pseudoflow algorithm [7, 10]. Recently, a quantum computing approach was proposed as the first attempt to solve this problem with quantum computers [6]. In the tensor network framework, the Hamiltonian for the open-pit mining problem can be written as Eq. (4). With the Hamiltonian construction, we can apply ground-state-finding algorithms to solve for the optimal solution.

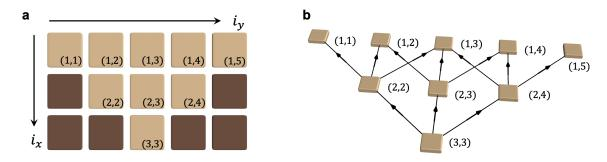


FIG. 2. Two-dimensional open-pit mining problem and the equivalent graph representation. (a) A schematic of two-dimensional open-pit mining problem. The blocks in light brown are excavatable. The blocks in dark brown are unexcavatable due to  $45^{\circ}$  slope constraint.  $i_x$  and  $i_y$  represent the vertical and horizontal indices, respectively. (b) The schematic for a directed graph representing a problem equivalent to the two-dimensional open-pit mining in panel (a). Each node  $i = (i_x, i_y)$  represents a mining block. Each edge  $(i, j) \in V$  represents the physical constraint: if block *i* is excavated, block *j* should be excavated too.

#### B. The tensor network framework

We construct the configurations of all allowed states obeying the smoothness constraints as a tensor network state. Fig.3 visualizes the construction process using the  $5 \times 3$  mine as an example. Referring to the smoothness constraints that the walls of the pit should not exceed a maximum steepness, the sites marked dark brown in Fig.2(a) would, if excavated, violate the smoothness constraints, which therefore should be excluded from the pit profile as well as the initialized tensor network construction. The values of the tensors as defined in Fig.3(c) are as follows (here we group the tensors corresponding to different variables or constraints but have the same form together):

$$T_{11}^{[1]} = T_{00}^{[1]} = 1 \tag{20}$$

$$T_{1111}^{[2]} = T_{0000}^{[2]} = 1 \tag{21}$$

$$T_{111}^{[3]} = T_{000}^{[3]} = 1 \tag{22}$$

$$T_{111}^{[4]} = T_{000}^{[4]} = 1 \tag{23}$$

$$T_{11111}^{[5]} = T_{00000}^{[5]} = 1 \tag{24}$$

$$R_{1111}^{[1]} = R_{1110}^{[1]} = R_{1101}^{[1]} = R_{1100}^{[1]} = R_{1000}^{[1]} = R_{0100}^{[1]} = R_{0000}^{[1]} = 1$$
(25)

$$R_{111}^{[2]} = R_{110}^{[2]} = R_{100}^{[2]} = R_{010}^{[2]} = R_{000}^{[2]} = 1.$$
(26)

All remaining elements are zero, which means that the corresponding projections are forbidden. The first index of the T tensors is the physical index, where  $\alpha = 0$  represents an unexcavated block and  $\alpha = 1$  represents an excavated block. The virtual indices other than the physical one of T are used to transfer the status of neighboring tensors. As in the illustration of the tensors shown in Fig.3(c), the arrow on each index is used to distinguish the directions of the transferring status of the geometrical bonds, i.e. the indices with incoming arrows are carrying the status originated from their parent blocks, and the indices with outgoing arrows are carrying the status, which should be the same as their physical indices and will head to their child blocks. The constraints of the excavated ore has been reflected in our tensor network definition with very limited nonzero elements of the tensor. Under the constraint that if a block  $(i_x, i_y)$  is excavated, so must its parent blocks  $(i_x - 1, i_y - 1)$ ,  $(i_x - 1, i_y)$  and  $(i_x - 1, i_y + 1)$ , but an excavated block itself does not have to have child blocks.

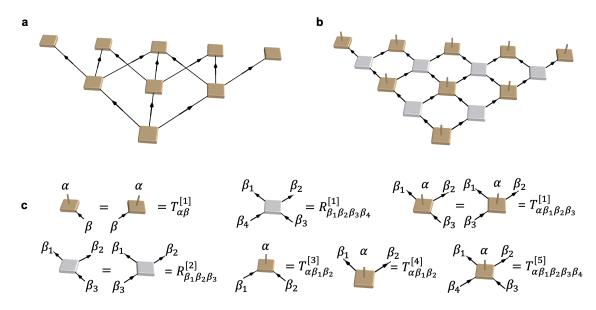


FIG. 3. Tensor network construction for open-pit mining problem. (a) Directed graph representation of the openpit mining problem, with the excavatable blocks expressed as nodes in light brown. (b) A corresponding tensor network construction, where the light brown blocks show the physical nodes and the gray blocks show the virtual nodes. (c) The definition of nonequivalent tensors in our tensor network construction.  $\alpha$  and  $\beta$  represent the physical and virtual indices, respectively.

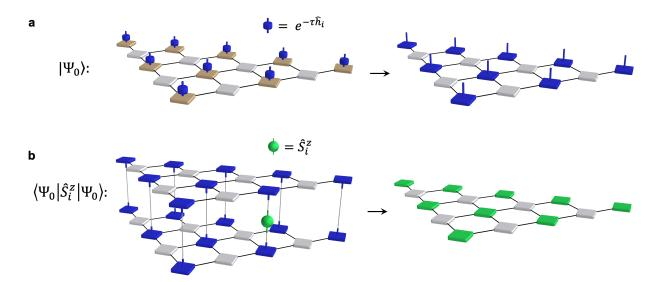


FIG. 4. The optimization process using imaginary time evolution (ITE) on the tensor network for the open-pit mining problem. (a) The schematic of ITE process as described in Eq.(13). The left panel shows the ITE process using the local evolution gate  $\exp(-\tau \hat{h}_i)$  with  $\hat{h}_i = \frac{w_i}{2}(\hat{I} - \hat{Z}_i)$ , as shown in blue, to project the tensor network state, as shown in light brown and grey square defined in Fig.3. The right panel shows the obtained ground state wavefunction, with each blue block being an updated local tensor. (b) The schematic of measuring a local operator as described in Eq.(14) or Eq.(16). The operator may change to different form. The left panel shows the tensor network construction of the expectation value calculation. The right panel shows the scalar tensor network for the local observation with renewed local tensors.

Since there is only a very limited number of nonzero elements in the initialized tensor network, there is a lot of room for optimization in terms of computational memory and time cost. In addition, the three-dimensional open-pit mine

10

can also be defined in a similar way, just by adjusting the local tensors T and the auxiliary tensors R to higher-order tensors and designing the nonequivalent tensor for boundary conditions in the three-dimensional mine.

## IV. RESULT AND DISCUSSION

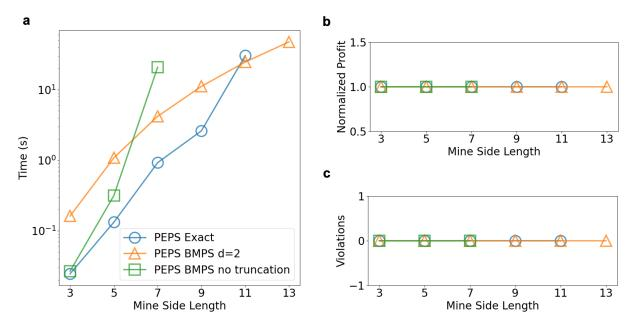


FIG. 5. Numerical simulations of the optimized open-pit mining configurations using our PEPS construction. (a) Computational time for two-dimensional open-pit mining problems with mine side length ranging from 3 to 13, using three different PEPS contraction approaches. (b) Normalized profit and (c) violations of "smoothness constraints" for the same calculations.

We implement our algorithm for the mining problem as an open source Python library, available at [5]. Specifically, the tensor network construction described in Section III B is a 2D tensor network, which is referred to as projected entangled pair states (PEPS), with trivial physical indices on the R tensors. We employ Koala [11], a high-performance PEPS simulation library, to perform the imaginary time evolution and calculate the expectation values by contractions.

We perform numerical experiments on open-pit mining problems with different size scales, as defined in Section III A. The problem instances are randomly generated, where the value of each site follows a normal distribution with a mean of 0.1 and a standard deviation of 1. The ITE is conducted with  $\tau = 6$ , which is large enough to achieve the ground state, but not too large to cause an overflow. Note that one can also set  $\tau$  with a heuristic related to problem size to better achieve the goals. We obtain the solutions by calculating the expectation values of the Pauli Z operators following Eq. (14). Fig.5 shows a comparison of time, profit, and constraint violations of our algorithm running with different contraction approaches. If no bond dimension truncation is desired, the "PEPS Exact" method in the figure contracts a PEPS in a generally optimal order [4]. The boundary matrix product state (BMPS) method has poorly scaled performance on its own but can be executed with bond dimension truncation to significantly lower time and memory complexities [11]. In Fig.5(a), we see that truncating the bond dimension to d = 2 incurs an additional overhead, but has much better scaling compared to both exact methods. Fig.5(b) and (c) show that truncating the bond dimension to as small as d = 2 does not affect the correctness of our algorithm: given an appropriate ITE

evolution time, it can always find the optimal solution with maximized profit and zero constraint violations.

It is worth noting that the open-pit mining problem has a few desirable properties for our algorithm. First, the system has a large energy gap between the ground state and the first excited state, allowing ITE to efficiently separate the optimal solution. Second, the constraints are structured, making the tensor network construction reducible to well-studied tensor network forms. Third, the Hamiltonian contains only local interactions, resulting in well-controllable long-range entanglement, thus allowing aggressive bond-dimension truncations. It would be intriguing to see how the algorithm performs for more complicated and less suitable problems. Furthermore, by increasing the initial bond dimension, our algorithm can be extended beyond binary variables. A study on the performance sacrifice due to the increased initial bond dimension would be of interest. Moreover, as most of the tensor elements are zero in our construction, sparse tensor techniques could be applied, in addition to parallel computing implementations, to further improve performance.

#### V. ACKNOWLEDGEMENT

The authors thank Mario Motta, Joseph A. Latone, Jay Borenstein, Sreeram Venkatarao, Meltem Tolunay, Allyson Stoll and Stanford CS210 class. The code used to generate the data presented in this study can be publicly accessed on GitHub at [5]. This work was supported by the Department of Energy, Office of Science, Basic Energy Sciences, Materials Sciences and Engineering Division, under Contract No. DE-AC02-76SF00515.

- [3] Luciano Mario Giannini. Optimum design of open pit mines. PhD thesis, Curtin University, 1990.
- [4] Chu Guo, Yong Liu, Min Xiong, Shichuan Xue, Xiang Fu, Anqi Huang, Xiaogang Qiang, Ping Xu, Junhua Liu, Shenggen Zheng, et al. General-purpose quantum circuit simulator with projected entangled-pair states and the quantum supremacy frontier. Physical review letters, 123(19):190501, 2019.
- [5] Tianyi Hao, Xuxin Huang, Cheng Peng, and Chunjing Jia. https://github.com/haoty/qore. Github repository, 2021.
- [6] Yousef Hindy, Jessica Pointing, Meltem Tolunay, Sreeram Venkatarao, Mario Motta, and Joseph A Latone. A quantum computational approach to the open-pit mining problem. arXiv preprint arXiv:2107.11345, 2021.
- [7] Dorit S Hochbaum. The pseudoflow algorithm: A new algorithm for the maximum-flow problem. <u>Operations research</u>, 56(4):992–1009, 2008.
- [8] Reza Khalokakaie, Peter A Dowd, and Robert J Fowell. Lerchs-grossmann algorithm with variable slope angles. <u>Mining</u> Technology, 109(2):77–85, 2000.
- [9] Helmut Lerchs. Optimum design of open-pit mines. Trans CIM, 68:17–24, 1965.
- [10] DCW Muir. Pseudoflow, new life for lerchs-grossmann pit optimisation. <u>Spectrum Series</u>, <u>Orebody Modelling and Strategic</u> Mine Planning, 14:97–104, 2008.

B. Derrida and M. Evans. Exact correlation functions in an asymmetric exclusion model with open boundaries. Journal de Physique I, 3(2):311–322, 1993.

<sup>[2]</sup> B Derrida1, M R Evans, V Hakim, and V Pasquier. Exact solution of a 1D asymmetric exclusion model using a matrix formulation. J. Phys. A: Math. Gen., (26):1493, 1993.

- [11] Yuchen Pang, Tianyi Hao, Annika Dugad, Yiqing Zhou, and Edgar Solomonik. Efficient 2d tensor network simulation of quantum systems. In <u>SC20: International Conference for High Performance Computing, Networking, Storage and Analysis</u>, pages 1–14. IEEE, 2020.
- [12] Shi-Ju Ran, Emanuele Tirrito, Cheng Peng, Xi Chen, Luca Tagliacozzo, Gang Su, and Maciej Lewenstein. <u>Two-Dimensional</u> Tensor Networks and Contraction Algorithms, pages 63–86. Springer International Publishing, Cham, 2020.
- [13] F. Verstraete and J. I. Cirac. Renormalization algorithms for Quantum-Many Body Systems in two and higher dimensions. arXiv e-prints, pages cond-mat/0407066, July 2004.
- [14] F. Verstraete and J. I. Cirac. Valence-bond states for quantum computation. Phys. Rev. A, 70:060302, Dec 2004.