REx: Data-Free Residual Quantization Error Expansion

Edouard Yvinec^{1,2}, **Arnaud Dapogny**², **Matthieu Cord**¹, **Kevin Bailly**^{1,2} Sorbonne Université¹, CNRS, ISIR, f-75005, 4 Place Jussieu 75005 Paris, France Datakalab², 114 boulevard Malesherbes, 75017 Paris, France ey@datakalab.com

Abstract

Deep neural networks (DNNs) are ubiquitous in computer vision and natural language processing, but suffer from high inference cost. This problem can be addressed by quantization, which consists in converting floating point operations into a lower bit-width format. With the growing concerns on privacy rights, we focus our efforts on data-free methods. However, such techniques suffer from their lack of adaptability to the target devices, as a hardware typically only supports specific bit widths. Thus, to adapt to a variety of devices, a quantization method shall be flexible enough to find good accuracy v.s. speed trade-offs for every bit width and target device. To achieve this, we propose REx, a quantization method that leverages residual error expansion, along with group sparsity. We show experimentally that REx enables better trade-offs (in terms of accuracy given any target bit-width) on both convnets and transformers for computer vision, as well as NLP models. In particular, when applied to large language models, we show that REx elegantly solves the outlier problem that hinders state-of-the-art quantization methods. In addition, REx is backed off by strong theoretical guarantees on the preservation of the predictive function of the original model. Lastly, we show that REx is agnostic to the quantization operator and can be used in combination with previous quantization work.

1 Introduction

Deep neural networks (DNNs) achieve outstanding performance on several challenging computer vision tasks such as image classification [1], object detection [2] and semantic segmentation [3] as well as natural language processing benchmarks such as text classification [4]. However, their accuracy comes at a high computational inference cost which limits their deployment, moreso on edge devices when real-time treatment as well as energy consumption are a concern. This problem can be tackled *via* DNN quantization, *i.e.* by reducing the bit-width representation of the computations from floating point operations (FP) to e.g. int8 (8-bits integer representation), int4, int3 or even lower-bit representation such as ternary (where weights values are either -1, 0 or +1) quantization. Because DNN inference principally relies on matrix multiplication, such quantization dramatically diminishes the number of bit-wise operations (as defined by [5]), thus limiting the DNN latency and energy consumption. However, DNN quantization usually comes at the expense of the network accuracy. As a consequence, DNN quantization is an active field of research [6, 7, 8, 9, 10, 11, 12, 13] that aims at limiting this accuracy drop while reducing the number of bit-wise operations.

All the aforementioned methods are data-driven as they either involve training a network from scratch or fine-tune an already trained and quantized one. However, while such approaches usually allow lower quantization errors using low bit-wise representations, due to the growing concerns on privacy rights and data privacy, there is an ever increasing number of real-case scenarios (e.g. health and military services) where data may not be available for quantization purpose. Furthermore, the bloom of large langage models (LLMs) that are very expensive to train further motivates the use of *post-hoc* data-free quantization methods. Motivated by these observations, several data-free quantization algorithms were published in the recent years [14, 15, 16, 17, 18, 19], which focus on the quantization operator, *i.e.* the transformation which maps the floating point weights to their low-bit, fixed point, values. However, these approaches still struggle to offer an interesting alternative to data-driven techniques in terms of accuracy.

Furthermore, when considering a specific target device for deployment, traditional quantization methods, usually focusing on the quantization operator, offer limited options: given a supported bit width (given by the device, as most hardware usually support only a few representation formats [20]) they either achieve satisfactory accuracy or not. To address this concern, we wish to design a flexible quantization method, *i.e.* one that can provide several accuracy *vs.* speed trade-off points for each bit width. Drawing inspiration from wavelets-based methods for image compression [21, 22], we tackle this limitation by considering the successive residual quantization errors between the quantized and original model. Increasing the number of residuals in the expansion (*i.e.* the expansion order) increases the fidelity to the original, non-quantized model at the expense of additional computations. In addition, we propose a group-sparse expansion which allows us to maintain the accuracy using significantly less bit operations. Hence, given a target device, our approach allows to find the best accuracy *vs.* speed trade-off. Our contributions are thus four-fold:

- **REx, a data-free quantization method that is both efficient and flexible.** REx leverages residual quantization, along with group-sparsity to enable finding suitable trade-offs depending on a target bit-width.
- **Theoretical guarantees** on both the exponential convergence of the quantized model towards the full-precision model and the maximum error with respect to the predictive function. This is of paramount importance in a data-free context, where we cannot easily measure the accuracy degradation.
- Extensive empirical validation we show through a thorough empirical validation that, as a standalone method, REx significantly outperforms every state-of-the-art data-free quantization technique, allowing to find better trade-offs on a variety of benchmarks involving ConvNet for classification, object detection or semantic segmentation as well as transformers on GLUE text classification.
- A ready-to-use solution that uses a single binary residual to handle outliers within the weight distributions, which is a well-known pitfall when attempting to quantize LLMs.

2 Related Work

2.1 Quantization

In this section, we review existing methods for DNN quantization, with an emphasis on approaches geared towards run-time acceleration. The vast majority of DNN quantization techniques rely on data usage (Quantization Aware Training). Furthermore, methods such as [7, 8, 9, 10, 11, 23, 24] rely on variants of straight through estimation to alleviate the rounding operation gradients. Among these methods, [25] bears the most resemblance with the proposed REx method. It minimizes the residual error during training, using weight decay over the residue. The similarity with REx comes from the use of a second order expansion of the quantization errors. However, it discards the quantization error after training while we propose to keep the extra operations in order to ensure a high fidelity to the provided pre-trained model.

2.2 Data-Free Quantization

Nagel *et al.* [14] discuss the necessity to have data available so as to successfully design a quantization pipeline. They proposed a method that consists in balancing the weight ranges over the different layers of a model, using scale invariance properties that are specific to piece-wise affine (e.g. ReLU) activation functions, and relying on a traditional, naive quantization operator [5]. In the current state of data-free quantization research, we see two major trends: methods that focus on the rounding operator itself [19, 26] and methods that generate synthetic data [27, 12, 13]. With REx, we aim

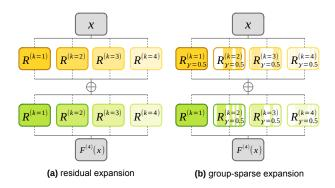


Figure 1: Illustration of the proposed method for a two-layers neural network. (a) residual expansion at order 4: the intensity of the colormap indicates the magnitude of the residual error. (b) group-sparse expansion for orders $k \ge 1$ ($\gamma = 50\%$ sparsity).

at enabling hardware flexibility for these methods by allowing to find better trade-offs in terms of accuracy and compression rate given a fixed bit-width.

2.3 Flexibility in Quantization

In practice, the existing data-free quantization methods only offer a single possible quantized model given a supported bit-width. Nevertheless, most hardwares do not support a wide range of bit-width. For instance, Turing [28] and Untether [29] architectures support int4 and int8 quantization while the Nvidia A100 [20] supports int8, int4 and binary (int1) quantization. Conversely, REx circumvents this limitation by offering several trade-offs given a bit-width representation.

3 Methodology

Let's consider F, a trained network with L layers and trained weights W_l . Given a target integer representation in b bits, e.g. int8 or int4, we consider a quantization operator Q. Formally, Q maps $[\min\{W_l\}; \max\{W_l\}] \subset \mathbb{R}$ to the quantized interval $[-2^{b-1}; 2^{b-1}-1] \cap \mathbb{Z}$. The most straightforward way to do so is to apply a scaling s_{W_l} and round $\lfloor \cdot \rfloor$ the scaled tensor, *i.e.*:

$$Q(W_l) = \left\lfloor \frac{W_l}{s_{W_l}} \right\rceil \tag{1}$$

With s_{W_l} the quantization scale for W_l computed as in [5], without loss of generality. Following the standard formulation [30], a quantization operator Q, comes with a de-quantization operator Q^{-1} . For the simple quantization operator Q in Equation (1), a natural choice is $Q^{-1}(Q(W_l)) = s_{W_l} \times Q(W_l)$. Note that, despite the notation, Q^{-1} is not a true inverse, as by definition of the quantized space, there is some loss of information. This loss, called the quantization error, is defined as: $W_l - Q^{-1}(Q(W_l))$. In data-free quantization, we want to minimize this error in order to achieve the highest possible fidelity to the original model. In the following section, we describe how we can efficiently reduce the quantization error for a fixed target bit-width b.

3.1 Residual Expansion

We propose to quantize the residual errors introduced by the quantization process. Although the proposed method can be applied to any tensor, let's consider a weight tensor W. In the full-precision space (\mathbb{R}), its first approximation is $R^1 = Q^{-1}(Q(W))$. To reduce the quantization error, we define R^2 as the quantized residual error

$$R^{2} = Q^{-1} \left(Q \left(W - R^{1} \right) \right)$$
 (2)

Consequently, during the quantized inference, we compute $R^1X + R^2X \approx WX$ which provides a finer approximation than the simple evaluation R^1X . The process can be generalized to any expansion order K, leading to the following:

$$R^{K} = Q^{-1} \left(Q \left(W - \sum_{k=1}^{K-1} R^{k} \right) \right)$$
(3)

The resulting expanded layer is illustrated in Figure 1 (a) in the case K = 4. Intuitively, an expansion $(R^1, ..., R^K)$ provides the approximation $\sum_{k=1}^K R^k$ of W and this approximation converges exponentially fast to the original full-precision weights with respect to K. As the support of the quantization error space is smaller than one quantization step, the error decreases by a factor larger than 2^b with each expansion term (more details in Appendix A). Furthermore, as the quantization error decreases, it is expected that the prediction of the quantized model would achieve a closer match to the original one. This is especially important in the context of data-free quantization as not only do we not have the option to perform fine-tuning to recover accuracy, but also we cannot evaluate the degradation of the model on a calibration/validation set. Nonetheless, we can estimate an upper bound on the maximum error ϵ_{\max} introduced by quantization on the predictions as

$$\epsilon_{\max} \le U = \prod_{l=1}^{L} \left(\sum_{i=1}^{l} \left(\frac{1}{2^{b-1} - 1} \right)^{K-1} \frac{s_{R^i}}{2} + 1 \right) - 1 \tag{4}$$

where s_{R^i} is the scaling factor from equation 1 applied to each residue. The detailed derivations are provided in Appendix B. This implies that, in practice and regardless on the quantization operator, a network can be quantized with high fidelity with only a few expansion orders to fit a given bit-width. Furthermore, this process can also be applied to the activations.

3.2 Input Expansion

Quantizing the weights of a DNN with the aforementioned method already leads to significant memory footprint reduction. However, to significantly decrease the inference runtime, the inputs and activations of each layer also have to be quantized so that each the computations can be processed in the quantized bit-width. For that matter, let I be the input tensor of a layer l. We define the expansion of I in quantized residual errors similarly to the weights expansion. Using the generic quantization operator Q, we get $I^{(1)} = Q(I)$ and define the K^{th} order of quantization as

$$I^{(K)} = Q\left(I - \sum_{k=1}^{K-1} Q^{-1}(I^{(k)})\right)$$
(5)

In order to efficiently exploit the resulting expansions, we propose to bound the accumulated order of the weights and inputs. In other words, if we note k_1 the expansion order of a residue from the inputs and k_2 a residue from the weights, then we only perform the computations for orders such that $k_1 + k_2 < K$ (the rest being negligible in comparison). As a result, the quantized layer l computes:

$$f: I \mapsto \sum_{k_1, k_2 \in \{1, \dots, K\}^2}^{k_1 + k_2 \le K+1} Q^{-1} \left(I^{(k_1)} \otimes R^{(k_2)} \right)$$
(6)

where \otimes is the base operation of the layer, e.g. a convolution for a convolutional layer or a matrix multiplication for a fully-connected layer. Similarly to the weights, the error between the full-precision inputs and the proposed expansion of the inputs converges exponentially fast to 0 with respect to the order K of the expansion. However, with formulations from equations (3) and (5), the overhead computations induced by the expansion is non-negligible. In the following section, we provide a solution to tackle this issue.

3.3 Sparse Expansion

The residual expansion as defined in equation 3 is based upon the assumption that the quantization error is equally important for every neuron. Thus, we propose to reduce the overhead cost by only expanding the most important neurons. However, in data-free compression we do not have access to activations or gradients: hence, we measure the relative importance of a neuron in a layer by the norm of its weights [31]. The resulting expanded layer is illustrated in Figure 1 (b). Given a target

budget γ (in %) of overhead computations, we only expand the $\frac{\gamma}{K-1}$ % most important neurons. The sparse residue is defined as:

$$\left(R_{\gamma}^{(k)}\right)_{i} = (R^{(k)})_{i} \cdot \mathbb{1}_{\gamma}^{(k)} \tag{7}$$

where $\mathbb{1}_{\gamma}^{(k)}$ indicates the indices of the most important neurons. Similarly to what precedes, each expansion order is derived sequentially from previous orders and we can bound the quantization error for the sparse expansion (see Appendix A). The method for computing the weights of the expanded model is summarized in Algorithm 1.

Algorithm 1 Expansion Algorithm

Require: trained DNN f with L layers, hyper-parameters : K and γ , operator Qinitialize γ^l and initialize $f^{(K)}$ as a clone of f with K per-layer kernels for $l \in \{1, ..., L\}$ do $W \leftarrow$ base kernel of layer l in f $W_{acc} \leftarrow 0$ accumulated quantization error for $k \in \{1, ..., K\}$ do $R_{\gamma^l}^{(k)} \leftarrow Q(W - W_{acc}) \mathbb{1}_{\gamma}^{(k)}$ set k^{th} kernel of layer l of $f^{(K)}$ with $R_{\gamma^l}^{(k)}$ $W_{acc} \leftarrow W_{acc} + Q^{-1}(R_{\gamma^l}^{(k)})$ end for return $f^{(K)}$

Also note that in the sparse expansion, we allow higher expansion orders to re-consider neurons that were previously considered unimportant. Consequently, on top of improving the exponential convergence as well as lowering the upper bound on the maximum error with respect to the overhead computations, this method systematically outperforms the standard residual expansion in practice. Proof of this result can be found in Appendix C. The budget γ of overhead computations can be set so as not to introduce computational overhead, depending on the bit-width b. For example, let's consider a device supporting only 8 and 1 bit (binary) quantization. If we want to achieve the same latency as 8 bit quantization using only 1bit quantization we will have a budget lower than 700% overhead w.r.t. a naive 1 bit quantization. Consequently, for full expansions, we get $\gamma \leq \frac{8}{1} - 1 = 700\%$. This budget is then split across layers using a simple linear repartition. This strategy gives more emphasis to the layers closest to the prediction head which also correspond to the largest layers, and empirically provides the best results [32]. As a result, given a number bit operations (BOPS), the expanded model can better fit the inference device while preserving the full-precision accuracy. Furthermore, all the added computations are performed in parallel which reduces their cost in practice. It allows better trade-offs in terms of accuracy and quantization compression rate, as will be shown in the upcoming experiments.

4 Quantization Experiments

In the following sections, we first go through the implementation requirements and efficient strategies to fully leverage the proposed expansions. Second, we perform a comparison of each expansion methods in order to show the flexibility of REx with respect to the bit-width. Third, we compare REx to other quantization schemes under the constraint of equal bit operations. Finally, we validate for each expansion their respective upper bound on the maximum error with respect to the original predictions.

4.1 Implementation Details and Benchmarks

We ran our tests on 6 different backbones, including ConvNets and transformers and 5 tasks from both computer vision and natural language processing. We used ImageNet [33], Pascal VOC 2012 [34], CityScapes dataset [35] and GLUE [36] and common sense reasoning benchmarks (details in Appendix D).

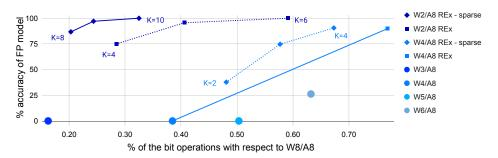


Figure 2: Accuracy *vs.* inference time, for EfficientNet B0. The higher (accuracy) and the further to the left (inference cost) the better. The circles show the baseline results with W3/A8, W4/A8, W5/A8 and W6/A8 quantization. The dashed lines show the trade-offs performance of REx in W4/A8 and ternary quantization (W2/A8). Finally, the plain lines show REx (with sparsity at 10%) also in W4/A4 and ternary quantization. The numbers in the symbols stands for the expansion order. REx, and *a fortiori* the sparse version, enables better trade-offs.

Unless stated otherwise, we apply symmetric, static, per-channel quantization as defined in [30] and perform batch-normalization folding prior to any processing using the optimal method from [37]. In order to leverage the existing efficient implementations of the convolutional layers and fully-connected layers in CUDA, we propose to implement the expanded layer using a single kernel rather than *K* kernels. This is achieved by concatenating the kernels along the output dimension. Consequently, the challenge of efficiently splitting the computations to fully leverage the target device computational power is left to the inference engine. In practice, this results in both better performance and less work in order to adapt the method to existing engines such as OpenVino [38] and TensorRT [39]. We detail the implementation and overhead of the addition of the residual computations in Appendix E. In the following section, we demonstrate the ability of REx to find good accuracy *vs* speed trade-offs.

4.2 Flexible Quantization

Figure 2 shows different trade-offs enabled by REx on different bit-widths for an EfficientNet-B0 on ImageNet. First, the baseline quantization with the baseline quantization operator from [5] (as depicted by the circles of different colors, one for each bit width) offers no trade-off possibility given a specific bit-width and usually performs poorly below int8 quantization (e.g. barely reaching 20.29% top1 accuracy in W6/A8 quantization). REx, however, in the same setup, offers several trade-offs for each specific bit-width (e.g. int4 and ternary on Figure 2) and supporting hardware. Furthermore, the sparse expansion enables finding more potential trade-offs (by varying the budget and expansion order) for every bit-width. Those trade-offs are generally more interesting than comparable ones obtained using the baseline method, which empirically confirms the theoretical results (Appendix C).

Furthermore, Figure 2 shows that using higher order, sparse residues allows to find even better trade-offs, as, in this case, e.g. in W2/A8 we reach full-precision accuracy at order 10 with 10% sparse residues. This shows that the process converges fast with respect to the sparsity rates. All in all, these results demonstrate the flexibility of REx to find good accuracy *v.s.* speed trade-offs, given a budget of total bit operations (BOPs) to fit. In the following section, we evaluate the ability of REx to outperform existing quantization methods in terms of equal bops.

4.3 Main Results

4.3.1 Experiments on Computer Vision Models

In order to highlight the benefits of residual quantization errors expansions as a stand alone improvement upon existing methods with equal BOPs, we compare REx using the naive quantization operator from [5] on a variety of reference benchmarks. First, in Table 1, we report the performance on three different computer vision networks between state-of-the-art methods in W6/A6 quantization and REx using a sparse expansion at order K = 2 using 50% of a 4 bit representation in order to get a similar total number of bit operations (150% of 4 bits \approx 6 bits). For all networks, REx significantly outperforms recent state-of-the-art data-free quantization methods at equal BOPs. Furthermore, we

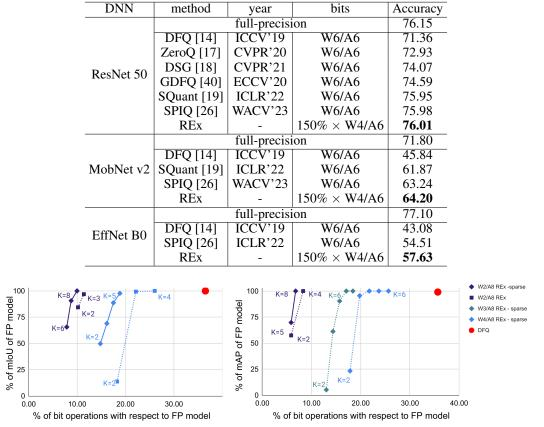


Table 1: Comparison at equal BOPs with existing methods in W6/A6 and REx with W4/A6 +50% of one 4 bit residue.

Figure 3: (left) Mean intersection over union (mIoU) of a Deeplab V3+ with MobileNet V2 backbone on CityScapes for semantic segmentation. (right) Mean average precision (mAP) of a SSD with MobileNet V2 backbone on Pascal VOC for object detection. We add the performance of a data-free quantization solution, DFQ [14] for comparison.

confirm these results on object detection and image segmentation as shown in Figure 3. We can observe that REx can maintain the full precision accuracy while dividing by 3.23 the number of bit operations required to run an inference.

4.3.2 Experiments on NLP

In Table 2, we perform a similar experiment on NLP using Bert [4]. We can observe the generalization of our results from ConvNets to Transformers, REx can find better accuracy per bits trade-offs as compared to four references including non-uniform quantization [41]. Bert is a pre-trained model with 86 million parameters which is now considered a medium sized model. Both the full-precision and quantized models can fit on a single middle range GPU. However, recent state-of-the-art models, such as OPT [42], are so large that they need multiple gpus just to be loaded on memory. These models ought to be compressed for sustainable usage. In the following section, we generalize the performance of REx to extreme model sizes.

4.3.3 Application to Handling Outliers in LLMs

A known pitfall [43] for quantization on LLMs, comes from the presence of extreme outliers among their weight values. These outliers stretch out the weight values range and increase the scaling factor in Equation 1, which, in turn, causes smaller weights to be rounded abruptly to zero. Worse, as suggested in [43], this phenomenon seems to occur more as the model size increases and might appear as a major problem for future work in large DNN quantization. In order to overcome this

Table 2: GLUE task quantized in W4/A8. We consider the BERT transformer architecture [4] and provide the original performance from the article (original) of BERT on GLUE as well as our reproduced results (reproduced). REx is applied to the weights with 3 bits + 33% sparse expansion.

task	original	reproduced	uniform [5]	log [41]	SQuant [19]	SPIQ [26]	REx
CoLA	49.23	47.90	45.60	45.67	46.88	46.23	47.02
SST-2	91.97	92.32	<u>91.81</u>	91.53	91.09	91.01	91.88
MRPC	89.47/85.29	89.32/85.41	88.24/84.49	86.54/82.69	88.78/85.24	88.78/85.06	88.71/85.12
STS-B	83.95/83.70	84.01/83.87	83.89/83.85	84.01/83.81	83.80/83.65	83.49/83.47	83.92/83.85
QQP	88.40/84.31	90.77/84.65	89.56/83.65	90.30/84.04	90.34/84.32	90.30/84.21	90.50/84.35
MNLI	80.61/81.08	80.54/80.71	78.96/79.13	78.96/79.71	78.35/79.56	78.52/ <u>79.86</u>	79.03/79.96
QNLI	87.46	91.47	89.36	89.52	90.08	89.64	90.08
RTE	61.73	61.82	60.96	60.46	60.21	60.21	61.20
WNLI	45.07	43.76	39.06	42.19	<u>42.56</u>	42.12	42.63

Table 3: Evaluation on Common sense reasoning benchmarks for OPT-13B [42] LLM quantized in W4/A16. For each quantization operator DFQ [14], SQuant [19] and PowerQuant [44], we share performance with and without REx (noted with check marks). We also provide the original full-precision (FP) performance.

	FP	DFQ	DFQ [14]		SQuant [19]		Power	Quant [44]
Use REx	-	×			X		×	 Image: A start of the start of
HellaSwag	52.43	49.25	50.14		49.23	50.21	51.29	50.98
OpenBookQA	27.20	25.80	25.40		25.40	26.20	25.80	27.80
ARC-E	61.91	59.93	61.91		59.97	61.95	60.82	60.52
ARC-C	32.94	30.2	32.42		30.12	32.34	31.57	32.94
Winogrande	65.04	64.56	64.72		64.48	64.88	64.88	65.04
PiQA	76.88	75.84	76.17		75.84	76.30	75.90	76.93
BoolQ	65.90	54.71	65.54		54.28	65.38	70.43	69.45
Average Score	54.61	51.47	53.76		51.33	53.91	54.38	54.81

Table 4: Upper bound U (see theorem B.1 and B.2) over the maximum error as compared to the corresponding empirical measurement $U_{\text{empirical}}$ of that error for a VGG 16 [45] trained on ImageNet. The closer the upper bound U to the value $U_{\text{empirical}}$ the better.

weights bit-width	expansion order K	sparsity	U	Uempirical
8	1	×	0.12	0.05
8	4	×	1.99×10^{-7}	1.78×10^{-7}
8	2	50%	0.06	0.05
8	4	50%	1.17×10^{-7}	0.65×10^{-7}

challenge, we adapt REx to only quantize the outliers in a residue using binary values (W1/A16) while the remaining weights are quantized in int4 (W4/A16). As a result, the overhead from REx is limited to a binary expansion with over 99.8% sparsity. As listed in Table 3, our evaluation on common sense reasoning tasks demonstrates that REx provides a significant improvement over other quantization operators at virtually no cost. Hence, REx appears as a ready-to-use solution to the outlier problem for quantization of LLMs.

4.4 Empirical Validation of the Theoretical Bounds

Having shown the interest of REx for quantizing various architectures for computer vision and NLP tasks, we now empirically confirm its mathematical guarantees. In Table 4, we validate the proposed upper bound U in Equation 4 on the maximum error on the predictions on a VGG-16 [45] trained on ImageNet. The tightness of the provided theoretical results can be estimated from the gap between our estimation and the empirical maximum error $U_{\text{empirical}}$ from quantization on the predictions, which is measured as the infinite norm between the full-precision and quantized logits. We observe that a naïve 8-bits quantization (*i.e.* no expansion) leads to an upper bound U = 0.12, while we observe $U_{\text{empirical}} = 0.05$. The norms of the logits is equal to 0.3423. Therefore, the proposed upper bound is relatively tight and significantly lower than the logits magnitude: in such a case, due to overconfidence, the error shouldn't affect the classification. The proposed upper bound

method	W4/A4	W4 _{+25%} /A4	W4 _{+ 50%} /A4	W4 _{+75%} /A4	W6/A6	W8/A8
naive [5]	0.1	53.11	64.20	71.61	51.47	70.92
SQuant [19]	4.23	58.64	67.43	71.74	60.19	71.68
SPIQ [26]	5.81	59.37	68.82	71.79	63.24	71.79
AdaRound [46]	56.17	61.30	69.80	71.77	68.71	71.75
BrecQ [47]	66.57	70.94	71.28	71.76	70.45	71.76

Table 5: We report the different trade-offs achieved with REx expanding over different proposed quantization operators in W4/A4 as compared to their performance in W8/A8, on a MobileNet V2.

is even tighter for larger values of K, and becomes lower and lower (for both the theoretical and corresponding empirical maximum errors) when introducing sparsity. This further demonstrates the good properties of the proposed expansion approximation in REx in addition to the relevance of its theoretical guarantees, which are critical in data-free quantization.

4.5 Flexibility with respect to the Quantization Operator

Most recent approaches for data-free quantization focus on designing better quantization operators. Interestingly, as we already hinted on large language models, our approach is agnostic to the choice of the quantization operator and can thus be combined with these approaches without bells and whistles. In Table 5, we report the possible trade-offs achievable with REx combined with recent approaches focusing on the quantization operator on MobileNet V2. The different trade-offs are sorted in ascending order in terms of added overhead operations, e.g. $W4_{+25\%}$ leads to less operations than $W4_{+50\%}$. First, when used with SQuant [19], REx achieves full-precision accuracy in W4/A4 with only 75% overhead, even outperforming W8/A8 quantization. SPIQ [26], can also be adapted with REx in order to achieve good accuracy using only 4 bits representation as it benefits from finer weight quantization. This explains the slightly higher accuracies than SQuant using 25% and 50% sparsity. Finally, with AdaRound [46] and BrecQ [47], two PTQ techniques, we observe similar results as expected. In particular, BrecQ which already achieves decent accuracy in W4/A4 with a 5.23 points accuracy drop gets closer to the original accuracy (0.86 point accuracy drop) using a quarter of the expansion. Those results demonstrate REx versatility.

5 Conclusion

In this work, we proposed a novel data-free quantization method, dubbed REx, that consists in an expansion of residual quantization errors. Furthermore, we proposed a group-sparse version of the residual expansion that allows to find the best accuracy *v.s.* speed trade-offs. We demonstrated the exponential convergence of the quantized weights obtained through the different expansion methods towards the full-precision model. These theoretical guarantees are crucial in the context of data-free quantization where we cannot empirically measure the accuracy degradation in an industrial application context. As such, REx allows to find superior trade-offs for several bit-width representations, which allows better flexibility and adaptability to specific hardwares.

In particular, we showed the added value of REx through extensive empirical validation. It appears that REx significantly outperforms recent data-free quantization methods on a wide range of ConvNet architectures applied to image classification, object detection, semantic segmentation as well as transformers architectures on GLUE text classification. Furthermore, we showed that REx allows to efficiently handle outliers within the weight distributions, a well-known pitfall when attempting to quantize LLMs, using a single binary residual to account for outliers. Lastly, the ideas presented in this paper are orthogonal to most recent approaches focusing on improving the quantization operator, and hence can straightforwardly be combined with those approaches.

5.1 Limitations:

The residual expansion method introduced in this paper does not adapt to the inter-layer importance and runtime cost discrepancies. An interesting future work would thus consist in applying more expansion orders on the most important layers w.r.t. the model accuracy, as well as using fewer orders for the most computationally expensive layers.

References

- Kaiming He, Xiangyu Zhang, et al. Deep residual learning for image recognition. In CVPR, pages 770–778, 2016.
- [2] Wei Liu, Dragomir Anguelov, Dumitru Erhan, Christian Szegedy, Scott Reed, Cheng-Yang Fu, and Alexander C Berg. Ssd: Single shot multibox detector. In *ECCV*, pages 21–37. Springer, 2016.
- [3] Liang-Chieh Chen, George Papandreou, Florian Schroff, and Hartwig Adam. Rethinking atrous convolution for semantic image segmentation. *arXiv preprint arXiv:1706.05587*, 2017.
- [4] Jacob Devlin, Ming-Wei Chang, Kenton Lee, and Kristina Toutanova. Bert: Pre-training of deep bidirectional transformers for language understanding. arXiv preprint arXiv:1810.04805, 2018.
- [5] Raghuraman Krishnamoorthi. Quantizing deep convolutional networks for efficient inference: A whitepaper. *arXiv preprint arXiv:1806.08342*, 2018.
- [6] Matthieu Courbariaux, Itay Hubara, et al. Binarized neural networks: Training deep neural networks with weights and activations constrained to+ 1 or-1. *NeurIPS*, 2016.
- [7] Shuang Wu, Guoqi Li, Feng Chen, and Luping Shi. Training and inference with integers in deep neural networks. *ICLR*, 2018.
- [8] Benoit Jacob, Skirmantas Kligys, Bo Chen, Menglong Zhu, Matthew Tang, Andrew Howard, Hartwig Adam, and Dmitry Kalenichenko. Quantization and training of neural networks for efficient integerarithmetic-only inference. In CVPR, pages 2704–2713, 2018.
- [9] Jan Achterhold, Jan Mathias Koehler, Anke Schmeink, and Tim Genewein. Variational network quantization. In *ICLR*, 2018.
- [10] Christos Louizos, Matthias Reisser, Tijmen Blankevoort, Efstratios Gavves, and Max Welling. Relaxed quantization for discretized neural networks. *ICLR*, 2018.
- [11] Tao Sheng, Chen Feng, Shaojie Zhuo, Xiaopeng Zhang, Liang Shen, and Mickey Aleksic. A quantizationfriendly separable convolution for mobilenets. In 2018 1st Workshop on Energy Efficient Machine Learning and Cognitive Computing for Embedded Applications (EMC2), pages 14–18. IEEE, 2018.
- [12] Kanghyun Choi, Hye Yoon Lee, Deokki Hong, Joonsang Yu, Noseong Park, Youngsok Kim, and Jinho Lee. It's all in the teacher: Zero-shot quantization brought closer to the teacher. In CVPR, pages 8311–8321, 2022.
- [13] Yunshan Zhong, Mingbao Lin, Gongrui Nan, Jianzhuang Liu, Baochang Zhang, Yonghong Tian, and Rongrong Ji. Intraq: Learning synthetic images with intra-class heterogeneity for zero-shot network quantization. In *CVPR*, pages 12339–12348, 2022.
- [14] Markus Nagel, Mart van Baalen, et al. Data-free quantization through weight equalization and bias correction. In *ICCV*, pages 1325–1334, 2019.
- [15] Eldad Meller, Alexander Finkelstein, Uri Almog, and Mark Grobman. Same, same but different: Recovering neural network quantization error through weight factorization. In *ICML*, pages 4486–4495, 2019.
- [16] Ritchie Zhao, Yuwei Hu, Jordan Dotzel, Chris De Sa, and Zhiru Zhang. Improving neural network quantization without retraining using outlier channel splitting. In *ICML*, pages 7543–7552, 2019.
- [17] Yaohui Cai, Zhewei Yao, Zhen Dong, Amir Gholami, Michael W Mahoney, and Kurt Keutzer. Zeroq: A novel zero shot quantization framework. In CVPR, pages 13169–13178, 2020.
- [18] Xiangguo Zhang, Haotong Qin, Yifu Ding, Ruihao Gong, Qinghua Yan, Renshuai Tao, Yuhang Li, Fengwei Yu, and Xianglong Liu. Diversifying sample generation for accurate data-free quantization. In CVPR, pages 15658–15667, 2021.
- [19] Guo Cong et al. Squant: On-the-fly data-free quantization via diagonal hessian approximation. *ICLR*, 2022.
- [20] Nvidia. Nvidia a100 tensor core gpu architecture. web tech report (https://images.nvidia. com/aem-dam/en-zz/Solutions/data-center/nvidia-ampere-architecturewhitepaper.pdf), 2021.
- [21] Majid Rabbani. Jpeg2000: Image compression fundamentals, standards and practice. *Journal of Electronic Imaging*, 11(2):286, 2002.
- [22] Stephane G Mallat. A theory for multiresolution signal decomposition: the wavelet representation. In *Fundamental Papers in Wavelet Theory*, pages 494–513. Princeton University Press, 2009.
- [23] Karen Ullrich, Edward Meeds, and Max Welling. Soft weight-sharing for neural network compression. *ICLR*, 2017.

- [24] Shuchang Zhou, Yuxin Wu, Zekun Ni, Xinyu Zhou, He Wen, and Yuheng Zou. Dorefa-net: Training low bitwidth convolutional neural networks with low bitwidth gradients. arXiv preprint arXiv:1606.06160, 2016.
- [25] Sangyun Oh, Hyeonuk Sim, Sugil Lee, and Jongeun Lee. Automated log-scale quantization for low-cost deep neural networks. In CVPR, pages 742–751, 2021.
- [26] Edouard Yvinec, Arnaud Dapogny, Matthieu Cord, and Kevin Bailly. Spiq: Data-free per-channel static input quantization. *WACV*, 2023.
- [27] Yuhang Li, Feng Zhu, Ruihao Gong, Mingzhu Shen, Xin Dong, Fengwei Yu, Shaoqing Lu, and Shi Gu. Mixmix: All you need for data-free compression are feature and data mixing. In *ICCV*, pages 4410–4419, 2021.
- [28] Boyuan Feng, Yuke Wang, Tong Geng, Ang Li, and Yufei Ding. Apnn-tc: Accelerating arbitrary precision neural networks on ampere gpu tensor cores. In *Proceedings of the International Conference for High Performance Computing, Networking, Storage and Analysis*, pages 1–13, 2021.
- [29] Cliff Robinson. Untether.ai boqueria 1458 risc-v core ai accelerator, Aug 2022.
- [30] Amir Gholami, Sehoon Kim, Zhen Dong, Zhewei Yao, Michael W Mahoney, and Kurt Keutzer. A survey of quantization methods for efficient neural network inference. arXiv preprint arXiv:2103.13630, 2021.
- [31] Pavlo Molchanov, Stephen Tyree, Tero Karras, Timo Aila, and Jan Kautz. Pruning convolutional neural networks for resource efficient inference. *arXiv preprint arXiv:1611.06440*, 2016.
- [32] Edouard Yvinec, Arnaud Dapogny, Matthieu Cord, and Kevin Bailly. Red: Looking for redundancies for data-free structured compression of deep neural networks. *NeurIPS*, 2021.
- [33] J. Deng, W. Dong, et al. ImageNet: A Large-Scale Hierarchical Image Database. In CVPR, 2009.
- [34] M. Everingham, L. Van Gool, C. K. I. Williams, J. Winn, and A. Zisserman. The PASCAL Visual Object Classes Challenge 2012 (VOC2012) Results. http://www.pascalnetwork.org/challenges/VOC/voc2012/workshop/index.html, 2012.
- [35] Marius Cordts, Mohamed Omran, Sebastian Ramos, Timo Rehfeld, Markus Enzweiler, Rodrigo Benenson, Uwe Franke, Stefan Roth, and Bernt Schiele. The cityscapes dataset for semantic urban scene understanding. In CVPR, pages 3213–3223, 2016.
- [36] Alex Wang, Amanpreet Singh, Julian Michael, Felix Hill, Omer Levy, and Samuel Bowman. GLUE: A multi-task benchmark and analysis platform for natural language understanding. In *Proceedings of the 2018 EMNLP Workshop BlackboxNLP: Analyzing and Interpreting Neural Networks for NLP*, pages 353–355. Association for Computational Linguistics, 2018.
- [37] Edouard Yvinec, Arnaud Dapogny, and Kevin Bailly. To fold or not to fold: a necessary and sufficient condition on batch-normalization layers folding. *IJCAI*, 2022.
- [38] Intel. Intel® distribution of openvinoTM toolkit. Intel, 2022.
- [39] Nvidia. Nvidia distribution of tensorrt toolkit. Nvidia, 2022.
- [40] Shoukai Xu, Haokun Li, Bohan Zhuang, Jing Liu, Jiezhang Cao, Chuangrun Liang, and Mingkui Tan. Generative low-bitwidth data free quantization. In *ECCV*, pages 1–17. Springer, 2020.
- [41] Daisuke Miyashita, Edward H Lee, and Boris Murmann. Convolutional neural networks using logarithmic data representation. *arXiv preprint arXiv:1603.01025*, 2016.
- [42] Susan Zhang, Stephen Roller, Naman Goyal, Mikel Artetxe, Moya Chen, Shuohui Chen, Christopher Dewan, Mona Diab, Xian Li, Xi Victoria Lin, et al. Opt: Open pre-trained transformer language models. arXiv preprint arXiv:2205.01068, 2022.
- [43] Tim Dettmers, Mike Lewis, Younes Belkada, and Luke Zettlemoyer. Llm. int8 (): 8-bit matrix multiplication for transformers at scale. arXiv preprint arXiv:2208.07339, 2022.
- [44] Edouard Yvinec, Arnaud Dapogny, Matthieu Cord, and Kevin Bailly. Powerquant: Automorphism search for non-uniform quantization. In *ICLR*, 2023.
- [45] Karen Simonyan and Andrew Zisserman. Very deep convolutional networks for large-scale image recognition. BMVC 2014, 2014.
- [46] Markus Nagel, Rana Ali Amjad, Mart Van Baalen, Christos Louizos, and Tijmen Blankevoort. Up or down? adaptive rounding for post-training quantization. In *ICML*, pages 7197–7206. PMLR, 2020.
- [47] Yuhang Li, Ruihao Gong, Xu Tan, Yang Yang, Peng Hu, Qi Zhang, Fengwei Yu, Wei Wang, and Shi Gu. Brecq: Pushing the limit of post-training quantization by block reconstruction. *NeurIPS*, 2021.
- [48] Christopher Clark, Kenton Lee, Ming-Wei Chang, Tom Kwiatkowski, Michael Collins, and Kristina Toutanova. Boolq: Exploring the surprising difficulty of natural yes/no questions. arXiv preprint arXiv:1905.10044, 2019.

- [49] Yonatan Bisk, Rowan Zellers, Jianfeng Gao, Yejin Choi, et al. Piqa: Reasoning about physical commonsense in natural language. In AAAI, volume 34, pages 7432–7439, 2020.
- [50] Rowan Zellers, Ari Holtzman, Yonatan Bisk, Ali Farhadi, and Yejin Choi. Hellaswag: Can a machine really finish your sentence? *arXiv preprint arXiv:1905.07830*, 2019.
- [51] Keisuke Sakaguchi, Ronan Le Bras, Chandra Bhagavatula, and Yejin Choi. Winogrande: An adversarial winograd schema challenge at scale. *Communications of the ACM*, 64(9):99–106, 2021.
- [52] Peter Clark, Isaac Cowhey, Oren Etzioni, Tushar Khot, Ashish Sabharwal, Carissa Schoenick, and Oyvind Tafjord. Think you have solved question answering? try arc, the ai2 reasoning challenge. *arXiv preprint arXiv:1803.05457*, 2018.
- [53] Todor Mihaylov, Peter Clark, Tushar Khot, and Ashish Sabharwal. Can a suit of armor conduct electricity? a new dataset for open book question answering. *arXiv preprint arXiv:1809.02789*, 2018.
- [54] Mark Sandler, Andrew Howard, et al. Mobilenetv2: Inverted residuals and linear bottlenecks. In CVPR, pages 4510–4520, 2018.
- [55] Liang-Chieh Chen, Yukun Zhu, George Papandreou, Florian Schroff, and Hartwig Adam. Encoder-decoder with atrous separable convolution for semantic image segmentation. In ECCV, pages 801–818, 2018.
- [56] Erica Klarreich. Multiplication hits the speed limit. Communications of the ACM, 63(1):11–13, 2019.

A Exponential Convergence

The exponential convergence can be proved for the two methods: expansion and sparse expansion. We first prove it for the expansion on sequential models, then generalize the result to more diverse architectures. Before detailing the proof of lemma A.1, we empirically motivate the assumption of symmetry over the weight values distribution. In Figure 4, we plot the distributions of the weights of several layers of a ResNet 50 trained on ImageNet. The assumption is often satisfied in practice. Furthermore, in any instances where it would not be satisfied, it can be enforced using asymmetric quantization.

Lemma A.1. Let f be a layer with weights $W \in \mathbb{R}^n$ with a symmetric distribution. We denote $R^{(k)}$ the k^{th} quantized weight from the corresponding residual error. Then the error between the rescaled $W^{(K)} = Q^{-1}(R^{(K)})$ and original weights W decreases exponentially, i.e.:

$$\left| w - \sum_{k=1}^{K} w^{(k)} \right| \le \left(\frac{1}{2^{b-1} - 1} \right)^{K-1} \frac{\left(s_{R^{(K)}} \right)_i}{2} \tag{8}$$

where w and $w^{(k)}$ denote the elements of W and $W^{(k)}$ and $(s_{R^{(k)}})_i$ denotes the row-wise rescaling factor at order k corresponding to w, as defined in equation 1.

We work on expanded layers which compute

$$f^{(K)}: x \mapsto \sigma\left(\sum_{k=1}^{K} R^{(k)}Q(x)s_{R^{(k)}}s_x + b\right)$$
(9)

Proof. Assume K = 1, then $W^{(1)}$ is the result of the composition of inverse quantization operator and quantization operator, i.e. $W^{(1)} = s_W \left\lfloor \frac{W}{s_W} \right\rfloor$. By definition of the rounding operator we know that $|\lfloor a \rceil - a| \le 0.5$. Thus we have $|w - w^{(1)}| \le s_W/2$. Now in the case k = 2, we have by definition of the quantization of the residual error and the property of the rounding operator

$$\left| \left\lfloor \frac{w - w^{(1)}}{s_{R^{(2)}}} \right\rceil - \frac{w - w^{(1)}}{s_{R^{(2)}}} \right| \le \frac{1}{2}$$
(10)

where $s_{R^{(2)}}$ is the rescaling factor in the second order residual R^2 computed from $w - w^{(1)}$. The quantized weights are thus given by:

$$\left| w - \sum_{i=1}^{2} w^{(i)} \right| \le \frac{s_{R^{(2)}}}{2} \tag{11}$$

Because the weight distribution is symmetric we know that for any k, $s_{R^{(K)}} = \frac{\max\{w - \sum_{k=1}^{K-1} w^{(k)}\}}{2^{b-1}-1}$ or any other definition of the delta in the full-precision space. Also, by definition we have $\max\{w - \sum_{k=1}^{K-1} w^{(k)}\} \le s_{R^{(K)}}$. Thus:

$$\left| w - \sum_{k=1}^{K} w^{(k)} \right| \le \left(\frac{1}{2^{b-1} - 1} \right) \frac{s_{R^{(K)}}}{2} \tag{12}$$
l induction proof.

We conclude by using a trivial induction proof.

As an immediate consequence we have the following corollary which justifies the expansion appellation:

Corollary A.2. Let f be a layer of real-valued weights W with a symmetric distribution and $R^{(k)}$ the k^{th} quantized weight from the corresponding residual error. Then,

$$\mathbb{E}\left[\left\|f - \sum_{k=1}^{K} f^{(k)}\right\|\right] \ge \mathbb{E}\left[\left\|f - \sum_{k=1}^{K+1} f^{(k)}\right\|\right]$$
(13)

and $f = \sum_{k=1}^{\infty} f^{(k)}$.

The first inequality results from detailing the induction in the previous proof. Instead of an upper bound on the error over all the scalar values we consider each error and show using the same properties that they go down after each step. $f = \sum_{k=1}^{\infty} f^{(k)}$ is a direct consequence of equation 8.

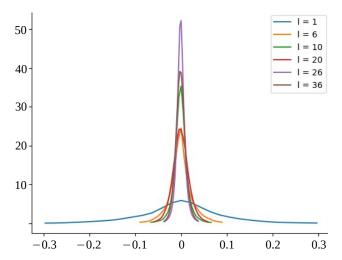


Figure 4: Distribution of the scalar weight values of different layers of a ResNet 50 trained on ImageNet. We observe that every distribution is symmetric around 0.

Sparse Expansion Let $N_i^{(k)}$ denotes the L_1 norm of an output channel *i* of the *k*-th order residue $R^{(k)}$. The sparse residue is defined as:

$$\left(R_{\gamma}^{(k)}\right)_{i} = (R^{(k)})_{i} \cdot \mathbb{1}_{\gamma}^{(k)}$$
(14)

where \cdot is the element-wise multiplication, $\mathbb{1}_{\gamma}^{(k)} = \mathbb{1}_{\{N_i^{(k)} \ge \tau_{\gamma}^{(k)}\}}$ and $\tau_{\gamma}^{(k)}$ is a threshold defined as the γ percentile of $N^{(k)}$. In other words, we remove a proportion γ of channels from residue $R^{(k)}$ that are the least important, as indicated by their norm $N^{(k)}$. Note however that these pruned channels can be encoded in subsequent residuals, *i.e.* $R^{(k')}$, with k' > k. The result from Lemma A.1 becomes: **Lemma A.3.** Let f be a layer of real-valued weights W with a symmetric distribution. Then we have

$$\left| w - \left(\sum_{k=1}^{K-1} w^{(k)} + Q^{-1} \left(R_{\gamma}^{(K)} \right) \right) \right|$$

$$\leq \frac{ \left\| N^{(K)} \cdot \mathbb{1}_{\gamma}^{(K)} \right\|_{\infty} (s_{R^{(k)}})_{i}}{(2^{b-1}-1)^{K} 2}$$

$$(15)$$

where $\|\|_{\infty}$ is the infinite norm operator with the convention that $\|0\|_{\infty} = 1$ and $(s_{R^{(k)}})_i$ denotes the row-wise rescaling factor at order K corresponding to w.

Proof. From equation 8, we have:

$$\left| w - \left(\sum_{k=1}^{K-1} w^{(k)} + Q^{-1} \left(R_1^{(K)} \right) \right) \right| \le \frac{(s_{R^{(K)}})_i}{2} \left(\frac{1}{2^{b-1} - 1} \right)^K$$
(16)

which corresponds to the case where $\gamma^l = 1$. If $\gamma^l < 1$, we have two possibilities for w. First, the coordinate in $N^{(K)}$ associated to is greater than $\tau_{\gamma^l}^{(K)}$ then we fall in the case where $R_{\gamma}^{(K)} = R^{(K)}$ and as such we have the result from equation 8 which is stronger than equation 15. Second, the coordinate in $N^{(K)}$ associated to is lower than $\tau_{\gamma^l}^{(K)}$. Then we have that the difference between the baseline weight w and the slim expansion is bounded by the expansion of lower order and the maximum of the norm $N^{(K)}$ which leads to the result in equation 15.

Empirical validation: In lemma A.1 and A.3 we stated the exponential convergence to 0 of the approximation error on the weight values. In order to empirically confirm this theoretical result, we quantize a ResNet 50 trained on ImageNet in ternary values for different orders K. As can be seen in Figure 5, the average error per layer, exponentially converges to 0 which matches our expectations. The figure also confirms the empirical result on the strategies for γ . The higher errors are located on the last layers, thus these layers require more attention.

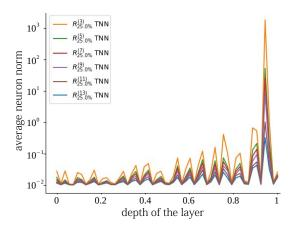


Figure 5: Comparison of the average norm of the quantization error for each layers of a ResNet 50 trained on ImageNet. We observe the exponential convergence stated in lemma A.1 and A.3.

B Upper Bound Error

Theorem B.1. Let F be a trained L layers sequential DNN. We note σ_l the largest singular value of $W_l - \sum_k R^{(k)}$, i.e. the spectral norm of $W_l - \sum_k R^{(k)}$. Then we have

$$\max_{\|X\|=1} \|F(X) - F(X)^{(K)}\|_{\infty} \le U_{res}$$

$$U_{res} = \prod_{l=1}^{L} \left(\sum_{i=1}^{l} \sigma_{i} u_{i}^{(K)} + 1 \right) - 1$$
(17)

where $u_l^{(K)} = \left(\frac{1}{2^{b-1}-1}\right)^{K-1} \frac{\left(s_{R^{(K)}}\right)_i}{2}$ from equation 8.

Proof. Let's consider L = 2, and $F : X \mapsto B\sigma(Ax)$. For any X in the domain of F such that ||X|| = 1, we have

$$\|F(X)\|_2 \le \sigma_B + \sigma_A + \sigma_B \sigma_A \tag{18}$$

where σ_B is the largest singular value of B and σ_A is the largest singular value of A. Following the definition of the 2-norm and ∞ -norm, we get that

$$\sigma_{A-A^{(K)}} \le \sigma_A u_A^{(K)} \tag{19}$$

where $\sigma_{A-A^{(K)}}$ is the largest singular value of the residual error of order K, $A - A^{(K)}$ and $u_A^{(K)}$ is derived from equation 8. Consequently, we get

$$\|F(X) - F^{(K)}(X)\|_{2} \le \sigma_{B} u_{B}^{(K)} + \sigma_{A} u_{A}^{(K)} + \sigma_{B} u_{B}^{(K)} \sigma_{A} u_{A}^{(K)}$$
(20)

Sparse Expansion

Theorem B.2. Let F be a trained L layers sequential DNN. We note σ_l the largest singular value of $W_l - \sum_k R^{(k)}$, i.e. the spectral norm of $W_l - \sum_k R^{(k)}$. Then we have

$$\max_{\|X\|=1} \|F(X) - F(X)^{(K)}\|_{\infty} \le U_{sparse}$$

$$U_{sparse} = \prod_{l=1}^{L} \left(\sum_{i=1}^{l} \sigma_{i} u_{i}^{(K)} + 1 \right) - 1$$
(21)

where $u_l^{(K)} = \frac{\|N^{(K)}.\mathbb{1}_{\gamma}^{(K)}\|_{\infty}(s_{R^{(k)}})_i}{(2^{b-1}-1)^K 2}$ from equation 15.

This results is directly derived from Theorem B.1. This result can be extended to more sophisticated architectures. To do so we simply need to address specific attributes such as skip connections, concatenations and other activation functions.

Skip Connections and Concatenations In the case of skip connections, the graph is split from a starting layer l_1 and split in at least two branches that are added after layer l_2 and l_3 . Assuming we can compute the upper bound for each branch (sub-networks) we simply add these sub-errors. In the case of U-nets, where skip connections contain skip connections, we simply perform this process recursively.

A similar approach can be applied to address concatenations. However in this case we keep the largest value instead of adding them.

Self-Attention and Cross-Attention blocks In order to generalize to attention modules, we need to generalize our formula to a product of layers. Let's consider the weight tensors of the keys W_{keys} and queries $W_{queries}$. Then the attention scores are computed as follows

$$Att(X) = (W_{keys} \times X)^T \times (W_{queries} \times X)$$
(22)

We want to bound the quantization error on the attention mechanism. However, the process involves the magnitude of the inputs X as we highlight

$$\operatorname{Error}_{\operatorname{Att}}(X) = \left\| \left(W_{\operatorname{keys}} \times X \right)^T \times \left(W_{\operatorname{queries}} \times X \right) - \left(\left(\sum_k R_{\operatorname{keys}}^{(k)} \right) \times X \right)^T \times \left(\left(\sum_k R_{\operatorname{queries}}^{(k)} \right) \times X \right) \right\|$$
(23)

If we note σ_k and σ_q the spectral norms of the residual errors of the keys and queries respectively, then we can simplify the previous formulation

$$\operatorname{Error}_{\operatorname{Att}}(X) = \left\| \left(\sigma_{k} \times X \right)^{T} \left(W_{\operatorname{queries}} \times X \right) + \left(W_{\operatorname{keys}} \times X \right)^{T} \left(\sigma_{q} \times X \right) + \left(\sigma_{k} \times X \right)^{T} \left(\sigma_{q} \times X \right) \right\|$$
(24)

In order to measure this influence on the softmax in the worst case scenario, we can simply compare the σ_k and σ_q to the smallest singular values of $W_{queries}$ and W_{keys} . If we note α_k and α_q the largest singular values of W_{keys} and $W_{queries}$ respectively, then we get

$$\left. \operatorname{Error}_{\operatorname{Att}}(X) \right|_{\|X\| \le 1} \le \sigma_{\mathsf{k}} \alpha_q + \sigma_{\mathsf{q}} \alpha_k + \sigma_{\mathsf{k}} \sigma_{\mathsf{q}} \tag{25}$$

If we note $\epsilon = \sigma_k \alpha_q + \sigma_q \alpha_k + \sigma_k \sigma_q$ this upper bound, then the error on the softmax scores becomes

$$\left. \operatorname{Error}_{\operatorname{Softmax}}(X) \right|_{\|X\| \le 1} \le 1 - e^{-2\epsilon} \tag{26}$$

Other Activation Functions Although ReLU activations are predominant in modern DNNs, there are still many other widely used activation functions such as SiLU, GeLU or even sigmoid. SiLU and GeLU are bounded by the ReLU on the positive side which is where the highest errors occur. Consequently, the upperbound is invariant to GeLU and SiLU activation functions (although under more assumptions on the support, the upper bound could be tightened for ReLU and should be modified for GeLU and SiLU). On the other hand, for sigmoid activations or similar activations (e.g. tanh), the upper bound becomes an upper bound on X in the domain of F instead of X on the unit circle.

C Sparse Expansion Outperforms Standard Expansion

Lemma C.1. Let f be a layer of real-valued weights W with a symmetric distribution. Then, for K' < K two integers, we have:

$$Err\left(R^{(1)} + \sum_{k=2}^{K'} R^{(k)}_{\gamma_1}\right) \ge Err\left(R^{(1)} + \sum_{k=2}^{K} R^{(k)}_{\gamma_2}\right)$$
(27)

where Err is the quantization error (i.e. the absolute difference between the quantized and original weights, as in Equation 8) and $K' \times \gamma_1 = K \times \gamma_2 = \beta$.

Proof. Let's assume the layers outputs two channels. Then, we have $\gamma_1 = 1$ and $\gamma_2 = 0.5$. We simply need to prove the result for $k_1 = 2$ and $k_2 = 1$ as the result will extend naturally from this

case. The idea of the proof consists in showing that using lower β values enables more possibilities of expansions which may lead to better performance. Let's note $(W)_1$ and $(W)_2$ the weights corresponding to the computation of the first and second output channels respectively. Using $\gamma_1 = 1$, the second order expansion correspond to either quantizing $(W)_1$ or $(W)_2$. Assume $(W)_1$ is chosen for $R_{\gamma_1}^{(2)}$. Then, $R_{\gamma_1}^{(3)}$ will either quantize the error from $(W)_2$ or further quantizes the error from $R_{\gamma_1}^{(2)}$. In the first case we end up with $R^{(1)} + \sum_{i=2}^{k_1} R_{\gamma_1}^{(i)} = R^{(1)} + \sum_{n=2}^{k_2} R_{\gamma_2}^{(i)}$. Otherwise, $\operatorname{Err}\left(R^{(1)} + \sum_{i=2}^{k_1} R_{\gamma_1}^{(i)}\right) > \operatorname{Err}\left(R^{(1)} + \sum_{i=2}^{k_2} R_{\gamma_2}^{(i)}\right)$.

D Implementation Details and Datasets

We validate the proposed method on three challenging computer vision tasks which are commonly used for comparison of quantization methods. First, we evaluate on ImageNet [33] (\approx 1.2M images train/50k test) classification. Second, we report results on object detection on Pascal VOC 2012 [34] (\approx 17k images in the test set). Third, we benchmark on image segmentation on CityScapes dataset [35] (500 validation images). Our NLP results were obtained on the transfer learning task GLUE [36]. We also evaluate the OPT-13B [42] LLM on the standard common sense reasoning datasets: BoolQ [48], PIQA [49], HellaSwag [50], WinoGrande [51], ARC easy and challenge [52] and OpenBookQA [53]. In our experiments we used MobileNets [54] and ResNets [1] on ImageNet. For Pascal VOC object detection we employed an SSD [2] architecture with MobileNet backbone. On CityScapes we used DeepLab V3+ [55] with MobileNet backbone. We also test our method on VGG 16 [45] and transformers such as BERT model [4] as well as large language models such as OPT-13B [42].

In our experiments, the inputs and activations are quantized using the same method as [14]. We count the bit-wise operations as follows: let W be the real-valued weights of a $d \times d$ convolutional layer on input feature maps of shape $D \times D \times n_i$ and n_o outputs and stride s. Then the convolutional product requires $d^2 \frac{D^2}{s^2} n_i n_o$ floating point multiplications. The quantized layer requires two rescaling operations (for the quantization of the inputs and the Q^{-1} operation) and an int-b convolution, i.e. $n_i D^2 + \frac{D^2}{s^2} n_o$ floating point multiplications and $d^2 \frac{D^2}{s^2} n_i n_o$ int-b multiplications. Note that the number of additions remains unchanged. According to [56] the lowest complexity for b-digits scalar multiplication is $o(b \log(b))$ bit operations. This is theoretically achieved using Harvey-Hoeven algorithm (also the asymptomatic bound has yet to be proved). We use this value as it is the least favorable setup for the proposed method. As a consequence the number O_{original} bit operations required for the original layer, $O_{R^{(1)}}$ the number of bit operations for the naively quantized layer and $O_{R^{(k)}}$ for the ith order residual quantization expansion are

$$\begin{cases} O_{\text{original}} = D^2 \frac{d^2 n_i n_o}{s^2} 32 \log(32) \\ O_{R^{(1)}} = D^2 \left[(n_i + \frac{n_o}{s^2}) 32 \log(32) + \frac{d^2 n_i n_o}{s^2} b \log(b) \right] \\ O_{R^{(k-1)}} = D^2 \left[(n_i + \frac{n_o}{s^2}) 32 \log(32) + k \frac{d^2 n_i n_o}{s^2} b \log(b) \right] \end{cases}$$
(28)

Using this result we can estimate the maximum order of expansion before which the number of operations in $f^{(k)}$ exceeds the O_{baseline} . Note that in the case of fully-connected layers, D = 1, s = 1 and d = 1. In the following section, we use the induced metric of accuracy with respect to the total number of bit-wise operations performed by the DNN on a single input. This metric doesn't consider the fact that the added operations can be performed in parallel. For SQuant [19], we use our own implementation which achieve different accuracy results due to different initial accuracies for baseline models. As for ZeroQ [17], we use results provided by SQuant [19]. Similarly to prior work [15, 14, 19], we denote W/A the quantization setup (number of bits for weight quantization and number of bit for activation quantization). We used Tensorflow implementations of the baseline models from the official repository when possible or other publicly available resources when necessary. MobileNets and ResNets for ImageNet come from tensorflow models zoo. In object detection, we tested he SSD model with a MobileNet backbone from Manish's git repository. Finally, in image semantic segmentation, the DeepLab V3+ model came from Bonlime's git repository. The networks pre-trained weights provide standard baseline accuracies on each tasks. The computations of the residues as well as the work performed on the weights were done using the Numpy python's library.

one full residue without sparsity.								
model	W4 _{+25%} /A4	W4 _{+50%} /A4	W4 _{+100%} /A4	$W4_{+1R}/A4$	$W4_{+2R}/A4$			
ResNet	0.035%	0.070%	0.138%	0.415%	0.830%			
MobileNet v2	0.016%	0.032%	0.063%	0.189%	0.378%			
BERT	0.004%	0.009%	0.018%	0.054%	0.107%			

Table 6: Overhead induced by the sum reduction in full integer implementation of REx. In this table R means one full residue without sparsity.

Table 7: Overhead induced by the sum reduction in full integer implementation of REx. In this table we study a 1 by 1 convolution on inputs of shape $224 \times 224 \times 320$ and output of 1280 channels as well as a depthwise convolutions on inputs of shape $224 \times 224 \times 96$.

Filter	expansion order	full runtime (ops)	overhead (ops)	relative cost
Conv 1x1	2	2.0×10^7	6.2×10^4	0.15
Conv 1x1	3	4.0×10^{7}	6.1×10^{4}	0.10
Conv 1x1	4	6.0×10^{7}	6.2×10^4	0.08
Depthwise Conv 3x3	2	2.7×10^{5}	3.0×10^4	5.49
Depthwise Conv 3x3	3	5.4×10^{5}	3.0×10^4	3.38
Depthwise Conv 3x3	4	8.7×10^{5}	2.9×10^4	2.43

E Expansion Reduction in the Accumulator

Let's go though the detailed procedure we applied in order to go from the simulated quantization with floating point scaling factors to integer only inference. We rely on the procedure introduced in [1]. First, let's consider the quantization of a single tensor A. Quantization is simulated using $A \approx s_A \times \lfloor A/s(A) \rfloor = s_A \times A^Q$ In the present situation, A^Q is quantized and actually fits on the target bit-width while s_A is stored as a floating point value. In order to achieve integer-only inference, we need to convert the multiplication by s_A to an integer multiplication. From [1], we rely on equation (6) and, using similar notations, we get $s_A \times A^Q \approx M_A \times 2^{-n} \times A^Q$. All these operations are integer-only operations. However, in practice, these operations may add errors on top of the quantization scheme itself. To measure this error, we conducted our own experiment and observed that the extra error does not change the quantized output of the layer; this is due to the fact that the term M_A has at least 30 bits of precision while A^Q has 1, 4 or 8 bits of precision (depending on the quantization bit-width). This difference in precision comes from the use of a larger accumulator which is standard in quantized inference.

Now that we detailed how to quantize, we detail how to add two distinct tensors A and B (which will be of special importance to add the residues, as you pointed out). In the simulated quantization, we would get $A + B \approx s_A \times \lfloor A/s(A) \rfloor + s_B \times \lfloor B/s(B) \rfloor = s_A \times A^Q + s_B \times B^Q$. Now, by applying the same technique as above, we get $s_A \times A^Q + s_B \times B^Q \approx M_A \times 2^{-n} \times A^Q + M_{B/A} \times 2^{-n} \times B^Q$, where $M_{B/A}$ is the integer closest to M_B/M_A encoded with 30 bits of precision. This was discussed in Appendix A.2 in [1]. The authors state that this operation is costly as it requires to perform the integer multiplication prior to the addition. This is a result of the fact that we need to go from the accumulator down to the quantized bit-width and then back up to the accumulator size.

In our pipeline, we limit this cost by using a fused operation in order to introduce low overhead as compared to simply using a larger kernel size. Formally, we used the above mentioned formula directly on the multiplication result. In other words, we get the following formula for A and its quantized residue R_A in the case of quantization using b bits: $s_A \times A^Q + s_{R_A} \times R_A \approx 2^{-n} \times$ $(M_A \times A^Q + M_{R_A} \times 2^{-b} \times R_A)$. Consequently, the overhead from residual summation is limited to a bit-shift on the residue during reduction of the accumulator. In Table 6, we report the relative overhead introduced by this extra bit-shift in the residual summation scheme with respect to the total inference cost. For instance, we list in Table 7 some results with Gap9 hardware: we compare the overhead of computing several convolutional layers with the cost of the reduction of the residuals. On convolutions, as expected the cost are completely negligible. Due to the parallelization abilities of the hardware, as the expansion order increases, the overhead decreases. Furthermore, it should be noted that depthwise convolutional layers are not well supported by most hardware to this day, hence the less impressive results but similar absolute overhead cost.