ARTICLE TYPE

Flexible development and evaluation of machine-learning-supported optimal control and estimation methods via HILO-MPC

Johannes Pohlodek¹ | Bruno Morabito^{‡,1} | Christian Schlauch¹ | Pablo Zometa² | Rolf Findeisen^{*,‡,3}

¹Laboratory for Systems Theory and Automatic Control,

- Otto von Guericke University Magdeburg, Germany
- ²German International University Berlin, Germany
- ³Control and Cyber-Physical Systems Laboratory, TU Darmstadt, Germany

Correspondence

*Rolf Findeisen, Control and Cyber-Physical Systems Laboratory, TU Darmstadt, Germany. Email: rolf.findeisen@tu-darmstadt.de

Abstract

Model-based optimization approaches for monitoring and control, such as model predictive control and optimal state and parameter estimation, have been used successfully for decades in many engineering applications. Models describing the dynamics, constraints, and desired performance criteria are fundamental to modelbased approaches. Thanks to recent technological advancements in digitalization, machine learning methods such as deep learning, and computing power, there has been an increasing interest in using machine learning methods alongside modelbased approaches for control and estimation. The number of new methods and theoretical findings using machine learning for model-based control and optimization is increasing rapidly. However, there are no easy-to-use, flexible, and freely available open-source tools that support the development and straightforward solution to these problems. This paper outlines the basic ideas and principles behind an easy-to-use Python toolbox that allows to quickly and efficiently solve machinelearning-supported optimization, model predictive control, and estimation problems. The toolbox leverages state-of-the-art machine learning libraries to train components used to define the problem. It allows to efficiently solve the resulting optimization problems. Machine learning can be used for a broad spectrum of problems, ranging from model predictive control for stabilization, setpoint tracking, path following, and trajectory tracking to moving horizon estimation and Kalman filtering. For linear systems it enables quick generation of code for embedded MPC applications. HILO-MPC is flexible and adaptable, making it especially suitable for research and fundamental development tasks. Due to its simplicity and numerous already implemented examples, it is also a powerful teaching tool. The usability is underlined, presenting a series of application examples.

KEYWORDS:

Model-based Optimal Estimation and Control, Model Predictive Control, Machine Learning, Open-source Toolbox, Python, Estimation, Optimization

1 | INTRODUCTION

Advanced optimal control and estimation problems such as model predictive control, moving horizon estimation, and Kalman filters require models representing, e.g., the system dynamics, constraints, reference values, and objective functions. Based on these models, the inputs, the estimates of the states, or parameters are found based on the minimization of an objective function^{1,2} Often obtaining accurate models is challenging. For example, dynamical models can be constructed with first principles, such as conservation of energy, matter, and thermodynamics laws. However, underlying unknown nonlinearities, parameters, or coupling effects, often results in complex dynamics, which is challenging to model, thus rendering it difficult to employ such model-based methods for process control or numerical simulations.

Alternatively, if only data is used to derive a model, one generally talks about data-driven or machine learning models.^{1,3} Machine learning has recently obtained much attention since it allows to model and to simulate complex, not well-understood phenomena or efficiently simulate complex, large-scale systems, provided that a sufficiently large amount of data is available. For many decades the scarcity of data, features selection, and computational power have been the main bottlenecks to the widespread use of machine learning for modeling and control. The situation is rapidly changing due to the rapid digitization and interconnection (e.g., Internet of Things and Industry 4.0 initiatives), advances in machine learning, and cloud computing.^{4,5} Hence, machine learning is finding more and more applications, not only in research but in everyday life. In recent years, the number of machine learning applications, publications, new methods, and theoretical findings has increased rapidly. Furthermore, opensource libraries for machine learning such as TensorFlow⁶ and PyTorch⁷ offer a low entry barrier to this technology and allow fast development of machine learning solutions. The combination of these factors boosted the quality and quantity of results in many fields such as medicine,⁸ autonomous driving,⁹ transportation,¹⁰ Internet of Things,¹¹ image recognition¹² and many others. The control and optimization community also recognized the usefulness of machine learning for control, e.g., for efficient and safe optimal control and model predictive control (MPC), motivating many contributions.^{2,13,14,15}

While machine learning libraries are powerful tools to build machine learning models, using these models in a control strategy requires typically ad-hoc solutions, which are complicated, prone to bugs, and not easily transferable to other applications. In the frame of this work, we outline an approach to interconnect machine learning methods and tools with methods from optimization-based control and estimation using Python. The resulting open-source Python library, named HILO-MPC¹ aims at providing a way to easily implement machine learning models into a wide variety of control, optimization and estimation problems, tailored towards fundamental research and basic development tasks (see Fig. 1). It interfaces with PyTorch and TensorFlow to train neural networks and uses in-house code to train Gaussian processes. The trained models can be used in a large variety of control or estimation problems for example, in the system's dynamics, the constraints, the cost functions, or even the controller itself (see Figure 2).

To speed up the development time, HILO-MPC provides a way to define and solve a broad spectrum of optimal control and estimation problems quickly and with minimum effort. Table 1 summarizes the different problems that can be solved. The philosophy followed is the ease of use and modularity. Ease of use is achieved by providing an intuitive high-level interface for the problem definition. At the same time, modularity is obtained by ensuring effortless interfaces between the different tools (see Figure 2). This allows using the toolbox both for research and for teaching. Table 1 summarizes the main tools and methods available.

The main contribution of this paper is the presentation of a modular way to fuse modeling, simulation, estimation, control, machine learning approaches, and optimization, resulting in a flexible yet easy-to-use open-source toolbox. The usability is underlined, presenting a series of application examples, spanning from the problem to learn the dynamic model of a car for racing, learning references to be tracked, learning the solution of an MPC controller, and the embedded implementation of a MPC controller. Note that, while we focus on the integration of machine learning into control and estimation problems, most of the parts can also be used without any machine learning component.

The remainder of this paper is structured as follows. Section 3 provides a brief overview of toolboxes available for optimal and predictive control, with a specific focus on open-source toolboxes.

[‡]BM and RF are affiliated with the International Max Planck Research School (IMPRS) for Advanced Methods in Process and Systems Engineering, Magdeburg. The authors acknowledge funding of the DIGIPOL project (Magdeburg, Saxony-Anhalt) funded in the EU-ERDF scheme, and in the frame of the LOEWE initiative

⁽Hesse, Germany) within the emergenCITY center.

¹HILO-MPC stands for macHIne Learning and Optimization for Modeling, Prediction and Control.

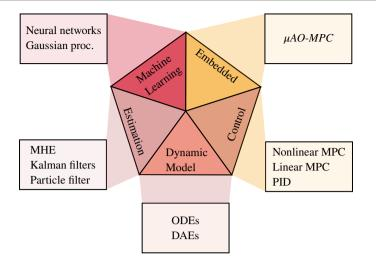


FIGURE 1 Core elements of HILO-MPC.

In Section 3 the different modules of the toolbox are described. Furthermore, we show example code snippets to illustrate the required syntax. In Section 4 we apply the toolbox in four examples. Finally, in Section 5 we conclude and give an outlook on current and future developments.

Note that this paper only provides a glimpse of the principles and main ideas and the usability via some example applications. It is not a manual, as providing a comprehensive description of the toolbox is outside the scope of this work. For this, the reader is referred to the documentation.²

2 | A GLIMPSE REVIEW OF OPEN-SOURCE MPC TOOLS

By now a wide variety of toolboxes for MPC exist. We ocus on freely available, open-source toolboxes. The software ACADO¹⁷ and ACADOS¹⁸ aim at efficiency and fast solution keeping embedded applications in mind. Note that, although interfaces to embedded MPC libraries are offered, embedded MPC is not the main focus of the toolbox. MPT3 focuses on computational geometry, which is particularly useful for some classes of robust MPC approaches.²³ YALMIP instead offers a broad spectrum of optimization problems, such as bilevel optimization and mixed-integer programming, and some MPC schemes.²⁴ The toolbox do-mpc implements robust multi-stage MPC and moving horizon estimation (MHE).²⁰ MPCTools offers some interfaces that help build MPC and MHE control problems in CasADi.^{21,22} Table 2 summarizes some of the main differences between existing open-source toolboxes.

Using machine learning models in the previously mentioned toolboxes is often not straightforward. We tackle this challenge by providing wrappers for machine learning libraries and some in-house learning libraries. Furthermore, compared to the other toolboxes, it focuses on a simple and intuitive interface that makes it easy to use also for beginners.

Models	Controllers	Machine Learning	Estimators	Embedded
Linear/nonlinear Time-invariant/variant Continuous/discrete ODEs, DAEs	Nonlinear MPC Trajectory tracking MPC Path-following MPC PID	Neural networks Gaussian processes	Moving horizon estimation Kalman filter Extended Kalman filter Unscented Kalman filter Particle filter	μΑΟ-MPC ¹⁶

TABLE 1 Components and formulations imtegrated in HILO-MPC.

²The full documentation and toolbox are available under http://www.ccps.tu-darmstadt.de/hilo_mpc.

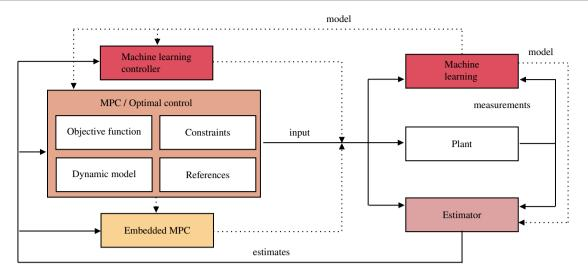


FIGURE 2 Schematic diagram of the interactions between the components of the toolbox. The machine learning component can be used to learn model parts (see Section 4.1), cost functions, constraints, or references/disturbances (see Section 4.2) from real or simulation data, that can then be used in the controller or estimator. It can also be used to learn an approximated solution of an optimal controller/MPC controller (see Section 4.3). It is also possible to generate embedded code for the controller (see Section 4.4). In principle, similarly, the same holds for learning components of the estimator.

-	Problems	ML	Interface	Focus	Article
ACADO	MPC	No	C++, MATLAB	Embedded	Houska et al. ¹⁷
ACADOS	MPC, MHE	No	C, MATLAB, Octave, Python, Simulink	Embedded	Verschueren et al. ¹⁸ Verschueren et al. ¹⁹
do-mpc	MPC, MHE, Multi-stage MPC	No	Python	Multi-stage MPC	Lucia et al. ²⁰
HILO-MPC	MPC, PFMPC, LMPC MHE, KF, PF	Yes	Python	Machine Learning	
MPCTools	MPC, MHE	No	Python, Octave (MATLAB)	MPC, MHE	Risbeck and Rawlings ²¹ Risbeck and Rawlings ²²
MPT3 Toolbox YALMIP	LMPC MPC, MHE	No No	MATLAB MATLAB	Comp. Geometry Optimization	Herceg et al. ²³ Löfberg ²⁴

TABLE 2 Comparison of different freely accessible MPC tools. ML: machine learning, MHE: moving horizon estimator, LMPC: linear MPC, PFMPC: path-following MPC, KF: Kalman filters, PF: particle filters

3 | **BASIC CONCEPTS AND COMPONENTS**

To provide flexibility five main components are tightly integrated — in the following denoted as *modules* named *dynamic model*, *control, estimator, machine learning*, and *embedded* (see Figure 1). The dynamic model module is used to generate dynamic models which are used in all other modules. The control module allows to setup and formulate controllers, solve and apply them. It focuses, but is not limited to predictive and optimal controllers. The estimator module focuses on state and parameter estimation using the dynamic models. The machine learning module is responsible for defining and training machine learning modules. Finally, the embedded module currently interfaces with embedded

linear MPC software (μAO -MPC¹⁶) that allows to easily deploy the code for embedded applications. In the next sections, we will briefly describe the different modules in more detail.³

The backbone of HILO-MPC is CasADi.²⁵ CasADi is a flexible and widely used tool for algorithmic differentiation and optimization. It has interfaces with a wide range of solvers for linear and quadratic programming (CLP,²⁶ qpOASES²⁷), nonlinear programming such as IPOPT,²⁸ quadratic mixed-integer programming (CPLEX,²⁹ GUROBI³⁰), for non quadratic nonlinear mixed-integer problems (BONMIN,³¹ KNITRO³²) and large nonlinear problems WORHP.³³

CasADI is used to build the models, optimization, and estimation problems. TensorFlow or PyTorch are interfaced by automatically translating the models into CasADi-compatible structures. Hence, a CasADi problem is defined and solved.

In the following, we briefly outline the core modules and provide insights in the formulations and solution approaches.

3.1 | Dynamic Model Module

The dynamic model module forms the foundation for all other components. It is a high-level interface to generate representations of dynamical systems that can be used for model-based controllers and estimators, like MPC or MHE, or inside simulations to reproduce the behavior of a plant (or a controller) in a control loop. The module currently supports linear and nonlinear, time-invariant and time-variant, discrete-time systems described in discrete time by difference equations, continuous-time systems described by ordinary differential equations (ODEs), and differential algebraic equations (DAEs).

For example, the module allows to describe a general time-variant continuous-time nonlinear model given by a DAE of the form

$$\dot{x}(t) = f(t, x(t), z(t), u(t), p),$$

$$0 = q(t, x(t), z(t), u(t), p),$$

$$y(t) = h(t, x(t), z(t), u(t), p).$$
(1)

Here $x(t) \in \mathbb{R}^{n_x}$ is the differential state vector, $z(t) \in \mathbb{R}^{n_z}$ the vector of algebraic states, $u(t) \in \mathbb{R}^{n_u}$ is the input vector and $p \in \mathbb{R}^{n_p}$ is a vector of parameters. The function $f : \mathbb{R} \times \mathbb{R}^{n_x} \times \mathbb{R}^{n_z} \times \mathbb{R}^{n_p} \to \mathbb{R}^{n_x}$ represents the ODEs of the model, and the function $q : \mathbb{R} \times \mathbb{R}^{n_x} \times \mathbb{R}^{n_z} \times \mathbb{R}^{n_z} \times \mathbb{R}^{n_z} \times \mathbb{R}^{n_z} \times \mathbb{R}^{n_z} \times \mathbb{R}^{n_z}$ describes the algebraic equations forming a semi-explicit DAE system overall.⁴ The function $h : \mathbb{R} \times \mathbb{R}^{n_x} \times \mathbb{R}^{n_z} \times \mathbb{R}^{n_p} \to \mathbb{R}^{n_y}$ describes the measurement equations mapping to some measurable quantity of the system. If these measurement equations are not defined during the setup of the model, the controllers and estimators using the model assume that all states are measured.

When necessary, continuous-time models can be easily discretized using the model.discretize(...) method. Available discretization methods are explicit Runge-Kutta methods up to the 4th order and implicit collocation schemes.³⁵ For the explicit Runge-Kutta methods, a series of Butcher tableaus is available, while the implicit collocation schemes only support Gauss-Legendre polynomials and Gauss-Radau polynomials for the calculation of the collocation points.

For some applications and control and estimation methods a linear model might be necessary. The direct creation of linear models is also possible by supplying the required matrices during model setup. If only a nonlinear model is available, this can be easily linearized with respect to an equilibrium point using model.linearize(...).

To underline the simplicity of defining a model, we consider a simple single-track car/bicycle (see Fig. 3) model which will be used as an example model in the following sections

$$\dot{p}_{x} = v \cos(\phi(t) + \beta),$$

$$\dot{p}_{y} = v \sin(\phi(t) + \beta),$$

$$\dot{v} = a,$$

$$\dot{\phi} = v/l_{r} \sin(\beta),$$

$$\beta = \arctan\left(\frac{l_{r}}{l_{r} + l_{f}} \tan(\delta)\right).$$

Here, p_x and p_y are the x- and y-coordinates of the vehicle center of mass, v is the norm of the velocity of the center of mass, and ϕ is the orientation angle of the vehicle with respect to the x-coordinate. The inputs are the acceleration of the center of

³New tools will be added, and current tools might be modified, please refer always to the current documentation for the newest features..

⁴Note that HILO-MPC only supports semi-explicit index 1 DAE systems.³⁴ Index 1 indicates DAE systems that can be transformed into a pure ODE system by differentiating the algebraic equations once.

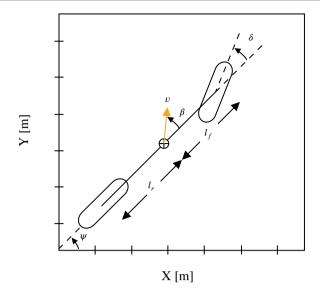


FIGURE 3 Simple single-track/bicycle car model.

mass *a* and the steering angle δ . The parameter l_r is the distance between the center of mass and the rear wheel, and l_f is the distance between the center of mass and front wheel. The corresponding model can be set up as follows

```
from hilo_mpc import Model
# Initialize empty model
model = Model(name='Bike')
# Define model equations
equations = """
# ODEs
dpx/dt = v(t) * cos(phi(t) + beta)
dpy/dt = v(t) * sin(phi(t) + beta)
dv/dt = a(k)
dphi/dt = v(t)/lr*sin(beta)
# Algebraic equations
beta = arctan(lr/(lr + lf)*tan(delta(k)))
.....
model.set_equations(equations=equations)
# Sampling time in seconds
dt = 0.01
model.setup(dt=dt)
model.set_initial_conditions(x0=[0, 0, 0, 0])
```

Note that the model equations are supplied in the form of a string. HILO-MPC is able to parse the most common functions and operations in this format, while it also provides the flexibility to use other input formats, e.g., by explicitly defining the inputs and states of the system.

Units, labels and descriptions of all variables can also be set for convenience and for use in the plotting functionality. For a more in-depth description of available functionalities, refer to the documentation. Once the initial conditions are set, the model can be used for simulation by running model.simulate(u=u, p=p). Note that, for every integration interval given by the sampling time dt the input for the continuous times system is kept constant, as it is commonly done.

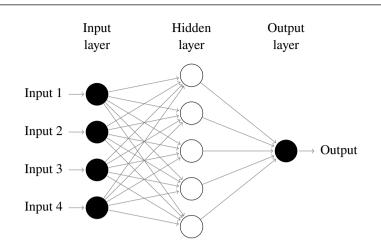


FIGURE 4 Simple feedforward neural network with four features (inputs), one hidden layer and one label (output).

One can easily store, access, and plot solutions generated by simulations. Every time the method model.simulate(...) is executed, the solution is saved in the model.solution object. This can be accessed similarly to a Python dictionary. To plot the solution, i.e., the evolution of states, inputs, and parameters with time, the user can use the method model.solution.plot().

3.2 | Machine Learning Module

The machine learning module is responsible for defining and training machine learning models. Machine learning models are data-driven models that are used to map selected inputs $v \in \mathbb{R}^{n_v}$, also called features, to outputs $l \in \mathbb{R}^{n_l}$, also called labels. The machine learning models can be used to describe dynamical systems, unknown functions, constraints, cost functions, or a controller (see Fig. 2).

Two machine learning approaches/models are currently integrated: artificial feedforward fully connected neural networks and Gaussian processes. Further approaches are under development.

3.2.1 | Artificial Neural Networks

We briefly review artificial neural networks (ANNs) to introduce the required notation and concepts. Inspired by the neural circuits in brains,³⁶ ANNs can be represented as a collection of interconnected nodes, the so-called neurons, that are usually organized into layers. We focus on feedforward fully connected ANNs (Figure 4). Each layer of the ANN is mathematically represented by

$$z_i = \sigma_i \left(W_i z_{i-1} + b_i \right), \tag{2}$$

where $z_i \in \mathbb{R}^{n_{z_i}}$ is the output vector of layer *i* with the features *v* being the input to the first layer (i.e., $v = z_0$) and the labels *l* being the output of the last layer. The function $\sigma_i : \mathbb{R}^{n_{z_i}} \to \mathbb{R}^{n_{z_i}}$ is the activation function. Common nonlinear activation functions are the sigmoid function, hyperbolic tangent, or the ReLU function.³⁷ The training of the ANN is achieved by iteratively adapting the weight matrices $W_i \in \mathbb{R}^{n_{z_i} \times n_{z_{i-1}}}$ and the bias vectors $b_i \in \mathbb{R}^{n_{z_i}}$, so that a user-defined loss function is minimized. For regression problems, one of the most commonly used loss functions is the mean squared error (MSE)

MSE =
$$\frac{1}{n_l} \sum_{i=1}^{n_l} (l_i - \hat{l}_i)^2$$
,

where \hat{l}_i are the values of the labels predicted by the ANN. Other loss functions supported by HILO-MPC include the mean absolute error (MAE) or the Huber loss. Optimization algorithms like gradient descent or stochastic gradient descent are used to minimize the loss. A number of minimization algorithms can be interfaced in HILO-MPC, e.g., the Adam algorithm, a modification of stochastic gradient descent. These minimization algorithms return a gradient vector of the loss with respect to the output *l* of the ANN. By applying the backpropagation algorithm, this gradient vector can then be used to update the weight matrices W_i and the bias vectors b_i throughout the ANN.³⁸ The training is stopped when there is no significant change in the loss over a defined number of iterations or if the number of maximum iterations is reached. In HILO-MPC, the training of the ANNs itself is performed by the respective machine learning libraries, i.e., currently TensorFlow or PyTorch. The specific parameters and characteristics for the training of the ANN (e.g., epochs, batch size, loss function, etc.) as well as the training data are automatically processed and forwarded to the chosen machine learning library. After the training of the ANN is completed, all relevant information is extracted, and an equivalent CasADi graph is created for later use in the model or model-based controllers and estimators.

The following example shows how to define an ANN consisting of two layers with 10 neurons each, using a sigmoid function as activation function, and how to train the resulting model

from hilo_mpc import ANN, Dense

```
# Initialize NN
ann = ANN(features, labels)
ann.add_layers(Dense(10, activation='sigmoid'))
ann.add_layers(Dense(10, activation='sigmoid'))
# Add training data set
ann.add_data_set(df)
# Set up NN
ann.setup()
# Train the NN
batch_size = 64
epochs = 1000
ann.train(batch_size, epochs, validation_split=.2, patience=100, scale_data=True)
```

where Dense(...) creates a fully connected layer. One can simply replace specific variables of a model with the predictions of the ANN by the command model.substitute_from(ann). The variables to be replaced will be automatically detected and exchanged with the corresponding predictions of the ANN. Alternatively, it is also possible to directly add the ANN to the model via summation or subtraction.

3.2.2 | Gaussian Processes

A Gaussian process (GP) is a probability distribution over a function in which any finite subset of random variables has a joint Gaussian distribution.³⁹ Besides being less prone to overfitting, one key advantage of using a GP is that it naturally measures the output uncertainty by estimating the variance of the predictions. GPs can be used to approximate input-output mappings

$$l = f(v) + \varepsilon_{i}$$

where the output $l \in \mathbb{R}$ is affected by some zero-mean normally distributed measurement noise $\varepsilon \sim \mathcal{N}(0, \sigma_n^2)$ with variance σ_n^2 . Starting from a given prior distribution, described by a mean function and a covariance function, the GP is trained on observed data (see Figure 5).

In general, both the prior mean function and the prior covariance function depend on so-called hyperparameters. During the training, the hyperparameters are obtained via optimization, i.e., the hyperparameters are chosen such that the resulting GP can be used to infer the input-output mapping given available training data. Typically, the prior mean function is assumed to be zero,⁴⁰ but HILO-MPC also supports other prior mean functions. The covariance function, or kernel, is often assumed to be a smooth function that is infinitely differentiable. A number of covariance functions that meet this criterion are provided, e.g., the stationary squared exponential and rational quadratic kernels. The prior means, as well as the kernels, can be combined with each other through summation or multiplication.

The objective of the optimization problem that underlies the training step is usually to maximize the log marginal likelihood³⁹

$$\log(p(l|V)) = -\frac{1}{2}l^{\mathsf{T}} \left(K + \sigma_n^2 I \right)^{-1} l - \frac{1}{2} \log\left(\left| K + \sigma_n^2 I \right| \right) - \frac{n}{2} \log(2\pi),$$

where $V \in \mathbb{R}^{n_v \times n_d}$ describes the matrix containing the n_d training inputs, $K \in \mathbb{R}^{n_d \times n_d}$ is the covariance matrix resulting from the used kernel and the supplied training data, and I is the identity matrix of corresponding size. The element (i, j) of K is $k(v_i, v_j)$, where $k : \mathbb{R}^{n_v} \times \mathbb{R}^{n_v} \to \mathbb{R}$ is the kernel. The predictive mean \overline{f} and variance σ^2 of the trained GP can be obtained for

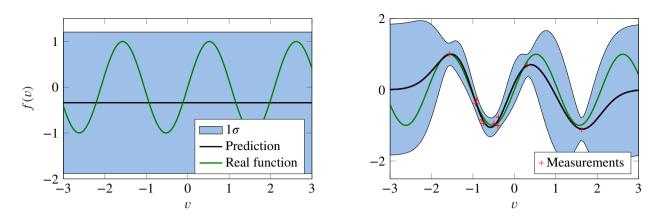


FIGURE 5 Simple example of a GP fitting to a sinusoidal function. The left figure shows a non-zero prior mean with 1σ standard deviation. The right figure shows the posterior of the GP conditioned on the measurements with optimal hyperparameters. The measurements are affected by a zero-mean white noise.

test data w as follows

$$\bar{f}(w) = \tilde{k}^{\mathsf{T}}(K + \sigma_n^2 I)^{-1}l,$$

$$\sigma^2(w) = k(w, w) - \tilde{k}^{\mathsf{T}}(K + \sigma^2 I)^{-1}\hat{k}$$

where the *i*-th element of $\tilde{k} \in \mathbb{R}^{n_d}$ is $k(v_i, w)$. The following example outlines how GPs can be setup

```
from hilo_mpc import GP, SquaredExponentialKernel
# Initialize kernel
kernel = SquaredExponentialKernel(variance=0.002)
# Initialize GP
gp = GP(features, labels, kernel=kernel)
# Add training data set
gp.set_training_data(train_in, train_out)
# Set up GP
gp.setup()
# Fit the GP
gp.fit_model()
```

Similarly to ANNs, the GPs can be integrated in models.

3.3 | Control Module

The control module realizes feedback controllers of proportional-integral-derivative (PID) type, linear quadratic regulators (LQR), as well as optimal and MPC controllers. The latter are outlined in the following.

3.3.1 | Model Predictive Control

Model predictive control repeatedly solves a finite-horizon optimal control problem (OCP). 41,42,43 Optimal control problems and MPC problems for continuous-time systems are realized in sampled-data fashion in HILO-MPC as outlined in the following. 44 Equivalent formulations for discrete-time nonlinear system are also possible. At a sampling time t_0 the optimal control problem

to solve reads

$$\min_{u(\cdot)} \int_{t_0}^{t_0+T} l(t, x(t), z(t), u(t), p) dt + e(t_0 + T, x(t_0 + T), z(t_0 + T), p),$$
(3a)

s.t.
$$\dot{x}(t) = f(t, x(t), z(t), u(t), p), \quad x(t_0) = \hat{x}(t_0),$$
 (3b)

$$0 = q(t, x(t), z(t), u(t), p),$$
(3c)

$$0 \ge g(t, x(t), z(t), u(t), p),$$
 (3d)

$$0 \ge g_T(t_0 + T, x(t_0 + T), z(t_0 + T), p),$$
(3e)

$$y(t) = h(t, x(t), z(t), u(t), p),$$
(3f)

$$u(t) = u(t_0 + T_c) \text{ for } t \ge t_0 + T_c,$$
 (3g)

for
$$t \in [t_0, t_0 + T] \subset \mathbb{R}$$
. (3h)

Here, $u(\cdot)$ is the optimal input function, $l : \mathbb{R} \times \mathbb{R}^{n_x} \times \mathbb{R}^{n_z} \times \mathbb{R}^{n_u} \times \mathbb{R}^{n_p} \to \mathbb{R}$ is the stage cost, $e : \mathbb{R} \times \mathbb{R}^{n_x} \times \mathbb{R}^{n_z} \times \mathbb{R}^{n_p} \to \mathbb{R}$ the terminal cost, T is the prediction horizon, and T_c the control horizon. The vector $\hat{x}(t_0)$ contains the measured or estimated states at the current sampling time t_0 and t is the time variable. The equation $g : \mathbb{R} \times \mathbb{R}^{n_x} \times \mathbb{R}^{n_z} \times \mathbb{R}^{n_p} \to \mathbb{R}^{n_g}$ represents path constraints and $g_T : \mathbb{R} \times \mathbb{R}^{n_x} \times \mathbb{R}^{n_z} \times \mathbb{R}^{n_p} \to \mathbb{R}^{n_{g,T}}$ are terminal constraints.

Remark 1. In principle any of the equations in (3) could be completely or partially learned from data (see Figure 2), using the learning approaches outlined in Section 3.2. Table 3 gives an overview of other works where different components are learned. These cases can be handled using the *machine learning* module.

TABLE 3 Selected, non-extensive overview of learned components of MPC and optimal control problems in the literature.

What is learned?	Related work		
reference/desired output function (3f)	Matschek et al. ⁴⁵ , Carron et al. ⁴⁶ ,		
terminal constraints (3e)	Rosolia et al. ⁴⁷ , Rosolia and Borrelli ⁴⁸ , Brunner et al. ⁴⁹ ,		
path constraints (3d)	Bujarbaruah et al. ⁵⁰ , Armesto et al. ⁵¹ , Holzmann et al. ⁵² ,		
objective function (3a)	Tamar et al. ⁵³ , Beckenbach et al. ⁵⁴ , Bradford and Imsland ⁵⁵ ,		

Solving Problem (3) directly is challenging, since $u(\cdot)$ and the constraints are infinite-dimensional. HILO-MPC uses *direct approaches* to transform the problem into an equivalent finite-dimensional optimization problem. These approaches parameterize the input with a finite number of parameters, for example, using piece-wise constant inputs, and enforce the constraints only on a finite number of points. The resulting problem becomes

$$\min_{\mathbf{u}} \sum_{i=k}^{N} \int_{t_{i}}^{t_{i}+\Delta t} l(t, x(t), z(t), u_{i}, p) dt + e(t_{k} + T, x(t_{k} + T), z(t_{k} + T), p),$$
(4a)

s.t.
$$x(t_{i+1}) = x(t_i) + \int_{t_i}^{t_i + \Delta t} f(t, x(t), z(t), u_i, p) dt,$$
 (4b)

$$x(t_k) = \hat{x}(t_k), \tag{4c}$$

$$0 = q(t_i, x(t_i), z(t_i), u_i, p),$$
(4d)

$$0 \ge g(t_i, x(t_i), z(t_i), u_i, p), \tag{4e}$$

$$0 \ge g_T(t_k + T, x(t_k + T), z(t_k + T), p), \tag{4f}$$

$$y(t_i) = h(t_i, x(t_i), z(t_i), u_i, p),$$
 (4g)

$$u_i = u_{N_c}, \text{ for } i \ge N_c, \tag{4h}$$

for
$$i \in [k, N] \subset \mathbb{N}_0$$
, (4i)

where Δt is the sampling time, $N_c = \operatorname{ceil}(T_c/\Delta t)$ is the control horizon and $\mathbf{u} = \begin{bmatrix} u_k & \dots & u_{N_c} \end{bmatrix}$ is the sequence of piece-wise constant inputs applied to the plant, i.e., $u(t) = u_i$, $\forall t \in [t_i, t_i + \Delta t) \subset \mathbb{R}$. The function ceil : $\mathbb{R} \to \mathbb{Z}$ is the ceiling function, i.e., a function that returns the smallest integer that is larger than a given real number. HILO-MPC also implements the multiple shooting approach.⁵⁶ The integration of the system model in between the shooting points can be done with Runge-Kutta methods of various order, orthogonal collocation,⁵⁷ or the dynamics can be integrated with CVODES or IDAS solvers.⁵⁸ The default method is orthogonal collocation, while any other method can be selected if needed. Note that for simplicity piece-wise, constant inputs are assumed at every control interval, which can be generalized to introducing virtual inputs. Hence, the real formulation of Problem (3) depends on which method is used for the discretization. Here, no further details of the formulation of the approximated problem are provided. See the cited papers for more information.

Remark 2. Note that it is also possible to optimize the sampling intervals. This will add to Problem (4) the vector $[\Delta t_k \dots \Delta t_N]$ as optimization variable. This allows the solution of minimum time problems, and optimal sampling time problems. This frequently appears for example in network controlled systems.^{59,5}

The stage cost $l(\cdot)$ and arrival cost $e(\cdot)$ depend on the type of optimal control formulation/MPC formulation implemented. In the following we sketch different MPC formulations contained in the toolbox. For simplicity of explanation, we focus on quadratic cost functions; however, HILO-MPC is not limited to those.

MPC for set point tracking

In set point tracking MPC⁶⁰ the variables x, u and y are desired to track a known reference, which can be formulated in terms of the cost function and terminal cost, for example, as

$$l(x(t), u(t), y(t)) = ||x(t) - x_r||_Q^2 + ||u(t) - u_r||_R^2 + ||y(t) - y_r||_P^2,$$

$$e(x(t_0 + T), y(t_0 + T)) = ||x(t_0 + T) - x_r||_{Q_T}^2 + ||y(t_0 + T) - y_r||_{P_T}^2.$$

Here x_r , u_r , and y_r are fixed references and $Q \in \mathbb{R}^{n_x \times n_x}$, $R \in \mathbb{R}^{n_u \times n_u}$, $P \in \mathbb{R}^{n_y \times n_y}$, $P_T \in \mathbb{R}^{n_y \times n_y}$, and $Q_T \in \mathbb{R}^{n_x \times n_x}$ are weighting matrices. To outline the simplicity to formulate MPC problems, consider the one-track car model as discussed in section 3.1. The goal is that the car should track a set point reference speed $v_r = 2$ m/s. We consider a prediction horizon of 20 steps. The corresponding MPC controller can be formulated as

from hilo_mpc import NMPC

```
nmpc = NMPC(model)
nmpc.horizon = 20
nmpc.quad_stage_cost.add_states(names=['v'], ref=2, weights=10)
nmpc.quad_term_cost.add_states(names=['v'], ref=2, weights=10)
nmpc.setup()
```

The resulting MPC controller can be easily used in a control loop

```
# Choose number of steps
n_steps = 100
# Begin simulation loop
for step in range(n_steps):
    # find optimal input
    u = nmpc.optimize(x0)
    # Simulate the plant
    model.simulate(u=u)
    # Get the current states
    x0 = sol['xf']
```

The solution of the MPC (e.g., input and state sequences) are stored in the mpc.solution() object.

MPC for trajectory-tracking

For trajectory tracking problems the variables need to track a time-varying reference.⁶⁰ Considering a quadratic cost function, this can be formulated as

$$l(x(t), u(t), y(t)) = ||x(t) - x_r(t)||_Q^2 + ||u(t) - u_r(t)||_R^2 + ||y(t) - y_r(t_i)||_P^2,$$

$$e(x(t_0 + T), y(t_0 + T)) = ||x(t_0 + T) - x_r(t_0 + T)||_{Q_T}^2 + ||y(t_0 + T) - y_r(t_0 + T)||_{P_T}^2.$$

Here $x_r : \mathbb{R} \to \mathbb{R}^{n_x}, u_r : \mathbb{R} \to \mathbb{R}^{n_u}$, and $y_r : \mathbb{R} \to \mathbb{R}^{n_y}$ are time-varying references. For example, a trajectory tracking problem for a single-track car model can be defined by

MPC for path following

While in the MPC for trajectory tracking both the *value of the reference and time are fixed simultaneously*, MPC for path following exploits additional degrees of freedom by choosing *when* to be where on the path.^{60,61} Do do so, we augment the

model with a *virtual path state*

$$\min_{u(\cdot), u_{\rm pf}(\cdot)} \int_{t_0}^{t_0+T} l(t, x(t), z(t), u(t), p) dt + e(t_0 + T, x(t_0 + T), z(t_0 + T), p),$$
(5a)

s.t.
$$\dot{x}(t) = f(t, x(t), z(t), u(t), p), \quad x(t_0) = \hat{x}(t_0),$$
 (5b)

$$0 = q(t, x(t), z(t), u(t), p),$$
(5c)

$$\dot{\theta} = u_{\rm pf}, \qquad \qquad \theta(t_0) = 0, \tag{5d}$$

$$0 \ge g(t, x(t), z(t), u(t), p, \epsilon), \tag{5e}$$

$$0 \ge g_T(t_0 + T, x(t_0 + T), z(t_0 + T), p),$$
(5f)

$$y(t) = h(t, x(t), z(t), u(t), p),$$
 (5g)

for
$$t \in [t_0, t_0 + T] \subset \mathbb{R}$$
. (5h)

Here $\theta \in \mathbb{R}^{n_{\theta}}$ is a virtual path state vector and $u_{pf} \in \mathbb{R}^{n_{u,\theta}}$ is the virtual input that the controller can choose. Hence, the objective function becomes

$$l(x(t), u(t), y(t)) = \|x(t) - x_r(\theta(t))\|_Q^2 + \|u(t) - u_r(\theta(t))\|_R^2 + \|y(t) - y_r(\theta(t))\|_P^2,$$

$$e(x(t_0 + T), y(t_0 + T)) = \|x(t_0 + T) - x_r(\theta(t_0 + T))\|_{Q_T}^2 + \|y(t_0 + T) - y_r(\theta(t_0 + T))\|_{P_T}^2.$$

To force the controller to move only in the direction of the path usually a lower bound on u_{pf} is added, i.e., $u_{pf} > u_{pf,min}$ with $u_{pf,min} \in \mathbb{R}^{n_{u,\theta}}_+$.

It is also possible to track a constant u_{pf} , so that the MPC tries to maintain a constant speed of the virtual state

$$l(x(t), u(t), y(t)) = \|x(t) - x_r(\theta(t))\|_Q^2 + \|u(t_i) - u_r(\theta(t))\|_R^2 + \|y(t) - y_r(\theta)\|_P^2 + \|u_{\rm pf} - u_{\rm pf, ref}\|_{R_{\rm pf}}^2$$
$$e(x(t_0 + T), y(t_0 + T)) = \|x(t_0 + T) - x_r(\theta(t_0 + T))\|_Q^2 + \|y(t_0 + T) - y_r(\theta(t_0 + T))\|_P^2.$$

In comparison to other toolboxes, path following MPC/optimal control problems can be easily formulated. The user needs to activate the path following mode for the desired variables, as shown in the following

```
from hilo_mpc import NMPC
```

Note that the toolbox allows to mix the previous problem formulations with minimum effort, e.g., the user can track some constant references for some of the variables, while performing path tracking for the other variables.

Soft constraints

Soft constraints are typically used in optimal control/MPC to avoid infeasibility, conservative solutions due to active constraints, or to speed up computations.^{62,63} When soft constraints are selected, slack variables $\epsilon_p \in \mathbb{R}^{n_g}$ and $\epsilon_T \in \mathbb{R}^{n_{g,T}}$ are automatically

added to the path and terminal constraints, respectively, as follows

4 17

$$\min_{u(\cdot), \epsilon_{\rm T}, \epsilon_{\rm p}} \int_{t_0}^{t_0+1} l(\cdot)dt + e(\cdot) + \|\epsilon_{\rm s}\|_{E_{\rm p}}^2 + \|\epsilon_{\rm T}\|_{E_{\rm T}}^2,$$
(6a)

s.t.
$$\dot{x}(t) = f(t, x(t), z(t), u(t), p), \quad x(0) = \hat{x}_0,$$
 (6b)

$$0 = q(t, x(t), z(t), u(t), p),$$
(6c)

$$\epsilon_{\rm p} \ge g(t, x(t), z(t), u(t), p),$$
(6d)

$$e_{\rm T} \ge g_T(t_0 + T, x(t_0 + T), z(t_0 + T), p),$$
 (6e)

$$y(t) = h(t, x(t), z(t), u(t), p),$$
 (6f)

$$0 \le \epsilon_{\rm p} \le \epsilon_{\rm p,max}, \quad 0 \le \epsilon_{\rm T} \le \epsilon_{\rm T,max},$$
 (6g)

for
$$t \in [t_0, t_0 + T] \subset \mathbb{R}$$
, (6h)

where and $E_p \in \mathbb{R}^{n_g \times n_g}$ and $E_T \in \mathbb{R}^{n_{g,T} \times n_{g,T}}$ are weighting matrices that limit the increase of the slack variables and can be chosen by the user, and $\epsilon_{p,max}$ and $\epsilon_{T,max}$ are the maximum constraint violations of path and terminal constraints, respectively.

3.4 | Estimator Module

Estimating states and parameters from measurements is indispensable in control if not all variables can be accessed directly. The estimator module provides access to a moving horizon estimator, Kalman filters, and particle filters.

3.4.1 | Moving Horizon Estimation

Moving horizon estimators (MHE) obtain state estimates based on the solution of an optimization problem similar to the MPC problem.^{42,64,65} We focus on moving horizon estimators operating on equidistant sampling times. At these sampling times measurements are taken. Due to the discrete measurements, the objective function in an MHE is usually given in discrete form. For simplicity we indicate with $(\cdot)_{ilk}$ the variable at time t_i , i.e., for the MHE problem solved at time t_k we obtain

$$\min_{x_{k-N|k}, p_k, w_{(\cdot)|k}, z_{(\cdot)|k}} \left\| \begin{bmatrix} x_{k-\bar{N}|k} - \hat{x}_{k-N|k} \\ p_k - \hat{p}_k \end{bmatrix} \right\|_{P_k}^2 + \sum_{i=k-\bar{N}}^k \|\hat{y}_i - y_{i|k}\|_R^2 + \|w_{i|k}\|_W^2,$$
(7a)

s.t.
$$x_{i+1|k} = x_{i|k} + \int_{t_i} \left(f(t, x(t), z(t), \hat{u}(t), p_k) \right) dt + w_{i|k},$$
(7b)

$$y_{i|k} = h(t_i, x_{i|k}, z_{i|k}, \hat{u}_i, p_k) + v_{i|k},$$
(7c)

$$0 \ge g(t_i, x_{i|k}, u_i),\tag{7d}$$

for
$$i \in [k - \bar{N}, k], \ k, \bar{N} \in \mathbb{N},$$
 (7e)

where \bar{N} is the horizon length, \hat{y}_i the output measurements, and \hat{u}_i the input measurements at time t_i . The first term of the objective function is the *arrival cost*, while the second and third weigh the measurement and state noise, respectively.^{42,66} The matrices $R \in \mathbb{R}^{n_y \times n_y}$, $W \in \mathbb{R}^{n_x \times n_x}$ and $P_k \in \mathbb{R}^{(n_x + n_p) \times (n_x + n_p)}$ are the weighting matrices for the outputs, state noise, and arrival cost. The optimization variables are: the state $x_{k-\bar{N}|k}$, i.e., the state at the beginning of the horizon, the state noise $w_{(\cdot)|k} = \{w_{i|k}, \forall i \in [k - \bar{N}, k]\}$, the algebraic states (for DAE systems) $z_{(\cdot)|k} = \{z_{i|k}, \forall i \in [k - \bar{N}, k]\}$ and the system parameters p_k . Note that the parameters are considered constant in the horizon, but can be updated every time the optimization is run, to adapt to the new measurements. For the single-track car model, an MHE with $R = W = P_k = 10I$ (where I is the identity matrix of appropriate dimensions) can be easily defined as follows

from hilo_mpc import MHE

```
mhe = MHE(model)
mhe.horizon = 20
mhe.quad_arrival_cost.add_states(weights=[10,10,10,10], guess=x0_est)
```

```
mhe.quad_stage_cost.add_measurements(weights=[10,10,10,10])
mhe.quad_stage_cost.add_state_noise(weights=[10,10,10,10]])
mhe.setup()
```

After this setup, it can be deployed for estimation simply by

```
# Set number of steps
n_steps = 100
# Simulation/estimation loop
for step in range(n_steps):
    # Simulate plant with input
    model.simulate(u=u)
    # Get measurements
    y_meas = model.solution['y'][:, -2]
    # Pass the measurements to the MHE
    mhe.add_measurements(y_meas, u_meas=u)
    # Estimate states
    x0 = mhe.estimate()
```

Similar to other objects, the solution of the MHE is stored in mhe.solution().

3.4.2 | Kalman Filters and Particle Filters

Besides an MHE, Kalman filters (KFs) and particle filters (PFs) are provided for estimation. KFs allow for the estimation of observable states via available measurement data. Generally, a KF consists of two steps: the prediction step and the update step. In the prediction step, the estimated states from the previous iteration are propagated through the model dynamics to obtain preliminary values for the states at the current time step, the so-called *a priori* estimates. These *a priori* estimates are then updated in the update step using the measurement data to obtain *a posteriori* estimates.

HILO-MPC contains KFs in various formulations. An unscented KF⁶⁷ can simply be integrated by

```
from hilo_mpc import UKF
ukf = UKF(model)
ukf.setup()
```

In a similar fashion particle filters can be formulated and used.

3.5 | Embedded Module

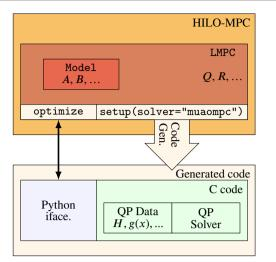
Implementing optimization-based controllers/MPC controllers on embedded systems requires a tailored implementation. By now, a series of tailored automatic code generation tools for MPC exist. ^{17,19,16,68}

HILO-MPC provides an interface for the code generation of MPC for linear time-invariant discrete-time model predictive control, tailored for small embedded systems, like microcontrollers.¹⁶

The code generation is limited to discrete-time linear time-invariant systems of the form

$$x^+ = Ax + Bu \tag{8}$$

subject to input and state constraints $\underline{u} \le u \le \overline{u}$, $\underline{x} \le x \le \overline{x}$, where x and u denote the state and input at the current sampling time, and x^+ denotes the state at the next sampling time.



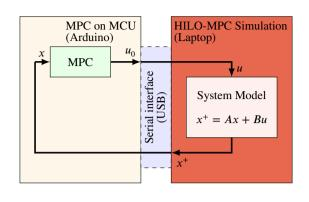


FIGURE 6 A scheme of the Embedded module. Left, the typical used of the module, including automatic code generation provided by $\mu AO-MPC$. Right, a hardware-in-the-loop simulation used as example.

The considered linear MPC problem formulation is

$$\begin{array}{ll}
\min_{\mathbf{u}} & \frac{1}{2} \sum_{j=0}^{N-1} (\|x_j\|_Q^2 + \|u_j\|_R^2) + \frac{1}{2} \|x_N\|_P^2, \\
\text{s.t.} & x_{j+1} = Ax_j + Bu_j, \quad j = 0, \dots, N-1, \\ & \underline{u} \le u_j \le \overline{u}, \qquad j = 0, \dots, N-1, \\ & \underline{x} \le x_j \le \overline{x}, \qquad j = 0, \dots, N-1, \\ & x_0 = x, \end{array} \tag{9}$$

where the integer $N \ge 2$ is the prediction horizon, the matrices $Q \in \mathbb{R}^{n_x \times n_x}$, $R \in \mathbb{R}^{n_u \times n_u}$ and $P \in \mathbb{R}^{n_x \times n_x}$ are the state, input, and terminal weighting matrix, respectively. The input sequence $\mathbf{u} = \begin{bmatrix} u_0 & \dots & u_{N-1} \end{bmatrix}$ is the optimization variable. For automatic code generation of the problem (9) tailored towards microcontrollers, we rely on μAO -MPC, ¹⁶ a code generation tool that uses an augmented Lagrangian and Nesterov's fast gradient method.^{69,70} By design, the algorithm's implementation is simple and relies only on matrix-vector operations (i.e., no divisions), it can easily be warm started and computes good MPC inputs in very few iterations of the algorithm. For well-behaved problems, the computations can be made more efficient by using fixed-point arithmetic (instead of floating-point).

The code generation reformulates the MPC optimization problem (9) as a condensed parametric QP $\mathcal{P}(x)$

$$\begin{array}{ll}
\min & \frac{1}{2} \mathbf{u}^{\mathsf{T}} H \mathbf{u} + \mathbf{u}^{\mathsf{T}} g(x), \\
\text{s.t.} & \underline{\mathbf{z}}(x) \leq E \mathbf{u} \leq \overline{\mathbf{z}}(x),
\end{array}$$
(10)

where the constant Hessian matrix $H^{\mathsf{T}} = H > 0 \in \mathbb{R}^{Nn_u \times Nn_u}$ and the gradient vector g(x) depend on the system (8) and the objective function in (9). Additionally, g(x) depends on the current state x (i.e., the parameter). The set $\mathcal{U} = \{\mathbf{u} \mid \underline{u} \leq u_j \leq \overline{u}, j = 0, ..., N - 1\}$ defines the input constraints. The constant matrix E and the constraint vectors $\underline{z}(x)$ and $\overline{z}(x)$ depend on the constraints in (9).

The generated code is highly portable C-code. It is split into the data for the QP $\mathcal{P}(x)$ (e.g., the constant matrix H and the parametric vector g(x)) and the implementation of the optimization algorithm to solve the QP.^{69,70}

Figure 6 depicts an overview of the embedded module. Similarly to other modules, the LMPC class is initialized using a Model object. In this case, a linear time-invariant discrete-time model is used. Calling the LMPC.setup() method, specifying the solver 'muaompc', will trigger the code generation procedure. The code generation automatically creates C-code which can be compiled to run on an embedded target. Additionally, a Python interface to the generated C-code is also created. This Python interface is used by the LMPC.optimize() method to obtain the input that minimizes 9. The basic use of the Embedded Module is exemplified in the following Python code

from hilo_mpc import LMPC, Model

The Model class uses the linear system matrices A, B, and # the LMPC class uses the weighting matrices Q, R, P, constraints, etc., # to create the mpc object. Using the solver muaompc triggers the code generation mpc.setup(nlp_solver='muaompc') # the generated MPC code can be used directly on an embedded target using C, # or via the Python interface as HILO-MPC does on the next line u = mpc.optimize(x0=x)

4 | EXAMPLES

We underline the flexibility of the toolbox considering a series of examples, which can be also found in the repository, as Python files or Jupyter notebooks. Thus, we do not provide implementation details, just a high-level description of the problems and outline some of the results.

4.1 | Learning the System Dynamics - Racing a Minicar

We consider autonomous racing of a minicar, based on the results and models presented in Liniger et al.⁷¹ The goal is to use model predictive control to follow a complex track using a path following formulation in presence of disturbances (see Figure 7a). An extended single-track model of the car, see 7a and section 3.1, including nonlinear tire models and drive train models as identified and validated in experiments in Liniger et al.⁷¹ is used. We extend the model adding a component describing the effect of lateral drag forces due to, for example, a strong wind. The overall model is represented by the following system of nonlinear differential equations

$$\begin{split} \dot{p}_x &= v_x \cos(\psi) - v_y \sin(\psi), \quad \dot{p}_y = v_x \sin(\psi) + v_y \cos(\psi), \quad \dot{\psi} = w, \\ \dot{v}_x &= \frac{1}{m} \left(F_{r,x} - F_{a,x} - (F_{f,y} - F_{a,y}) \sin(\delta) + m v_y \omega \right), \quad \dot{v}_y = \frac{1}{m} \left(F_{r,y} - F_{a,y} - (F_{f,y} - F_{a,y}) \cos(\delta) - m v_x \omega \right), \\ \dot{\omega} &= \frac{1}{I_z} \left(F_{f,y} l_f \cos(\delta) - F_{r,y} l_r \right), \end{split}$$

where p_x and p_y are the coordinates of the center of gravity, v_x and v_y are longitudinal and lateral velocities of the center of gravity. The orientation is denoted by ψ and the yaw rate by ω . The control inputs are the motor duty cycle *d* and steering angle δ . The two parameters l_f and l_r are the distances from the center of gravity to the front axle and rear axle, respectively, *m* is the mass of the car, and I_z is the inertia. Figure 7a shows the single-track car model. The path is the center of a racing track that has been interpolated using splines. The tire forces are modeled with a simplified Pacejka Tire Model⁷²

$$\begin{split} F_{f,y} &= D_f \sin(C_f \arctan(B_f \alpha_f)), \quad F_{r,y} = D_r \sin(C_r \arctan(B_r \alpha_r)), \quad F_{r,x} = (C_{m1} - C_{m2} v_x)d - C_r - C_d v_x^2, \\ \alpha_f &= -\arctan\left(\frac{wl_f + v_y}{v_x}\right) + \delta, \quad \alpha_r = \arctan\left(\frac{wl_r - v_y}{v_x}\right) \end{split}$$

where D_f , D_r , B_f , B_r , C_{m1} , C_{m2} , C_r , and C_d are parameters. The longitudinal and lateral drag forces are defined, respectively, as

$$F_{a,x} = 0.5 \ c_w \rho A v_x, \quad F_{a,y} = 0.5 \ c_w \rho A v_{y,\text{wind}},$$

where c_w is the drag coefficient, ρ is the air density, A is the effective flow surface, and $v_{y,wind}$ is the lateral wind velocity. The model used by the MPC does not have the drag effect. The goal is to learn this effect from data using a neural network and then augment the first principles model with a machine learning component that models the drag effect. After discretization, the hybrid model can be written as

$$x_{k+1} = f(x_k, u_k) + B^{\mathsf{T}} m(x_k, u_k), \tag{11}$$

where $m(x_k, u_k)$ is an NN model. The features of the NN are $v_{y,wind}$ and v_x , the labels are correction terms for ϕ , v_x , v_y , and ω via the weighting matrix B^{T} . To show the effectiveness of the learning, we compare the results of MPC using the perfect model (i.e., with known drag force effects), the hybrid model (using the NN), and the model without drag forces. Furthermore, the

measurements of position, velocity, and directions are affected by Gaussian noise and estimated using an unscented KF. Figure 7b shows the results of the simulation. While the hybrid model has similar results as the perfectly-known model, the model without drag exits the race area after the fifth curve.

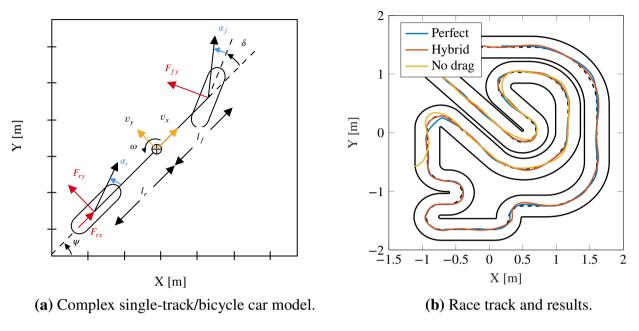


FIGURE 7 Example of a racing car driving on a racetrack following a given path.

4.2 | Learning a Reference - Cooperative Robots

Inspired by ⁷³ we consider that a follower robot has to track the position of a leader robot, where the leader moves along a periodic but unknown trajectory (see Figure 8).

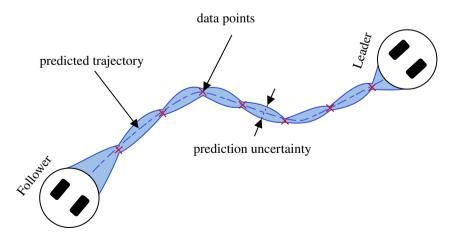


FIGURE 8 Cooperative robot example. The follower should track the leader, who follows a periodic, yet unknown trajectory. The trajectory is learned from data using a GP.

The objective is to learn the trajectory of the leader with GPs, which are used in the follower. Hence, in this case the machine learning model enters the cost function. The nonlinear dynamics of the robots are described with the following simple dynamics ODE

$$\dot{x}_1 = u_1 \sin(x_3),$$

 $\dot{x}_2 = u_1 \cos(x_3),$
 $\dot{x}_3 = u_2.$

Here x_1 and x_2 are the horizontal and vertical position of the root, x_3 its heading angle, u_1 is the speed, and u_2 the turning rate. The resulting tracking problem takes the form (3) with the objective function (5a), where $x_r(\cdot)$ is the mean function of a GP trained on the data set collected from the position of the leader. The trajectory generated by the leader results from applying the time-varying forces $u_1(t) = 2 + 0.1 \sin(t)$ and $u_2(t) = 0.5 + \sin(t)$. Figure 9 shows the results of the reference learning and closed-loop simulations.

4.3 | Learning the Controller - Spring Damper System

Solving an MPC requires the solution of a (nonlinear) optimization problem online. For embedded applications with low computational power or applications that can use only a limited amount of energy (for example battery powered systems) this is often not possible. Hence, methods that provide at least a close-to-optimal solution without solving the optimization problem at every time step are necessary. This can be done using *explicit* MPC approaches.^{74,75} One way to avoid the explicit solution is to learn the solution of an MPC offline, i.e., to learn the map $x \mapsto \rho_{\theta}(x)$ that (approximates) the implicit MPC control law, and then using the learned controller online (see Figure 2).^{76,77,78,79,80,81,82} In this way, the control action can be found with a simple and fast function evaluation. We consider the control of a mass-spring-damper system using a learned controller. The models is given by

$$\dot{x}_1 = x_2, \tag{12a}$$

$$\dot{x}_2 = \frac{1}{m}(u - kx_1 - dx_2), \tag{12b}$$

where x_1 is the vertical position, x_2 the vertical velocity, *u* the vertical force, and *k*, *d* the system parameters. The equilibrium point is x = (0, 0), u = 0. The objective is to maintain the reference $x_{ref} = [1, 0]$ using a learned MPC. In total 667 data points, obtained by simulations, are collected. We use the data to train an NN via HILO-MPC with three fully-connected layers, with 10 neurons each. The features of the NN are x_1 and x_2 , and the label is the input *u*. We test the learned controller starting from a different initial condition x(0) = (10, 0). In Figure 10 the simulation results are shown. The learned controller is able to bring the system to the reference like the original controller.

4.4 | Embedded MPC - HIL Simulation using an Arduino

We conclude by presenting a hardware-in-the-loop (HIL) simulation based on the code generated by the embedded module (see Subsection 3.5).

Figure 6 depicts the code generation and HIL simulation setup. The generated C-code is cross compiled to run on an Arduino microcontroller. The system dynamics are simulated on a laptop computer using the nominal linear model $x^+ = Ax + Bu$. Using a serial interface (i.e. USB to UART), the state x^+ is transferred to the Arduino, to compute a new sequence **u** by solving the parametric QP $\mathcal{P}(x)$. Only the first part u_0 of this sequence is transferred by the Arduino to the computer via the serial interface.

The system to be controlled is the linearized lateral dynamics of the race car. The input is the steering angle $u = \delta$. The state is defined as $x = [p_y \ \psi \ \omega]^T r$, where p_y is the lateral position of the center of mass of the car, and ψ is the orientation of the car with respect to the X-axis and $\omega = \psi$ (refer to Figure 7a). The input is constrained to $-0.1 \le u \le 0.1$, and the state $x_1 = \psi$ must satisfy $-0.1 \le x_1 \le 0.1$.

For the HIL simulation, we used an Arduino Nano 33 BLE.^{83 5} We use a discretization time of 15 ms, and a horizon length of 20 steps. The Arduino requires around 10 ms to find (an approximate) solution to the MPC problem on each iteration. The compiled C-code takes about 20 kB of flash memory.

Figure 11 shows the compared trajectories of states and input for the HIL simulation (approximate solution on Arduino using single precision float) and the exact solution computed by a laptop using HILO-MPC's interface to CPLEX. Note that neither

⁵It has a 32-bit Cortex-M4F microcontroller core (with single precision floating-point unit) running at 64 MHz.

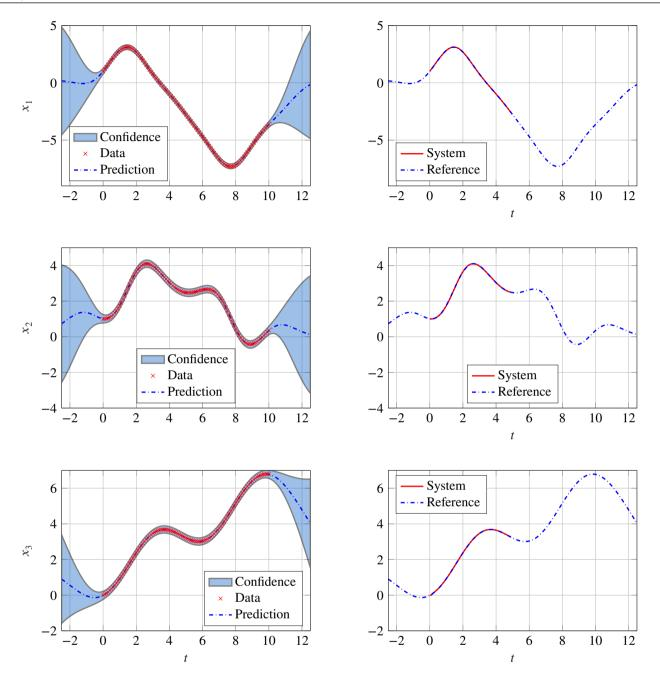


FIGURE 9 Left column: learned GP. Right column: states of the follower robot following the learned references.

the input nor the state constraints are violated. The main differences are due to the early termination of the embedded algorithm, and the use of single precision float.

5 | CONCLUSIONS AND OUTLOOK

While the use of machine learning approaches for model-based optimal control, such as predictive control and estimation are becoming increasingly important, currently there is no easy-to-use open-source tool available to support the researcher and developer. We outlined the concept and ideas behind HILO-MPC, a toolbox for fast development of optimal and predictive control and estimation methods that facilitates the use of machine learning models trained using PyTorch and TensorFlow

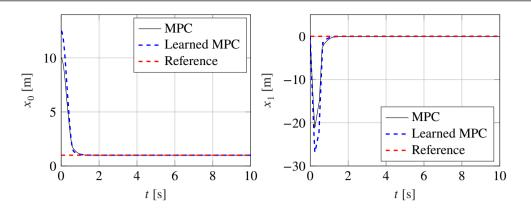


FIGURE 10 Comparison of the learned and exact MPC.

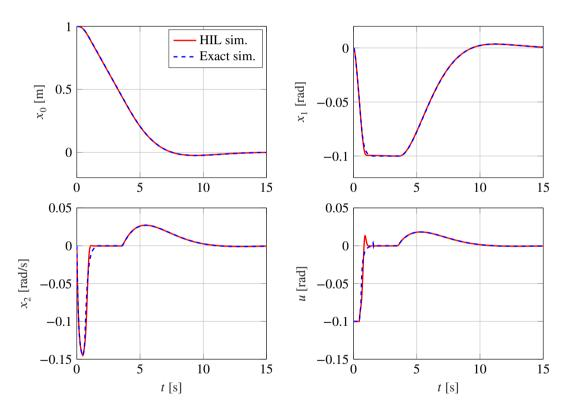


FIGURE 11 Comparison of HIL simulation and exact simulation

for simulations and embedded applications. The concept is easily expandable and we underlined the simple use considering four examples. The toolbox allows to consider different methods, spanning from model predictive and optimal control, moving horizon estimation, and Kalman filters to particle filters. We believe that it is a flexible, yet easy-to-use tool for research and teaching. Future developments will allow using extended machine learning models such as recurrent neural networks, Bayesian neural networks and reinforcement learning, as well as extended control formulations, such as tube-based MPC, stochastic MPC, ⁸⁴ and multi-mode MPC. ^{85,86} Furthermore, we are expanding the toolbox towards code generation for embedded nonlinear MPC using the Al'brekht's method. ^{87,88,89}

ACKNOWLEDGEMENTS

The authors thank Johanna Bethge, Michael Maiworm, Tim Zieger, Maik Pfefferkorn, Rudolph Kok, Sebastián Espinel-Ríos and Janine Matschek for providing feedback and examples for HILO-MPC. Special thanks go to Lena Kranert for the cricket.

References

- 1. Brunton SL, Kutz JN. *Data-Driven Science and Engineering: Machine Learning, Dynamical Systems, and Control.* Cambridge, United Kingdom: Cambridge University Press. 2019. ISBN 978-1108422093.
- Hou ZS, Wang Z. From model-based control to data-driven control: Survey, classification and perspective. *Information Sciences* 2013; 235: 3–35. doi: 10.1016/j.ins.2012.07.014
- 3. Glassey J, von Stosch M. Hybrid Modeling in Process Industries. Boca Raton, Florida: CRC Press . 2018. ISBN 978-1498740869.
- 4. Baheti R, Gill H. Cyber-Physical Systems. In: Samad T, Annaswamy A., eds. *The Impact of Control Technology*IEEE Control Systems Society. 2011 (pp. 161–166).
- Lucia S, Kögel M, Zometa P, Quevedo DE, Findeisen R. Predictive control, embedded cyberphysical systems and systems of systems – A perspective. *Annual Reviews in Control* 2016; 41: 193–207. doi: 10.1016/j.arcontrol.2016.04.002
- 6. Abadi M, Agarwal A, Barham P, et al. TensorFlow: Large-Scale Machine Learning on Heterogeneous Systems.; 2015. https://www.tensorflow.org/.
- Paszke A, Gross S, Massa F, et al. PyTorch: An Imperative Style, High-Performance Deep Learning Library. In: Wallach H, Larochelle H, Beygelzimer A, d'Alché-Buc F, Fox E, Garnett R., eds. Advances in Neural Information Processing Systems 32Curran Associates, Inc. 2019 (pp. 8024–8035). http://papers.neurips.cc/paper/ 9015-pytorch-an-imperative-style-high-performance-deep-learning-library.pdf.
- 8. Shen D, Wu G, Suk HI. Deep Learning in Medical Image Analysis. *Annual Review of Biomedical Engineering* 2017; 19: 221–248. doi: 10.1146/annurev-bioeng-071516-044442
- Arnold E, Al-Jarrah O, Dianati M, Fallah S, Oxtoby D, Mouzakitis A. A Survey on 3D Object Detection Methods for Autonomous Driving Applications. *IEEE Transactions on Intelligent Transportation Systems* 2019; 20(10): 3782–3795. doi: 10.1109/TITS.2019.2892405
- 10. Nguyen H, Kieu LM, Wen T, Cai C. Deep learning methods in transportation domain: a review. *IET Intelligent Transport Systems* 2018; 12(9): 998–1004. doi: 10.1049/iet-its.2018.0064
- 11. Mohammadi M, Al-Fuqaha A, Sorour S, Guizani M. Deep Learning for IoT Big Data and Streaming Analytics: A Survey. *IEEE Communications Surveys and Tutorials* 2018; 20(4): 2923–2960. doi: 10.1109/COMST.2018.2844341
- 12. Voulodimos A, Doulamis N, Doulamis A, Protopapadakis E. Deep Learning for Computer Vision: A Brief Review. *Computational Intelligence and Neuroscience* 2018; 2018. doi: 10.1155/2018/7068349
- Hewing L, Wabersich KP, Menner M, Zeilinger MN. Learning-Based Model Predictive Control: Toward Safe Learning in Control. Annual Review of Control, Robotics, and Autonomous Systems 2020; 3(1): 269–296. doi: 10.1146/annurev-control-090419-075625
- Maiworm M, Limon D, Findeisen R. Online learning-based model predictive control with Gaussian process models and stability guarantees. *International Journal of Robust and Nonlinear Control* 2021; 31(18): 8785–8812. doi: 10.1002/rnc.5361
- Aswani A, Gonzalez H, Sastry SS, Tomlin C. Provably safe and robust learning-based model predictive control. *Automatica* 2013; 49(5): 1216–1226. doi: 10.1016/j.automatica.2013.02.003

- Zometa P, Kögel M, Findeisen R. μAO-MPC: A free code generation tool for embedded real-time linear model predictive control. In: IEEE.; 2013: 5320–5325.
- 17. Houska B, Ferreau HJ, Diehl M. ACADO toolkit An open-source framework for automatic control and dynamic optimization. *Optimal Control Applications and Methods* 2011; 32(3): 298–312. doi: 10.1002/oca.939
- Verschueren R, Frison G, Kouzoupis D, et al. Towards a modular software package for embedded optimization. *IFAC-PapersOnLine* 2018; 51(20): 374–380. 6th IFAC Conference on Nonlinear Model Predictive Control NMPC 2018doi: 10.1016/j.ifacol.2018.11.062
- 19. Verschueren R, Frison G, Kouzoupis D, et al. acados: a modular open-source framework for fast embedded optimal control. arXiv; 2020.
- Lucia S, Tătulea-Codrean A, Schoppmeyer C, Engell S. Rapid development of modular and sustainable nonlinear model predictive control solutions. *Control Engineering Practice* 2017; 60: 51–62. doi: 10.1016/j.conengprac.2016.12.009
- 21. Risbeck MJ, Rawlings JB. MPCTools: Nonlinear model predictive control tools for CasADi (Python interface). https:// bitbucket.org/rawlings-group/mpc-tools-casadi; 2015.
- 22. Risbeck MJ, Rawlings JB. Flexible development MPCTools: Nonlinear model predictive control tools for CasADi (Octave interface). https://bitbucket.org/rawlings-group/octave-mpctools; 2016.
- 23. Herceg M, Kvasnica M, Jones CN, Morari M. Multi-Parametric Toolbox 3.0. In: 2013 European Control Conference (ECC). IEEE. ; 2013: 502–510
- 24. Löfberg J. YALMIP : a toolbox for modeling and optimization in MATLAB. In: 2004 IEEE International Conference on Robotics and Automation (IEEE Cat. No.04CH37508). IEEE. ; 2004: 284–289
- 25. Andersson JAE, Gillis J, Horn G, Rawlings JB, Diehl M. CasADi a software framework for nonlinear optimization and optimal control. *Mathematical Programming Computation* 2019; 11(1): 1–36. doi: 10.1007/s12532-018-0139-4
- 26. Forrest J, Vigerske S, Ralphs T, et al. coin-or/Clp: Release releases/1.17.7. Zenodo; 2022
- Ferreau HJ, Kirches C, Potschka A, Bock HG, Diehl M. qpOASES: A parametric active-set algorithm for quadratic programming. *Mathematical Programming Computation* 2014; 6(4): 327–363. doi: 10.1007/s12532-014-0071-1
- Wächter A, Biegler LT. On the implementation of an interior-point filter line-search algorithm for large-scale nonlinear programming. *Mathematical Programming* 2006; 106(1): 25–57. doi: 10.1007/s10107-004-0559-y
- 29. Cplex, IBM ILOG . V12. 1: User's Manual for CPLEX. International Business Machines Corporation 2009; 46(53): 157.
- 30. Gurobi Optimization, LLC . Gurobi Optimizer Reference Manual.; 2021. https://www.gurobi.com.
- 31. Bonami P, Lee J. BONMIN User's Manual. 2011.
- Byrd RH, Nocedal J, Waltz RA. Knitro: An Integrated Package for Nonlinear Optimization. In: Pillo GD, Roma M., eds. Large-Scale Nonlinear OptimizationNonconvex Optimization and Its Applications. Springer. 2006 (pp. 35–60)
- Nikolayzik T, Büskens C, Gerdts M. Nonlinear large-scale Optimization with WORHP. In: 13th AIAA/ISSMO Multidisciplinary Analysis Optimization Conference. ARC.; 2010: 9136
- Kunkel P, Mehrmann V. Differential-Algebraic Equations: Analysis and Numerical Solution. Zürich, Switzerland: European Mathematical Society. 2006. ISBN 978-3037190173.
- 35. Biegler LT. *Nonlinear Programming: Concepts, Algorithms, and Applications to Chemical Processes.* Philadelphia, Pennsylvania: Society for Industrial and Applied Mathematics . 2010. ISBN 978-0-89871-702-0.
- 36. McCulloch WS, Pitts W. A logical calculus of the ideas immanent in nervous activity. *Bulletin of Mathematical Biophysics* 1943; 5(4): 115–133. doi: 10.1007/BF02478259

- 37. Ding B, Qian H, Zhou J. Activation functions and their characteristics in deep neural networks. In: 2018 Chinese Control And Decision Conference (CCDC). IEEE. ; 2018: 1836–1841
- Rumelhart DE, Hinton GE, Williams RJ. Learning representations by back-propagating errors. *Nature* 1986; 323(6088): 533–536. doi: 10.1038/323533a0
- Rasmussen CE, Williams CKI. Gaussian Processes for Machine Learning. Adaptive Computation and Machine Learning-Cambridge, Massachusetts and London, England: The MIT Press. 2006. ISBN 0-262-18253-X.
- Kocijan J, Murray-Smith R, Rasmussen CE, Likar B. Predictive control with Gaussian process models. In: The IEEE Region 8 EUROCON 2003. Computer as a Tool. IEEE.; 2003: 352–356
- 41. Grüne L, Pannek J. Nonlinear Model Predictive Control: Theory and Algorithms. Communications and Control EngineeringCham, Switzerland: Springer . 2017. ISBN 978-3319460239.
- 42. Rawlings JB, Mayne DQ, Diehl MM. *Model Predictive Control: Theory, Computation, and Design.* Santa Barbara, California: Nob Hill Publishing . 2017. ISBN 978-0-9759377-5-4.
- Findeisen R, Allgöwer F. An Introduction to Nonlinear Model Predictive Control. In: 21st Benelux Meeting on Systems and Control. CiteSeer.; 2002: 119–141.
- 44. Findeisen R, Imsland L, Allöwer F, Foss B. Towards a Sampled-Data Theory for Nonlinear Model Predictive Control. In: Kang W, Borges C, Xiao M., eds. New Trends in Nonlinear Dynamics and Control and their Applications. 295 of Lecture Notes in Control and Information Science. Springer. 2003 (pp. 295–311)
- Matschek J, Gonschorek T, Hanses M, Elkmann N, Ortmeier F, Findeisen R. Learning References with Gaussian Processes in Model Predictive Control applied to Robot Assisted Surgery. In: 2020 European Control Conference (ECC). IEEE. ; 2020: 362–367
- Carron A, Arcari E, Wermelinger M, Hewing L, Hutter M, Zeilinger MN. Data-Driven Model Predictive Control for Trajectory Tracking With a Robotic Arm. *IEEE Robotics and Automation Letters* 2019; 4(4): 3758–3765. doi: 10.1109/LRA.2019.2929987
- Rosolia U, Carvalho A, Borrelli F. Autonomous racing using learning Model Predictive Control. In: 2017 American Control Conference (ACC). IEEE.; 2017: 5115–5120
- Rosolia U, Borrelli F. Learning Model Predictive Control for Iterative Tasks. A Data-Driven Control Framework. *IEEE Transactions on Automatic Control* 2018; 63(7): 1883–1896. doi: 10.1109/TAC.2017.2753460
- 49. Brunner M, Rosolia U, Gonzales J, Borrelli F. Repetitive learning model predictive control: An autonomous racing example. In: 2017 IEEE 56th annual conference on decision and control (CDC). IEEE. ; 2017: 2545–2550
- Bujarbaruah M, Vallon C, Borrelli F. Learning to Satisfy Unknown Constraints in Iterative MPC. In: 2020 59th IEEE Conference on Decision and Control (CDC). IEEE. ; 2020: 6204–6209
- Armesto L, Bosga J, Ivan V, Vijayakumar S. Efficient learning of constraints and generic null space policies. In: 2017 IEEE International Conference on Robotics and Automation (ICRA). IEEE. ; 2017: 1520–1526
- Holzmann P, Matschek J, Pfefferkorn M, Findeisen R. Learning secure corridors for model predictive path following control of autonomous systems in cluttered environments. In: 2022 European Control Conference (ECC). IEEE. ; 2022: 1027–1034. to appear.
- 53. Tamar A, Thomas G, Zhang T, Levine S, Abbeel P. Learning from the hindsight plan Episodic MPC improvement. In: 2017 IEEE International Conference on Robotics and Automation (ICRA). IEEE. ; 2017: 336–343
- Beckenbach L, Osinenko P, Streif S. Addressing infinite-horizon optimization in MPC via Q-learning. *IFAC-PapersOnLine* 2018; 51(20): 60-65. 6th IFAC Conference on Nonlinear Model Predictive Control NMPC 2018doi: 10.1016/j.ifacol.2018.10.175

- 55. Bradford E, Imsland L. Stochastic Nonlinear Model Predictive Control Using Gaussian Processes. In: 2018 European Control Conference (ECC). IEEE. ; 2018: 1027–1034
- Bock HG, Plitt KJ. A Multiple Shooting Algorithm for Direct Solution of Optimal Control Problems. *IFAC Proceedings Volumes* 1984; 17(2): 1603-1608. 9th IFAC World Congressdoi: 10.1016/S1474-6670(17)61205-9
- 57. Oh SH, Luus R. Use of orthogonal collocation method in optimal control problems. *International Journal of Control* 1977; 26(5): 657–673. doi: 10.1080/00207177708922339
- 58. Hindmarsh AC, Brown PN, Grant KE, et al. SUNDIALS: Suite of nonlinear and differential/algebraic equation solvers. *ACM Transactions on Mathematical Software* 2005; 31(3): 363–396. doi: 10.1145/1089014.1089020
- Heemels WPMH, Teel AR, van de Wouw N, Nešić D. Networked Control Systems With Communication Constraints: Tradeoffs Between Transmission Intervals, Delays and Performance. *IEEE Transactions on Automatic Control* 2010; 55(8): 1781–1796. doi: 10.1109/TAC.2010.2042352
- Matschek J, Bäthge T, Faulwasser T, Findeisen R. Nonlinear Predictive Control for Trajectory Tracking and Path Following: An Introduction and Perspective. In: Raković SV, Levine WS., eds. *Handbook of Model Predictive Control*Control Engineering. Birkhäuser. 2019 (pp. 169–198)
- Faulwasser T, Weber T, Zometa P, Findeisen R. Implementation of Nonlinear Model Predictive Path-Following Control for an Industrial Robot. *IEEE Transactions on Control Systems Technology* 2016; 25(4): 1505–1511. doi: 10.1109/TCST.2016.2601624
- Kerrigan EC, Maciejowski JM. Soft Constraints And Exact Penalty Functions In Model Predictive Control. In: UKACC International Conference (Control 2000). CiteSeer.; 2000: 2319–2327.
- 63. Richards A. Fast Model Predictive Control with soft constraints. *European Journal of Control* 2015; 25: 51–59. doi: 10.1016/j.ejcon.2015.05.003
- Johansen TA. Introduction to Nonlinear Model Predictive Control and Moving Horizon Estimation. In: Huba M, Skogestad S, Fikar M, Hovd M, Johansen TA, Rohal'-Ilkivfindeisen2003state B., eds. *Selected Topics on Constrained and Nonlinear Control*STU Bratislava - NTNU Trondheim. 2011 (pp. 187–239).
- Findeisen R, Imsland L, Allgöwer F, Foss BA. State and Output Feedback Nonlinear Model Predictive Control: An Overview. *European Journal of Control* 2003; 9(2–3): 190–206. doi: 10.3166/ejc.9.190-206
- Allgöwer F, Badgwell TA, Qin JS, Rawlings JB, Wright SJ. Nonlinear Predictive Control and Moving Horizon Estimation — An Introductory Overview. In: Frank PM., ed. Advances in ControlSpringer. 1999 (pp. 391–449)
- 67. Wan EA, Merwe v. dR. The Unscented Kalman Filter for Nonlinear Estimation. In: Proceedings of the IEEE 2000 Adaptive Systems for Signal Processing, Communications, and Control Symposium (Cat. No.00EX373). IEEE. ; 2000: 153–158
- 68. Domahidi A, Jerez J. FORCES Professional. Embotech AG; 2014–2019. https://embotech.com/FORCES-Pro.
- 69. Zometa P, Kögel M, Faulwasser T, Findeisen R. Implementation aspects of model predictive control for embedded systems. In: IEEE. ; 2012: 1205–1210.
- Kögel M, Findeisen R. Fast predictive control of linear systems combining Nesterov's gradient method and the method of multipliers. In: IEEE.; 2011: 501–506.
- 71. Liniger A, Domahidi A, Morari M. Optimization-based autonomous racing of 1:43 scale RC cars. *Optimal Control Applications and Methods* 2015; 36(5): 628-647. doi: 10.1002/oca.2123
- 72. Bakker E, Nyborg L, Pacejka HB. Tyre Modelling for Use in Vehicle Dynamics Studies. *SAE Transactions* 1987: 190–204. doi: 10.4271/870421

- Matschek J, Bethge J, Soliman M, Elsayed B, Findeisen R. Constrained reference learning for continuous-time model predictive tracking control of autonomous systems. *IFAC-PapersOnLine* 2021; 54(6): 329–334. 7th IFAC Conference on Nonlinear Model Predictive Control NMPC 2021doi: 10.1016/j.ifacol.2021.08.565
- Alessio A, Bemporad A. A Survey on Explicit Model Predictive Control. In: Magni L, Raimondo DM, Allgöwer F., eds. Nonlinear Model Predictive ControlSpringer. 2009 (pp. 345–369)
- 75. Besselmann T, Lofberg J, Morari M. Explicit MPC for LPV Systems: Stability and Optimality. *IEEE Transactions on Automatic Control* 2012; 57(9): 2322–2332. doi: 10.1109/TAC.2012.2187400
- Parisini T, Zoppoli R. A receding-horizon regulator for nonlinear systems and a neural approximation. *Automatica* 1995; 31(10): 1443–1451. doi: 10.1016/0005-1098(95)00044-W
- Karg B, Lucia S. Efficient Representation and Approximation of Model Predictive Control Laws via Deep Learning. *IEEE Transactions on Cybernetics* 2020; 50(9): 3866–3878. doi: 10.1109/TCYB.2020.2999556
- 78. Maddalena E, da S. Moraes C, Waltrich G, Jones C. A Neural Network Architecture to Learn Explicit MPC Controllers from Data. *IFAC-PapersOnLine* 2020; 53(2): 11362–11367. 21st IFAC World Congressdoi: 10.1016/j.ifacol.2020.12.546
- 79. Cao Y, Gopaluni RB. Deep Neural Network Approximation of Nonlinear Model Predictive Control. *IFAC-PapersOnLine* 2020; 53(2): 11319–11324. 21st IFAC World Congressdoi: 10.1016/j.ifacol.2020.12.538
- Chen S, Saulnier K, Atanasov N, et al. Approximating Explicit Model Predictive Control Using Constrained Neural Networks. In: 2018 Annual American Control Conference (ACC). IEEE. ; 2018: 1520–1527
- Csekő LH, Kvasnica M, Lantos B. Explicit MPC-Based RBF Neural Network Controller Design With Discrete-Time Actual Kalman Filter for Semiactive Suspension. *IEEE Transactions on Control Systems Technology* 2015; 23(5): 1736–1753. doi: 10.1109/TCST.2014.2382571
- Pon Kumar SS, Tulsyan A, Gopaluni B, Loewen P. A Deep Learning Architecture for Predictive Control. *IFAC-PapersOnLine* 2018; 51(18): 512–517. 10th IFAC Symposium on Advanced Control of Chemical Processes ADCHEM 2018doi: 10.1016/j.ifacol.2018.09.373
- 83. Arduino LLC . Arduino BLE 33.; 2022. https://store.arduino.cc/products/arduino-nano-33-ble.
- Mayne D, Seron M, Raković S. Robust model predictive control of constrained linear systems with bounded disturbances. *Automatica* 2005; 41(2): 219-224. doi: 10.1016/j.automatica.2004.08.019
- Bethge J, Morabito B, Matschek J, Findeisen R. Multi-Mode Learning Supported Model Predictive Control with Guarantees. *IFAC-PapersOnLine* 2018; 51(20): 517–522. 6th IFAC Conference on Nonlinear Model Predictive Control NMPC 2018doi: 10.1016/j.ifacol.2018.11.037
- Morabito B, Kienle A, Findeisen R, Carius L. Multi-mode Model Predictive Control and Estimation for Uncertain Biotechnological Processes. *IFAC-PapersOnLine* 2019; 52(1): 709–714. 12th IFAC Symposium on Dynamics and Control of Process Systems, including Biosystems DYCOPS 2019doi: 10.1016/j.ifacol.2019.06.146
- Kallies C, Ibrahim M, Findeisen R. Approximated Constrained Optimal Control subject to Variable Parameters. *IFAC-PapersOnLine* 2020; 53(2): 9310–9315. 21st IFAC World Congressdoi: 10.1016/j.ifacol.2020.12.2385
- Kallies C, Ibrahim M, Findeisen R. Fallback Approximated Constrained Optimal Output Feedback Control Under Variable Parameters. In: CONTROLO 2020. Springer. ; 2021: 404–414
- Kallies C, Ibrahim M, Findeisen R. Continuous-Time Approximated Parametric Output-Feedback Nonlinear Model Predictive Control. *IFAC-PapersOnLine* 2021; 54(6): 251–256. 7th IFAC Conference on Nonlinear Model Predictive Control NMPC 2021doi: 10.1016/j.ifacol.2021.08.553