Computing Optimal Location of Microphone for Improved Speech Recognition

Karan Nathwani Department of Electrical Engg IIT Jammu, India Email: karan.nathwani@iitjammu.ac.in Email: 2020pee1035@iitjammu.ac.in

Bhavya Dixit Department of Electrical Engg IIT Jammu, India

Sunil Kumar Kopparapu **TCS** Research Tata Consultancy Services Limited, India Email: sunilkumar.kopparapu@tcs.com

Abstract-It was shown in our earlier work that the measurement error in the microphone position affected the room impulse response (RIR) which in turn affected the single-channel close microphone [1] and multi-channel distant microphone [2] speech recognition. In this paper, as an extension, we systematically study to identify the optimal location of the microphone, given an approximate and hence erroneous location of the microphone in 3D space. The primary idea is to use Monte-Carlo technique to generate a large number of random microphone positions around the erroneous microphone position and select the microphone position that results in the best performance of a general purpose automatic speech recognition (gp-asr). We experiment with clean and noisy speech and show that the optimal location of the microphone is unique and is affected by noise.

I. INTRODUCTION

In the last few decades, the paradigm has been shifted to address the practical scenario that degrades the performance of a general purpose automatic speech recognition (gp-asr) system. One of the common scenarios is the location of microphones that get disturbed during routine maintenance or due to human interventions [3], [4]. As a result of the disturbance in the microphone location (and hence erroneous), the room impulse response (RIR) is impacted; the correct (or actual) location of the microphone is desired to obtain the exact RIR which in turn has an impact on the performance of a gp-asr.

Smart Speakers (SS) have become a very popular commercial gadget which gives the flexibility to transact using voice based queries. The user-experience of a SS depends on its ability to understand the spoken query which significantly depends on the performance of a gp-asr engine, an important part of ss pipeline. Consequently, the correct position of the microphone mounted on a SS is crucial in computing the RIR [5]. It is well known that the quality [6], [7], [8] and intelligibility [9], [10], [11] of the speech signal at the microphone is affected by RIR. This results in degradation of the performance of the gp-asr[12], [13]. In a nutshell, an error in the exact location of the microphone, leads to an error in computing the RIR which inturn leads to poor performance of gp-asr [1], [2].

In literature, some attempts have been made in estimating the RIR's in single channel scenario by assuming the actual microphone position is known a priori. A maximum a posteriori (MAP) estimation of RIR has been attempted by [14] for a single microphone scenario. The inverse filtering of RIR has also been carried out in [15] which maximizes the skewness of linear predictive (LP) residual. This method exploits the adaptive gradient descent method for the computation of inverse filtering of RIR. Subsequently, [16] tried to utilize the LP residual cepstrum for the de-reverberation task. More recently, [17]proposed a joint noise cancellation and dereverberation approach using deep priors by focusing on the noisy estimate of RIR. The sparsely estimated RIR study in [18] has also been used as a regularization parameter in nonnegative matrix factorization (NMF) framework for speech dereverberation. The above attempts assume the availability of exact location of microphone position while computation RIR. However finding the optimal position of the microphone after displacement from its original known location has been less explored.

In related work, a few studies have concentrated on identifying the optimal microphone position assuming the availability of knowledge of inter intensity difference and inter time difference from different microphones [19], [20], [21]. An analytical model of location errors using delay and sum beam-forming is studied in [3]. The delay and sum beamforming is replaced by minimum variance distortionless response (MVDR) beamforming in [22], [23] for noise reduction tasks using an optimal subset of microphones array. While a microphone array configurations are beneficial compared to single microphone in more practical scenario [24], [25] the single microphone case is more challenging because of the unavailability of cues like, direction-of-arrival which makes identifying the location of microphone non-trivial [26], [4]. To the best of the author's knowledge, no attempt has been made in finding the optimal microphone location when a single microphone scenario is considered.

In this paper, we focus on identifying the exact location of the (displaced) microphone, given an approximate or erroneous location of the microphone. The primary idea is to use Monte-Carlo technique to generate a distribution of random microphone positions around the known but erroneous microphone position and then identify that microphone position that results in the best performance of the gp-asr. The rest of the paper is organized as follows, in Section II we formulate the problem and conduct extensive experiments in Section III and analyze the findings. We conclude in Section IV.

II. PROBLEM FORMULATION

Let us say (x_m, y_m, z_m) is the exact location of the microphone, however due to an error in measurement of the location of the microphone, we are given the location of the microphone as being, say $(x_m^\epsilon, y_m^\epsilon, z_m^\epsilon).$ If we were to use $(x_m^\epsilon, y_m^\epsilon, z_m^\epsilon)$ to compute the room impulse response (RIR), say $h^{\epsilon}(t)$, then there is a degradation in both the performance of an automatic speech recognition (qp-asr) engine and also the intelligibility of speech as elaborated in [1]. In this paper, we try to find the exact (or optimal) location of the microphone, (x_m^*, y_m^*, z_m^*) given the inexact location of the microphone, namely $(x_m^{\epsilon}, y_m^{\epsilon}, z_m^{\epsilon})$.

Given the inexact location of the microphone, find the exact or optimal location of the microphone, which results in the best performance of a gp-asr or equivalently results in the least character error rate (cer).

Let (x_m, y_m, z_m) and (x_s, y_s, z_s) be the location of the microphone and the speaker respectively, u(t) be the utterance spoken by the speaker, and u_{txt} be the text that is spoken to produce u(t). The output of the microphone is given by

$$y(t) = h(t) * u(t) + n(t)$$
 (1)

where h(t) is the RIR which depends on the location of the speaker and the microphone position (see [1]) and n(t) is the ambient environmental noise. Let gp-asr be an ASR engine which converts a given utterance into text, namely,

$$y_{txt} = gp-asr(y(t)). \tag{2}$$

Now we compute the performance of the ASR by computing the edit distance [27] D between the two text string, namely, u_{txt} (ground truth) and y_{txt} (gp-asr output), namely,

$$\operatorname{cer}((x_m, y_m, z_m)) = D(u_{txt}, y_{txt}). \tag{3}$$

Let us assume that the actual position (x_m, y_m, z_m) is within a radial distance γ from the measured location $(x_m^{\epsilon}, y_m^{\epsilon}, z_m^{\epsilon})$, namely,

$$\sqrt{(x_m - x_m^{\epsilon})^2 + (y_m - y_m^{\epsilon})^2 + (z_m - z_m^{\epsilon})^2} \le \gamma \quad (4)$$

We use Monte Carlo method [28] to generate (x_m^i, y_m^i, z_m^i) such that it is within a radius of γ from the known inexact microphone location $(x_m^\epsilon, y_m^\epsilon, z_m^\epsilon).$ We use (x_m^i, y_m^i, z_m^i) to compute RIR, $h^{i}(t)$ and obtain $y^{i}(t) = h^{i}(t) * u(t) + n(t)$. The output of the ASR $y_{txt}^i = gp-asr(y^i(t))$ is used to compute $cer(i) = D(u_{txt}, y_{txt}^i)$. The (x_m^i, y_m^i, z_m^i) value for which cer(i) is minimum determines the optimal location of the microphone. Mathematically,

$$(x_m^*, y_m^*, z_m^*) = \min_{(x_m^i, y_m^i, z_m^i)} \operatorname{cer}(i)$$
(5)

Note that (x_m^i, y_m^i, z_m^i) is constrained to be radially within γ distance of $(x_m^{\epsilon}, y_m^{\epsilon}, z_m^{\epsilon})$ (Details in Algorithm 1).

Algorithm 1 Computing Optimal position of microphone

1: Given $N,\gamma,(x_m^{\epsilon},y_m^{\epsilon},z_m^{\epsilon}),u(t),u_{txt},n(t),\text{gp-asr,cer}$ 2: Output: (x_m^*, y_m^*, z_m^*) 3: for $i \leq N$ do $(x_m^i, y_m^i, z_m^i) = \operatorname{Gen}(\gamma, (x_m^\epsilon, y_m^\epsilon, z_m^\epsilon))$ 4: Compute $h^i(t)$ ⊳ See [1] 5: $y^i(t) = h^i(t) * u(t) + n(t)$ 6: $y_{txt}^i = gp-asr(y^i(t))$ 7: $cer(i) = D(u_{txt}, y_{txt}^i)$ 8: 9: end for 10: $(x_m^*, y_m^*, z_m^*) = \min \operatorname{cer}(i)$ 11: 12: function $\text{GEN}(\gamma, (x_m^{\epsilon}, y_m^{\epsilon}, z_m^{\epsilon})) \triangleright \text{Monte Carlo Method}$ $(x_m^i, y_m^i, z_m^i) = (x_m^\epsilon, y_m^\epsilon, z_m^\epsilon) + \mathbf{N}(0, \gamma^2)$ 13: $\stackrel{\text{min}}{\triangleright} \mathbf{N}(0, \gamma^2) = (N(0, \gamma^2), N(0, \gamma^2), N(0, \gamma^2))$ $> N(0, \gamma^2) \text{ is } 0 \text{ mean Gaussian with variance } \gamma^2$ $D = \sqrt{(x_m^i - x_m^\epsilon)^2 + (y_m^i - y_m^\epsilon)^2 + (z_m^i - z_m^\epsilon)^2}$ while $D \le \gamma$ do 14: 15: $(x_m^i, \overline{y_m^i}, z_m^i) = (x_m^\epsilon, y_m^\epsilon, z_m^\epsilon) + \mathbf{N}(0, \gamma^2)$ 16: end while 17: return (x_m^i, y_m^i, z_m^i) 18: end function

III. EXPERIMENTAL RESULTS

A. Experimental Setup

We used the office room (L212) dimensions $(7.5 \times 4.6 \times$ $(3.1)m^3$ mentioned in [5] for all our experiments. For each $\gamma = 0.02, 0.1, 0.5, 1.0, 1.5$ we generated 100 microphone locations, so in all we had in all 500 different locations of the microphone (Figure 1 shows the location of the microphone from the inexact location of the microphone at (1, 2, 3) which we used in our experiments. For each of the 500 microphone positions, we took 100 utterances (u(t)) from LibreSpeechdev [29] picked at random and for each utterance we computed (y(t)) using the microphone position to compute the

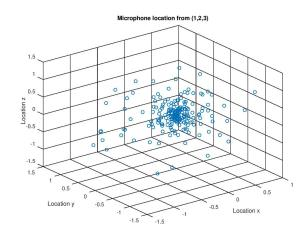
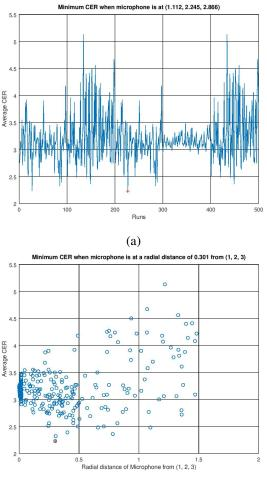


Fig. 1. Microphone locations (using $\gamma = 0.02, 0.1, 0.5, 1.0, 1.5$) used in our simulations. A total of 500 locations.



(b)

Fig. 2. Average cer over 100 utterances for 500 different microphone positions. The optimal microphone location marked in red produces the minimum average cer (= 2.23).

h. We then converted y(t) into alphabets using a transformer based speech to alphabet recognition engine [30] and finally computed the cer for each utterance. We averaged the cer across the 100 utterances.

B. Optimal Microphone Position in the absence of Noise

Figure 2(a) shows the average cer for each of the 500 microphone positions. The least average cer is obtained for the microphone position, (1.11, 2.24, 2.86) which is marked in red in Figures 1, and 2. Figure 2(b) shows the radial distance between the microphone location from (1, 2, 3) and the corresponding average cer for that position over 100 utterances. The optimal microphone position, producing the least average cer (= 2.23) is shown in red and is at a radial distance of 0.301 from (1, 2, 3). Note that there is no consistency between the average cer and radial distance of the microphone from (1, 2, 3) and this is one of the reasons why a *closed form solution to obtain the optimal position of microphone locations eludes us*. Note that while there is an observable increase in average cer with increasing radial

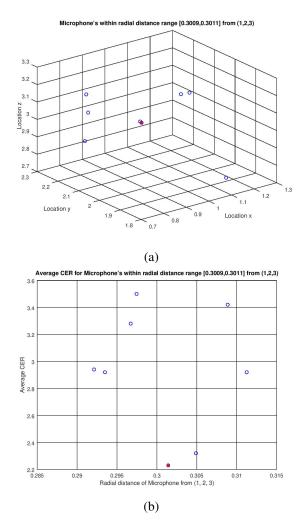


Fig. 3. (a) Microphone positions within a distance of ± 0.0001 from the optimal microphone position (in red). (b) Average cer associated with the microphone positions in (a).

distance of the microphone but for a given average cer one can find the radial distance of the microphone can range from 0 to 1.5.

We wanted to observe if all microphone positions which were radially at the same distance as the optimal microphone position resulted in similar average cer. Since there were no microphone location exactly with $\gamma = 0.301$, we identified all microphone locations which were within ± 0.0001 from the optimal microphone position. Figure 3(a) shows the location of all the microphones (among the 500 microphone locations) which were within ± 0.0001 from the optimal location of the microphone (radial distance 0.301) marked in red. As seen in Figure 3, even if the microphones are close (bounded within ± 0.0001) to the optimal location of the microphone, the average cer shows no such bound (see Figure 3(b)). This again establishes the fact that there is no association between the microphone location and the average cer to warrant an analytical solution to find the optimal location of the microphone.

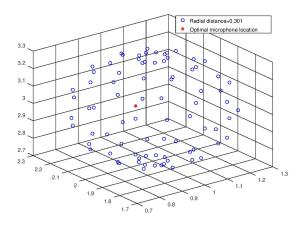


Fig. 4. Microphone position at the radial distance of 0.301 from (1, 2, 3). The optimal location of the microphone is marked with a red star.

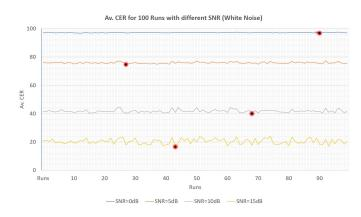


Fig. 5. Average cer for 100 runs for varying SNRs in Additive White Gaussian Noise (AWGN).

To ascertain more concretely if this was true, we choose an additional 100 microphone locations which were *exactly* at a radial distance of 0.301 (see Figure 4). The minimum average cer for 100 utterances for each of the 100 microphone locations was 2.37 (higher than that 2.23 obtained for the identified optimal location of microphone). This shows that it is not sufficient for the microphones to be a particular radial distance but the *actual* location in the 3D space is crucial.

C. Optimal Microphone Position in the presence of Noise

In the next set of experiments, we introduced two kinds of noise, namely, (a) additive white Gaussian noise and (b) real *home* environment noise [31] in (1) such that the resulting signal had an SNR of 0, 5, 10, 15 dB.

As seen in Figure 5, for Gaussian additive noise, the average cer increases with higher amount of noise (i. e lower the SNRs). Note that the average cer is at about 20, 40, 70, 90 for noise levels 15, 10, 5, 0 dB respectively. Also the number of Runs for which the average cer is minimum are at 44, 69, 28, 91 for noise levels 15, 10, 5, 0 dB respectively. It is marked by a red circle in Figure 5. Further, it may be noted

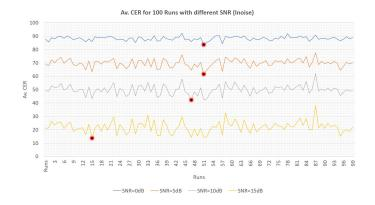


Fig. 6. Average cer for 100 runs for varying SNR in iNoise (HOME) Noise.

TABLE I OPTIMAL POSITION OF MICROPHONE (x, y, z) FOR VARYING SNR SIGNALS. NOTE THAT THE OPTIMAL POSITION OF THE MICROPHONE IS ONE THAT PRODUCES THE MINIMUM AVERAGE cer.

	Optimal microphone position		
SNR	x_m^*	y_m^*	z_m^*
0 dB	1.0017	1.9992	2.9969
5 dB	0.99825	2.00130	2.99950
10 dB	0.99827	1.99910	2.99810
15 dB	0.99765	1.99980	3.00170

that the optimal position (see Table I) of the microphone for different SNR is different.

We further used realistic noise to check the optimal position of the microphone. To perform this experiment, we took "HOME environment" noise from "iNoise database" [31]. The average cer results are reported in Fig. 6. We found similar observations for HOME environment noise as well. With an increase in the SNR level, the average cer decreases as observed for AWGN noise in Figure 5. However, the average cerfor AWGN noise is more or less flat for different runs unlike the realistic iNoise (HOME) conditions. Moreover, the average cer is minimum at 52, 52, 48, and 16 number of runs at SNR 15, 10, 5, and 0 dB respectively and marked in red circle in Figure 6. Note that the optimal position (see Table II) of the microphone for different SNR's is also different for iNoise (HOME) in comparison to the AWGN noise. It may again reiterated that the optimal position of the microphone is obtained that produces the minimum average cerfor each SNRs.

TABLE II Optimal position of microphone (x, y, z) for varying SNR signals on iNoise (HOME) noisy environment.

	Optimal microphone position		
SNR	x_m^*	y_m^*	z_m^*
0 dB	1.9713	2.3133	3.3930
5 dB	1.9713	2.3133	3.3930
10 dB	1.7906	2.7740	3.3386
15 dB	1.1247	1.7584	2.7210

This clearly illustrates the need of running Algorithm 1 separately for each noisy condition. This is due to the fact

that the optimal position varies with the noise and SNR level. Further, it is demonstrating again that there is no easy way to identify the optimal location of the microphone analytically.

IV. CONCLUSIONS

In this paper, we focused on studying if we could identify the true (or optimal) position of a microphone which might have been displaced in a single speaker, single microphone setup. We used Monte-Carlo simulation to randomly select 500 possible microphone positions and then used each microphone location to generate RIR and the speech at that microphone location for 100 different utterances. The generated speech was transcribed using a transformer based speech to alphabet converter (used in [2] and [1]). For each of the microphone locations, we computed cer and selected that microphone position which produced the minimum cer (5) over all the 100 utterances. The main contribution of the paper is in the experimental approach to identify the optimal location of the microphone. While we were keen on developing an analytical expression based on (5), it turns out that it might not be possible, given no strong correlation between the different microphone locations and the average cer. In summary, we identified the optimal location of the microphone, given the room size and speaker location. We used the average minimum cer as the metric to find the best position of the microphone. We further showed that the optimal position of the microphone varies with the noise and SNR level of the signal as well.

REFERENCES

- A. Raikar, K. Nathwani, A. Panda, and S. K. Kopparapu, "Effect of Microphone Position Measurement Error on RIR and its Impact on Speech Intelligibility and Quality," in *Proc. Interspeech*, 2020, pp. 5056– 5060.
- [2] K. Nathwani and S. K. Kopparapu, "Impact of microphone position measurement error on multi channel distant speech recognition & intelligibility," in 18th International Conference on Natural Language Processing (ICON), NIT Silchar, India, 2021.
- [3] A. Muthukumarasamy, "Impact of microphone positional errors on speech intelligibility," Master's thesis, University of Kentucky Master's Theses, Lexington, Kentucky, 2009, masters Thesis 602.
- [4] J. M. Sachar, H. F. Silverman, and W. R. Patterson, "Position calibration of large-aperture microphone arrays," in *IEEE International Conference* on Acoustics, Speech, and Signal Processing, vol. 2, 2002, pp. II–1797.
- [5] I. Szöke, M. Skácel, L. Mošner, J. Paliesek, and J. H. Černocký, "Building and evaluation of a real room impulse response dataset," *IEEE Journal of Selected Topics in Signal Processing*, vol. 13, no. 4, pp. 863– 876, 2019.
- [6] S. Duangpummet, J. Karnjana, W. Kongprawechnon, and M. Unoki, "Blind estimation of speech transmission index and room acoustic parameters based on the extended model of room impulse response," *Elsevier,Applied Acoustics*, vol. 185, p. 108372, 2022.
- [7] M. Chen and C.-M. Lee, "De-noising process in room impulse response with generalized spectral subtraction," *Applied Sciences*, vol. 11, no. 15, p. 6858, 2021.
- [8] Y. Wei, K. Zhang, D. Wu, and Z. Hu, "Exploring conventional enhancement and separation methods for multi-speech enhancement in indoor environments," *Wiley Online Library, Cognitive Computation and Systems*, 2021.
- [9] K. Nathwani, G. Richard, B. David, P. Prablanc, and V. Roussarie, "Speech intelligibility improvement in car noise environment by voice transformation," *Elsevier, Speech Communication*, vol. 91, pp. 17–27, 2017.

- [10] K. Nathwani, M. Daniel, G. Richard, B. David, and V. Roussarie, "Formant shifting for speech intelligibility improvement in car noise environment," in *IEEE International Conference on Acoustics, Speech* and Signal Processing (ICASSP), 2016, pp. 5375–5379.
- [11] R. Biswas, K. Nathwani, and V. Abrol, "Transfer learning for speech intelligibility improvement in noisy environments," *Proc. Interspeech* 2021, pp. 176–180, 2021.
- [12] P. A. Naylor and N. D. Gaubitch, *Speech Dereverberation*. Springer Science & Business Media, 2010.
- [13] S. Karpagavalli and E. Chandra, "A review on automatic speech recognition architecture and approaches," *International Journal of Signal Processing, Image Processing and Pattern Recognition*, vol. 9, no. 4, pp. 393–404, 2016.
- [14] D. Florencio and Z. Zhang, "Maximum a posteriori estimation of room impulse responses," in 2015 IEEE International Conference on Acoustics, Speech and Signal Processing (ICASSP), 2015, pp. 728–732.
- [15] S. Mosayyebpour, A. Sayyadiyan, M. Zareian, and A. Shahbazi, "Single channel inverse filtering of room impulse response by maximizing skewness of lp residual," in *IEEE International Conference on Signal Acquisition and Processing*, 2010, pp. 130–134.
- [16] H. Padaki, K. Nathwani, and R. M. Hegde, "Single channel speech dereverberation using the lp residual cepstrum," in 2013 National Conference on Communications (NCC), 2013, pp. 1–5.
- [17] A. Raikar, S. Basu, and R. M. Hegde, "Single channel joint speech dereverberation and denoising using deep priors," in *IEEE Global Conference on Signal and Information Processing (GlobalSIP)*, 2018, pp. 216–220.
- [18] N. Mohanan, R. Velmurugan, and P. Rao, "Speech dereverberation using nmf with regularized room impulse response," in *IEEE International Conference on Acoustics, Speech and Signal Processing (ICASSP)*, 2017, pp. 4955–4959.
- [19] Y. Huang and J. Benesty, "A class of frequency-domain adaptive approaches to blind multichannel identification," *IEEE Transactions on* signal processing, vol. 51, no. 1, pp. 11–24, 2003.
- [20] M. Juhlin and A. Jakobsson, "Optimal microphone placement for localizing tonal sound sources," in *IEEE 28th European Signal Processing Conference (EUSIPCO)*, 2021, pp. 236–240.
- [21] C. Jiang, Z. Chen, R. Su, and Y. C. Soh, "Group greedy method for sensor placement," *IEEE Transactions on Signal Processing*, vol. 67, no. 9, pp. 2249–2262, 2019.
- [22] J. Zhang, S. P. Chepuri, R. C. Hendriks, and R. Heusdens, "Microphone subset selection for mvdr beamformer based noise reduction," *IEEE/ACM Transactions on Audio, Speech, and Language Processing*, vol. 26, no. 3, pp. 550–563, 2017.
- [23] K. Nathwani and R. M. Hegde, "Speech dereverberation in multisource environment using lcmv filter," in *IEEE International Symposium on Signal Processing and Information Technology (ISSPIT)*, 2014, pp. 000 404–000 409.
- [24] K. Nathwani, H. Padaki, and R. M. Hegde, "Multi channel reverberant speech enhancement using LP residual cepstrum," in *Asilomar Confer*ence on Signals, Systems and Computers, 2013, pp. 555–559.
- [25] P. Stoica, Zhisong Wang, and Jian Li, "Robust capon beamforming," in IEEE Asilomar Conference on Signals, Systems and Computers, 2002, pp. 876–880.
- [26] J. M. Sachar, H. F. Silverman, and W. R. Patterson, "Microphone position and gain calibration for a large-aperture microphone array," *IEEE Transactions on Speech and Audio Processing*, vol. 13, no. 1, pp. 42–52, 2004.
- [27] G. Navarro, "A guided tour to approximate string matching," vol. 33, no. 1, p. 31–88, Mar. 2001.
- [28] Wikipedia contributors, "Monte carlo method Wikipedia, the free encyclopedia," 2021. [Online]. Available: https://en.wikipedia.org/w/ index.php?title=Monte_Carlo_method&oldid=1043540175
- [29] OpenSLR, "Librispeech ASR corpus," Feb 2021. [Online]. Available: https://www.openslr.org/resources/12/dev-clean.tar.gz
- [30] Hugging Face Team, "wav2vec2." [Online]. Available: https: //huggingface.co/transformers/model_doc/wav2vec2.html
- [31] S. K. Kopparapu, I. Sheikh, and V. K. Thanneeru, "inoise indian noise database," 2020. [Online]. Available: https://dx.doi.org/10.21227/ w3xm-jn45