Spectral Projected Subgradient Method for Nonsmooth Convex Optimization Problems

Nataša Krejić, Nataša Krklec Jerinkić, [†]Tijana Ostojić [‡]

August 8, 2022

Abstract

We consider constrained optimization problems with a nonsmooth objective function in the form of mathematical expectation. The Sample Average Approximation (SAA) is used to estimate the objective function and variable sample size strategy is employed. The proposed algorithm combines an SAA subgradient with the spectral coefficient in order to provide a suitable direction which improves the performance of the first order method as shown by numerical results. The step sizes are chosen from the predefined interval and the almost sure convergence of the method is proved under the standard assumptions in stochastic environment. To enhance the performance of the proposed algorithm, we further specify the choice of the step size by introducing an Armijo-like procedure adapted to this framework. Considering the computational cost on machine learning problems, we conclude that the line search improves the performance significantly. Numerical experiments conducted on finite sum problems also reveal that the variable sample strategy outperforms the full sample approach.

Key words: Nonsmooth Optimization, Subgradient, Spectral Projected Gradient Methods, Sample Average Approximation, Variable Sample Size Methods, Line Search.

1 Introduction

We consider the following constrained optimization problem

$$\min_{x \in \Omega} f(x) = E(F(x,\xi)), \tag{1}$$

^{*}Department of Mathematics and Informatics, Faculty of Sciences, University of Novi Sad, Trg Dositeja Obradovića 4, 21000 Novi Sad, Serbia. e-mail: natasak@uns.ac.rs

[†]Department of Mathematics and Informatics, Faculty of Sciences, University of Novi Sad, Trg Dositeja Obradovića 4, 21000 Novi Sad, Serbia. e-mail: natasa.krklec@dmi.uns.ac.rs

[‡]Department of Fundamental Sciences, Faculty of Technical Sciences, University of Novi Sad, Trg Dositeja Obradovića 6, 21000 Novi Sad, Serbia. e-mail: tijana.ostojic@uns.ac.rs

where $\Omega \subset \mathbb{R}^n$ is a convex, closed set, $F : \mathbb{R}^n \times \mathbb{R}^m \to \mathbb{R}$ is continuous and convex function with respect to x, bounded from below, $\xi : \mathcal{A} \to \mathbb{R}^m$ is random vector and $(\mathcal{A}, \mathcal{F}, P)$ is a probability space. Notice that F is locally Lipschitz as a consequence of convexity, [2], but possibly nonsmooth. The importance of the stochastic optimization problem arising from various scientific fields generated a large amount of literature in the recent years. Due to difficulty in computing the mathematical expectation in general, the common approach is to approximate the original objective function f(x) by applying the Sample Average Approximation (SAA) function

$$f_{\mathcal{N}}(x) = \frac{1}{N} \sum_{i \in \mathcal{N}} f_i(x), \qquad (2)$$

where $f_i(x) = F(x, \xi_i)$ and $N = |\mathcal{N}|$ determines the size of a sample used for approximation. The sample vectors $\xi_i, i \in \mathcal{N}$ are assumed to be independent and identically distributed (i.i.d.).

The sample size N determines the precision of the approximation, but it also influences the computational cost. In order to achieve the a.s. convergence, one needs to push the sample size to infinity in general. Even if the original problem is already in the SAA form, i.e., if we are dealing with finite sum problems, the costs of employing the full sample at each iteration can be large and thus the variable sample size (VSS) strategy is often applied. Finding a good way of varying the sample size as well as choosing a sample is a problem itself and it has been the subject of many research efforts (e.g. [3], [4], [13], [16]). Although this may affect the algorithm a lot, a suitable sample size strategy will not be the main concern of this paper. In order to prove a.s. convergence we assume here that the sample size tends to infinity and leave the problem of determining the optimal VSS strategy in this framework for future work.

In this paper we propose a framework for solving nonsmooth constrained optimization problem (1) assuming that the feasible set Ω is easy to project on (for example a box or ball in \mathbb{R}^n). This allows us to apply a method of the Spectral Projected Gradient type. The Spectral Projected Gradient (SPG) method, originally proposed in [6], is well known for its efficiency and simplicity and it has been widely used and developed as a solver of constrained optimization problems [5], [11], [16], [27]. The step length selection strategy in SPG method is crucial for faster convergence with respect to classical gradient projection methods because it involves second-order information related to the spectrum of the Hessian matrix. SPG methods for finite sums problem have been investigated in [5], [27]. In [27] they are used in combination with the stochastic gradient method and the convergence is proved assuming that the full gradient is calculated in every *m* iterations. In [5] the subsampled spectral gradient methods are analyzed and the effect of the choice of the spectral coefficient is investigated. In [11] the SPG direction is employed within Inexact Restoration framework to address nonlinear optimization problems with nonconvex constraints. The SPG methods for problems with continuously differentiable objective function given in form of mathematical expectation have been analyzed in [16].

Another important class of nonsmooth optimization methods are bundle methods, especially if accuracy in the solution and reliability are a concern (see [19], [23] and the references therein). The main idea of bundle methods is to make an approximation of the whole subdifferential of the objective function instead of using only one arbitrary subgradient at each point. The advantage of these methods compared to the classical subgradient methods is that they use more information about the local behavior of the function by approximating the subdifferential of the objective function with subgradients from previous iterations that form a bundle. A great number of bundle methods in combination with Newton-type methods [9] and the trust-region method [1] have been developed. The modification of bundle methods has been used for nonconvex problems [22], constrained problems [25] and multi-criteria problems [21], as well. The drawback of these methods is requirement of solving at least one quadratic programming subproblem in each iteration, which can be time-consuming, especially for large scale problems. Proximal bundle methods (see for example [8], [12] [20]) are based on the bundle methodology and have the ability to provide exact solutions even if most of the time the available information is inaccurate, unlike their forerunner variants. The proximal bundle method takes ideas from subgradient method and proximal method [15], [23]. First one can be seen as extension of gradient methods in smooth optimization and the second one is a variant of proximal point method, which minimizes the original function plus a quadratic part.

The method proposed in this paper is a subgradient method but differs from the existing ones in the literature in several ways. We propose a way to plug VSS-SPG ideas into the nonsmooth framework. Since the objective function may be nonsmooth, we have to use subgradients instead of gradients and thus we refer to the core algorithm as SPS - Spectral Projected Subgradient method. The spectral coefficient is calculated by employing consecutive subgradients of possibly different SAA functions and the safeguard which provides positive, bounded spectral coefficients is used. We prove a.s. convergence under the standard assumptions for stochastic environment. Moreover, in order to improve the performance of the algorithm, we also propose a line search variant of SPS named LS-SPS. By specifying the line search technique we ensure that LS-SPS falls into the SPS framework and thus the same convergence results hold. Although the descent property of the search direction is desirable, it is not necessary in each iteration to ensure the convergence result. The proposed line search is well defined and the a.s. convergence is achieved even if the search direction is not a descent one for the SAA function.

Although the proposed algorithms are constructed to cope with unbounded sample sizes, they can also be applied on finite sum problems and we devote a part of considerations to this important special class as well. Preliminary numerical results on machine learning problems modeled by Hinge Loss functions reveal several advantages of the proposed method: a) spectral method outperforms the plain subgradient method; b) VSS method reduces the costs of the full sample method when applicable; c) line search improves the behavior of the SPS method with predefined step size sequence.

Therefore, the main contributions of this work are the following:

- i) The stochastic SPG method is adapted to the nonsmooth framework;
- ii) The a.s. convergence of the proposed SPS method is proved under the standard assumptions;
- iii) The SPS is further upgraded by introducing a specific line search technique resulting in LS-SPS;
- iv) Numerical results on machine learning problems show the efficiency of the proposed method, especially LS-SPS.

This paper is structured as follows. Details of the proposed algorithm are presented in the next section. Section 3 deals with the convergence of the resulting algorithm and also introduces a line search algorithm. In Section 4 we provide some implementation details and discuss results of the relevant numerical experiments. We conclude in Section 5.

2 The Method

In this section, we describe the subsampled spectral projected subgradient framework algorithm for nonsmooth probems - SPS. For any given $z \in \mathbb{R}^n$, we denote by $P_{\Omega}(z)$ the orthogonal projection of z onto Ω . Throughout the paper \mathcal{N}_k denotes the sample used to approximate the objective function and N_k denotes its cardinality.

Algorithm 1: SPS

(Spectral Projected Subgradient Method for Nonsmooth Optimization)

- S0 Initialization. Given $N_0 \in \mathbb{N}$, $x_0 \in \Omega$, $0 < C_1 < 1 < C_2 < \infty$, $0 < \zeta \leq \overline{\zeta} < \infty$, $\zeta_0 \in [\zeta, \overline{\zeta}]$. Set k = 0.
- S1 Direction. Choose $\bar{g}_k \in \partial f_{\mathcal{N}_k}(x_k)$ and set $p_k = -\zeta_k \bar{g}_k$.
- S2 Step size. Choose $\alpha_k \in [C_1/k, C_2/k]$.
- S3 Main update. Set $x_{k+1} = P_{\Omega}(x_k + \alpha_k p_k)$ and $s_k = x_{k+1} x_k$.
- S4 Sample size update. Chose $N_{k+1} \in \mathbb{N}$.

S5 Spectral coefficient update. Calculate $y_k = g_{\mathcal{N}_k}(x_{k+1}) - \bar{g}_k$ where $g_{\mathcal{N}_k}(x_{k+1}) \in \partial f_{\mathcal{N}_k}(x_{k+1})$. Set $\zeta_{k+1} = \min\{\overline{\zeta}, \max\{\underline{\zeta}, \frac{s_k^T s_k}{s_k^T y_k}\}\}.$

S6 Set k := k + 1 and go to S1.

Let us now comment the algorithm above. In Step S1 we calculate the direction by choosing a subgradient of the SAA function $f_{\mathcal{N}_k}$ and taking the opposite direction multiplied by the spectral coefficient. Notice that the safeguard in Step S5 ensures that the negative subgradient direction is retained. However, this direction does not have to be descent for the function $f_{\mathcal{N}_k}$ since we take an arbitrary subgradient.

Within Step S2 we choose the step size α_k from the given interval. The constants C_1 and C_2 can be arbitrary small and large, respectively, allowing a wide range of feasible step sizes. This choice was motivated by the common assumption on the step size sequence in stochastic algorithms:

$$\sum_{k=1}^{\infty} \alpha_k^2 < \infty, \quad \sum_{k=1}^{\infty} \alpha_k = \infty.$$
(3)

Notice that the choice in S2 ensures that the sequence of step sizes of SPS algorithm satisfies (3). After finding the direction and the step size, we project the point $x_k + \alpha_k p_k$ onto the feasible set Ω and thus we retain feasibility in all the iterations of the algorithm.

In Step S4 we chose the sample size to be used in the subsequent iteration. In order to prove convergence result, we will assume that N_k tends to infinity or achieves and retains at the maximal sample size in the case of finite sums. So, the simplest way to ensure this is to increase the sample size at each iteration. However, we state this step in the most generic way to emphasize that other choices are feasible as well, including some adaptive strategies.

In Step S5 y_k is calculated as a difference of two subgradients of the same approximate function $f_{\mathcal{N}_k}$, but different approaches are feasible as well. For instance, one can use subgradients of different functions $y_k = g_{\mathcal{N}_{k+1}}(x_{k+1}) - g_{\mathcal{N}_k}(x_k)$. This can reduce the costs, especially if the sample is not cumulative, but also brings additional noise into the spectral coefficient since the subgradients are calculated for two different functions in general. However, if we have a finite sum problem and the full sample is reached, the cost of calculating the subgradient may be reduced to one subgradient per iteration since one can obviously take $\bar{g}_{k+1} = g_{\mathcal{N}_k}(x_{k+1})$. In general, another choice could be $y_k = g_{\mathcal{N}_{k+1}}(x_{k+1}) - g_{\mathcal{N}_{k+1}}(x_k)$. This reduces the influence of a noise and usually provides better approximation of the spectral coefficient of the true objective function, but it requires additional evaluations. Although the choice of y_k was addressed in the literature (see [5] for example), in general it remains an open question which requires thorough analysis before drawing the final conclusions. It is important to point out that the choice

of y_k does not affect the convergence analysis and the theoretical results obtained in next section, but it may affect the algorithm's performance significantly.

3 Convergence

In this section we analyze conditions needed for a.s. convergence of the SPS algorithm. A standard assumptions for stochastic environment is stated below. Recall that samples are assumed to be i.i.d.

Assumption A 1. Assume that $f_i(x) = F(x, \xi_i)$, i = 1, 2, ..., are continuous, convex and bounded from below with a constant C. Moreover, assume that the function F is dominated by a P-integrable function on any compact subset of \mathbb{R}^n .

Notice that Assumption A1 implies that f is convex and continuous function as well as $f_{\mathcal{N}}$ for any given N. Moreover, the Uniform Law of Large Numbers (ULLN) implies that $f_{\mathcal{N}}(x)$ as converges uniformly to f(x)on any compact subset $S \subseteq \mathbb{R}^n$ (see Theorem 7.48 in [26] for instance), i.e.,

$$\lim_{N \to \infty} \sup_{x \in S} |f_N(x) - f(x)| = 0 \quad \text{a.s.}$$
(4)

Also notice that (4) holds trivially if the sample is finite and the full sample is eventually achieved and retained.

The main result, a.s. convergence of Algorithm SPS, is stated in the following theorem. We assume that the feasible set is compact, although this assumption may be relaxed as we will show in the sequel. Moreover, recall that the convexity implies that the functions f_i are locally Lipschitz continuous and thus for every x and i there exists $L_i(x)$ such that for all $g \in \partial f_i(x)$ there holds $||g|| \leq L_i(x)$. However, since there can be infinitely many functions f_i in general we assume that the chosen subgradients are uniformly bounded. This may be accomplished by scaling the subgradient by its norm for instance. Let X^* and f^* be the set of solutions and the optimal value of problem (1), respectively. The convergence result is as follows.

Theorem 3.1. Suppose that Assumption A1 holds and $\{x_k\}$ is a sequence generated by Algorithm SPS where $N_k \to \infty$. Assume also that Ω is compact and convex and there exists G such that $||\bar{g}_k|| \leq G$ for all k. Then

$$\liminf_{k \to \infty} f(x_k) = f^* \quad a.s.. \tag{5}$$

Moreover,

$$\lim_{k \to \infty} x_k = x^* \quad a.s. \tag{6}$$

for some $x^* \in X^*$, provided that $\sum_{k=0}^{\infty} e_k/k < \infty$, where $e_k := \max_{x \in \Omega} |f_{\mathcal{N}_k}(x) - f(x)|$.

Proof. Denote by \mathcal{W} the set of all possible sample paths of SPS algorithm. Suppose that (5) does not hold, i.e., $\liminf_{k\to\infty} f(x_k) = f^*$ does not happen with probability 1. In that case there exists a subset of sample paths $\tilde{\mathcal{W}} \subseteq \mathcal{W}$ such that $P(\tilde{\mathcal{W}}) > 0$ and for every $w \in \tilde{\mathcal{W}}$ there holds

$$\liminf_{k \to \infty} f(x_k(w)) > f^*,$$

i.e., there exists $\varepsilon(w) > 0$ small enough such that $f(x_k(w)) - f^* \ge 2\varepsilon(w)$ for all k. Since f is continuous on the feasible set Ω , there exists $\tilde{y}(w) \in \Omega$ such that $f(\tilde{y}(w)) = f^* + \varepsilon(w)$. This further implies

$$f(x_k(w)) - f(\tilde{y}(w)) = f(x_k(w)) - f^* - \varepsilon(w) \ge 2\varepsilon(w) - \varepsilon(w) = \varepsilon(w).$$

Let us take an arbitrary $w \in \tilde{\mathcal{W}}$. Denote $z_{k+1}(w) := x_k(w) + \alpha_k(w)p_k(w)$. Notice that nonexpansivity of orthogonal projection and the fact that $\tilde{y} \in \Omega$ together imply

$$||x_{k+1}(w) - \tilde{y}(w)|| = ||P_{\Omega}(z_{k+1}(w)) - P_{\Omega}(\tilde{y}(w))|| \le ||z_{k+1}(w) - \tilde{y}(w)||.$$
(7)

Furthermore, using the fact that \bar{g}_k is subgradient of the convex function $f_{\mathcal{N}_k}, \bar{g}_k \in \partial f_{\mathcal{N}_k}(x_k)$, we have $f_{\mathcal{N}_k}(x_k) - f_{\mathcal{N}_k}(\tilde{y}) \leq \bar{g}_k^T(x_k - \tilde{y})$ and dropping the w in order to facilitate the reading we obtain

$$\begin{aligned} ||z_{k+1} - \tilde{y}||^2 &= ||x_k + \alpha_k p_k - \tilde{y}||^2 = ||x_k - \alpha_k \zeta_k \overline{g}_k - \tilde{y}||^2 \\ &= ||x_k - \tilde{y}||^2 - 2\alpha_k \zeta_k \overline{g}_k^T (x_k - \tilde{y}) + \alpha_k^2 \zeta_k^2 ||\overline{g}_k||^2 \\ &\leq ||x_k - \tilde{y}||^2 + 2\alpha_k \zeta_k (f_{\mathcal{N}_k}(\tilde{y}) - f_{\mathcal{N}_k}(x_k)) + \alpha_k^2 \zeta_k^2 ||\overline{g}_k||^2 \\ &\leq ||x_k - \tilde{y}||^2 + 2\alpha_k \zeta_k (f(\tilde{y}) - f(x_k) + 2e_k) + \alpha_k^2 \zeta_k^2 ||\overline{g}_k||^2 \\ &\leq ||x_k - \tilde{y}||^2 - 2\alpha_k \zeta_k (f(x_k) - f(\tilde{y})) + 4e_k \alpha_k \overline{\zeta} + \alpha_k^2 \overline{\zeta}^2 G^2 \\ &\leq ||x_k - \tilde{y}||^2 - 2\alpha_k \underline{\zeta} \varepsilon + 4e_k \alpha_k \overline{\zeta} + \alpha_k^2 \overline{\zeta}^2 G^2 \\ &= ||x_k - \tilde{y}||^2 - \alpha_k \left(2\underline{\zeta}\varepsilon - 4e_k \overline{\zeta} - \alpha_k \overline{\zeta}^2 G^2\right). \end{aligned}$$

$$(8)$$

By ULLN we have $\lim_{k\to\infty} e_k = 0$ a.s., or more precisely, $\lim_{k\to\infty} e_k(w) = 0$ for almost every $w \in \mathcal{W}$. Since $P(\tilde{\mathcal{W}}) > 0$, there must exist a sample path $\tilde{w} \in \tilde{\mathcal{W}}$ such that

$$\lim_{k \to \infty} e_k(\tilde{w}) = 0.$$

This further implies the existence of $\tilde{k}(\tilde{w}) \in \mathbb{N}$ such that for all $k \geq \tilde{k}(\tilde{w})$ we have

$$\alpha_k(\tilde{w})\overline{\zeta}^2 G^2 + 4e_k(\tilde{w})\overline{\zeta} \le \varepsilon(\tilde{w})\underline{\zeta} \tag{9}$$

because step S2 of SPS algorithm implies that $\lim_{k\to\infty} \alpha_k = 0$ for any sample path. Furthermore, since (8) holds for all $w \in \tilde{\mathcal{W}}$ and thus for \tilde{w} as well, from (7)-(9) we obtain

$$\begin{aligned} ||x_{k+1}(\tilde{w}) - \tilde{y}(\tilde{w})||^2 &\leq ||x_k(\tilde{w}) - \tilde{y}(\tilde{w})||^2 \\ &- \alpha_k(\tilde{w}) \left(2\underline{\zeta}\varepsilon(\tilde{w}) - 4e_k(\tilde{w})\overline{\zeta} - \alpha_k(\tilde{w})\overline{\zeta}^2 G^2\right) \\ &= ||x_k(\tilde{w}) - \tilde{y}(\tilde{w})||^2 \\ &+ \alpha_k(\tilde{w}) \left(4e_k(\tilde{w})\overline{\zeta} + \alpha_k(\tilde{w})\overline{\zeta}^2 G^2 - 2\underline{\zeta}\varepsilon(\tilde{w})\right) \\ &\leq ||x_k(\tilde{w}) - \tilde{y}(\tilde{w})||^2 + \alpha_k(\tilde{w}) \left(\underline{\zeta}\varepsilon(\tilde{w}) - 2\underline{\zeta}\varepsilon(\tilde{w})\right) \\ &= ||x_k(\tilde{w}) - \tilde{y}(\tilde{w})||^2 - \alpha_k(\tilde{w})\underline{\zeta}\varepsilon(\tilde{w}). \end{aligned}$$

and

$$||x_{k+s}(\tilde{w}) - \tilde{y}(\tilde{w})||^2 \le ||x_k(\tilde{w}) - \tilde{y}(\tilde{w})||^2 - \varepsilon(\tilde{w}) \le \sum_{j=0}^{s-1} \alpha_j(\tilde{w})$$

Letting $s \to \infty$ yields a contradiction since $\sum_{k=0}^{\infty} \alpha_k \ge \sum_{k=0}^{\infty} C_1/k = \infty$ for any sample path and we conclude that (5) holds.

Now, let us prove (6) under the additional assumption $\sum_{k=0}^{\infty} e_k/k < \infty$. Notice that this assumption implies that $\sum_{k=0}^{\infty} \alpha_k e_k < \infty$ since $\alpha_k \leq C_2/k$. Since (5) holds, we know that

$$\liminf_{k \to \infty} f(x_k(w)) = f^*, \tag{10}$$

for almost every $w \in \mathcal{W}$. In other words, there exists $\overline{\mathcal{W}} \subseteq \mathcal{W}$ such that $P(\overline{\mathcal{W}}) = 1$ and (10) holds for all $w \in \overline{\mathcal{W}}$. Let us consider arbitrary $w \in \overline{\mathcal{W}}$. We will show that $\lim_{k\to\infty} x_k(w) = x^*(w) \in X^*$ which will imply the result (6). Once again let us drop w to facilitate the notation.

Let $K_1 \subseteq \mathbb{N}$ be a subsequence of iterations such that

$$\lim_{k \in K_1} f(x_k) = f^*.$$

Since $\{x_k\}_{k\in K_1} \subseteq \{x_k\}_{k\in\mathbb{N}}$ and $\{x_k\}_{k\in\mathbb{N}}$ is bounded because of feasibility and the compactness of the feasible set Ω , there follows that $\{x_k\}_{k\in K_1}$ is also bounded and there exist $K_2 \subseteq K_1$ and \tilde{x} such that

$$\lim_{k \in K_2} x_k = \tilde{x}$$

Then, we have

$$f^* = \lim_{k \in K_1} f(x_k) = \lim_{k \in K_2} f(x_k) = f(\lim_{k \in K_2} x_k) = f(\tilde{x}).$$

Therefore, $f(\tilde{x}) = f^*$ and we have $\tilde{x} \in X^*$. Now, we show that the whole sequence of iterates converges. Let $\{x_k\}_{k \in K_2} := \{x_{k_i}\}_{i \in \mathbb{N}}$. Following the steps of (8) and using the fact that $f(x_k) \ge f(\tilde{x})$ for all k, we obtain that the following holds for any $s \in \mathbb{N}$

$$\begin{aligned} ||x_{k_{i}+s} - \tilde{x}||^{2} &\leq ||x_{k_{i}} - \tilde{x}||^{2} + 4\overline{\zeta} \sum_{j=0}^{s-1} e_{k_{i}+j} \alpha_{k_{i}+j} + \overline{\zeta}^{2} G^{2} \sum_{j=0}^{s-1} \alpha_{k_{i}+j}^{2} (11) \\ &\leq ||x_{k_{i}} - \tilde{x}||^{2} + 4\overline{\zeta} \sum_{j=0}^{\infty} e_{k_{i}+j} \alpha_{k_{i}+j} + \overline{\zeta}^{2} G^{2} \sum_{j=0}^{\infty} \alpha_{k_{i}+j}^{2} (12) \\ &= ||x_{k_{i}} - \tilde{x}||^{2} + 4\overline{\zeta} \sum_{j=k_{i}}^{\infty} e_{j} \alpha_{j} + \overline{\zeta}^{2} G^{2} \sum_{j=k_{i}}^{\infty} \alpha_{j}^{2}. \end{aligned}$$

$$(13)$$

Due to the fact that $\sum_{j=k_i}^{\infty} e_j \alpha_j$ and $\sum_{j=k_i}^{\infty} \alpha_j^2$ are the residuals of convergent sums, for any $s \in \mathbb{N}$ there holds

$$||x_{k_i+s} - \tilde{x}||^2 \le a_i$$
, where $\lim_{i \to \infty} a_i = 0$.

Thus, for all $s \in \mathbb{N}$ we have

$$\limsup_{i \to \infty} ||x_{k_i+s} - \tilde{x}||^2 \le \limsup_{i \to \infty} a_i = \lim_{i \to \infty} a_i = 0.$$

Since $s \in \mathbb{N}$ is arbitrary, there follows $\limsup_{k\to\infty} ||x_k - \tilde{x}||^2 = 0$, i.e. $\lim_{k\to\infty} x_k = \tilde{x}$ which completes the proof.

Let us comment on e_k first. We obtain (5) provided that the sample size tends to infinity in an arbitrary manner. The stronger result is achieved under assumption of fast enough increase of the sample size. Having in mind the interval for step size α_k , we conclude that the assumption of summability needed for (6) is satisfied if $e_k \leq C_3 k^{-\nu}$ holds for all k large enough and arbitrary $C_3 > 0$, where $\nu > 0$ can be arbitrary small. While in general this can be hard to guarantee, for some classes of functions F (e.g. function plus noise with finite variance), the error bound for cummulative samples derived in [13] yields $e_k \leq C_\sqrt{\frac{\ln \ln N_k}{N_k}}$, for all k large enough and some positive constant C directly dependent on the noise variance. In that case, it can be shown that the simple choice of $N_k = k$ provides the sufficient growth needed for (6).

An important class of the problems that we consider is a finite sum problem

$$\min_{x \in \Omega} f_{\mathcal{N}}(x) = \frac{1}{N} \sum_{i=1}^{N} f_i(x), \qquad (14)$$

where the functions f_i are continuous, convex and possibly nonsmooth. In that case, we do not need a dominance assumption since (4) is trivially satisfied if the full sample size is eventually achieved and retained. Thus, $e_k = 0$

for all k large enough and $\sum_{k=0}^{\infty} e_k/k < \infty$ trivially holds. Moreover, the compactness of the feasible set and convexity of f imply the Lipschitz continuouity of each f_i on Ω and thus the subgradients \bar{g}_k are uniformly bounded. Furthermore, we also know that the functions are uniformly bounded from below on Ω . Although the sample paths may differ, the convergence result is deterministic since the original objective function f_N is eventually used. We summarize the result in the following corollary of the previous theorem.

Corollary 3.2. Suppose that the functions $f_i, i = 1, ..., N$ are continuous and convex and $\{x_k\}$ is a sequence generated by Algorithm SPS applied to (14). Suppose that $N_k = N$ for all k large enough and Ω is compact and convex. Then $\lim_{k\to\infty} x_k = x^* \in X^*$.

Since the compactness of Ω excludes the important class of constrained problems such as $x \ge 0$ which appear as subproblems in many cases, for instance in penalty methods, it is important to comment on the alternatives. The assumption of bounded Ω may be replaced with the assumption of bounded iterate sequence $\{x_k\}_k$ which is common in stochastic analysis. We state the result for completeness.

Theorem 3.3. Suppose that Assumption A1 holds and $\{x_k\} \subseteq \overline{\Omega}$ is a sequence generated by Algorithm SPS where $N_k \to \infty$ and $\overline{\Omega} \subseteq \Omega$ is bounded. Assume that Ω is closed and convex and there exists G such that $||\overline{g}_k|| \leq G$ for all k. Then $\liminf_{k\to\infty} f(x_k) = f^*a.s.$. Moreover, $\lim_{k\to\infty} x_k = x^* \in X^*$ a.s. provided that $\sum_{k=0}^{\infty} e_k/k < \infty$, where $e_k := \max_{x\in\overline{\Omega}} |f_{\mathcal{N}_k}(x) - f(x)|$.

Now, let us see under which conditions we obtain the boundedness of iterates. Define an SAA error sequence as

$$\bar{e}_k = |f_{\mathcal{N}_k}(x_k) - f(x_k)| + |f_{\mathcal{N}_k}(x^*) - f(x^*)|, \tag{15}$$

where $x^* \in X^*$ is an arbitrary solution point. We have the following result.

Proposition 3.4. Suppose that Assumption A1 holds and $\{x_k\}$ is a sequence generated by Algorithm SPS where $N_k \to \infty$. Assume that Ω is closed and convex and there exists G such that $||\bar{g}_k|| \leq G$ for all k. Then there exists a compact set $\bar{\Omega} \subseteq \Omega$ such that $\{x_k\} \subseteq \bar{\Omega}$ provided that $\sum_{k=0}^{\infty} \bar{e}_k/k \leq C_4 < \infty$.

Proof. Let x^* be an arbitrary solution of the problem (1). Then, by following similar steps as in (8) and using the nonexpansivity of the projection (7) we

obtain that the following holds for an arbitrary k

$$\begin{aligned} ||x_{k+1} - x^*||^2 &\leq ||z_{k+1} - x^*||^2 = ||x_k - \alpha_k \zeta_k \overline{g}_k - x^*||^2 \\ &= ||x_k - x^*||^2 - 2\alpha_k \zeta_k \overline{g}_k^T (x_k - x^*) + \alpha_k^2 \zeta_k^2 ||\overline{g}_k||^2 \\ &\leq ||x_k - x^*||^2 + 2\alpha_k \zeta_k (f_{\mathcal{N}_k}(x^*) - f_{\mathcal{N}_k}(x_k)) + \alpha_k^2 \zeta_k^2 ||\overline{g}_k||^2 \\ &\leq ||x_k - x^*||^2 + 2\alpha_k \zeta_k (f(x^*) - f(x_k) + \overline{e}_k) + \alpha_k^2 \zeta_k^2 ||\overline{g}_k||^2 \\ &\leq ||x_k - x^*||^2 + 2\overline{e}_k \overline{\zeta} C_2 / k + \alpha_k^2 \overline{\zeta}^2 G^2 \\ &\leq ||x_0 - x^*||^2 + 2C_2 \overline{\zeta} \sum_{k=0}^{\infty} \frac{\overline{e}_k}{k} + \overline{\zeta}^2 G^2 \sum_{k=0}^{\infty} \frac{C_2^2}{k^2}. \end{aligned}$$

Thus, there exists a constant C_5 such that $||x_k - x^*|| \le C_5$ for all k, which completes the proof.

We summarize the convergence result for unbounded feasible set in the following theorem.

Theorem 3.5. Suppose that Assumption A1 holds, the feasible set Ω is convex and closed and $\{x_k\}$ is a sequence generated by Algorithm SPS where N_k tends to infinity fast enough to provide $\sum_{k=0}^{\infty} \bar{e}_k/k \leq C_4 < \infty$ with \bar{e}_k given by (15). Then

$$\liminf_{k \to \infty} f(x_k) = f^* a.s..$$

Moreover,

$$\lim_{k \to \infty} x_k = x^* a.s.$$

for some $x^* \in X^*$ provided that $\sum_{k=0}^{\infty} e_k/k < \infty$, where $e_k := \max_{x \in \overline{\Omega}} |f_{\mathcal{N}_k}(x) - f(x)|$ and $\overline{\Omega}$ is a compact set containing $\{x_k\}$.

3.1 Improving the efficiency - Line Search SPS

Notice that SPS algorithm works with an arbitrary subgradient direction related to the current SAA function. However, in some applications such as Hinge Loss binary clasification, it is possible to provide a descent direction with respect to the SAA function [17] by applying the procedure proposed in [31] or gradient subsampling technique [7] for instance. On the other hand, it is well known that applying the line search may improve the performance of the algorithm significantly, even in the stochastic environment. In order to make the SPS algorithm more efficient, we propose a line search technique adapted to the nonsmooth variable sample size framework to fit the SPS convergence analysis. The proposed line search does not require a descent search direction in order to be well defined, nor the convergence analysis depends on the descent property. So, the following property (16) of $\bar{g}_k \in$ $\partial f_{\mathcal{N}_k}(x_k)$ is desirable, but not necessary in order to prove the convergence of the Line Search SPS (LS-SPS) algorithm presented in the sequel,

$$\sup_{g \in \partial f_{\mathcal{N}_k}(x_k)} g^T p_k \le -\frac{m}{2} \|p_k\|^2 \quad \text{for some } m > 0.$$

$$(16)$$

The LS procedure. Since we employ the spectral subgradient method, we use nonmonotone Armijo-type line search condition

$$f_{\mathcal{N}_k}(x_k + \alpha_k p_k) \le \max_{i \in [\max\{1, k-c\}, k]} f_{\mathcal{N}_i}(x_i) - \eta \alpha_k ||p_k||^2,$$
(17)

where p_k is the search direction as in Step S1 of Algorithm 1. The candidates for α_k that we consider are: d_k and $(d_k + 1/k)/2$, where $d_k = \min\{1, C_2/k\}$. The reasoning behind this is the following. The choice of $\alpha_k = 1/k$ is a typical choice that is suitable for obtaining a.s. convergence. The line search is employed to estimate if the larger value of α_k may be used. Since the backtracking techniques usually start with 1, we take the minimum of 1 and C_2/k as the initial choice. Although C_2/k must be included to ensure the theoretical requirements of Step S2, one can take C_2 arbitrary large such that $d_k = 1$ even for the large values of k. Thus, practically, 1 would be the initial choice in all practical applications. We set the middle of the interval $[1/k, d_k]$ as the second possible choice for step size in line search. Although other strategies are feasible as well, we reduce to these two guesses to avoid the computational costs of unsuccessful line search attempts. Thus, if $\alpha_k = d_k$ satisfies (17), we take this as a step size. If not, we check (17) with the medium value $\alpha_k = (d_k + 1/k)/2$. If the condition is satisfied, we retain this choice, otherwise we set $\alpha_k = 1/k$.

Algorithm 1: LS-SPS

(Line Search Spectral Projected Subgradient Method for Nonsmooth Optimization)

- S0 Initialization. Given $N_0 \in \mathbb{N}$, $x_0 \in \Omega$, $0 < C_1 < 1 < C_2 < \infty$, $0 < \zeta \leq \overline{\zeta} < \infty$, $\zeta_0 \in [\zeta, \overline{\zeta}]$, $\eta \in (0, 1), c \in \mathbb{N}$. Set k = 0.
- S1 Direction. Choose $\bar{g}_k \in \partial f_{\mathcal{N}_k}(x_k)$ satisfying (16) if possible and set $p_k = -\zeta_k \bar{g}_k$.
- S2 Step size. Choose $\alpha_k \in \{d_k, (d_k + 1/k)/2\}$ such that (17) holds if possible. Otherwise set $\alpha_k = \frac{1}{k}$.
- S3 Main update. Set $x_{k+1} = P_{\Omega}(x_k + \alpha_k p_k)$ and $s_k = x_{k+1} x_k$.
- S4 Sample size update. Chose $N_{k+1} \in \mathbb{N}$.
- S5 Spectral coefficient update. Calculate $y_k = g_{\mathcal{N}_k}(x_{k+1}) \bar{g}_k$ where $g_{\mathcal{N}_k}(x_{k+1}) \in \partial f_{\mathcal{N}_k}(x_{k+1})$. Set $\zeta_{k+1} = \min\{\overline{\zeta}, \max\{\underline{\zeta}, \frac{s_k^T s_k}{s_k^T y_k}\}\}.$

S6 Set k := k + 1 and go to S1.

Remark. LS-SPS algorithm falls into the framework of SPS algorithm as α_k satisfies the condition (17). Thus, the whole convergence analysis presented for the SPS algorithm also holds for LS-SPS.

4 Numerical results

We performed preliminary numerical experiments on the set of binary classification problems listed in Table 1. The problems are modeled by the L_2 -regularized Hinge Loss. More precisely, we consider the following optimization problem for learning with a Support Vector Machine introduced in [24]

$$\min_{x \in \Omega} f(x) := 10||x||^2 + \frac{1}{N} \sum_{i=1}^N \max\{0, 1 - z_i x^T w_i\},$$
$$\Omega := \{x \in \mathbb{R}^n : ||x||^2 \le 0.1\},$$

where $w_i \in \mathbb{R}^n$ are the input features and $z_i \in \{1, -1\}$ are the corresponding labels. Thus, we have a convex problem with the compact feasible set easy to project on. Moreover, for these kind of problems it is possible to calculate the descent direction and we use the procedure proposed in [31, Algorithm 2, p. 1155] as a subroutine that provides the descent property (16). We employ this subroutine in all the tested algorithms to ensure the fair comparison.

	Data set	N	n	N_{train}	N_{test}
1	SPLICE [28]	3175	60	2540	635
2	MUSHROOMS [14]	8124	112	6500	1624
3	ADULT9 [28]	32561	123	26049	6512
4	MNIST(binary) [29]	70000	784	60000	10000

Table 1: Properties of the datasets used in the experiments.

Our numerical study has several goals. It is designed to investigate: a) whether the variable sample size approach remains beneficial in the nonsmooth environment with bounded full sample;

b) whether introducing the line search pays off;

c) whether the spectral coefficient improves the efficiency of the projected subgradient method.

We set the experiments as follows. The main criterion for comparison of the methods will be the computational cost modeled by FEV (number of function evaluations). More precisely, FEV_k^m represents the number of scalar products needed for method m to calculate x_k (starting from x_0). We also track the value of the true objective function across the iterations to observe the progress of the considered method.

To answer the question a), we compare the VSS methods to their full sample counterparts. The extension -F (e.g. SPS-F) will indicate that the full sample is used at every iteration, i.e., $N_k = N$ for all k. On the other hand, we assume the following sample size increase for the VSS methods: $N_{k+1} = \lceil \min\{1.1N_k, N\} \rceil$ with $N_0 = 0.1N$. Obviously there are many other choices which can be more efficient, but we choose this simple increase to be tested in the initial phase of the method evaluation. To address the question b) we compare LS-SPS algorithm to SPS algorithm with the standard choice of the step size $\alpha_k = 1/k$. Finally, to address c), we compare the proposed methods to the first order subgradient method denoted by LS-PS (Line Search Projected Subgradient), which can be viewed as a special case of LS-SPS with $\zeta = \overline{\zeta} = 1$. We also test the VSS and the full sample alternatives of the projected subgradient method: LS-PS and LS-PS-F, respectively. The results of the subgradient method with the choice of $\alpha_k = 1/k$ were poor and thus not reported here.

The relevant parameters are as follows. The initial points are chosen randomly from (0, 1) interval and we use the same initial point for all the tested methods within one run. The step size parameters are $C_1 = 10^{-2}$, $C_2 = 10^2$ and the line search is performed with $\eta = 10^{-4}$ and c = 5. For the proposed spectral methods, the safeguard parameters are $\zeta = 10^{-4}$ and $\overline{\zeta} = 10^4$.

We perform 5 independent runs for each of the data sets which yields 20 runs of each method in total. A demonstrative run is presented in Figure 1 where the objective function $f(x_k)$ is plotted against the FEV_k . It reveals that LS-SPS methods outperform other methods in a sense that reach tighter vicinity of the solution. Even if we use the spectral coefficient, predetermined step size was not enough to bring the sequence to the same vicinity as obtained by the LS counterparts. On the other hand, observing the LS-PS method which uses line search but without a spectral coefficient, we can see that the line search itself (without second order information) was not enough to push the subgradient method towards the solution. Finally, notice that the computational cost is reduced significantly by employing the VSS scheme in LS-SPS method.

In order to compare the tested methods taking into account all the runs and data sets, we employ the metric based on the ideas of the performance profile [10] adapted to the stochastic environment in [18]. Roughly speaking, we estimate the probability of winning for each of the tested methods. For the considered run, the method m wins if it reaches the vicinity τ of the solution with the smallest costs. Since the theoretical stopping criterion is non-existing, we stop the methods if the maximal number of scalar products is achieved. At each iteration k we measure the distance from the solution by observing the relative error of method m with respect to the optimal value, i.e., $r_k^m := (f(x_k^m) - f^*)/f^*$. For each method m and each run l we

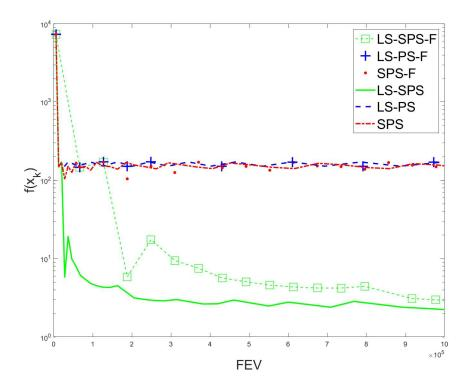


Figure 1: MNIST data set

register the first iteration k(m, l) at which we have $r_{k(m,l)}^m \leq \tau$ and read the corresponding $FEV_{k(m,l)}^m$. Then, the method *m* earns a point in run *l* if $FEV_{k(m,l)}^m = \min_j FEV_{k(j,l)}^j$. Finally, we estimate the probability of winning, denoted by π by

$$\pi = \frac{t}{T},$$

where t is the number of earned points and T is the total number of runs. Notice that in the described situation we can have more winners, in other words more methods can share the first place if they reached the goal with the same costs.

The results are presented in Figure 2 for different relative errors $\tau \in [0.01, 3.5]$. They reveal that the VSS methods clearly outperform their full sample counterparts and that LS-SPS method turns out to be the best possible choice according to the conducted experiments. The algorithms LS-PS and SPS reach 1 for very large values of the relative error τ which is not relevant, so we do not show this part of the graph.

The Figure 3 represents classical performance profile (PP) graph for fixed relative error $\tau = 1$. The FEV is kept as the criterion for the classical PP as

well. On the *y*-axes we plot the probability that the method is close enough to the best one, where "close enough" is determined by the value on *x*-axes denoted by *q*. More precisely, retaining the same notation as above, the method *m* earns a PP(q) point in run *l* if $FEV_{k(m,l)}^m \leq q \min_j FEV_{k(j,l)}^j$ and the plotted values correspond to

$$\pi_{PP}(q) = \frac{t_{PP}(q)}{T},$$

where $t_{PP}(q)$ is the number of earned PP(q) points for the considered method. Again, from this figure it is clear that LS-SPS is the most robust, i.e., it has the highest probability of being the optimal solver.

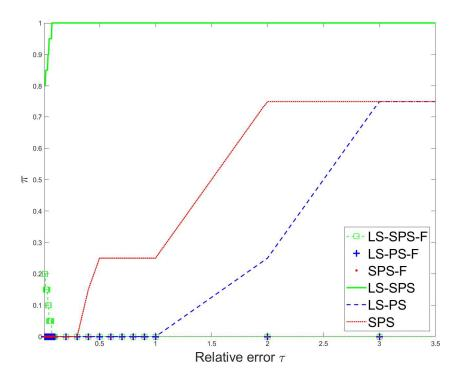


Figure 2: Empirical probabilities of winning (π) for different relative errors (τ) .

4.1 Additional comparison

In this subsection we show additional numerical results in order to compare proposed algorithm with the proximal bundle method (PBM). It is known that PBM gives the best result under a fixed number of iterations. The

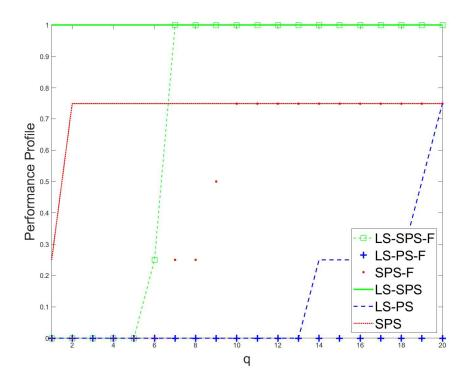


Figure 3: Performance profile for level of accuracy $\tau = 1$

reason behind this is the fact that the number of constraints in the quadratic program solved by PBM may grow linearly with the number of iterations [15]. Accordingly, PBM may become significantly slower when the number of iterations become larger. For that reasons, we compare fixed number of iterations of LS-SPS-F with PBM that use full sample size in all iterations, and after that LS-SPS with VSS PBM (where the sample is changed in the same way as in LS-SPS through iterations).

In order to ensure the fair comparison, we choose several different combinations of initial parameters for PBM. Table 2 summarizes the properties of the observed methods, where γ is proximity control parameter, m is descent coefficient, ϵ is tolerance parameter and ω is decay coefficient. Detailed information about these parameters and implementations in Matlab of PBM are available at [30].

The Figure 4 shows the results for Full and VSS version of LS-SPS and PBM algorithms on MNIST data set, while the results on other three data sets are similar. The objective function $f(x_k)$ is plotted against the iteration k and the y-axes are in logarithmic scale. The results show that the proposed algorithms (LS-SPS-F and LS-SPS) outperform the observed

PBM counterparts.

PBM	1	2	3	4	5
γ	1	1	1	1	1
m	0.01	0.1	0.01	0.01	0.01
ϵ	0.1	0.1	0.01	0.1	0.1
ω	0.5	0.5	0.5	0.9	0.1

Table 2: The initial parameters for PBM.

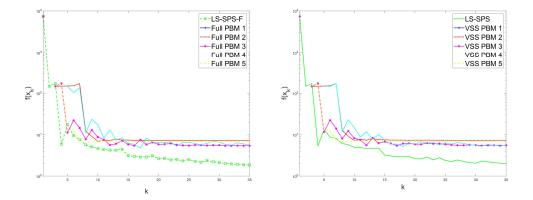


Figure 4: LS-SPS-F against Full PBM (left) and LS-SPS against VSS PBM (right). MNIST data set.

5 Conclusions

The method SPS for solving constrained optimization problems with a nonsmooth objective function in the form of mathematical expectation is proposed. We assume that the feasible set is easy to project on and employ orthogonal projections in order to ensure feasibility of the iterates. The SAA is used to estimate the objective function and Variable Sample Size strategy is applied. SPS combines an SAA subgradient with the spectral coefficient in order to provide a suitable direction. The step sizes are chosen from the predefined interval, while the choice is further specified in the line search version - LS-SPS. The almost sure convergence of the method is proved under the standard assumptions in stochastic environment. We provide convergence analysis both for bounded and unbounded sample sizes. In the later case we show that the sequence of iterates is bounded if the sample size growth is fast enough. We also analyze the important special case - finite sum problems, for which we prove deterministic convergence under the reduced set of assumptions. Numerical experiments are conducted on the set of machine learning problems modeled by the Hinge Loss binary classification. The methods are compared through performance profile type of graphs where the main criterion is the computational cost modeled by the number of scalar products. The initial results yield several conclusions, including the one that VSS outperforms the full sample as expected. We also conclude that the spectral coefficient is beneficial, but it achieves the best performance when combined with the Armijo-like line search procedure. Additionally, numerical results show clear advantages of the proposed LS-SPS method with respect to Proximal Bundle Method. Since the current results are promising, the future work should include adaptive VSS schemes, inexact projections and further investigation of the step size selection and the spectral coefficient in stochastic environment.

Acknowledgement. We are grateful to the associate editor and the anonymous referee for their comments that helped us to improve the paper.

Funding This work is supported by the Ministry of Education, Science and Technological Development, Republic of Serbia.

Availability statement The datasets analysed during the current study are available in the the MNIST database of handwritten digits [29], LIB-SVM Data: Classification (Binary Class) [28] and UCI Machine Learning Repository [14].

Declarations

Conflict of interest The authors declare no competing interests.

References

- P. APKARIAN, D. NOLL, L. RAVANBOD, Nonsmooth bundle trust-region algorithm with applications to robust stability, Set-Valued and Variational Analysis 24(1) (2016), pp. 115 – 148. https://doi.org/10.1007/s11228-015-0352-5
- [2] A. BAGIROV, N.KARMITSA, M. MÄKELÄ, Introduction to Nonsmooth Optimization, Springer, (2014). https://doi.org/10.1007/978-3-319-08114-4
- [3] F. BASTIN, C. CIRILLO, P.L. TOINT, An adaptive Monte Carlo algorithm for computing mixed logit estimators, *Comput. Manag. Sci.* 3(1) (2006), pp. 55-79. https://doi.org/10.1007/s10287-005-0044-y
- [4] S. BELLAVIA, N. KREJIĆ, N. KRKLEC JERINKIĆ, Subsampled Inexact Newton methods for minimizing large sums of convex func-

tion, IMA Journal of Numerical Analysis 40(4) (2018), pp. 2309-2341. https://doi.org/10.1093/imanum/drz027

- [5] S. BELLAVIA, N.K. JERINKIĆ, G. MALASPINA, Subsampled nonmonotone spectral gradient methods, Communications in Applied and Industrial Mathematics, 11(1) (2020), pp. 19-34. https://doi.org/10.2478/caim-2020-0002
- [6] E.G. BIRGIN, J.M. MARTÍNEZ, M. RAYDAN, Nonmonotone Spectral Projected Gradients on Convex Sets, SIAM Journal on Optimization. 10 (2000) pp. 1196-1211. https://doi.org/10.1137/S1052623497330963
- [7] J. BURKE, A. LEWIS, M. OVERTON, Approximating subdifferentials by random sampling of gradients, *Mathematics of Operations Research* 27(3) (2002), pp. 567-584. https://doi.org/10.1287/moor.27.3.567.317
- [8] C. LEMARECHAL, C. SAGASTIZABAL, Variable metric bundle methods: From conceptual to implementable forms, *Mathematical Programming* 76(3) (1997), pp. 393 – 410. https://doi.org/10.1007/BF02614390
- [9] L. LUKŠAN, J. VLČEK, A bundle-Newton method for nonsmooth unconstrained minimization, Mathematical Programming 83(1) (1998), pp. 373 – 391. https://doi.org/10.1007/BF02680566
- [10] E. D. DOLAN, J. J. MORÉ, Benchmarking optimization software with performance profiles, Math. Program., Ser. A 91 (2002), pp. 201-213. https://doi.org/10.1007/s101070100263
- [11] M. A. GOMES-RUGGIERO, J. M. MARTÍNEZ, S. A. SANTOS, Spectral projected gradient method with inexact restoration for minimization with nonconvex constraints, SIAM Journal on Scientific Computing, 31(3) (2009), pp. 1628-1652. https://doi.org/10.1137/070707828
- [12] W. HARE, C. SAGASTIZÁBAL, M. SOLODOV, A proximal bundle method for nonsmooth nonconvex functions with inexact information, *Computational Optimization and Applications*, 63(1) (2016), pp. 1-28. https://doi.org/10.1007/s10589-015-9762-4
- [13] T. HOMEM-DE-MELLO, Variable-Sample Methods for Stochastic Optimization, ACM Trans. Model. Comput. Simul. 13(2) (2003), pp. 108-133. https://doi.org/10.1145/858481.858483
- [14] M. LICHMAN, UCI machine learning repository, https://archive.ics. uci.edu/ml/index.php, (2013).
- [15] Q. JIANG, Proximal Bundle Methods and Nonlinear Acceleration: An Exploration, SENIOR THESIS, (2021).

- [16] N. KREJIĆ, N. KRKLEC JERINKIĆ, Spectral projected gradient method for stochastic optimization, Journal of Global Optimization, 73 (2018), pp. 59–81. https://doi.org/10.1007/s10898-018-0682-6
- [17] N. KREJIĆ, N. KRKLEC JERINKIĆ, T. OSTOJIĆ, Minimizing Nonsmooth Convex Functions with Variable Accuracy, arXiv:2103.13651v3, (2021).
- [18] N. KRKLEC JERINKIĆ, A. ROŽNJIK, Penalty variable sample size method for solving optimization problems with equality constraints in a form of mathematical expectation, *Numerical Algorithms*, 83 (2020), pp. 701-718. https://doi.org/10.1007/s11075-019-00699-6
- [19] M. MÄKELÄ, Survey of bundle methods for nonsmooth optimization, Optimization methods and software, 17(1) (2002), pp. 1-29. https://doi.org/10.1080/10556780290027828
- [20] M. MÄKELÄ, P. NEITTAANMAKI, Nonsmooth Optimization: Analysis and Algorithms with Applications to Optimal Control, World Scientific Publishing Co. (1992). https://doi.org/10.1142/1493
- [21] K. MIETTINEN, Nonlinear Multiobjective Optimization, Springer, (1998). https://doi.org/10.1007/978-1-4615-5563-6
- [22] R. MIFFLIN, A modification and an extension of Lemarechal's algorithm for nonsmooth optimization, *Mathematical Programming Studies* 17 (1982), pp. 77 – 90. https://doi.org/10.1007/BFb0120960
- [23] W. D. OLIVEIRA, C. SAGASTIZÁBAL, Bundle methods in the XXIst century: A bird's-eye view, Pesquisa Operacional, 34 (2014), pp. 647-670. https://doi.org/10.1590/0101-7438.2014.034.03.0647
- [24] S. SHALEV-SHWARTZ, Y. SINGER, N. SREBRO, A. COTTER, Pegasos: primal estimated sub-gradient solver for SVM, Mathematical programming, 127(1) (2011), pp. 3-30. https://doi.org/10.1007/s10107-010-0420-4
- [25] C. SAGASTIZABAL, M. SOLODOV, An infeasible bundle method for nonsmooth convex constrained optimization without penalty function or a filter, SIAM Journal on Optimization, 140(1) (2005), pp. 146 – 169. https://doi.org/10.1137/040603875
- [26] A. SHAPIRO, D. DENTCHEVA, A. RUSZCZYNSKI, Lectures on Stochastic Programming: Modeling and Theory, MPS-SIAM Series on Optimization (2009). https://doi.org/10.1137/1.9780898718751
- [27] C. TAN, S. MA, Y. H. DAI, Y.QIAN, Barzilai-borwein step size for stochastic gradient descent, Advances in neural information processing systems, 29, (2016). https://doi.org/10.48550/arXiv.1605.04131

- [28] https://www.csie.ntu.edu.tw/ cjlin/libsvmtools/datasets/binary.html
- [29] http://yann.lecun.com/exdb/mnist/
- [30] https://github.com/ritchie-xl/Bundle-Method-Matlab/blob/master/bundle_method.m
- [31] J. YU, S. VISHWANATHAN, S. GUENTER, N. SCHRAUDOLPH, A Quasi-Newton Approach to Nonsmooth Convex Optimization Problems in Machine Learning, *Journal of Machine Learning Research 11 (2010)*, pp. 1145-1200.