Quantitative Evaluation Approach for Translation of Perceptual Soundscape Attributes: Initial Application to the Thai Language*

Karn N. Watcharasupat^{a,*}, Sureenate Jaratjarungkiat^b, Bhan Lam^a, Sujinat Jitwiriyanont^c, Kenneth Ooi^a, Zhen-Ting Ong^a, Nitipong Pichetpan^d, Kanyanut Akaratham^e, Titima Suthiwan^f, Monthita Rojtinnakorn^d and Woon-Seng Gan^a

ARTICLE INFO

Keywords: Soundscapes Translation Psychoacoustics Thai Language Circumplex

Abstract

Translation of perceptual soundscape attributes from one language to another remains a challenging task that requires a high degree of fidelity in both psychoacoustic and psycholinguistic senses across the target population. Due to the inherently subjective nature of human perception, translating soundscape attributes using only small focus group discussions or expert panels could lead to translations with psycholinguistic meanings that, in a non-expert setting, deviate or distort from that of the source language. In this work, we present a quantitative evaluation method based on the circumplex model of soundscape perception to assess the overall translation quality. By establishing a set of criteria for evaluating the linguistic and psychometric properties of the translation candidates, statistical analyses can be performed to objectively assess specific strengths and weaknesses of the translation candidates before committing to listening tests or more involved validation experiments. As an initial application domain, we demonstrated the use of the quantitative evaluation framework in the context of an English-to-Thai translation of soundscape attributes. A total of 31 participants who are bilingual in English and Thai were recruited to assess the translation candidates. Subsequent statistical analysis of the evaluation scores revealed acoustico-psycholinguistic properties of the translation candidates which were not previously identified by the expert panel and facilitated a more objective selection of the final translations for subsequent usage. Additionally, with specific biases of the final translations determined numerically, mathematical and statistical techniques for corrections of the survey data may be employed in the future to improve cross-lingual compatibility in soundscape evaluation.

1. Introduction

The standardization of soundscape protocols in the ISO 12913 series of standards (International Organization for Standardization [ISO], 2014, 2018, 2019) has greatly unified

 $\label{eq:sureenate} $$\sup_{x\in \mathbb{R}} (S. Jaratjarungkiat); $$ $\sinh lam@ntu.edu.sg (B. Lam); $$\sup_{x\in \mathbb{R}} (S. Jitwiriyanont); $$ $\min dold (S. Jitwiriyanont); $$ $\min dold (S. Jitwiriyanont); $$ $\lim_{x\in \mathbb{R}} (S. Jitwiriyanont); $$ $\lim_{x\to \infty} (S. Jitwiriyanont); $$\lim_{x\to \infty} (S. Jitwiriyanont); $$ $\lim_{x\to \infty} (S. Jitwiriyanont); $$ $\lim_{x\to \infty$

ORCID(s): 0000-0002-3878-5048 (K.N. Watcharasupat);
0000-0001-8295-6775 (S. Jaratjarungkiat); 0000-0001-5193-6560 (B. Lam);
0000-0002-5785-9882 (S. Jitwiriyanont); 0000-0001-5629-6275 (K. Ooi);
0000-0002-1249-4760 (Z.-T. Ong); 0000-0001-8934-2039 (N. Pichetpan);
0000-0002-2273-8239 (T. Suthiwan); 0000-0002-5785-9882 (M. Rojtinnakorn); 0000-0002-7143-1823 (W.-S. Gan)

the reporting standards and data collection methodology in soundscape studies. However, the protocols for data collection were only standardized in English, leaving the use of soundscape terminologies largely unstandardized in regions of the world where English is not the main language. Since soundscape studies, by definition, are concerned with the relationships between an acoustic environment and the human experience *in context* (ISO, 2014), soundscape studies are highly intertwined with the socio-cultural context not only of the acoustic environment itself, but also of the language medium in which the studies are conducted. The lack of standardization in soundscape has posed a serious challenge in the transferability and comparability of soundscape knowledge along the linguistic borders.

After the publication of the ISO/TS 12913-2:2018 and 12913-3:2019 standards, an international collaboration was initiated amongst soundscape researchers in order to develop experimentally validated and cross-linguistically compatible

^aSchool of Electrical and Electronic Engineering, Nanyang Technological University, 50 Nanyang Ave, S2-B4a-03, 639798, Singapore

^bCentre for Modern Languages, School of Humanities, Nanyang Technological University, 48 Nanyang Ave, 639818, Singapore

^cDepartment of Linguistics and Southeast Asian Linguistics Research Unit, Faculty of Arts, Chulalongkorn University, 254 Phayathai Rd, Wang Mai, Pathum Wan District, Bangkok, 10330, Thailand

d Faculty of Liberal Arts, Thammasat University, 99 Moo 18 Phahonyothin Rd, Khlong Nueng, Khlong Luang District, Pathum Thani, 12121, Thailand

^eDepartment of Psychology, Faculty of Social Sciences, Kasetsart University, 50 Ngamwongwan Rd, Lat Yao, Chatuchak District, Bangkok, 10900, Thailand

 $[^]f$ Centre for Language Studies, Faculty of Arts and Social Sciences, National University of Singapore, 9 Arts Link, 117572, Singapore

^{*}The research protocols used in this research were approved by the institutional review board of Nanyang Technological University (NTU), Singapore [IRB-2021-293].

^{*}Corresponding author

karn001@e.ntu.edu.sg (K.N. Watcharasupat);

sets of translations of the soundscape attributes. The collaboration, named *Soundscape Attribute Translation Project* (SATP), is currently working on 19 languages, with several whose experimental validations have been completed. Generally, most working groups followed a two-stage structure where the first is concerned with developing a set of provisional translations, while the second is concerned with validating the translations via a listening test (Aletta et al., 2020).

Due to the lack of 'gold standard' procedures for translation in the field of soundscapes, provisional translation stage for Mandarin Chinese, Yue Chinese, Croatian, Dutch, French, Italian, Korean, Spanish, Swedish, Turkish, Vietnamese (Aletta et al., 2020), and Bahasa Indonesia (Sudarsono et al., 2022), have largely relied on expert panels and/or focus group discussions, and, if any, previously soundscape works involving translations in their respective languages. However, solely relying on an expert panel for the translation process may not always produce a set of translations that is compatible with the English standards. As seen in the Indonesian study (Sudarsono et al., 2022), significant deviations from the English results were found for the translations of eventful, uneventful, and chaotic during the experimental validation. Recently, Antunes et al. (2021) took a questionnaire approach for the binational translation process for Portuguese, drawing participants from both Portugal and Brazil, to more objectively assess the translation quality. However, their approach only evaluated the overall suitability of the translation candidates, but not specific psychometric properties.

Admittedly, it is possible to approach the translation process and validation process in an iterative manner. However, this is usually neither desirable nor practical, as conducting listening tests is a time-consuming and labor-intensive process. Moreover, testing multiple sets of candidate translations in one sitting is also often not advisable, as the number of candidate translations is limited by experimental fatigue of the participants (Schatz et al., 2012; Schwarz et al., 2016).

1.1. Contributions

In this work, we build on the insights from the Portuguese translation process in Antunes et al. (2021) and propose an extended quantitative evaluation framework for the translation of soundscape attributes. Crucially, instead of a choice-based evaluation of overall suitability, our framework utilizes a score-based approach to assess the quality of a translation across multiple criteria concerning the appropriateness of translation, understandability, clarity, and

its linguistic relationships to other soundscape attributes. In particular, the use of multiple criteria in a score-based framework allows for the use of statistical analysis in the selection process, as well as the identification of particular strengths or weaknesses each candidate translation may possess. Overall, the framework seeks to identify a set of provisional translations which preserves not only the original meanings, but also the inter-attribute relationship between the eight soundscape descriptors, in a manner that aims to minimize linguistic discrepancies but preserves cultural differences.

The quantitative framework proposed in this paper has been used for the translation process for the Thai language (ISO 639-3: THA) and Bahasa Melayu (ISO 639-3: ZSM). In this work, we will focus on the design of the quantitative framework, and its application to the Thai language. Due to the cross-national nature of Bahasa Melayu, a full discussion of its translation process is beyond the scope of this paper and will be addressed in detail in a separate work.

1.2. Terminology

This paper largely follows the soundscape attribute terminology used in the ISO/TS 12913 standards (ISO, 2014, 2018, 2019). Additionally, we introduce terms to describe the relationship between soundscape attributes in the theoretical circumplex model as follows. Attributes located theoretically 45° from each other are considered *adjacent*. Attributes located theoretically 90° from each other are considered *orthogonal*, and attributes located theoretically 180° from each other are considered *antipodal*. Additionally, *clockwise* and *counterclockwise* qualifiers are used to specify the relative location of an attribute with respect to another based on their locations on the circumplex model. Figure 1 illustrates the circumplex model of soundscape attributes and the relational terminology used in this paper.

1.3. Organization

This paper is organized as follows. Section 2 discusses related work. Section 3 discusses the design of the proposed quantitative evaluation framework. Application of the proposed framework to the Thai language is detailed in Section 4 and Section 5, with the former discussing the initial expert translation phase, and the latter discussing the validation questionnaire. Finally, Section 6 concludes the paper and lays out future work.

For readability, Thai words used in this paper are followed by their International Phonetic Alphabet (IPA) transcription (adapted from Tingsabadh and Abramson, 1993;

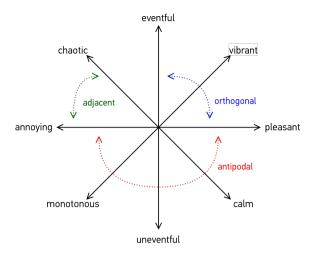


Figure 1: The circumplex model of soundscape attributes, as per ISO/TS 12913-3:2019 (ISO, 2019). The curved arrows illustrate the terms used to describe relations between sound-scape attributes in this paper.

Nacaskul, 2013), and, where appropriate, also by their literal meaning following the *lit*. indicator.

2. Related Work

Prior to the publication of ISO/TS 12913-2:2018 and 12913-3:2019, much of the work on soundscape assessment has been reliant on the Swedish Soundscape-Quality Protocol (SSQP) by Axelsson et al. (2009, 2010, 2012), which, together with the work of Cain et al. (2013), would later become the basis for the two-dimensional model in the ISO/TS 12913-3:2019. The SSQP itself has previously been translated into 10 to 15 languages, albeit without experimental validation to ensure interlingual compatibility. Unsurprisingly, a cross-national study by Jeon et al. (2018) found statistically significant differences in soundscape assessment across France, Korea, and Sweden, highlighting important comparability issues of the soundscape assessment scales across languages. These linguistic issues are also present in the findings of studies conducted in Japan (Nagahata, 2018, 2019), and Montreal, a French-speaking region of Canada (Tarlao et al., 2016, 2021).

2.1. Cross-lingual soundscape assessment

However, it is also well known that some differences in soundscape assessment across populations can be attributed to cultural differences. In fact, distinguishing the sources of measured differences in soundscape and noise evaluation across different populations has long been an open problem in the field of psychometry (Sperber et al., 1994) and subsequently soundscapes, even prior to the introduction

of the SSQP. Although a number of cross-cultural, cross-national, and cross-lingual studies related to the perception of sound have been conducted, the effects of translations and cultures have yet to be extensively discussed in a systematic manner (Kuwano et al., 1999; Phan et al., 2008; Hansen and Weber, 2009; Yu and Kang, 2014; Jeon et al., 2018; Deng et al., 2020; Mohamed and Dokmeci Yorukoglu, 2020; Tarlao et al., 2016). To the best of our knowledge, a recent work by Tarlao et al. (2021) is the first and only attempt so far at studying the statistical construct of soundscape assessment tools across translations.

In most studies, the studied population 'groups' are both geographically and linguistically distinct. A study by Phan et al. (2008) between Japan (in Japanese) and Vietnam (in Vietnamese) found differences in the perception of traffic noise between the two populations. Phan et al. noted that some differences could be due to differences in the intensity of linguistic modifiers between Vietnamese and Japanese. A cross-national study in France, Korea, and Sweden by Jeon et al. (2018) using translations of the SSQP into French, Korean, and Swedish found some evidence of socio-cultural differences in soundscape perception, although the authors remarked that linguistic factors likely also contributed to the differences in perceptual responses. Yu and Kang (2014) conducted a cross-national using questionnaire surveys in the United Kingdom (in English) and Taiwan (in Chinese), while Deng et al. (2020) did so in China (in Chinese) and Croatia (in Croatian and English). Both Yu and Kang (2014) and Deng et al. (2020) and differences in soundscape perception between their respective study sites. However, the two studies did not discuss the extent to which linguistic differences contributed to the differences in survey responses.

On the other hand, in Tarlao et al. (2016, 2021) and Mohamed and Dokmeci Yorukoglu (2020), the population 'groups' share the same geographical location but are ethnically and/or linguistically distinct. Mohamed and Dokmeci Yorukoglu (2020) studied the difference in indoor soundscape perceptions between the Arab and Turkish ethnic groups within Turkey, using questionnaire surveys in Arabic and Turkish, respectively. The Turkey study found a number of differences in soundscape perception, which the authors attributed to cultural differences. However, despite the survey being carried out in two languages, the effects of the translations were not discussed in the paper. In another work, Tarlao et al. (2016, 2021) studied the difference between the English and French versions of the SSQP within the French-speaking city of Montreal in Canada. It could thus be argued that linguistic effects may be more salient

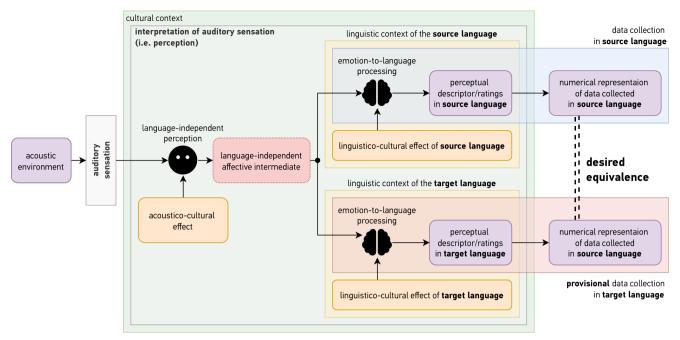


Figure 2: A multilingual model of sound perception when situated in a hypothetical unicultural context. Extended from the ISO 12913-1:2014 perceptual construct of soundscape (ISO, 2014, Fig. 1).

in studies where the population groups are culturally closer to one another, as such when there are geographically colocated.

Crucially, Tarlao et al. (2021) demonstrated that the SSQP exhibits metric invariance (i.e., that the underlying *pleasantness* and *eventfulness* latent factors of soundscapes are shared between the French and English groups) but not scalar invariance (i.e., that each soundscape attribute scale cannot be treated as equivalent between the English and French versions). Unfortunately, no similar study exists for the ISO/TS 12913 version of soundscape evaluation yet, as Tarlao et al. relied on past data collected prior to the introduction of ISO/TS 12913-2:2018 and 12913-3:2019.

2.2. Distinguishing the cultural and linguistic effects

Due to cross-lingual incompatibility experienced with translations of the SSQP, the SATP initiative was formed following the publication of ISO/TS 12913-2:2018 and 12913-3:2019 to ensure translations of the new standards are more comparable across languages. In other words, the goal of the SATP initiative (Aletta et al., 2020) could be considered as an endeavour towards multilingual scalar invariance of the soundscape attributes.

However, achieving scalar invariance in the most naive sense would perhaps defeat the purpose of the initiative, as the instrument would also erase the cultural differences in perception that is of significant importance in soundscape research, by the virtue of culture being a part of the *context* as defined in ISO 12913:2014 (ISO, 2014). In a hypothetical unicultural but multilingual world, naive scalar invariance across translations is indeed desirable. However, the real world is both multilingual and multicultural; achieving naive scalar invariance by the mean of validated translations may mean that there was an overcalibration of the psychometric scale such that not only were linguistic differences desirably erased, but cultural differences were also undesirably erased. A very difficult open question is thus how to remove *only* linguistic differences from the translations when languages are very much established to be intertwined with their cultures (Harzing et al., 2002).

In Juslin et al. (2016) and Huang and Knapp (2018), evidence of cultural modulation effects on physiological responses to acoustic stimuli has been demonstrated. Since direct measurements of physiological responses would bypass the language-processing mechanism needed in survey-based studies, this demonstrated some evidence of language-independent acoustico-cultural effects. It has also been established that language serves as a medium of communication of emotional *concept*, forming a specialized pathway in the brain whereby the linguistic medium itself has a constructive effect on the eventual perception thus the measured responses (Kotz and Paulmann, 2011; Lindquist et al., 2015). The latter pathway itself is also modulated

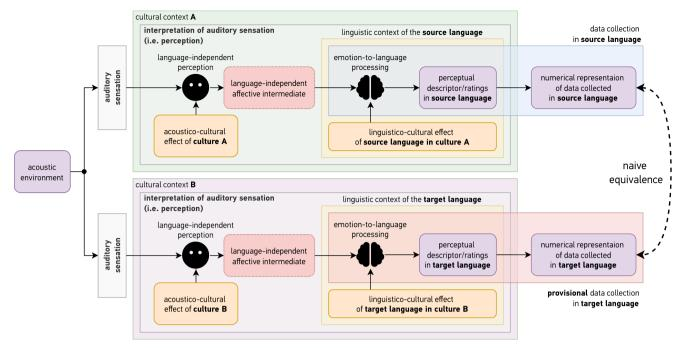


Figure 3: A multilingual model of sound perception when each language is situated in a separate cultural context. Extended from the ISO 12913-1:2014 perceptual construct of soundscape (ISO, 2014, Fig. 1).

by the cultural context in which the lexicosemantics of the linguistic medium is situated (Goddard, 2015). As a result, it may be impossible to remove linguistic effects without any distortion of cultural effects. However, it may be possible to remove only the linguistico-cultural effects with minimal distortion on the acoustico-cultural effects.

In a simplified model, we can consider the process of interpreting auditory sensation (i.e., perception) as a two-step pathway. The first step involves a culture-dependent but language-independent perception, resulting in an affective intermediate. To communicate the affective intermediate to the data collection medium (e.g., survey), the emotion-to-language pathway is involved, upon which the linguistico-cultural modulation effect is triggered.

In a hypothetical unicultural but multilingual setting, the simplified pathway can be constructed as shown in Figure 2. If the data collection process (i.e., soundscape attribute translations) is developed such that the desired equivalence shown in Figure 2 is achieved, the linguistico-cultural effect would be removed between the two languages but the acoustico-cultural effect will remain unaffected by the translation. In the real world, however, separate language-culture pairs as shown in Figure 3 are often encountered. Establishing a naive equivalence between the two language-culture pairs as shown in Figure 3 would result in both the acoustico- and linguistico-cultural effects being removed,

hampering the ability to perform cross-cultural comparisons of soundscape perception.

On the other hand, the unicultural setting shown in Figure 2 can often be mimicked by leveraging the availability of bilingual speakers who are fluent in both the source and target languages. In the context of most international standards, the source languages are usually one of the global lingua francas, which are in a unique position as languages that are not nearly as intertwined to specific cultures compared to most other languages (Pennycook and Candlin, 2017, p. 9). Moreover, in the context of the SATP initiative where English is the source language, English tends to overwhelmingly be the second language (L2) of the translators or participants, with the target local language often being the first language (L1). As a result, the acoustico-cultural effect modulating the perception of bilingual participants is also often much closer to that of a monolingual speaker of the target language (Wu et al., 2022; Pavlenko, 2012) — even if a multilingual person may think slightly differently in different languages (Francis, 2005; Emmorey, 2019) — as it is still the same person who is perceiving. As such, differences in perceptual ratings of a stimulus on two translations of the same instrument could be attributed to a large extent to the linguistic discrepancies between the translations. In fact, the use of bilingual participants for translating and validating psychological instruments has also been suggested

in guidelines such as those by Gudmundsson (2009) and the International Test Commission [ITC] (2017).

Admittedly, a potential issue with using bilingual participants for scale validation could be due to the well-established differences in emotionality between perception in L1 and L2 (Lindquist et al., 2015), which is also heavily affected by the relative proficiency between L1 and L2 (Pavlenko, 2002, 2012; Panicacci, 2014; Winskel, 2013). As a result, the level of English proficiency may also affect the validity of studies leveraging bilingual perception, especially if the study design utilizes a direct comparison of measurement scales.

2.3. Quantitative methods for soundscape translation

As noted earlier, there are no commonly-used protocols for translation of soundscape attributes. As such, most translations of both the SSQP and ISO/TS 12193 descriptors have been expert-led in a somewhat freeform manner. Interestingly, the Portuguese provisional translation process (Antunes et al., 2021) took a more structured and slightly more quantitative approach with Stage 1 (provisional translation) divided into two substages. Although the first substage concerning the initial selection process of candidate translations remains inevitably dependent on an expert panel, in the second substage, an online questionnaire administered crossnationally in Portugal and Brazil was employed to finalize their set of provisional translations before proceeding to the listening test stage. For each soundscape attribute, the questionnaire item starts with a sentence describing an acoustic environment with a perceptual quality of the attribute, followed by asking which of the candidate translations is considered most "suitable". The participants are also given a free response box for each item to suggest another translation. The results of the questionnaire provided the Portuguese working group with quantitative insights on the suitability of each candidate translation, as well as crosscultural differences in the use of the Portuguese language between Portugal and Brazil.

3. Design of the Quantitative Evaluation

In most translation processes, several candidate translations are often proposed via either an expert panel discussion or a parallel translation method. Traditionally, the consensus stage to obtain the final set of translations is also expert-based. However, such a consensus stage is highly qualitative and subjective in nature and provides no quantitative

means of validating the experts' opinions before proceeding to subsequent validation stages. As such, the proposed quantitative evaluation framework is intended to serve as a more robust consensus-cum-bias evaluation stage of the translation process (Gudmundsson, 2009; Wild et al., 2005), before proceeding to listening experiments. The design of the quantitative evaluation is based loosely on the guidelines by Gudmundsson (2009) and the Test Development and Confirmation Guidelines in the ITC Guidelines for Translating and Adapting Tests (ITC, 2017). Due to the nature of the soundscape attribute translation, where individual attributes are translated to allow for standardized usage across various research methodologies, method bias cannot be investigated. As such, the main goal of the quantitative evaluation process is to assess the psychometric equivalence between the translated attributes and the standardized English attributes from the ISO 12913 series.

Since the soundscape attributes together form a circumplex model, there is also a need to preserve the inter-attribute psychometric properties in the translations. However, testing all interactions between all local translations would be intractable. Instead, we rely on bilingual speakers of the local language and English to perform the validation. By anchoring all other attributes in English and only testing each candidate translation one at a time, it is still possible to select the most suitable candidate translation that fits in the circumplex model without using impractically many test items. This is done by ensuring that for each attribute, the interaction between the other seven English attributes and the best candidate translation is as close to that of its English counterpart as possible. By extension, it follows that the interaction between the eight final translations will approximate that of the original circumplex model in English.

The quantitative evaluation process is questionnaire-based, with a fixed set of questionnaire items for each attribute-translation pair. To minimize any further translation, the questionnaire is conducted in English, with only the translation candidate being in the local language. The use of the intra-sentential mixed-language prompt, instead of direct pairing between perceptual attribute scales of the two languages, also encourages a certain degree of codeswitching in the bilingual participants, forcing the perceptual meanings between both the source and target languages to be jointly processed and hopefully minimizing the effects of the differences in emotionality between L1 and L2. However, due to the lack of studies for this specific scenario, the extent to which this is successful will require further studies.

Responses to each questionnaire item are rated on an 11-point Likert scale between 0 to 10. For ease of score computation, all responses are normalized to the range [0, 1]. We define the normalized rating of a participant p by $r_{[qn]} \in [0,1]$ where [qn] represents the question, the contribution of a rating to a score by $s_{[cr]} \in [0,1]$ where [cr] represents the criterion, and the overall score by $S_{[cr]} \in [0,1]$. Note that all scores are purposely designed to be in the [0,1] range for ease of comparison.

For brevity, we indicate a 'field' in a questionnaire item in square brackets [...]. [LOC] indicates the candidate translation *in the local language* that is being evaluated. [ENG] indicates a soundscape attribute *in English*. Without additional qualifier, [ENG] refers to the source attribute that [LOC] is being translated from. [ENG] with additional qualifier, e.g., [ADJACENT ENG], refers to the related attribute *in English* of the source attribute.

3.1. Appropriateness (APPR)

The first evaluation criterion for the translation is the appropriateness of the translation with respect to the English attribute. Simply put, the translation candidate has to first be a commonly accepted translation of the English attribute with sufficiently similar meanings. By design, the appropriateness criterion can be considered a rough overall measure of linguistic equivalence and acceptability in a 'lay' sense, without yet delving into the investigation of the psychometric construct. The appropriateness criterion and variations thereof are perhaps one of the most regularly used measures of translation quality for psychometric instruments both within and outside psychoacoustics. For example, in the Portuguese translation process (Antunes et al., 2021), participants were asked to select the most suitable translation out of the shortlisted candidates. The use of appropriateness as a criterion perhaps dates back to at least the seminal paper by Axelsson et al. (2010). In that study, the adjectives deemed not appropriate for describing soundscapes were eliminated in the process of obtaining their final set of adjectives for describing soundscapes. Moreover, it is also important to evaluate whether the translation candidates are appropriate as a description of an acoustic environment, as highlighted in the issue of translating soundscape terms to French in Tarlao et al. (2016, 2021).

The appropriateness criterion applies to all attributes on both the main and derived axes. The prompt for the appropriateness evaluation reads:

To what extent do you agree/disagree that [LOC] is an appropriate translation of [ENG]?

with full disagreement represented by the rating $r_{\rm APPR}=0$ and the full agreement represented by the rating $r_{\rm APPR}=1$. For example, a prompt for evaluating the appropriateness of "angenehm" as a German translation for pleasant would read

To what extent do you agree/disagree that "angenehm" is an appropriate translation of pleasant?

For the appropriateness score (APPR), we use a simple contribution system $s_{\text{APPR}} = r_{\text{APPR}}$.

3.2. Understandability (UNDR)

The next evaluation criterion is concerned with the general understandability of the translation candidate in the target population. That is, the translation candidate has to be a sufficiently commonplace term amongst the speakers of the local language, and not expert or academic jargon that may not be easily understood by the general public. The need for easily understandable translations has been highlighted in the ISO/TS 12913-2:2018 standard (ISO, 2018) as well as the translation guidelines by both Gudmundsson (2009) and the ITC (2017). This criterion applies to all attributes on both the main and derived axes.

The prompt for the understandability evaluation reads:

To what extent do you agree/disagree that [LOC] is easily understood by a typical general [LOCAL LANGUAGE] speaker?

with full disagreement represented by the rating $r_{\rm UNDR}=0$ and the full agreement represented by the rating $r_{\rm UNDR}=1$. For example, a prompt for evaluating the understandability of "dynamique" as a French translation for vibrant would read

To what extent do you agree/disagree that "dynamique" is easily understood by a typical general *French* speaker?

For the understandability score (UNDR), we also use a simple contribution $s_{\rm UNDR} = r_{\rm UNDR}$.

3.3. Clarity (CLAR)

Depending on linguistic peculiarities, certain local translation candidates can be easily confused or more often associated as a translation for an adjacent attribute, instead of the target attribute. The importance of distinguishing adjacent attributes was highlighted in Jeon et al. (2018), where Korean translations of *monotonous* and *uneventful* in SSQP

were found to be used almost interchangeably. A similar problem in Japanese was also raised in Nagahata (2018) and experimentally confirmed in Nagahata (2019). Translation of *uneventful* to French also posed a similar problem as noted in Tarlao et al. (2016). As such, it is important to quantify the degree in which the local translation candidate will be unambiguously perceived as the target translation, instead of adjacent attributes.

The prompt for this questionnaire item reads,

To what extent do you agree/disagree that [LOC] is more often associated as a translation of [ADJACENT ENG]?

with full disagreement represented by the rating $r_{\rm ASSO}=0$ and the full agreement represented by the rating $r_{\rm ASSO}=1$. For each attribute, clarity is evaluated twice, once against the clockwise adjacent attribute (\curvearrowleft) , and once against the counterclockwise adjacent attribute (\curvearrowright) .

For example, the two prompts for evaluating the clarity of "membosankan" as a Bahasa Melayu translation of monotonous would read

To what extent do you agree/disagree that "membosankan" is more often associated as a translation of uneventful?

and

To what extent do you agree/disagree that "membosankan" is more often associated as a translation of annoying?

with the rating of the former being r_{ASSO}^{\uparrow} as uneventful is the counterclockwise adjacent attribute of monotonous, and the rating of the latter being r_{ASSO}^{\uparrow} as annoying is the clockwise adjacent attribute of monotonous.

The ratings from these questionnaire items are then used to compute the clarity score (CLAR), by penalizing the total extent in which the candidate translation may be confused as a translation of an adjacent attribute, such that

$$s_{\rm CLAR} = 1 - 0.5 \left(r_{\rm ASSO}^{\curvearrowleft} + r_{\rm ASSO}^{\curvearrowright} \right). \tag{1}$$

3.4. Antipodal Antonymity (ANTO)

For attributes on the main axes, the translation candidates have to reflect the antonymous relationship between the pair of attributes on each end. For example, the translation of *pleasant* should have an antonymous relationship to both the translation of *annoying*. This criterion arises out of the need to ensure that the antipodal attributes on the main

axes have affective properties that are approximately equal in magnitude and opposite in 'direction', as defined in ISO/TS 12913-3:2019. In Jeon et al. (2018), it was found that the unvalidated translations of *pleasant* and *unpleasant* in SSQP for Korean do not form a proper antipodal pair across the perceptual 'origin'. In the same study, it was also found that the loading of the French translation of *eventful* was larger in magnitude than that of *uneventful*, despite having opposite directions.

Since the translation for the antipodal attribute itself is also not yet fixed, we use the English term for the antipodal attribute as a proxy. The prompt for antonymity evaluation reads:

To what extent do you agree/disagree that [LOC] is a direct antonym of [ANTIPODAL ENG]?

with full disagreement represented by the rating $r_{\rm ANTO} = 0$ and the full agreement represented by the rating $r_{\rm ANTO} = 1$.

To illustrate, the prompt for evaluating antipodal antonymity of "sinh động" as a Vietnamese translation of eventful would read

To what extent do you agree/disagree that "sinh đông" is a direct antonym of uneventful?

The antipodal antonymity score (ANTO) also uses a simple contribution system $s_{\rm ANTO} = r_{\rm ANTO}$.

3.5. Orthogonal Unbiasedness (ORTH)

For attributes on the main axes, it is also important that the linguistic orthogonality between the pleasant-annoying and the eventful-uneventful axes are preserved after the translation. In other words, an attribute on the main axis should be as neutral as possible with respect to the two orthogonal attributes on the other main axis. The importance of orthogonal unbiasedness was again demonstrated in the trinational study (Jeon et al., 2018) on the SSQP, where skewing of the main axes was found in all three languages studied.

As with antonymity, we use the English terms as a proxy for the evaluation. The prompt for bias evaluation reads:

To what extent is [LOC] (as a description of an acoustic environment) biased with respect to the [CCW ORTHOGONAL ENG]—[CW ORTHOGONAL ENG] axis?

where full bias towards the clockwise orthogonal attribute is represented by the rating $r_{\text{BIAS}} = 0$ and full bias towards the counterclockwise orthogonal attribute is represented by

the rating $r_{\rm BIAS}=1$. For instance, the prompt for evaluating the orthogonal bias of "keyifsiz" as a Turkish translation of annoying would read

To what extent is "keyifsiz" (as a description of an acoustic environment) biased with respect to the uneventful–eventful axis?

with full bias towards *uneventful* represented by the rating $r_{\text{BIAS}} = 0$ and full bias towards *eventful* represented by the rating $r_{\text{BIAS}} = 1$.

The orthogonality score (ORTH) is based on the extent which the rating deviates from the neutral point ($r_{\rm BIAS}=0.5$), and is thus given by

$$s_{\text{ORTH}} = 1 - 2 |r_{\text{BIAS}} - 0.5|$$
 (2)

3.6. Connotativeness (CONN), Nonconnotativeness (NCON), and Implicative Balance (IBAL)

Lastly, the implicative meanings of the translated candidates are evaluated. For this particular category, the desired behavior of the candidate translation differs between attributes on the main axes and those on the derived axes. For attributes on the main axes, their translations should also preserve their 'basis' nature, in the sense that they should not imply adjacent attributes on the derived axes. For attributes on the derived axes, their translations should imply both adjacent attributes on the main axes. To illustrate, describing a soundscape as *pleasant* does not imply that the soundscape is necessarily calm nor vibrant. On the other hand, describing a soundscape as vibrant, should imply that the soundscape is both *pleasant* and *eventful*. Additionally, since the attributes on the derived axes also serve as the approximate anchor of the angular midpoint between their respective adjacent attributes on the main axes, translations of the attributes on the derived axes should serve the same function in the target language. In both Tarlao et al. (2021) and Jeon et al. (2018), nearly all SSQP equivalents of the derived-axis attributes in ISO 12913 were found to suffer from significant imbalances in loadings across the languages studied. Note the distinction between the concept of implication in this item and the concept of confusion in the CLAR criterion.

The questionnaire prompt for this item reads,

To what extent do you agree/disagree that [LOC] (as a description of an acoustic environment) implies that the environment is also [ADJACENT ENG]?

with full disagreement represented by the rating $r_{\text{IMPL}} = 0$ and the full agreement represented by the rating $r_{\text{IMPL}} = 1$.

For example, the two questionnaire prompts to obtain the implicative ratings "kaotiskt" as a Swedish translation of *chaotic* would read

To what extent do you agree/disagree that "kao-tiskt" (as a description of an acoustic environment) implies that the environment is also annoying?

and

To what extent do you agree/disagree that "kaotiskt" (as a description of an acoustic environment) implies that the environment is also eventful?

with the former represented by $r_{\text{IMPL}}^{\uparrow}$ as annoying is the counterclockwise adjacent attribute of *chaotic*, and the latter by $r_{\text{IMPL}}^{\uparrow}$ as *eventful* is the clockwise adjacent attribute of *chaotic*.

For attributes on the main axes, where implying adjacent attributes is undesirable, the non-connotativeness score (NCON) is computed similarly to the clarity score, such that

$$s_{\text{NCON}} = 1 - 0.5 \left(r_{\text{IMPL}}^{\curvearrowleft} + r_{\text{IMPL}}^{\curvearrowright} \right). \tag{3}$$

For attributes on the derived axes, where implying adjacent attributes is desirable, the connotativeness score (CONN) is given by

$$s_{\text{CONN}} = 0.5 \left(r_{\text{IMPI}}^{\curvearrowleft} + r_{\text{IMPI}}^{\curvearrowright} \right). \tag{4}$$

Lastly, the implicative balance score (IBAL) is computed by penalizing the difference between the two $r_{\rm IMPL}$ scores, such that

$$s_{\text{IBAL}} = 1 - \left| r_{\text{IMPL}}^{\uparrow} - r_{\text{IMPL}}^{\uparrow} \right|. \tag{5}$$

Although the IBAL score is mainly designed to evaluate attributes on the derived axes, it is important to note that in practice, no translation of the attributes on the main axes would be perfectly non-connotative of their respective adjacent attributes. With this in mind, we also compute the IBAL score for attributes on the main axes to ensure that, even if they are not completely non-connotative of adjacent attributes, the extent of connotativeness remains similar between the clockwise adjacent and the counterclockwise adjacent.

4. Phase I: Initial Translation by Experts

4.1. Methodology

Due to the lack of a translation protocol specific to psychoacoustics, we relied on several guidelines used for translation of psychological instruments (Gudmundsson, 2009;

Borsa et al., 2012; ITC, 2017) and made adjustments specific to the requirements of soundscape attribute translation.

4.1.1. Translation team

The initial expert translation phase involved five linguistic experts who are all native Thai speakers and bilingual in English. As the linguists are not soundscape experts, summaries of the soundscape methodologies and standards, particularly on the circumplex model, were provided prior to the start of the translation process. The translation process is additionally facilitated by a soundscape researcher who is also a native Thai speaker.

4.1.2. Method of translation

The experts were first asked to independently produce a set of potential translations for each of the eight English soundscape attributes *without* consulting any other expert. As remarked in Gudmundsson (2009), a process based on parallel independent translations was adopted as the translation methodology, instead of validation via back translation, due to the need to prioritize the psychometric equivalence of the translated soundscape attributes. Moreover, the use of independent translations has the additional benefit of helping to identify as much potential ambiguity in translation as possible.

Due to the constraints associated with the translations of the soundscape attributes, the experts were also provided with guidelines specific to the English-to-Thai translation of soundscape attributes, which were adapted from the generic provisional translation guidelines used in the SATP project. The guidelines provided are summarized in the next section (Section 4.1.3).

Following the initial translation, the experts were convened to discuss the initially-proposed translations. New candidate translations may also be proposed at this point. Instead of the usual aim of reaching a consensus for a *final* translation, the goal of this discussion was to shortlist a few candidate translations per soundscape attribute to proceed to the quantitative evaluation phase. By doing so, the typically subjective and unquantifiable consensus process for arriving at a final translation set is eliminated and replaced by quantitative analysis.

The shortlisted translation candidates at the end of this phase are shown in Table 1.

4.1.3. Translation guidelines

First, the translations should strive to use common words that are easily understood by laypeople. This also means academic terms and jargon which may not be easily understood by most Thai-speaking general population should be avoided.

Next, each English attribute should be translated in relation to the perception of sounds. It is more desirable to retain the *meaning* in the acoustic-perceptual sense rather than pursuing a literal translation. If a single Thai word does not sufficiently capture the original meaning of the English attribute, a set of two to three Thai words can be proposed instead. The use of allowed since the distinction between adjectives and an adjectival phrases can be ambiguous in Thai (Post, 2008).

For the attributes on the main axes, the attributes should be translated as neutrally as possible with respect to the orthogonal axis. For example, pleasant and annoying should be translated as neutrally with respect to the eventfuluneventful axis as possible. Additionally, it is desirable that translations of antipodal attributes are antonyms of each other. However, as far as possible, the experts were advised to avoid the use of the negative particle 'lh' /mâj/, lit. not, to minimize ambiguity. Similar to the English word 'not', 'lh' /mâj/ may be interpreted either as a true negating operator — e.g. not cold being interpreted as neutralizing operator — e.g. not cold being interpreted as neither cold nor warm (Atlas, 1977; Takahashi and Thepkanjana, 1997).

4.2. Discussion

4.2.1. The use of auditory indicator morpheme in candidate translations

Several candidate translations were proposed by the experts to contain the morpheme 'หู' /hǔː/, lit. ear, to indicate that the adjective is acoustical in nature. The morphemes preceding 'หู' /hǔː/ in most translation candidates containing it do not inherently have acoustical connotations, but the addition of 'หู' /hǔː/ provides a clear indication that the preceding morpheme is describing an acoustic environment. For example, 'รื่น' /rûːn/, lit. enjoyable or comfortable, in รีนทุ /rŵːn.hǔː/ and 'ระคาย' /ráʔ.kʰāːj/, lit. to irritate, in ระคายหู /ráʔ.kʰāːj.hǔː/. In a similar manner, 'ฟัง' /fāŋ/, lit. to listen, serves a similar purpose in น่าฟัง /nâː.fāŋ/.

4.2.2. Translation of eventful and uneventful

Amongst the perceptual attributes, the so-called arousal-axis attributes *eventful* and *uneventful* proved particularly difficult to translate, especially with respect to the connotation of valency — an issue similarly encountered in the translation process for French (Tarlao et al., 2016), Korean

Table 1Translation candidates for soundscape attributes after Stage 1 (Expert Translation). Asterisk (*) indicates a translation candidate that was proposed for multiple English attributes.

Eng. Attr.	Thai Translation Candid	ates	
Pleasant	น่าฟัง /nâː.fāŋ/	รื่นหู /rŵːn.hǔː/	เสนาะหู /sàʔ.nɔʔ.hǔː/
Annoying	น่ารำคาญ /nâː.rām.kʰāːr	/ ระคายหู /ráʔ.kʰāːj.hǔː/	
Eventful	มือะไร /mīz.ʔàʔ.rāj/	วุ่นวาย* /wûn.wāːj/	อึกทึก /ʔẁk.kàʔ.tʰẃk/
Uneventful	สงบ* /sàʔ.ŋòp/	เรียบ /rîap/	ไม่มีอะไร /mâj.mīz.?à?.rāj/
Calm	ผ่อนคลาย /pʰɔ̀n.kʰlāːj/	สงบ* /sàʔ.ŋòp/	สบายหู /sàʔ.bāːj.hǔː/
Chaotic	จอแจ /cɔ̄ː.cɛ̄ː/	ปั่นป่วน /pàn.pùan/	ยุ่งเหยิง /jûŋ.jɤːŋ/ วุ่นวาย* /wûn.wāːj/
Monotonous	จืด ๆ /cù:t.cù:t/	น่าเบื่อ /nâː.bwa/	เนื้อย ๆ /nw̄aj.nw̄aj/ เอืื่อย ๆ /ʔẁaj.ʔẁaj/
Vibrant	คึกคัก /kʰúk.kʰák/	มีชีวิตชีวา /miː.cʰīː.wít.cʰīː.wāː/	/ สดใส /sòt.sǎj/ หวือหวา /wǔi:.wǎ:/

(Jeon et al., 2018), and Japanese (Nagahata, 2018, 2019). Translations of *eventful* and *uneventful* to Thai usually depend on the context and typically take the form of one of the adjacent attributes on the derived axes. For this pair of attributes, the guideline on the avoidance of 'lh' /mâj/, *lit. not*, was relaxed, partly due to the presence of the '*un*-' morpheme in *uneventful*.

A particularly interesting pair of translation candidates are มีอะไร /mix.?à?.rāj/ and ไม่มีอะไร /mâj.mix.?à?.rāj/, as the pair are morphologically very close to the English terms. The Thai morpheme 'มี' /mix/, lit. to have, can be considered to correspond to the English morpheme '-ful', while ' $\partial z \int s' / \hat{a} \cdot \hat{r} \cdot \hat{a} \cdot \hat{r} \cdot \hat{b} \cdot \hat{b$ correspond to the free morpheme '-event-'. Although both terms were remarked by the experts as not commonly used in formal Thai, it was nonetheless agreed by them as perhaps the most inherently neutral with respect to perceptual valency out of all the eventful-uneventful candidates. Other candidate translations of eventful and uneventful were all considered by at least one expert to be inherently leaning towards one of the terms on the derived axes during the discussion – an opinion which will be later supported by the evaluation questionnaire.

5. Phase II: Quantitative Evaluation on Thai Translation Candidates

The quantitative evaluation phase was conducted between November 2021 and February 2022, during which a total of 31 participants who are bilingual in Thai and English were recruited across Thailand, Singapore, and the United Kingdom. The participants were also asked to report their length of stay outside Thailand, of which 4 participants

 $(12.9\,\%)$ reported less than one year, 13 participants $(41.9\,\%)$ reported between 1 to 5 years, 6 participants $(19.4\,\%)$ reported between 6 to 10 years, and 8 participants $(25.8\,\%)$ reported more than 10 years.

The participants were asked to rate their proficiency in Thai and English on the Interagency Language Roundtable (ILR) scale. For the Thai language, 30 participants (96.8%) reported Native Proficiency and 1 participant (3.2%) reported Professional Working Proficiency. For English, 5 participants (16.1%) reported Native Proficiency (ILR 5), 12 participants (38.7%) reported Full Professional Proficiency (ILR 4), 9 participants (29.0%) reported Professional Working Proficiency (ILR 3), 4 participants (12.9%) reported Limited Working Proficiency (ILR 2), and 1 participant (3.2%) reported Elementary Proficiency (ILR 1).

The survey was administered online via Google Forms. Google Apps Script was used to programmatically generate the questionnaire. In total, the questionnaire contains 178 items, excluding the demographic information section.

5.1. Results

The evaluation scores introduced in Section 3 were calculated using the results. For each evaluation criterion of each English attribute, without assuming normality, a Kruskal—Wallis test (KWT; Kruskal and Wallis, 1952) was performed on the score contributions with respect to the candidate translations. If a statistical significance was found at 5% significance level using the KWT, then a posthoc Conover–Iman test¹ (CIT; Conover and Iman, 1979) with Bonferroni correction (Dunn, 1961) was performed to

¹The Conover–Iman test is similar to the more well-known Dunn's test (Dunn, 1964) but uses the Student's *t*-distribution instead of the normal distribution. We use the more statistically powerful Conover–Iman test in this paper.

Table 2

Evaluation scores for attributes on the main axes. Double asterisks (**) and single asterisk (*) with boldface indicate that the distribution underlying the score is significantly different from those of **all** other candidates, at 1% and 5% significance levels using the pairwise posthoc Conover-Iman test with Bonferroni corrections, respectively. For candidates with at least one but not all statistically significant posthoc tests, the oplus ($^{\oplus}$) sign indicates the number of pairwise tests where the null hypotheses are rejected at 1% significance level. The plus ($^{+}$) sign indicates the number of pairwise tests where the null hypotheses are rejected at 5% significance level but not at 1%.

Eng. Attr.	Thai Tran	slation Candidate	APPR	UNDR	CLAR	ANTO	ORTH	NCON	IBAL
Pleasant	น่าฟัง	/nâː.fāŋ/	0.868	**0.974	0.560	0.677	0.632	0.503	0.768
	เสนาะหู	/sàʔ.nòʔ.hǔː/	0.832	0.732	0.516	0.687	0.755	0.479	0.803
	รื่นหู	/rŵːn.hǔː/	0.858	+0.842	0.532	0.681	0.697	0.482	0.758
Annoying	น่ารำคาญ	/nâː.rām.kʰāːn/	**0.974	**0.984	0.574	0.823	0.619	0.542	0.645
	ระคายหู	/ráʔ.kʰāːj.hǔː/	0.810	0.819	0.635	0.771	0.652	0.626	0.645
Eventful	มือะไร	/mīː.ʔàʔ.rāj/	0.297	+0.729	**0.737	0.426	⊕0.729	**0.718	⊕0.810
	อึกทึก	/ʔẁk.kàʔ.tʰẃk/	+0.474	0.635	0.555	0.487	+0.535	0.482	⊕0.687
	วุ่นวาย	/wûn.wāːj/	0.416	**0.945	0.429	0.474	0.323	0.394	0.445
Uneventful	ไม่มีอะไร	/mâj.mīz.?à?.rāj/	[⊕] 0.745	+0.923	⊕0.492	0.694	*0.832	+0.415	⊕0.823
	สงบ	/sà?.ŋòp/	0.690	⊕0.961	0.345	+0.729	0.239	0.319	0.458
	เรียบ	/ri̇̀ap/	0.548	0.781	0.373	0.587	⊕0.665	0.331	⊕0.835

identify pairwise differences. No posthoc test is performed if the KWT is not statistically significant.

Table 2 and Table 3 show the mean evaluation scores². The results of the pairwise tests are shown in Table B.2 in the Appendix.

The raw results of the questionnaire are shown in Figure A.1 and Figure A.2 for the attributes on the main and derived axes, respectively. The following sections will discuss the results of the validation questionnaire and the final translation candidates, which are also summarized in Table 4.

5.1.1. Pleasant

With the exception of UNDR, all translation candidates for *pleasant* performed similarly across all other criteria, showing no significant difference using the KWT at 5%. Since น่าฟัง /nâ:.fāŋ/ performed significantly better than all other translation candidates in terms of understandability, with CIT p < 0.001 against all other candidates, น่าฟัง /nâ:.fāŋ/ was selected as the final translation for *pleasant*.

5.1.2. Annoying

Both candidates for *annoying* show no statistically significant difference across the CLAR, ANTO, ORTH, NCON, and IBAL criteria. For the APPR and UNDR criteria, น่าร้าคาญ /กล๊:.rām.kʰāːn/ scored higher than ระคายหู /rá?.kʰāːj.hŭː/ with CIT p < 0.001 on both. As such, น่าร้าคาญ /กล๊:.rām.kʰāːn/ was selected as the final translation for *annoying*.

5.1.3. Eventful

With the exception of ANTO, KWT showed statistically significant differences in all other criteria for *eventful*.

In terms of APPR, อึกทึก /?นันk.kà?.tʰนဴtk/ performed better than มีอะไร /mīх.?à?.rāj/ with p=0.0274. Other pairs show no significant difference at 5%. In terms of UNDR, วุ่นวาย /wûn.wāːj/ performed better than มีอะไร /mīх.ʔà?.rāj/ and อึกทึก /?นันk.kà?.tʰtúk/, with p<0.001 on both, while มีอะไร /mīх.ʔà?.rāj/ performed better than อึกทึก /?นันk.kà?.tʰtúk/ with p=0.0468. For the remaining criteria, มีอะไร /mīх.ʔà?.rāj/ performed significantly better than วุ่นวาย /wûn.wāːj/ with p<0.001 in all. Against อึกทึก /?นันk.kà?.tʰtúk/, มีอะไร /mīх.ʔà?.rāj/ performed better in CLAR and NCON, but no significant difference was found in ORTH and IBAL.

As earlier remarked by the experts during the initial translation phase, neither is $\sqrt[5]{r}/mi$. $\sqrt[3]{r}$? $\sqrt[3]{r}$? a word

²We have also experimented with weighting the contributions to the scores by the sum of English and Thai proficiency ILR rating, but the weighting has negligible effects on the scores.

commonly used for the translation of eventful, nor is it a word commonly found in formal usage of the Thai language. As such, the lower APPR and UNDR scores are somewhat expected. In fact, มีอะไร /mix.?à?.rāj/ being an uncommon word may have contributed to the high CLAR score, as it would not be easily confused as a translation of another soundscape descriptor. วุ่นวาย /wûn.wāzj/, however, despite having a very high UNDR score, is very easily confused as a translation of *chaotic* as seen in Figure A.1 — and it, in fact, will be chosen as the final translation for *chaotic* in Section 5.1.6. Considering the evaluation criteria as a whole, มีอะไร /mix.?à?.rāj/ was selected as the final translation for *eventful*.

5.1.4. Uneventful

In terms of APPR, ไม่มีอะไร /mâj.mix.?à?.rāj/ performed significantly better than เรียบ /rîap/ with $p=0.009\,81$, but no significant difference was found against สงบ /sà?.ŋòp/. In terms of UNDR, สงบ /sà?.ŋòp/ and ไม่มีอะไร /mâj.mix.?à?.rāj/ both performed better than เรียบ /riap/, with p<0.001 and p=0.0441, respectively. No significant difference was found between สงบ /sà?.ŋòp/ and ไม่มีอะไร /mâj.mix.?à?.rāj/. Interestingly, despite being just as uncommonly used as the *eventful* candidate มีอะไร /mix.?à?.rāj/, ไม่มีอะไร /mâj.mix.?à?.rāj/ was rated with relatively good APPR ($\mu=0.745$) and UNDR ($\mu=0.923$) scores, whereas the former was rated much lower with APPR ($\mu=0.297$) and UNDR ($\mu=0.729$).

In terms of ANTO, สงบ /sà?.ŋòp/ performed better than เรียบ /rîap/ with p=0.0477, but no significant differences were found with other pairs. With ORTH, ไม่มีอะไร /mâj.mīx.?à?.rāj/ performed better than both other candidates with p<0.001 against สงบ /sà?.ŋòp/ and p=0.0221 against เรียบ /rîap/. At the same time, เรียบ /rîap/ performed better than สงบ /sà?.ŋòp/ with p<0.001. As shown in Figure A.1, สงบ /sà?.ŋòp/ is generally rated as strongly biased towards pleasant, and a similar bias is also seen with เรียบ /rîap/ to a lesser degree.

In terms of CLAR, ไม่มีอะไร /mâj.mīх.?à?.rāj/performs better than สงบ /sà?.ŋòp/ with p < 0.001, but significant difference was not found against เรียบ /rîap/ with p = 0.0509 at 5% significance level. เรียบ /rîap/ and สงบ /sà?.ŋòp/ performed very similarly in this criterion, with $p \approx 1$, although the nature of the association is somewhat different. สงบ /sà?.ŋòp/ has a very strong association as a translation of *calm* rather than *uneventful* but much less so with *monotonous*. On the other hand, เรียบ /rîap/ has moderately high associations as a translation of both *calm* and

monotonous. A similar result was seen with NCON, where ไม่มีอะไร /mâj.mī:.?à?.rāj/ performed better than สงบ /sà?.ŋòp/ with p=0.017, but no significant difference was found against เรียบ /rîap/. Expectedly, analysis of the IBAL scores also shows that both ไม่มีอะไร /mâj.mī:.?à?.rāj/ and เรียบ /rîap/ performed significantly better than สงบ /sà?.ŋòp/ with p<0.001.

Considering all criteria as a whole, ไม่มีอะไร /mâj.mī:.?à?.rāj/ was chosen as the final translation, particularly due to the poor evaluation of สงบ /sà?.ŋòp/ in CLAR, ORTH, and NCON.

5.1.5. Calm

Whereas สงบ /sà?.ŋòp/ did not perform well as a translation of uneventful, it was rated better as a translation of calm. In terms of APPR, สงบ /sà?.ŋòp/ performed better than both other candidates with p < 0.001. สงบ /sà?.ŋòp/ also performed better than สบายทู /sà?.bāzj.hŭz/ in UNDR and IBAL with p < 0.001. For CLAR and CONN, no significant difference in distribution were found using the omnibus test. As such, สงบ /sà?.ŋòp/ was selected as the final translation for calm.

5.1.6. Chaotic

With APPR, all other candidates performed better than จอแจ /cɔ̄:.cɛ̄:/, with p < 0.001 for both วุ่นวาย /wûn.wā:j/and ยุ่งเหยิง /jûŋ.jɤ̄:ŋ/, and $p = 0.001\,57$ for ปั่นป่วน /pàn.pùan/. Excluding จอแจ /cɔ̄:.cɛ̄:/, no other significant pairwise differences were found for APPR.

For UNDR, วุ่นวาย /wûn.wā:j/ performed better than all other candidates with p < 0.001 against จอแจ /cɔ̄:.cɛ̄:/ and ปั่นป่วน /pàn.pùan/, and p = 0.017 against ยุ่งเหยิง /jûŋ.jɤ̄:ŋ/. For CLAR, the only significant pairwise difference was with ยุ่งเหยิง /jûŋ.jɤ̄:ŋ/ against วุ่นวาย /wûn.wā:j/ with p = 0.035. No significant differences in distribution were found for CONN and IBAL.

Considering that วุ่นวาย /wûn.wāːj/ outperformed all other candidates in UNDR and performed similarly to ยุ่ง-เหยิง /jûŋ.jšːŋ/ and ปั่นป่วน /pàn.pùan/ in APPR, วุ่นวาย /wûn.wāːj/ was selected as the final translation for *chaotic*.

5.1.7. Vibrant

The omnibus tests indicate statistically significant differences in distributions for all evaluation criteria. For APPR, มี-ชีวิตชีวา /miː.cʰīː.wit.cʰīː.wāː/ performed better than สดใส /sòt.sǎj/ with p=0.001~82 and หวือหวา /wŭː.wǎː/ with p<0.001. สดใส /sòt.sǎj/ and คึกคัก /kʰtúk.kʰák/ also performed better than หวือหวา /wŭː.wǎː/ with p<0.001. มีชีวิตชีวา /miː.cʰīː.wit.cʰīː.wāː/ and คึกคัก /kʰtúk.kʰák/

Table 3 Evaluation scores for attributes on the derived axes. Double asterisks (**) and single asterisk (*) with boldface indicate that the distribution underlying the score is significantly different from those of all other candidates, at 1% and 5% significance levels using the pairwise posthoc Conover-Iman test with Bonferroni corrections, respectively. For candidates with at least one but not all statistically significant posthoc tests, the oplus ($^{\oplus}$) sign indicates the number of pairwise tests where the null hypotheses are rejected at 1% significance level. The plus ($^{+}$) sign indicates the number of pairwise tests where the null hypotheses are rejected at 5% significance level but not at 1%.

Eng. Attr.	Thai Trans	slation Candidate	APPR	UNDR	CLAR	CONN	IBAL
Calm	สงบ	/sàʔ.ŋòp/	**0.958	⊕0.977	0.394	0.697	⊕0.774
	ผ่อนคลาย	/pʰàn.kʰlāːj/	[⊕] 0.745	+0.942	0.468	0.624	0.674
	สบายหู	/sàʔ.bāːj.hǔː/	0.568	0.871	0.445	0.581	0.516
Chaotic	วุ่นวาย	/wûn.wāːj/	⊕0.919	*0.955	0.371	0.679	0.739
	ยุ่งเหยิง	/jûŋ.j ř ːŋ/	⊕0.868	⊕0.877	+0.494	0.618	0.797
	ปั่นป่วน	/pàn.pùan/	[⊕] 0.842	0.852	0.476	0.595	0.823
	จอแจ	/cɔ̄ː.cēː/	0.697	0.748	0.474	0.619	0.787
Vibrant	มีชีวิตชีวา	/miː.cʰīː.wít.cʰīː.wāː/	⊕⊕0.932	⊕0.929	0.277	⊕0.763	+0.848
	สดใส	/sòt.sǎj/	⊕0.803	⊕0.935	0.377	⊕0.669	0.752
	หวือหวา	/wŭː.wǎː/	0.539	0.710	**0.573	0.510	0.748
	คึกคัก	$/k^{h}$ úk. k^{h} ák $/$	⊕0.877	⊕0.913	0.292	⊕0.755	0.697
Monotonous	น่าเบื่อ	/nâː.bùa/	0.716	**0.968	0.448	0.552	0.639
	เอื่อย ๆ	/ʔẁaj.ʔẁaj/	0.652	0.787	0.527	0.513	0.619
	เนื้อย ๆ	/nѿaj.nѿaj/	0.674	0.719	0.532	0.502	0.681
	จืด ๆ	/cùːt.cùːt/	0.732	+0.839	0.545	0.474	0.568

did not have statistically significant differences (p=0.401), and neither did สดใส /sòt.săj/ and คึกคัก /kʰt͡uk.kʰák/(p=0.383).

In terms of UNDR, มีชีวิตชีวา /mi:.chī:.wít.chī:.wā:/, สดใส /sòt.sǎj/, and คึกคัก /khtík.khák/ all performed similarly with $p\approx 1$. Against หวือหวา /wti:.wǎ:/, the former three all performed better with p<0.001. Interestingly, despite the relatively lower appropriateness and understandability ratings, หวือหวา /wti:.wǎ:/ performed the best in terms of CLAR with p<0.001 against the other three, while other pairs are not statistically significant. The better performance of หวือหวา /wti:.wǎ:/ is likely due to the other three having a stronger association towards *pleasantness* than they do *annoying*, as seen in Figure A.2.

However, หวือหวา /wŭi:.wǎi:/ performed poorly in terms of CONN, as it indicates *eventfulness* much more strongly than it does *pleasantness*. The posthoc tests give p < 0.001 with respect to คึกคัก /kʰtɪk.kʰák/ and มีชีวิต-ชีวา /mi:.cʰiː.wit.cʰiː.wāi:/, and p = 0.00524 with respect to สดใส /sòt.sǎj/, โก terms of IBAL, สดใส /sòt.sǎj/, คึกคัก /kʰtɪk.kʰák/, and หวือหวา /wtiː.wǎi:/ performed

very similarly with $p\approx 1$. มีชีวิตชีวา /mix.chīx.wit.chīx.wiz./ performed better than คึกคัก /khtik.khak/ with p=0.0286. All other pairwise tests are not statistically significant at 5%.

Overall, มีชีวิตชีวา /mix.chīx.wit.chīx.wāx/ performed the strongest in UNDR and IBAL, with no statistically significant differences against คึกคัก /khtúk.khák/ and สดใส /sòt.sǎj/ in CLAR and CONN. As such, มีชีวิตชีวา /mix.chīx.wit.chīx.wāx/ was selected as the final translation for vibrant.

5.1.8. Monotonous

Except for UNDR, no other criterion shows statistically significant differences in performance. Since น่าเบื่อ $/\mathrm{n}\hat{a}$:.b\u00fcaa/ outperformed the rest in terms of UNDR with p < 0.001, น่าเบื่อ $/\mathrm{n}\hat{a}$:.b\u00fcaa/ was selected as the final translation for *monotonous*.

6. Discussion and Conclusion

In this work, we proposed a structured and quantitative framework for the translation of soundscape attributes from the standardized English terms in the ISO 12913 series of

 Table 4

 Final Thai translation of the circumplex soundscape attributes.

English Attribute	Final Thai	Translation
Pleasant	น่าฟัง	/nâː.fāŋ/
Annoying	น่ารำคาญ	/nâː.rām.kʰāːn/
Eventful	มีอะไร	/mīː.ʔàʔ.rāj/
Uneventful	ไม่มีอะไร	/mâj.mīː.?à?.rāj/
Calm	สงบ	/sàʔ.ŋòp/
Chaotic	วุ่นวาย	/wûn.wāːj/
Monotonous	น่าเบื่อ	/nâː.bùa/
Vibrant	มีชีวิตชีวา	$/\text{mir.c}^{\text{h}}\overline{\text{i}}\text{r.w}\text{i}\text{t.c}^{\text{h}}\overline{\text{i}}\text{r.w}\overline{\text{a}}\text{r}/$

standards to a local language. By considering the interattribute relationships of soundscape attributes on the circumplex model, a set of questionnaire items and corresponding evaluation criteria was developed to evaluate the linguistic-cultural suitability and psychometric equivalence of the candidate translations. The proposed framework was then applied to the soundscape attribute translation process for the Thai language as an initial study.

The translation process involves two phases, the first being parallel translations by linguistic experts and a group discussion to obtain a shortlist of candidate translations. The second phase applied the proposed quantitative framework to assess the translation candidates and select the final set of translations based on the evaluation scores. In total, 31 participants who are bilingual in Thai and English were recruited to participate in the pilot validation questionnaire. The proposed evaluation metrics were computed based on the raw questionnaire responses and statistical tests were performed to identify the most suitable translation for each of the soundscape attributes.

The use of a quantitative framework has greatly facilitated the process of identifying and verifying the strengths and weaknesses of each candidate translation, and the data can continue to provide insights into the linguistic and psychometric properties of the translations for the experimental validation stage and future studies based on this set of translations.

The data collected under the quantitative framework can also be used as conditioning or calibrating data for future studies. For example, the ratings or evaluation scores can be used as additional measurement terms in numerical techniques, such as structural equation modelling (SEM; see Ullman and Bentler, 2012) and confirmatory factor analysis (CFA; see Brown and Moore, 2012), to better compensate

for known construct deviations of the translated versions. To illustrate, the Montreal study in Tarlao et al. (2021) may benefit from having the evaluation scores for the French translations available to assist the modelling, or SEM findings from the Korean study in Hong and Jeon (2015) can be transformed for use in other settings with the evaluation data for Korean translations.

As with any survey and statistical method, a sufficiently large sample representative of the target population is required. However, due to the reliance on bilingual speakers, the cultural equivalence between the monolingual speakers of the target language and the bilingual speakers is crucial in ensuring the validity of the quantitative framework. As such, having multiple intermediary languages, instead of relying solely on English, may also be useful in ensuring multilingual equivalence across all translations. For example, regional lingua francas, such as Hindi, Spanish, French, or Arabic, can be used as alternate intermediary languages to allow access to a larger pool of bilingual speakers. It is also possible to adapt the framework for comparison of any two languages which may not necessarily include English. Additionally, establishing a bilingual relation between two sets of translations allows comparison to other languages whose relationship to one of the languages in previously studied pairs has been established.

The proposed quantitative framework is also currently being used for the translation of soundscape attributes to Bahasa Melayu, which is a national language of both Malaysia and Singapore. The quantitative nature of the assessment data would allow for statistical comparison of cross-national differences and similarities in the linguistic and psychometric properties of the candidate translations. Although the proposed framework has been constructed specifically for the ISO 12913 circumplex model, it is also applicable to other octant-based circumplex models. Moreover, it is also possible to adapt or extend the current framework for the translation of other psychoacoustic descriptors or models where the preservation of the inter-descriptor construct is crucial.

All in all, the authors hope that the proposed framework will continue to assist other researchers in the field of soundscapes and psychoacoustics working on a translation, and act as a step forward in transforming the traditionally subjective and heavily expert-reliant process into one that is more robust and verifiable.

Declaration of competing interest

The authors declare that they have no known competing financial interests or personal relationships that could have appeared to influence the work reported in this paper.

Acknowledgments

This work was supported by the Google Cloud Research Credits program (GCP205559654).

The authors would like to thank Dr. Francesco Aletta, Dr. Tin Oberman, Andrew Mitchell, and Prof. Jian Kang, of the UCL Institute for Environmental Design and Engineering, The Bartlett Faculty of the Built Environment, University College London (UCL), London, United Kingdom, for coordinating the SATP project and providing assistance for the Thai Language Working Group.

We would like to also thank Pulaporn Sreewichian (School of Computing, Engineering and Built Environment, Glasgow Caledonian University, Glasgow, Scotland, United Kingdom), Kan Jitpakdi (Thai Student Society, Singapore; National University of Singapore, Singapore), Phumrapee Pisutsin (Thai Student Society, Singapore; Nanyang Technological University, Singapore), Nerinat Yongphiphatwong (Samaggi Samagom, United Kingdom; University of Cambridge, Cambridge, United Kingdom), and Siddha Kumwongwan (Samaggi Samagom, United Kingdom), for their assistance with the distribution of the quantitative validation questionnaire.

CRediT authorship contribution statement

Karn N. Watcharasupat: Conceptualization, Methodology, Formal analysis, Investigation, Writing - Original Draft, Writing - Review & Editing, Resources, Project administration. Sureenate Jaratjarungkiat: Methodology, Investigation, Writing - Review & Editing, Resources, Project administration. Bhan Lam: Conceptualization, Methodology, Formal analysis, Writing - Review & Editing, Project administration. Sujinat Jitwiriyanont: Investigation, Writing - Review & Editing. Kenneth Ooi: Methodology, Formal analysis, Writing - Review & Editing. Zhen-Ting Ong: Resources, Project administration. Nitipong Pichetpan: Investigation, Writing - Review & Editing. Kanyanut Akaratham: Resources, Writing - Review & Editing. Titima Suthiwan: Investigation. Monthita Rojtinnakorn: Investigation. Woon-Seng Gan: Writing - Review & Editing, Supervision, Funding acquisition.

References

- Aletta, F., Oberman, T., Axelsson, O., Xie, H., Zhang, Y., Lau, S.K., Tang, S.K., Jambrošic, K., de Coensel, B., van den Bosch, K., Aumond, P., Guastavino, C., Lavandier, C., Fiebig, A., Schulte-Fortkamp, B., Sarwono, J., Sudarsono, A., Astolfi, A., Nagahata, K., Jeon, J.Y., Jo, H.I., Chieng, J., Gan, W.S., Hong, J.Y., Lam, B., Ong, Z.T., Kogan, P., Silva, E.S., Manzano, J.V., Yörükoglu, P.N.D., Nguyen, T.L., Kang, J., 2020. Soundscape assessment: Towards a validated translation of perceptual attributes in different languages, in: Proceedings of the 49th International Congress and Expo on Noise Control Engineering.
- Antunes, S., Michalski, R.L.X.N., de Ulhôa Carvalho, M.L., Alves, S., 2021. Validated translation into Portuguese of perceptual attributes for soundscape assessment, in: Proceedings of the 12th European Congress and Exposition on Noise Control Engineering, pp. 710–718.
- Atlas, J.D., 1977. Negation, ambiguity, and presupposition. Linguistics and Philosophy 1, 321–336. doi:10.1007/BF00353452.
- Axelsson, O., Nilsson, M.E., Berglund, B., 2009. A Swedish instrument for measuring soundscape quality, in: Proceedings of the 8th European Conference on Noise Control.
- Axelsson, O., Nilsson, M.E., Berglund, B., 2010. A principal components model of soundscape perception. Journal of the Acoustical Society of America 128, 2836–2846. doi:10.1121/1.3493436.
- Axelsson, O., Nilsson, M.E., Berglund, B., 2012. The Swedish soundscapequality protocol. Journal of the Acoustical Society of America 131, 3476. URL: https://doi.org/10.1121/1.4709112, doi:10.1121/1.4709112.
- Borsa, J.C., Damásio, B.F., Bandeira, D.R., 2012. Cross-cultural adaptation and validation of psychological instruments: Some considerations. Paidéia (Ribeirão Preto) 22, 423–432.
- Brown, T.A., Moore, M.T., 2012. Confirmatory factor analysis. Handbook of structural equation modeling 361, 379.
- Cain, R., Jennings, P., Poxon, J., 2013. The development and application of the emotional dimensions of a soundscape. Applied Acoustics 74, 232–239. URL: http://dx.doi.org/10.1016/j.apacoust.2011.11.006, doi:10.1016/j.apacoust.2011.11.006.
- Conover, W.J., Iman, R.L., 1979. On multiple-comparisons procedures. Technical Report. Los Alamos Scientific Laboratory.
- Deng, L., Kang, J., Zhao, W., Jambrošić, K., 2020. Cross-National Comparison of Soundscape in Urban Public Open Spaces between China and Croatia. Applied Sciences 10, 960.
- Dunn, O.J., 1961. Multiple Comparisons Among Means. Journal of the American Statistical Association 56, 52. doi:10.2307/2282330.
- Dunn, O.J., 1964. Multiple Comparisons Using Rank Sums. Technometrics 6, 241–252. URL: http://www.jstor.org/stable/1266041, doi:10.2307/1266041.
- Emmorey, K., 2019. Language: Do Bilinguals Think Differently in Each Language? Current Biology 29, R1133–R1135. URL: https://doi.org/10.1016/j.cub.2019.09.009, doi:10.1016/j.cub.2019.09.009.
- Francis, W.S., 2005. Bilingual semantic and conceptual representation.

 Handbook of bilingualism: Psycholinguistic approaches, 251–
 267URL: http://books.google.com/books?hl=en&lr=&id=
 2fzBDptA5NMC&oi=fnd&pg=PA251&dq=Bilingual+Semantic+
 and+Conceptual+Representation&ots=Pn2pGeYLip&sig=
 0SNzgks&cnFph-bzEK-Gd18HSEs.
- Goddard, C., 2015. Words as Carriers of Cultural Meaning, in: The Oxford Handbook of the Word. doi:10.1163/9789004357723.
- Gudmundsson, E., 2009. Guidelines for translating and adapting psychological instruments. Nordic Psychology 61, 29–45. doi:10.1027/1901-2276.

61.2.29

- Hansen, H., Weber, R., 2009. Semantic evaluations of noise with tonal components in Japan, France, and Germany: A cross-cultural comparison. Journal of the Acoustical Society of America 125, 850–862. URL: https://doi.org/10.1121/1.3050275. doi:10.1121/1.3050275.
- Harzing, A.W., Maznevski, M., Fischlmayr, I., Yaconi, L.L., Wittenberg, K., Myloni, B., Kong Low, J.C., Castro, F.B., Zander, L., Karlsson, C., Romani, L., Feely, A., 2002. The interaction between language and culture: A test of the cultural accommodation hypothesis in seven countries. Language and Intercultural Communication 2, 120–139. doi:10.1080/14708470208668081.
- Hong, J.Y., Jeon, J.Y., 2015. Influence of urban contexts on soundscape perceptions: A structural equation modeling approach. Landscape and Urban Planning 141, 78–87. URL: http://dx.doi.org/10.1016/j. landurbplan.2015.05.004, doi:10.1016/j.landurbplan.2015.05.004.
- Huang, W., Knapp, R.B., 2018. An exploratory study of population differences based on massive database of physiological responses to music, in: Proceedings of the 7th International Conference on Affective Computing and Intelligent Interaction, pp. 524–530. doi:10.1109/ACII.2017.8273649.
- International Organization for Standardization (ISO), 2014. ISO 12913-1 Acoustics. Soundscape Part 1: Definition and conceptual framework.
- ISO, 2018. ISO/TS 12913-2 Acoustics. Soundscape Part 2: Data collection and reporting requirements.
- ISO, 2019. ISO/TS 12913-3 Acoustics. Soundscape Part 3: Data analysis. International Test Commission (ITC), 2017. The ITC Guidelines for Translating and Adapting Tests (Second edition).
- Jeon, J.Y., Hong, J.Y., Lavandier, C., Lafon, J., Axelsson, O., Hurtig, M., 2018. A cross-national comparison in assessment of urban park soundscapes in France, Korea, and Sweden through laboratory experiments. Applied Acoustics 133, 107–117. doi:10.1016/j.apacoust.2017.12.016.
- Juslin, P.N., Barradas, G.T., Ovsiannikow, M., Limmo, J., Thompson, W.F., 2016. Prevalence of emotions, mechanisms, and motives in music listening: A comparison of individualist and collectivist cultures. Psychomusicology: Music, Mind, and Brain 26, 293–326. doi:10.1037/pmu0000161.
- Kotz, S.A., Paulmann, S., 2011. Emotion, Language, and the Brain. Language and Linguistics Compass 5, 108–125.
- Kruskal, W.H., Wallis, W.A., 1952. Use of Ranks in One-Criterion Variance Analysis. Journal of the American Statistical Association 47, 583–621. URL: http://www.jstor.org/stable/2280779, doi:10.2307/2280779.
- Kuwano, S., Namba, S., Florentine, M., Da Rui, Z., Fastl, H., Schick, A., 1999. A cross-cultural study of the factors of sound quality of environmental noise. Journal of the Acoustical Society of America 105, 1081. URL: https://doi.org/10.1121/1.424845, doi:10.1121/1.424845.
- Lindquist, K.A., MacCormack, J.K., Shablack, H., 2015. The role of language in emotion: Predictions from psychological constructionism. Frontiers in Psychology 6, 1–17. doi:10.3389/fpsyg.2015.00444.
- Mohamed, M.A.E., Dokmeci Yorukoglu, P.N., 2020. Indoor soundscape perception in residential spaces: A cross-cultural analysis in Ankara, Turkey. Building Acoustics 27, 35–46. doi:10.1177/1351010X19885030.
- Nacaskul, K., 2013. The Phonological System in Thai. 7th ed., Chulalongkorn University Press, Bangkok.
- Nagahata, K., 2018. Linguistic issues we must resolve before the standardization of soundscape research, in: Proceedings of the 11th European Congress and Exposition on Noise Control Engineering, pp. 2459–2464.
- Nagahata, K., 2019. Examination of soundscape-quality protocols in Japanese. Proceedings of the 48th International Congress and Exhibition

- on Noise Control Engineering.
- Panicacci, A., 2014. Emotions from a bilingual point of view: personality and emotional intelligence in relation to perception and expression of emotions in the L1 and L2. International Journal of Bilingual Education and Bilingualism 17, 727–730. doi:10.1080/13670050.2013.857505.
- Pavlenko, A., 2002. Bilingualism and emotions. Multilingua 21, 45–78. doi:10.1515/mult.2002.004.
- Pavlenko, A., 2012. Affective processing in bilingual speakers: Disembodied cognition? International Journal of Psychology 47, 405–428. doi:10.1080/00207594.2012.743665.
- Pennycook, A., Candlin, C.N., 2017. The cultural politics of English as an international language. Routledge.
- Phan, H.A.T., Nishimura, T., Phan, H.Y.T., Yano, T., Sato, T., Hashimoto, Y., 2008. Annoyance from road traffic noise with horn sounds: A cross-cultural experiment between Vietnamese and Japanese, in: Proceedings of the 9th Congress of the International Commission on the Biological Effects of Noise, pp. 688–698.
- Post, M., 2008. Adjectives in Thai: Implications for a functionalist typology of word classes. Linguistic Typology 12, 339–381. doi:10.1515/LITY. 2008.041.
- Schatz, R., Egger-Lampl, S., Masuch, K., 2012. The Impact of Test Duration on User Fatigue and Reliability of Subjective Quality Ratings. Journal of the Audio Engineering Society 60, 63–73.
- Schwarz, D., Lemaitre, G., Aramaki, M., Kronland-Martinet, R., 2016.Effects of test duration in subjective listening tests. Proceedings of the 42nd International Computer Music Conference, 514–518.
- Sperber, A.D., Devellis, R.F., Boehlecke, B., 1994. Cross-cultural translation: Methodology and Validation. Journal of Cross-Cultural Psychology 25, 501–524. doi:10.1177/0022022194254006.
- Sudarsono, A.S., Setiasari, W., Sarwono, S.J., Nitidara, N.P.A., 2022. The development of standard perceptual attributes in Indonesian for sound-scape evaluation: Result from initial study. Journal of Applied Science and Engineering (Taiwan) 25, 215–222. doi:10.6180/jase.202202{_}}25(1).0022.
- Takahashi, K., Thepkanjana, K., 1997. Negation in Thai serial verb constructions: A pragmatic study, in: Southeast Asian Linguistic Studies in Honor of Vichin Panupong. Chulalongkorn University Press, pp. 273– 282.
- Tarlao, C., Steele, D., Fernandez, P., Guastavino, C., 2016. Comparing soundscape evaluations in French and English across three studies in Montreal, in: Proceedings of the 45th International Congress and Exposition on Noise Control Engineering, pp. 6855–6861.
- Tarlao, C., Steffens, J., Guastavino, C., 2021. Investigating contextual influences on urban soundscape evaluations with structural equation modeling. Building and Environment 188, 107490. URL: https://doi.org/10.1016/j.buildenv.2020.107490, doi:10.1016/j.buildenv.2020.
- Tingsabadh, M.R.K., Abramson, A.S., 1993. Thai. Journal of the International Phonetic Association 23, 24–28. URL: https://www.cambridge.org/core/article/thai/E8DF7F30D887DB49BC1E9F48163CB7E6, doi:DOI:10.1017/S0025100300004746.
- Ullman, J.B., Bentler, P.M., 2012. Structural equation modeling. Handbook of Psychology, Second Edition 2.
- Wild, D., Grove, A., Martin, M., Eremenco, S., McElroy, S., Verjee-Lorenz, A., Erikson, P., 2005. Principles of good practice for the translation and cultural adaptation process for patient-reported outcomes (PRO) measures: Report of the ISPOR Task Force for Translation and Cultural

- Adaptation. Value in Health 8, 94–104. URL: http://dx.doi.org/10.1111/j.1524-4733.2005.04054.x, doi:10.1111/j.1524-4733.2005.04054.x.
- Winskel, H., 2013. The emotional Stroop task and emotionality rating of negative and neutral words in late Thai-English bilinguals. URL: http://dx.doi.org/10.1080/00207594.2013.793800, doi:10.1080/00207594.2013.793800.
- Wu, C., Zhang, J., Yuan, Z., 2022. An ERP investigation on the second language and emotion perception: the role of emotion word type. International Journal of Bilingual Education and Bilingualism 25, 539–551. URL: https://doi.org/10.1080/13670050.2019.1703895, doi:10.1080/13670050.2019.1703895.
- Yu, C.J., Kang, J., 2014. Soundscape in the sustainable living environment: A cross-cultural comparison between the UK and Taiwan. Science of the Total Environment 482-483, 501-509. URL: http://dx.doi.org/10.1016/j.scitotenv.2013.10.107, doi:10.1016/j.scitotenv.2013.10.107.

Appendix A. Results of the Validation Questionnaire

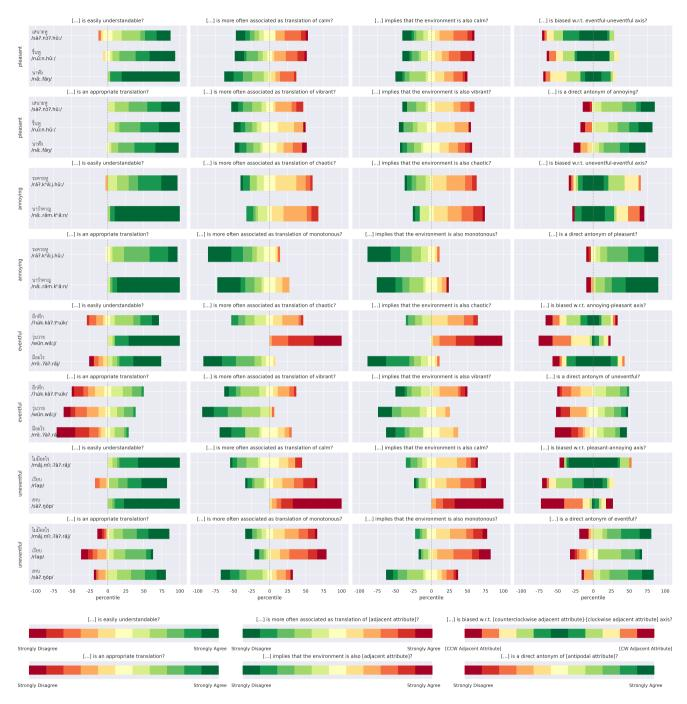


Figure A.1: Validation questionnaire results for attributes on the main axes.

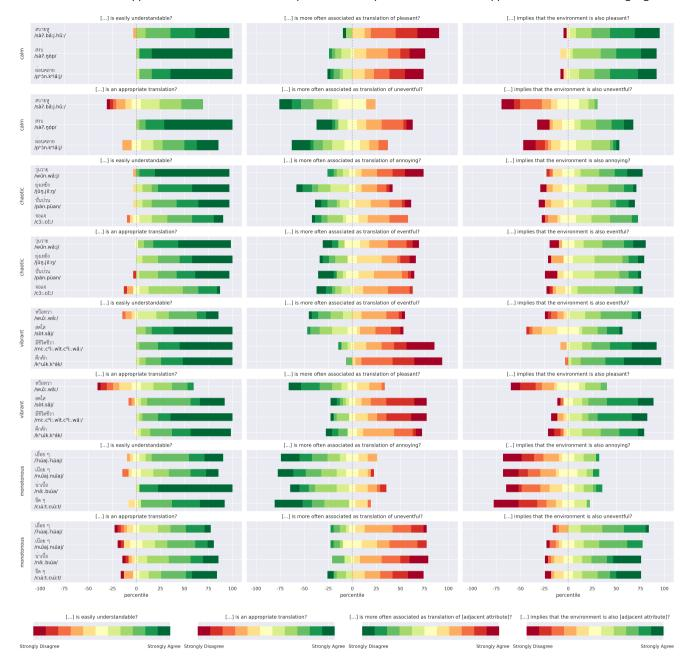


Figure A.2: Validation questionnaire results for attributes on the derived axes.

Appendix B. Results of Statistical Tests on the Evaluation Scores

p-values of the Kruskal–Wallis tests and the posthoc Conover–Iman tests. Double asterisks (**) and single asterisk (*) indicate statistical significance at 1% and 5%, respectively. For Conover–Iman tests, the pairwise tests are listed in the order of increasing p-value, and the candidate translation with the higher average score in the respective criterion is always listed on the left of each pair.

Eng. Attr.	Criterion	Statistica	l Test				<i>p</i> -value	
Pleasant	APPR	Kruskal–\	Wallis				0.486	
	UNDR	Kruskal–\	Wallis				< 0.001	**
		Conover-	lman					
		น่าฟัง	/nâː.fāŋ/	V	เสนาะหู	/sàʔ.nòʔ.hǔː/	< 0.001	**
Annoying		น่าฟัง	/nâː.fāŋ/	٧	รื่นหู	/rŵːn.hǔː/	< 0.001	**
		รื่นหู	/rŵːn.hŭː/	V	เสนาะหู	/sàʔ.nòʔ.hǔː/	0.049	*
	CLAR	Kruskal–\	0.695					
	ANTO	Kruskal–Wallis						
	ORTH	Kruskal–Wallis						
	NCON	Kruskal–Wallis						
	IBAL	Kruskal–Wallis						
	APPR	Kruskal–\	Vallis				<0.001	**
		Conover-	lman					
		น่ารำคาญ	/nâː.rām.kʰāːn/	V	ระคายหู	/ráʔ.kʰāːj.hǔː/	< 0.001	**
	UNDR	Kruskal–\	Wallis				< 0.001	**
		Conover-	lman					
		น่ารำคาญ	/nâː.rām.kʰāːn/	V	ระคายหู	/ráʔ.kʰāːj.hŭː/	< 0.001	**
	CLAR	Kruskal–\	Vallis				0.179	
	ANTO	Kruskal–\	Wallis				0.085	
	ORTH	Kruskal–\	Wallis				0.801	
	NCON	Kruskal–\	Vallis				0.128	
	IBAL	Kruskal–\	Vallis				0.859	
Pleasant	APPR	Kruskal–\	Vallis				0.030	*
		Conover-	lman					
		อึกทึก	$/$? $\dot{\omega}$ k.k \dot{a} ?. t^h $\dot{\omega}$ k $/$	V	มือะไร	/mīː.?à?.rāj/	0.027	*
		วุ่นวาย	/wûn.wāːj/	V	มีอะไร	/mīː.?à?.rāj/	0.202	
		อึกทึก	$/$? $ù$ k.k $à$?. t^h \acute{u} k $/$	V	วุ่นวาย	/wûn.wāːj/	≈1.000	
	UNDR	Kruskal–\	Wallis				< 0.001	**
		Conover-	lman					
		วุ่นวาย	/wûn.wāːj/	V	อ็กทึก	$/$? $\dot{\omega}$ k.k \dot{a} ?. t^h $\dot{\omega}$ k $/$	< 0.001	**
		วุ่นวาย	/wûn.wāːj/	V	มีอะไร	/mīː.?à?.rāj/	0.002	**
		มือะไร	/mīː.ʔàʔ.rāj/	V	อึกทึก	/ʔẁk.kàʔ.tʰẃk/	0.047	*
	CLAR	Kruskal–\	Wallis				< 0.001	**

Eng. Attr.	Criteria	Statistical	Test				<i>p</i> -value	
		Conover–I	man					
		มือะไร	/mīː.ʔàʔ.rāj/	V	วุ่นวาย	/wûn.wāːj/	< 0.001	*
		มือะไร	/mīː.ʔàʔ.rāj/	V	อ็กทึก	/ʔẁk.kàʔ.tʰẃk/	< 0.001	k
		อึกทึก	$/$? $ù$ k. k à?. t h \acute{u} k $/$	V	วุ่นวาย	/wûn.wāːj/	0.284	
	ANTO	Kruskal–W	/allis				0.671	
	ORTH	Kruskal–W	/allis				< 0.001	
		Conover-I	man					
		มือะไร	/mīː.ʔàʔ.rāj/	V	วุ่นวาย	/wûn.wāːj/	< 0.001	
		อ็กทึก	/ʔẁk.kàʔ.tʰẃk/	V	วุ่นวาย	/wûn.wāːj/	0.025	
		มือะไร	/mīː.ʔàʔ.rāj/	V	อึ๊กทึก	/ʔẁk.kàʔ.tʰẃk/	0.055	
	NCON	Kruskal–W	/allis				< 0.001	
		Conover-I	man					
		มือะไร	/mīː.ʔàʔ.rāj/	V	วุ่นวาย	/wûn.wāːj/	< 0.001	
		มือะไร	/mīː.ʔàʔ.rāj/	V	อึกทึก	/ʔẁk.kàʔ.tʰẃk/	< 0.001	
		อึกทึก	$/$? $ù$ k. k à $?.t$ h \acute{u} k $/$	V	วุ่นวาย	/wûn.wāːj/	0.351	
	IBAL	Kruskal–W	/allis				< 0.001	
		Conover-I	man					
		มือะไร	/mīː.ʔàʔ.rāj/	V	วุ่นวาย	/wûn.wāːj/	< 0.001	
		อีกทึก	/ʔẁk.kàʔ.tʰẃk/	V	วุ่นวาย	/wûn.wāːj/	0.002	
		มือะไร	/mīː.ʔàʔ.rāj/	V	อ็กทึก	$/$? $ù$ k. k à?. t^h \acute{u} k $/$	0.078	
Uneventful	APPR	Kruskal–W	/allis				0.014	
		Conover-I						
		ไม่มีอะไร	/mâj.mīː.ʔàʔ.rāj/	V	เรียบ	/rîap/	0.010	
		สงบ	/sàʔ.ŋòp/	V	เรียบ	/rîap/	0.261	
		ไม่มีอะไร	/mâj.mīz.?à?.rāj/	V	สงบ	/sàʔ.ŋòp/	0.599	
	UNDR	Kruskal–W	/allis				<0.001	
		Conover-I	man					
		สงบ	/sàʔ.ŋòp/	V	เรียบ	/riap/	< 0.001	
		ไม่มีอะไร	/mâj.mīː.ʔàʔ.rāj/	V	เรียบ	/rîap/	0.044	
		สงบ	/sàʔ.ŋòp/	V	ไม่มีอะไร	/mâj.mīː.ʔàʔ.rāj/	0.437	
	CLAR	Kruskal–W	/allis				0.003	
		Conover-I						
		ไม่มีอะไร	/mâj.mīz.?à?.rāj/	V	สงบ	/sàʔ.ŋòp/	0.003	
		ไม่มีอะไร	/mâj.mīz.?à?.rāj/	V	เรียบ	/rîap/	0.051	
		เรียบ	/rîap/	V	สงบ	/sà?.ŋòp/	≈1.000	
	ANTO	Kruskal–W	/allis				0.027	
		Conover-I				•		
		สงบ	/sà?.ŋòp/	V	เรียบ	/rîap/	0.048	
		ไม่มีอะไร	/mâj.mīz.?à?.rāj/	V	្ ទ ើមប	/rîap/	0.064	
		สงบ	/sàʔ.ŋòp/	V	ไม่มีอะไร	/mâj.mīz.?à?.rāj/	≈1.000	

Eng. Attr.	Criteria	Statistical	Test				<i>p</i> -value	
		Conover–Ir	nan					
Eng. Attr. Calm Chaotic		ไม่มีอะไร	$/$ mâj.m \bar{i} z.?à?.r \bar{a} j $/$	V	สงบ	/sàʔ.ŋòp/	< 0.001	**
		เรียบ	/rîap/	V	สงบ	/sàʔ.ŋòp/	< 0.001	**
		ไม่มีอะไร	/mâj.mīː.ʔàʔ.rāj/	V	เรียบ	/rîap/	0.022	*
	NCON	Kruskal–W	allis				0.018	*
		Conover-Ir	nan					
		ไม่มีอะไร	/mâj.mīː.ʔàʔ.rāj/	V	สงบ	/sà?.ŋòp/	0.017	*
		ไม่มีอะไร	/mâj.mīː.?àʔ.rāj/	V	เรียบ	/rîap/	0.138	
		เรียบ	/rîap/	V	สงบ	/sàʔ.ŋòp/	≈1.000	
	IBAL	Kruskal–W	allis				< 0.001	*
		Conover-Ir						
		เรียบ	/rîap/	V	สงบ	/sàʔ.ŋòp/	< 0.001	*
		ไม่มีอะไร	/mâj.mīː.?à?.rāj/	V	สงบ	/sàʔ.ŋòp/	< 0.001	*
		เรียบ	/rîap/	V	ไม่มีอะไร	/mâj.mīː.ʔàʔ.rāj/	≈1.000	
 Calm	APPR	Kruskal–W	Kruskal-Wallis			< 0.001	*	
		Conover-Ir						
		สงบ	/sàʔ.ŋòp/	V	สบายหู	/sàʔ.bāːj.hǔː/	< 0.001	*
		สงบ	/sàʔ.ŋòp/	V	ผ่อนคลาย	/pʰòn.kʰlāːj/	< 0.001	*
		ผ่อนคลาย	/pʰɔ̀n.kʰlāːj/	V	สบายหู	/sà?.bāːj.hǔː/	<0.001	*
	UNDR	Kruskal–W	allis				< 0.001	*
		Conover-Ir						
		สงบ	/sàʔ.ŋòp/	V	สบายหู	/sàʔ.bāːj.hǔː/	< 0.001	*
		ผ่อนคลาย	/pʰɔ̀n.kʰlāːj/	V	สบายหู	/sàʔ.bāːj.hǔː/	0.021	*
		สงบ	/sàʔ.ŋòp/	V	ผ่อนคลาย	/pʰɔ̀n.kʰlāːj/	0.279	
	CLAR	Kruskal–W	allis				0.414	
	CONN	Kruskal–W	allis				0.133	
	IBAL	Kruskal–W	allis				0.002	*
		Conover–Ir						
		สงบ	/sà?.ŋòp/	V	สบายหู	/sà?.bāːj.hŭː/	0.001	*
		ผ่อนคลาย	/pʰòn.kʰlāːj/	V	สบายหู	/sàʔ.bāːj.hǔː/	0.072	
		สงบ	/sàʔ.ŋòp/	V	ผ่อนคลาย	/pʰɔ̀n.kʰlāːj/	0.485	
Chaotic	APPR	Kruskal–W	allis				<0.001	*
		Conover–Ir						
		วุ่นวาย	/wûn.wāːj/	V	จอแจ	/z̄32.z̄c̄2/	< 0.001	*
		ยุ่งเหยิง	/jûŋ.jɤ̞̞̞ːŋ/	V	จอแจ	/cɔ̄ː.cɛ̄ː/	< 0.001	*
		ปั่นป่วน	/pàn.pùan/	V	จอแจ .'.	/z̄ɔ.ːc̄z/	0.002	*
		วุ่นวาย	/wûn.wāːj/	V	ปั่นป่วน	/pàn.pùan/	0.229	
		วุ่นวาย	/wûn.wāːj/	V	ยุ่งเหยิง	/jûŋ.jɤ̞̞̞ːŋ/	0.556	
		ยุ่งเหยิง	/jûŋ.jɤ̞̞̞̞̞̞ֈ	V	ปั่นป่วน	/pàn.pùan/	≈1.000	

Eng. Attr.	Criteria	Statistical To	est				<i>p</i> -value	
Eng. Attr.		Conover–Iman						
		วุ่นวาย						
		วุ่นวาย	/wûn.wāːj/	V	ปั่นป่วน	/pàn.pùan/	< 0.001	;
		1	/ /jûŋ.jɤ̞ːŋ/	V	จอแจ	/cɔ̄ː.cɛ̄ː/	0.003	;
		•	/wûn.wāːj/	٧	ยุ่งเหยิง	/jûŋ.jɤ̞̞̞̞̞ֈ	0.017	:
		ปั่นป่วน	/pàn.pùan/	٧	จอแจ	/cɔ̄ː.cɛ̄ː/	0.054	
			/jûŋ.jɤ̞ːŋ/	V	ปั่นป่วน	/pàn.pùan/	≈1.000	
	CLAR	Kruskal–Wal				,,,,,,,,,,,,,,,,,,,,,,,,,,,,,,,,,,,,,,,	0.030	
		Conover-Ima	an					
		ยุ่งเหยิง	/jûŋ.jɤ̞̞̞̞̞ֈ	V	วุ่นวาย	/wûn.wāːj/	0.035	
		i	/pàn.pùan/	V	วุ่นวาย	/wûn.wāːj/	0.133	
			/cɔ̄ː.cɛ̄ː/	V	วุ่นวาย	/wûn.wāːj/	0.197	
			/pàn.pùan/	V	้ จอแจ	/cɔ̄ː.cɛ̄ː/	≈1.000	
			/jûŋ.jɤ̞ːŋ/	V	จอแจ	/cɔ̄ː.cɛ̄ː/	≈1.000	
		•	/jûŋ.jɤ̞ːŋ/	V	ปั่นป่วน	/pàn.pùan/	≈1.000	
	CONN	Kruskal–Wal	llis			<u> </u>	0.126	
	IBAL	Kruskal–Wal	llis				0.771	
 Vibrant	APPR	Kruskal–Wal	lis				< 0.001	
		Conover-Ima	an					
		มีชีวิตชีวา	/miː.cʰīː.wít.cʰīː.wāː/	٧	หวือหวา	/wŭr.wăr/	< 0.001	
		คึกคัก	/kʰẃk.kʰák/	٧	หวือหวา	/wŭr.wăr/	< 0.001	
		สดใส	/sòt.sǎj/	٧	หวือหวา	/wŭː.wǎː/	< 0.001	
		มีชีวิตชีวา	/miː.cʰīː.wít.cʰīː.wāː/	٧	สดใส	/sòt.sǎj/	0.002	
		คึกคัก	$/k^h$ úk. k^h ák $/$	٧	สดใส	/sòt.sǎj/	0.383	
		มีชีวิตชีวา	/miː.cʰīː.wít.cʰīː.wāː/	V	คึกคัก	$/k^{h}$ úk. k^{h} ák $/$	0.401	
	UNDR	Kruskal–Wallis					< 0.001	
		Conover-Ima	an					
			/sòt.sǎj/	٧	หวือหวา	/wŭr.wăr/	< 0.001	
			/miː.cʰīː.wít.cʰīː.wāː/	٧	หวือหวา	/wŭː.wǎː/	< 0.001	
			$/k^{h}$ úk. k^{h} ák $/$	٧	หวือหวา	/wŭː.wǎː/	< 0.001	
			/miː.cʰīː.wít.cʰīː.wāː/	٧	คึกคัก	$/k^{h}$ úk. k^{h} ák $/$	≈1.000	
			/sòt.sǎj/	٧	คึกคัก	$/k^{h}$ úk. k^{h} ák $/$	≈1.000	
		สดใส	/sòt.sǎj/	٧	มีชีวิตชีวา	/miː.cʰīː.wít.cʰīː.wāː/	≈1.000	
	CLAR	Kruskal–Wal	lis				< 0.001	
		Conover-Ima			aae a	, LT (LT		
			/wŭː.wǎː/	V	มีชีวิตชีวา	/miː.cʰīː.wít.cʰīː.wāː/	< 0.001	
			/wŭː.wǎː/	V	คึกคัก ๆ	/kʰúk.kʰák/	< 0.001	
		•	/wŭː.wǎː/	V	สดใส	/sòt.sǎj/	< 0.001	
		•	/sòt.sǎj/	V	มีชีวิตชีวา	/miː.cʰīː.wít.cʰīː.wāː/	0.224	
			/sòt.sǎj/	٧	คึกคัก สสา	/kʰúk.kʰák/	0.426	
		คึกคัก 	/kʰúk.kʰák/	V	มีชีวิตชีวา	/miː.cʰīː.wít.cʰīː.wāː/	≈1.000	
	CONN	Kruskal–Wal	lis				< 0.001	

Eng. Attr.	Criteria	Statistical	Test				<i>p</i> -value	
		Conover–I	man					
_		มีชีวิตชีวา	/miː.cʰīː.wít.cʰīː.wāː/	٧	หวือหวา	/wŭr.wăr/	< 0.001	**
		คึกคัก	$/k^{h}$ úk. k^{h} ák $/$	٧	หวือหวา	/wŭː.wǎː/	< 0.001	**
		สดใส	/sòt.sǎj/	٧	หวือหวา	/wŭː.wǎː/	0.005	**
		มีชีวิตชีวา	/miː.cʰīː.wít.cʰīː.wāː/	٧	สดใส	/sòt.sǎj/	0.080	
		คึกคัก	$/k^{h}$ úk. k^{h} ák $/$	٧	สดใส	/sòt.sǎj/	0.120	
		มีชีวิตชีวา	/miː.cʰīː.wít.cʰīː.wāː/	V	คึกคัก	/kʰẃk.kʰák/	≈1.000	
	IBAL	Kruskal–W	/allis				0.017	*
		Conover-I	man					
		มีชีวิตชีวา	/miː.cʰīː.wít.cʰīː.wāː/	٧	คึกคัก	/kʰẃk.kʰák/	0.029	*
		มีชีวิตชีวา	/miː.cʰīː.wít.cʰīː.wāː/	٧	หวือหวา	/wŭː.wǎː/	0.057	
		มีชีวิตชีวา	/miː.cʰīː.wít.cʰīː.wāː/	٧	สดใส	/sòt.sǎj/	0.078	
		สดใส	/sòt.sǎj/	٧	คึกคัก	$/k^{h}$ úk. k^{h} ák $/$	≈1.000	
		หวือหวา	/wŭː.wǎː/	٧	คึกคัก	$/k^{h}$ úk. k^{h} ák $/$	≈1.000	
		สดใส	/sòt.sǎj/	V	หวือหวา	/wŭː.wǎː/	≈1.000	
Monotonous	APPR	Kruskal–W	/allis				0.425	
	UNDR	Kruskal–W	/allis				< 0.001	**
		Conover-I	man					
		น่าเบื่อ	/nâː.bùa/	V	เนื้อย ๆ	/nѿaj.nѿaj/	< 0.001	**
		น่าเบื่อ	/nâː.bẁa/	٧	เอื่อย ๆ	/ʔẁaj.ʔẁaj/	< 0.001	**
		น่าเบื่อ	/nâː.bùa/	٧	จืด ๆ	/cùːt.cùːt/	< 0.001	**
		จืด ๆ	/cùːt.cùːt/	٧	เนื้อย ๆ	/nѿaj.nѿaj/	0.042	*
		จืด ๆ	/cùːt.cùːt/	٧	เอื่อย ๆ	/ʔẁaj.ʔẁaj/	0.944	
		เอื่อย ๆ	/ʔẁaj.ʔẁaj/	V	เนื้อย ๆ	/nѿaj.nѿaj/	≈1.000	
	CLAR	Kruskal–W	/allis				0.269	
	CONN	Kruskal–W	/allis				0.608	
	IBAL	Kruskal–W	/allis				0.292	

[End of table]