Unconventional pressure-driven metamagnetic transitions in topological van der Waals magnets

Tiema Qian[†],¹ Eve Emmanouilidou[†],¹ Chaowei Hu,¹ Jazmine C. Green,¹ Igor I. Mazin,^{2,3} and Ni Ni^{1,*}

¹Department of Physics and Astronomy and California NanoSystems Institute,

University of California, Los Angeles, Los Angeles, CA 90095, USA

²Department of Physics and Astronomy, George Mason University, Fairfax, VA 22030, USA

³Quantum Science and Engineering Center, George Mason University, Fairfax, VA 22030, USA

(Dated: March 23, 2022)

Activating metamagnetic transitions between ordered states in van der Waals magnets and devices bring great opportunities in spintronics. We show that external pressure, which enhances the interlayer hopping without introducing chemical disorders, triggers multiple metamagnetic transitions upon cooling in the topological van der Waals magnets $Mn(Bi_{1-x}Sb_x)_4Te_7$, where the antiferromagnetic interlayer superexchange coupling competes with the ferromagnetic interlayer coupling mediated by the antisite Mn spins. The temperature-pressure phase diagrams reveal that while the ordering temperature from the paramagnetic to ordered states is almost pressure-independent, the metamagnetic transitions show non-trivial pressure and temperature dependence, even re-entrance. For these highly anisotropic magnets, we attribute the former to the ordering temperature being only weakly dependent on the intralayer parameters, the latter to the parametrically different pressure and temperature dependence of the two interlayer couplings. Our independent probing of these disparate magnetic interactions paves an avenue for efficient magnetic manipulations in van der Waals magnets.

I. INTRODUCTION

Van der Waals (vdW) magnets have laid the material foundation for engineering two-dimensional (2D) thinfilm devices and heterostructures with intrinsic magnetism. Triggering metamagnetic transitions between ordered states and understanding how such manipulations are driven open up unprecedented opportunities in magneto-electronics, spintronics and topotronics(1– 16). Versatile means, including layer-thickness engineering, electro-gating, chemical doping, strain, pressure, etc. have been actively explored to modify the three major interactions including magnetic anisotropy, interlayer and intralayer magnetic couplings, with the aim of tuning the competing magnetic states. However, due to the lack of vdW magnets with comparable ferromagnetic (FM) and antiferromagnetic (AFM) energies, despite extensive efforts, the activation of the metamagnetic transitions between these two states has only been unambiguously experimentally realized in CrI_3 and CrSBr insulators (10– 18), and there they are likely triggered by the structural changes. This has hindered progress in understanding the roles that these disparate magnetic interactions play in driving such transitions.

Recently, the $MnBi_{2n}Te_{3n+1}$ (MBT) family has been discovered to be intrinsic vdW magnets with non-trivial band topology (19–34). They are composed of alternating (n-1) [Bi₂Te₃] quintuple layers (QLs) and one [MnBi₂Te₄] septuple layer (SL). In the 2D limit of MnBi₂Te₄, due to the interplay of magnetism and band topology, emergent phenomena including the quantized Hall conductance, Chern insulator state and large layer Hall effect have been observed (35–38). Besides their fascinating non-trivial band topology, this is a family with great structural and magnetic tunability. With increasing n, MnBi₂Te₄, MnBi₄Te₇ and MnBi₆Te₁₀ become A-type antiferromagnets, while MnBi₈Te₁₃ becomes FM. Particularly, the as-grown MnBi₄Te₇ and MnBi₆Te₁₀ may become FM under certain growth conditions (26, 39), indicating close proximity of FM and AFM energy scales in this family. Chemical doping has been used to tune the magnetism in MBT (40-44). The effect can be best seen in $Mn(Bi_{1-x}Sb_x)_4Te_7$, where a doping-dependent metamagnetic transition between the FM and AFM states is observed upon cooling (43). However, the vacancies and antisite disorder introduced by doping are uncontrollable, making the delineation of the effects of the three major magnetic interactions challenging. On the other hand, external pressure serves as a semi-in-situ tuning knob and compresses the unit cell without changing chemical disorder. This tuning knob becomes even more advantageous for the vdW materials since it compresses more along the out-of-plane direction than in the plane (45-48). This may lead to a much stronger pressure effect on the interlayer coupling than the intralayer parameters. However, it has been seldom applied to the MBT family where the understanding of these magnetic interactions still remain elusive (46– 49). Here, using electrical transport and magnetometry measurements, we show the extremely sensitive pressuredriven activation and manipulation of the metamagnetic transitions in Sb-doped MnBi₄Te₇, which are non-trivial and even re-entrant. By systematic investigations of the temperature-pressure (T-P) phase diagrams, we further demonstrate that our experiment provides a rare platform to distinguish and understand the effects of magnetic anisotropy, interlayer and intralayer couplings on

^{*} Corresponding author: nini@physics.ucla.edu

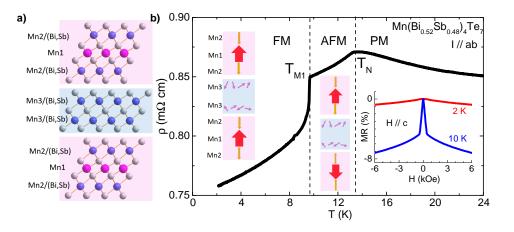


Figure 1. (a): The crystal structure of $Mn(Bi_{1-x}Sb_x)_4Te_7$. Sb doping can introduce $Mn_{(Bi,Sb)}$ antisites. Mn1 represents the Mn atoms on the Mn site; Mn2 labels the Mn atoms on the (Bi, Sb) site in the SLs; Mn3 denotes the Mn atoms on the (Bi, Sb) site in the QLs. (b) The temperature-dependent resistivity, $\rho(T)$ of x = 0.48 sample under ambient pressure, with schematics of the magnetic structures (43). Upon cooling, Mn1 sublattice undergoes PM \rightarrow AFM \rightarrow FM transitions. In these ordered states, Mn1 and Mn2 sublattices are always AFM to each other along the *c* axis while Mn3 spins are paramagnetic. Right inset: its magnetoresistance MR(H) in the FM state (2 K) and AFM state (10 K).

vdW magnetism.

II. RESULTS

In $Mn(Bi_{1-x}Sb_x)_4Te_7$, Sb atoms not only replace Bi atoms but also promote site mixing between Sb and Mn. The presence of $Mn_{(Bi,Sb)}$ antisites leads to Mn1, Mn2 and Mn3 sublattices, as depicted in Fig. 1 (a). As a consequence of the competition between the "standard" Mn1-Mn1 AFM interlayer superexchange interaction assisted by hopping to the Bi/Sb/Te atoms and the Mn3mediated Mn1-Mn1 FM interlayer exchange interaction, this series has comparable FM and AFM energies (43). The x = 0 member is an A-type antiferromagnet with the spins ferromagnetically aligned in the *ab* plane but antiferromagnetically aligned along the c axis. For x < 0.57, the dominant Mn1 sublattice first enters the A-type AFM state and then undergoes an AFM to low-temperature FM metamagnetic transition. For $x \ge 0.57$, only one transition from PM to FM state exists.

In MBT, magnetism strongly couples with the charge As an example, Fig. 1 (b) presents the carriers. temperature-dependent resistivity, $\rho(T)$, magnetoresistance (MR) and the cartoon magnetic structures of $Mn(Bi_{0.52}Sb_{0.48})_4Te_7$ (43). Note that since the Mn2 spins are always antiferromagnetically coupled with the Mn1 sublattice, we will, for simplicity, focus on the Mn1 sublattice. Upon cooling, $\rho(T)$ decreases with two slope changes. One is at $T_N = 13.3$ K, associated with the PM to AFM transition of the Mn1 lattice. The other is a sharp resistivity drop at $T_{M1} = 9.7$ K, arising from the AFM to FM metamagnetic transition of the Mn1 spins. MR(H) with H//c and I//ab shows distinct behaviors when the Mn1 spins are in the FM and AFM states, as

seen in the inset of Fig. 1 (b). At 10 K, a sharp decrease of MR appears at around 0.4 kOe by $\sim 5\%$. This drop comes from the decrease of the spin disorder scattering when the system goes from the AFM to forced FM state at 0.4 kOe, the spin-flip field of Mn1 (43). On the other hand, at 2 K, where the Mn1 spins are in the FM state, a weak monotonic decrease in MR occurs across the coercive field. In this paper, together with the magnetic data, the distinct MR behaviors discussed above will be used to differentiate if the Mn1 spins are AFM or FM.

A. The pressure-switching of magnetic states

Five different doping levels (x = 0, 0.48, 0.57, 0.67 and 0.76) were selected for the pressure study, as shown in Fig. 2. For x = 0, at 0 GPa, $\operatorname{Mn}(\operatorname{Bi}_{1-x}\operatorname{Sb}_x)_4\operatorname{Te}_7$ is AFM below $T_N = 12.2$ K, as indicated by the anomaly in $\rho(T)$ (Fig. 2 (a)) and the sharp decrease of MR at the spin-flip field of ~ 2 kOe at 2 K (Fig. 2 (f)). T_N decreases slightly with pressure, similar to a previous study (49). All MR curves at $P \leq 1.1$ GPa show a clear sudden drop, indicating that the system remains in the AFM state under pressure.

For x = 0.48 (Fig. 2 (b) and (g)), the ordering temperature T_N is essentially unaffected by pressure up to 1.97 GPa, the highest pressure we applied. In sharp contrast, the FM to AFM metamagnetic transition at T_{M1} is extremely sensitive to pressure and becomes first-order like under pressure. At 0.89 GPa, T_{M1} is completely suppressed, leaving the ground state as AFM. Indeed, our MR data at 2 K (Fig. 2(g)) shows a weak monotonic decrease for $P \leq 0.55$ GPa that is consistent with a FM ground state, while for $P \geq 0.89$ GPa, the sharp drop in MR reveals the AFM ground state.

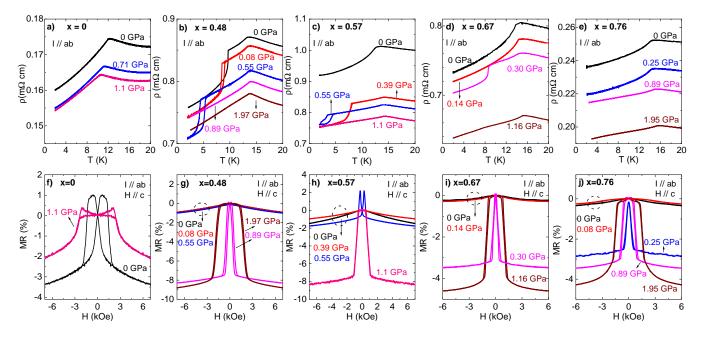


Figure 2. The effect of external pressures on the electrical properties of $Mn(Bi_{1-x}Sb_x)_4Te_7$ (x = 0, 0.48, 0.57, 0.67 and 0.76). (a)-(e) $\rho(T)$ at different pressures with the current I//ab plane. (f)-(j): MR(H) at 2 K under pressures with I//ab and H//c. The sharp drop in MR indicates the Mn1 spins are at the AFM state while the MR showing weak field dependence suggests FM state of the Mn1 spins.

For x = 0.57, at 0 GPa, the PM to FM transition is revealed by the single resistivity anomaly at T_C shown in Fig. 2(c) and the weak monotonic MR decrease at 2 K (Fig. 2(h)). The application of hydrostatic pressure has a dramatic effect on this material. At 0.39 GPa, $\rho(T)$ shows two slope changes, similar to what we observed for x = 0.48 below 0.55 GPa, suggesting the emergence of a pressure-induced AFM phase between $T_N = 14.4$ K and $T_{M1} = 8.0$ K. T_N slightly increases with pressure while T_{M1} is completely suppressed above 0.55 GPa. MR measurements confirm that the ground state is AFM for $P \leq 0.55$ GPa and FM for $P \geq 1.1$ GPa.

For x = 0.67, although the pressure effect seems similar to that of x = 0.57, the ground state at 0.30 GPa is a puzzle. The $\rho(T)$ data implies PM \rightarrow AFM \rightarrow FM transitions and thus a FM ground state (Fig. 2(d)); however, the MR at 2 K shows a sharp drop by 3%, indicating an AFM ground state (Fig. 2(i)). These contradicting observations may suggest the re-entrance of AFM state, which will be discussed later.

The x = 0.76 data are even more intriguing. Despite the envelope of $\rho(T)$ barely changing under pressure (Fig. 2(e)), remarkably, the MR data shown in Fig. 2(j) suggests that this compound is the most sensitive to pressure among all, with the ground state being FM below 0.08 GPa and AFM above 0.25 GPa.

To further investigate the aforementioned pressureinduced metamagnetic transitions and the puzzling ground states, magnetic susceptibility $\chi(T)$ and isothermal magnetization M(H) were measured for the x =0.57, 0.67 and 0.76 compounds with H||c, as shown in Fig. 3. For x = 0.57, at ambient pressure, $\chi(T)$ shows a steep upturn plateau at T_C of 13.4 K and a large bifurcation between the field-cooled (FC) and zero-fieldcooled (ZFC) data (Fig. 3(a)); together with the typical hysteresis loop in M(H) at 2 K (Fig. 3(b)), this indicates a FM ground state. At 0.34 GPa, the envelope of $\chi(T)$ evolves to show two anomalies. A cusp (PM to AFM) at $T_N = 14.0$ K and a steep upturn plateau (AFM to FM) at $T_{M1} = 6.7$ K. Under higher pressures, T_N slightly moves to higher temperature, while T_{M1} is completely suppressed above 0.64 GPa, where the M(H) at 2 K shows the spin-flip feature, consistent with an AFM ground state.

For x = 0.67, $\chi(T)$ resembles that of x = 0.57. Under pressure, a cusp feature, absent at ambient pressure, sets in around 14 K, showing weak pressure dependence; meanwhile, the steep upturn feature with a broad maximum is suppressed by pressure. However, closer examination of the 0.33 GPa data reveals that upon cooling. following the broad maximum, an additional "kink" feature highlighted by the circle in Fig. 3(c) emerges in the FC $\chi(T)$, suggesting three sequential magnetic transitions. Indeed, the M(H) data shown in Figs. 3(d-e) indicate complex phase transitions. At 0 GPa, the sample remains FM below T_C ; at 0.24 GPa, it undergoes a PM \rightarrow AFM \rightarrow FM transition; at 0.33 GPa, it goes from PM to AFM at T_N , then the first metamagnetic transition from the AFM state to the FM state at T_{M1} , and then the second metamagnetic transition from the FM state to the AFM state at T_{M2} . Above 0.50 GPa, it remains AFM below T_N .

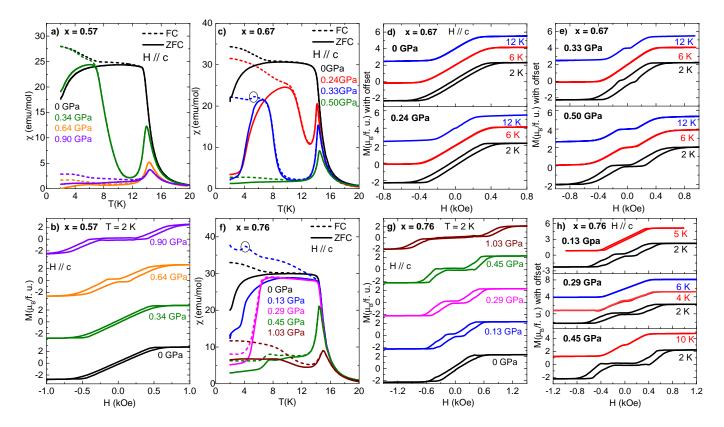


Figure 3. The effect of external pressures on the magnetic properties of $Mn(Bi_{1-x}Sb_x)_4Te_7$ (x = 0.57, 0.67 and 0.76): (a), (c), (f) The temperature dependant ZFC and FC magnetic susceptibility $\chi(T)$ with H/c. (b), (g): The isothermal magnetization M(H) at 2 K at different pressures for x = 0.57 (b), and 0.76 (g). (d), (e) and (h): at fixed pressures, the M(H) curves at different temperatures for x = 0.67 ((d) and (e)), and x = 0.76 (h). M(H) data are analyzed to remove the lead signal, so slight discontinuity in data are induced.

The x = 0.76 data show some similarities with those for x = 0.67. At 0.13 GPa, following the broad maximum (Fig. 3(f)), a kink feature in FC $\chi(T)$ sets in at $T_{M2} = 4.2$ K which, together with Fig. 3(g), suggests a metamagnetic transition from a FM state to an AFM state at T_{M2} . T_{M2} increases under pressure, which manifests as a sharp drop in $\chi(T)$ at 0.29 GPa and then becomes a cusp feature at 0.45 GPa. The sequence of these phase transitions can also be inferred from the M(H)data (Fig. 3(h)). Upon cooling, at 0 GPa, it stays FM; at 0.13 and 0.29 GPa, it is FM \rightarrow AFM; above 0.45 GPa, it remains AFM.

B. Doping-dependent T - P phase diagrams

Based on our data in Fig. 2 and 3, Figs. 4 (a)-(e) summarize the temperature-pressure (T-P) phase diagrams. The upper phase line represents the ordering transition from the PM state to the ordered state while the lower phase line marks the metamagnetic transitions between ordered states. Results from resistivity and magnetic data are in excellent agreement with each other.

We found that the upper phase line is weakly pressure dependent. In stark contrast, the lower phase line is unusually sensitive to pressure. Overall, the external pressure squeezes out FM and stabilizes AFM, leading to the unconventional lower phase line, which manifests in three remarkable manners. For the lower doping levels (x = 0.48 and 0.57), T_{M1} , which marks the first-order AFM to FM metamagnetic transition, monotonically decreases with external pressure. For the intermediate doping level of x = 0.67, the re-entrant AFM state appears at T_{M2} from ~ 0.2 GPa to 0.4 GPa, leading to a nonmonotonic phase line with the first-order phase line of T_{M1} decreasing with pressure and the second-order phase line of T_{M2} increasing with pressure. For the high doping level x = 0.76, T_{M1} disappears, but T_{M2} monotonically increases with the upper phase line.

We also note that the pressure required to switch the ground state from FM to AFM decreases with x, ranging from ~ 0.6 GPa at x = 0.48 to ~ 0.1 GPa at x = 0.76.

C. Microscopic understanding of the T - P phase diagrams

The fact that these phase diagrams are strongly doping-dependent suggests that a model that considers

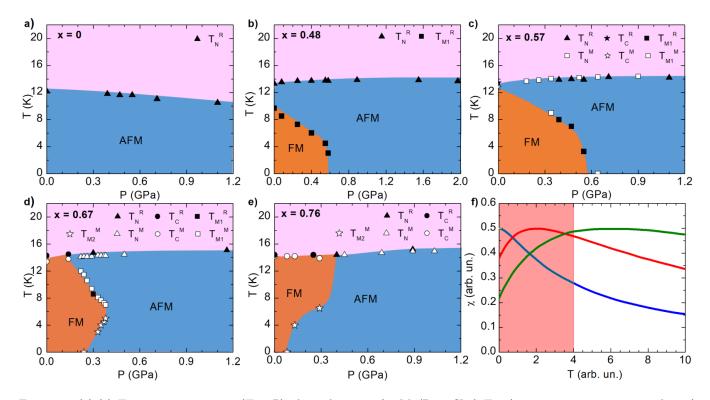


Figure 4. (a)-(e) Temperature-pressure (T - P) phase diagrams for $Mn(Bi_{1-x}Sb_x)_4Te_7$ (x = 0, 0.48, 0.57, 0.67 and 0.76) under pressures. T_C and T_N are the magnetic ordering temperatures of a PM to FM or AFM transition, respectively. T_{M1} and T_{M2} are the metamagnetic temperatures where an AFM \rightarrow FM transition or a FM \rightarrow AFM transition appears upon cooling, respectively. T_N^R , T_C^R and T_{M1}^R were extracted by taking the first derivative of resistivity data. T_N^M , T_C^M , T_{M1}^M and T_{M2}^M are determined by the first derivative of magnetic susceptibility data and then confirmed with isothermal magnetization measurements across critical temperatures. Note: the \Box/\blacksquare phase line representing the AFM to FM metamagnetic transition upon cooling is a first-order phase line while the others are all second-order phase lines. (f) Typical behavior of susceptibility in a system with antiferromagnetic or spin-glass type correlations. The blue/red/green lines correspond to $T_{CW} \approx 3,7$ and 15. note that in a limited temperature range shown by pink shading, χ can either grow, decay, or show non-monotonic behavior.

the chemical complexity in this series has to be developed for quantitative understanding.

Several aspects are particularly unexpected, if not counterintuitive. First, as represented by the upper phase line, at sufficiently high doping levels (Fig. 4d,e), the magnetic order switches suddenly from FM to AFM with pressure, yet the transition temperature (T_C or T_N , respectively) is basically unchanged (a very tiny notch is barely discernible at the triple point at x = 0.76). Naïvely speaking, one would expect that at the triple point where the magnetic order is fully frustrated, the transition temperature, if at all existed, should be much lower.

Second, pressure induces ferromagnetism at low temperature, but the order switches back to AFM upon cooling. Such FM to AFM metamagnetic transitions are rare (the best known example is FeRh) (50, 51), and usually driven by the large volume effect at the metamagnetic transition (Clausius-Clapeyron theorem). This does not seem to be the case in our material, especially in view of the fact that the metamagnetic transitions marked with stars in Fig. 4d,e are second-order and are unlikely to be due to the volume effect. Finally, the sign of the pressure coefficient of the metamagnetic transitions, dT_M/dP , varies with doping: $dT_M/dP < 0$ for $x \leq 0.6$, $dT_M/dP > 0$ for $x \geq 0.7$, and for x = 0.67 it is positive at low, and negative at higher temperatures.

These seemingly perplexing observations are all rooted in the unique separation of magnetic interaction in $Mn(Bi_{1-x}Sb_x)_4Te_7$. Indeed, it can be viewed, in a first approximation, as two overlapping magnetic subsystems, shaded in Fig. 1a as pink and blue. In the discussion below, for simplicity, the former shall be referred to as Mn1 and the latter as Mn3.

Let us first consider Mn1. A single Mn1 layer forms a 2D magnetic system with strong FM intraplanar coupling J > 0 and weak interplanar coupling of varying sign $|J_{\perp}| \ll J$. In addition, it may have intraplanar magnetic anisotropy, which can, without loss of generality, be absorbed into a single-site term, so that the total magnetic Hamiltonian looks like

$$H_{11} = \sum_{ii'} J \mathbf{S}_{\mathbf{i}} \cdot \mathbf{S}_{\mathbf{i}'} + \sum_{ij} J_{\perp} \mathbf{S}_{\mathbf{i}} \cdot \mathbf{S}_{\mathbf{j}} + \sum_{i} K S_{iz}^{2}.$$
 (1)

Here i, i' denote sites in the same layer, and i, j in the

neighboring layers.

1. Weakly pressure-dependent ordering temperatures

Per Mermin-Wagner theorem, in the 2D limit, a system does not order at any finite T if the exchange coupling is isotropic or with an easy-plane anisotropy (K > 0). On the other hand, a 2D easy-axis system with K < 0 and/or nonzero J_{\perp} orders at a temperature generally determined as

$$T_c = \frac{a|J|}{b + \log(J/J_{\text{eff}})} \tag{2}$$

where a, b and c are constants of the order of 1, and J_{eff} is a combination of J_{\perp} and K that reduces to K in the $J_{\perp} \rightarrow 0$ limit. For instance, in Ref.(52) an expression for J_{eff} was derived as $J_{\text{eff}} = K + J_{\perp} + \sqrt{K^2 + 2KJ_{\perp}}$.

According to the Stoner-Wohlfarth model(53), we can estimate |K| and $|J_{\perp}|$. For the x = 0 sample with the spin-flip transition, $|SJ_{\perp}| = g\mu_B H_c/z$ and $|SK| = g\mu_B (H_{ab} - 2H_c)/2$, where $H_{ab} = 1.2$ T is the field for the Mn1 spins to saturate along the *ab* plane and $H_c = 0.14$ T is the spin-flip field along the *c* axis, g = 2, S = 5/2 and z = 2 is the number of nearest Mn interlayer neighbors. The calculated |SK| = 0.053 meV and $|SJ_{\perp}| = 0.008$ meV. So, we conclude that our materials are in the regime where $K^2 \gg J_{\perp}^2$. In this regime, the ordering temperature $(T_N \text{ or } T_C)$ can be approximated as

$$T_c \approx \frac{a|J|}{b + \log(J/K)} \tag{3}$$

As we can see, T_c is only controlled by J and K, which characterize the intralayer magnetic dynamics. Specifically, T_c depends logarithmically weakly on the ratio of J/K. So, the ordering temperature is expected to be weakly pressure dependent, with maybe a tiny notch right at the triple point where J_{\perp} is fully compensated. Indeed, in our experiment, T_N or T_C varies little in the entire set of experiments, between ~ 11 K (x = 0, P = 1.1 GPa) and ~ 15 K (x = 0.76, P = 0.9 GPa).

Therefore, as a material system in the $K^2 \gg J_{\perp}^2$ regime, although the sign of J_{\perp} defines the long-range order in the *c* direction, the ordering temperature depends logarithmically weakly on the ratio of J/K. Consequently, neither T_N nor T_C are sensitive to the external pressures we applied (only up to 2 GPa) and are oblivious to the metamagnetic transitions under pressure.

2. Pressure-activation of metamagnetic transitions

Let us now turn to the pressure dependence of the metamagnetic transition. To understand it, we observe that a FM ordered Mn1 plane induces an exchange bias field H_{ex} in a magnetically disordered Mn3 layer. Assuming that the magnetic susceptibility of the latter is

$$H_{13} = \pm \chi_3(T) H_{ex}^2, \tag{4}$$

where the plus sign corresponds to AFM stacking of the Mn1 plane, and the minus to the FM stacking. Obviously, this Mn3-mediated interaction is always ferromagnetic, and competes with the standard Mn1-Mn1 superexchange (43).

Let us now estimate the pressure dependence of both interlayer terms using a simple Hubbard model. To this end, we consider two possible exchange paths. One is the "standard" superexchange, when an electron virtually hops from the effective Mn1 layer (which includes the entire pink region in Fig. 1a) to anions in the effective Mn3 layer (Bi, Sb or Te), and then to the next Mn1 layer. We will assign to Mn one effective d level, E_d , and to all anions one effective p level, $E_p,$ with the charge transfer energy $\Delta E = E_d - E_p$, and a Hubbard repulsion U. The second exchange path is from the effective Mn1 to individual Mn3 ions. Importantly, E_p , E_d and U are atomic parameters and are not sensitive to pressure. On the contrary, the hopping amplitudes, t_{pd} for the former path and t_{dd} for the latter are very sensitive to the interlayer distance.

The first path defines the standard AFM superexchange,

$$J_{\perp}^{\rm afm} \propto t_{pd}^4 / \Delta E^2 U. \tag{5}$$

The second determines the exchange bias parameter in Eq. 4,

$$H_{ex} \propto t_{dd}.$$
 (6)

Per Eq. 4, this generates

$$J_{\perp}^{\rm fm} \propto t_{dd}^2 \chi_3(T). \tag{7}$$

Note that the same conclusion can be achieved by diagonalizing a three site Hubbard model with half-filling under an assumption that all sites have the same U and hopping $t_{12} = t_{13} = t_{dd}$.

The corollary is that, while both J_{\perp}^{afm} and J_{\perp}^{fm} are expected to increase with pressure, the former grows as the forth power of the effective hopping, and the latter only as the second power. Since the metamagnetic temperature (T_{M1} or T_{M2}) is defined by J_{\perp} (the transition occurs when it is fully compensated, $J_{\perp} = 0$), it is very sensitive to pressure because the AFM part grows much faster with pressure. Therefore, as expected from the model analysis above, pressure favors the AFM order.

The most intriguing part is the exotic temperature dependence of the metamagnetic transition, with at least one concentration (x = 0.67) with the recurrent behavior. In order to understand that, recall that the only temperature-dependent parameter in Eqs. 5 and 7 is $\chi_3(T)$. Let us estimate its temperature dependence. For small doping levels we can neglect the internal interactions inside the Mn3 layer, so that $\chi_3(T)$ is described by the Curie law, $\chi_3(T) \propto 1/T$. At higher concentrations it is reasonable to assume (and this is also supported by neutron data) that the interactions in the Mn3 layer are random in sign and amplitude (43), so on the mean field level they would freeze into a spin glass state with the net magnetization $\langle M_3 \rangle = 0$. While fluctuations beyond the mean field can completely destroy the spin-glass transition, or drive it to extremely low temperatures, the magnetic susceptibility of such systems would behave similar to that in a usual antiferromagnet. That is to say, the susceptibility will decay at high T as $\chi_3(T) \propto 1/(T + T_{CW})$ (we are using the convention where $T_{CW} > 0$ for the antiferromagnetic response), and has a maximum at some temperature $T_0 < T_{CW}$, and T_{CW} is on the order of the average interaction strength in the Mn3 plane. A typical $\chi_3(T)$ is shown in Fig. 4(f), where the approximate behavior of $\chi_3(T)$ for $T_{CW} = 3$, 7 and 15 is plotted (in arbitrary units). Note that T_{CW} is growing with the concentration, first very weakly, than rapidly. Therefore the temperature range of interest (the shaded region in Fig. 4) may fall either entirely in the range of $\chi_3(T)$ decreasing with temperature (small concentration of Mn3), or entirely in the range of increasing $\chi_3(T)$ (large concentrations), or even span both regimes (intermediate concentrations).

Now we can complete the microscopic explanation of all nontrivial behaviors listed in the beginning of this section. For x = 0, the Mn3 concentration is very low, so $J_{\perp}^{\text{afm}} > J_{\perp}^{\text{fm}}$ holds below T_N for all pressures. For x = 0.48 and 0.57, the relatively larger Mn3 concentration (still low concentration case) makes $J_{\perp}^{\rm fm}$ strong enough to compete with J_{\perp}^{afm} . Since χ_3 and thus J_{\perp}^{fm} increase upon cooling, below the ordering temperature, an AFM to FM transition appears at T_{M1} . Upon compressing, J_{\perp}^{afm} increases faster than J_{\perp}^{fm} , so T_{M1} decreases with pressure. For x = 0.67 (intermediate concentration case), at low pressures, $J_{\perp}^{\text{fm}} > J_{\perp}^{\text{afm}}$ holds for $T < T_C$. But above a threshold pressure, J_{\perp}^{afm} is favored over J_{\perp}^{fm} at T_N . Then upon cooling, χ_3 and J_{\perp}^{fm} first rise and then decrease, so an AFM to FM transition appears at T_{M1} and then a FM to AFM transition shows up at T_{M2} . Finally, with increasing pressure, the faster growing J_{\perp}^{afm} leads to decreasing T_{M1} and increasing T_{M2} . For x = 0.76, χ_3 decreases upon cooling (large concentration case), as well as $J_{\perp}^{\rm fm}$. Therefore the FM to AFM transition occurs at $T_{M2} < T_C$. With increasing pressure, J_{\perp}^{afm} grows faster, thus T_{M2} increases with pressure.

III. DISCUSSION

In the topological vdW magnets Sb-doped MnBi₄Te₇, the Mn spins have the stacking of -(Mn1+Mn2)-Mn3-(Mn1+Mn2)-. This arrangement leads to two types of interlayer exchange pathways, the antiferromagnetic superexchange interaction through anions and the ferromagnetic exchange interaction mediated by Mn3, which have made this material system superior for tuning. Through the application of external pressure, we observe rare pressure-activated metamagnetic transitions with non-trivial pressure- and temperature- dependence and even re-entrance. Particularly, for the x = 0.67 sample with a PM to FM transition at ambient pressure, it undergoes sequential transitions from PM \rightarrow AFM \rightarrow $FM \rightarrow AFM$ at 0.33 GPa. These unconventional behaviors are shown to be due to the competition between the aforementioned two interlayer interactions since the former is the forth power of the effective interlayer hopping with weak temperature-dependence and the latter is the second power, and has strong temperature dependence. Furthermore, in stark contrast, the pressure effect on the ordering temperature from the PM to ordered state, whether T_N or T_C , is weak. We argue that this is because the ordering temperature depends logarithmically weakly on the ratio of the intralayer coupling and magnetic anisotropy for vdW magnets with strong magnetic anisotropy, the case here.

Our results have several implications. First, by pressurizing Sb-doped MnBi₄Te₇, we demonstrate the independent probing of magnetic anisotropy, intralayer and interlayer magnetic couplings in vdW magnets. We elucidate their distinct pressure dependence and reveal their individual effects on the ordering temperatures and the triggering of the metamagnetic transitions under pressure and temperature. This is crucial for the applications of vdW magnets and devices in magneto-electronics, spintronics and topotronics. Third, the argument that Mn3mediated interlayer exchange interactions must be FM in the Mn-Mn3-Mn stacking, points out a material design strategy to engineer FM couplings in vdW and heterostructural magnets. Lastly, as vdW magnets with non-trivial band topology, these pressure-driven metamagnetic transitions, will surely cause pressure-driven topological phase transitions in Sb-doped MnBi₄Te₇, leading to new magnetic topological phases, which will be interesting for future investigations.

IV. MATERIALS AND METHODS

A. Single crystal growth and characterization

Single crystals were grown using the flux method (43). Powder X-ray diffraction was performed via a PANalytical Empyrean diffractometer (Cu K α radiation) to determine the phase purity. The Sb doping levels of the $Mn(Bi_{1-x}Sb_x)_4Te_7$ crystals refer to the actual concentrations, determined by wavelength dispersive spectroscopy.

B. Magnetic and electrical property measurements

Magnetic susceptibility and isothermal magnetization measurements under pressure were performed in a Quantum Design (QD) Magnetic Property Measurement System (MPMS3) with H//c. Electrical transport measurements were performed in a QD DynaCool Physical Property Measurement System (PPMS). Resistivity and magnetoresistance measurements were performed using the four-probe method, with I//ab and H//c. To eliminate unwanted contributions from mixed transport channels of the magnetotransport data, data were collected while sweeping the magnetic field from -9 T to 9 T. The data were then symmetrized to obtain $\rho_{xx}(H)$ using $\rho_{xx}(H) = (\rho_{xx}(H) + \rho_{xx}(-H))/2$. The MR was defined as $(\rho_{xx}(H) - \rho_{xx}(0))/\rho_{xx}(0)$.

C. Measurements under pressures

For the transport properties under pressure, a C&T Factory commercial piston pressure cell compatible with

- K. S. Novoselov, A. Mishchenko, A. Carvalho, A. H. C. Neto, 2D materials and van der Waals heterostructures. *Science* 353, aac9439 (2016).
- [2] C. Gong, L. Li, Z. Li, H. Ji, A. Stern, Y. Xia, T. Cao, W. Bao, C. Wang, Y. Wang, Z. Q. Qiu, R. J. Cava, S. G. Louie, J. Xia, X. Zhang, Discovery of intrinsic ferromagnetism in two-dimensional van der Waals crystals. *Nature* 546, 265-269 (2017).
- [3] Y. Deng, Y. Yu, Y. Song, J. Zhang, N. Z. Wang, Z. Sun, Y. Yi, Y. Z. Wu, S. Wu, J. Zhu, others, Gate-tunable room-temperature ferromagnetism in two-dimensional Fe₃GeTe₂. *Nature* 563, 94-99 (2018).
- [4] Z. Wang, T. Zhang, M. Ding, B. Dong, Y. Li, M. Chen, X. Li, J. Huang, H. Wang, X. Zhao, Y. Li, D. Li, C. Jia, L. Sun, H. Guo, Y. Ye, D. Sun, Y. Chen, T. Yang, J. Zhang, S. Ono, Z. Han, Z. Zhang, Electric-field control of magnetism in a few-layered van der Waals ferromagnetic semiconductor. *Nat. Nanotechnol.* **13**, 554-559 (2018).
- [5] T. Kong, K. Stolze, E. I. Timmons, J. Tao, D. Ni, S. Guo, Z. Yang, R. Prozorov, R. J. Cava, VI₃-a new layered ferromagnetic semiconductor. *Adv. Mater.* **31**, 1808074 (2019).
- [6] X. Sun, W. Li, X. Wang, Q. Sui, T. Zhang, Z. Wang, L. Liu, D. Li, S. Feng, S. Zhong, H. Wang, V. Bouchiat, M. Nunez Regueiro, N. Rougemaille, J. Coraux, A. Purbawati, A. Hadj-Azzem, Z. Wang, B. Dong, X. Wu, T. Yang, G. Yu, B. Wang, Z. Han, X. Han, Z. Zhang, Room temperature ferromagnetism in ultra-thin van der Waals crystals of 1T-CrTe₂. Nano Res. **13**, 3358-3363 (2020).
- [7] A. F. May, D. Ovchinnikov, Q. Zheng, R. Hermann, S. Calder, B. Huang, Z. Fei, Y. Liu, X. Xu, M. A. McGuire,

a QD PPMS was used; for the magnetic properties under pressure, a HMD pressure cell compatible with a QD MPMS3 was applied. Daphne Oil 7373 (54) was used as the hydrostatic pressure medium. A Pb piece was used as a manometer by tracking the pressure dependence of its superconducting transition, which is described by $dT_c/dP = -0.361(5)$ K/GPa (55). The magnetic signal from Pb was subtracted from the total magnetic signal to obtain the magnetic data of the samples.

D. Acknowledgements

Work at UCLA was supported by the U.S. Department of Energy (DOE), Office of Science, Office of Basic Energy Sciences under Award Number DE-SC0021117. I. M. acknowledges support from DOE under the grant DE-SC0021089. C. H. thanks the support by the Julian Schwinger Fellowship at UCLA.

Ferromagnetism near room temperature in the cleavable van der Waals crystal Fe_5GeTe_2 . ACS nano 13, 4436-4442 (2019).

- [8] E. Gati, Y. Inagaki, T. Kong, R. J. Cava, Y. Furukawa, P. C. Canfield, S. L. Bud'Ko, Multiple ferromagnetic transitions and structural distortion in the van der Waals ferromagnet VI₃ at ambient and finite pressures. *Phys. Rev. B* 100, 094408 (2019).
- [9] B. Li, Z. Wan, C. Wang, P. Chen, B. Huang, X. Cheng, Q. Qian, J. Li, Z. Zhang, G. Sun, B. Zhao, H. Ma, R. Wu, Z. Wei, Y. Liu, L. Liao, Y. Ye, Y. Huang, X. Xu, X. Duan, W. Ji, X. Duan, Van der Waals epitaxial growth of airstable CrSe₂ nanosheets with thickness-tunable magnetic order. *Nat. Mater.* **20**, 818-825 (2021).
- [10] B. Huang, G. Clark, E. Navarro-Moratalla, D. R. Klein, R. Cheng, K. L. Seyler, D. Zhong, E. Schmidgall, M. A. McGuire, D. H. Cobden, W. Yao, D. Xiao, P. Jarillo-Herrero, X. Xu, Layer-dependent ferromagnetism in a van der Waals crystal down to the monolayer limit. *Nature* 546, 270-273 (2017).
- [11] B. Huang, G. Clark, D. R. Klein, D. MacNeill, E. Navarro-Moratalla, K. L. Seyler, N. Wilson, M. A. McGuire, D. H. Cobden, D. Xiao, W. Yao, P. Jarillo-Herrero, X. Xu, Electrical control of 2D magnetism in bilayer CrI₃. *Nat. Nanotechnol.* **13**, 544-548 (2018).
- [12] S. Jiang, L. Li, Z. Wang, K. F. Mak, J. Shan, Controlling magnetism in 2D CrI₃ by electrostatic doping. *Nat. Nanotechnol.* **13**, 549-553 (2018).
- [13] S. Jiang, J. Shan, K. F. Mak, Electric-field switching of two-dimensional van der Waals magnets. *Nat. Mater.* 17, 406-410 (2018).

- [14] L. Webster, J.-A. Yan, Strain-tunable magnetic anisotropy in monolayer CrCl₃, CrBr₃, and CrI₃. *Phys. Rev. B.* 98, 144411 (2018).
- [15] Z. Wu, J. Yu, S. Yuan, Strain-tunable magnetic and electronic properties of monolayer CrI₃. *Phys. Chem. Chem. Phys.* **21**, 7750-7755 (2019).
- [16] T. Song, Z. Fei, M. Yankowitz, Z. Lin, Q. Jiang, K. Hwangbo, Q. Zhang, B. Sun, T. Taniguchi, K. Watanabe, M. A. McGuire, D. Graf, T. Cao, J.-H. Chu, D. H. Cobden, C. R. Dean, D. Xiao, X. Xu, Switching 2D magnetic states via pressure tuning of layer stacking. *Nat. Mater.* 18, 1298-1302 (2019).
- [17] J. Cenker, S. Sivakumar, K. Xie, A. Miller, P. Thijssen, Z. Liu, A. Dismukes, J. Fonseca, E. Anderson, X. Zhu, X. Roy, D. Xiao, J.-H. Chu, T. Cao, X. Xu, Reversible strain-induced magnetic phase transition in a van der Waals magnet. *Nat. Nanotechnol.* **17**, 256-261 (2022).
- [18] N. P. Wilson, K. Lee, J. Cenker, K. Xie, A. H. Dismukes, E. J. Telford, J. Fonseca, S. Sivakumar, C. Dean, T. Cao, X. Roy, X. Xu, X. Zhu, Interlayer electronic coupling on demand in a 2D magnetic semiconductor. *Nat. Mater.* **20**, 1657-1662 (2021).
- [19] D. S. Lee, T.-H. Kim, C.-H. Park, C.-Y. Chung, Y. S. Lim, W.-S. Seo, H.-H. Park, Crystal structure, properties and nanostructuring of a new layered chalcogenide semiconductor, Bi₂MnTe₄. *CrystEngComm* **15**, 5532-5538 (2013).
- [20] M. M. Otrokov, I. I. Klimovskikh, H. Bentmann, D. Estyunin, A. Zeugner, Z. S. Aliev, S. Gaß, A. U. B. Wolter, A. V. Koroleva, A. M. Shikin, M. Blanco-Rey, M. Hoffmann, I. P. Rusinov, A. Yu. Vyazovskaya, S. V. Eremeev, Yu. M. Koroteev, V. M. Kuznetsov, F. Freyse, J. Sánchez-Barriga, I. R. Amiraslanov, M. B. Babanly, N. T. Mamedov, N. A. Abdullayev, V. N. Zverev, A. Alfonsov, V. Kataev, B. Büchner, E. F. Schwier, S. Kumar, A. Kimura, L. Petaccia, G. Di Santo, R. C. Vidal, S. Schatz, K. Kißner, M. Ünzelmann, C. H. Min, S. Moser, T. R. F. Peixoto, F. Reinert, A. Ernst, P. M. Echenique, A. Isaeva, E. V. Chulkov, Prediction and observation of an antiferromagnetic topological insulator. Nature 576, 416-422 (2019).
- [21] D. Zhang, M. Shi, T. Zhu, D. Xing, H. Zhang, J. Wang, Topological axion states in the magnetic insulator MnBi₂Te₄ with the quantized magnetoelectric effect. *Phys. Rev. Lett.* **122**, 206401 (2019).
- [22] J. Li, Y. Li, S. Du, Z. Wang, B.-L. Gu, S.-C. Zhang, K. He, W. Duan, Y. Xu, Intrinsic magnetic topological insulators in van der Waals layered MnBi₂Te₄-family materials. *Sci. Adv.* 5, eaaw5685 (2019).
- [23] Z. S. Aliev, I. R. Amiraslanov, D. I. Nasonova, A. V. Shevelkov, N. A. Abdullayev, Z. A. Jahangirli, E. N. Orujlu, M. M. Otrokov, N. T. Mamedov, M. B. Babanly, E. V. Chulkov, Novel ternary layered manganese bismuth tellurides of the MnTe-Bi₂Te₃ system: Synthesis and crystal structure. J. Alloys Compd. **789**, 443-450 (2019).
- [24] M. M. Otrokov, I. P. Rusinov, M. Blanco-Rey, M. Hoffmann, A. Y. Vyazovskaya, S. V. Eremeev, A. Ernst, P. M. Echenique, A. Arnau, E. V. Chulkov, Unique thicknessdependent properties of the van der Waals interlayer antiferromagnet MnBi₂Te₄ films. *Phys. Rev. Lett.* **122**, 107202 (2019).
- [25] C. Hu, K. N. Gordon, P. Liu, J. Liu, X. Zhou, P. Hao, D. Narayan, E. Emmanouilidou, H. Sun, Y. Liu, H. Brawer,

A. P. Ramirez, L. Ding, H. Cao, Q. Liu, D. Dessau, N. Ni, A van der Waals antiferromagnetic topological insulator with weak interlayer magnetic coupling. *Nat. Commun.* 11, 97 (2020).

- [26] J. Wu, F. Liu, M. Sasase, K. Ienaga, Y. Obata, R. Yukawa, K. Horiba, H. Kumigashira, S. Okuma, T. Inoshita, H. Hosono, Natural van der Waals heterostructural single crystals with both magnetic and topological properties. *Sci. Adv.* 5, eaax9989 (2019).
- [27] C. Hu, L. Ding, K. N. Gordon, B. Ghosh, H.-J. Tien, H. Li, A. G. Linn, S.-W. Lien, C.-Y. Huang, S. Mackey, J. Liu, P. V. S. Reddy, B. Singh, A. Agarwal, A. Bansil, M. Song, D. Li, S.-Y. Xu, H. Lin, H. Cao, T.-R. Chang, D. Dessau, N. Ni, Realization of an intrinsic ferromagnetic topological state in MnBi₈Te₁₃. Sci. Adv. 6, eaba4275 (2020).
- [28] I. I. Klimovskikh, M. M. Otrokov, D. Estyunin, S. V. Eremeev, S. O. Filnov, A. Koroleva, E. Shevchenko, V. Voroshnin, A. G. Rybkin, I. P. Rusinov, M. Blanco-Rey, M. Hoffmann, Z. S. Aliev, M. B. Babanly, I. R. Amiraslanov, N. A. Abdullayev, V. N. Zverev, A. Kimura, O. E. Tereshchenko, K. A. Kokh, L. Petaccia, G. Di Santo, A. Ernst, P. M. Echenique, N. T. Mamedov, A. M. Shikin, E. V. Chulkov, Tunable 3D/2D magnetism in the (MnBi₂Te₄)(Bi₂Te₃)_m topological insulators family. npj Quantum Mater. 5, 54 (2020).
- [29] L. Ding, C. Hu, F. Ye, E. Feng, N. Ni, H. Cao, Crystal and magnetic structures of magnetic topological insulators MnBi₂Te₄ and MnBi₄Te₇. *Phys. Rev. B* **101**, 020412 (2020).
- [30] M. Shi, B. Lei, C. Zhu, D. Ma, J. Cui, Z. Sun, J. Ying, X. Chen, Magnetic and transport properties in the magnetic topological insulators MnBi₂Te₄(Bi₂Te₃)_n (n= 1, 2). *Phys. Rev. B* 100, 155144 (2019).
- [31] Y. J. Chen, L. X. Xu, J. H. Li, Y. W. Li, H. Y. Wang, C. F. Zhang, H. Li, Y. Wu, A. J. Liang, C. Chen, S. W. Jung, C. Cacho, Y. H. Mao, S. Liu, M. X. Wang, Y. F. Guo, Y. Xu, Z. K. Liu, L. X. Yang, Y. L. Chen, Topological electronic structure and its temperature evolution in antiferromagnetic topological insulator MnBi₂Te₄. *Phys. Rev. X* 9, 041040 (2019).
- [32] S. H. Lee, Y. Zhu, Y. Wang, L. Miao, T. Pillsbury, H. Yi, S. Kempinger, J. Hu, C. A. Heikes, P. Quarterman, W. Ratcliff, J. A. Borchers, H. Zhang, X. Ke, D. Graf, N. Alem, C.-Z. Chang, N. Samarth, Z. Mao, Spin scattering and noncollinear spin structure-induced intrinsic anomalous Hall effect in antiferromagnetic topological insulator MnBi₂Te₄. *Phys. Rev. Res.* **1**, 012011 (2019).
- [33] S. Tian, S. Gao, S. Nie, Y. Qian, C. Gong, Y. Fu, H. Li, W. Fan, P. Zhang, T. Kondo, S. Shin, J. Adell, H. Fedderwitz, H. Ding, Z. Wang, T. Qian, H. Lei, Magnetic topological insulator MnBi₆Te₁₀ with a zero-field ferromagnetic state and gapped Dirac surface states. *Phys. Rev. B* **102**, 035144 (2020).
- [34] K. N. Gordon, H. Sun, C. Hu, A. G. Linn, H. Li, Y. Liu, P. Liu, S. Mackey, Q. Liu, N. Ni, D. Dessau, Strongly gapped topological surface states on protected surfaces of antiferromagnetic MnBi₄Te₇ and MnBi₆Te₁₀. arXiv:1910.13943 [cond-mat.str-el] (30 October 2019).
- [35] Y. Deng, Y. Yu, M. Z. Shi, Z. Guo, Z. Xu, J. Wang, X. H. Chen, Y. Zhang, Quantum anomalous Hall effect in intrinsic magnetic topological insulator MnBi₂Te₄. *Science* **367**, 895-900 (2020).

- [36] C. Liu, Y. Wang, H. Li, Y. Wu, Y. Li, J. Li, K. He, Y. Xu, J. Zhang, Y. Wang, Robust axion insulator and Chern insulator phases in a two-dimensional antiferromagnetic topological insulator. *Nat. Mater.* **19**, 522-527 (2020).
- [37] J. Ge, Y. Liu, J. Li, H. Li, T. Luo, Y. Wu, Y. Xu, J. Wang, High-Chern-number and high-temperature quantum Hall effect without Landau levels. *Natl. Sci. Rev.* 7, 1280-1287 (2020).
- [38] 1. A. Gao, Y.-F. Liu, C. Hu, J.-X. Qiu, C. Tzschaschel, B. Ghosh, S.-C. Ho, D. Bérubé, R. Chen, H. Sun, Z. Zhang, X.-Y. Zhang, Y.-X. Wang, N. Wang, Z. Huang, C. Felser, A. Agarwal, T. Ding, H.-J. Tien, A. Akey, J. Gardener, B. Singh, K. Watanabe, T. Taniguchi, K. S. Burch, D. C. Bell, B. B. Zhou, W. Gao, H.-Z. Lu, A. Bansil, H. Lin, T.-R. Chang, L. Fu, Q. Ma, N. Ni, S.-Y. Xu, Layer Hall effect in a 2D topological axion antiferromagnet. *Nature* **595** 521-525 (2021).
- [39] C. Yan, Y. Zhu, S. Fernandez-Mulligan, E. Green, R. Mei, B. Yan, C. Liu, Z. Mao, S. Yang, Delicate Ferromagnetism in MnBi₆Te₁₀. arXiv:2107.08137 [cond-mat.mtrlsci] (16 July 2021).
- [40] B. Chen, F. Fei, D. Zhang, B. Zhang, W. Liu, S. Zhang, P. Wang, B. Wei, Y. Zhang, Z. Zuo, J. Guo, Q. Liu, Z. Wang, X. Wu, J. Zong, X. Xie, W. Chen, Z. Sun, S. Wang, Y. Zhang, M. Zhang, X. Wang, F. Song, H. Zhang, D. Shen, B. Wang, Intrinsic magnetic topological insulator phases in the Sb doped MnBi₂Te₄ bulks and thin flakes. *Nat. Commun.* **10**, 4469 (2019).
- [41] J.-Q. Yan, S. Okamoto, M. A. McGuire, A. F. May, R. J. McQueeney, B. C. Sales, Evolution of structural, magnetic, and transport properties in MnBi_{2-x}Sb_xTe₄. *Phys. Rev. B* 100, 104409 (2019).
- [42] Y. Liu, L.-L. Wang, Q. Zheng, Z. Huang, X. Wang, M. Chi, Y. Wu, B. C. Chakoumakos, M. A. McGuire, B. C. Sales, W. Wu, J. Yan, Site mixing for engineering magnetic topological insulators. *Phys. Rev. X* 11, 021033 (2021).
- [43] C. Hu, S.-W. Lien, E. Feng, S. Mackey, H.-J. Tien, I. I. Mazin, H. Cao, T.-R. Chang, N. Ni, Tuning magnetism and band topology through antisite defects in Sb-doped MnBi₄Te₇. *Phys. Rev. B* **104**, 054422 (2021).
- [44] H. Xie, F. Fei, F. Fang, B. Chen, J. Guo, Y. Du, W. Qi, Y. Pei, T. Wang, M. Naveed, others, Charge carrier mediation and ferromagnetism induced in MnBi₆Te₁₀ magnetic topological insulators by antimony doping. J. Phys.

D: Appl. Phys 55, 104002 (2021).

- [45] Z. Zhang, Z. Chen, Y. Zhou, Y. Yuan, S. Wang, J. Wang, H. Yang, C. An, L. Zhang, X. Zhu, Y. Zhou, X. Chen, J. Zhou, Z. Yang, Pressure-induced reemergence of superconductivity in the topological kagome metal CsV₃Sb₅. *Phys. Rev. B* **103**, 224513 (2021).
- [46] K. Chen, B. Wang, J.-Q. Yan, D. Parker, J.-S. Zhou, Y. Uwatoko, J.-G. Cheng, Suppression of the antiferromagnetic metallic state in the pressurized MnSb₄Te₇ single crystal. *Phys. Rev. Mater.* **3**, 094201 (2019).
- [47] C. Pei, Y. Xia, J. Wu, Y. Zhao, L. Gao, T. Ying, B. Gao, N. Li, W. Yang, D. Zhang, H. Gou, Y. Chen, H. Hosono, G. Li, Y. Qi, Pressure-Induced topological and structural Phase transitions in an antiferromagnetic topological insulator. *Chin. Phys. Lett.* **37**, 066401 (2020).
- [48] C. Pei, M. Xi, Q. Wang, W. Shi, L. Gao, Y. Zhao, S. Tian, W. Cao, C. Li, M. Zhang, S. Zhu, Y. Chen, H. Lei, Y. Qi, Pressure-induced superconductivity and structural phase transitions in magnetic topological insulator candidate MnSb₄Te₇. arXiv:2201.07635 [cond-mat.supr-con] (19 January 2022).
- [49] J. Shao, Y. Liu, M. Zeng, J. Li, X. Wu, X.-M. Ma, F. Jin, R. Lu, Y. Sun, M. Gu, K. Wang, W. Wu, L. Wu, C. Liu, Q. Liu, Y. Zhao, Pressure-tuned intralayer exchange in superlattice-like MnBi₂Te₄/(Bi₂Te₃)_n topological insulators. *Nano Lett.* **21**, 5874-5880 (2021).
- [50] L. Vinokurova, A. Vlasov, M. Pardavi-Horváth, Pressure effects on magnetic phase transitions in FeRh and FeRhIr alloys. *Phys. Status Solidi B* 78, 353-357 (1976).
- [51] E. Stern-Taulats, T. Castán, A. Planes, L. H. Lewis, R. Barua, S. Pramanick, S. Majumdar, L. Mañosa, Giant multicaloric response of bulk Fe₄₉Rh₅₁. *Phys. Rev. B* 95, 104424 (2017).
- [52] A. A. Katanin, V. Y. Irkhin, Magnetic order and spin fluctuations in low-dimensional insulating systems. *Phys.-Usp.* **50**, 613 (2007).
- [53] E. C. Stoner, E. Wohlfarth, A mechanism of magnetic hysteresis in heterogeneous alloys. *Philos. Trans. Royal* Soc. A 240, 599-42 (1948).
- [54] K. Yokogawa, K. Murata, H. Yoshino, S. Aoyama, Solidification of high-pressure medium Daphne 7373. Jpn. J. Appl. Phys. 46, 3636 (2007).
- [55] M. Clark, T. Smith, Pressure dependence of T_c for lead. J. Low Temp. Phys. **32**, 495-503 (1978).