# Non-linear Embeddings in Hilbert Simplex Geometry<sup>\*</sup>

Frank Nielsen<sup>\*</sup> and Ke Sun<sup>†</sup>

\*Sony Computer Science Laboratories Inc. \*Japan \*ORCID: 0000-0001-5728-0726 \*Frank.Nielsen@acm.org

<sup>†</sup>CSIRO Data61, Australia <sup>†</sup>The Australian National University <sup>†</sup>ORCID: 0000-0001-6263-7355 <sup>†</sup>sunk@ieee.org

### Abstract

A key technique of machine learning is to embed discrete weighted graphs into continuous spaces for further downstream analysis. Embedding discrete hierarchical structures in hyperbolic geometry has proven very successful since it was shown that any weighted tree can be embedded in that geometry with arbitrary low distortion. Various optimization methods for hyperbolic embeddings based on common models of hyperbolic geometry have been studied. In this paper, we consider the Hilbert geometry of the standard simplex which is isometric to a vector space equipped with a symmetric polytope norm. We study the representation power of this Hilbert simplex geometry by embedding distance matrices of graphs using a fast differentiable approximation of the Hilbert metric distance. Our findings demonstrate that Hilbert simplex geometry is competitive to alternative geometries such as the Minkowski hyperboloid model of hyperbolic geometry or the Euclidean geometry for embedding tasks while being fast and numerically robust.

### 1 Introduction

Since Sarkar [37] proved that any weighted tree graph can be embedded as a Delaunay subgraph of points in hyperbolic geometry embedding nodes with arbitrary small distortions, hyperbolic embeddings have become widely popular in machine learning [36] and computer vision [15] to represent various hierarchical structures [41]. Various models [26] of hyperbolic geometry have been considered from the viewpoint of time efficiency and numerical stability [39] (e.g., Poincaré model [23], Minkowski hyperboloid model [40, 45], Klein model [8], Lorentz model [24], etc.) and extensions to symmetric matrix spaces [21] have also been considered recently.

In this work, we consider Hilbert geometry [30] which can be seen as a generalization of Klein model of hyperbolic geometry where the unit ball domain is replaced by an arbitrary open bounded convex domain  $\Omega$ . When the boundary  $\partial \Omega$  is smooth, Hilbert geometry is of hyperbolic

<sup>\*</sup>Presented at the 2nd Annual Workshop on Topology, Algebra, and Geometry in Machine Learning (TAG-ML), ICML 2023.

type (e.g., Cayley-Klein geometry [35, 38] when  $\Omega$  is an ellipsoid). When the domain is a bounded polytope, Hilbert geometry is bilipschitz quasi-isometric to a normed vector space [43], and isometric to a vector space with a polytope norm only when  $\Omega$  is a simplex [6]. It is thus interesting to consider Hilbert simplex geometry for embeddings and compare its representation performance to hyperbolic embeddings. Hilbert simplex geometry has been used in machine learning for clustering histograms or correlation matrices [28].

The paper is organized as follows: In §2, we present the Hilbert distance as a symmetrization of the oriented Funk weak distances, describe some properties of the Hilbert simplex distance, and illustrate qualitatively the ball shapes for the Funk and Hilbert distances [27]. We first consider Hilbert simplex linear embeddings and prove that Hilbert simplex distance is a nonseparable monotone distance (Theorem 1 in §2.3). Monotonicity of distances is an essential property: It states that the distance can only decrease by linear embeddings into smaller dimensional spaces. In information geometry, separable monotone divergences are exactly the class of f-divergences [1]. Aitchison non-separable distance used in compositional data analysis was proven monotone [7] only recently. We explain a connection between Aitchison distance and Hilbert distance by using the variation semi-norm in §2.4. Section 3 presents our experiments which demonstrates that in practice Funk and Hilbert non-linear embeddings outperforms or is competitive compared to various other distances (namely, Euclidean/Aitchison distance,  $\ell_1$ -distance, hyperbolic Poincaré distance) while being fast and robust to compute. Section 5 concludes this work.

### $\mathbf{2}$ Hilbert simplex geometry

#### Definition 2.1

Let  $\Omega$  be any open bounded convex set of  $\mathbb{R}^d$ . The Hilbert distance [12, 20, 30]  $\rho_{\text{HG}}^{\Omega}(p, q)$  between two points  $p, q \in \Omega$  induced by  $\Omega$  is defined as the symmetrization of the Funk distance  $\rho_{\text{FD}}^{\Omega}(p,q)$ . The Funk distance [31] is defined by

$$\rho_{\rm FD}^{\Omega}(p,q) := \begin{cases} \log\left(\frac{\|p-\bar{q}\|}{\|q-\bar{q}\|}\right) \ge 0, & p \neq q, \\ 0 & p = q. \end{cases}$$

where  $\bar{q}$  denotes the intersection of the affine ray R(p,q) emanating from p and passing through q with the domain boundary  $\partial \Omega$ . See Figure 1 for an illustration. The Funk distance is a weak metric distance since it satisfies the triangle inequality of metric distances but is an asymmetric dissimilarity measure:  $\rho_{\text{FD}}^{\Omega}(p,q) \neq \rho_{\text{FD}}^{\Omega}(q,p)$ . Thus the Hilbert distance  $\rho_{\text{HG}}^{\Omega}(p,q)$  between any two points  $p,q \in \Omega$  is:

$$\begin{split} \rho_{\mathrm{HG}}^{\Omega}(p,q) &:= \rho_{\mathrm{FD}}^{\Omega}(p,q) + \rho_{\mathrm{FD}}^{\Omega}(q,p), \\ &= \begin{cases} \log \frac{\|p-\bar{q}\|}{\|p-\bar{p}\|} \frac{\|q-\bar{p}\|}{\|q-\bar{q}\|}, & p \neq q, \\ 0 & p = q. \end{cases} \end{split}$$

where  $\bar{p}$  and  $\bar{q}$  are the two intersection points of the line (pq) with  $\partial\Omega$ , and the four collinear points are arranged in the order  $\bar{p}, p, q, \bar{q}$ . The d-dimensional Hilbert distance can also be interpreted as a 1D Hilbert distance induced by the 1D interval domain  $\Omega_{pq} := \Omega \cap (pq)$ :

$$\rho_{\mathrm{HG}}^{\Omega}(p,q) = \rho_{\mathrm{HG}}^{\Omega_{pq}}(p,q).$$

This highlights that the quantity  $\frac{\|p-\bar{q}\|}{\|p-\bar{p}\|} \frac{\|q-\bar{p}\|}{\|q-\bar{q}\|}$  does not depend on the chosen norm  $\|\cdot\|$  because we can consider the absolute value  $|\cdot|$  on the domain  $\Omega_{pq}$ . For any  $x, y \in \mathbb{R}$ ,  $\|x\| = c|x|$  and

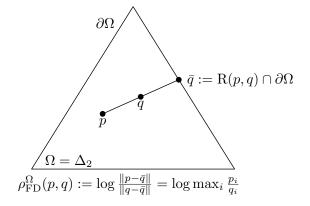


Figure 1: Funk distance defined in the open standard simplex.

||x - y|| = c|x - y| where c > 0 is a constant. Thus we can express the Hilbert distance as the logarithm of the cross-ratio:

$$\rho_{\rm HG}^{\Omega}(p,q) = \begin{cases} \log {\rm CR}(\bar{p},p;q,\bar{q}), & p \neq q, \\ 0 & p = q, \end{cases}$$

where  $\operatorname{CR}(\bar{p}, p; q, \bar{q}) := \frac{\|p-\bar{q}\| \|q-\bar{p}\|}{\|p-\bar{p}\| \|q-\bar{q}\|}$  denotes the cross-ratio. The Hilbert distance is a metric distance, and it follows from the properties of the cross-ratio [35] that straight lines are geodesics in Hilbert geometry:

$$\forall r \in [pq], \quad \rho_{\mathrm{HG}}^{\Omega}(p,q) = \rho_{\mathrm{HG}}^{\Omega}(p,r) + \rho_{\mathrm{HG}}^{\Omega}(r,q),$$

where [pq] is the closed line segment connecting p and q.

Another property is that the Hilbert distance is invariant under homographies [11] H also called collineations (projective invariance):

$$\rho_{\rm HG}^{H\Omega}(Hp, Hq) = \rho_{\rm HG}^{\Omega}(p, q),$$

where  $H\Omega := \{Hp : p \in \Omega\}$ . The Hilbert geometry of the complex Siegel ball generalizing the Klein ball has been studied in [25].

## 2.2 Hilbert simplex distance

We shall consider  $\Omega = \Delta_d$ , the open (d-1)-dimensional simplex:

$$\Delta_d := \left\{ (x_1, \dots, x_d) \in \mathbb{R}^d_{++} : \sum_{i=1}^d x_i = 1 \right\},\$$

where  $\mathbb{R}_{++} := (0, \infty)$ .

In that case, we write  $\rho_{\rm FD}(p,q) := \rho_{\rm FD}^{\Delta_d}(p,q)$ , and we have

$$\rho_{\rm FD}(p,q) = \log \max_{i \in \{1,\dots,d\}} \frac{p_i}{q_i}.$$
(1)

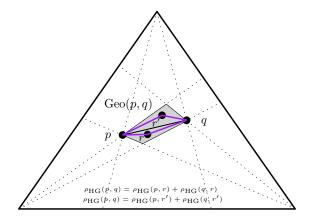


Figure 2: Non-uniqueness of geodesics in the Hilbert simplex geometry: The quadrilateral region Geo(p,q) denotes the set of points r satisfying the triangle equality with respect to p and q:  $\rho_{\text{HG}}(p,q) = \rho_{\text{HG}}(p,r) + \rho_{\text{HG}}(q,r)$ . The purple paths connecting p and q are examples of geodesics.

Thus the Hilbert distance induced by the standard simplex is

$$\rho_{\text{HG}}(p,q) = \rho_{\text{FD}}(p,q) + \rho_{\text{FD}}(q,p) 
= \log \max_{i \in \{1,...,d\}} \frac{p_i}{q_i} \max_{i \in \{1,...,d\}} \frac{q_i}{p_i} 
= \log \frac{\max_{i \in \{1,...,d\}} \frac{p_i}{q_i}}{\min_{i \in \{1,...,d\}} \frac{p_i}{q_i}}.$$
(2)

**Property 1.** We can compute efficiently the Hilbert simplex distance in  $\Delta_d$  in optimal O(d) time.

The Hilbert simplex geometry yields a complete metric space which is a geodesic space, although the geodesics are not unique in the Hilbert simplex geometry as depicted in Figure 2.

Figure 3 displays the shapes of balls with respect to the oriented Funk distances and the symmetrized Hilbert distance. Balls in the Hilbert simplex geometry have Euclidean polytope shapes of constant combinatorial complexity (e.g., hexagons [27] in 2D which show that balls are convex but not strictly convex). Since at infinitesimal scale, balls have polygonal shapes, it shows that the Hilbert simplex geometry is not Riemannian. However, Hilbert geometries can be studied from the Finslerian point of view [42] which generalizes Riemannian geometries.

### 2.3 Monotone distance

Let  $\mathcal{X} = \{X_1, \ldots, X_m\}$  be a partition of  $\{1, \ldots, d\}$  into  $m \leq d$  pairwise disjoint subsets  $X_i$ 's. For  $p \in \Delta_d$ , let  $p_{|\mathcal{X}} \in \Delta_m$  denote the reduced dimension point with  $p_{|\mathcal{X}}[i] = \sum_{j \in X_i} p[i]$ . A distance D(p,q) is said monotone [1] iff

$$D\left(p_{|\mathcal{X}}, q_{|\mathcal{X}}\right) \leq D(p, q), \quad \forall \mathcal{X}, \forall p, q \in \Delta_d.$$

A distance is said *separable* iff it can be expressed as a sum of scalar distances. For example, the Euclidean distance is not separable but the squared Euclidean distance is separable. The only separable monotone distances are f-divergences [1] when d > 2. The special curious case d = 2 is dealt in [14]. We can interpret points in the simplex  $\Delta_d$  as categorical distributions on a

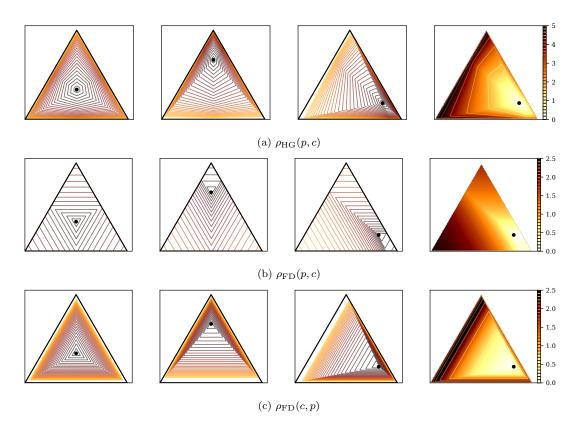


Figure 3: Balls centered at  $c \in \Delta_2$  with constant radius increment step. The last column also shows the distance color maps (dark color means long distance).

sample space of d outcomes. Hence, the Hilbert statistical distance can also be said information monotone [1].

We shall prove that the Funk oriented distance and the Hilbert distance are non-separable monotone distances.

**Lemma 1.** Let  $p, q \in \Delta_d$ . Let  $\tilde{p} = (p_1 + p_2, p_3, \dots, p_d)$  and  $\tilde{q} = (q_1 + q_2, q_3, \dots, q_d)$  denote their coarse-grained points on  $\Delta_{d-1}$ . We have  $0 \leq \rho_{\text{FD}}(\tilde{p}, \tilde{q}) \leq \rho_{\text{FD}}(p, q)$ .

*Proof.* Denote  $\iota = \max\{p_1/q_1, p_2/q_2\}$ . As  $q_1, q_2 > 0$ , we have  $p_1 \leq \iota q_1$  and  $p_2 \leq \iota q_2$ . Therefore

$$\frac{p_1 + p_2}{q_1 + q_2} \le \frac{\iota q_1 + \iota q_2}{q_1 + q_2} = \iota$$

It follows that

$$\max\left\{\frac{p_{1}+p_{2}}{q_{1}+q_{2}}, \frac{p_{3}}{q_{3}}, \cdots, \frac{p_{d}}{q_{d}}\right\}$$
$$\leq \max\left\{\frac{p_{1}}{q_{1}}, \frac{p_{2}}{q_{2}}, \frac{p_{3}}{q_{3}}, \cdots, \frac{p_{d}}{q_{d}}\right\}.$$

Hence

$$\log \max\left\{\frac{p_1+p_2}{q_1+q_2}, \frac{p_3}{q_3}, \cdots, \frac{p_d}{q_d}\right\} \le \log \max_i \frac{p_i}{q_i}.$$

By the definition of the Funk distance, we get  $\rho_{\rm FD}(\tilde{p}, \tilde{q}) \leq \rho_{\rm FD}(p, q)$ .

# **Theorem 1.** The Funk distance $\rho_{\text{FD}}$ and the Hilbert distance $\rho_{\text{HG}}$ in $\Delta_d$ satisfy the information monotonicity.

The proof is straightforward from Lemma 1 by noting that any coarse-grained point can be recursively defined by merging two bins. Since the sum of two information monotone distances is monotone, we get the proof that Hilbert distance as the sum of the forward and reverse Funk (weak) metric is monotone.

In fact, we can also prove this result by using Birkhoff's contraction mapping theorem [2]. We can represent the coarse-graining mapping  $p \mapsto p_{|\mathcal{X}}$  by a linear application with a  $m \times d$  matrix A with columns summing up to one (i.e., positive column-stochastic matrix):

$$p_{|\mathcal{X}} = Ap$$

Then we have [2]:

$$\rho_{\mathrm{HG}}(Ap, Aq) \leq \tanh\left(\frac{1}{4}\Delta(A)\right)\,\rho_{\mathrm{HG}}(p, q),$$

where  $\Delta(A)$  is called the projective diameter of the positive mapping  $A: \Delta(A) := \sup\{\rho_{\mathrm{HG}}(Ap, Aq) : p, q \in \mathbb{R}^{d}_{++}\}.$ 

Since  $0 \leq \tanh(x) \leq 1$  for  $x \geq 0$ , we get the property that Hilbert distance on the probability simplex is a monotone non-separable distance:  $\rho_{\text{HG}}(p_{|\mathcal{X}}, q_{|\mathcal{X}}) \leq \rho_{\text{HG}}(p, q)$ . Note that Birkhoff's contraction theorem is also used to prove the convergence of Sinkhorn's algorithm [34] used in entropy-regularized optimal transport.

Hilbert distance of Eq. 2 can be extended to the positive orthant cone  $\mathbb{R}^{d}_{++}$  which can be foliated by homothetic simplices  $\lambda \Delta_d$ :  $\mathbb{R}^{d}_{++} = \bigcup_{\lambda>0} \lambda \Delta_d$ :

$$\rho_{\rm HG}(\tilde{p}, \tilde{q}) = \log \frac{\max_{i \in \{1, \dots, d\}} \frac{p_i}{\tilde{q}_i}}{\min_{i \in \{1, \dots, d\}} \frac{\tilde{p}_i}{\tilde{q}_i}}, \quad \tilde{p}, \tilde{q} \in \mathbb{R}^d_{++}.$$
(3)

This extended Hilbert distance is projective because  $\rho_{\text{HG}}(\alpha \tilde{p}, \beta \tilde{q}) = \rho_{\text{HG}}(\tilde{p}, \tilde{q})$ . Thus the Hilbert distance is a projective distance between rays  $\tilde{p}$  and  $\tilde{q}$  and a metric distance on  $\lambda \Delta_d$  for any prescribed value of  $\lambda > 0$ . This Hilbert projective distance is also called the Birkhoff distance [20] in the literature. Furthermore, any projective distance with strict contraction by linear transformation is provably a scalar function of the Hilbert's projective metric, and Hilbert projective distance is shown to have the lowest possible contraction bound among proper cone projective distances [19].

The Aitchison distance [32] is also a non-separable distance in the standard simplex defined as follows:

$$\rho_{\text{Aitchison}}(p,q) := \sqrt{\sum_{i=1}^{d} \left(\log \frac{p_i}{G(p)} - \log \frac{q_i}{G(q)}\right)^2},\tag{4}$$

where G(p) denotes the geometric mean of the coordinates of  $p \in \Delta_d$ :

$$G(p) = \left(\prod_{i=1}^{d} p_i\right)^{\frac{1}{d}} = \exp\left(\frac{1}{d}\sum_{i=1}^{d} \log p_i\right).$$

The Aitchison distance is non-separable and satisfies the monotonicity property [7].

### 2.4 Isometry to a normed vector space

Hilbert geometry is never a Hilbert space (i.e., complete metric space induced by the inner product of a vector space) because the convex domain  $\Omega$  is bounded. It can be shown that the only domains  $\Omega$  yielding an isometry of the Hilbert geometry to a normed vector space are simplices [5, 9].

We recall the isometry [6] of the standard simplex to a normed vector space  $(V_d, \|\cdot\|_{\text{NH}})$ . Let  $V_d = \{v \in \mathbb{R}^d : \sum_{i=1}^d v_i = 1\}$  denote the (d-1)-dimensional vector space sitting in  $\mathbb{R}^d$ . Map a point  $p = (p_1, \ldots, p_d) \in \Delta_d$  to a point  $v(p) = (v_1, \ldots, v_d) \in V_d$  as follows:

$$v_i = \frac{1}{d} \left( (d-1)\log p_i - \sum_{j \neq i}\log p_j \right),$$
  
=  $\log p_i - \frac{1}{d} \sum_{j=1}^d \log p_j = \log \frac{p_i}{G(p)}.$ 

We define the corresponding norm  $\|\cdot\|_{NH}$  in  $V_d$  by considering the shape of its unit ball

$$B_V = \{ v \in V_d : |v_i - v_j| \le 1, \forall i \ne j \}.$$

The unit ball  $B_V$  is a symmetric convex set containing the origin in its interior, and thus yields a polytope norm  $\|\cdot\|_{\text{NH}}$  (Hilbert norm) with  $2\binom{d}{2} = d(d-1)$  facets. Norms  $\ell_1$  and  $\ell_{\infty}$  yield hypercube balls with 2d facets and 2<sup>d</sup> vertices. Reciprocally, let us notice that a norm induces a unit ball centered at the origin that is convex and symmetric around the origin. The distance in the normed vector space between  $v \in V_d$  and  $v' \in V_d$  is defined by:

$$\rho_V(v, v') = \|v - v'\|_{\rm NH} = \inf \left\{ \tau : v' \in \tau(B_V \oplus \{v\}) \right\},\$$

where  $A \oplus B = \{a + b : a \in A, b \in B\}$  is the Minkowski sum of sets. Figure 5 illustrates the balls centered at the origin with respect to the polytope norm  $\|\cdot\|_{NH}$ .

Let  $l(p) = (\log p_1, \ldots, \log p_d) \in \mathbb{R}^d$  be the logarithmic mapping and  $\mathbb{L}_d = \{l(p) : p \in \Delta_d\}$ . We have

$$\rho_{\rm HG}(p,q) = \|l(p) - l(q)\|_{\rm var} = \|l(\tilde{p}) - l(\tilde{q})\|_{\rm var}$$

for any  $\alpha, \beta \in \mathbb{R}$  with  $\tilde{p} = \alpha p, \tilde{q} = \beta q$ , and where

$$||x||_{\text{var}} := \max_{i} x_{i} - \min_{i} x_{i} = ||x||_{+\infty} - ||x||_{-\infty}$$

is the variation semi-norm.  $\|\cdot\|_{\text{var}}$  is only a *semi-norm* because we have  $\|(\lambda, ..., \lambda)\|_{\text{var}} = 0$  for any  $\lambda \in \mathbb{R}$ .

Thus to convert from  $\mathbb{L}$  to  $\Delta_d$ , we need to find the representative element of the equivalence class  $\hat{l}$  of l: normalize  $l \in \mathbb{L}$  by

$$p(l) = \hat{l} = \exp(l) / \sum_{i=1}^{d} e^{l_i}.$$

Then we convert  $\hat{l}$  to  $v(\hat{l})$  by choosing translation  $-\log G(\hat{l})$ , where G is the geometric mean:

$$v(l) = \left(l_1 - \log G\left(\frac{e^l}{\sum_{i=1}^d e^{l_i}}\right), \dots, l_d - \log G\left(\frac{e^l}{\sum_{i=1}^d e^{l_i}}\right)\right).$$
(5)

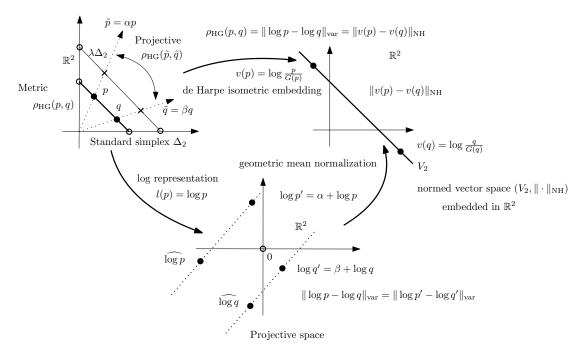


Figure 4: Different representations of the simplex and positive orthant cone.

Thus we have

$$\rho_{\rm HG}(p,q) = \rho_{\rm HG}(\tilde{p},\tilde{q}) = \|\log \tilde{p} - \log \tilde{q}\|_{\rm var} \\
= \|v(p) - v(q)\|_{\rm NH} = \|l(\hat{p}) - l(\hat{q})\|_{\rm NH}.$$

Therefore

$$||l - l'||_{\text{var}} = ||v(\hat{l}) - v(\hat{l'})||_{\text{NH}}.$$

Figure 4 illustrates different transformations of the simplex space included in the positive orthant cone.

The reverse map from the normed space  $V_d$  to the standard simplex  $\Delta_d$  is given by the softmax function:

$$p_i = \frac{\exp(v_i)}{\sum_j \exp(v_j)}.$$

Thus we have  $(\Delta_d, \rho_{\text{HG}}) \cong (V_d, \|\cdot\|_{\text{NH}})$ . In 1D,  $(V^2, \|\cdot\|_{\text{NH}})$  is isometric to the Euclidean line.

Now, let us notice that coordinate  $v_i$  can be rewritten as

$$v_i = \log \frac{p_i}{G(p)},$$

where G(p) is the coordinate geometric means. Recalling that the Hilbert simplex distance is a projective distance on the positive orthant cone domain:

$$\begin{split} \rho_{\mathrm{HG}}(p,q) &= \log \frac{\max_{i \in \{1,\dots,d\}} \frac{p_i}{q_i}}{\min_{j \in \{1,\dots,d\}} \frac{p_j}{q_j}}, \\ &= \rho_{\mathrm{HG}}(\lambda p, \lambda' q), \quad \forall \lambda > 0, \lambda' > 0. \end{split}$$

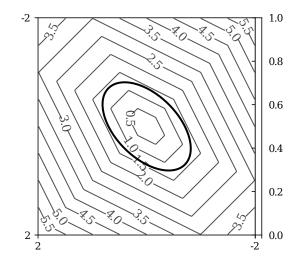


Figure 5: Polytope balls  $B_V$  and the Euclidean unit ball  $B_E$  shown on the 2D slanted plane  $V^3 = \{v \in \mathbb{R}^3 : \sum_{i=1}^3 v^i = 0\}$  of  $\mathbb{R}^3$ .

Thus we have:

$$\begin{split} \rho_{\mathrm{HG}}(p,q) &= \|\log p - \log q\|_{\mathrm{var}}, \\ &= \|\log(\lambda p) - \log(\lambda' q)\|_{\mathrm{var}}, \quad \forall \lambda > 0, \lambda' > 0 \end{split}$$

Choose  $\lambda = \frac{1}{G(p)}$  and  $\lambda' = \frac{1}{G(q)}$  to get

$$\rho_{\mathrm{HG}}(p,q) = \left\| \log \frac{p}{G(p)} - \log \frac{q}{G(q)} \right\|_{\mathrm{var}}$$

This highlights a nice connection with the Aitchison distance of Eq. 4:

$$\rho_{\mathrm{HG}}(p,q) = \left\| \log \frac{p}{G(p)} - \log \frac{q}{G(q)} \right\|_{\mathrm{var}},\tag{6}$$

$$\rho_{\text{Aitchison}}(p,q) = \left\| \log \frac{p}{G(p)} - \log \frac{q}{G(q)} \right\|_2.$$
(7)

Thus both the Aitchison distance and the Hilbert simplex distance are normed distances on the representation

$$p \mapsto \log \frac{p}{G(p)} = \left(\log \frac{p_1}{G(p)}, \dots, \frac{p_d}{G(p)}\right)$$

Notice that since the geometric mean is homogeneous, i.e., we have  $\log \frac{p}{G(p)} = \log \frac{\lambda p}{G(\lambda p)}, \forall \lambda > 0$ . Figure 6 displays the Voronoi diagram of n = 16 points in the probability simplex with respect to the Aitchison distance (Figure 6, left), and the Hilbert simplex distance (Figure 6, middle) and its equivalent variation norm space by logarithmic embedding (Figure 6, right). See also [10].

The Hilbert simplex bisectors are piecewise linear in the normalized logarithmic representation since they are induced by the polyhedral semi-norm  $\|.\|_{var}$ , and thus are structurally more complex than the Aitchison bisectors which are linear/affine in the  $\log x/G(x)$  representation: Aitchinson Voronoi diagram can be derived from an ordinary Euclidean Voronoi diagram [3].

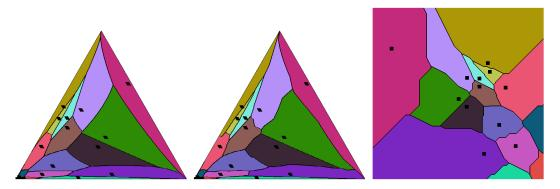


Figure 6: Voronoi diagram in the probability simplex with respect to the Aitchison distance (left), Hilbert simplex distance (middle) and equivalent variation-norm induced distance on normalized logarithmic representations.

## 2.5 Differentiable approximation

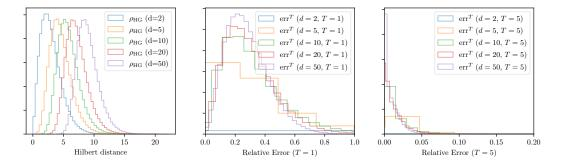


Figure 7: Histograms of Hilbert distances and the relative errors on  $10^6$  pairs of uniform random points in  $\Delta_d$ .

The Hilbert simplex distance is not differentiable because of the max operations. However, since the logarithm function is strictly increasing, we can rewrite the Funk distance as

$$\rho_{\rm FD}(p,q) = \log \max_i \frac{p_i}{q_i} = \max_i \log \frac{p_i}{q_i}.$$

In machine learning, the log-sum-exp function

$$LSE(x_1,\ldots,x_d) := \log\left(\sum_{i=1}^d \exp(x_i)\right)$$

is commonly used to differentiably approximate the maximum operator. In fact, one can use the general approximation formula

$$LSE^{T}(x_{1}, \dots, x_{d}) := \frac{1}{T}LSE(Tx_{1}, \dots, Tx_{d})$$
$$= \frac{1}{T}\log\left(\sum_{i=1}^{d}\exp(Tx_{i})\right),$$

where T > 0. For any  $x \in \mathbb{R}^d$ , we have the approximation bounds

$$\max_{i} x_{i} + \varepsilon_{1}(x, T) \leq \operatorname{LSE}^{T}(x_{1}, \dots, x_{d})$$
$$\leq \max_{i} x_{i} + \varepsilon_{2}(x, T), \tag{8}$$

where

$$\varepsilon_1(x,T) := \frac{1}{T} \log \left[ 1 + (d-1) \exp(-T \|x\|_{\text{var}}) \right],$$
  
$$\varepsilon_2(x,T) := \frac{1}{T} \log \left[ d - 1 + \exp(-T \|x\|_{\text{var}}) \right].$$

Obviously,

$$0 < \varepsilon_1(x, T) \le \varepsilon_2(x, T) \le \frac{1}{T} \log d$$

and both  $\varepsilon_1(x,T)$  and  $\varepsilon_2(x,T)$  tend to 0 as T increases, making the approximation  $\text{LSE}^T(x_1,\ldots,x_d)$ accurate.

Because  $\forall i, x_i \geq \max_i x_i - ||x||_{\text{var}}$ , we have

$$\left(\sum_{i=1}^{d} \exp(Tx_i)\right) \ge (d-1) \exp(T\max_i x_i - T \|x\|_{\operatorname{var}})$$
$$+ \exp(T\max_i x_i)$$
$$= ((d-1) \exp(-T \|x\|_{\operatorname{var}}) + 1) \exp(T\max_i x_i).$$

Taking the logarithm on both sides gives the first " $\leq$ " in Eq. (8). The proof of the second " $\leq$ " is similar.

Thus we have

$$\rho_{\rm FD}(p,q) + \varepsilon_1(r,T) \le \frac{1}{T} \log\left(\sum_i \left(\frac{p_i}{q_i}\right)^T\right) \le \rho_{\rm FD}(p,q) + \varepsilon_2(r,T), \tag{9}$$

where  $r_i = \log p_i - \log q_i$ .

Hence, we may define a differentiable pseudo-distance by symmetrizing the LSE<sup>T</sup> function:

$$\tilde{\rho}_{\text{LSE}^T}(p,q) = \frac{1}{T} \log\left(\sum_i \left(\frac{p_i}{q_i}\right)^T\right) \left(\sum_i \left(\frac{q_i}{p_i}\right)^T\right).$$
(10)

We can rewrite  $\tilde{\rho}_{LSE^T}(p,q)$  using the  $\|\cdot\|_T$  norms as follows:

$$\tilde{\rho}_{\mathrm{LSE}^T}(p,q) = \log \left\| \frac{p}{q} \right\|_T \left\| \frac{q}{p} \right\|_T,$$

where  $\frac{p}{q} = \left(\frac{p_1}{q_1}, \dots, \frac{p_d}{q_d}\right)$  and  $\frac{q}{p} = \left(\frac{q_1}{p_1}, \dots, \frac{q_d}{p_d}\right)$ . Since  $\lim_{T\to\infty} \|x\|_T = \max_i x_i$ , we deduce that  $\lim_{T\to\infty} \tilde{\rho}_{\text{LSE}^T}(p,q) = \rho_{\text{HG}}(p,q)$ :

Proof.

$$\begin{split} \lim_{T \to \infty} \tilde{\rho}_{\mathrm{LSE}^{T}}(p,q) &= \log\left(\max_{i} \frac{p_{i}}{q_{i}}\right) \left(\max_{i} \frac{q_{i}}{p_{i}}\right), \\ &= \log\max_{i} \frac{p_{i}}{q_{i}} + \log\max_{i} \frac{q_{i}}{p_{i}}, \\ &= \log\max_{i} \frac{p_{i}}{q_{i}} + \max_{i}\log\frac{q_{i}}{p_{i}}, \\ &= \log\max_{i} \frac{p_{i}}{q_{i}} + \max_{i}\left(-\log\frac{p_{i}}{q_{i}}\right), \\ &= \log\max_{i} \frac{p_{i}}{q_{i}} - \min_{i}\log\frac{p_{i}}{q_{i}}, \\ &= \log\max_{i} \frac{p_{i}}{q_{i}} - \log\min_{i} \frac{p_{i}}{q_{i}}, \\ &= \log\frac{\max_{i} \frac{p_{i}}{q_{i}}}{\min_{i} \frac{p_{i}}{q_{i}}}, \\ &= \log\frac{\max(p,q)}{2}. \end{split}$$

We can further write

$$\tilde{\rho}_{\text{LSE}^T}(p,q) = \log \frac{\left\| \frac{p}{q} \right\|_T}{\left\| \frac{p}{q} \right\|_{-T}}.$$
(11)

Since  $\|1\|_T = d^{\frac{1}{T}}$ , we have  $\tilde{\rho}_{\text{LSE}^T}(p,q) = \frac{2}{T} \log d$ . Notice that we may also write  $\|x\|_T = \frac{1}{T}$  $d^{\frac{1}{T}} m_T(x_1, \dots, x_d)$  where  $m_T$  is the power mean:  $m_T(x) = m_T(x_1, \dots, x_d) = \left(\frac{1}{d} \sum_{i=1}^d x_i^T\right)^{\frac{1}{T}}$ . Thus we can also write / \

$$\tilde{\rho}_{\text{LSE}^T}(p,q) = \frac{2}{T} \log d + \log \frac{m_T\left(\frac{p}{q}\right)}{m_{-T}\left(\frac{p}{q}\right)}.$$
(12)

Thus we have  $\tilde{\rho}_{\text{LSE}^T}(p,q) \ge 0$  and  $\tilde{\rho}_{\text{LSE}}(p,p) = \frac{2}{T} \log d$ . Similar to Eq. (9), we have

$$\rho_{\mathrm{HG}}(p,q) + 2\epsilon_1(r,T) \leq \tilde{\rho}_{\mathrm{LSE}^T}(p,q)$$
$$\leq \rho_{\mathrm{HG}}(p,q) + 2\epsilon_2(r,T).$$

Since  $m_{T'}(p/q) \ge m_T(p/q)$  whenever  $T' \ge T$ , we have

$$\log \frac{m_{T'}(p/q)}{m_{-T'}(p/q)} \ge \log \frac{m_T(p/q)}{m_{-T}(p/q)}$$

Thus we have  $\rho_{\text{LSE}^T}(p,q) = \tilde{\rho}_{\text{LSE}^T}(p,q) - \frac{2}{T} \log d$  which increases monotonically with T. Figure 8 illustrates the shape of balls in the standard simplex with respect to  $\tilde{\rho}_{\text{LSE}^T}$ : Observe that as T decreases the ball shapes become roundish and as T increases the ball shapes look like the ball shapes in Hilbert simplex geometry visualized in Figure 3.

The maximum deviation from the approximation  $\tilde{\rho}_{LSE^{T}}(p,q)$  to the true Hilbert distance  $\rho_{\mathrm{HG}}(p,q)$  is bounded by  $\frac{2}{T}\log d$ .

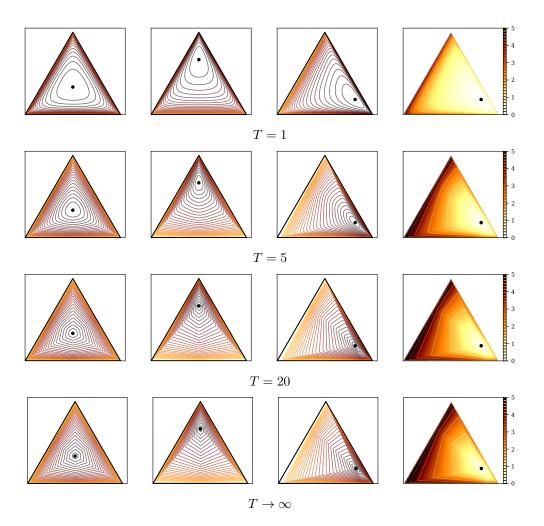


Figure 8: Balls of various radii with respect to  $\tilde{\rho}_{\text{LSE}T}$  for  $T \in \{1, 5, 20\}$  (compare with Figure 3). The last row shows the ball shapes with respect to Hilbert simplex distance (i.e.,  $T \to \infty$ ).

Figure 7 shows the histogram of Hilbert distances on uniform random points drawn from  $\Delta_d$ , and the relative error

$$\operatorname{err}^{T}(p,q) := \frac{\tilde{\rho}_{\mathrm{LSE}^{T}}(p,q) - \rho_{\mathrm{HG}}(p,q)}{\rho_{\mathrm{HG}}(p,q)}$$

from the differentiable approximation  $\tilde{\rho}_{\text{LSE}^T}(p,q)$  to the true Hilbert distance  $\rho_{\text{HG}}(p,q)$ . We can verify empirically that  $\tilde{\rho}_{\text{LSE}^T}(p,q)$  is always larger than  $\rho_{\text{HG}}(p,q)$ . We observe the approximation becomes more accurate when T increases from 1 to 5. The approximation error tends to be large at a small dimensionality d.

# 3 Comparing different geometries

We empirically compare the representation power of different geometries for embedding the input data as a set of points on the manifold. Our objective is not to build a full-fledged embedding

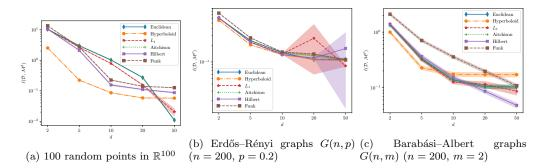


Figure 9: Embedding loss  $\ell(\mathcal{D}, \mathcal{M}^d)$  against the number of dimensions d on three random datasets.

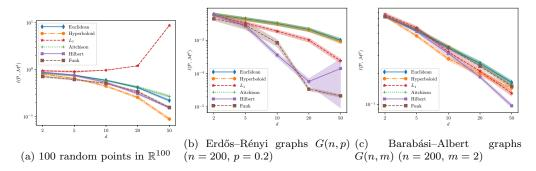


Figure 10: Embedding loss  $\ell(\mathcal{P}, \mathcal{M}^d)$  against the number of dimensions d.

method, but to have simple well-defined measurements to compare different geometries. Notice that if  $(M_1, \rho_1)$  is isometric to  $(M_2, \rho_2)$  then these geometries have the same representation power. We prefer to choose model geometries with unconstrained domains for optimization. Thus the Poincaré hyperbolic ball and the Aitchison simplex embeddings are considered via the equivalent Minkowski hyperboloid and Euclidean models, respectively.

We consider embedding two different types of data onto a manifold  $\mathcal{M}^d$  of dimensionality d, which we also denote as  $\mathcal{M}$ . The first is given by a distance matrix  $\mathcal{D}_{n \times n}$ . The representation loss associated with  $\mathcal{M}^d$  is

$$\ell(\mathcal{D}, \mathcal{M}^d) := \inf_{\boldsymbol{Y} \in (\mathcal{M}^d)^n} \frac{1}{n^2} \sum_{i=1}^n \sum_{j=1}^n \left( \mathcal{D}_{ij} - \rho_{\mathcal{M}}(\boldsymbol{y}_i, \boldsymbol{y}_j) \right)^2,$$

where  $\boldsymbol{Y} = \{\boldsymbol{y}_i\}_{i=1}^n$  is a set of *n* free points on  $\mathcal{M}^d$ , and  $\rho_{\mathcal{M}}$  is the distance on  $\mathcal{M}$ . The infimum means the error associated with the best representation of the given distance matrix. A smaller value of  $\ell(\mathcal{D}, \mathcal{M}^d)$  means  $\mathcal{M}^d$  can better represent the distance matrix  $\mathcal{D}$ .

## 4 Experimental Configurations

We rewrite the loss as

$$\ell(\mathcal{D}, \mathcal{M}^{d}) := \inf_{\mathbf{Y} \in (\mathcal{M}^{d})^{n}} L(\mathcal{D}, \mathcal{M}^{d}, \mathbf{Y})$$

$$L(\mathcal{D}, \mathcal{M}^{d}, \mathbf{Y}) = \frac{1}{n^{2}} \sum_{i=1}^{n} \sum_{j=1}^{n} (\mathcal{D}_{ij} - \rho_{\mathcal{M}}(\mathbf{y}_{i}, \mathbf{y}_{j}))^{2}.$$

$$\ell(\mathcal{P}, \mathcal{M}^{d}) := \inf_{\mathbf{Y} \in (\mathcal{M}^{d})^{n}} L(\mathcal{P}, \mathcal{M}^{d}, \mathbf{Y})$$

$$L(\mathcal{P}, \mathcal{M}^{d}, \mathbf{Y}) = \frac{1}{n} \sum_{i=1}^{n} \sum_{j=1}^{n} \mathcal{P}_{ij} \log \frac{\mathcal{P}_{ij}}{q_{ij}(\mathbf{Y})}.$$
(13)

The functions to be minimized,  $L(\mathcal{D}, \mathcal{M}^d, \mathbf{Y})$  and  $L(\mathcal{P}, \mathcal{M}^d, \mathbf{Y})$ , are both expressed in the form of a sample average. Therefore they can be optimized based on stochastic gradient descent (SGD).

In the experiments, we use PyTorch to minimize  $L(\mathcal{D}, \mathcal{M}^d, \mathbf{Y})$  and  $L(\mathcal{P}, \mathcal{M}^d, \mathbf{Y})$  with respect to the coordinate matrix  $\mathbf{Y}$ . The initial  $\mathbf{Y}_0$  is based on a multivariate Gaussian distribution so that the trace of the covariance matrix equals 1.

The optimizer is Adam [16] in its default settings except the learning rate. The learning rate is based on a log-uniform distribution (logarithm of the learning rate is uniform) in the range  $[10^{-3}, 1]$ . The mini-batch size is simply set to 16. We observed that reducing the mini-batch size can generally achieve a smaller loss for all the methods. For each configuration of (dataset, manifold  $\mathcal{M}^d$ , dimensionality d), the optimal learning rate is selected based on a Tree Parzen estimator with 20 trials. The maximum number of epochs is 3000. We use early stopping to terminate the optimization process if convergence is detected.

Each dataset is generated independently for 10 times, based on different random seeds. The loss for each of these generated dataset is computed independently. The average and standard deviation are reported.

For all simplex embeddings (Hilbert, Funk, Aitchison), we represent the embedding in the log-coordinates  $l(p) = (\log p_1, \ldots, \log p_d)$ . Because  $\rho_{\text{HG}}(p,q) = ||l(p) - l(q)||_{\text{var}} = ||l(\tilde{p}) - l(\tilde{q})||_{\text{var}}$ , we can directly optimize the Hilbert simplex embedding on the coordinates  $l(\tilde{p})$  which are free points in  $\mathbb{R}^d$ . For Funk and Aitchison embeddings, we need to ensure that the embedding to be optimized can be mapped back into the simplex domain.

We set  $\mathcal{D}$  to be ① the distance matrix between n random points in  $\mathbb{R}^n$  (n = 100); or ② the pairwise shortest path between any two nodes on an Erdős–Rényi graph G(n,p) (n = 200, p = 0.2); or ③ the node distance on a Barabási–Albert graph G(n,m) (n = 200, m = 2).

On the other hand, we can evaluate the geometries based on a given probability matrix  $\mathcal{P}_{n \times n}$ , meaning some non-negative pair-wise similarities.  $\mathcal{P}$  is row-normalized so that each row sums to 1. We consider the loss

$$\ell(\mathcal{P}, \mathcal{M}^d) := \inf_{\boldsymbol{Y} \in (\mathcal{M}^d)^n} \frac{1}{n} \sum_{i=1}^n \sum_{j:j \neq i} \mathcal{P}_{ij} \log \frac{\mathcal{P}_{ij}}{q_{ij}(\boldsymbol{Y})},$$
$$q_{ij}(\boldsymbol{Y}) := \frac{\exp(-\rho_{\mathcal{M}}^2(\boldsymbol{y}_i, \boldsymbol{y}_j))}{\sum_{j:j \neq i} \exp(-\rho_{\mathcal{M}}^2(\boldsymbol{y}_i, \boldsymbol{y}_j))},$$

where  $\ell(\mathcal{P}, \mathcal{M}^d)$  is the empirical average of the KL divergence between the probability distributions  $\mathcal{P}_i$  and  $q_i$ . Notice that  $\ell$  is abused to denote both the loss associated with a distance matrix  $\mathcal{D}$  and a probability matrix  $\mathcal{P}$ . Using the same datasets as in embedding  $\mathcal{D}$ , we set  $\mathcal{P}$  to be  $\mathbb{O}$  pairwise similarities of n random points in  $\mathbb{R}^n$  measured by the heat kernel after normalization; 2 the random walk similarity starting from node i and ending at any other node j after 5 steps on an Erdős–Rényi graph, or 3 a Barabási–Albert graph.

The embedding losses  $\ell(\mathcal{D}, \mathcal{M}^d)$  and  $\ell(\mathcal{P}, \mathcal{M}^d)$  are approximated based on the Adam optimizer [17]. We minimize the function whose infimum is to be taken with respect to  $\mathbf{Y}$ , starting from some randomly initialized points  $\mathbf{Y}_0$ , until converging to a local optimum. The loss  $\ell(\mathcal{D}, \mathcal{M}^d)$ is similar to the stress function in multi-dimensional scaling [4], while  $\ell(\mathcal{P}, \mathcal{M}^d)$  is similar to the losses in manifold learning [13] or graph embedding [33]. Our losses do not depend on many practical techniques such as negative sampling, and are helpful to measure the fitness of the manifold  $\mathcal{M}^d$  to the input  $\mathcal{D}$  or  $\mathcal{P}$  regardless of these practical aspects. The detailed experimental protocols and more extensive results are in [29].

Figure 9 shows  $\ell(\mathcal{D}, \mathcal{M}^d)$  (in log scale) against d for six different choices of  $\mathcal{M}$ :  $\mathbb{O} \mathbb{R}^d$  with Euclidean norm;  $@ \mathbb{R}^d$  with  $L_1$  norm; @ Poincaré/Minkowski hyperboloid;  $@ \Delta_d$  with Aitchison distance;  $@ \Delta_d$  with Hilbert distance;  $@ \Delta_d$  with Funk distance. For each configuration, we generate 10 different instances of the random points/graphs, and the standard deviation is shown as color bands. We observe that in general, as d grows, all manifolds have decreasing  $\ell(\mathcal{D}, \mathcal{M}^d)$ . The jitters and large deviations are due to that the optimizer stopped at a bad local optimum in some of the experiments. The Hilbert simplex and the Poincaré hyperboloid are observed as the best geometries which can preserve the input distance matrix. The Funk distance is asymmetric and is not as good as the other baselines.

Figure 10 shows  $\ell(\mathcal{P}, \mathcal{M}^d)$  (in log scale) against d for the investigated geometries. On the random points dataset, the  $L_1$  distance presents an increasing loss with d. This could be due to its mismatch with the geometry of the dataset and that the optimizer stopped at a local optimum. Overall, the proposed Hilbert simplex geometry can better represent pairwise similarities in  $\mathbb{R}^d$  and graph random walk similarity matrix, as compared with the baselines. Funk geometry also achieves good score in representing the Erdős–Rényi graphs.

Figure 11 shows  $\ell(\mathcal{D}, \mathcal{M}^d)$  (left) and  $\ell(\mathcal{P}, \mathcal{M}^d)$  (right) against *d* on the Erdős–Rényi random graph dataset with p = 0.05 and p = 0.5 (in the main text we studied the case when p = 0.2), where *p* is the probability for any pair of nodes *i* and *j* to be connected by an edge.

Figure 12 shows  $\ell(\mathcal{D}, \mathcal{M}^d)$  (left) and  $\ell(\mathcal{P}, \mathcal{M}^d)$  (right) against d on the Barabási–Albert graphs G(n, m) with m = 1 and m = 3 (in the main text we only studied the case when m = 2), where m is the number of edges to attach when a new node is created.

In both figures,  $\mathcal{P}$  is random walk similarities on these graph datasets. We do not simulate real random walks as in graph embedding methods. Instead, we use the graph adjacency matrix to construct the transition probability matrix, whose matrix power gives the random walk similarity matrix  $\mathcal{P}$ .

## 5 Conclusion and discussion

We presented the Hilbert simplex geometry with its closed form distance (Eq. 2) and its differentiable approximation (Eq. 10). We provided a simple proof that the Funk and Hilbert distances both satisfy the information monotonicity. We made use of an isometry between the Hilbert simplex and a normed vector space well-suited to carry optimization. We highlighted a connection between the Aitchison distance and the Hilbert projective distance. By comparing with commonly-used geometries in machine learning, we showed experimentally that the Hilbert simplex geometry can better embed a given distance matrix or graph random walk similarities.

We showed experimentally that our non-linear embedding technique based on the differentiable approximation of the Hilbert simplex distance ( $\tilde{\rho}_{LSE^T}$  of Eq. 10) is fast, numerically robust,

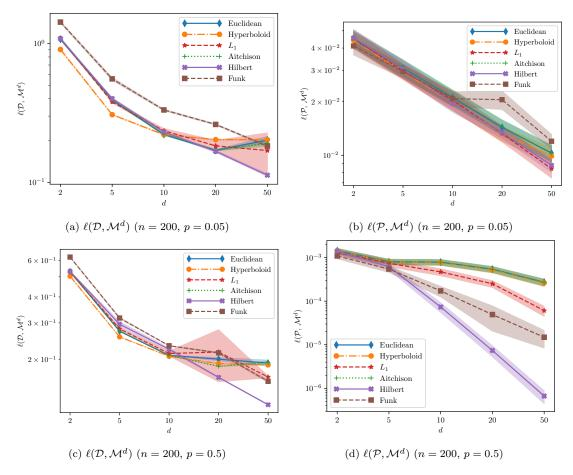


Figure 11: Embedding losses against d (Erdős–Rényi random graph G(n, p)).

and competitive compared to (hyperboloid) hyperbolic embeddings. This holds despite the fact that the Hilbert simplex geometry amounts to a normed vector space with ball volumes increasing polynomially with the radii and volume entropy being null [44]. The efficiency of hyperbolic geometry embeddings relies on the property that ball volumes increases exponentially with radii and that the volume entropy coincides with the space dimension minus one. However, hyperbolic embeddings are prone to numerical issues in practice [22]. By just slightly and smoothly rounding the simplex, we get a  $C^2$  convex boundary finely approximating the simplex boundary which induces a hyperbolic type of Hilbert geometry [42, 18] with Finsler flag curvature -1(generalizing the notion of Riemannian sectional curvature). Thus the good experimental results obtained by our differentiable distortion  $\tilde{\rho}_{\text{LSE}^T}$  may be explained by the fact that we changed the underlying nature of the curvature of the space by using the distortion  $\tilde{\rho}_{\text{LSE}^T}$  rather than using the non-differentiable Hilbert simplex distance.

Additional materials are available at https://franknielsen.github.io/HSG/

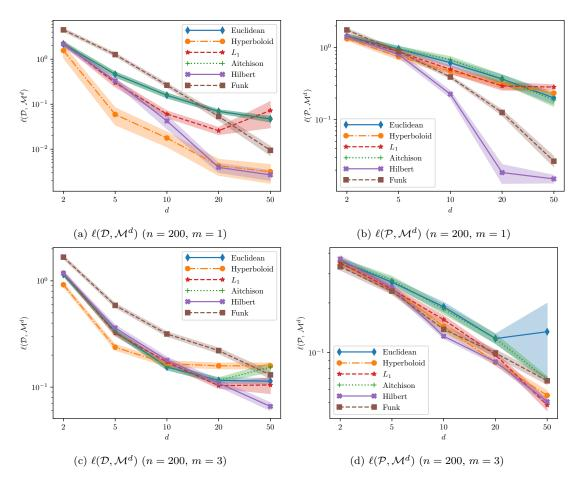


Figure 12: Embedding losses against d (Barabási–Albert graphs G(n,m)).

## References

- [1] Shun-ichi Amari. Information geometry and its applications, volume 194. Springer, 2016.
- [2] Garrett Birkhoff. Extensions of Jentzsch's theorem. Transactions of the American Mathematical Society, 85(1):219-227, 1957.
- [3] J-D Boissonnat, Micha Sharir, Boaz Tagansky, and Mariette Yvinec. Voronoi diagrams in higher dimensions under certain polyhedral distance functions. *Discrete & Computational Geometry*, 19(4):485–519, 1998.
- [4] I. Borg and P. J. F. Groenen. Modern Multidimensional Scaling: Theory and Applications. Springer Series in Statistics. Springer, 2nd edition, 2005.
- [5] Bruno Colbois and Patrick Verovic. Hilbert domains quasi-isometric to normed vector spaces. arXiv preprint arXiv:0804.1619, 2008.
- [6] Pierre de la Harpe. On Hilbert's metric for simplices. In *Geometric Group Theory*, volume 1, pages 97–118. Cambridge Univ. Press, 1991.

- [7] Ionas Erb and Nihat Ay. The information-geometric perspective of compositional data analysis. In Advances in Compositional Data Analysis, pages 21–43. Springer, 2021.
- [8] Shanshan Feng, Lucas Vinh Tran, Gao Cong, Lisi Chen, Jing Li, and Fan Li. HME: A hyperbolic metric embedding approach for next-POI recommendation. In Proceedings of the 43rd International ACM SIGIR Conference on Research and Development in Information Retrieval, pages 1429–1438, 2020.
- [9] Thomas Foertsch and Anders Karlsson. Hilbert metrics and Minkowski norms. Journal of Geometry, 83(1-2):22-31, 2005.
- [10] Auguste H. Gezalyan and David M. Mount. Voronoi Diagrams in the Hilbert Metric. In Erin W. Chambers and Joachim Gudmundsson, editors, 39th International Symposium on Computational Geometry (SoCG 2023), volume 258 of Leibniz International Proceedings in Informatics (LIPIcs), pages 35:1–35:16, Dagstuhl, Germany, 2023. Schloss Dagstuhl – Leibniz-Zentrum für Informatik.
- [11] Richard Hartley and Andrew Zisserman. Multiple view geometry in computer vision. Cambridge university press, 2003.
- [12] David Hilbert. Uber die gerade linie als k
  ürzeste verbindung zweier punkte. Mathematische Annalen, 46(1):91–96, 1895.
- [13] G. E. Hinton and S. T. Roweis. Stochastic Neighbor Embedding. In Advances in Neural Information Processing Systems 15 (NIPS 2002), pages 833–840. MIT Press, 2003.
- [14] Jiantao Jiao, Thomas A Courtade, Albert No, Kartik Venkat, and Tsachy Weissman. Information measures: the curious case of the binary alphabet. *IEEE Transactions on Information Theory*, 60(12):7616–7626, 2014.
- [15] Valentin Khrulkov, Leyla Mirvakhabova, Evgeniya Ustinova, Ivan Oseledets, and Victor Lempitsky. Hyperbolic image embeddings. In *Proceedings of the IEEE/CVF Conference on Computer Vision and Pattern Recognition*, pages 6418–6428, 2020.
- [16] Diederik P. Kingma and Jimmy Ba. Adam: A method for stochastic optimization. In Yoshua Bengio and Yann LeCun, editors, 3rd International Conference on Learning Representations, ICLR 2015, San Diego, CA, USA, May 7-9, 2015, Conference Track Proceedings, 2015.
- [17] Diederik P. Kingma and Jimmy Ba. Adam: A method for stochastic optimization. In International Conference on Learning Representations (ICLR), 2015.
- [18] Shinichiro Kobayashi.  $L^1$ -Monge problem in metric spaces possibly with branching geodesics. (1908.00772), 2019.
- [19] Elon Kohlberg and John W Pratt. The contraction mapping approach to the Perron-Frobenius theory: Why Hilbert's metric? Mathematics of Operations Research, 7(2):198– 210, 1982.
- [20] Bas Lemmens and Roger Nussbaum. Birkhoff's version of Hilbert's metric and its applications in analysis. *Handbook of Hilbert Geometry*, pages 275–303, 2014.
- [21] Federico Lopez, Beatrice Pozzetti, Steve Trettel, Michael Strube, and Anna Wienhard. Symmetric spaces for graph embeddings: A finsler-riemannian approach. In Marina Meila and Tong Zhang, editors, Proceedings of the 38th International Conference on Machine Learning, volume 139 of Proceedings of Machine Learning Research, pages 7090–7101. PMLR, 18–24 Jul 2021.

- [22] Gal Mishne, Zhengchao Wan, Yusu Wang, and Sheng Yang. The numerical stability of hyperbolic representation learning. In *International Conference on Machine Learning*, pages 24925–24949. PMLR, 2023.
- [23] Maximillian Nickel and Douwe Kiela. Poincaré embeddings for learning hierarchical representations. Advances in neural information processing systems, 30:6338–6347, 2017.
- [24] Maximillian Nickel and Douwe Kiela. Learning continuous hierarchies in the Lorentz model of hyperbolic geometry. In *International Conference on Machine Learning*, pages 3779–3788. PMLR, 2018.
- [25] Frank Nielsen. The Siegel-Klein Disk: Hilbert Geometry of the Siegel Disk Domain. Entropy, 22(9):1019, 2020.
- [26] Frank Nielsen and Richard Nock. Visualizing hyperbolic Voronoi diagrams. In *Proceedings* of the thirtieth annual symposium on Computational geometry, page 90. ACM, 2014.
- [27] Frank Nielsen and Laëtitia Shao. On balls in a polygonal Hilbert geometry. In 33st International Symposium on Computational Geometry (SoCG 2017). Schloss Dagstuhl-Leibniz-Zentrum fuer Informatik, 2017.
- [28] Frank Nielsen and Ke Sun. Clustering in Hilbert's projective geometry: The case studies of the probability simplex and the elliptope of correlation matrices. In *Geometric Structures* of Information, pages 297–331. Springer, 2019.
- [29] Frank Nielsen and Ke Sun. Non-linear Embeddings in Hilbert Simplex Geometry. arXiv preprint arXiv:2203.11434, 2022.
- [30] A. Papadopoulos and M. Troyanov. *Handbook of Hilbert Geometry*. IRMA lectures in mathematics and theoretical physics. European Mathematical Society, 2014.
- [31] Athanase Papadopoulos and Marc Troyanov. From Funk to Hilbert geometry, 2014. arXiv:1406.6983 [math.MG].
- [32] Vera Pawlowsky-Glahn and Antonella Buccianti. Compositional data analysis: Theory and applications. John Wiley & Sons, 2011.
- [33] Bryan Perozzi, Rami Al-Rfou, and Steven Skiena. Deepwalk: Online learning of social representations. In Proceedings of the 20th ACM SIGKDD International Conference on Knowledge Discovery and Data Mining, KDD '14, page 701–710, 2014.
- [34] Gabriel Peyré and Marco Cuturi. Computational optimal transport: With applications to data science. Foundations and Trends (R) in Machine Learning, 11(5-6):355-607, 2019.
- [35] Jürgen Richter-Gebert. Perspectives on projective geometry: A guided tour through real and complex geometry. Springer-Verlag Berlin Heidelberg, 2011.
- [36] Frederic Sala, Chris De Sa, Albert Gu, and Christopher Ré. Representation tradeoffs for hyperbolic embeddings. In *International conference on machine learning*, pages 4460–4469. PMLR, 2018.
- [37] Rik Sarkar. Low distortion Delaunay embedding of trees in hyperbolic plane. In International Symposium on Graph Drawing, pages 355–366. Springer, 2011.

- [38] Laëtitia Shao and Frank Nielsen. Machine Learning with Cayley-Klein metrics. Technical report, Ecole Polytechnique, France, 2017.
- [39] Rishi Sonthalia and Anna Gilbert. Tree! i am no tree! i am a low dimensional hyperbolic embedding. In H. Larochelle, M. Ranzato, R. Hadsell, M. F. Balcan, and H. Lin, editors, *Advances in Neural Information Processing Systems*, volume 33, pages 845–856. Curran Associates, Inc., 2020.
- [40] K. Sun, J. Wang, A. Kalousis, and S. Marchand-Maillet. Space-time local embeddings. In Advances in Neural Information Processing Systems 28 (NIPS 2015), pages 100–108. Curran Associates, Inc., 2015.
- [41] Dídac Surís, Ruoshi Liu, and Carl Vondrick. Learning the predictability of the future. In Proceedings of the IEEE/CVF Conference on Computer Vision and Pattern Recognition, pages 12607–12617, 2021.
- [42] Marc Troyanov. Funk and Hilbert geometries from the Finslerian Viewpoint. arXiv preprint arXiv:1311.2508, 2013.
- [43] Constantin Vernicos. On the Hilbert geometry of convex polytopes. Handbook of Hilbert Geometry, pages 111–125, 2014.
- [44] Constantin Vernicos. Approximability of convex bodies and volume entropy in Hilbert geometry. *Pacific Journal of Mathematics*, 287(1):223–256, 2017.
- [45] Lili Wang, Ying Lu, Chenghan Huang, and Soroush Vosoughi. Embedding node structural role identity into hyperbolic space. In Proceedings of the 29th ACM International Conference on Information & Knowledge Management, pages 2253–2256, 2020.