Choose Your QA Model Wisely: A Systematic Study of Generative and Extractive Readers for Question Answering

Man Luo1.2.*Kazuma Hashimoto²Semih Yavuz²Zhiwei Liu²Chitta Baral¹Yingbo Zhou²¹ Arizona State University ² Salesforce Research

1 {mluo26, chitta}@asu.edu

²{k.hashimoto, syavuz, zhiweiliu, yingbo.zhou}salesforce.com

Abstract

While both extractive and generative readers have been successfully applied to the Question Answering (QA) task, little attention has been paid toward the systematic comparison of them. Characterizing the strengths and weaknesses of the two readers is crucial not only for making a more informed reader selection in practice but also for developing a deeper understanding to foster further research on improving readers in a principled manner. Motivated by this goal, we make the first attempt to systematically study the comparison of extractive and generative readers for question answering. To be aligned with the state-of-the-art, we explore nine transformer-based large pre-trained language models (PrLMs) as backbone architectures. Furthermore, we organize our findings under two main categories: (1) keeping the architecture invariant, and (2) varying the underlying PrLMs. Among several interesting findings, it is important to highlight that (1) the generative readers perform better in long context QA, (2) the extractive readers perform better in short context while also showing better out-of-domain generalization, and (3) the encoder of encoder-decoder PrLMs (e.g., T5) turns out to be a strong extractive reader and outperforms the standard choice of encoderonly PrLMs (e.g., RoBERTa). We also study the effect of multi-task learning on the two types of readers varying the underlying PrLMs and perform qualitative and quantitative diagnosis to provide further insights into future directions in modeling better readers.

1 Introduction

Question Answering (QA) is an important task to evaluate the reading comprehension capacity of an intelligent system and can be directly applied to real applications such as search engines (Kwiatkowski et al., 2019) and dialogue systems (Reddy et al., 2019; Choi et al., 2018). This paper studies extractive QA which is a specific type of QA; i.e., answering the question using a span from the context (Rajpurkar et al., 2016; Fisch et al., 2019). Extractive readers (Seo et al., 2017; Devlin et al., 2019) are widely used to tackle such a task, where the goal is to classify start and end positions of the answer in the context. Generative readers (Raffel et al., 2020; Lewis et al., 2020c; Izacard and Grave, 2021) have also shown remarkable performance, where the goal is to generate answers by autoregressively predicting tokens.

Both the state-of-the-art extractive and generative readers are based on large pretrained language models (PrLMs) and show good performance on different datasets. However, a systematic comparison between them has been largely unexplored. Such a comparison reveals the strengths and weaknesses of each reader, which in turn can provide more principled guidance on which reader and PrLM should be applied in which cases, and also open up future research opportunities grounded on identified concrete challenges to improve reader models. However fair comparisons between these have been difficult to perform mainly because 1) the PrLMs for extractive and generative are different, i.e., extractive readers are usually built on top of encoder-only PrLM while generative ones are based on encoder-decoder PrLMs, and 2) the size of generative and extractive readers are not the same, which can greatly affect the performance. We design two main set of controlled experiments to address such challenges in comparing extractive and generative readers in a principled manner.

In the first set of experiments, we compare extractive and generative readers using the same PrLMs. Specifically, T5 (Raffel et al., 2020) generative reader is compared with T5 extractive reader and similarly for BART (Lewis et al., 2020a). This allows a fair comparison of different answer prediction approaches without being affected by different architecture or prior knowledge of PrLMs. More-

^{*}Work done during internship at Salesforce Research.

over, we challenge the conventional formulation of extractive readers, which are often built upon encoder-only PrLMs, by leveraging the encoder of encoder-decoder PrLMs as a variable alternative. More concretely, we use the encoders of T5 and BART models to explore their capacity as an extractive reader to better understand the effect of different pre-training strategies on the final QA performance.

While the aforementioned comparison strategy adopts the same PrLMs, it remains unclear how generative readers compare with the conventional extractive readers that are built upon encoder-only PrLMs. Thus, in the second experiment, we compare different architecture PrLMs, including T5, BART, ELECTRA (Clark et al., 2020) and RoBERTa (Liu et al., 2019), to draw more generalizable and grounded conclusions. All models in this suite of experiments have similar sizes, thus reducing the impact of model size on performance.

With these two experiments, we present a systematic comparison of extractive and generative readers using nine readers on the MRQA task (Fisch et al., 2019), a collection of multiple extractive QA datasets. This evaluation results in five insightful findings:

- The first experiment reveals that the choice of PrLM affects the performance. Specifically, for T5, the generative reader is better than the extractive one, but for BART, extractive readers are better than the generative ones.
- 2. The second experiment shows that on average, extractive readers performs better than the generative ones, with the extractive reader built on the encoder of T5 performing the best among the different types of PrLMs.
- Extractive readers perform better in short context and have better generalization on out-ofdomain datasets and rare answers, but the generative readers perform better in the long context.
- 4. The encoder of encoder-decoder PrLMs are also good extractive readers. Extractive readers built on top of the encoder of BART or T5 are better than encoder-only PrLMs, like RoBERTa.
- 5. While the inference length is usually chosen to be the same as in the training time, we find that longer inference length has a positive effect for all PrLMs. Using longer lengths for long contexts leads to greater gains than short contexts.

Our work presents an in-depth study of extractive and generative readers for QA task, an important

NLP task toward building intelligent systems. Our findings shed light on key considerations behind reader selection and would be helpful for formulating future research on advancing reader models.

2 Related Work

Pretrained Language Models Here, we mainly discuss two types of pre-trained models based on transformers architecture (Vaswani et al., 2017), autoencoder and encoder-decoder models, which are widely used for QA tasks. Autoencoder only relies on the encoder part in the original transformer, and in the pretraining time, the input is a corrupted sentence, for example, a sentence with mask tokens, such as BERT (Devlin et al., 2019) and RoBERTa (Liu et al., 2019) and ELECTRA (Clark et al., 2020). Both RoBERTa and ELECTRA has the same architecture as BERT but perform better than BERT on many tasks. RoBERTa mainly benefits from larger training corpus consisting of news, books, stories, and web text. ELECTRA adapts GAN-style training (Mirza and Osindero, 2014) and aims to detect if a token is replaced or is from the original text. Large ELECTRA is trained on similar data as RoBERTa. BART (Lewis et al., 2020b) and T5 (Raffel et al., 2020) belong to encoder-decoder architecture. BART is pretrained on the same data as RoBERTa, while T5 is pretrained on Colossal Clean Common Crawl Corpus as well as the multiple downstream tasks.

Question Answering Systems We focus on QA systems that are built upon PrLMs. Extractive QA readers assume that answers can be found in the context and aim to predict the corresponding start and end tokens from the context (Fisch et al., 2019; Li et al., 2019; Clark et al., 2020; Karpukhin et al., 2020). Differently, generative QA readers are not restricted to the input context, where they can freely generate answers token by token using the entire vocabulary in an autoregressive manner (Raffel et al., 2020). Generative readers are more often used in open domain (Lewis et al., 2020c; Izacard and Grave, 2021; Xiong et al., 2021) and unified settings (Khashabi et al., 2020; Tafjord and Clark, 2021). Fajcik et al. (2021) combines extractive and generative readers by adding a classification module to decide which reader predicts answers. Cheng et al. (2021) proposes a unified system of extractive and generative readers, but different from (Fajcik et al., 2021), the output is computed by both extractive and generative readers.

3 Model

We mainly study the QA models based on PrLMs with extractive and generative approaches.

3.1 Extractive Reader

In extractive reader, an encoder firstly receives the concatenation of a question $\mathbf{q} : \{q_1, \ldots, q_t\}$ and a context $\mathbf{c} : \{c_1, \ldots, c_m\}$, where q_i and c_j are tokens in question and context, respectively. Then, it produces $\mathbf{h} : [h_1|\cdots|h_m] \in \mathbb{R}^{d \times m}$, where h_j corresponds to the *d*-dimensional contextual representation of context token c_j . We then stack two linear layers on top of the contextual representations to independently predict the probability of each context token being start and end positions of the correct answer. More formally, given a tuple $(\mathbf{q}, \mathbf{c}, \mathbf{a})$, where \mathbf{a} is an answer, the training objective is to minimize the following loss function

$$\mathcal{L}_{\text{Ext}} = -\log(\mathbf{P_{start,s}}) - \log(\mathbf{P_{end,e}}) \qquad (1)$$

where $\mathbf{P_{start}}, \mathbf{P_{end}} \in \mathbb{R}^m$ are defined by

$$\mathbf{P_{start}} = \operatorname{softmax}(\mathbf{w_{start}}\mathbf{h})$$
(2)

$$\mathbf{P_{end}} = \operatorname{softmax}(\mathbf{w_{end}}\mathbf{h}) \tag{3}$$

where $\mathbf{w}_{\text{start}}$ and \mathbf{w}_{end} denote for the linear layers to predict start and end tokens, $\mathbf{P}_{\text{start,s}}$ and $\mathbf{P}_{\text{end,e}}$ denote the probability of the ground truth start and end tokens of answer **a**, respectively. In testing time, the answer span is decoded by $\operatorname{argmax}_{i,i} \{\mathbf{P}_{\text{start,i}} \times \mathbf{P}_{\text{end,j}}\}.$

In this work, we have two variants of extractive readers. One is encoder-only models to get the contextual representation of each token. We call such kind of reader as **E-Extractive reader**. Apart from taking the conventional PrLMs such as RoBERTa and ELECTRA, we also apply the encoder part in T5 and BART to be E-Extractive reader. The other one is using the encoder-decoder models where the decoder is to obtained the contextual representation of each token in the context in an autoregressive way (see §3.2). We use both BART and T5 PrLMs and term this kind of reader as **ED-Extractive reader**.

3.2 Generative Reader

We consider a generative reader consisting of an encoder and a decoder where the decoder is used to generate answers in an autoregressive way. Specially, the encoder takes a question **q** and a context **c** as input and outputs contextual representation

Dataset	Training size	Avg. tokens in Q	Avg. tokens in C
In-domain da	itasets		
SQuAD	86,588	11.53	144.15
NewsQA	74,160	7.60	581.61
TriviaQA	61,688	15.81	782.59
SearchQA	117,384	17.46	744.44
HotpotQA	72,928	18.89	237.67
NQ	104,071	9.18	158.80
Out-of-doma	in datasets		
DROP	-	11.18	215.16
RACE	-	11.82	347.90
BioASQ	-	11.53	252.83
TextbookQA	-	11.07	663.36
RE	-	9.26	30.02
DuoRC	-	8.63	732.92

Table 1: Statistics of In-domain (IID) and out-of-domain (OOD) datasets of MRQA benchmark.

h. Then, the decoder takes the previously generated answer tokens as input and performs attention over h and then generates the next token. Formally, given a tuple (q, c, a), the training objective is to minimize the following loss function

$$\mathcal{L}_{\text{Gen}} = \sum_{i=1}^{K} \log \mathbf{P}(a_i \mid \mathbf{h}, a_{:i})$$
(4)

where K is the number of tokens in answer a, a_i is the i^{th} token in a, and a_0 corresponds to a special beginning of sequence (BOS) token. In the inference time, we use the greedy search method to autoregressively generate the answer.

4 Experiments

4.1 Dataset

We conduct experiments on MRQA benchmark which provides six in-domain (IID) datasets, and six out-of-domain (OOD) datasets for generalization evaluation. MRQA covers different domains (e.g. News and biomedical) and different types of questions, (e.g. single hop and multi-hop). Table 1 shows the statistic of each IID and OOD dataset. Some datasets have long context and others are short context. More details about MRQA are presented in Appendix A.

4.2 Learning Strategy

Single Task Learning: we use each IID datasets to train extractive and generative readers. **Multi-Task Learning:** we consider training with all (six) IID datasets as multi-task learning for two reasons. As (Su et al., 2019) showed that different IID datasets share a low similarity, therefore, they may require different reasoning skills. In addition, Table 1 shows that different datasets have different

question and context lengths, which may lead to different difficulties between datasets.

4.3 Experimental Setup

We use Huggingface (Wolf et al., 2020) and Pytorch (Paszke et al., 2019) implementation for training each model. All models are trained using maximum input length of 512 and other details is provided in Appendix B^1 . In Table 2, we summarize the size of each evaluated model and the size of PrLMs are chosen based on a comparable way and the best computation power. For example, we choose T5 base model for generative reader since the large T5 is too larger (737M).

Input Format: Given a question \mathbf{Q} and a context \mathbf{C} , the input to extractive readers is { \mathbf{Q} [SEP] \mathbf{C} } and the input to generative readers is {*question*: \mathbf{Q} [SEP] *context*: \mathbf{C} }. We also considered other input formats, which are reported in Appendix C. Answer Length of Generative Reader: We set the maximum generated answer length as 16 for generative reader. Using longer generation lengths (32 and 64) do not yield noticeable improvement as reported in Appendix D.

5 Results and Analysis

We first present the study of using different inference length for each model since it guides us to choose the best performance of each model. Then, we compare the generative and extractive readers using the same PrLMs and the different PrLMs. Last, we present a detail analysis to diagnose the difference among extractive and generative reader. F1 is used to measure performance. Note that since we test each model on 12 datasets, the observation and conclusion we draw are mostly based on the average across all datasets.

5.1 The Effect of Context Length

While all models are trained with 512 maximum length, the inference length can be longer than this. We experiment with three lengths, 512, 1024, and the full length of input question and context. Due to the tokenization and pretraining maximum length of each PrLM, ELECTRA only allows 512 maximum inference length, RoBERTa and BART allows 1024, and T5 allows the full length of input.

We present the average performance of each model on both IID and OOD in Table 3^2 , from which three trends are observed. (1) When using 512 inference length, ELECTRA is the best model in single-task learning on IID datasets and multitask in both IID and OOD datasets. (2) Increasing the inference length actually improves all models' performance. (3) The length affects the T5 models more significantly than others, for example, in single-task learning, the largest improvement of length 1024 for T5 model on IID and OOD datasets are 2.77% and 5.49%, while for other models, the largest improvement of length 1024 compared to 512 are 1.32% and 1.65%. The performance of using 512 and 1024 are given in Appendix E, and we present the performance of each dataset using the best input length in the following sections.

5.2 Comparison within Same PrLMs

We compare different readers when using the same PrLMs. Two PrLMs, T5 and BART, are considered, where T5-base model is applied to each T5 reader, and BART-large model is applied to each BART reader. We have three comparison as there are two types of extractive and one type of generative readers (§3). We present the average performance in each comparison and the detail performance on each datasets are given in Appendix F.

ED-Extractive and E-Extractive Since the E-Extractive reader is only use the encoder part of the PrML without the decoder, the size of E-Extractive reader is less than the ED-Extractive. But even under this disadvantage, surprisingly, we find that the encoder part actually perform well on QA tasks. In Figure 1, the red and green bars compare the ED-Extractive and E-Extractive reader. For BART model, the E-Extractive reader outperforms ED-Extractive reader on average on IID and OOD datasets in single task learning as well as multitask learning. This indicates that the decoder in BART is not crucial for the extractive reader. On the other hand, for T5, the ED-Extractive reader outperforms E-Extractive reader on average on both IID and OOD datasets. This suggests that the decoder in T5 still plays a role to yield better performance. But the performances are similar even that the E-Extractive reader has less parameters.

¹While we fix the training hyperparameters for all the models for the sake of experimental efficiency, the performance of our setting is close to the original results.

 $^{^{2}}$ Note that in single-task learning, the performance on OOD are extracted from the best performance of each single-task model on every dataset and this applies to all other tables in this paper.

	T5 E-Ext	T5 E-Ext	T5 ED-Ext	T5 ED-Gen	Bart E-Ext	Bart ED-Ext	Bart ED-Gen	ELECTRA	RoBERTa
Size	base	large	base	base	large	large	large	large	large
# Params (M)	110	335	223	223	204	406	406	334	354

Table 2: Size and parameters of readers. ED: encoder-decoder, Ext for extractive, Gen for generative approach.

Model	In-c	lomain A	Avg.	Out-of-domain Avg.				
	512	1024	Full	512	1024	Full		
Single Task Learnin	ng							
T5 E-Ext (B)	74.42	75.80	77.93	55.89	58.06	58.65		
T5 E-Ext (L)	76.46	78.67	80.85	60.74	63.67	64.49		
T5 ED-Ext (B)	74.75	77.06	79.11	57.11	59.19	59.99		
T5 ED-Gen (B)	77.91	80.68	81.02	56.26	61.75	61.82		
BART E-Ext (L)	77.78	79.10	-	59.67	61.32	-		
BART ED-Ext (L)	77.10	77.34	-	59.29	59.21	-		
BART ED-Gen (L)	69.89	70.24	-	49.65	53.51	-		
RoBERTa (L)	77.59	77.89	-	60.32	60.47	-		
ELECTRA (L)	78.71	-	-	60.19	-	-		
Multi-Task Learnin	ng							
T5 E-Ext (B)	75.74	76.65	78.99	58.94	61.55	61.98		
T5 E-Ext (L)	77.10	79.30	81.55	63.04	66.10	66.78		
T5 ED-Ext (B)	75.92	77.38	79.93	59.23	61.86	62.64		
T5 ED-Gen (B)	78.06	80.89	81.16	57.82	63.56	63.68		
BART E-Ext (L)	77.75	79.13	-	63.27	64.06	-		
BART ED-Ext (L)	77.26	77.55	-	62.14	62.68	-		
BART ED-Gen (L)	78.11	78.55	-	57.41	60.54	-		
RoBERTa (L)	77.86	78.02	-	63.70	63.58	-		
ELECTRA (L)	78.52	-	-	63.83	-	-		

Table 3: Result of each model using three inference length. **Bold** number means the highest value of each model with three inference length for IID and OOD datasets. L: large PrLMs, B: base PrLMs




Figure 1: Left for single-task and right for multi-tasks settings. For T5, ED-Ext performs better than E-Ext reader; for BART, E-Ext is better than ED-Ext reader even though the former has less parameters.

ED-Extractive and ED-Generative Reader Here, the model size of extractive reader and generative reader are almost the same (see Table 2) and also the pre-owned knowledge of two readers are the same since both readers use the encoder and decoder parts. In Figure 2, the red and blue bars compare the ED-Extractive and ED-Generative reader. For T5, generative models performs better than the extractive one on four cases, IID and OOD datasets and single- and multi-tasks learning. For BART PrLM, in single-task learning, the extractive model is much better than the generative model. This probably explains why in most of the previous work, when BART is applied to extractive QA tasks, it is used as extractive reader even though it belongs to encoder-decoder model family³. The story for multi-task learning is different, and we find that the BART generative reader benefits significantly from multi-task learning and even outperforms the BART ED-extractive reader on IID datasets. It indicates that the decoder in BART requires larger and more diversified datasets to learn the QA task.

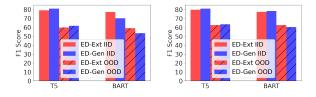


Figure 2: Left for single-task and right for multi-tasks settings. For T5, ED-Gen performs better than ED-Ext; For BART, ED-Ext is better than ED-Gen in single task learning, but worse in multi-task learning.

E-Extractive and Generative Reader In this comparison, the extractive reader has less advantage than the generative ones since the decoder has been removed in E-Extractive reader. In Figure 3, the green and blue bars compare the E-Extractive and ED-Generative reader. For T5 model, the generative reader are better than the extractive ones in both single- and multi-tasks and IID and OOD datasets. But again, this disadvantages of extractive readers might come from the smaller model size as we discussed in previous comparison. For BART model, E-Extractive reader outperforms generative reader significantly on both IID and OOD datasets and the advantage of E-Extractive reader are much more significantly in single-task learning scenario. To summarize,

1. The encoder part itself in both T5 and BART can perform well as an extractive reader.

³The original BART paper takes BART as an extractive and also the implementation of using BART for QA in Huggingface library do the same.

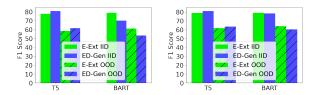


Figure 3: Left for single-task and right for multi-tasks settings. For T5, ED-Gen is better than E-Ext reader; for BART, E-Ext is better than ED-Gen reader even though the former has less parameters.

- The comparison among three types of reader using BART and T5 suggests that although both PrLMs are of encoder-decoder architecture, three types of readers behave quite differently. This might caused by different pre-training objectives and knowledge.
- 3. For BART model, the E-Extractive reader outperforms ED-Extractive reader and generative reader regardless of less parameters, thus should be used as an extractive reader.
- 4. The BART generative reader requires large and diversified datasets to learn the QA task and thus benefits significantly from multi-task learning.
- 5. For T5, the performance of generative reader consistently outperforms two types of extractive reader. The deficiency of T5-Extractive reader might be caused by less parameters.

5.3 Comparison within Different PrLMs

The previous section compares the generative and extractive readers using the same PrLMs and both PrLMs are encoder-decoder models. On one hand, such comparison reduces the impacts of PrLMs architecture and pre-owned knowledge. On the other hand, it raises two concerns. First, whether extractive readers using an encoder-decoder PrLMs are good for representatives of extractive readers? After all, encoder-only PrLMs are more standard choice for extractive readers in most previous work. Second, whether the smaller size of the extractive reader cause its deficiency compared to the generative one, particularly that the T5 E-Extractive reader is half size of the T5 generative reader in previous comparison.

To clear out the first concern, here, we present the comparison cross different PrLMs including standard encoder-only models for extractive readers. To address the second concern, we carefully select the model size so that each model is of relative comparable size. The Selection of Each Model's size We use the encoder in T5 large model for the T5 E-Extractive reader so that it is of similar size as RoBERTa and ELECTRA extractive readers $(\sim 330M)^4$. When using BART PrLMs for extractive reader, we only use BART E-Extractive reader but not ED-Extractive reader because the former performs better even though it has less parameters (204M) than the later one has larger size. T5 generative reader is also smaller (223M), but this is better than using T5 large generative reader to compare with others, which is way too larger than other readers (737M). For BART generative reader, it is larger than other readers (406M). One potential issue for the abovementioned setting is that even though we choose the best comparison setting, still each model size are different, and thus if a model perform inferior than others, it might due to the smaller model size. However, the following conclusion we draw does not effect by this issue.

Are Encoder-decoder PrLMs Good for Extractive Readers? Based on Table 4, we find that encoder-decoder PrLMs outperform encoder-only PrLMs as extractive readers on average. Both T5 and BART E-Extractive readers perform better than RoBERTa and ELECTRA on IID and OOD datasets under single- as well as multi-task learning regardless of less parameters of T5 and BART. This observation is exciting since instead of using standard encoder-only PrLMs for extractive reader, encoder-decoder PrLMs are actually better choice.

Which reader generalize better on OOD? The extractive reader generalize better on OOD datasets. In both single- and multi-task learning, T5 E-Extractive reader shows the best performance, especially beating the BART generative reader even though the latter one has more parameters. BART E-Extractive reader also generalize well on OOD, and it also beats the BART generative reader even though the former has less parameters than the later.

Which PrLM is the best? Based on Table 4, we see that T5 is the best among four PrLMs in both single- and multi-tasks learning scenario on IID as well as OOD datasets. We observe two advantages of T5 over other PrLMs. First, T5 is much better than ELECTRA and RoBERTa on NewsQA data. In both single- and multi- task learning, RoBERTa

⁴Note that the T5 PrLM is already trained on SQuAD, while others do not. However, based on the results on SQuAD, T5 does not have advantage over other models on this dataset.

Model			In-	domain Data	isets					Out-of	-domain Dat	asets		
	SQuAD	NewsQA	TQA	SQA	HQA	NQ	Avg.	DROP	RACE	BioASQ	TbQA	RE	DuoRC	Avg.
Single Task Le	earning													
T5 ED-Gen	90.75	71.65	79.61	86.21	79.89	78.04	81.02	48.08	48.89	67.36	<u>60.30</u>	84.94	<u>61.35</u>	61.82
BART ED-Gen	78.75	66.20	67.81	78.89	73.22	56.58	70.24	44.22	43.70	55.59	45.11	76.83	55.63	53.51
T5 E-Ext	92.47	72.63	76.09	83.24	80.67	80.00	80.85	53.14	52.06	71.26	61.92	85.78	62.80	64.49
BART E-Ext	92.19	72.20	73.12	77.19	80.61	79.29	79.10	51.57	48.82	68.83	51.29	86.04	61.35	61.32
ELECTRA	93.39	60.23	<u>76.31</u>	82.54	<u>80.99</u>	78.78	78.71	<u>55.43</u>	<u>49.80</u>	66.96	47.80	<u>86.23</u>	54.90	60.19
RoBERTa	<u>92.64</u>	59.95	72.97	81.62	81.21	78.95	77.89	55.88	47.72	64.47	52.31	86.69	55.75	60.47
Multi-Task Le	arning													
T5 ED-Gen	91.41 _{+0.66}	71.29_0.36	$80.01_{\pm 0.40}$	86.46 _{+0.25}	79.70 _{-0.19}	78.09 _{+0.05}	<u>81.16</u> +0.14	51.20 _{+3.12}	49.66+0.77	68.72 _{+1.36}	<u>62.90+2.60</u>	85.84 _{+0.90}	<u>63.76+2.41</u>	63.68 _{+1.86}
BART ED-Gen	88.63+9.88	68.91 _{+2.71}	74.91 _{+7.10}	82.52 _{+3.63}	80.53 _{+7.31}	75.78 _{+19.20}	78.55 _{+8.31}	55.20+10.98	50.04 _{+6.34}	63.78 _{+8.19}	54.81 _{+9.70}	80.94 _{+4.11}	58.47 _{+2.84}	60.54 _{+7.03}
T5 E-Ext	92.84+0.37	$73.51_{\pm 0.88}$	77.37 _{+1.28}	82.89 _{-0.35}	81.92+1.25	$80.74_{+0.74}$	81.55 _{+0.70}	59.10 _{+5.96}	$54.01_{+1.95}$	<u>71.13</u> -0.13	$64.90_{+2.98}$	86.53 _{+0.75}	$65.01_{+2.21}$	66.78 _{+2.29}
BART E-Ext	92.46+0.27	<u>72.11</u> _0.09	72.24 _{-0.88}	76.53_0.66	82.04 _{+1.43}	79.40 _{+0.11}	79.13 _{+0.03}	58.22 _{+6.65}	$50.40_{+1.58}$	70.72 _{+1.89}	56.29 _{+5.00}	86.79+0.75	61.95 _{+0.60}	$64.06_{+2.74}$
ELECTRA	<u>93.27</u> -0.12	60.59 _{+0.36}	72.96 _{-3.35}	82.03 _{-0.51}	$83.10_{+2.11}$	79.16 _{+0.38}	78.52_0.19	<u>62.56+7.13</u>	$50.29_{\pm 0.49}$	$71.50_{+4.54}$	54.60 _{+6.80}	$87.14_{+0.91}$	56.88 _{+1.98}	63.83 _{+3.64}
RoBERTa	93.41 _{+0.77}	59.56 _{-0.39}	72.23 _{-0.74}	80.98 _{-0.64}	$82.37_{\pm 1.16}$	<u>79.55</u> +0.60	78.02 _{+0.13}	64.47 _{+8.59}	<u>51.81</u> +4.09	$69.15_{+4.68}$	53.68 _{+1.37}	86.31 _{-0.38}	56.06 _{+0.31}	63.58 _{+3.11}

Table 4: Comparison of readers based on the different PrLMs by F1 Score. Inference length of T5 is full length of context, 512 for ELECTRA, and 1024 for BART and RoBERTa. TQA: TriviaQA; SQA:SearchQA; HQA:HotpotQA; NQ: NaturalQuestions; TbQA:TextbookQA; RE:RelationExtraction. **Bold** numbers denote for the best result and <u>underline</u> numbers for the second best.

and ELECTRA achieve around 60% F1 score on NewsQA, while both T5 extractive and generative reader achieved higher than 70% F1 score, yielding more than 10% improvements. Second, T5 is better at long context dataset. In IID, TQA and SQA, T5 ED-Generative reader outperforms other readers at least 3.30% and 3.67% in single-task, 7.05% and 4.43% in multi-task learning. On OOD datasets, TbQA and DuoRC, T5 E-Extractive reader is better than others at least by 9.61% and 1.45% in singletask, 8.61% and 3.06% in multi-task. We would like to mention that this advantage of T5 is conditioned on using full inference length, when using short input length such as 512, this advantage does not exhibit as we shown in §5.1.

Which PrLM benefits more from Multi-task Learning? While multi-task learning is in general beneficial for all PrLMs, we find BART benefits the most from multi-task learning, especially for the generative reader. For example, on IID datasets. BART generative reader improves more than 8% on average while all other readers improves less than 1%. Similarly for OOD datasets, the improvement of multi-task learning on BART generative reader are more significant than other readers. To summarize,

- 1. Encoder-decoder PrLMs are in fact can be used as extractive readers, they are even better than the conventional choice (encoder-only PrLMs) of extractive readers on average.
- 2. Extractive readers performs better than the generative readers on OOD datasets, especially for the extractive readers based on the encoderdecoder PrLMs.
- 3. T5 is the best among four PrLMs for it performs

better in News domain and the long context. And the advantage of T5 is conditioned on using full inference length.

4. While in general multi-task learning benefits for all PrLMs, BART PrLM benefits the most.

5.4 In-Depth Diagnosis

We investigate the behavior of extractive and generative models in long and short context and predicting answers which include rare characters. Multitask models in §5.3 are chosen for comparison.

5.4.1 Long and Short Context

As we discussed in previous section that generative readers have advantage over extractive counterparts. To further support this trend, we divide the testing sets into five subsets, where we count the total words in question and context, and choose five thresholds, 2/4/6/8/10 hundreds. It is worth to mention that since all extractive readers use the window-stride strategy (i.e. if the input length is longer than the maximum length, then the input is segmented into multiple inputs), so that the entire context is observable for extractive readers.

From Figure 4, we have two observations. First, on IID datasets, for questions and contexts with less than 600 words, the extractive ones always perform better than the generative ones (the dash lines are higher than the solid ones), but when the length are more than 600 words, the generative ones consistently outperform the extractive ones. This suggests that the extractive readers performs better in the short context while the generative readers perform better in long context. Second, on OOD datasets, T5 generative reader still presents advantage in the long context (more than 600 words), while BART

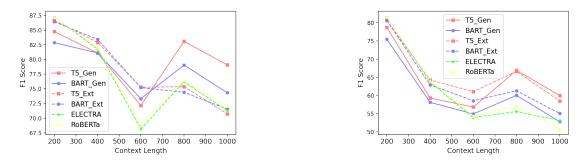


Figure 4: Comparison among generative and extractive readers on different length of the question and context. Left part for IID and right part for OOD datasets. Dash line for extractive and solid line for generative readers.

generative reader performs worse than the extractive one in both short and long context. But the gap between the BART generative and extractive readers is less on the long context compared to the short context. It might suggest that the extractive reader has better generalization capacity than the generative one thus the advantage of generative reader in long context is weakened.

5.4.2 Rare Characters in Answer

We find that some answers of testing sets include rare characters such as \dot{n} and l (119 are found), thus we divide the testing sets into two subsets, one is the normal answer set where the answer does not have rare characters⁵, the other one is with rare characters. The percentage of rare cases for IID and OOD datasets is 1.4% and 2%, respectively.

From Table 5, we have two observations. First, in normal case, the performance of extractive and generative readers are relatively comparable on both IID and OOD datasets, but in rare case, the extractive readers are better than the generative ones This suggests that the extractive reader has better generalization than the generative ones. Second, we see that the rare tokens has worse impact on T5 than BART generative readers in both in- and out-of-domain datasets. Further investigation finds that 94 out of 119 rare characters can not be represented by T5 tokenizer (i.e. T5 tokenizer uses '<unk>' special tokens to represent these characters), and tends to ignore these special characters in the generation time as the two examples shown in Table 6. Differently, BART tokenizer can represent all rare characters. Improving generative readers performance in predicting rare answers is

Answer type	Domain	G	en	Ext						
· · · · · · · · · · · · · · · · · · ·		T5	BART	T5	BART	Ro	EL			
Rare	IID	68.97	73.64	77.79	78.54	78.64	78.18			
Kare	OOD	59.25	79.84	85.22	84.95	80.73	86.94			
Normal	IID	82.71	80.02	79.98	79.95	80.35	78.18			
Normal	OOD	68.28	64.19	69.9	66.91	67.75	68.12			

Table 5: Compare extractive and generative readers in terms of rare and normal answers. Ro for RoBERTa and EL for ELECTRA.

Question	Answer	Prediction
Who was one of the most famous people born in Warsaw?	Maria Skłodowskacurie	Maria Skodowska- Curie
What museum pre- serves the memory of the crime?	Katyń Museum	Katy Museum

Table 6: Examples of questions with answers containing rare characters and the prediction of T5-Gen.

an important future work. To summarize,

- 1. Extractive readers performs better than the generative reader on short context, but generative one performs better on long context.
- 2. Generative readers performs worse in predicting answers with rare characters, and T5 performs worse than BART.

6 Conclusion and Future Work

We systematically compare the extractive and generative readers for QA tasks. Two sets of experiments are designed to control the effects of different PrLMs and the size of models. By conducting experiments on 12 QA datasets, our findings provide guidelines on how to choose extractive or generative readers given their strength and weakness. Investigating the reason behind the observations and improving the generative and extractive reader will be interesting research questions for future.

⁵Rare characters are any characters which are not belongs to the printable characters in the string library of Python. The printable characters include lower and upper case alphabets, digits, punctuation, and white-space.

References

- Hao Cheng, Yelong Shen, Xiaodong Liu, Pengcheng He, Weizhu Chen, and Jianfeng Gao. 2021. UnitedQA: A hybrid approach for open domain question answering. In Proceedings of the 59th Annual Meeting of the Association for Computational Linguistics and the 11th International Joint Conference on Natural Language Processing (Volume 1: Long Papers), pages 3080–3090, Online. Association for Computational Linguistics.
- Eunsol Choi, He He, Mohit Iyyer, Mark Yatskar, Wentau Yih, Yejin Choi, Percy Liang, and Luke Zettlemoyer. 2018. QuAC: Question answering in context. In *Proceedings of the 2018 Conference on Empirical Methods in Natural Language Processing*, pages 2174–2184, Brussels, Belgium. Association for Computational Linguistics.
- Kevin Clark, Minh-Thang Luong, Quoc V. Le, and Christopher D. Manning. 2020. Electra: Pretraining text encoders as discriminators rather than generators. *ArXiv*, abs/2003.10555.
- Jacob Devlin, Ming-Wei Chang, Kenton Lee, and Kristina Toutanova. 2019. BERT: Pre-training of deep bidirectional transformers for language understanding. In Proceedings of the 2019 Conference of the North American Chapter of the Association for Computational Linguistics: Human Language Technologies, Volume 1 (Long and Short Papers), pages 4171–4186, Minneapolis, Minnesota. Association for Computational Linguistics.
- Martin Fajcik, Martin Docekal, Karel Ondrej, and P. Smrz. 2021. Pruning the index contents for memory efficient open-domain qa. *ArXiv*, abs/2102.10697.
- Adam Fisch, Alon Talmor, Robin Jia, Minjoon Seo, Eunsol Choi, and Danqi Chen. 2019. MRQA 2019 shared task: Evaluating generalization in reading comprehension. In *Proceedings of the 2nd Workshop on Machine Reading for Question Answering*, pages 1–13, Hong Kong, China. Association for Computational Linguistics.
- Gautier Izacard and Edouard Grave. 2021. Leveraging passage retrieval with generative models for open domain question answering. In *Proceedings of the* 16th Conference of the European Chapter of the Association for Computational Linguistics: Main Volume, pages 874–880, Online. Association for Computational Linguistics.
- Vladimir Karpukhin, Barlas Oguz, Sewon Min, Patrick Lewis, Ledell Wu, Sergey Edunov, Danqi Chen, and Wen-tau Yih. 2020. Dense passage retrieval for open-domain question answering. In Proceedings of the 2020 Conference on Empirical Methods in Natural Language Processing (EMNLP), pages 6769– 6781, Online. Association for Computational Linguistics.

- Daniel Khashabi, Sewon Min, Tushar Khot, Ashish Sabharwal, Oyvind Tafjord, Peter Clark, and Hannaneh Hajishirzi. 2020. UNIFIEDQA: Crossing format boundaries with a single QA system. In *Findings of the Association for Computational Linguistics: EMNLP 2020*, pages 1896–1907, Online. Association for Computational Linguistics.
- Tom Kwiatkowski, Jennimaria Palomaki, Olivia Redfield, Michael Collins, Ankur Parikh, Chris Alberti, Danielle Epstein, Illia Polosukhin, Jacob Devlin, Kenton Lee, Kristina Toutanova, Llion Jones, Matthew Kelcey, Ming-Wei Chang, Andrew M. Dai, Jakob Uszkoreit, Quoc Le, and Slav Petrov. 2019. Natural questions: A benchmark for question answering research. *Transactions of the Association* for Computational Linguistics, 7:452–466.
- Mike Lewis, Yinhan Liu, Naman Goyal, Marjan Ghazvininejad, Abdelrahman Mohamed, Omer Levy, Veselin Stoyanov, and Luke Zettlemoyer. 2020a. Bart: Denoising sequence-to-sequence pretraining for natural language generation, translation, and comprehension. In *Proceedings of the 58th Annual Meeting of the Association for Computational Linguistics*, pages 7871–7880.
- Mike Lewis, Yinhan Liu, Naman Goyal, Marjan Ghazvininejad, Abdelrahman Mohamed, Omer Levy, Veselin Stoyanov, and Luke Zettlemoyer. 2020b. BART: Denoising sequence-to-sequence pre-training for natural language generation, translation, and comprehension. In Proceedings of the 58th Annual Meeting of the Association for Computational Linguistics, pages 7871–7880, Online. Association for Computational Linguistics.
- Patrick Lewis, Ethan Perez, Aleksandara Piktus, Fabio Petroni, Vladimir Karpukhin, Naman Goyal, Heinrich Kuttler, M. Lewis, Wen tau Yih, Tim Rocktäschel, Sebastian Riedel, and Douwe Kiela. 2020c. Retrieval-augmented generation for knowledgeintensive nlp tasks. *ArXiv*, abs/2005.11401.
- Hongyu Li, Xiyuan Zhang, Yibing Liu, Yiming Zhang, Quan Wang, Xiangyang Zhou, Jing Liu, Hua Wu, and Haifeng Wang. 2019. D-NET: A pre-training and fine-tuning framework for improving the generalization of machine reading comprehension. In *Proceedings of the 2nd Workshop on Machine Reading for Question Answering*, pages 212–219, Hong Kong, China. Association for Computational Linguistics.
- Yinhan Liu, Myle Ott, Naman Goyal, Jingfei Du, Mandar Joshi, Danqi Chen, Omer Levy, M. Lewis, Luke Zettlemoyer, and Veselin Stoyanov. 2019. Roberta: A robustly optimized bert pretraining approach. *ArXiv*, abs/1907.11692.
- Mehdi Mirza and Simon Osindero. 2014. Conditional generative adversarial nets. *ArXiv*, abs/1411.1784.
- Adam Paszke, Sam Gross, Francisco Massa, Adam Lerer, James Bradbury, Gregory Chanan, Trevor

Killeen, Zeming Lin, Natalia Gimelshein, Luca Antiga, Alban Desmaison, Andreas Kopf, Edward Yang, Zachary DeVito, Martin Raison, Alykhan Tejani, Sasank Chilamkurthy, Benoit Steiner, Lu Fang, Junjie Bai, and Soumith Chintala. 2019. Pytorch: An imperative style, high-performance deep learning library. In H. Wallach, H. Larochelle, A. Beygelzimer, F. d'Alché-Buc, E. Fox, and R. Garnett, editors, *Advances in Neural Information Processing Systems 32*, pages 8024–8035. Curran Associates, Inc.

- Colin Raffel, Noam M. Shazeer, Adam Roberts, Katherine Lee, Sharan Narang, Michael Matena, Yanqi Zhou, W. Li, and Peter J. Liu. 2020. Exploring the limits of transfer learning with a unified textto-text transformer. *ArXiv*, abs/1910.10683.
- Pranav Rajpurkar, Jian Zhang, Konstantin Lopyrev, and Percy Liang. 2016. SQuAD: 100,000+ questions for machine comprehension of text. In *Proceedings of the 2016 Conference on Empirical Methods in Natural Language Processing*, pages 2383–2392, Austin, Texas. Association for Computational Linguistics.
- Siva Reddy, Danqi Chen, and Christopher D. Manning. 2019. CoQA: A conversational question answering challenge. *Transactions of the Association for Computational Linguistics*, 7:249–266.
- Minjoon Seo, Aniruddha Kembhavi, Ali Farhadi, and Hannaneh Hajishirzi. 2017. Bidirectional attention flow for machine comprehension. *ArXiv*, abs/1611.01603.
- Dan Su, Yan Xu, Genta Indra Winata, Peng Xu, Hyeondey Kim, Zihan Liu, and Pascale Fung. 2019. Generalizing question answering system with pretrained language model fine-tuning. In *Proceedings* of the 2nd Workshop on Machine Reading for Question Answering, pages 203–211, Hong Kong, China. Association for Computational Linguistics.
- Oyvind Tafjord and Peter Clark. 2021. Generalpurpose question-answering with macaw.
- Ashish Vaswani, Noam M. Shazeer, Niki Parmar, Jakob Uszkoreit, Llion Jones, Aidan N. Gomez, Lukasz Kaiser, and Illia Polosukhin. 2017. Attention is all you need. *ArXiv*, abs/1706.03762.
- Thomas Wolf, Lysandre Debut, Victor Sanh, Julien Chaumond, Clement Delangue, Anthony Moi, Pierric Cistac, Tim Rault, Remi Louf, Morgan Funtowicz, Joe Davison, Sam Shleifer, Patrick von Platen, Clara Ma, Yacine Jernite, Julien Plu, Canwen Xu, Teven Le Scao, Sylvain Gugger, Mariama Drame, Quentin Lhoest, and Alexander Rush. 2020. Transformers: State-of-the-art natural language processing. In Proceedings of the 2020 Conference on Empirical Methods in Natural Language Processing: System Demonstrations, pages 38–45, Online. Association for Computational Linguistics.

Wenhan Xiong, Xiang Lorraine Li, Srini Iyer, Jingfei Du, Patrick Lewis, William Yang Wang, Yashar Mehdad, Wen tau Yih, Sebastian Riedel, Douwe Kiela, and Barlas Ouguz. 2021. Answering complex open-domain questions with multi-hop dense retrieval. *ArXiv*, abs/2009.12756.

A More Details of MRQA Datasets

MRQA provides six datasets for training and six for out-of-domain evaluations. In Table 7, we present the source of each datasets, and we can see that the domains are diversified. Figure 5 and 6 show the histogram of the context length of IID and OOD dataset. The distribution shows that some datasets are mainly short, some are mainly long, and others are the combination of short and long. We use short annotation for some datasets, TQA: TriviaQA; SQA:SearchQA; HQA:HotpotQA; NQ: NaturalQuestions; TbQA:TextbookQA; RE:RelationExtraction.

Dataset	Source
SQuAD	Wikipedia
NewsQA	News article
TQA	Trivia and quiz-league websites
SQA	Jeopardy! TV show
HQA	Wikipedia
NQ	Wikipedia
DROP	Wikipedia
RACE	English reading comprehension exams for mid-
	dle and high school
BioASQ	Science (PubMed) articles
TbQA	Lessons from middle school Life Science,
	Earth Science, and Physical Science textbooks
RE	Wikiread
DuoRC	wikipedia

Table 7: The source of each dataset

B Training Setup

We use Huggingface (Wolf et al., 2020) implementation and Pytorch (Paszke et al., 2019) to train each model. All model are trained on 4 GTX1080 GPUs in 4 epochs with a learning rate of 1e-4, batch size of 128, random seed 1234. While we fix these hyperparameters for all models, we get similar results as the original paper (i.e. the difference in terms of F1 are mostly within 2 percent.) In details, on SQuAD dataset, RoBERTa in (Liu et al., 2019) and in ours achieves 94.6 and 92.64 F1 scores, respectively; BART in (Lewis et al., 2020a) and in ours achieves 94.6 and 92.51 F1 scores, respectively; ELECTRA in (Clark et al., 2020) and in ours achieves 94.2 and 93.39 F1 scores, respectively; T5 in (Raffel et al., 2020) and in ours achieves 80.88 and 82.56 EM scores, respectively.

C Two Input Format

When fine-tuning generative reader on question answering task, some special words are added before the real input to denote the type of task. In an extractive reader, usually, there are no special words added. Here, we evaluate these two formats for T5 and BART generative reader. Particularly, given a question \mathbf{Q} and a context \mathbf{C} , format 1 is to add the "question:" and "context:" in front of the real question and context such that the input is {*question:* \mathbf{Q} [SEP] *context:* \mathbf{C} }; and format 2 is without these special words such that the input is { \mathbf{Q} [SEP] \mathbf{C} }. To keep the training process be efficient, we evaluate on two datasets SearchQA and HotpotQA, instead of all datasets. Table 8 shows that format 1 yields slightly better performance for T5 and much better performance for BART on SQA datasets, and thus we use this format for all generative reader.

Model	Format	S	QA	HQA			
		EM	F1	EM	F1		
T5	1	81.07	86.21	64.04	79.89		
	2	80.65	85.76	63.23	79.42		
BART	1	72.86	78.89	55.77	73.22		
	2	49.28	58.00	55.72	73.20		

Table 8: Comparison between different input format on two datasets. Format1 means input with "question:" and "context:" as format1, and format2 means without.

D Answer Length of Generative Reader

For the generative reader, we tried different maximum lengths of the generated answer: 16, 32, and 64. Table 9 shows that increasing the length of the target does not make improvement, this might be because the answer in the testing data is usually short and thus length of 16 is sufficient.

E Inference Length

We present the results of using 512 and 1024 length and full length in Table 10, 11, 12 separately. Note that due the tokenization approach adapted by each model, for Electra using 1024 or full length is same as using 512, for RoBERTa and BART, using full length is the same as length 1024. Furthermore, the detailed performance of each single task model is given in Table 14, using the best inference of each model, i.e. full length for T5, 1024 for RoBERTa and BART, and 512 for ELECTRA.

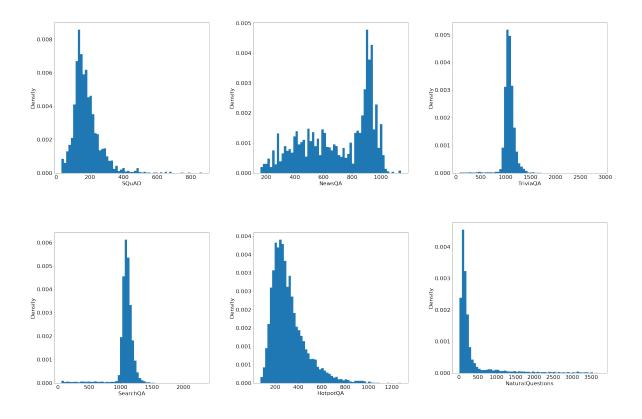


Figure 5: Context Length Histogram of In-domain dataset

F Detailed Comparison Results for Using Same PrLMs

Table 13 presents the F1 score of each readers when using the same PrLMs as we discussed in §5.2.

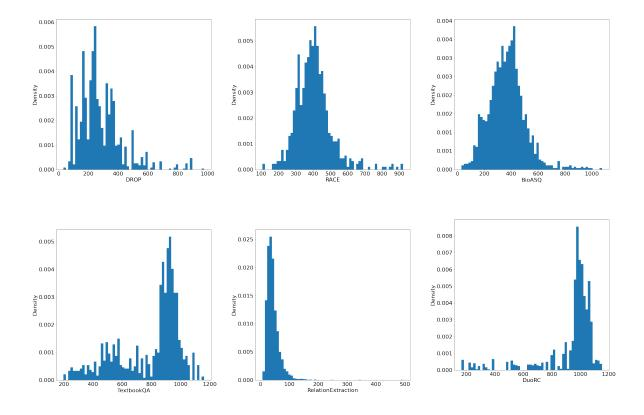


Figure 6: Context Length Histogram of out-domain dataset

Length			IID I	Datasets				OOD Datasets						
Dengui	SQuAD	NewsQA	TQA	SQA	HQA	NQ	Avg.	DROP	RACE	BioASQ	TbQA	RE	DuoRC	Avg.
16	91.41	71.29	80.01	86.46	79.7	78.09	81.16	51.2	49.66	68.72	62.9	85.84	63.76	63.68
32	91.41	71.29	80.01	86.46	79.7	78.09	81.16	51.2	49.66	68.72	62.9	85.84	63.76	63.68
64	91.41	71.29	80.01	86.46	79.7	78.09	81.16	51.2	49.66	68.72	62.9	85.84	63.76	63.68
16	88.63	68.91	74.91	82.52	80.53	75.78	78.55	55.2	50.04	63.78	54.81	80.94	58.47	60.54
32	88.72	69.05	74.91	82.52	80.56	75.93	78.61	55.21	50.05	63.74	54.82	80.92	58.49	60.54
64	88.72	69.05	74.91	82.52	80.56	75.93	78.61	55.21	50.05	63.74	54.82	80.92	58.49	60.54

Table 9: Performance of using different Answer length for generative reader. First block is the result for T5 model and the second block for BART model.

Model			In-	domain Data	isets					Out-	domain Data	isets		
model	SQuAD	NewsQA	TQA	SQA	HQA	NQ	Avg.	DROP	RACE	BioASQ	TbQA	RE	DuoRC	Avg.
Single Task Learni	ng													
T5 E-Ext (B)	90.12	59.38	67.39	77.14	76.95	75.56	74.42	41.17	45.46	64.92	46.69	84.48	52.61	55.89
T5 E-Ext (L)	92.39	59.62	70.22	78.52	80.06	77.93	76.46	52.73	51.38	69.99	49.76	85.78	54.82	60.74
T5 ED-Ext (B)	90.57	58.00	66.87	77.66	78.68	76.69	74.75	45.49	45.56	66.99	48.66	84.91	51.03	57.11
T5 ED-Gen (B)	90.63	66.74	73.45	82.75	78.81	75.10	77.91	48.07	47.54	67.33	46.19	84.94	43.49	56.26
BART E-Ext (L)	92.15	62.31	72.84	79.99	80.52	78.86	77.78	50.91	48.83	68.18	47.19	86.04	56.89	59.67
BART ED-Ext (L)	92.50	58.81	72.11	80.33	80.30	78.57	77.10	54.74	47.13	66.05	47.00	86.15	54.66	59.29
BART ED-Gen (L)	78.72	63.18	69.22	79.39	72.72	56.09	69.89	44.04	43.64	53.79	38.44	72.17	45.84	49.65
ELECTRA (L)	93.39	60.23	76.31	82.54	80.99	78.78	78.71	55.43	49.80	66.96	47.80	86.23	54.90	60.19
RoBERTa (L)	92.67	59.32	72.52	81.34	80.88	78.82	77.59	55.02	48.18	64.66	52.42	86.65	54.98	60.32
Multi-Task Learnii	ng													
T5 E-Ext (B)	90.76+0.64	61.69+2.31	68.95 _{+1.56}	77.58+0.44	78.63+1.68	76.84+1.28	75.74+1.32	47.25+6.08	48.93+3.47	66.70 _{+1.78}	52.23 _{+5.54}	85.09 _{+0.61}	53.42 _{+0.81}	58.94+3.05
T5 E-Ext (L)	92.74+0.35	60.50 _{+0.88}	70.50 _{+0.28}	79.14 _{+0.62}	81.28+1.22	$78.44_{+0.51}$	77.10 _{+0.64}	58.68 _{+5.95}	53.07 _{+1.69}	69.66 _{-0.33}	55.04 _{+5.28}	86.53 _{+0.75}	55.28 _{+0.46}	63.04 _{+2.30}
T5 ED-Ext (B)	91.03+0.46	$60.73_{+2.73}$	68.80 _{+1.93}	78.10 _{+0.44}	79.66 _{+0.98}	77.19 _{+0.50}	75.92+1.17	48.67+3.18	49.06 _{+3.50}	67.46 _{+0.47}	50.66 _{+2.00}	85.49 _{+0.58}	54.05 _{+3.02}	59.23 _{+2.12}
T5 ED-Gen (B)	91.29 _{+0.66}	66.37 _{-0.37}	73.99 _{+0.54}	82.75 _{0.00}	78.58 _{-0.23}	75.41 _{+0.31}	78.06 _{+0.15}	51.13+3.06	48.99 _{+1.45}	68.65 _{+1.32}	47.09 _{+0.90}	85.84 _{+0.90}	45.23+1.74	57.82+1.56
BART E-Ext (L)	92.42+0.27	61.83_0.48	70.98-1.86	80.12 _{+0.13}	82.02+1.50	79.13 _{+0.27}	77.75 _{-0.03}	58.32+7.41	50.06 _{+1.23}	69.62 _{+1.44}	55.02 _{+7.83}	86.79 _{+0.75}	59.83 _{+2.94}	63.27 _{+3.60}
BART ED-Ext (L)	93.06 _{+0.56}	58.72_0.09	70.80_1.31	80.11_0.22	81.78 _{+1.48}	79.11 _{+0.54}	77.26 _{+0.16}	60.19 _{+5.45}	$48.97_{+1.84}$	$67.47_{+1.42}$	53.24 _{+6.24}	86.75 _{+0.60}	56.22 _{+1.56}	62.14+2.8
BART ED-Gen (L)	88.58+9.86	66.18 _{+3.00}	75.21 _{+5.99}	83.38 _{+3.99}	79.88 _{+7.16}	75.41 _{+19.32}	$78.11_{+8.22}$	55.07+11.03	$49.91_{\pm 6.27}$	63.69 _{+9.90}	46.75 _{+8.31}	80.94+8.77	$48.11_{+2.27}$	57.41+7.76
ELECTRA (L)	93.27 _{-0.12}	60.59 _{+0.36}	72.96-3.35	82.03 _{-0.51}	83.10 _{+2.11}	79.16 _{+0.38}	78.52_0.19	62.56+7.13	50.29 _{+0.49}	$71.50_{\pm 4.54}$	54.60 _{+6.80}	87.14 _{+0.91}	56.88 _{+1.98}	63.83 _{+3.6}
RoBERTa (L)	93.36 _{+0.69}	60.15 _{+0.83}	71.40_1.12	80.56 _{-0.78}	82.21 _{+1.33}	79.50 _{+0.68}	77.86 _{+0.27}	64.79 _{+9.77}	51.49 _{+3.31}	68.69 _{+4.03}	53.68 _{+1.26}	86.31_0.34	57.22 _{+2.24}	63.70 _{+3.38}

Table 10: Three readers trained by single and multi task learning and evaluated on in-domain and out-domain datasets by F1 Score. Inference length for all readers is 512.

Model			In-o	domain Datas	sets					Out-	domain Data	isets		
Moder	SQuAD	NewsQA	TQA	SQA	HQA	NQ	Avg.	DROP	RACE	BioASQ	TbQA	RE	DuoRC	Avg.
Single Task Learnin	ng													
T5 E-Ext (B)	90.20	69.93	66.26	74.56	77.38	76.44	75.80	41.36	45.63	66.64	54.34	84.48	55.93	58.06
T5 E-Ext (L)	92.47	72.22	70.43	77.10	80.69	79.08	78.67	53.14	52.06	71.26	61.07	85.78	58.72	63.67
T5 ED-Ext (B)	90.71	70.43	68.48	76.01	78.94	77.80	77.06	45.86	46.18	67.93	55.07	84.91	55.19	59.19
T5 ED-Gen (B)	90.75	71.64	79.02	86.09	79.87	76.72	80.68	48.08	48.89	67.36	60.42	84.94	60.83	61.75
BART E-Ext (L)	92.19	72.20	73.12	77.19	80.61	79.29	79.10	51.57	48.82	68.83	51.29	86.04	61.35	61.32
BART ED-Ext (L)	92.51	58.68	72.55	80.94	80.71	78.63	77.34	54.73	47.64	66.15	46.18	86.15	54.39	59.21
BART ED-Gen (L)	78.75	66.20	67.81	78.89	73.22	56.58	70.24	44.22	43.70	55.59	45.11	76.83	55.63	53.51
ELECTRA (L)	93.39	60.23	76.31	82.54	80.99	78.78	78.71	55.43	49.80	66.96	47.80	86.23	54.90	60.19
RoBERTa (L)	92.64	59.95	72.97	81.62	81.21	78.95	77.89	55.88	47.72	64.47	52.31	86.69	55.75	60.47
Multi-Task Learnin	ıg													
T5 E-Ext (B)	90.81+0.61	70.73 _{+0.80}	66.73 _{+0.47}	74.96 _{+0.40}	79.02+1.64	77.64+1.20	76.65 _{+0.85}	47.99 _{+6.63}	49.22+3.59	67.59 _{+0.95}	60.18+5.84	85.09 _{+0.61}	59.24 _{+3.31}	61.55+3.4
T5 E-Ext (L)	92.84+0.37	73.15 _{+0.93}	70.86 _{+0.43}	77.30 _{+0.20}	81.88+1.19	79.77 _{+0.69}	79.30 _{+0.63}	59.10 _{+5.96}	54.01 _{+1.95}	71.13_0.13	64.63 _{+3.56}	86.53 _{+0.75}	61.21+2.49	66.10 _{+2.4}
T5 ED-Ext (B)	91.12 _{+0.41}	$71.78_{+1.35}$	66.93 _{-1.55}	76.13 _{+0.12}	80.23+1.29	78.11 _{+0.31}	77.38 _{+0.32}	49.69 _{+3.83}	49.64 _{+3.46}	$68.45_{\pm 0.52}$	$60.50_{\pm 5.43}$	85.49 _{+0.58}	57.41 _{+2.22}	61.86+2.6
T5 ED-Gen (B)	91.41 _{+0.66}	71.27 _{-0.37}	79.65 _{+0.63}	86.21 _{+0.12}	79.70 _{-0.17}	77.10 _{+0.38}	80.89 _{+0.21}	51.20 _{+3.12}	49.66+0.77	68.72 _{+1.36}	63.02 _{+2.60}	85.84 _{+0.90}	62.94 _{+2.11}	63.56 _{+1.8}
BART E-Ext (L)	92.46+0.27	72.11_0.09	72.24-0.88	76.53 _{-0.66}	82.04 _{+1.43}	79.40 _{+0.11}	79.13 _{+0.03}	58.22 _{+6.65}	$50.40_{\pm 1.58}$	70.72 _{+1.89}	56.29 _{+5.00}	86.79 _{+0.75}	61.95 _{+0.60}	64.06+2.7
BART ED-Ext (L)	93.07 _{+0.56}	58.67 _{-0.01}	$71.47_{-1.08}$	80.66-0.28	82.14 _{+1.43}	79.32 _{+0.69}	77.55 _{+0.21}	60.40 _{+5.67}	51.32 _{+3.68}	67.48 _{+1.33}	53.34 _{+7.16}	86.75 _{+0.60}	56.79 _{+2.40}	62.68 _{+3.4}
BART ED-Gen (L)	- 88.63+9.88	$68.91_{\pm 2.71}$	74.91 _{+7.10}	82.52 _{+3.63}	80.53+7.31	75.78 _{+19.20}	78.55 _{+8.31}	55.20 _{+10.98}	$50.04_{+6.34}$	63.78 _{+8.19}	54.81 _{+9.70}	80.94 _{+4.11}	58.47 _{+2.84}	60.54+7.0
ELECTRA (L)	93.27 _{-0.12}	60.59 _{+0.36}	72.96 _{-3.35}	82.03 _{-0.51}	83.10 _{+2.11}	79.16 _{+0.38}	78.52 _{-0.19}	62.56 _{+7.13}	50.29 _{+0.49}	$71.50_{+4.54}$	$54.60_{+6.80}$	87.14 _{+0.91}	56.88 _{+1.98}	63.83 _{+3.6}
RoBERTa (L)	93.41+0.77	59.56 _{-0.39}	72.23-0.74	80.98 _{-0.64}	82.37 _{+1.16}	79.55 _{+0.60}	78.02 _{+0.13}	64.47 _{+8.59}	51.81 _{+4.09}	69.15 _{+4.68}	53.68 _{+1.37}	86.31 _{-0.38}	56.06 _{+0.31}	63.58 _{+3.1}

Table 11: Three readers trained by single and multi task learning and evaluated on in-domain and out-domain datasets by F1 Score. Inference length for all readers is 1024, except for ELECTRA is 512.

Model			In-	-domain Data	sets					Out-o	f-domain Da	tasets		
Woder	SQuAD	NewsQA	TQA	SQA	HQA	NQ	Avg.	DROP	RACE	BioASQ	TbQA	RE	DuoRC	Avg.
Single Task Learni	ng													
T5 E-Ext (B)	90.20	70.14	72.67	79.89	77.37	77.31	77.93	41.36	45.63	66.64	55.17	84.48	58.62	58.65
T5 E-Ext (L)	92.47	72.63	76.09	83.24	80.67	80.00	80.85	53.14	52.06	71.26	61.92	85.78	62.80	64.49
T5 ED-Ext (B)	90.71	70.80	74.16	81.32	78.98	78.68	79.11	45.86	46.18	67.93	55.74	84.91	59.33	59.99
T5 ED-Gen (B)	90.75	71.65	79.61	86.21	79.89	78.04	81.02	48.08	48.89	67.36	60.30	84.94	61.35	61.82
BART E-Ext (L)	92.19	72.20	73.12	77.19	80.61	79.29	79.10	51.57	48.82	68.83	51.29	86.04	61.35	61.32
BART ED-Ext (L)	92.51	58.68	72.55	80.94	80.71	78.63	77.34	54.73	47.64	66.15	46.18	86.15	54.39	59.21
BART ED-Gen (L)	78.75	66.20	67.81	78.89	73.22	56.58	70.24	44.22	43.70	55.59	45.11	76.83	55.63	53.51
ELECTRA (L)	93.39	60.23	76.31	82.54	80.99	78.78	78.71	55.43	49.80	66.96	47.80	86.23	54.90	60.19
RoBERTa (L)	92.64	59.95	72.97	81.62	81.21	78.95	77.89	55.88	47.72	64.47	52.31	86.69	55.75	60.47
Multi-Task Learnin	ng													
T5 E-Ext (B)	90.81 _{+0.61}	70.92+0.78	74.22+1.55	80.42+0.53	79.03 _{+1.66}	78.57 _{+1.26}	78.99 _{+1.06}	47.99+6.63	49.22+3.59	67.59 _{+0.95}	60.52 _{+5.35}	85.09 _{+0.61}	61.44+2.82	61.98 _{+3.33}
T5 E-Ext (L)	92.84+0.37	73.51 _{+0.88}	77.37+1.28	82.89 _{-0.35}	81.92+1.25	$80.74_{+0.74}$	81.55 _{+0.70}	59.10 _{+5.96}	$54.01_{+1.95}$	71.13 _{-0.13}	64.90 _{+2.98}	86.53 _{+0.75}	$65.01_{+2.21}$	66.78 _{+2.29}
T5 ED-Ext (B)	91.12+0.41	71.95+1.15	$75.50_{+1.34}$	81.82 _{+0.50}	80.25+1.27	$78.93_{\pm 0.25}$	79.93 _{+0.82}	49.69 _{+3.83}	49.64 _{+3.46}	$68.45_{\pm 0.52}$	61.33+5.59	85.49 _{+0.58}	61.22+1.89	62.64 _{+2.65}
T5 ED-Gen (L)	91.41+0.66	71.29 _{-0.36}	80.01+0.40	86.46 _{+0.25}	79.70 _{-0.19}	78.09 _{+0.05}	81.16 _{+0.14}	51.20+3.12	49.66+0.77	68.72 _{+1.36}	$62.90_{+2.60}$	85.84 _{+0.90}	63.76 _{+2.41}	63.68 _{+1.86}
BART E-Ext (L)	92.46+0.27	72.11_0.09	72.24 _{-0.88}	76.53 _{-0.66}	82.04 _{+1.43}	$79.40_{+0.11}$	79.13 _{+0.03}	58.22+6.65	$50.40_{\pm 1.58}$	$70.72_{\pm 1.89}$	56.29 _{+5.00}	86.79 _{+0.75}	61.95 _{+0.60}	$64.06_{+2.74}$
BART ED-Ext (L)	93.07 _{+0.56}	58.67_0.01	71.47-1.08	80.66-0.28	82.14+1.43	79.32 _{+0.69}	77.55 _{+0.21}	60.40+5.67	51.32 _{+3.68}	67.48 _{+1.33}	53.34 _{+7.16}	86.75 _{+0.60}	56.79 _{+2.40}	62.68 _{+3.47}
BART ED-Gen (L)	88.63 _{+9.88}	$68.91_{+2.71}$	74.91 _{+7.10}	82.52 _{+3.63}	80.53 _{+7.31}	75.78 _{+19.20}	$78.55_{+8.31}$	55.20 _{+10.98}	$50.04_{+6.34}$	63.78 _{+8.19}	54.81 _{+9.70}	80.94 _{+4.11}	$58.47_{+2.84}$	$60.54_{+7.03}$
ELECTRA (L)	93.27 _{-0.12}	60.59 _{+0.36}	72.96 _{-3.35}	82.03 _{-0.51}	83.10 _{+2.11}	79.16 _{+0.38}	78.52 _{-0.19}	62.56+7.13	50.29 _{+0.49}	$71.50_{+4.54}$	54.60 _{+6.80}	87.14 _{+0.91}	56.88 _{+1.98}	63.83 _{+3.64}
RoBERTa (L)	93.41 _{+0.77}	59.56 _{-0.39}	72.23-0.74	80.98 _{-0.64}	$82.37_{\pm 1.16}$	79.55 _{+0.60}	$78.02_{\pm 0.13}$	64.47 _{+8.59}	$51.81_{+4.09}$	$69.15_{\pm 4.68}$	$53.68_{\pm 1.37}$	86.31 _{-0.38}	56.06 _{+0.31}	63.58 _{+3.11}

Table 12: Three readers trained by single and multi task learning and evaluated on in-domain and out-domain datasets by F1 Score. Inference length for T5 readers is full length, for BART is 1024, and for ELECTRA is 512.

Model	In-domain Datasets								Out-of-domain Datasets							
	SQuAD	NewsQA	TQA	SQA	HQA	NQ	Avg.	DROP	RACE	BioASQ	TbQA	RE	DuoRC	Avg.		
Single Task Learni	ng															
T5 E-Ext (B)	90.20	70.14	72.67	79.89	77.37	77.31	77.93	41.36	45.63	66.64	55.17	84.48	58.62	58.65		
T5 ED-Ext (B)	90.71	70.80	74.16	81.32	78.98	78.68	79.11	45.86	46.18	67.93	55.74	84.91	59.33	59.99		
T5 ED-Gen (B)	90.75	71.65	79.61	86.21	79.89	78.04	81.02	48.08	48.89	67.36	60.30	84.94	61.35	61.82		
BART E-Ext (L)	92.19	72.20	73.12	77.19	80.61	79.29	79.10	51.57	48.82	68.83	51.29	86.04	61.35	61.32		
BART ED-Ext	92.51	58.68	72.55	80.94	80.71	78.63	77.34	54.73	47.64	66.15	46.18	86.15	54.39	59.21		
BART ED-Gen (L)	78.75	66.20	67.81	78.89	73.22	56.58	70.24	44.22	43.70	55.59	45.11	76.83	55.63	53.51		
Multi-Task Learnin	ng															
T5 E-Ext (B)	90.81 _{+0.61}	70.92 _{+0.78}	74.22+1.55	80.42 _{+0.53}	79.03 _{+1.66}	78.57 _{+1.26}	78.99 _{+1.06}	47.99+6.63	49.22 _{+3.59}	67.59 _{+0.95}	60.52 _{+5.35}	85.09 _{+0.61}	$61.44_{+2.82}$	61.98 _{+3.33}		
T5 ED-Ext (B)	91.12+0.41	$71.95_{\pm 1.15}$	$75.50_{+1.34}$	81.82 _{+0.50}	80.25+1.27	$78.93_{+0.25}$	79.93 _{+0.82}	49.69 _{+3.83}	49.64 _{+3.46}	$68.45_{\pm 0.52}$	61.33 _{+5.59}	85.49 _{+0.58}	61.22+1.89	$62.64_{+2.65}$		
T5 ED-Gen (L)	91.41+0.66	71.29_0.36	$80.01_{\pm 0.40}$	86.46 _{+0.25}	79.70 _{-0.19}	$78.09_{\pm 0.05}$	$81.16_{\pm 0.14}$	51.20+3.12	49.66 _{+0.77}	68.72 _{+1.36}	$62.90_{+2.60}$	85.84 _{+0.90}	$63.76_{+2.41}$	63.68 _{+1.86}		
BART E-Ext (L)	92.46+0.27	72.11_0.09	72.24-0.88	76.53 _{-0.66}	82.04 _{+1.43}	$79.40_{+0.11}$	79.13 _{+0.03}	58.22+6.65	$50.40_{\pm 1.58}$	$70.72_{\pm 1.89}$	$56.29_{+5.00}$	86.79 _{+0.75}	61.95 _{+0.60}	$64.06_{+2.74}$		
BART ED-Ext (L)	93.07 _{+0.56}	58.67 _{-0.01}	$71.47_{-1.08}$	80.66 _{-0.28}	82.14 _{+1.43}	79.32 _{+0.69}	$77.55_{\pm 0.21}$	60.40 _{+5.67}	51.32 _{+3.68}	$67.48_{\pm 1.33}$	53.34 _{+7.16}	86.75 _{+0.60}	$56.79_{+2.40}$	$62.68_{+3.47}$		
BART ED-Gen (L)	88.63 _{+9.88}	$68.91_{+2.71}$	74.91 _{+7.10}	82.52 _{+3.63}	80.53 _{+7.31}	75.78 _{+19.20}	$78.55_{+8.31}$	55.20 _{+10.98}	$50.04_{+6.34}$	63.78 _{+8.19}	$54.81_{+9.70}$	$80.94_{+4.11}$	$58.47_{+2.84}$	$60.54_{+7.03}$		

Table 13: Comparison of readers based on the same PrLMs by F1 Score. For three T5 readers, we use the T5-base model, for three BART readers, we use the BART-large model. Avg. means the Macro Average of in/out-domain datasets. Inference length for T5 is full length of context, for ELECTRA is 512 and for BART and RoBERTa is 1024.

Model	Test	In-domain Datasets							Out-domain Datasets						
	Train	SQuAD	NewsQA	TQA	SQA	HQA	NQ	DROP	RACE	BioASQ	TbQA	RE	DuoRC		
Single Task Learnir	ıg														
	SQuAD	90.20	63.37	63.75	30.97	67.53	62.28	36.03	45.63	66.38	54.77	84.48	57.08		
T5 E-Ext (B) T5 E-Ext (L)	NewsQA	84.54	70.14	63.99	42.32	61.55	63.50	23.48	44.07	62.13	50.25	77.59	58.62		
	TQA	69.68	46.83	72.67	60.40	54.33	54.49	24.28	37.15	60.07	42.61	75.83	47.72		
	SQA	60.75	40.49	68.37	79.89	44.21	49.84	23.68	30.02	55.93	39.28	75.26	43.36		
	HQA	83.30	59.19	61.67	48.18	77.37	62.35	39.04	40.51	63.68	40.15	84.07	55.31		
	NQ	83.87	60.81	65.64	52.24	64.60	77.31	41.36	43.99	66.64	55.17	82.58	52.88		
	SQuAD	92.47	65.33	67.97	32.73	71.00	64.97	52.01	50.13	68.66	53.03	85.78	61.41		
	NewsQA	87.38	72.63	69.34	43.83	66.56	69.02	31.72	49.72	65.97	55.51	78.75	62.80		
	TQA	74.97	50.27	76.09	63.26	57.26	58.68	40.09	38.55	65.95	52.34	81.01	55.21		
	SQA HQA	72.47 86.88	48.12 62.42	73.57 66.16	83.24 46.47	53.50 80.67	57.17 67.13	41.57 47.43	35.53 45.10	66.07 68.27	52.64 51.37	81.63 84.89	52.05 56.80		
	NQ	86.73	64.62	70.32	40.47 54.09	68.54	80.00	53.14	43.10 52.06	71.26	61.92	84.35	60.43		
	SQuAD	92.47	65.33	67.97	32.73	71.00	64.97	52.01	50.13	68.66	53.03	85.78	61.41		
	NewsQA	87.38	72.63	69.34	43.83	66.56	69.02	31.72	49.72	65.97	55.51	78.75	62.80		
	TQA	74.97	50.27	76.09	63.26	57.26	58.68	40.09	38.55	65.95	52.34	81.01	55.21		
T5 ED-Ext (B)	SQA	72.47	48.12	73.57	83.24	53.50	57.17	41.57	35.53	66.07	52.64	81.63	52.05		
	HQA	86.88	62.42	66.16	46.47	80.67	67.13	47.43	45.10	68.27	51.37	84.89	56.80		
	NQ	86.73	64.62	70.32	54.09	68.54	80.00	53.14	52.06	71.26	61.92	84.35	60.43		
	SQuAD	90.75	60.51	69.56	24.11	68.57	57.19	43.31	48.89	65.96	46.75	84.94	60.31		
	NewsQA	85.75	71.65	69.70	43.16	63.61	62.96	25.37	45.97	62.80	53.82	77.37	61.35		
T5 ED-Gen (B)	TQA	74.33	49.26	79.61	57.14	58.75	55.18	33.84	42.38	56.94	51.16	80.52	52.69		
15 ED-Gell (D)	SQA	70.62	44.66	78.03	86.21	57.19	52.92	35.32	35.33	59.76	53.66	79.54	49.23		
	HQA	86.24	60.25	70.57	51.23	79.89	62.33	44.94	46.38	66.93	42.65	84.56	59.60		
	NQ	85.46	61.80	72.08	57.55	67.71	78.04	48.08	45.85	67.36	60.30	84.06	58.42		
BART E-Ext (L)	SQuAD	92.19	62.30	60.86	35.52	69.60	62.94	51.31	48.82	68.83	49.39	86.04	58.31		
	NewsQA	85.04	72.20	62.86	41.17	61.81	65.84	31.99	48.82	61.98	49.29	77.30	61.35		
	TQA	68.36	43.38	73.12	55.53	59.27	55.11	37.79	36.16	53.90	37.98	80.07	49.51		
	SQA HQA	50.74 82.21	31.48 52.46	66.74 56.53	77.19 34.95	40.65 80.61	43.53 62.58	22.15 44.30	23.90 39.60	53.76 59.40	36.38 33.74	66.48 85.46	37.12 52.60		
	NQ	83.12	59.44	62.12	49.19	62.73	02.38 79.29	51.57	43.23	64.77	51.29	83.13	54.63		
	SQuAD	92.51	53.70	62.64	41.85	67.69	60.82	54.73	47.64	66.15	46.18	86.15	54.39		
	NewsQA	86.15	58.68	62.29	46.98	64.09	66.00	31.91	45.52	60.70	44.82	78.72	54.09		
BART ED-Ext (L)	TQA	69.82	38.40	72.55	61.02	61.05	54.10	34.63	36.36	54.34	39.35	81.28	46.43		
	SQA	57.26	32.09	69.35	80.94	41.82	45.62	28.54	25.18	51.50	41.09	70.98	38.88		
	HQA	83.29	49.66	63.18	40.46	80.71	63.52	47.91	38.56	59.78	34.60	84.32	52.04		
	NQ	83.86	50.35	64.06	56.34	62.53	78.63	52.41	44.25	65.59	45.93	84.43	49.44		
	SQuAD	78.75	54.02	48.69	22.33	57.19	57.90	44.09	41.33	47.04	35.42	70.68	45.79		
	NewsQA	78.65	66.20	58.02	36.31	57.91	61.10	28.36	43.70	53.71	45.11	72.17	55.63		
BART ED-Gen (L)	TQA	58.98	39.22	67.81	53.90	54.81	46.73	32.85	33.74	46.62	39.97	64.89	45.47		
	SQA	40.51	28.33	65.42	78.89	37.05	36.12	23.45	22.42	46.71	39.43	52.23	38.24		
	HQA	74.75	50.41	56.56	40.90	73.22	57.83	44.22	37.31	55.59	29.96	76.83	50.62		
	NQ	61.09	39.05	38.21	33.48	43.59	56.58	40.27	32.01	51.24	36.63	59.46	33.69		
RoBERTa (L)	SQuAD	92.64	54.76	65.90	45.76	71.35	59.43	52.51	47.13	64.47	52.31	86.69	55.75		
	NewsQA	86.50	59.95	63.01	48.02	66.99	67.29	33.52	47.26	60.05	45.10	78.08	54.27		
	TQA SQA	73.63 53.59	41.05 29.57	72.97 70.35	51.16 81.62	62.44 42.03	55.76 47.06	44.40 23.04	39.27 23.70	54.92 54.18	42.72 39.69	82.32 71.13	49.89 36.06		
	SQA HQA	55.59 85.10	29.57 50.55	70.35 65.06	81.62 44.31	42.03 81.21	47.06 63.88	51.74	23.70 36.86	54.18 62.44	39.69 37.49	71.13 85.07	56.06 54.02		
	NQ	85.25	49.49	64.48	57.23	67.47	78.95	55.88	47.72	63.77	44.67	84.10	50.00		
	SQuAD	93.39	55.42	65.92	46.56	68.69	68.92	55.11	49.80	66.96	46.57	86.23	54.90		
	NewsQA	86.33	60.23	65.13	49.39	63.97	68.03	30.74	46.45	64.86	46.79	78.21	53.78		
	TQA	69.75	40.20	76.31	65.27	58.87	55.95	42.21	37.46	59.94	41.54	80.56	49.24		
ELECTRA (L)	SQA	52.17	28.21	71.39	82.54	44.81	43.28	36.68	22.47	58.35	42.76	69.54	39.16		
	HQA	84.43	51.23	65.83	50.25	80.99	64.89	48.91	38.24	65.77	36.53	83.86	50.50		
	NQ	85.45	50.81	66.65	62.88	64.00	78.78	55.43	47.29	66.39	47.80	83.43	51.15		
Multi-Task Learnin	. ı														
		00.01	70.07		00.15	=0.02		1 47 00	10.55	<u> </u>	<0	05.00			
T5 E-Ext (B)	Multi	90.81	70.92	74.22	80.42	79.03	78.57	47.99	49.22	67.59	60.52	85.09	61.44		
T5 E-Ext (L)	Multi	92.84	73.51	77.37	82.89	81.92	80.74	59.10	54.01	71.13	64.90	86.53	65.01		
TS ED $E \rightarrow \langle D \rangle$	Multi	91.12	71.95	75.50	81.82	80.25	78.93 78.00	49.69	49.64 40.66	68.45 68.72	61.33	85.49 85.84	61.22		
T5 ED-Ext (B)		91.41	71.29	80.01	86.46	79.70	78.09	51.20 58.22	49.66 50.40	68.72 70.72	62.90 56.29	85.84	63.76 61.95		
T5 ED-Gen (B)	Multi Multi		72 11	72 24											
T5 ED-Gen (B) BART E-Ext (L)	Multi	92.46	72.11 58.67	72.24	76.53 80.66	82.04 82.14	79.40 79.32	1				86.79 86.75			
T5 ED-Gen (B) BART E-Ext (L) BART ED-Ext (L)	Multi Multi	92.46 93.07	58.67	71.47	80.66	82.14	79.32	60.40	51.32	67.48	53.34	86.75	56.79		
T5 ED-Gen (B) BART E-Ext (L)	Multi	92.46						1							

Table 14: Evaluation by F1 score. TQA: TriviaQA; SQA:SearchQA; HQA:HotpotQA; NQ: NaturalQuestions; TbQA:TextbookQA; RE:RelationExtraction. For inference length, T5 use Full length, BART and RoBERTa use 1024 and ELECTRA use 512.