CP-ViT: Cascade Vision Transformer Pruning via Progressive Sparsity Prediction

Zhuoran Song*, Yihong Xu*, Zhezhi He, Li Jiang, Naifeng Jing, and Xiaoyao Liang Shanghai Jiao Tong University, China

songzhuoran@sjtu.edu.cn

Abstract

Vision transformer (ViT) has achieved competitive accuracy on a variety of computer vision applications, but its computational cost impedes the deployment on resourcelimited mobile devices. We explore the sparsity in ViT and observe that informative patches and heads are sufficient for accurate image recognition. In this paper, we propose a cascade pruning framework named CP-ViT by predicting sparsity in ViT models progressively and dynamically to reduce computational redundancy while minimizing the accuracy loss. Specifically, we define the cumulative score to reserve the informative patches and heads across the ViT model for better accuracy. We also propose the dynamic pruning ratio adjustment technique based on layer-aware attention range. CP-ViT has great general applicability for practical deployment, which can be applied to a wide range of ViT models and can achieve superior accuracy with or without fine-tuning. Extensive experiments on ImageNet, CIFAR-10, and CIFAR-100 with various pre-trained models have demonstrated the effectiveness and efficiency of CP-ViT. By progressively pruning 50% patches, our CP-ViT method reduces over 40% FLOPs while maintaining accuracy loss within 1%.

1. Introduction

Recently, Transformers have demonstrated great successes in computer vision, such as image classification [10, 16, 20, 21, 23], object detection [3, 4, 24, 27], semantic segmentation [1, 19], and action recognition [7, 13, 15]. Thanks to the self-attention based architectures, Vision Transformers (ViT) [6] outperforms the classical Convolutional Neural Networks (CNN) [17] which achieves the state-of-the-art results.

To achieve better accuracy, ViT demands a significant amount of computation power and memory footprint, which hampers its deployment on mobile devices. Typical ViT architecture [6] includes Multi-Head Self-Attention (MHSA),

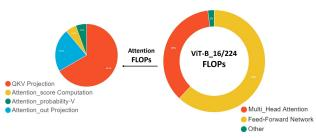


Figure 1. Analysis of FLOPs in ViT model.

Feed-Forward Network (FFN), Layer Normalization, Activation, and Shortcut modules. Fig. 1 shows the proportion of computation amount of each module in ViT-B_16/224 [6]. It reveals that MHSA and FFN modules occupy the majority of the computations, so this paper mainly reduces the computations of these two modules by pruning redundant patches and heads in a cascade manner. Several techniques have been proposed to prune Transformers based on the static distribution of weight values [8, 11, 25]. It appears that patches and heads in ViT are also sparse and have a different impact on accuracy [2, 9]. In this paper, we propose patch- and head-based cascade pruning that can dynamically locate informative patches and heads (collectively called as **PH-region**), so as to reduce the computation complexity with minimized accuracy loss. Note that, cascade pruning means once an uninformative PH-region is pruned, the involved computations in all following layers will be skipped.

On the other hand, we observe that informative PHregions appear in previous layers may disappear in the successive layer. This is because different layers extract different features and the later layer may ignore informative features extracted by previous layers. Therefore, directly executing the cascade pruning only considering uninformative PH-regions in the current layer may destroy the key information captured by previous layers and consequently lead to unacceptable accuracy loss. So we define the cumulative score to preserve informative PH-regions across the whole ViT model for better accuracy.

Obviously, setting a uniform pruning ratio for all layers

| M | lethod | CP-ViT | SViTE [2] | PoWER [9] | VTP [26] |
|-----------------|------------------|--------|-----------|-----------|----------|
| Dynmaic Pruning | | ~ | √ | √ | × |
| Pruning | Head-wise | ~ | × | × | × |
| Granularity | Patch-wise | ~ | × | √ | √ |
| General | Finetune | ~ | √ | √ | √ |
| Applicability | Without Finetune | √ | × | × | × |

Table 1. Comparison of different ViT pruning methods.

is unacceptable as it may prematurely prune the informative PH-regions in the previous layers. Motivated by the previous work [23], attention range can represent the capability of extracting inter-dependency between PH-regions in one layer, we smartly leverage the attention range to adjust the pruning ratios for different layers.

In this paper, we propose CP-ViT, a cascade pruning method, to dynamically distinguish and prune uninformative PH-regions. We also define the cumulative score and propose the dynamic pruning ratio adjustment technique to enhance its accuracy and robustness. In this way, the important features will be preserved while the computational amount can be significantly reduced. Our main contributions can be summarized as follow:

- We explore the sparsity in ViT model and propose a novel cascade pruning method for highly structured PH-regions pruning, which makes the whole process hardware friendly and greatly saves computing resources while maintaining high accuracy.
- 2) We define the cumulative score serving the progressive sparsity prediction to identify informative PH-regions on the fly; we also propose to use the maximum value in attention probability to calculate cumulative scores efficiently.
- 3) To determine the pruning ratio for each layer, we propose the layer-aware pruning ratio adjustment technique. To the best of our knowledge, this is the first ViT pruning method to dynamically adjust the pruning ratio by leveraging the attention range.
- Unlike other ViT pruning methods, CP-ViT can provide superior accuracy with or without finetuning. This greatly enhances CP-ViT's general applicability for practical deployment.

To better understanding our CP-ViT, we compare it with other pruning methods, as shown in Table. 1. Different from VTP [26], CP-ViT supports the **dynamic pruning** for maximally information reservation. Moreover, unlike SViTE [2], PoWER [9], and VTP [26], CP-ViT has both **head-wise** and **patch-wise** pruning granularity for significant computation saving. Besides, CP-ViT is **hardware friendly** and has wide **applicability**.

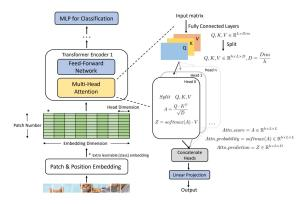


Figure 2. Vision Transformer architecture. On the right is the implementation details of MHSA and definitions of some parameters.

2. Related Works

2.1. Vision Transformer

In recent years, Transformer based models [10, 21, 22] have achieved high accuracy in image classification tasks. Their implementation is similar to Transformers originated from natural language processing, but requires splitting the input images into patches of fixed size, adding "Classification Token" in each sequence, and feeding the resulting sequence into the standard Transformer Encoder.

Attention of ViT is shown in Fig. 2, it has multiple heads processing a chunk of Q, K and V to extract various characteristics between patches and give attention_scores inside each of heads with the representation of $Q \cdot K^T / \sqrt{D}$. Defining the matrix of $Q \cdot K^T / \sqrt{D}$ as A, the dimension of A is $H \times L \times L$, the element $A_h[i, j]$ is the result of inner product between the ith row in Q and jth column in K^T , which can be viewed as the interdependency between *i*th patch and *j*th patch in head h. Next, a *softmax* with row-wise is applied to transform *attention_scores* into attention_probabilities. The function of softmax can distinguish the informativeness of patches and enlarge the relative differences between patches with different informativeness. After computing $A \cdot V$, each patch obtains the characteristics from other patches. At the end of attention, the results from multiple heads are merged and reshaped to $L \times dim$ as the output of attention mechanism.

2.2. Transformer Pruning

ViT has achieved competitive accuracy in a variety of computer vision applications. However, their memory and computing requirements hinder the deployment on mobile devices. MHSA and FFN run extremely slow on mobile devices because their calculation burden is too heavy, which undermines efficiency seriously.

Transformer pruning techniques have been proposed, including weight pruning and conventional token or patch pruning [2, 8, 9, 26]. Those works have several limitations:

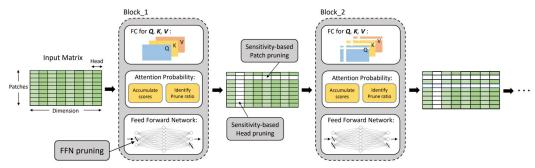


Figure 3. The overall framework of the proposed CP-ViT. Accumulate scores and Identify pruning ratio are two stages inserted behind computation of *attention_probability* in MHSA.

- 1) The weight pruning technique [8] statically prune weight and cannot reserve the informative values in the input, which is hard to gain better accuracy.
- Conventional input pruning methods often apply the unstructured pruning on input values [2], which may achieve better accuracy but is hardware unfriendly.
- 3) Most of the existing ViT pruning techniques [9, 26] only notice the sparsity in one layer, but without considering the relationship between layers, which may affect the accuracy.

Inspired by previous works [9,18,26], we further explore the sparsity in patches and heads by the structured cascade pruning. We also define the cumulative score to indicate the informative token or head across layers so as to reserve the real important token or head for high accuracy.

3. Cascade Vision Transformer Pruning

To reduce the computational cost and maintain the accuracy, we propose CP-ViT specialized for utilizing the sparsity to prune PH-regions in MHSA and FFN progressively and dynamically. The framework is shown in Fig. 3.

Our study mainly answers the following questions to make the proposed pruning method practical and efficient:

- Whether the sparsity exists during the forward propagation in ViT model, and can we use the sparsity to carry out structured pruning while minimizing the accuracy loss? The answer is yes. Based on our analysis in Section 3.1, we utilize the *attention_probability* to prove the existence of sparsity in ViT models.
- How to identify the sparsity in ViT model? In Section 3.2, we define the cumulative score serving progressive sparsity prediction to distinguish informative PH-regions on the fly. Moreover, to efficiently calculate the cumulative score, we also propose to use the maximum value in the *attention_possibility*.

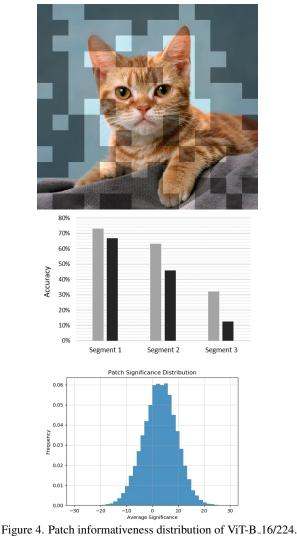
• How to execute the cascade pruning for each layer considering their different sparsity? In Section 3.3, we propose the layer-aware pruning ratio adjustment technique that leverages the attention range to dynamically adjust the pruning ratio of layers. We then implement the cascade pruning on the uninformative PH-regions based on the pruning ratio.

3.1. Informative PH-Regions in ViT

Inspired by the fact that a small number of sensitive regions exist in input feature maps of CNN models [18] that have large effect on the accuracy, we try to identify the informative PH-regions in ViT models. In this section, to study the informativeness of PH-regions in ViT model, we first verify that a small number of key regions in the patches and heads do affect the accuracy and they are termed as *informative PH-regions*, while others are termed as *uninformative PH-regions*.

To identify whether there exist informative PH-regions, we first calculate the average *attention_probability* value of each patch and then divide PH-regions into three segments according to their average magnitudes. This means that segment 1 contains the smallest PH-regions and segment 3 contains the largest PH-regions. We select an input image and the first layer of ViT-B_16/224 model [6] as an example to visualize three segments with different luminance, as depicted in Fig. **??**. We then prune each segment one by one and see the Top-1 accuracy results, which are shown in Fig. **??**. It is obvious that segment 3 domains the informative PH-regions, which will lead to significant accuracy loss if we prune the values in it. Alternatively, segments 1 and 2 are less informative, which have a smaller impact on accuracy compared to segment 3.

The above observations indicate that PH-regions with different magnitude have different impacts on the final accuracy. Thus PH-regions with different magnitude can be viewed as PH-regions with different informativeness, which implies applying structured pruning to uninformative PHregions can accelerate ViT training and inference while maintaining high accuracy.



-

3.2. Progressive Sparsity Prediction

Section 3.1 has validated the existence of informative PH-regions. Based on this observation, we need to design an efficient algorithm that can dynamically locate informative PH-regions for sparsity prediction and prune them in FFN and MHSA to accomplish cascade pruning.

We analyse the architecture of MHSA. Consider a Transformer Encoder with attention head $h \in [1, 12]$, defining the matrix of $Q \cdot K^T / \sqrt{D}$ as A. For a patch $p_0, A_h[p_0, :] = \sum_p Q_h[p_0, p] \cdot K_h^T[p, :]$ and $A_h[:, p_0] = \sum_p Q_h[:, p] \cdot K_h^T[p, p_0]$ represent the interdependency between p_0 and other input patches. To be specific, $A_h[p_0, p]$ is computed as the weighted sum of $K_h[p, :]$, which can be viewed as the impact from p to p_0 in head h.

The total informativeness of patch p_0 in head h can be defined as:

$$\alpha \sum_{i} A_h[p_0, i] + \beta \sum_{j} A_h[j, p_0] \tag{1}$$

where α and β are two parameters indicating the difference between the impact of p_0 on other patches and the impact of other patches on p_0 . Further to say, we can obtain the total informativeness of patch p_0 to the whole layer as:

$$\sum_{h} \left(\alpha \sum_{i} A_{h}[p_{0}, i] + \beta \sum_{j} A_{h}[j, p_{0}] \right)$$
(2)

To define the informativeness of head h, the formula is:

$$\sum_{i} \sum_{j} A_h[i,j] \tag{3}$$

Algorithm 1: MHSA and FFN Pruning input : $Q, K, V \in \mathbb{R}^{h \times L \times D}$: Number of heads: *h*; Layer number: *l*; Cumulative patch scores: $s_p \in \mathbb{R}^L$; Cumulative head scores: $s_h \in \mathbb{R}^h$; pruning ratio of last layer: $r_{l-1,p}, r_{l-1,h}$; 1 if l == 0 then Initialize l, s_p, s_h 2 3 end 4 attention_probability = $softmax(\frac{Q\dot{K}^{T}}{\sqrt{D}})$ 5 /* compute the pruning ratio */ 6 $r_{l,p}, r_{l,h}$ = Layer-Aware Pruning Ratio 7 /* accumulate informativeness score */ s for $head = 0 \leftarrow h$ do for $patch = 0 \leftarrow L$ do 9 $s_{p} + = max(attention_probability[head,:$ 10 , patch])end 11 $s_h + = sum(s_p)$ 12 13 end 14 /* MHSA and FFN pruning */ 15 Threshold_patch $\epsilon_p = Sort(s_p)[r_{l,p} \cdot L]$ 16 Threshold_head $\epsilon_h = Sort(s_h)[r_{l,h} \cdot h]$ 17 Generate pruning mask \hat{M}_p and \hat{M}_h

- 18 MHSA and FFN input $\hat{\mathcal{F}}_l = \mathcal{F}_l \odot \hat{M}_p \odot \hat{M}_h$
- 19 Update Normalization and softmax

After computing the average informativeness of each patch in the 4th layer, we obtain its distribution, as depicted in Fig. 4. The distribution shows that the informativeness of different patches varies greatly. Though Eqn. (1)(2)(3) provide rigorous criteria to represent the informativeness of PH-regions, it requires three nested *for* loops and a huge number of sum operations. This sum-based criteria is inefficient and hinders ViT acceleration. Instead, we need lightweight criteria for representing informativeness.

During forward propagation, *attention_probability* is obtained by feeding *attention_score* into the *softmax*

function. We observe that numerically similar values in *attention_score* may differ by orders of magnitudes in *attention_probability*. Therefore, the above sum-based criteria can be simplified by directly using the maximum value in *attention_probability*. Specifically, we obtain the informativeness of the patch by comparing *attention_probability* and then choosing the maximum one. Besides, head informativeness is the sum of patch informativeness in this head.

By far, we have obtained informativeness in one layer, but it is not comprehensive to make sparsity prediction only by informativeness in a single layer. As Fig. ?? shows, different layers have differences in extracting image features, and the later layers may ignore informative PH-regions captured by previous layers. For example, informative PH-regions in the 2nd and 4th layers are ignored by 7th and 11th layers. In 7th and 11th layers, if we prune these PH-regions only considering the current informativeness, the informative PH-regions captured by 2nd and 4th layers would be removed in a cascade. This means that the corresponding features extracted by 2nd and 4th layers will be lost forever, leading to great accuracy loss. To minimize accuracy loss, we further define the cumulative scores to represent the informativeness based on the *attention*_nrobability of multiple layers rather than a single layer. For each layer, we will accumulate the *attention*_p robability of the current layer and the layers before it so as to obtain the cumulative scores. We sort the cumulative scores and select the smallest $L \times r_{l,p}$ and $H \times r_{l,h}$ scores representing the uninformative patches and heads, where $r_{l,p}$ and $r_{l,h}$ are the pruning ratios of patches and heads respectively.

To perform the cascade pruning, the locations of uninformative PH-regions should be recorded. First, we generate two binary masks $\hat{M}_p, \hat{M}_h \in \{0, 1\}$ locating the uninformative and informative PH-regions (containing patches and heads). Second, we prune the uninformative PH-regions by conducting element-wise multiplication on the input feature maps and the two masks.

$$\hat{\mathcal{F}}_l = \mathcal{F}_l \odot \hat{M}_p \odot \hat{M}_h \tag{4}$$

As a result, the pruned PH-regions will be set as 0 while not pruned PH-regions will remain unchanged.

The detail of the proposed progressive sparsity prediction algorithm is shown in Algorithm. 1. In short, we represent the informativeness in PH-regions by cumulative scores and then prune uninformative PH-regions in a cascade manner. However, setting uniform pruning ratio in all layers is too rough and leads to accuracy degradation. To adjust pruning ratio dynamically, we propose Layer-Aware Cascade Pruning in Section 3.3.

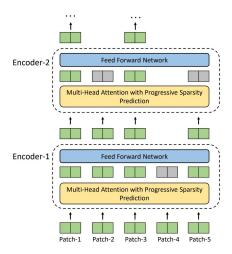


Figure 5. Schematic diagram of cascade pruning, PH-regions in gray indicates being pruned in this layer and involved computations are skipped in following layers.

3.3. Layer-Aware Cascade Pruning

To reduce the computations, the cascade pruning is implemented in our proposed CP-ViT, as depicted in Fig. 5. But the cascade pruning needs to be controlled precisely according to the characteristics of different layers, otherwise it may prematurely prune the informative PH-regions in the previous layers and lead to accuracy degradation. According to the previous work [23], attention range can represent the capability of extracting interdependency between PH-regions in one layer. We believe that the short attention range represents the interdependency between PH-regions is unclear so that we cannot leverage attention_probability to accurately identify the informativeness of PH-regions. On the contrary, the long attention range represents the interdependency between PH-regions is apparent, and attention_probability can be leveraged to identify the informativeness of PH-regions. In short, we regard the attention range as a guiding role. And we will leverage it to adjust the pruning ratios for different layers. Consequently, we can precisely control the number of pruned PH-regions in each layer to reduces computations while ensuring accuracy.

The $attention_probability$ is represented in the dimension of $H \times L \times L$. The element $attention_probability[h, i, j]$ involves inner product between the *i*th row in Q and *j*th column in K^T , which can be viewed as the interdependency between *i*th patch and *j*th patch in head h. Fig. 6 shows three typical distribution of attention_probability, brighter area means stronger interdependency between corresponding patches: 1) When the bright area is distributed near the diagonal, it indicates that the attention range of this layer is very short, and only the interdependency of patches that are very close to the current patch is captured by this layer. At this time,




Figure 6. Visualization of *attention_probability*^{$L \times L$} of Head 0 in 1*st*, 6*th*, 12*th* layer (from left to right). Bright spots circled in the red box correspond to values that are orders of magnitudes greater than other dark areas.

we cannot identify the informativeness of each patch, so that the pruning ratio should be reduced; 2) When the bright area is distributed on the vertical line, it indicates that the attention range of this layer is very long, and the interdependency of patches that are far from the current patch can also be captured by this layer. We can easily identify the informative patches by locating those bright vertical lines, and we increase the pruning ratio.

| Algorithm 2: Layer-Aware Pruning Ratio |
|---|
| input : Attention probability of this layer: |
| $attention_probability \in \mathbb{R}^{h \times L \times L};$ |
| Attention range offset: δ ; |
| Correction factor: η ; |
| Set patch pruning ratio: r; |
| pruning ratio of last layer: r_{l-1} ; |
| 1 if $l == 0$ then |
| 2 Initialize $r_{l-1} = 0$ |
| 3 end |
| 4 Generate random ordinates set |
| $S_W = \{s_1, s_2, \dots, s_k s_i \in [0, L-1]\};$ |
| 5 for each ordinate s_i in S_W do |
| $6 s_i' = \max(attention_probability[h, s_i, :$ |
|]).Col_index |
| 7 if $s'_i \in (s_i - \delta, s_i + \delta)$ then 8 Short-range attention counter $C_{sr} + = 1$ |
| |
| 9 end |
| 10 end |
| 11 Attention range $\mathcal{L} = 1 - \eta \frac{C_{sr}}{k}$ |
| 12 $r_l = r_{l-1} + r\mathcal{L}$ |
| output: Patch pruning ratio of this layer: r_l ; |
| |

Moreover, to efficiently estimate the attention range and determine pruning ratio, we propose to sample the *attention_probability*. The detail is shown in Algorithm. 2. Specifically, we first randomly generate k ordinates and store them in S_W . Second, for each ordinate value s_i in the S_W , we find the abscissa s'_i corresponding to the maximum value in the s_i row of *attention_probability*. If the difference between s'_i and s_i is less than a pre-defined attention range offset δ , the number of short-attention point (denote as short-range attention counter) C_{sr} plus one. Third, we obtain the proportion of short-attention point in k points by calculating $\frac{C_{sr}}{k}$. Finally, we obtain the estimated attention range (denote as \mathcal{L}) and the pruning ratio (r_l) by calculating $\mathcal{L} = 1 - \eta \frac{C_{sr}}{k}$ and $r_l = r_{l-1} + r\mathcal{L}$.

4. Experiment

In this section, we will demonstrate the effectiveness and general applicability of CP-ViT through extensive experiments. We use ImageNet [5], CIFAR-10 [12], and CIFAR-100 [12] to verify our method. For a fair comparison, we utilize the official implementations of ViT models and the accuracy results released in their paper [6, 21]. To prove the applicability on a wide range of models based on Vision Transformer, we apply CP-ViT to ViT [6] and DeiT [21] models with different parameter scales from 5.7M to 307.4M. We directly apply CP-ViT to pre-trained models and report the results in Section 4.1 to prove the accuracy without finetuning. Moreover, we finetune the models and report the results in Section 4.2 to validate the effectiveness of CP-ViT with finetuning. We also compare CP-ViT with other ViT pruning methods [2,9,26] on ImageNet dataset in Section 4.3.

For implementation details, we finetune the model for 20 epochs using SGD with a start learning rate of 0.02 and cosine learning rate decay strategy on CIFAR-10 and CIFAR-100; we also finetune on ImageNet for 30 epochs using SGD with a start learning rate of 0.01 and weight decay 0.0001. All codes are implemented in PyTorch, and the experiments are conducted on 2 Nvidia Volta V100 GPUs.

4.1. CP-ViT without Finetuning

In this section, we apply CP-ViT to ViTs and DeiTs without finetuning, which is a challenging task because CP-ViT must match the weights of pre-trained models. In Table. 2, we present the results on CIFAR-10, CIFAR-100, and ImageNet with a range of pruning ratio from 0.2 to 0.4. From these results, we observe that our method achieves 25% drop in floating point operations (FLOPs) without finetuning while the accuracy loss is less than 1%. Even when reducing 30% to 40% FLOPs, the accuracy declines by no more than 3%. As the complexity of CIFAR-10/100 is lower than that of ImageNet, CP-ViT achieves higher accuracy on CIFAR-10 and CIFAR-100. Since the scale of ViT-L_16/224 is larger than that of ViT-B_16/224, the accuracy loss of ViT-L_16/224 is lower than that of ViT-B_16/224.

4.2. Finetuning CP-ViT models

To achieve higher accuracy, we finetune ViT models on ImageNet, CIFAR-10, and CIFAR-100. The results are summarized in Table. 3.

Compared with the baseline, CP-ViT achieves nearly $2 \times$ FLOPs reduction while maintaining the accuracy loss within 1%, which indicates that CP-ViT can significantly

| Model | pruning ratio | CIFAR-10 | | CIFAR-100 | | ImageNet | |
|--------------------|---------------|--------------|--------------|--------------|--------------|---------------|--------------|
| Wodel | | Acc.(%) | FLOPs Saving | Acc.(%) | FLOPs Saving | Top-1 Acc.(%) | FLOPs Saving |
| | Baseline [6] | 98.13 | - | 87.13 | - | 77.91 | - |
| ViT-B_16/224 [6] | 0.2 | 97.77(-0.36) | 14.33% | 86.68(-0.45) | 15.12% | 77.38(-0.53) | 16.45% |
| VII-D_10/224 [0] | 0.3 | 97.42(-0.71) | 21.54% | 86.32(-0.83) | 23.87% | 76.77(-1.14) | 23.02% |
| | 0.4 | 96.20(-1.93) | 29.03% | 84.79(-2.34) | 32.05% | 75.09(-2.82) | 32.34% |
| ViT-L_16/224 [6] | Baseline [6] | 97.86 | - | 86.35 | - | 76.53 | - |
| | 0.2 | 97.57(-0.29) | 15.91% | 86.03(-0.32) | 16.22% | 76.03(-0.50) | 17.11% |
| | 0.3 | 97.14(-0.72) | 22.48% | 85.58(-0.77) | 24.12% | 75.59(-0.94) | 24.98% |
| | 0.4 | 96.22(-1.64) | 30.11% | 84.57(-1.78) | 32.44% | 74.62(-1.91) | 33.01% |
| DeiT-B_16/224 [21] | Baseline [21] | 99.10 | - | 90.85 | - | 81.82 | - |
| | 0.2 | 98.62(-0.48) | 16.17% | 90.32(-0.53) | 14.67% | 81.06(-0.76) | 15.02% |
| | 0.3 | 98.36(-0.74) | 24.97% | 90.14(-0.71) | 21.32% | 80.91(-0.91) | 22.16% |
| | 0.4 | 98.01(-1.09) | 30.08% | 89.68(-1.17) | 30.92% | 80.31(-1.51) | 30.67% |

Table 2. Main results on ImageNet, CIFAR-10, and CIFAR-100 when using CP-ViT without finetuning. We apply our method on three representative ViT models: ViT-B_16/224 [6], ViT-L_16/224 [6] and DeiT-B_16/224 [21].

| Model | pruning ratio | CIFAR-10 | | CIFAR-100 | | ImageNet | |
|--------------------|---------------|--------------|--------------|--------------|--------------|---------------|--------------|
| Widdei | | Acc.(%) | FLOPs Saving | Acc.(%) | FLOPs Saving | Top-1 Acc.(%) | FLOPs Saving |
| | Baseline [6] | 98.13 | - | 87.13 | - | 77.91 | - |
| ViT-B_16/224 [6] | 0.3 | 98.15(+0.02) | 22.23% | 87.28(+0.15) | 24.23% | 77.75(-0.16) | 24.91% |
| VII-B_10/224 [0] | 0.4 | 98.02(-0.11) | 30.87% | 86.80(-0.33) | 32.57% | 77.36(-0.55) | 33.62% |
| | 0.5 | 97.76(-0.37) | 39.43% | 86.16(-0.97) | 41.03% | 76.75(-1.16) | 46.34% |
| ViT-L_16/224 [6] | Baseline [6] | 97.86 | - | 86.35 | - | 76.53 | - |
| | 0.3 | 97.84(-0.02) | 24.17% | 86.39(+0.04) | 25.37% | 76.42(-0.11) | 26.21% |
| | 0.4 | 97.72(-0.14) | 31.55% | 86.06(-0.29) | 34.72% | 76.21(-0.32) | 34.71% |
| | 0.5 | 97.52(-0.34) | 40.08% | 85.63(-0.72) | 44.19% | 75.72(-0.81) | 42.08% |
| DeiT-B_16/224 [21] | Baseline [21] | 99.10 | - | 90.85 | - | 81.82 | - |
| | 0.3 | 99.05(-0.05) | 22.15% | 90.98(+0.13) | 24.82% | 81.66(-0.16) | 22.62% |
| | 0.4 | 98.84(-0.26) | 34.12% | 90.76(-0.09) | 32.46% | 81.52(-0.30) | 32.41% |
| | 0.5 | 98.42(-0.68) | 39.09% | 90.37(-0.48) | 43.02% | 81.13(-0.69) | 41.62% |

Table 3. Main results on ImageNet, CIFAR-10, and CIFAR-100 when using CP-ViT with finetuning.

| Model | Method | Not Fi | netune | Finetune | | |
|---------------------|---------------|---------------|--------------|---------------|--------------|--|
| WIGGET | wiethou | Top-1 Acc.(%) | FLOPs Saving | Top-1 Acc.(%) | FLOPs Saving | |
| | Baseline [21] | 72.20 | - | 72.20 | - | |
| | VTP [26] | 69.37(-2.83) | 21.68% | 70.55(-1.65) | 45.32% | |
| DeiT-Ti_16/224 [21] | PoWER [9] | 69.56(-2.64) | 20.32% | 70.05(-2.15) | 41.26% | |
| | HVT [14] | 68.43(-3.77) | 21.17% | 70.01(-2.19) | 47.32% | |
| | CP-ViT(Ours) | 71.06(-1.14) | 23.02% | 71.24(-0.96) | 43.34% | |
| | Baseline [21] | 79.80 | - | 79.80 | - | |
| | VTP [26] | 77.35(-2.45) | 20.74% | 78.24(-1.56) | 42.52% | |
| DeiT-S_16/224 [21] | PoWER [9] | 77.02(-2.78) | 21.46% | 78.30(-1.50) | 41.36% | |
| | HVT [14] | 76.72(-3.08) | 20.52% | 78.05(-1.75) | 47.80% | |
| | CP-ViT(Ours) | 78.84(-0.96) | 20.96% | 79.08(-0.72) | 42.24% | |
| DeiT-B_16/224 [21] | Baseline [21] | 81.82 | - | 81.82 | - | |
| | VTP [26] | 79.46(-2.36) | 19.84% | 80.70(-1.12) | 43.20% | |
| | PoWER [9] | 79.09(-2.73) | 20.75% | 80.17(-1.65) | 39.24% | |
| | HVT [14] | 78.88(-2.94) | 20.14% | 79.94(-1.88) | 44.78% | |
| | CP-ViT(Ours) | 80.91(-0.91) | 22.16% | 81.13(-0.69) | 41.62% | |

Table 4. Comparison with different ViT pruning methods on ImageNet dataset. The accuracy without finetuning was not mentioned in VTP [26], PoWER [9] and HVT [14], we replicate their code and obtain the accuracy without finetuning.

reduce computational redundancy while reserving accuracy. Moreover, compared with Table. 2, finetuning CP-ViT

greatly increases accuracy and enables it to achieve more FLOPs reduction in a larger pruning ratio. As in Table. 3, it

| Model | Prune Ratio | Top-1 Acc.(%) | | | | |
|---------------|-------------|---------------|-----------------|--------|--|--|
| Widdel | Trune Ratio | Pure Random | Prediction Only | CP-ViT | | |
| DeiT-B_16/224 | 0.1 | 66.17 | 79.96 | 81.37 | | |
| | 0.2 | 63.41 | 78.12 | 81.06 | | |
| | 0.3 | 56.28 | 76.44 | 80.91 | | |
| | 0.4 | 48.16 | 72.15 | 80.31 | | |
| | 0.5 | 36.82 | 66.31 | 79.42 | | |
| | 0.6 | 21.15 | 56.32 | 76.53 | | |

Table 5. Main results when applying different pruning methods.

is also impressive that when the pruning ratio is 0.3, CP-ViT not only achieves over 20% FLOPs reduction but also surpasses the baseline by around 0.1% accuracy, which means finetuning CP-ViT improves the ability to extract informative input features and make accurate image recognition.

4.3. Comparison on ImageNet

In this section, we compare the CP-ViT with three stateof-the-art ViT pruning methods. Since CP-ViT can be deployed with different pruning ratios, we select an ideal pruning ratio and then compare CP-ViT method with other ViT pruning methods, as in Table. 4.

CP-ViT exhibits favorable trade-offs between accuracy and efficiency whether with or without finetuning. Compared with other pruning methods, the accuracy of CP-ViT improved by 2% when FLOPs is reduced by the same amount without finetuning. Moreover, it is notable that CP-ViT progressively reduces over 40% FLOPs while making accuracy loss within 1% when finetuning pre-trained models, while other methods still have up to 2.2% accuracy loss. In summary, compared to other pruning techniques, CP-ViT is more efficient with higher accuracy.

4.4. Ablation Study

We conduct ablation study on ImageNet dataset to validate the proposed CP-ViT. We tune the pruning ratio from 0.2 to 0.5.

The Progressive Sparsity Prediction and the Layer-Aware Cascade Pruning are indispensable to the accuracy of ViT. To validate their effectiveness, we set up the experiment in a progressive manner: 1) we randomly prune patches (denote as Pure Random) to verify the effectiveness of Progressive Sparsity Prediction; 2) we apply Progressive Sparsity Prediction to locate the uninformative PH-regions but use a uniform pruning ratio for all layers (denote as Prediction Only) to verify the effectiveness of Layer-Aware Cascade Pruning; 3) we apply both Progressive Sparsity Prediction and Layer-Aware Cascade Pruning (denote as CP-ViT). The results are shown in Table. 5 and Fig. 7. And we can find that CP-ViT achieves higher accuracy compared to Pure Random and Prediction Only.

By comparing Pure Random and CP-ViT, we can conclude that Progressive Sparsity Prediction can preserve in-

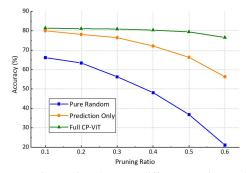


Figure 7. Comparison between different pruning methods.

formative PH-regions and therefore is necessary for achieving accurate ViT. Moreover, as shown in Fig. 7, Prediction Only can reserve the accuracy when the pruning ratio is small, but it cannot maintain the accuracy at the large pruning ratio. This indicates that the Layer-Aware Cascade Pruning is useful especially at large pruning ratio. In summary, assisted by Progressive Sparsity Prediction and Layer-Aware Cascade pruning techniques, CP-ViT can guarantee accuracy even with large pruning ratio.

5. Conclusion

In this paper, we propose Cascade Vision Transformer Pruning via Progressive Sparsity Prediction, termed CP-ViT, to dynamically locate uninformative patches and heads, and conduct structured pruning on them for reducing computations. We assign cumulative scores for input patches and heads according to their maximum value in *attentionprobability*, which greatly simplifies the sparsity prediction. We also propose layer-aware cascade pruning that can dynamically adjust pruning ratio for each layer based on the attention range. Our evaluation shows that CP-ViT scheme outperforms other similar schemes in performance and accuracy.

References

- Vijay Badrinarayanan, Alex Kendall, and Roberto Cipolla. Segnet: A deep convolutional encoder-decoder architecture for image segmentation. *IEEE transactions on pattern analysis and machine intelligence*, 39(12):2481–2495, 2017.
- [2] Tianlong Chen, Yu Cheng, Zhe Gan, Lu Yuan, Lei Zhang, and Zhangyang Wang. Chasing sparsity in vision transformers: An end-to-end exploration. arXiv preprint arXiv:2106.04533, 2021. 1, 2, 3, 6
- [3] Cheng Chi, Fangyun Wei, and Han Hu. Relationnet++: Bridging visual representations for object detection via transformer decoder. arXiv preprint arXiv:2010.15831, 2020. 1
- [4] Zhigang Dai, Bolun Cai, Yugeng Lin, and Junying Chen. Up-detr: Unsupervised pre-training for object detection with transformers. In *Proceedings of the IEEE/CVF Conference* on Computer Vision and Pattern Recognition, pages 1601– 1610, 2021. 1

- [5] Jia Deng, Wei Dong, Richard Socher, Li-Jia Li, Kai Li, and Li Fei-Fei. Imagenet: A large-scale hierarchical image database. In 2009 IEEE conference on computer vision and pattern recognition, pages 248–255. Ieee, 2009. 6
- [6] Alexey Dosovitskiy, Lucas Beyer, Alexander Kolesnikov, Dirk Weissenborn, Xiaohua Zhai, Thomas Unterthiner, Mostafa Dehghani, Matthias Minderer, Georg Heigold, Sylvain Gelly, et al. An image is worth 16x16 words: Transformers for image recognition at scale. arXiv preprint arXiv:2010.11929, 2020. 1, 3, 6, 7
- [7] Rohit Girdhar, Joao Carreira, Carl Doersch, and Andrew Zisserman. Video action transformer network. In *Proceedings* of the IEEE/CVF Conference on Computer Vision and Pattern Recognition, pages 244–253, 2019. 1
- [8] Mitchell A Gordon, Kevin Duh, and Nicholas Andrews. Compressing bert: Studying the effects of weight pruning on transfer learning. *arXiv preprint arXiv:2002.08307*, 2020. 1, 2, 3
- [9] Saurabh Goyal, Anamitra Roy Choudhury, Saurabh Raje, Venkatesan Chakaravarthy, Yogish Sabharwal, and Ashish Verma. Power-bert: Accelerating bert inference via progressive word-vector elimination. In *International Conference* on *Machine Learning*, pages 3690–3699. PMLR, 2020. 1, 2, 3, 6, 7
- [10] Kai Han, An Xiao, Enhua Wu, Jianyuan Guo, Chunjing Xu, and Yunhe Wang. Transformer in transformer. *arXiv preprint* arXiv:2103.00112, 2021. 1, 2
- [11] Song Han, Huizi Mao, and William J Dally. Deep compression: Compressing deep neural networks with pruning, trained quantization and huffman coding. arXiv preprint arXiv:1510.00149, 2015. 1
- [12] Alex Krizhevsky, Geoffrey Hinton, et al. Learning multiple layers of features from tiny images. 2009. 6
- [13] Xiangyu Li, Yonghong Hou, Pichao Wang, Zhimin Gao, Mingliang Xu, and Wanqing Li. Trear: Transformer-based rgb-d egocentric action recognition. *IEEE Transactions on Cognitive and Developmental Systems*, 2021. 1
- [14] Zizheng Pan, Bohan Zhuang, Jing Liu, Haoyu He, and Jianfei Cai. Scalable visual transformers with hierarchical pooling. arXiv preprint arXiv:2103.10619, 2021. 7
- [15] Chiara Plizzari, Marco Cannici, and Matteo Matteucci. Spatial temporal transformer network for skeleton-based action recognition. In *International Conference on Pattern Recognition*, pages 694–701. Springer, 2021. 1
- [16] Waseem Rawat and Zenghui Wang. Deep convolutional neural networks for image classification: A comprehensive review. *Neural computation*, 29(9):2352–2449, 2017. 1
- [17] Hoo-Chang Shin, Holger R Roth, Mingchen Gao, Le Lu, Ziyue Xu, Isabella Nogues, Jianhua Yao, Daniel Mollura, and Ronald M Summers. Deep convolutional neural networks for computer-aided detection: Cnn architectures, dataset characteristics and transfer learning. *IEEE transactions on medical imaging*, 35(5):1285–1298, 2016. 1
- [18] Zhuoran Song, Bangqi Fu, Feiyang Wu, Zhaoming Jiang, Li Jiang, Naifeng Jing, and Xiaoyao Liang. Drq: dynamic region-based quantization for deep neural network acceleration. In 2020 ACM/IEEE 47th Annual International Sympo-

sium on Computer Architecture (ISCA), pages 1010–1021. IEEE, 2020. 3

- [19] Zhuoran Song, Feiyang Wu, Xueyuan Liu, Jing Ke, Naifeng Jing, and Xiaoyao Liang. Vr-dann: Real-time video recognition via decoder-assisted neural network acceleration. In 2020 53rd Annual IEEE/ACM International Symposium on Microarchitecture (MICRO), pages 698–710. IEEE, 2020. 1
- [20] Christian Szegedy, Sergey Ioffe, Vincent Vanhoucke, and Alexander A Alemi. Inception-v4, inception-resnet and the impact of residual connections on learning. In *Thirty-first* AAAI conference on artificial intelligence, 2017. 1
- [21] Hugo Touvron, Matthieu Cord, Matthijs Douze, Francisco Massa, Alexandre Sablayrolles, and Hervé Jégou. Training data-efficient image transformers & distillation through attention. In *International Conference on Machine Learning*, pages 10347–10357. PMLR, 2021. 1, 2, 6, 7
- [22] Wenhai Wang, Enze Xie, Xiang Li, Deng-Ping Fan, Kaitao Song, Ding Liang, Tong Lu, Ping Luo, and Ling Shao. Pyramid vision transformer: A versatile backbone for dense prediction without convolutions. arXiv preprint arXiv:2102.12122, 2021. 2
- [23] Zhanghao Wu, Zhijian Liu, Ji Lin, Yujun Lin, and Song Han. Lite transformer with long-short range attention. arXiv preprint arXiv:2004.11886, 2020. 1, 2, 5
- [24] Fan Yang, Qiang Zhai, Xin Li, Rui Huang, Ao Luo, Hong Cheng, and Deng-Ping Fan. Uncertainty-guided transformer reasoning for camouflaged object detection. In *Proceedings* of the IEEE/CVF International Conference on Computer Vision, pages 4146–4155, 2021. 1
- [25] Michael Zhu and Suyog Gupta. To prune, or not to prune: exploring the efficacy of pruning for model compression. arXiv preprint arXiv:1710.01878, 2017. 1
- [26] Mingjian Zhu, Kai Han, Yehui Tang, and Yunhe Wang. Visual transformer pruning. arXiv preprint arXiv:2104.08500, 2021. 2, 3, 6, 7
- [27] Xizhou Zhu, Weijie Su, Lewei Lu, Bin Li, Xiaogang Wang, and Jifeng Dai. Deformable detr: Deformable transformers for end-to-end object detection. arXiv preprint arXiv:2010.04159, 2020. 1