Policy-Based Bayesian Experimental Design for Non-Differentiable Implicit Models

Vincent Lim¹ Ellen Novoseller¹ Jeffrey Ichnowski¹ Huang Huang¹ Ken Goldberg¹

Abstract

For applications in healthcare, physics, energy, robotics, and many other fields, designing maximally informative experiments is valuable, particularly when experiments are expensive, timeconsuming, or pose safety hazards. While existing approaches can sequentially design experiments based on prior observation history, many of these methods do not extend to implicit models, where simulation is possible but computing the likelihood is intractable. Furthermore, they often require either significant online computation during deployment or a differentiable simulation system. We introduce Reinforcement Learning for Deep Adaptive Design (RL-DAD), a method for simulation-based optimal experimental design for non-differentiable implicit models. RL-DAD extends prior work in policy-based Bayesian Optimal Experimental Design (BOED) by reformulating it as a Markov Decision Process with a reward function based on likelihood-free information lower bounds, which is used to learn a policy via deep reinforcement learning. The learned design policy maps prior histories to experiment designs offline and can be quickly deployed during online execution. We evaluate RL-DAD and find that it performs competitively with baselines on three benchmarks.

1. Introduction

Designing experiments to efficiently gather data is a key issue across scientific and engineering disciplines. Some experiments, especially physical experiments, can be expensive, time-consuming, or risky (Lim et al., 2021; Li et al., 2021). Meanwhile, well-designed experiments can accelerate simulation tuning (Lim et al., 2021); benefit learning for robotics (Zhao et al., 2021), for instance improving robot Sim2Real transfer (Lim et al., 2021); and improve perception models (Huang et al., 2020). Bayesian Optimal Experimental Design (BOED) (Lindley, 1956) is one framework for designing experiments to maximize the information that observations yield about unknown parameters of interest. Prior work has shown the potential of optimal experiment design in domains such as MRI image reconstruction (Yin et al., 2021), protein engineering (Wittmann et al., 2021), and photonic nanostructure design (Song et al., 2020).

BOED seeks to design experiments to learn maximal information about the unknown parameters of a model. This work considers *sequential* BOED, in which each experiment is selected based on data from previous experiments. Conventionally, sequential BOED algorithms select experiment designs that maximize a mutual information estimate (Kleinegesse & Gutmann, 2019; Kleinegesse et al., 2021; Foster et al., 2019). However, this process is myopic—only maximizing the information gain with respect to the next experiment—and is computationally impractical for online learning, as it requires an expensive mutual information maximization between each experiment. Such methods often perform expensive online posterior updates (Kleinegesse & Gutmann, 2019) as optimizing the mutual information is doubly intractable (Rainforth et al., 2018).

This paper builds on recent work in policy-based BOED (Foster et al., 2021), which instead of performing expensive information gain maximizations during deployment, leverages simulation during training to learn a neural network-parameterized *design policy* upfront. This policy maps an experiment history to the next design in a single forward pass, allowing for efficient online design decisions. While Foster et al. (2021) focus on models with analytic likelihoods, Ivanova et al. (2021) extend this work to implicit models (which do not assume closed-form likelihoods) with differentiable simulators.

In many real-world domains, including robotics, medicine, particle physics, and protein folding, we cannot assume simulator differentiability. This work builds on prior work on policy-based BOED by proposing *Reinforcement Learning for Deep Adaptive Design (RL-DAD)*, a general algorithm for sequential BOED for *non-differentiable* implicit models that only assumes access to a black box simulator. RL-DAD frames BOED as a Partially Observed Markov Decision Process (POMDP) and uses reinforcement learning (RL) to

^{*}Equal contribution ¹BAIR, UC Berkeley, Berkeley CA, USA. Correspondence to: Vincent Lim <vincentklim@berkeley.edu>.

select experiment designs and optimize the likelihood-free expected information-gain estimator derived in Ivanova et al. (2021). In contrast to prior work on policy-based BOED, which selects experiments by directly optimizing expected information-gain estimates, we propose an RL reward function that incentivizes the RL agent to maximize the expected information gain. Learning a design policy via RL maintains the benefits of policy-based BOED—selecting designs non-myopically (Sutton & Barto, 2018) and requiring only network forward passes during deployment—while relaxing assumptions from prior work.

In experiments, we evaluate RL-DAD on three benchmarks and show that it approaches the performance of prior policybased BOED methods that require stricter assumptions, namely access to 1) an analytic likelihood or 2) a differentiable simulator. In addition, results demonstrate that RL-DAD yields promising performance on problems that lack closed-form likelihoods and simulator differentiability. This paper contributes:

- A formulation of policy-based BOED as a POMDP with a theoretically-justified dense reward signal.
- RL-DAD, an RL-based algorithm for sequential policybased BOED.
- A policy network architecture suitable for BOED.
- Experiments showing that RL-DAD approaches the performance of prior work that requires stricter assumptions, particularly in high dimensions, while also extending to models for which prior policy-based BOED methods do not apply.

2. Related Work

Bayesian optimal experiment design (BOED) (Lindley, 1956) aims to select experiments that yield maximal information about unknown model parameters. This work proposes a sequential BOED approach compatible with implicit models—which do not require a closed-form likelihood for observations—and non-differentiable simulators.

Information gain estimation Many BOED algorithms select experiment designs by maximizing estimates of the expected information gain with respect to the unknown model parameters. Maximizing the expected information gain is equivalent to maximizing the information-theoretic mutual information (Cover & Thomas, 2012) between the model parameters and experiment outcome. Prior work on BOED leverages various mutual information estimation techniques, including variational estimators such as MINE (Belghazi et al., 2018) and SMILE (Song & Ermon, 2020), as well as contrastive sampling-based methods such as sPCE (Foster et al., 2021) and InfoNCE (Ivanova et al., 2021).

Static BOED Static BOED selects a set of experiments upfront. Zhang et al. (2021) perform static BOED for likelihood-based models using the SMILE mutual information estimator (Song & Ermon, 2020), and Kleinegesse & Gutmann (2020) consider static BOED for implicit models by optimizing the MINE estimator (Belghazi et al., 2018). For implicit models, these estimators are typically optimized via evolutionary methods (Beyer & Sendhoff, 2006) or Bayesian Optimization (Snoek et al., 2012)

Sequential BOED Sequential BOED algorithms select experiment designs based on existing experiment outcomes. Many such algorithms, e.g. Watson (2017); Foster et al. (2019); Kleinegesse & Gutmann (2019); Kleinegesse et al. (2021), alternate between 1) estimating information gain values and 2) optimizing the information gain to select the next design. For instance, Kleinegesse & Gutmann (2019); Kleinegesse et al. (2021) handle implicit models by estimating the log-density ratio between the prior and posterior, while Foster et al. (2020) propose a gradient-based approach that jointly estimates the information gain and optimizes the experiment design. Critically, these methods are myopic, in that each experiment design is chosen via greedy information gain optimization rather than by multi-step planning. In addition, these methods perform time-intensive mutual information estimation between each experiment. Policy-based BOED, discussed next, addresses both of these limitations.

Policy-based BOED Several recent sequential BOED works (Huan & Marzouk, 2016; Foster et al., 2021; Ivanova et al., 2021) learn non-myopic *design policies* for selecting experiments. These approaches amortize the cost of sequential BOED by training a policy upfront that maps an experiment history to a subsequent experiment design. While training this policy requires significant upfront compute, at deployment time, the trained policy can efficiently output experiment designs rather than optimizing an objective online between experiments.

Huan & Marzouk (2016) formulate BOED as a Markov decision process and leverage dynamic programming to obtain a policy mapping belief states to experiment designs. However, dynamic programming methods do not scale well to large state spaces. Meanwhile, Foster et al. (2021) introduce the DAD algorithm, which optimizes policy parameters via gradient ascent to maximize the information gain. While these works require closed-form likelihoods, Ivanova et al. (2021) develop the iDAD algorithm, which utilizes an optimization objective for implicit models; however, the method requires a differentiable simulator.

RL in BOED This work leverages RL to perform policy learning in sequential BOED. This contrasts with prior policy-based BOED methods, which utilize dynamic programming (Huan & Marzouk, 2016) and gradient ascent (Foster et al., 2021; Ivanova et al., 2021) rather than RL. Shen & Huan (2021); Blau et al. (2022); Ashenafi et al. (2021) consider RL-based sequential BOED, but assume closed-form likelihoods; furthermore, the method in Ashenafi et al. (2021) is restricted to the Bayesian function optimization setting (Snoek et al., 2012), rather than general BOED. Ivanova et al. (2021) introduce a policy-based method for implicit models that requires a differentiable simulator. In contrast, our RL-based method applies to the general BOED setting and does not assume access to either a closed-form likelihood or a differentiable simulator.

3. Preliminaries

We consider the experiment design problem setting, in which a learning agent seeks to maximize its knowledge about a set of initially-unknown model parameters. The agent sequentially performs experiments and observes their outcomes to learn about the model parameters. The agent aims to gain maximal information by making optimal choices about which experiments to perform.

3.1. The Sequential BOED Problem Statement

This work considers sequential BOED, in which a learning agent seeks to learn about an unknown set of model parameters $\theta \in \Theta$, where Θ is the space of possible model parameter values. The agent sequentially performs experiments, where each experiment is defined by an *experiment design* that specifies the parameters of that experiment. On each iteration $t \in \{1, \ldots, T\}$, for a fixed, given time horizon T, the agent selects an experiment design $\xi_t \in \Xi$ and receives an observation $y_t \in Y$, where Ξ and Y are the design and observation spaces, respectively.

At time t + 1, the agent has access to the current history of design-observation pairs $h_t := \{(\xi_1, y_1), \dots, (\xi_t, y_t)\} \in$ \mathcal{H}^t , where $\mathcal{H}^t = (\Xi \times Y)^t$ is the space of possible length-thistories. Thus, the agent can utilize its current information about θ to adaptively design the next experiment.

Learning objective The goal of this work is to select designs ξ_1, \ldots, ξ_T that maximize the mutual information between the observations y_1, \ldots, y_T and θ :

$$I(\theta; y_1, \dots, y_T \mid \xi_1, \dots, \xi_T). \tag{1}$$

We further aim to select designs with high computational efficiency, such that our method that can quickly be deployed in live experiments.

Assumptions We make the following assumptions:

- 1. The design, observation, and parameter spaces, Ξ, Y , and Θ , are known.
- 2. Relating ξ_t , y_t , and θ , we assume access to a simulation model \mathcal{M} that maps an experiment design, history,

and set of parameters to an observation via a possiblyunknown likelihood: $y_t \sim p(y \mid \theta, \xi_t, h_{t-1})$.

This work makes fewer assumptions about the simulator than a number of prior works. Firstly, we do not assume simulator differentiability, as in Ivanova et al. (2021). Secondly, we do not assume that experiments must be conditionally independent, where conditionally independent experiments have likelihoods of the form, $y_t \sim p(y \mid \theta, \xi_t)$. Instead, we assume that the likelihood of observation y_t is generated via $p(y \mid \xi_t, \theta, h_{t-1})$, where the h_{t-1} -dependence allows the system's underlying state to depend on the specific experiment sequence performed. Experiments can be conditionally-dependent in many real-world settings, for instance in robotics and biology.

3.2. Background: Sequential BOED with design policies

In settings with implicit models, in which the likelihood $p(y | \xi, \theta, h_{t-1})$ is unknown, sequential BOED conventionally places a prior $p(\theta)$ over the unknown parameters θ and then alternates between two steps: 1) estimating the intermediate posterior $p(\theta | h_{t-1})$ via likelihood-free inference, and 2) maximizing the expected marginal information gain with respect to θ , defined as the expected reduction in entropy from the current intermediate posterior to the next intermediate posterior:

$$I_{h_{t-1}}(\xi_t) := I(y_t; \theta \mid h_{t-1}, \xi_t)$$
(2)
= H[p(\theta \mid h_{t-1})] - \mathbb{E}_{p(y_t \mid \xi_t)} H[p(\theta \mid h_{t-1} \cup \{\xi_t, y_t\})]].

In this setting, we define $h_0 := \emptyset$, such that $p(\theta|h_0) = p(\theta)$. This process is myopic, in that it maximizes the single-step EIG without consideration for future steps, which can lead to suboptimal design sequences (Jiang et al., 2020).

Notably, the mutual information objective in Equation (1) can be decomposed as the sum of expected marginal information gains, as shown in Appendix A.1:

$$I(\theta; y_1, \dots, y_T \mid \xi_1, \dots, \xi_T) = \sum_{t=1}^T I_{h_{t-1}}(\xi_t).$$
 (3)

Meanwhile, recent works in sequential BOED for models with tractable likelihoods (Foster et al., 2021) and for implicit models with differentiable simulators (Ivanova et al., 2021) instead learn a design policy π_{ϕ} with parameters ϕ . At time t, this policy is a deterministic function of the history h_{t-1} that outputs the next design ξ_t . In particular, Foster et al. (2021) seek to identify the policy π_{ϕ} that maximizes the total expected information gain (EIG) for a policy:

$$\mathcal{I}_T(\pi_{\phi}) = \mathbb{E}_{p(\theta)p(h_T|\theta,\pi_{\phi})}\left[\sum_{t=1}^T I_{h_{t-1}}(\xi_t)\right], \xi_t = \pi_{\phi}(h_{t-1}),$$

where the policy π_{ϕ} is deterministic. While our work instead considers stochastic policies, for which $\xi_t \sim \pi_{\phi}(h_{t-1})$, we adapt this result for stochastic policies in Appendix A.2.

Foster et al. (2021) derive the sequential Prior Contrastive Estimation (sPCE) optimizable lower bound to $\mathcal{I}_T(\pi_{\phi})$:

$$\mathcal{L}_{T}^{\text{sPCE}}(\pi_{\phi}, L) =$$

$$\mathbb{E}_{p(\theta_{0:L})p(h_{T}|\theta_{0}, \pi_{\phi})} \left[\log \frac{p(h_{T}|\theta_{0}, \pi_{\phi})}{\frac{1}{L+1} \sum_{\ell=0}^{L} p(h_{T}|\theta_{\ell}, \pi_{\phi})} \right].$$
(4)

However, utilizing (4) to optimize the objective $\mathcal{I}_T(\pi_{\phi})$ requires a tractable likelihood. Thus, more recently, Ivanova et al. (2021) extend the sPCE bound to the InfoNCE bound for implicit models by using a jointly optimized auxiliary critic $U : \mathcal{H}^T \times \Theta \mapsto \mathbb{R}$ that approximates the log-likelihood. The InfoNCE bound is defined by:

$$\mathcal{L}_{T}^{\text{NCE}}(\pi_{\phi}, U; L) =$$

$$\mathbb{E}_{p(\theta_{0:L})p(h_{T}|\theta_{0}, \pi_{\phi})} \left[\log \frac{\exp U(h_{T}, \theta_{0})}{\frac{1}{L+1} \sum_{\ell=0}^{L} \exp U(h_{T}, \theta_{\ell})} \right].$$
(5)

Notably, the optimal critic (which assumes U has infinite approximation capacity) is $U_{\text{NCE}}^* = \log p(h_T | \theta_0, \pi_\phi) + c(h_T)$, where $c(h_T)$ is any function depending only on the history h_T (Ivanova et al., 2021). With an optimal critic U^* , we recover the sPCE bound from the InfoNCE bound: $\mathcal{L}_T^{\text{NCE}}(\pi_\phi, U_{\text{NCE}}^*; L) = \mathcal{L}_T^{\text{sPCE}}(\pi_\phi, L)$. With a learned critic U, we are able to obtain a point-wise posterior estimator via self-normalization (Ivanova et al., 2021).

During training of the policy network π_{ϕ} , the policy parameters ϕ can be optimized by maximizing either of the lower bounds in Equations (4) and (5) via stochastic gradient ascent on simulated histories. However, each lower bound has a restrictive set of assumptions: the sPCE bound requires models with a closed-form likelihood density $p(h_T \mid \theta, \pi)$, while the InfoNCE bound requires that the simulation model $y \sim p(y \mid \theta, \xi)$ be differentiable. We present a method that relaxes these assumptions to the nondifferentiable implicit case, where the likelihood density is unknown or intractable and the simulation model is nondifferentiable.

3.3. Background: Reinforcement Learning

We consider the standard reinforcement learning (RL) paradigm formulated as a episodic Partially-Observed Markov Decision Process (POMDP), specified by the tuple $(S, O, A, P, P_e, r, \gamma, T)$ with states $s \in S$, observations $o \in O$, actions $a \in A$, transition dynamics $P : S \times A \times S \mapsto$ [0, 1], observation emission probabilities $P_e : S \times O \mapsto$ [0, 1], reward function $r : S \times A \mapsto \mathbb{R}$, discount factor γ , and fixed time horizon T. Over a series of discrete timesteps t, the agent receives an observation o, selects an action a, and receives a reward r and next observation o'. The agent interacts with the environment through trajectories of the form $\tau = \{s_0, a_0, r_1, s_1, \dots, s_{T-1}, a_{T-1}, s_T, r_T\}$, where the true states s_i are not observed by the learning agent. The cumulative reward is the discounted sum of rewards $R = \sum_{i=0}^{T} \gamma^i r(s_i, a_i)$ with discount factor γ over the time horizon T. The goal of the agent is to find the optimal parameters ϕ of a policy $\pi_{\phi} : \mathcal{O} \mapsto \mathcal{A}$ that maximize the expected return:

$$\phi^* = \arg\max_{\phi} \mathbb{E}_{p(\tau|\pi_{\phi})} \left[\sum_{i=0}^{T-1} \gamma^i r(s_i, a_i) \right]$$

where $p(\tau | \pi_{\phi})$ is the trajectory distribution of the policy.

This work leverages TD3 (Fujimoto et al., 2018), a deep off-policy policy gradient algorithm that concurrently learns a Q-function via Bellman backups and leverages it to learn a policy. Both the policy and Q-function are parameterized by neural networks. During training, zero-mean Gaussian noise is added to the policy outputs to improve exploration.

4. The RL-DAD Algorithm

The key idea of RL-DAD is to cast the conventional BOED framework as an MDP, in which the RL agent learns a policy that maps the observed history of experiment designs and outcomes to the next design. First, we define a naive sparse reward formulation, in which the agent receives zero reward until the final timestep of each length-T trajectory of designs and experiment outcomes; then, in the last time-step, the agent is rewarded based on the total information gained about θ during the interaction trajectory. As RL algorithms are often inefficient with sparse reward signals (Pathak et al., 2017; Andrychowicz et al., 2017), we subsequently extend this reward definition to obtain a dense reward signal in Section 4.2, which we show helps to accelerate learning. The pseudocode of RL-DAD is detailed in Algorithm 1.

4.1. Casting BOED as an MDP

At each step t of learning, the RL agent observes a history $h_t \in \mathcal{H}^t$, selects the next experiment design, and receives an updated history and a reward based on the InfoNCE objective. Below, we formalize the components of the POMDP.

State and Observation Space At each step t, the agent observes the history $h_t \in \mathcal{H}^t$ for $t \in \{0, \ldots, T\}$. Thus, the observation space \mathcal{O} is given by the union of possible history spaces at all time-steps: $\mathcal{H}^0 \cup \mathcal{H}^1 \cup \ldots \mathcal{H}^T$. As the history is variable length, we consider several different history aggregation architectures in Section 4.3, which encode the history into a fixed dimension latent vector. This fixed dimension vector functions as the state input to the policy $\pi(s)$ and Q-function Q(s, a). Intuitively, the agent is learning to represent the observation h_t as a current beAlgorithm 1 RL-DAD with dense rewards 1: **Requires:** simulator \mathcal{M} , prior (θ), batch size L 2: Initialize replay buffer $\mathcal{B} \leftarrow \emptyset$ 3: Initialize policy and critic parameters π_{ϕ} and U_{ψ} 4: // Simulate history for policy and critic learning 5: repeat // Sample a batch of parameters from the prior 6: 7: $\theta_{0:L} \sim p(\theta)$ Initialize empty histories $h_0^{0:L} \leftarrow \emptyset$ 8: 9: for t = 1 to T do // Get next action, simulate and add to the history 10:
$$\begin{split} \boldsymbol{\xi}_t^{0:L} &\leftarrow \boldsymbol{\pi}_{\phi}(\boldsymbol{h}_{t-1}^{0:L}) \\ \boldsymbol{y}_t^{0:L} &\sim \mathcal{M}(\boldsymbol{\xi}_t^{0:L}) \\ \boldsymbol{h}_t^{0:L} &\leftarrow \boldsymbol{h}_{t-1}^{0:L} \cup \{\boldsymbol{\xi}_t, y_t\}^{0:L} \end{split}$$
11: 12: 13: // Calculate the dense reward 14:
$$\begin{split} r_t^{0:L} \leftarrow g(h_t^{0:L}, U_\psi; L) - g(h_{t-1}^{0:L}, U_\psi; L) \\ \textit{// Store transitions in replay buffer} \end{split}$$
15: 16: $\mathcal{B} \leftarrow \mathcal{B} \cup \{(h_{t-1}^{0:L}, \xi_t^{0:L}, h_t^{0:L}, r_t^{0:L})\}$ 17: end for 18: for each gradient step do 19: 20: // Optimize policy via TD3 21: $\phi \leftarrow \phi + \nabla J(\pi_{\phi})$ 22: end for 23: for each gradient step do // Optimize critic using InfoNCE loss Sample minibatch $(\tau_j)_{j=0}^L$ from previous rollout 24: 25: Optimize $\mathcal{L}_T^{\text{NCE}}$ with respect to U_{ψ} 26: 27: end for 28: until convergence

lief about the model posterior of θ_0 . However, we don't explicitly compute the model posterior over θ_0 , as this is computationally intractable for implicit models.

We define the state space as a tuple $s_t := (h_t, \theta_{0:L})$. This consists of a ground truth parameter θ_0 , which the agent is trying to learn; the current experiment history h_t ; and L contrastive samples of the parameters θ_0 , $\theta_{1:L}$. In addition to the experiment history h_t , the state includes $\theta_{0:L}$ because the reward signal, defined below, depends on the $\theta_{0:L}$ variables, which differ between trajectories; in fact, the ground truth θ_0 and contrastive samples $\theta_{1:L}$ are independently sampled from the prior $p(\theta)$ and fixed during each trajectory. However, the RL agent does not observe any of the parameter vectors $\theta_{0:L}$.

Action Space Because sequential BOED designs experiments adaptively based on previous history, we correspondingly seek a policy π_{ϕ} that maps a representation of the experiment history to the next experiment ξ . The policy outputs the next experiment design, and so the action space is given by the known space of possible designs Ξ .

Transition and Observation Emission Probabilities

As the parameter samples $\theta_{0:L}$ are fixed throughout within a length-T trajectory, the transition probabilities depend only on the probability of moving from h_t to h_{t+1} given an action ξ_{t+1} . As the next history $h_{t+1} := h_t \cup \{(\xi_{t+1}, y_{t+1})\}$ includes the prior history, the transition probabilities \mathcal{P} only depend on the probability of observing y_{t+1} under the ground truth θ_0 and design ξ_{t+1} , and are thus given by: $p(s_{t+1} \mid s_t, a_t) = p(y_{t+1} \mid \theta_0, \xi_{t+1}, h_t)$.

Since the agent observes the history, which is fully defined by the state, the observation emission probabilities \mathcal{P}_e for a given state s_t are given by: $p(o_t \mid s = s_t) = \mathbb{1}_{[o_t=h_t]}$, where $\mathbb{1}$ is the indicator function. We prove in Appendix A.4 that these transition dynamics—as well as the subsequentlydefined rewards—are Markovian.

Rewards We first define a sparse reward to incentivize the RL agent to seek experiments that produce a high information gain between the observations and parameters θ_0 ; this sparse reward motivates our dense reward formulation in Section 4.2. This sparse reward approximates the total information gain at the end of each trajectory, while assigning zero reward during intermediate steps within trajectories. To approximate a trajectory's information gain, we first lowerbound $\mathcal{I}_T(\pi_{\phi})$ by the sPCE bound in Equation (4). Given a likelihood and samples of $\theta_{0:L}$ and h_T given π_{ϕ} :

$$r(s_T, a_T \mid \pi_{\phi}) = r(h_T, \theta_{0:L}, \xi_{T+1} \mid \pi_{\phi})$$

= $\log \left[\frac{p(h_T \mid \theta_0, \pi_{\phi})}{\frac{1}{L+1} \sum_{l=0}^{L} p(h_T \mid \theta_l, \pi_{\phi})} \right].$ (6)

Yet, we cannot directly estimate this sPCE-based reward, as it requires a tractable likelihood. Thus, we further approximate the sPCE bound via the InfoNCE loss (Poole et al., 2019; Oord et al., 2018) to define our RL reward signal. For convenience, we define the following function g, which takes as input a history h_t , a set of contrastive samples $\theta_{1:L}$, and a learned critic U_{ψ} : $(\cup_{t=0}^T \mathcal{H}^t) \times \Theta$ with parameters ψ , which approximates the unknown log-likelihood:

$$g(h_t, U_{\psi}; L) = \log\left[\frac{\exp(U_{\psi}(h_t, \theta_0))}{\frac{1}{L+1}\sum_{\ell=0}^{L}\exp(U_{\psi}(h_t, \theta_\ell))}\right], \quad (7)$$

where $g(h_0, U_{\psi}; L) := 0$ by definition. Approximating the reward in (6) via g, we provide the following reward signal to the RL agent at timestep T, given specific samples of $\theta_{0:L}$ and h_T and the critic U_{ψ} :

$$r(s_T, a_T) \approx g(h_T, U_\psi; L). \tag{8}$$

Meanwhile, the RL agent receives zero reward for t < T.

By extending results from Ivanova et al. (2021) to stochastic design policies π_{ϕ} (see Appendix A.2-A.3), we note that $\mathbb{E}_{p(\theta_{0:L})p(h_T \mid \theta_0, \pi_{\phi})}[g(h_T, U_{\psi}; L))] \leq I(\theta; h_T \mid \pi_{\phi}),$ i.e. in expectation, g lower-bounds the mutual information between the trajectory history and unknown parameters θ for a given policy π_{ϕ} . We follow the history simulation process in Foster et al. (2021), which samples a ground truth model parameter θ_0 from the prior $p(\theta)$ and iterates between querying the policy for the next design $\xi_t \sim \pi_{\phi}(h_{t-1})$ and simulating the chosen design $y_t = \mathcal{M}(\xi_t)$.

By setting the RL discount factor to $\gamma = 1$, the RL agent aims to maximize the following objective:

$$J(\pi_{\phi}) = \mathbb{E}_{p(\theta_{0:L})p(h_{T}|\theta_{0},\pi_{\phi})} \left[\sum_{i=0}^{T-1} \gamma^{i} r(s_{i},a_{i}) \right]$$

= $\mathbb{E}_{p(\theta_{0:L})p(h_{T}|\theta_{0},\pi_{\phi})} \left[g(h_{T},U_{\psi};L) \right]$
= $\mathbb{E}_{p(\theta_{0:L})p(h_{T}|\theta_{0},\pi_{\phi})} \left[\frac{\exp(U_{\psi}(h_{t},\theta_{0}))}{\frac{1}{L+1} \sum_{\ell=0}^{L} \exp(U_{\psi}(h_{t},\theta_{\ell}))} \right]$

We see that under our POMDP construction, the RL agent is incentivized to optimize the objective in Equation (5), as desired. The policy π_{ϕ} and auxiliary critic U_{ψ} are jointly optimized via the InfoNCE loss for policy-based BOED (5).

4.2. Dense Reward Formulation

Since RL can struggle with sparse rewards (Andrychowicz et al., 2017), we additionally propose a dense reward formulation. While the sparse signal in Section 4.1 assigns zero reward to intermediate timesteps (t < T) while assigning a reward of $g(h_T, U_{\psi}; L)$ in the final timestep, our proposed dense reward sets $r(h_{t-1}, \theta_{0:L}, \xi_t) := g(h_t, U_{\psi}; L) - g(h_{t-1}, U_{\psi}; L)$. Importantly, under the dense reward, the sum of rewards in a trajectory is:

$$\sum_{t=1}^{T} \left[g(h_t, U_{\psi}; L) - g(h_{t-1}, U_{\psi}; L) \right] = g(h_T, U_{\psi}; L),$$

where we collapse the telescoping sum and use that $g(h_0, U_{\psi}; L) := 0$ by definition. Thus, the sparse and dense reward formulations assign each trajectory the same total reward; however, in Section 5.1.1, we note that the dense reward formulation provides significant empirical gains. Furthermore, we show in Appendix A.5 that the dense rewards approximate the marginal expected information gains.

4.3. Network Architectures

While the TD3 actor-critic architecture remains largely unchanged, both the policy network π_{ϕ} and Q-network Q_{ω} receive variable-length histories as inputs. Similarly, the critic U_{ψ} , which approximates the log-likelihood of a history, must also handle variable-length histories.

Inspired by Ivanova et al. (2021), the critic network U_{ψ} has two inputs: a parameter vector θ and a history h_t . However,

in contrast to Ivanova et al. (2021), these inputted histories may be variable-length, rather than exclusively length-T. Despite this, we suggest following the same architecture in Ivanova et al. (2021): encode the history h_t and parameter θ via two separate encoder networks $E_{\psi_h}(h_t)$ and $E_{\psi_\theta}(\theta)$, respectively, and then take the inner product of the two encodings, $E_{\psi_h}(h_t)^T E_{\psi_\theta}(\theta)$, to obtain a scalar output. The parameter encoding network E_{ψ_θ} is a simple feed-forward neural network, while the history encoding network depends on whether the experiments are conditionally independent. As in Ivanova et al. (2021), we use a permutation-invariant sum-pooling architecture with an attention module for environments in which conditional independence does hold, while using an LSTM architecture otherwise.

The RL agent's policy network π_{ϕ} and Q-network Q_{ω} must also both take as input a variable-length history h_t . In contrast to Ivanova et al. (2021)—which suggests encoding the history in the same manner as the critic U_{ψ} 's history encoder $E_{\psi_h}(h_t)$ —we suggest a simple concatenation architecture with zero-padding for the RL policy and Q networks. Empirically, we find that a simple concatenation architecture significantly outperforms a more complicated sequence-encoding architecture.

5. Experiments

We evaluate RL-DAD on three experimental design environments, including learning model parameters in a location finding task (Section 5.1), an epidemiology model (Section 5.2), and the cartpole environment (Section 5.3)

We compare RL-DAD to several baselines. **Baselines** In particular, we mainly consider baselines that do not require significant online computation, as this work focuses on efficient online deployment; notably, we do not consider Kleinegesse et al. (2021), as it performs online information gain estimation with heavy online computation. For all environments, we consider 1) a random baseline and 2) the MINEBED (Kleinegesse & Gutmann, 2020) method using Bayesian Optimization (labeled MINEBED-BO), a static BOED baseline applicable to non-differentiable implicit models. For applicable environments, we additionally include 3) iDAD (Ivanova et al., 2021) trained with the InfoNCE bound and 4) DAD (Foster et al., 2021). iDAD and DAD are not direct competitors to RL-DAD, they respectively require a differentiable simulator and analytic likelihoods. We nevertheless include them to measure the performance gap when such knowledge is available.

Performance metrics For the Location Finding task (Section 5.1), we use the sequential Nested Monte Carlo upper bound on the total EIG given in Foster et al. (2021) as a performance metric. For the SIR and cartpole environments, we use the InfoNCE bound given in Ivanova et al. (2021) as

a comparison metric.

5.1. Location Finding

We consider the Location Finding task used previously in Ivanova et al. (2021); Foster et al. (2021). In this environment, the unknown parameters θ are the locations of multiple hidden sources in an arbitrary (but given) N-dimensional space; for instance, with N = 2, this is the Cartesian coordinate plane. The sources emit a signal whose intensity is inversely proportional to the squared distance from the source. With multiple sources, the total intensity is the superimposition (or sum) of the individual signals. Each experiments measures a noisy signal at any specified location within given bounds to deduce the locations of the sources.

We consider two hidden sources, $N \in \{2, 5, 10, 15\}$, and T = 10 experiments to evaluate RL-DAD in both in high dimensions and compared to methods with stricter assumptions (iDAD, DAD) or general baselines (random, MINEBED-BO). We use a standard normal prior, $\theta \sim \mathcal{N}(0, 1)$. Table 1 summarizes the results.

We observe that RL-DAD significantly outperforms MINEBED-BO and the random baseline. While in lower dimensions, RL-DAD does not outperform DAD and iDAD (which make stronger assumptions), in higher dimensions (N = 10, 15), RL-DAD becomes competitive with iDAD and approaches the performance of DAD for N = 15. MINEBED-BO appears to perform worse in higher dimensions, even compared to the random baseline, which we hypothesize is due to Bayesian Optimization being less effective in higher dimensions (Kirschner et al., 2019).

In Table 1, we observe a measurable performance gap between iDAD/DAD and RL-DAD, which we hypothesize is a limitation of deep RL. Given that the sPCE bound in (4) is tractable in this environment, we evaluated the performance of a policy trained using analytic likelihoods. In Figure 1, we observe that even with analytic likelihoods, the RL agent still does not match the performance of iDAD or DAD, suggesting that the RL algorithm is the main limiting factor. As such, we still suggest using iDAD for diffentiable models or DAD for analytic models whenever such assumptions hold. Section 5.3 examines a case where they do not hold.

5.1.1. ABLATION STUDY: SPARSE REWARDS

We investigate the impact of the reward formulation on RL training by comparing RL-DAD's performance and convergence speed under both the dense and sparse rewards. While agents should converge to the same optimal policy under each of these two rewards—as both reward signals have the same sum over each trajectory—we empirically observe that agents trained with the sparse reward often fail to converge entirely, suggesting that the dense reward signal significantly

Table 1. Location finding task results (Section 5.1). Upper bound of the expected information gain (EIG) of five BOED methods, with four N-dim. spaces. EIG values are estimated by the sNMC (Foster et al., 2021) upper bound with $L = 1 \times 10^5$ contrastive samples to ensure tightness of the bound. Methods above the horizontal line make stronger assumptions than RL-DAD.

Method	N=2	N = 5	N = 10	N = 15
DAD	7.967	3.337	0.937	0.431
iDAD (InfoNCE)	5.637	5.637	0.744	0.325
Random MINEBED-BO	4.862 5.105	1.899 2.139	0.570 0.194	0.221 0.109
RL-DAD	7.100	2.1 59 2.4 55	0.766	0.407

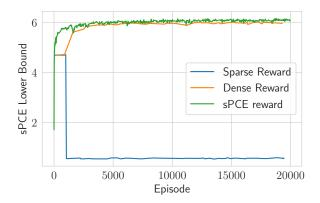


Figure 1. Convergence of the sPCE lower bound with 4095 contrastive samples on the Location Finding task. The sparse reward formulation fails to learn, quickly collapsing after the initial random exploration phase. The dense reward quickly approaches the performance of the sPCE-based (Foster et al., 2021) reward, despite the sPCE reward using analytic likelihoods.

improves learning. Figure 1 shows the mutual information lower bound evaluation curves corresponding to the sparse and dense rewards. We observe that following initial random exploration, the sparse reward agent collapses while the dense reward agent quickly converges to be competitive with the agent trained on the sPCE-based reward.

5.2. SIR Model

We next consider the Susceptible-Infected-Recovered (SIR) model, a differentiable implicit model from epidemiology used previously in BOED (Ivanova et al., 2021; Kleinegesse & Gutmann, 2021). We follow the formulation from Ivanova et al. (2021), who use a stochastic SIR formulation based on stochastic differential equations from Kleinegesse & Gutmann (2021). In the SIR model, there is a fixed-size population with three groups: susceptible, where individuals are infected according to a model parameter β ; infected, where individuals recover according to a model parameter γ ; and recovered. Thus, the unknown model parameters are $\theta := [\beta, \gamma]$. The design space Ξ consists of a time κ

Table 2. SIR (Section 5.2) and Cartpole (Section 5.3) results: lower bound of the EIG of four BOED methods. EIG values are estimated by the InfoNCE bound (5) with 1×10^5 contrastive samples to ensure tightness of the bound. However, as the InfoNCE bound relies on a learned critic, it may be biased and is not necessarily a guarantee of results. iDAD makes stronger assumptions (i.e., simulator differentiability) than RL-DAD.

Method/Environment	SIR	Cartpole
iDAD (InfoNCE)	3.843	N/A
Random	1.915	3.434
MINEBED-BO	2.539	3.628
RL-DAD	3.715	4.802

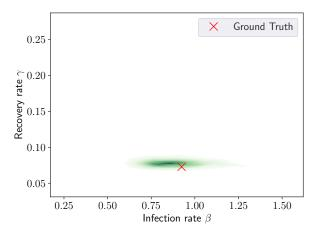


Figure 2. Example posterior estimate using the critic U_{ψ} on the SIR environment.

at which to measure the number of infected individuals to estimate the unknown parameters θ . Note that in this environment, experiments are not conditionally independent; thus, we use an LSTM-based history encoder.

Table 2 summarizes the results. We observe that RL-DAD outperforms both the random and MINEBED-BO baselines, and remains competitive with iDAD. We find that the posterior estimates are generally consistent with the ground truth. Figure 2 presents a sample posterior estimate with ground truth parameters $\theta = [0.924, 0.073]$.

5.3. Cartpole

Finally, we consider variations of the standard cart pole environment (Nagendra et al., 2017), as implemented by Makoviychuk et al. (2021) in NVIDIA Isaac Gym. The cartpole environment represents a nondifferentiable implicit model with limited observations and conditionally dependent experiments. The cartpole environment consists of a cart that slides horizontally on a bar, with a pole freely attached to it on one end. The unknown parameters $\theta = [\mu, m]$ consist of the (rotational) friction μ between the cart and pole and the pole's mass m. Each experiment applies an impulse to the cart every 1/6 s = 16.6 ms. The agent does

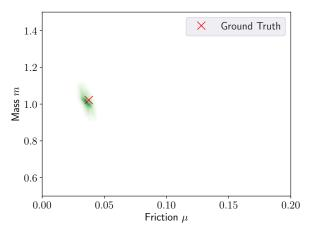


Figure 3. Example posterior estimate using the critic U_{ψ} on the Cartpole environment.

not observe the intermediate states of the cartpole between timesteps, and only observes the cartpole's state at the end of each 1/6 s timestep. We set the maximum number of experiments to T = 5 and the prior to be uniform over the bounds, i.e. $m \sim U[0.5, 1.5]$ and $\mu \sim U[0, 0.2]$. The observations consist of the position and velocity of the cart and pole's joint angle.

Table 2 presents results for the Cartpole environment. Note that iDAD cannot be used with this environment, as gradient paths are unavailable through the Isaac Gym simulator. Figure 3 shows a sample posterior estimate with ground truth $\theta = [0.037, 1.02]$. We find that posterior estimates are generally tight around the ground truth value, as represented by the shaded density around the ground truth marker.

6. Discussion

Conclusion This work proposes RL-DAD, a novel algorithm for Bayesian optimal experiment design (BOED), which leverages RL to train a design policy upfront, utilizing a simulator of the environment and a reward function based on the information gain. While prior work on policy-based BOED assumes a closed-form likelihood, conditionally-independent experiments, and/or a differentiable simulator, RL-DAD is a more general approach compatible with any black-box environment simulator. Simulation results suggest that RL-DAD yields promising performance on three benchmark tasks and is competitive with baselines.

Limitations and future work The primary limitation of this work is the initial training time required. As RL-DAD depends on deep RL, it also inherits its sample inefficiency and brittleness with respect to hyperparameters and implementation (Engstrom et al., 2020). Future work will include applying RL-DAD to real-world tasks such as robot manipulation and Real2Sim transfer (Lim et al., 2021). We also hope to address the high computational cost during training

and reduce the required number of simulated samples.

References

- Andrychowicz, M., Wolski, F., Ray, A., Schneider, J., Fong, R., Welinder, P., McGrew, B., Tobin, J., Pieter Abbeel, O., and Zaremba, W. Hindsight experience replay. In Guyon, I., Luxburg, U. V., Bengio, S., Wallach, H., Fergus, R., Vishwanathan, S., and Garnett, R. (eds.), Advances in Neural Information Processing Systems, volume 30. Curran Associates, Inc., 2017. URL https://proceedings. neurips.cc/paper/2017/file/ 453fadbd8a1a3af50a9df4df899537b5-Paper. pdf.
- Ashenafi, Y., Pandita, P., and Ghosh, S. Reinforcement learning based sequential batch-sampling for bayesian optimal experimental design. *arXiv preprint arXiv:2112.10944*, 2021.
- Belghazi, M. I., Baratin, A., Rajeshwar, S., Ozair, S., Bengio, Y., Courville, A., and Hjelm, D. Mutual information neural estimation. In Dy, J. and Krause, A. (eds.), *Proceedings of the 35th International Conference on Machine Learning*, volume 80 of *Proceedings of Machine Learning Research*, pp. 531–540. PMLR, 10–15 Jul 2018. URL https://proceedings.mlr.press/v80/ belghazi18a.html.
- Beyer, H.-G. and Sendhoff, B. Evolution strategies for robust optimization. In 2006 IEEE International Conference on Evolutionary Computation, pp. 1346–1353. IEEE, 2006.
- Blau, T., Bonilla, E., Dezfouli, A., and Chades, I. Optimizing sequential experimental design with deep reinforcement learning. *arXiv preprint arXiv:2202.00821*, 2022.
- Cover, T. M. and Thomas, J. A. *Elements of Information Theory*. John Wiley & Sons, 2012.
- Engstrom, L., Ilyas, A., Santurkar, S., Tsipras, D., Janoos, F., Rudolph, L., and Madry, A. Implementation matters in deep policy gradients: A case study on ppo and trpo. *arXiv preprint arXiv:2005.12729*, 2020.
- Foster, A., Jankowiak, M., Bingham, E., Horsfall, P., Teh, Y. W., Rainforth, T., and Goodman, N. Variational bayesian optimal experimental design. In Wallach, H., Larochelle, H., Beygelzimer, A., d'Alché-Buc, F., Fox, E., and Garnett, R. (eds.), Advances in Neural Information Processing Systems, volume 32. Curran Associates, Inc., 2019. URL https://proceedings. neurips.cc/paper/2019/file/

d55cbf210f175f4a37916eafe6c04f0d-Paper. pdf.

- Foster, A., Jankowiak, M., O'Meara, M., Teh, Y. W., and Rainforth, T. A unified stochastic gradient approach to designing bayesian-optimal experiments. In *International Conference on Artificial Intelligence and Statistics*, pp. 2959–2969. PMLR, 2020.
- Foster, A., Ivanova, D. R., Malik, I., and Rainforth, T. Deep adaptive design: Amortizing sequential bayesian experimental design. arXiv preprint arXiv:2103.02438, 2021.
- Fujimoto, S., Hoof, H., and Meger, D. Addressing function approximation error in actor-critic methods. In *International Conference on Machine Learning*, pp. 1582–1591, 2018.
- Huan, X. and Marzouk, Y. M. Sequential bayesian optimal experimental design via approximate dynamic programming. arXiv preprint arXiv:1604.08320, 2016.
- Huang, H., Dominguez-Kuhne, M., Satish, V., Danielczuk, M., Sanders, K., Ichnowski, J., Lee, A., Angelova, A., Vanhoucke, V., and Goldberg, K. Mechanical search on shelves using lateral access x-ray. In 2021 IEEE/RSJ International Conference on Intelligent Robots and Systems (IROS), pp. 2045–2052. IEEE, 2020.
- Ivanova, D., Foster, A., Kleinegesse, S., Gutmann, M. U., and Rainforth, T. Implicit deep adaptive design: Policybased experimental design without likelihoods. *Advances* in Neural Information Processing Systems, 34, 2021.
- Jiang, S., Chai, H., Gonzalez, J., and Garnett, R. BINOCU-LARS for efficient, nonmyopic sequential experimental design. In III, H. D. and Singh, A. (eds.), Proceedings of the 37th International Conference on Machine Learning, volume 119 of Proceedings of Machine Learning Research, pp. 4794–4803. PMLR, 13–18 Jul 2020. URL https://proceedings.mlr.press/ v119/jiang20b.html.
- Kirschner, J., Mutny, M., Hiller, N., Ischebeck, R., and Krause, A. Adaptive and safe bayesian optimization in high dimensions via one-dimensional subspaces. In *International Conference on Machine Learning*, pp. 3429– 3438. PMLR, 2019.
- Kleinegesse, S. and Gutmann, M. U. Efficient bayesian experimental design for implicit models. In *The 22nd International Conference on Artificial Intelligence and Statistics*, pp. 476–485. PMLR, 2019.
- Kleinegesse, S. and Gutmann, M. U. Bayesian experimental design for implicit models by mutual information neural estimation. In III, H. D. and Singh, A. (eds.), Proceedings of the 37th International Conference on Machine Learning, volume 119 of Proceedings of Machine

Learning Research, pp. 5316-5326. PMLR, 13-18 Jul 2020. URL https://proceedings.mlr.press/v119/kleinegesse20a.html.

- Kleinegesse, S. and Gutmann, M. U. Gradient-based bayesian experimental design for implicit models using mutual information lower bounds. *arXiv preprint arXiv:2105.04379*, 2021.
- Kleinegesse, S., Drovandi, C., and Gutmann, M. U. Sequential bayesian experimental design for implicit models via mutual information. *Bayesian Analysis*, 1(1):1–30, 2021.
- Li, K., Tucker, M., Bıyık, E., Novoseller, E., Burdick, J. W., Sui, Y., Sadigh, D., Yue, Y., and Ames, A. D. ROIAL: Region of interest active learning for characterizing exoskeleton gait preference landscapes. In 2021 IEEE International Conference on Robotics and Automation (ICRA), pp. 3212–3218. IEEE, 2021.
- Lim, V., Huang, H., Chen, L. Y., Wang, J., Ichnowski, J., Seita, D., Laskey, M., and Goldberg, K. Planar robot casting with real2sim2real self-supervised learning, 2021.
- Lindley, D. V. On a Measure of the Information Provided by an Experiment. *The Annals of Mathematical Statistics*, 27(4):986 – 1005, 1956. doi: 10.1214/aoms/ 1177728069. URL https://doi.org/10.1214/ aoms/1177728069.
- Makoviychuk, V., Wawrzyniak, L., Guo, Y., Lu, M., Storey, K., Macklin, M., Hoeller, D., Rudin, N., Allshire, A., Handa, A., et al. Isaac gym: High performance gpu-based physics simulation for robot learning. *arXiv preprint arXiv:2108.10470*, 2021.
- Nagendra, S., Podila, N., Ugarakhod, R., and George, K. Comparison of reinforcement learning algorithms applied to the cart-pole problem. In 2017 International Conference on Advances in Computing, Communications and Informatics (ICACCI), pp. 26–32. IEEE, 2017.
- Oord, A. v. d., Li, Y., and Vinyals, O. Representation learning with contrastive predictive coding. *arXiv preprint arXiv:1807.03748*, 2018.
- Pathak, D., Agrawal, P., Efros, A. A., and Darrell, T. Curiosity-driven exploration by self-supervised prediction. In *International conference on machine learning*, pp. 2778–2787. PMLR, 2017.
- Poole, B., Ozair, S., Van Den Oord, A., Alemi, A., and Tucker, G. On variational bounds of mutual information. In *International Conference on Machine Learning*, pp. 5171–5180. PMLR, 2019.

- Rainforth, T., Cornish, R., Yang, H., Warrington, A., and Wood, F. On nesting monte carlo estimators. In *International Conference on Machine Learning*, pp. 4267–4276. PMLR, 2018.
- Shen, W. and Huan, X. Bayesian sequential optimal experimental design for nonlinear models using policy gradient reinforcement learning. arXiv preprint arXiv:2110.15335, 2021.
- Snoek, J., Larochelle, H., and Adams, R. P. Practical bayesian optimization of machine learning algorithms. *Advances in neural information processing systems*, 25, 2012.
- Song, J. and Ermon, S. Understanding the limitations of variational mutual information estimators. In *International Conference on Learning Representations*, 2020.
- Song, J., Tokpanov, Y. S., Chen, Y., Fleischman, D., Fountaine, K. T., Yue, Y., and Atwater, H. A. Mirrored plasmonic filter design via active learning of multi-fidelity physical models. In 2020 Conference on Lasers and Electro-Optics (CLEO), pp. 1–2. IEEE, 2020.
- Sutton, R. S. and Barto, A. G. *Reinforcement learning: An introduction*. MIT press, 2018.
- Watson, A. B. Quest+: A general multidimensional bayesian adaptive psychometric method. *Journal of Vision*, 17(3): 10–10, 2017.
- Wittmann, B. J., Yue, Y., and Arnold, F. H. Machine learning-assisted directed evolution navigates a combinatorial epistatic fitness landscape with minimal screening burden. *Cell Systems*, 2021.
- Yin, T., Wu, Z., Sun, H., Dalca, A. V., Yue, Y., and Bouman, K. L. End-to-end sequential sampling and reconstruction for mri. In *Machine Learning for Health*, pp. 261–281. PMLR, 2021.
- Zhang, J., Bi, S., and Zhang, G. A scalable gradient free method for bayesian experimental design with implicit models. In Banerjee, A. and Fukumizu, K. (eds.), Proceedings of The 24th International Conference on Artificial Intelligence and Statistics, volume 130 of Proceedings of Machine Learning Research, pp. 3745–3753. PMLR, 13–15 Apr 2021. URL https://proceedings.mlr.press/ v130/zhang211.html.
- Zhao, R., Gao, Y., Abbeel, P., Tresp, V., and Xu, W. Mutual information state intrinsic control. In International Conference on Learning Representations, 2021. URL https://openreview.net/forum? id=OthEq815v1.

A. Appendix: Mathematical Details

A.1. Decomposing the Total Expected Information Gain as a Sum of Marginals

In this section, we show Equation (3):

$$I(\theta; y_1, \dots, y_T \mid \xi_1, \dots, \xi_T) = \sum_{t=1}^T I_{h_{t-1}}(\xi_t).$$

This holds via the chain rule for mutual information (Cover & Thomas, 2012), since:

$$I(\theta; y_1, \dots, y_T \mid \xi_1, \dots, \xi_T) \stackrel{(a)}{=} \sum_{t=1}^T I(\theta; y_t \mid \xi_1, \dots, \xi_T, y_1, \dots, y_{t-1})$$
$$\stackrel{(b)}{=} \sum_{t=1}^T I(\theta; y_t \mid \xi_1, \dots, \xi_{t-1}, \xi_t, y_1, \dots, y_{t-1})$$
$$= \sum_{t=1}^T I(\theta; y_t \mid h_{t-1}, \xi_t) \stackrel{(c)}{=} \sum_{t=1}^T I_{h_{t-1}}(\xi_t),$$

where (a) invokes the chain rule for mutual information, (b) utilizes that θ and y_t do not depend on ξ_i , i > t, and (c) applies the definition of $I_{h_{t-1}}(\xi_t)$.

A.2. Expected Total Information Gain for a Policy

Recall that we define the expected total information gain of a policy π as follows:

$$\mathcal{I}_T(\pi) = \mathbb{E}_{p(\theta)p(h_T|\theta,\pi)} \left[\sum_{t=1}^T I_{h_{t-1}}(\xi_t) \right], \xi_t \sim \pi(h_{t-1}).$$

In this section, we adapt Proposition 1 from Ivanova et al. (2021) for stochastic policies π . The updated result is stated and proven below:

Proposition A.1 (Total expected information gain of a policy). Under the data generating distribution $p(h_T \mid \theta, \pi) = \prod_{t=1:T} p(y_t \mid \theta, \xi_t, h_{t-1})\pi(\xi_t \mid h_{t-1})$, where $\xi_t \sim \pi(h_{t-1})$ are the designs generated by the policy π , we can write $\mathcal{I}_T(\pi)$ as follows:

$$\mathcal{I}_T(\pi) = \mathbb{E}_{p(\theta)p(h_T \mid \theta, \pi)} \left[\log p(h_T \mid \theta, \pi) \right] - \mathbb{E}_{p(h_T \mid \pi)} \left[\log p(h_T \mid \pi) \right]$$
(9)

$$=I(\theta;h_T \mid \pi). \tag{10}$$

<u>Remark 1</u>: Note that Proposition 1 in Ivanova et al. (2021) proves an equivalent result for deterministic policies, for which $\xi_t = \pi(h_{t-1})$, while this work leverages RL algorithms that utilize stochastic policies, for which $\xi_t \sim \pi(h_{t-1})$; otherwise, the two results are entirely analogous. The following proof for stochastic policies is very similar to that of Proposition 1 in Ivanova et al. (2021), but changes in a few step. We reproduce the altered proof below, though citing a result from Ivanova et al. (2021) for a proof segment that remains unchanged.

<u>*Remark* 2</u>: While Ivanova et al. (2021) mentions that $\mathcal{I}_T(\pi)$ is not a true information gain because the designs are deterministic rather than random variables, in our case $\mathcal{I}_T(\pi)$ can indeed be interpreted as a mutual information, as shown below.

Proof. Observe that:

$$\mathcal{I}_{T}(\pi) := \mathbb{E}_{p(\theta)p(h_{T}|\theta,\pi)} \left[\sum_{t=1}^{T} I_{h_{t-1}}(\xi_{t}) \right] \stackrel{(a)}{=} \sum_{t=1}^{T} \mathbb{E}_{p(\theta)p(h_{T}|\theta,\pi)} \left[I_{h_{t-1}}(\xi_{t}) \right] \\ \stackrel{(b)}{=} \sum_{t=1}^{T} \mathbb{E}_{p(\theta)p(h_{t-1},\xi_{t}|\theta,\pi)} \left[I_{h_{t-1}}(\xi_{t}) \right] = \sum_{t=1}^{T} \mathbb{E}_{p(\theta)p(h_{t-1}|\theta,\pi)p(\xi_{t}|h_{t-1},\pi)} \left[I_{h_{t-1}}(\xi_{t}) \right] \\ \stackrel{(c)}{=} \sum_{t=1}^{T} \mathbb{E}_{p(h_{t-1}|\pi)p(\theta|h_{t-1})p(\xi_{t}|h_{t-1},\pi)} \left[I_{h_{t-1}}(\xi_{t}) \right],$$
(11)

where (a) applies linearity of expectation, (b) uses that $I_{h_{t-1}}(\xi_t)$ does not depend on x_i for i > t or on y_i for i > t - 1, and (c) applies Bayes rule.

Next, we apply a result shown in Equations (15)-(20) in Ivanova et al. (2021). The proof of this identity is unchanged from Ivanova et al. (2021), since it is only concerned with the expression $I_{h_{t-1}}(\xi_t)$, which is conditioned on a fixed ξ_t and therefore is unaffected by the ξ_t -generating process:

$$I_{h_{t-1}}(\xi_t) = \mathbb{E}_{p(y_t \mid \xi_t, h_{t-1})} \left[\mathbb{E}_{p(\theta \mid h_t)}[\log p(\theta \mid h_t)] - \mathbb{E}_{p(\theta \mid h_{t-1})}[\log p(\theta \mid h_{t-1})] \right].$$
(12)

Substituting Equation (12) into (11) yields:

$$\mathcal{I}_{T}(\pi) = \sum_{t=1}^{T} \mathbb{E}_{p(h_{t-1}|\pi)p(y_{t}|\xi_{t},h_{t-1})p(\xi_{t}|h_{t-1},\pi)} \left[\mathbb{E}_{p(\theta|h_{t})} [\log p(\theta \mid h_{t})] - \mathbb{E}_{p(\theta|h_{t-1})} [\log p(\theta \mid h_{t-1})] \right].$$

Using that:

$$p(h_t \mid \pi) = p(h_{t-1}, \xi_t, y_t \mid \pi) = p(h_{t-1} \mid \pi) p(\xi_t \mid \pi, h_{t-1}) p(y_t \mid \pi, h_{t-1}, \xi_t)$$
$$= p(h_{t-1} \mid \pi) p(y_t \mid \xi_t, h_{t-1}) p(\xi_t \mid h_{t-1}, \pi),$$

we obtain:

$$\begin{aligned} \mathcal{I}_{T}(\pi) &= \sum_{t=1}^{T} \mathbb{E}_{p(h_{t}|\pi)} \left[\mathbb{E}_{p(\theta|h_{t})}[\log p(\theta \mid h_{t})] - \mathbb{E}_{p(\theta|h_{t-1})}[\log p(\theta \mid h_{t-1})] \right] \\ &\stackrel{(a)}{=} \mathbb{E}_{p(h_{T}|\pi)} \sum_{t=1}^{T} \left[\mathbb{E}_{p(\theta|h_{t})}[\log p(\theta \mid h_{t})] - \mathbb{E}_{p(\theta|h_{t-1})}[\log p(\theta \mid h_{t-1})] \right] \\ &\stackrel{(b)}{=} \mathbb{E}_{p(h_{T}|\pi)} \left[\mathbb{E}_{p(\theta|h_{T})}[\log p(\theta \mid h_{T})] - \mathbb{E}_{p(\theta)}[\log p(\theta)] \right], \end{aligned}$$

where (a) utilizes that $p(\theta \mid h_t)$ does not depend on ξ_i or y_i for i > t, and (b) collapses a telescoping sum. Finally, applying Bayes rule:

$$\begin{split} \mathcal{I}_{T}(\pi) &= \mathbb{E}_{p(h_{T}\mid\pi)p(\theta\mid h_{T})} \left[\log p(\theta\mid h_{T})\right] - \mathbb{E}_{p(\theta)}[\log p(\theta)]\right] \\ &= \mathbb{E}_{p(h_{T}\mid\pi)p(\theta\mid h_{T})} \left[\log p(\theta\mid h_{T})\right] - \log p(\theta)] \\ &= \mathbb{E}_{p(h_{T},\theta\mid\pi)} \left[\log p(\theta\mid h_{T})\right] - \log p(\theta)] \\ &= \mathbb{E}_{p(\theta)p(h_{T}\mid\theta,\pi)} \left[\log p(h_{T}\mid\theta,\pi)\right] - \log p(h_{T}\mid\pi)]\,, \end{split}$$

proving (9).

To show (10), we apply the definition of mutual information, followed by Bayes rule:

$$I(\theta; h_T \mid \pi) = \mathbb{E}_{p(\theta; h_T \mid \pi)} \left[\log \frac{p(\theta; h_T \mid \pi)}{p(\theta)p(h_T \mid \pi)} \right] = \mathbb{E}_{p(\theta)p(h_T \mid \theta, \pi)} \left[\log \frac{p(\theta)p(h_T \mid \theta, \pi)}{p(\theta)p(h_T \mid \pi)} \right]$$
$$= \mathbb{E}_{p(\theta)p(h_T \mid \theta, \pi)} \left[\log \frac{p(h_T \mid \theta, \pi)}{p(h_T \mid \pi)} \right] = \mathbb{E}_{p(\theta)p(h_T \mid \theta, \pi)} \left[\log p(h_T \mid \theta, \pi) - \log p(h_T \mid \pi) \right].$$

A.3. InfoNCE Bound for Stochastic Design Policies

Ivanova et al. (2021) shows (in Proposition 3 therein) that the InfoNCE bound lower-bounds the total information gain $\mathcal{I}_T(\pi)$ for deterministic policies. Furthermore, Ivanova et al. (2021) shows that the optimal critic (with arbitrary approximating capacity) recovers the sPCE lower bound to the information gain, which is applicable with closed-form likelihoods, and that the inequality is tight as the number of contrastive samples L approaches ∞ .

We restate Proposition 3 from Ivanova et al. (2021) below:

Proposition A.2 (InfoNCE bound for implicit policy-based BOED). Let $\theta_{1:L} \sim p(\theta_{1:L}) = \prod_i p(\theta_i)$, where $L \ge 1$, be a set of contrastive samples. For design policy π and critic function $U : \mathcal{H}^T \times \Theta \to \mathbb{R}$, let:

$$\mathcal{L}_{T}^{NCE}(\pi, U; L) := \mathbb{E}_{p(\theta_{0})p(h_{T}|\theta_{0}, \pi)} \mathbb{E}_{p(\theta_{1:L})} \left[\log \frac{\exp(U(h_{T}, \theta_{0}))}{\frac{1}{L+1} \sum_{i=0}^{L} \exp(U(h_{T}, \theta_{i}))} \right]$$

Then, $\mathcal{I}_T(\pi) \geq \mathcal{L}_T^{NCE}(\pi, U; L)$ for any U and $L \geq 1$. Furthermore, the optimal critic $U_{NCE}^*(h_T, \theta) = \log p(h_T \mid \theta, \pi) + c(h_T)$, where $c(h_T)$ is any arbitrary function depending only on the history, recovers the sPCE information gain bound in Ivanova et al. (2021). The inequality is tight in the limit as $l \to \infty$ for this optimal critic.

While Ivanova et al. (2021) assume deterministic policies, their proof of Proposition 3 only utilizes policy determinism by invoking Proposition 1 from Ivanova et al. (2021). Since we already showed how to adapt Proposition 1 from Ivanova et al. (2021) for stochastic policies, Proposition 3 applies to stochastic (as well as deterministic) policies without any further adaptation needed.

A.4. Showing the Markovian Property for the MDP Underlying the BOED POMDP

Consider the POMDP defined for the BOED problem in Section 4.1. In this section, we show that conditioned on this POMDP's underlying states, the transition dynamics and rewards are both Markovian.

To be Markovian, the states, actions, and rewards of the underlying MDP must satisfy the following property (Sutton & Barto, 2018):

$$p(s_{t+1}, r_{t+1} \mid s_0, \dots, s_t, a_0, \dots, a_t) = p(s_{t+1}, r_{t+1} \mid s_t, a_t).$$
(13)

This holds because the current state, $s_t = h_t$, includes full information about all previous states h_i for i < t, as well as all actions $a_i = \xi_{i+1}$ for i < t:

$$p(s_{t+1}, r_{t+1} \mid s_0, \dots, s_t, a_0, \dots, a_t) = p(h_{t+1}, \theta_{0:L}, r_{t+1} \mid h_{0:t}, \xi_{1:t+1}, \theta_{0:L})$$

= $p(h_{t+1}, \theta_{0:L}, r_{t+1} \mid h_t, \xi_{t+1}, \theta_{0:L})$
= $p(s_{t+1}, r_{t+1} \mid s_t, a_t).$

A.5. The Dense Reward Signal Approximates the Marginal Expected Information Gain Values

Recall that the dense reward is defined as follows:

$$r(s_t, a_t) = g(h_{t+1}, U_{\psi}; L) - g(h_t, U_{\psi}; L).$$
(14)

Firstly, as noted in Section 4.2, the sum of dense rewards over a given trajectory is equal to the total reward under the sparse reward formulation:

$$\sum_{t=0}^{T-1} r(s_t, a_t) = \sum_{t=1}^{T} \left[g(h_t, U_{\psi}; L) - g(h_{t-1}, U_{\psi}; L) \right] = g(h_T, U_{\psi}; L),$$
(15)

where we collapse the telescoping sum and use that $g(h_0, U_{\psi}; L) := 0$, which holds by definition. The value $g(h_T, U_{\psi}; L)$ is the reward assigned in the last step of the episode under the sparse reward.

Next, we aim to interpret the individual rewards $r(s_t, a_t)$. By Proposition A.1 and Proposition A.2, we have the following relationship between the InfoNCE bound and the mutual information:

$$\mathbb{E}_{p(\theta_{0:L})p(h_T\mid\theta_{0,\pi})}[g(h_T, U_{\psi}; L)] = \mathcal{L}_T^{NCE}(\pi, U_{\psi}; L) \le \mathcal{I}_T(\pi) = I(\theta; h_T \mid \pi), \tag{16}$$

where the inequality is tight as U_{ψ} approaches the optimal critic and $L \to \infty$.

We argue that in the limit as U_{ψ} approaches the optimal critic and $L \to \infty$, the dense rewards $r(s_t, a_t)$ in (14) approach the marginal information gains in expectation:

Proposition A.3. Let $r(s_t, a_t) := g(h_{t+1}, U_{\psi}; L) - g(h_t, u_{\psi}; L)$. Then, in the limit as U_{ψ} approaches the optimal critic and $L \to \infty$, $\mathbb{E}_{p(\theta_{0:L})p(h_{t+1}|\pi,\theta_0)}[r(s_t, a_t)] \to I(\theta; h_{t+1} \mid \pi) - I(\theta; h_t \mid \pi) = I(\theta; h_{t+1} \mid \pi, h_t)$, which is the marginal expected information gain from time t to time t + 1.

Proof. We prove the result by induction. First, consider the base case in which T = 1. In this case, (16) implies that:

$$\mathbb{E}_{p(\theta_{0:L})p(h_{1}|\theta_{0},\pi)}[r(s_{0},a_{0})] \stackrel{(a)}{=} \mathbb{E}_{p(\theta_{0:L})p(h_{1}|\theta_{0},\pi)}[g(h_{1},U_{\psi};L) - g(h_{0},U_{\psi};L)]$$

$$\stackrel{(b)}{=} \mathbb{E}_{p(\theta_{0:L})p(h_{1}|\theta_{0},\pi)}[g(h_{1},U_{\psi};L)] \stackrel{(c)}{\leq} I(\theta;h_{1} \mid \pi),$$

where (a) uses the definition of the reward, (b) uses that $g(h_0, u_{\psi}; L) = 0$, and (c) applies (16). Since the inequality is tight in the limit as U_{ψ} approaches the optimal critic and $L \to \infty$:

$$\mathbb{E}_{p(\theta_{0:L})p(h_1|\theta_0,\pi)}[r(s_0,a_0)] \to I(\theta;h_1 \mid \pi) = I(\theta;h_1 \mid \pi,h_0)$$

in this limit.

Next, for T = 2, we apply (15) and (16) to obtain:

$$\mathbb{E}_{p(\theta_{0:L})p(h_2|\theta_0,\pi)}[r(s_0,a_0) + r(s_1,a_1)] = \mathbb{E}_{p(\theta_{0:L})p(h_1|\theta_0,\pi)}[r(s_0,a_0)] + \mathbb{E}_{p(\theta_{0:L})p(h_2|\theta_0,\pi)}[r(s_1,a_1)] \\ = \mathbb{E}_{p(\theta_{0:L})p(h_2|\theta_0,\pi)}[g(h_2,U_{\psi};L)] \le I(\theta;h_2 \mid \pi).$$

In the limit as U_{ψ} approaches the optimal critic and $L \to \infty$, the inequality is tight, and furthermore, invoking the T = 1 case above, the expectation of $r(s_0, a_0)$ approaches $I(\theta; h_1 \mid \pi, h_0)$. Therefore, in the limit:

$$\mathbb{E}_{p(\theta_{0:L})p(h_2\mid\theta_0,\pi)}[r(s_1,a_1)] \to I(\theta;h_2\mid\pi) - I(\theta;h_1\mid\pi) \stackrel{(a)}{=} I(\theta;h_2\mid\pi,h_1),$$

where (a) holds by the chain rule for mutual information.

Next, we assume that for some T = k, $\mathbb{E}_{p(\theta_{0:L})p(h_{t+1}|\theta_0,\pi)}[r(s_t, a_t)]$ approaches $I(\theta; h_{t+1} \mid \pi, h_t)$ in the limit for each $t \in \{0, \ldots, k-2\}$.

By (15) and (16):

$$\mathbb{E}_{p(\theta_{0:L})p(h_k|\theta_0,\pi)}\left[\sum_{t=0}^{k-1} r(s_t, a_t)\right] = \mathbb{E}_{p(\theta_{0:L})p(h_k|\theta_0,\pi)}[g(h_k, U_{\psi}; L)] \le I(\theta; h_k \mid \pi),$$

where the inequality is tight in the limit.

By the induction hypothesis, the left-hand side approaches the following in the limit:

$$\mathbb{E}_{p(\theta_{0:L})p(h_{k}|\theta_{0},\pi)} \left[\sum_{t=0}^{k-1} r(s_{t},a_{t}) \right] = \sum_{t=0}^{k-1} \mathbb{E}_{p(\theta_{0:L})p(h_{t+1}|\theta_{0},\pi)} \left[r(s_{t},a_{t}) \right] \\ \rightarrow \sum_{t=0}^{k-2} I(\theta;h_{t+1} \mid \pi,h_{t}) + \mathbb{E}_{p(\theta_{0:L})p(h_{k}|\theta_{0},\pi)} \left[r(s_{k-1},a_{k-1}) \right].$$
(17)

Thus, the expression in (17) must be equal to $I(\theta; h_k \mid \pi)$ in the limit, and so:

$$\mathbb{E}_{p(\theta_{0:L})p(h_{k}|\theta_{0},\pi)}[r(s_{k-1},a_{k-1})] \to I(\theta;h_{k}\mid\pi) - \sum_{t=0}^{k-2} I(\theta;h_{t+1}\mid\pi,h_{t})$$
$$\stackrel{(a)}{=} I(\theta;h_{k}\mid\pi) - I(\theta;h_{k-1}\mid\pi) \stackrel{(b)}{=} I(\theta;h_{k}\mid\pi,h_{k-1}),$$

in the limit as U_{ψ} approaches the optimal critic and $L \to \infty$, as desired, where (a) and (b) both hold by the chain rule for mutual information.

B. Experiment Details

For all experiments, the policy and Q-networks are both 2 layers each with a hidden dimension of 256. To stabilize training, we borrow from RL literature learn two critic networks U_{ψ} and U_{ψ}^{target} . The critic U_{ψ} is trained on batches from the current rollout, and the "target" critic U_{ψ}^{target} is updated with $\tau = 0.005$. The reward is calculated using the target critic U_{ψ}^{target} . We observe that this provided a far more stable learning rate and reduced policy collapse. Finally, we remark that while the sparse and dense reward formulations are sum to the same value with the discount factor $\gamma = 1$, we find that setting $\gamma < 1$ provided for more stable training.

Table 3. Training Hyperparameters							
Parameter	Location Finding	SIR	Cartpole				
Learning Rate	3×10^{-4}	3×10^{-4}	3×10^{-4}				
Initial Random Timesteps	10^{4}	10^{4}	10^{4}				
Batch Size	256	256	256				
Hidden Layer Size	256	256	256				
# Hidden Layers	2	2	2				
# Updates Per Timestep	10	8	8				
Policy Update Frequency	2	2	2				
Policy Update Noise	0.2	0.2	0.2				
Exploration noise	0.1	0.1	0.1				
γ	0.99	0.99	0.99				
τ	5×10^{-3}	5×10^{-3}	5×10^{-3}				
Policy Noise	0.2	0.2	0.2				
# Parallel Environments	4096	512	2048				
Critic History Encoder $E_{\psi_h}(h_t)$	Attention	LSTM	LSTM				
Critic Learning Rate	$[1 \times 10^{-4}, 5 \times 10^{-4}]$	$3 imes 10^{-4}$	3×10^{-4}				