Dynamic Group Transformer: A General Vision Transformer Backbone with Dynamic Group Attention

Kai Liu^{1*†}, **Tianyi Wu**^{2,3*}, **Cong Liu**¹, **Guodong Guo**^{2,3‡}

¹Sun Yat-sen University, Guangzhou, China

²Institute of Deep Learning, Baidu Research, Beijing, China

³National Engineering Laboratory for Deep Learning Technology and Application, Beijing, China liuk95@mail2.sysu.edu.cn, liucong3@mail.sysu.edu.cn, {wutianyi01, guoguodong01}@baidu.com

Abstract

Recently, Transformers have shown promising performance in various vision tasks. To reduce the quadratic computation complexity caused by each query attending to all keys/values, various methods have constrained the range of attention within local regions, where each query only attends to keys/values within a hand-crafted window. However, these hand-crafted window partition mechanisms are data-agnostic and ignore their input content, so it is likely that one query maybe attends to irrelevant keys/values. To address this issue, we propose a Dynamic Group Attention (DG-Attention), which dynamically divides all queries into multiple groups and selects the most relevant keys/values for each group. Our DG-Attention can flexibly model more relevant dependencies without any spatial constraint that is used in hand-crafted window based attention. Built on the DG-Attention, we develop a general vision transformer backbone named Dynamic Group Transformer (DGT). Extensive experiments show that our models can outperform the state-of-theart methods on multiple common vision tasks, including image classification, semantic segmentation, object detection, and instance segmentation.

1 Introduction

Recently, Transformer has shown a great potential for various vision tasks [Dosovitskiy et al., 2020; Touvron et al., 2020; Liu et al., 2021b; Dong et al., 2021]. The pioneer Vision Transformer [Dosovitskiy et al., 2020] (ViT) stacked multiple Transformer blocks to process non-overlapping image patch (i.e., visual token) sequences for image classification. However, the global self-attention in Transformer makes each query attend to all keys, which has the quadratic complexity to sequence length, and results in expensive computation costs and memory usage, especially for high-resolution images.

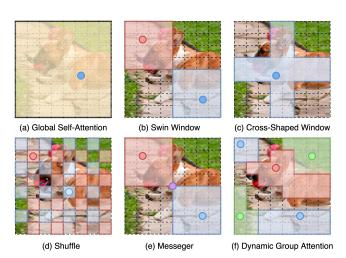


Figure 1: Illustrate our Dynamic Group Attention in comparison with other attention mechanisms in Transformer backbones. (a) Global self-attention, each query attends to all keys/values. (b) \sim (e) Window-based attentions, each query attends to keys/values within a fixed window. (d) Dynamic group attention, all queries are dynamically divided into several groups, and each query attends to relevant keys/values only.

To improve the efficiency of the global self-attention, the state-of-the-art methods [Liu et al., 2021b; Huang et al., 2021; Dong et al., 2021; Fang et al., 2021] focused on how to divide the global image into multiple local regions (or windows). Each query only attends to a few keys within the manually designed local regions (windows). For example, Swin Transformer [Liu et al., 2021b] computed the self-attention within each local window and employed a shifted mechanism to make cross-window connections (Figure 1 (b)). Different from Swin Transformer, CSwin [Dong et al., 2021] proposed cross-shaped window self-attention for computing attention in the horizontal and vertical stripes in parallel that form a cross-shaped window (Figure 1 (c)). Shuffle Transformer [Huang et al., 2021] presented a spatial shuffle operation to make information flow across windows (Figure 1 (d)). MSG-Transformer [Fang et al., 2021] proposed to compute attention in local regular windows, and used additional MSG tokens to get connections between them (Figure 1 (e)). These window-based methods achieved excellent performances and

^{*}Equal contribution

[†]Interns at the Institute of Deep Learning, Baidu Research

[‡]Corresponding author

were superior to the CNN counterparts, however, they rely on hand-crafted window partition mechanisms. Furthermore, these partition methods are data-agnostic and ignore the input content, as a result, it is likely that one query maybe attends to irrelevant keys/values.

To address the issues mentioned above, a good idea is to dynamically select relevant keys/values for each query. However, it leads to unreasonably high memory usage and computation complexity. We propose dynamic group attention (DG-Attention), which dynamically divides all queries into multiple groups and selects the most relevant keys/values for each group. Specifically, the input visual tokens (or feature vectors) are divided adaptively into multiple groups according to their similarity to all cluster centroids. Therefore, such a partition mechanism is adaptive to input images. Then, we use the cluster centroid of each group to select the most relevant keys/values subset from the whole keys/values set, and the self-attention is conducted within each group. It enables our model to focus on relevant keys/values without any spatial constraint. And also, through the dynamic grouping, our DG-Attention does not cause a high memory usage or large computation cost. For example, as shown in Figure 1 (f), the red point (query) can attend to its relevant region denoted with red solid line boundaries, and the blue point can attend to the regions with blue solid line boundaries. Benefiting from the data-dependent and flexible group mechanism, our DG-Attention shows superiority to the other window-based selfattention illustrated in Figure 1.

Based on the proposed DG-Attention, we design a general vision transformer backbone for image classification, named Dynamic Group Transformer (DGT). We scale our approach up to get a family of models, including DGT-T (24M), DGT-S (52M), and DGT-B (90M). They achieve significantly a better performance than previous methods. Our DGT-T can achieve Top-1 classification accuracy of 83.8% on ImageNet-1k, 50.2% mIoU on ADE20K for semantic segmentation, 47.7% box mAP for object detection, and 43.0% mask mAP on COCO for instance segmentation, outperforming the state-of-the-art methods. Furthermore, our largest variant DGT-B is also superior to the previous methods, achieving 85.0% Top-1 accuracy on ImageNet-1K, 51.2% mIoU on ADE20K, 49.1% box mAP, and 44.1% mask mAP on COCO dataset.

2 Related Work

This section briefly reviews related works, including improving efficiency and enhancing inductive bias for Vision Transformer.

Improving Efficiency for Vision Transformer. There are two main categories of methods to reduce the computation demand for Vision Transformer. (1) Pruning Token. It aims to remove redundant tokens and reduce the number of tokens entering into attention modules to save the computation demand. For example, DynamicViT [Rao et al., 2021] pruned tokens in each layer with Gumbel softmax. IA-Red [Pan et al., 2021] used reinforcement Learning to achieve a similar effect. Such methods achieved good performances on image classification, but they are not friendly enough for downstream dense prediction tasks. (2) Designing efficient

attention mechanisms. Such methods mainly explored how to make each query attend to partial keys/values for reducing the computational cost. PVT [Wang et al., 2021a] directly downsampled the keys and values in each block. Swin transformer [Liu et al., 2021b] divided all queries/keys/values into multiple windows and computed the self-attention within each local window. Similarly, CSwin transformer [Dong et al., 2021] expanded the window into a cross-shaped window. MSG-Transformer [Fang et al., 2021] used additional MSG tokens to make connections between windows. Different from these methods that employed pre-designed, hand-crafted window partition mechanisms, our method dynamically divides all queries into multiple groups and selects the most relevant keys/values for each group.

Enhancing Inductive Bias for Vision Transformer. Vision transformers have shown successes in various computer vision tasks, due to their ability to model long-range dependencies within an image. However, recent works also showed that inductive bias could be incorporated for vision transformers. CPE [Chu et al., 2021b] used convolution layers to generate the conditional position encoding. CVT [Wu et al., 2021] employed convolution layers to generate the queries, keys and values. CMT [Guo et al., 2021] also incorporated the convolution layers into the FFN.

3 Method

In this section, we first introduce our Dynamic Group attention (DG-Attention). Then, we present the composition of the Dynamic Group Transformer Block. Finally, we describe the overall architecture and variant configurations of our Dynamic Group Transformer (DGT) backbone.

3.1 Dynamic Group Attention

To make each query attend to relevant keys/values, we propose a Dynamic Group Attention (DG-Attention). It dynamically divides all queries into multiple groups and selects the most relevant keys/values for each group to compute the self-attention. As shown in Figure 2(c), given an input feature map $X \in \mathcal{R}^{H \times W \times C}$ (C is the channel number, H and W denotes the height and width, respectively), we first get query embeddings $\{X_Q^i\}_{i=1}^L$, key embeddings $\{X_K^i\}_{i=1}^L$, and value embeddings $\{X_Q^i\}_{i=1}^L$, where $L = H \times W$. For simplicity, we assume there is only one head in the DG-Attention. It's easy to expand to the multi-head situation where each head has its queries, keys, values, and cluster centroids. Then, we use k-means clustering algorithm to dynamically divide all queries into G different query groups (clusters) $X_Q = \{X_{Q_j} | X_{Q_j} \in \mathcal{R}^{N_j \times C}\}_{j=1}^G$, where j is the group index and N_j is the number of queries in the j^{th} group. Meanwhile, we use $top{-}k$ operations to find the k most relevant keys and values for each query group, which are denoted as $X_K = \{X_{K_j} | X_{K_j} \in \mathcal{R}^{k \times C}\}_{j=1}^G$ and $X_V = \{X_{V_j} | X_{V_j} \in \mathcal{R}^{k \times C}\}_{j=1}^G$, respectively.

Specifically, for the j^{th} query group, we compute the dot product between its cluster centroid e_j and all keys $\{X_K^i\}_{i=1}^L$, and then select the k most relevant elements according to the

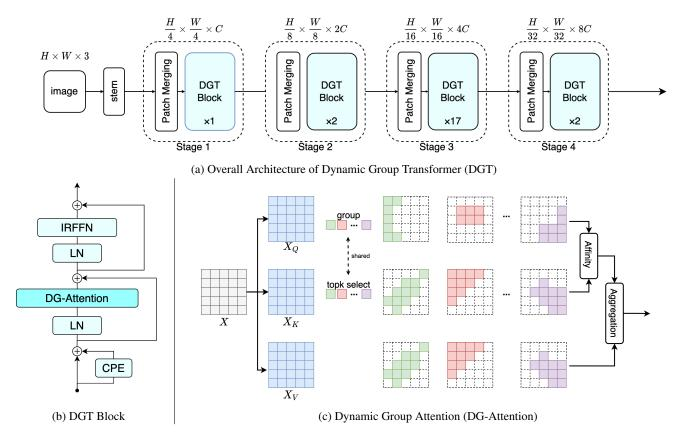


Figure 2: (a) The overall architecture of our Dynamic Group Transformer. (b) The composition of each block. (c) Illustration of our DG-Attention. It can dynamically divides all queries into multiple groups and selects the most relevant keys/values for each group.

dot product sorting, which can be formulated as follow:

$$id_{j} = Top\text{-}k(e_{j}, \{X_{K}^{i}\}_{i=1}^{L}) \in \{1, ..., L\}^{k},$$

$$X_{K_{j}} = \{X_{K}^{i} | i \in id_{j}\} \in \mathcal{R}^{k \times C},$$

$$X_{V_{i}} = \{X_{V}^{i} | i \in id_{j}\} \in \mathcal{R}^{k \times C},$$
(1)

where Top-k is the function that returns the indices of top k values, and id_j is an index vector. Then, the self-attention is conducted within each group:

$$Y_j = SA(X_{Q_j}, X_{K_j}, X_{V_j}) \in \mathcal{R}^{N_j \times C}, \tag{2}$$

where SA denotes the Self-Attention, Y_j is the updated output of the j^{th} query group. Finally, $\{Y_j\}_{j=1}^G$ are scattered into the output $Y \in \mathcal{R}^{L \times C}$ according to their original spatial position indexes.

As each group has a different number of queries, this algorithm cannot be implemented using the general matrix multiplication. We implement this algorithm using CUDA, and the detail can be found in the supplementary material.

To make the training stable, we update the cluster centroids with exponential moving average after each iteration. Specifically, for the j^{th} cluster centroid, we compute the current cluster centroid as follow:

$$e_j' = \frac{1}{N_j} \sum_i Norm(X_{Q_j}^i). \tag{3}$$

Then, we update the cluster centroid as below:

$$e_j = Norm(\tau \times e_j + (1 - \tau) \times e'_j), \tag{4}$$

where τ is a hyper-parameter to control the update speed. We empirically set τ to $0.1 \times lr$, where lr is the learning rate.

Computation Complexity Analysis

We analyze the computation complexity of our DG-Attention and the global self-attention to further reveal the efficiency of our method. Here, we only consider the process of computing the attention maps and weighted sums of values for clarity. Given input features of size $L \times C$, the global self-attention has a computational complexity of

$$\Omega_{Global} = 2L^2C. \tag{5}$$

In DG-Attention, each query only attends to k keys, so the basic computation complexity of DG-Attention is 2kLC. Besides, grouping queries and selecting the most significant k keys require an additional computation cost of 2LGC + kGlogL. Therefore, the total computation complexity of our DG-Attention is

$$\Omega_{DG-Attention} = 2kLC + 2LGC + kGlogL$$
 (6)

The ratio of the computation complexity of our DG-

Attention and Global self-attention is:

$$\begin{split} \frac{\Omega_{DG\text{-}Attention}}{\Omega_{Global}} &= \frac{2kLC + 2LGC + kGlogL}{2L^2C} \\ &= \frac{k}{L} + \frac{G}{L} + \frac{kGlogL}{2L^2C} < 1 \end{split} \tag{7}$$

where L is larger than G and k. For high-resolution inputs, the ratio $\frac{\Omega_{DG-Attention}}{\Omega_{Global}} << 1$. Typically, for the ImageNet classification task, k is set to 98 for the first three stages, while the corresponding L is 3136, 784, and 196. Thus, the ratio is 0.05, 0.19, and 0.75 for DGT-T. Besides, k is independent of the shapes of the parameters in our models, so we can adjust k to balance the performance and computation efficiency.

3.2 Dynamic Group Transformer Block

The Dynamic Group Transformer block is shown in Figure 2(b). It first employs the widely-used conditional position embeddings (CPE) [Chu et al., 2021b] to generate the positional information. Then, DG-Attention is applied to model spatial relevant dependencies flexibly and dynamically. Last, IRFFN (Inverted Residual Feed-forward Network) [Guo et al., 2021] further is employed to capture local dependencies. The forward process of the l^{th} block can be formulated as follows:

$$\tilde{X}^{l} = X^{l-1} + CPE(X^{l-1}),$$
 (8)

$$\hat{X}^{l} = \tilde{X}^{l} + DG\text{-}Attention(LN(\tilde{X}^{l})), \tag{9}$$

$$X^{l} = \hat{X}^{l} + IRFFN(LN(\hat{X}^{l})), \tag{10}$$

where $LN(\cdot)$ denotes Layer Normalization, X^l and X^{l-1} are the output of the l^{th} and l- 1^{th} block, respectively.

3.3 Overall Architecture and Variants

Our Dynamic Group Transformer (DGT) consists of a convolutional stem, four hierarchical stages, and a classifier head, as shown in Figure 2 (a). The stem is designed to extract local dependency, similar to [Guo $et\ al.$, 2021], which consists of one 3×3 convolution layer with stride = 2 and two 3×3 convolution layers with stride = 1. After the stem, each stage contains a patch merging layer and multiple transformer blocks. The first three stages use the DGT block, and the last stage applies global self-attention (GSA) block, which is achieved by replacing the DG-Attention with global self-attention in DGT block. We decrease the number of tokens and double the channel dimension by using a 3×3 convolutional layer with stride = 2 before each stage to produce a hierarchical representation. The final classifier head consists of two linear layers.

Finally, we design three different variants, including DGT-Tiny (DGT-T), DGT-Small (DGT-S), and DGT-Base (DGT-B), whose detailed configurations are shown in Table 1. For all variants, the number of blocks in each stage is fixed with [1,2,17,2]. In each DGT block, the expand ratios of IRFFN are set to 4, the number of groups G is 48. The number of selected keys/values k is 98 for image classification on ImageNet [Deng $et\ al.$, 2009]. The main differences among all variants are the channel dimension and the number of heads

Stage/Stride	Layer	DGT-T	DGT-S	DGT-B
Stride=2	Stem	$3 \times 3, 32, s = 2$ $[3 \times 3, 32] \times 2$	$3 \times 3, 48, s = 2$ $[3 \times 3, 48] \times 2$	$3 \times 3, 64, s = 2$ $[3 \times 3, 64] \times 2$
	Patch Merge	$3 \times 3, 64, s=2$	3 × 3, 96, s=2	3 × 3, 128, s=2
Stage 1 Stride=4	DGT Block	$\begin{bmatrix} H_1 = 2 \\ G_1 = 48 \\ k_1 = 98 \\ R_1 = 4 \end{bmatrix} \times 1$	$\begin{bmatrix} H_1 = 3 \\ G_1 = 48 \\ k_1 = 98 \\ R_1 = 4 \end{bmatrix} \times 1$	$\begin{bmatrix} H_1 = 4 \\ G_1 = 48 \\ k_1 = 98 \\ R_1 = 4 \end{bmatrix} \times 1$
	Patch Merge	3 × 3, 128, s=2	3 × 3, 192, s=2	3 × 3, 256, s=2
Stage 2 Stride=8	DGT Block	$\begin{bmatrix} H_2 = 4 \\ G_2 = 48 \\ k_2 = 98 \\ R_2 = 4 \end{bmatrix} \times 2$	$\begin{bmatrix} H_2=6 \\ G_2=48 \\ k_2=98 \\ R_2=4 \end{bmatrix} \times 2$	$\begin{bmatrix} H_2=8 \\ G_2=48 \\ k_2=98 \\ R_2=4 \end{bmatrix} \times 2$
	Patch Merge	$3 \times 3, 256, s=2$	3 × 3, 384, s=2	3 × 3, 512, s=2
Stage 3 Stride=16	DGT Block	$\begin{bmatrix} H_3 = 8 \\ G_3 = 48 \\ k_3 = 98 \\ R_3 = 4 \end{bmatrix} \times 17$	$\begin{bmatrix} H_3 = 12 \\ G_3 = 48 \\ k_3 = 98 \\ R_3 = 4 \end{bmatrix} \times 17$	$\begin{bmatrix} H_3 = 16 \\ G_3 = 48 \\ k_3 = 98 \\ R_3 = 4 \end{bmatrix} \times 17$
Stage 4	Patch Merge	3 × 3, 512, s=2	3 × 3, 768, s=2	3 × 3, 1024, s=2
Stride=32	GSA Block	$\begin{bmatrix} H_4=16 \\ R_4=4 \end{bmatrix} \times 2$	$\begin{bmatrix} H_4 = 24 \\ R_4 = 4 \end{bmatrix} \times 2$	$\begin{bmatrix} H_4 = 32 \\ R_4 = 4 \end{bmatrix} \times 2$
	FC		$1 \times 1, 1280$	
	Classifier		$1 \times 1,1000$	
Param		24.09 M	51.76 M	90.28 M
Flops	:	4.35 G	9.41 G	16.4 G

Table 1: Detailed configurations of different variants of our DGT. H_i , G_i and k_i represent the number of heads, group, and the selected key/value in DGT block, respectively. R_i is the expand ratio in IRFFN.

in DGT blocks. Besides, to train the model stably, we apply post LayerNorm and cosine attention [Liu *et al.*, 2021a] in DGT-S and DGT-B.

4 Experiments

We first compare our Dynamic Group Transformer (DGT) with the state-of-the-art backbones on ImageNet-1K [Deng et al., 2009] for image classification. To further verify the effectiveness and generalization of our backbone, we perform experiments on ADE20K [Zhou et al., 2017] for semantic segmentation, COCO [Lin et al., 2014] for object detection and instance segmentation. Finally, we analyze the key design of our Dynamic Group Transformer.

4.1 Image Classification on ImageNet-1K

We conduct experiments on ImageNet-1K [Deng et al., 2009] dataset, which has 1.28M images in the training set and 50K images in the validation set. Detailed settings are described in the supplementary material.

Results

Table 2 compares the performance of our DGT with the state-of-the-art CNN models and vision transformer backbones on ImageNet-1K validation set. We can see that our DGT variants outperform the state-of-the-art CNN models and vision transformer models when using similar FLOPs. DGT-T achieves 83.8% top-1 accuracy with 4.3G FLOPs and outperforms the CNN models Reg-4G and Efficient B4 by 3.8% and 0.9%, respectively. Meanwhile, our DGT outperforms the advanced Transformer-based backbones, and is +1.6% and +0.8% higher than Swin and CSwin Transformer, respectively, for all variants under the similar model size and FLOPs. For example, our DGT-T can surpass PVT-S, Swin-T, and CSwin-S by 4.0%, 2.5%, and 1.1%, respectively. Our

Method	Param.	FLOPs	Top-1
DeiT-S [Touvron et al., 2020]	22M	4.6G	79.8
PVT-S [Wang et al., 2021a]	25M	3.8G	79.8
Reg-4G [Radosavovic et al., 2020]	21M	4.0G	80.0
Swin-T [Liu et al., 2021b]	29M	4.5G	81.3
CPVT-S [Chu et al., 2021b]	23M	4.6G	81.5
CvT-13 [Wu et al., 2021]	20M	4.5G	81.6
ViL-S [Zhang <i>et al.</i> , 2021]	25M	4.9G	82.0
CSWin-T [Dong et al., 2021]	23M	4.3G	82.7
Eff-B4* [Tan and Le, 2019]	19M	4.2G	82.9
CMT-S [Guo et al., 2021]	25M	4.0G	83.5
DGT-T (ours)	24M	4.3G	83.8
PVT-M [Wang et al., 2021a]	44M	6.7G	81.2
PVT-L [Wang et al., 2021a]	61M	9.8G	81.7
Reg-8G [Radosavovic et al., 2020]	39M	8.0G	81.7
CvT-21 [Wu et al., 2021]	32M	7.1G	82.5
Swin-S [Liu et al., 2021b]	50M	8.7G	83.0
Twins-B [Chu et al., 2021a]	56M	8.3G	83.2
ViL-M [Zhang <i>et al.</i> , 2021]	40M	8.7G	83.3
CSWin-S [Dong <i>et al.</i> , 2021]	35M	6.9G	83.6
Eff-B5* [Tan and Le, 2019]	30M	9.9G	83.6
DGT-S (ours)	52M	9.4G	84.6
DeiT-B [Touvron et al., 2020]	87M	17.5G	81.8
CPVT-B [Chu et al., 2021b]	88M	17.6G	82.3
Reg-16G [Radosavovic et al., 2020]	84M	16.0G	82.9
ViL-B [Zhang <i>et al.</i> , 2021]	56M	13.4G	83.2
Swin-B [Liu <i>et al.</i> , 2021b]	88M	15.4G	83.3
Twins-L [Chu et al., 2021a]	99M	14.8G	83.7
Eff-B6* [Tan and Le, 2019]	43M	19.0G	84.0
CSWin-B [Dong <i>et al.</i> , 2021]	78M	15.0G	84.2
DGT-B (ours)	90M	16.4G	85.0

Table 2: Comparison with the state-of-the-art models, trained with 224×224 on ImageNet-1K Classification.

DGT-B can outperform Swin-B and CSwin-B by 1.7% and 0.8%, respectively. These results demonstrate the effectiveness and efficiency of our approach.

4.2 Semantic Segmentation on ADE20K

To demonstrate the superiority of our Dynamic Group Transformer for semantic segmentation. We conduct experiments on ADE20K with the widely-used UperNet [Xiao *et al.*, 2018] framework for fair comparisons to other backbones. Detailed implementation can be found in the supplementary material.

Results

Table 3 shows the comparisons of UperNet [Xiao et al., 2018] with various advanced Transformer backbones on ADE20K validation set. We report both single-scale (SS) mIoU and multi-scale (MS) mIoU for a cleaner comparison. Our DGT variants outperforms the state-of-the-art methods consistently. Specifically, our DGT-T achieves 50.2% mIoU with single scale testing, outperforming the Swin-T and CrossFormer-S by 5.7% and 2.6%. Our DGT-S outperforms Swin-S and CrossFormer-B by 3.2% and 0.9% SS mIoU. Besides, our DGT-B achieves 51.2%/51.8% SS/MS mIoU, outperforming the Swin-B and CrossFormer-L by 3.1%/2.1% and 0.7%/0.4%. These results demonstrate the advantages of our Dynamic Group Transformer for semantic segmentation.

Backbone	Prams (M)	FLOPs (G)	mIoU SS/MS
TwinsP-S [Chu et al., 2021a]	54.6	919	46.2/47.5
Twins-S [Chu et al., 2021a]	54.4	901	46.2/47.1
Swin-T [Liu et al., 2021b]	59.9	945	44.5/45.8
CrossFormer-S [Wang et al., 2021b]	62.3	980	47.6/48.4
DGT-T (ours)	52.5	954	50.2/50.8
Res101 [He et al., 2016]	86.0	1029	-/44.9
TwinsP-B [Chu et al., 2021a]	74.3	977	47.1/48.4
Twins-B [Chu et al., 2021a]	88.5	1020	47.7/48.9
Swin-S [Liu et al., 2021b]	81.3	1038	47.6/49.5
CrossFormer-B [Wang et al., 2021b]	83.6	1090	49.7/50.6
DGT-S (ours)	81.9	1074	50.8/51.6
TwinsP-L [Chu et al., 2021a]	91.5	1041	48.6/49.8
Twins-L [Chu et al., 2021a]	133.0	1164	48.8/50.2
Swin-B [Liu et al., 2021b]	121.0	1188	48.1/49.7
CrossFormer-L [Wang et al., 2021b]	125.5	1244	50.5/51.4
DGT-B (ours)	122.2	1234	51.2/51.8

Table 3: Comparison with different backbones on ADE20K. FLOPs are calculated with the resolution of 512×2048.

4.3 Object Detection and Instance Segmentation on COCO

We further evaluate our DGT backbone on COCO [Lin et al., 2014] dataset for object detection and instance segmentation. Following previous works [Liu et al., 2021b; Dong et al., 2021], we utilize Mask R-CNN [He et al., 2017] framework under 1x schedule. More details are provided in the supplementary material.

Results

The results on COCO dataset are shown in Table 4(a). All DGT variants outperform the state-of-the-art vision transformer backbones under similar FLOPs. Specifically, for object detection, our DGT-T, DGT-S, and DGT-B can achieve 47.7%, 48.4% and 49.1% box AP, which surpass Swin by 5.5%, 3.6%, and 2.2%, respectively. For instance segmentation, our DGT-T, DGT-S, and DGT-B are 3.9%, 2.6%, and 1.8% mask AP higher than the Swin. Besides, DGT-T outperforms CrossFormer-S by 2.3% bos AP on object detection and 1.6% mask AP on instance segmentation. DGT-S outperforms CrossFormer-B by 1.2% box AP on object detection and 0.8% mask AP on instance segmentation.

4.4 Ablation Studies

We conduct ablation studies for the key designs of our methods on the image classification task. All experiments are performed with the Tiny variant under the same training settings.

Effect of Hyper-parameters G and k

First, we validate the effect of the hyper-parameters G and k. G is the number of groups. A small G causes the queries in a group to be very different, so the selected keys cannot suit all queries. k determines how many keys each query attends to. There will be too much information loss if k is too small. The default setting of our model on ImageNet is G=48 and k=98. We compare the default setting with halving G from 48 to 24 and halving K from 98 to 49.

The results are shown in Table 4(b). Decreasing G or k leads to a poorer performance. Halving G and k decrease the top-1 accuracy by 0.2% and 0.1%, respectively. We can balance the performance and efficiency by adjusting G and k.




Figure 3: Visualizations of some query and keys groups. Each dashed box contains a query group and its corresponding keys group. It can be seen that our method can flexibly model relevant dependencies without any spatial constraint.

Backbone	Params (M)	FLOPS (G)	AP ^b	$\mathrm{AP_{50}^b}$	$\mathrm{AP^{b}_{75}}$	AP^{m}	AP_{50}^{m}	AP_{75}^{m}
Res50 [He et al., 2016]	44	260	38.0	58.6	41.4	34.4	55.1	36.7
PVT-S [Wang et al., 2021a]	44	245	40.4	62.9	43.8	37.8	60.1	40.3
ViL-S [Zhang et al., 2021]	45	218	44.9	67.1	49.3	41.0	64.2	44.1
TwinsP-S [Chu et al., 2021a]	44	245	42.9	65.8	47.1	40.0	62.7	42.9
Twins-S [Chu et al., 2021a]	44	228	43.4	66.0	47.3	40.3	63.2	43.4
Swin-T [Liu et al., 2021b]	48	264	42.2	64.6	46.2	39.1	61.6	42.0
CrossFormer-S [Wang et al., 2021b]	50	301	45.4	68.0	49.7	41.4	64.8	44.6
DGT-T (ours)	42	272	47.7	69.8	52.2	43.0	66.9	46.4
Res101 [He et al., 2016]	63	336	40.4	61.1	44.2	36.4	57.7	38.8
X101-32 [Xie et al., 2017]	63	340	41.9	62.5	45.9	37.5	59.4	40.2
PVT-M [Wang et al., 2021a]	64	302	42.0	64.4	45.6	39.0	61.6	42.1
ViL-M [Zhang et al., 2021]	60	261	43.4			39.7		
TwinsP-B [Chu et al., 2021a]	64	302	44.6	66.7	48.9	40.9	63.8	44.2
Twins-B [Chu et al., 2021a]	76	340	45.2	67.6	49.3	41.5	64.5	44.8
Swin-S [Liu et al., 2021b]	69	354	44.8	66.6	48.9	40.9	63.4	44.2
CrossFormer-B [Wang et al., 2021b]	72	408	47.2	69.9	51.8	42.7	66.6	46.2
DGT-S (ours)	70	386	48.4	70.7	53.2	43.5	67.6	47.0
X101-64 [Xie et al., 2017]	101	493	42.8	63.8	47.3	38.4	60.6	41.3
PVT-L [Wang et al., 2021a]	81	364	42.9	65.0	46.6	39.5	61.9	42.5
ViL-B [Zhang et al., 2021]	76	365	45.1			41.0		
TwinsP-L [Chu et al., 2021a]	81	364	45.4			41.5		
Twins-L [Chu et al., 2021a]	111	474	45.9			41.6		
Swin-B [Liu et al., 2021b]	107	496	46.9			42.3		
DGT-B (ours)	108	540	49.1	70.9	54.1	44.1	68.1	47.6

⁽a) Comparision with different backbones on COCO. Flops are calculated with the resolution of 800×1280 .

Table 4: Experiments on COCO and ablation studies.

6	Conclusion

We have presented an effective dynamic attention mechanism named Dynamic Group Attention (DG-Attention), which dynamically divides input queries into multiple groups and selects relevant keys/values for each group. DG-Attention can model more relevant context dependencies than the previous pre-designed window-based local attention mechanism. Based on the proposed DG-Attention, we have developed a general Vision Transformer backbone, Dynamic Group Transformer (DGT), which can outperform the state-of-theart on ImageNet-1K for image classification. Furthermore, our DGT outperforms the existing Vision Transformer backbones on ADE20K for semantic segmentation, and COCO for object detection and instance segmentation.

Appendix

This appendix provides the detailed experimental settings for classification, semantic segmentation, object detection, and instance segmentation, respectively. Then, we detail the implementation of DG-Attention. Last, we provide more visualization examples on the last page.

Comparison with Related Transformer Blocks

To validate the design of our DGT block, which uses convolution layers to extract local dependency and uses the DG-Attention to extract non-local dependency, we replace our DGT block with other blocks and compare their performance. We select three blocks: Swin block, CSwin block, and CMT block. Swin block and Cswin block use shifted windowbased self-attention and cross-shaped window self-attention, respectively. The results are shown in Figure 4(c). Our DGT block obviously outperforms Swin block, CSwin block and CMT block by 1.0%, 0.8% and 0.4%.

5 Visualization

We visualize the query groups and their corresponding selected keys with an example shown in Figure 3. One can find : 1) different queries prefer to attends to different keys according to their content. These three groups mainly contain the queries of the bird, branches, and background, and they also attend to the keys of the bird, branches, and background, respectively. 2) A query may prefer to attend to a long-range area rather than a short-range local region. These findings show the advantages of our DG-Attention. More visualization examples can be found in the supplementary material.



GTop-1 98 83.6 48 49 83.7 48 98 83.8

Effect of Hyperparameters G and k.

Block	Top-1
Swin block	82.8
CSwin block	83.0
CMT block	83.4
DGT block (ours)	83.8

⁽c) Comparison with different Vision Transformer Blocks.

A Detailed Experiments Setting

For a fair comparison, we follow the experiment settings of previous work [Liu et al., 2021b] on all datasets.

Image Classification on ImageNet-1K

On ImageNet-1k, we train our model for 300 epochs with the AdamW [Loshchilov and Hutter, 2017] optimizer. The weight decay is set to 0.05 for DGT-Tiny and DGT-Small, and 0.1 for DGT-Base. The default batch size is 1024, and the initial learning rate is 0.001. We use cosine learning rate decay and linear warm-up for 20 epochs. Data augmentations include increasing stochastic depth [Huang *et al.*, 2016](0.2 (DGT-Tiny), 0.4 (DGT-Small), and 0.5 (DGT-Base)), randaugment [Cubuk *et al.*, 2019], mixup [Zhang *et al.*, 2017], cutmix [Yun *et al.*, 2019], random erasing [Zhong *et al.*, 2017], and Exponential Moving Average(EMA)[Polyak and Juditsky, 1992]. During the evaluation, the images are first resized to 256×256 and then center-cropped to 224×224 .

Semantic Segmentation on ADE20K

On ADE20k, we use AdamW optimizer, and the weight decay is set to 0.01 for DGT-T and DGT-S, and 0.06 for DGT-B. The initial learning rate is set to 6e-5 with learning rate warmups with 1500 iterations and a linear learning rate decay strategy. We train the model for 160K iterations with batch size of 16 and crop size of 512×512 . The data augmentations include random horizontal flipping, random re-scaling, and random photo-metric distortion. Besides, the number of the selected keys k is set to 512 in our DGT backbones for ADE20k. We report both the single-scale (SS) mIoU and multi-scale (MS) mIoU of all models.

Object Detection & Instance Segmentation on COCO

On COCO, we train our models for 1x schedule with batch size of 16. AdamW [Loshchilov and Hutter, 2017] optimizer is used with weight decay of 0.05 for DGT-T and DGT-S, 0.1 for DGT-B. The learning rate is set to 0.0001 and declines at the 8th and 11th epoch with decay rate 0.1. The stochastic depth rate is set to 0.2, 0.4, and 0.5 for DGT-Tiny, DGT-Small, and DGT-Base, respectively. Besides, the number of the selected keys k is set to 500 in our DGT backbones for COCO.

B Additional Attention Mechanism Comparison

To further evaluate the efficiency of our DG-Attention, we replace the attention module and position encoding in Swin-T and Cswin-T with our DG-attention and CPE encoding. DG-Attention increases the top-1 accuracy by 1.2% and 0.7% for Swin-T and Cswin-T, respectively, as shown in Table 5.

C Implementation of DG-Attention

As dynamic group attention(DG-Attention) cannot be implemented with standard matrix multiplication, we implement a group matrix multiplication using CUDA to implement DG-Attention.

Model	Top-1
Swin-T	81.3
Swin-T+DG-Attention	82.5(+1.2)
Cswin-T	82.7
Cswin-T+DG-Attention	83.4(+0.7)

Table 5: Replacing the attention modules in Swin-T and Cswin-T with DG-Attention. For Swin-T, We set M=49 to keep the same number of keys each query attends to for a fair comparision.

Revisit Dynamic Group Attention

For simplicity, we define the inputs of dynamic group attention are queries, keys, and values. They are denoted by $X_Q \in R^{L \times C}, X_K \in R^{L \times C}, X_V \in R^{L \times C}, L$ is the number of tokens, and C is the dimension of the head. The output is the weighted sum of values, denoted by $Y \in R^{L \times C}$

All queries are divided into G groups using the cluster algorithm in DG-Attention. Different groups may contain a different number of queries. We define i^{th} group have N_i quires. We concat all queries in the group, denoted by $X_{Q_i} \in R^{N_i \times C}$. Its corresponding output is $Y_i \in R^{N_i \times C}$. For each group, we need to select topk keys. k is a constant for all groups. We use $id \in R^{G \times k}$ to denote the index of se-

For each group, we need to select topk keys. k is a constant for all groups. We use $id \in R^{G \times k}$ to denote the index of selected keys. Take i^{th} group as an example, we cat all selected keys according to index $id_i \in R^{1 \times M}$ and get $X_{K_i} \in R^{k \times C}$. We also cat their corresponding values and get $X_{V_i} \in R^{k \times C}$.

For i^{th} group, we will compute the following equation:

$$P_i = X_{Q_i} \times X_{K_i}^T, \tag{11}$$

$$\hat{P}_i = softmax(P_i)/\sqrt{C},\tag{12}$$

$$Y_i = P_i \times X_{V_i},\tag{13}$$

where $P_i \in R^{N_i \times k}$. P_i is the unormalized attention weight of X_{Q_i} , the queries in i^{th} group. It's a part of $P \in R^{L \times C}$, the unormalized attention weight for all queries.

Besides, we need to compute the gradient of the input matrix of equation 11 and 13 as follows:

$$Grad_{X_{O_i}} = Grad_{P_i} \times (X_{K_i}^T)^T,$$
 (14)

$$Grad_{X_{K_i}^T} = X_{Q_i}^T \times Grad_{P_i},$$
 (15)

$$Grad_{P_i} = Grad_{Y_i} \times V_i^T, \tag{16}$$

$$Grad_{X_{V.}} = P_i^T \times Grad_{Y_i},$$
 (17)

where $Grad_{variable}$ indicates the gradient of variable. $Y_i \in R^{N_i \times C}$ is the weighted sums of values for X_{Q_i} . Y_i is a part of $Y \in R^{L \times C}$, which is the weighted sum of values for all queries.

Computing one group is easy, but as each group has different numbers of queries. Therefore, it is difficult to compute all groups at the same time using standard matrix multiplication with CUDA. Refer to standard CUDA implementation of matrix multiplication using CUDA. The group-wise matrix multiplication has four forms. The form 1, 2, 3, 4 are used to solve

¹https://github.com/NVIDIA/cutlass

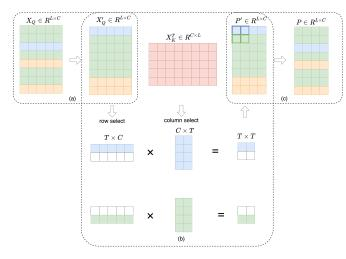


Figure 4: The illustration of computing Equation 11

the group-wise version of the equation 11 and 16, 13 and 14, 15, 17, respectively.

C.1 Form 1

The Form 1 is used to solve the group-wise version of equation 11 and 16. Take the equation 11 as example. The whole process of computing the group-wise version of equation 11 is shown in Figure 4. We solve it in 3 steps.

First, we sort the matrix X_Q according to which group each query belongs. We put the queries in a group to a continuous space and get $X_Q', X_Q' = [X_{Q_1}, X_{Q_2}, ..., X_{Q_G}]$. This process is shown in Figure 4(a).

Then, we use a CUDA block to compute a tile of the result matrix $P \in R^{L \times k}$. and each tile has a shape of $T \times T$. In the process, we need to load the corresponding rows of X_Q and columns of X_K^T into the shared memory. Compared with standard matrix multiplication, our implementation has two key differences. 1), we do not generate X_{K_i} for each group in the global memory to save the global memory resource. We directly pass the matrix X_K^T into the CUDA kernel and extract related columns of $X_{K_i}^T$ into the shared memory for computing. This change lets us save much global memory when increasing the size of G and M. 2), For X_Q' , a tile may be related to several groups which need different X_{K_i} loaded. To address this problem, we solve different groups in order. The unrelated rows of Q' will be set to zero in the shared memory. When writing to the global memory, the masked part also will be ignored. The process is shown as Figure 4(b).

Last, after completing the CUDA kernel, we get $P' \in \mathbb{R}^{L \times C}$. We sort rows of P' into their corresponding position as in X_Q and get the result P.

C.2 Form 2

Form 2 is used to solve the group-wise version of equation 13 and 14. It is similar to Form 1. Take the equation 13 as example.

We first sort P according to the assignment of quires and get P'. Then, we compute the result using CUDA kernel. The

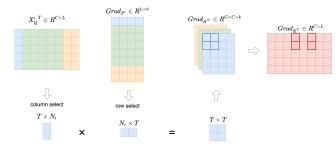


Figure 5: The illustration of computing equation 15

only difference with Form 1 in this step is that we select the rows in X_{V_i} in equation 13 rather than the columns in X_K^T in equation 11. Last, we sort Y', the output of CUDA kernel, to get the output Y.

C.3 Form 3

The Form 3 is used to solve the group-wise version of equation 15. The possess is shown in Figure 5. We concat all X_{K_i} and get $X_K' \in R^{G \times k \times C}$. $Grad_{X_{K_i}^T}$ is got by gathering $Grad_{X_K''}$ corresponding to the key selection position. We assign CUDA blocks according to $Grad_{X_{K''}^T}$ rather than $Grad_{X_{K''}^T}$ for simplicity, where a CUDA block is used to compute a tile of $Grad_{X_{K_i}^T} \in R^{C \times k}$. For each tile, we load the corresponding columns in X_Q^T and rows in $Grad_{P_i}$ into the shared memory to compute the results. However, we do not assign global memory for $Grad_{X_{K''}^T}$ to save the global memory. The columns of $Grad_{K''}^T$ are directly written to $Grad_{K'}^T$ according to the position of the selected keys in the group.

C.4 Form 4

The Form 4 is used to solve equation 17. Form 4 is similar to Form 3. We concat all X_{V_i} and denote it by $X'_{V_i} \in R^{G \times k \times C}$. We assign CUDA blocks according to $Grad_{X'_V}$ rather than $Grad_{X_V}$. We also do not assign the global memory for $Grad_{V'}$, and directly write the results to $Grad_V$. The only difference between Form 3 and Form 4 is that the columns of $Grad_{K'^T}$ are written back $Grad_{K^T}$ in Form 3 and the rows of $Grad_{X'_V}$ are written back $Grad_{X_V}$ according to the position of the selected values.

With the four forms of group-wise matrix multiplication, we can solve the equation 1-7. We will open-source our implementation after the paper is accepted.

D Visualization

Finally, we provide more visualization examples in Figure 6. These examples show that 1)different query groups attend to different keys according to their content. 2)The relevant keys are scattered everywhere rather than in a local area. These results show the advantages of our DG-Attention.

References

[Chu et al., 2021a] Xiangxiang Chu, Zhi Tian, Yuqing Wang, Bo Zhang, Haibing Ren, Xiaolin Wei, Huaxia

- Xia, and Chunhua Shen. Twins: Revisiting spatial attention design in vision transformers. *arXiv preprint arXiv:2104.13840*, 2021.
- [Chu et al., 2021b] Xiangxiang Chu, Zhi Tian, Bo Zhang, Xinlong Wang, Xiaolin Wei, Huaxia Xia, and Chunhua Shen. Conditional positional encodings for vision transformers. arXiv preprint arXiv:2102.10882, 2021.
- [Cubuk et al., 2019] Ekin D Cubuk, Barret Zoph, Jonathon Shlens, and Quoc V Le. Randaugment: Practical automated data augmentation with a reduced search space. In Proceedings of the IEEE/CVF Conference on Computer Vision and Pattern Recognition Workshops, pages 702– 703, 2019.
- [Deng et al., 2009] Jia Deng, Wei Dong, Richard Socher, Li-Jia Li, Kai Li, and Li Fei-Fei. Imagenet: A large-scale hierarchical image database. In 2009 IEEE conference on computer vision and pattern recognition, pages 248–255. Ieee, 2009.
- [Dong et al., 2021] Xiaoyi Dong, Jianmin Bao, Dongdong Chen, Weiming Zhang, Nenghai Yu, Lu Yuan, Dong Chen, and Baining Guo. Cswin transformer: A general vision transformer backbone with cross-shaped windows. arXiv preprint arXiv:2107.00652, 2021.
- [Dosovitskiy et al., 2020] Alexey Dosovitskiy, Lucas Beyer, Alexander Kolesnikov, Dirk Weissenborn, Xiaohua Zhai, Thomas Unterthiner, Mostafa Dehghani, Matthias Minderer, Georg Heigold, and Sylvain Gelly. An image is worth 16x16 words: Transformers for image recognition at scale. arXiv preprint arXiv:2010.11929, 2020.
- [Fang et al., 2021] Jiemin Fang, Lingxi Xie, Xinggang Wang, Xiaopeng Zhang, Wenyu Liu, and Qi Tian. Msg-transformer: Exchanging local spatial information by manipulating messenger tokens. arXiv preprint arXiv:2105.15168, 2021.
- [Guo *et al.*, 2021] Jianyuan Guo, Kai Han, Han Wu, Chang Xu, Yehui Tang, Chunjing Xu, and Yunhe Wang. Cmt: Convolutional neural networks meet vision transformers. *arXiv preprint arXiv:2107.06263*, 2021.
- [He et al., 2016] Kaiming He, Xiangyu Zhang, Shaoqing Ren, and Jian Sun. Deep residual learning for image recognition. In *Proceedings of the IEEE conference on computer vision and pattern recognition*, pages 770–778, 2016.
- [He et al., 2017] Kaiming He, Georgia Gkioxari, Piotr Dollár, and Ross Girshick. Mask r-cnn. In Proceedings of the IEEE international conference on computer vision, pages 2961–2969, 2017.
- [Huang *et al.*, 2016] Gao Huang, Yu Sun, Zhuang Liu, Daniel Sedra, and Kilian Q Weinberger. Deep networks with stochastic depth. In *European conference on computer vision*, pages 646–661. Springer, 2016.
- [Huang et al., 2021] Zilong Huang, Youcheng Ben, Guozhong Luo, Pei Cheng, Gang Yu, and Bin Fu. Shuffle transformer: Rethinking spatial shuffle for vision transformer. arXiv preprint arXiv:2106.03650, 2021.

- [Lin et al., 2014] Tsung-Yi Lin, Michael Maire, Serge Belongie, James Hays, Pietro Perona, Deva Ramanan, Piotr Dollár, and C Lawrence Zitnick. Microsoft coco: Common objects in context. In European conference on computer vision, pages 740–755. Springer, 2014.
- [Liu et al., 2021a] Ze Liu, Han Hu, Yutong Lin, Zhuliang Yao, Zhenda Xie, Yixuan Wei, Jia Ning, Yue Cao, Zheng Zhang, Li Dong, et al. Swin transformer v2: Scaling up capacity and resolution. arXiv preprint arXiv:2111.09883, 2021.
- [Liu et al., 2021b] Ze Liu, Yutong Lin, Yue Cao, Han Hu, Yixuan Wei, Zheng Zhang, Stephen Lin, and Baining Guo. Swin transformer: Hierarchical vision transformer using shifted windows. arXiv preprint arXiv:2103.14030, 2021.
- [Loshchilov and Hutter, 2017] Ilya Loshchilov and Frank Hutter. Decoupled weight decay regularization. *arXiv* preprint arXiv:1711.05101, 2017.
- [Pan et al., 2021] Bowen Pan, Rameswar Panda, Yifan Jiang, Zhangyang Wang, Rogerio Feris, and Aude Oliva. Iared²: Interpretability-aware redundancy reduction for vision transformers. Advances in Neural Information Processing Systems, 34, 2021.
- [Polyak and Juditsky, 1992] Boris T Polyak and Anatoli B Juditsky. Acceleration of stochastic approximation by averaging. *SIAM journal on control and optimization*, 30(4):838–855, 1992.
- [Radosavovic et al., 2020] Ilija Radosavovic, Raj Prateek Kosaraju, Ross Girshick, Kaiming He, and Piotr Dollár. Designing network design spaces. In Proceedings of the IEEE/CVF Conference on Computer Vision and Pattern Recognition, pages 10428–10436, 2020.
- [Rao et al., 2021] Yongming Rao, Wenliang Zhao, Benlin Liu, Jiwen Lu, Jie Zhou, and Cho-Jui Hsieh. Dynamicvit: Efficient vision transformers with dynamic token sparsification. arXiv preprint arXiv:2106.02034, 2021.
- [Tan and Le, 2019] Mingxing Tan and Quoc Le. Efficientnet: Rethinking model scaling for convolutional neural networks. In *International Conference on Machine Learning*, pages 6105–6114. PMLR, 2019.
- [Touvron et al., 2020] Hugo Touvron, Matthieu Cord, Matthijs Douze, Francisco Massa, Alexandre Sablayrolles, and Hervé Jégou. Training data-efficient image transformers & distillation through attention. arXiv preprint arXiv:2012.12877, 2020.
- [Wang et al., 2021a] Wenhai Wang, Enze Xie, Xiang Li, Deng-Ping Fan, Kaitao Song, Ding Liang, Tong Lu, Ping Luo, and Ling Shao. Pyramid vision transformer: A versatile backbone for dense prediction without convolutions. arXiv preprint arXiv:2102.12122, 2021.
- [Wang et al., 2021b] Wenxiao Wang, Lu Yao, Long Chen, Binbin Lin, Deng Cai, Xiaofei He, and Wei Liu. Crossformer: A versatile vision transformer hinging on cross-scale attention. arXiv preprint arXiv:2108.00154, 2021.
- [Wu et al., 2021] Haiping Wu, Bin Xiao, Noel Codella, Mengchen Liu, Xiyang Dai, Lu Yuan, and Lei Zhang. Cvt:

- Introducing convolutions to vision transformers. *arXiv* preprint arXiv:2103.15808, 2021.
- [Xiao et al., 2018] Tete Xiao, Yingcheng Liu, Bolei Zhou, Yuning Jiang, and Jian Sun. Unified perceptual parsing for scene understanding. In Proceedings of the European Conference on Computer Vision (ECCV), pages 418–434, 2018.
- [Xie et al., 2017] Saining Xie, Ross Girshick, Piotr Dollár, Zhuowen Tu, and Kaiming He. Aggregated residual transformations for deep neural networks. In Proceedings of the IEEE conference on computer vision and pattern recognition, pages 1492–1500, 2017.
- [Yun et al., 2019] Sangdoo Yun, Dongyoon Han, Seong Joon Oh, Sanghyuk Chun, Junsuk Choe, and Youngjoon Yoo. Cutmix: Regularization strategy to train strong classifiers with localizable features. In *Proceedings of the IEEE/CVF International Conference on Computer Vision*, pages 6023–6032, 2019.

- [Zhang et al., 2017] Hongyi Zhang, Moustapha Cisse, Yann N Dauphin, and David Lopez-Paz. mixup: Beyond empirical risk minimization. arXiv preprint arXiv:1710.09412, 2017.
- [Zhang et al., 2021] Pengchuan Zhang, Xiyang Dai, Jianwei Yang, Bin Xiao, Lu Yuan, Lei Zhang, and Jianfeng Gao. Multi-scale vision longformer: A new vision transformer for high-resolution image encoding. arXiv preprint arXiv:2103.15358, 2021.
- [Zhong et al., 2017] Zhun Zhong, Liang Zheng, Guoliang Kang, Shaozi Li, and Yi Yang. Random erasing data augmentation. In *Proceedings of the AAAI Conference on Artificial Intelligence*, volume 34, pages 13001–13008, 2017.
- [Zhou et al., 2017] Bolei Zhou, Hang Zhao, Xavier Puig, Sanja Fidler, Adela Barriuso, and Antonio Torralba. Scene parsing through ade20k dataset. In *Proceedings of the IEEE conference on computer vision and pattern recognition*, pages 633–641, 2017.




Figure 6: Visualization examples of query group and key selection from the first stage in DGT-B. The first column contains the original images. Every two adjacent columns is a query group and its corresponding key group for the remaining columns.