TOWARDS CREATIVITY CHARACTERIZATION OF GENERATIVE MODELS VIA GROUP-BASED SUBSET SCANNING

A PREPRINT

Celia Cintas IBM Research Africa Nairobi, Kenya

Payel Das IBM Research Yorktown Heights, NY, USA Brian Quanz
IBM Research
Yorktown Heights, NY, USA

Girmaw Abebe Tadesse IBM Research Africa Nairobi, Kenya

Skyler Speakman IBM Research Africa Nairobi, Kenya Pin-Yu Chen IBM Research Yorktown Heights, NY, USA

May 27, 2022

ABSTRACT

Deep generative models, such as Variational Autoencoders (VAEs) and Generative Adversarial Networks (GANs), have been employed widely in computational creativity research. However, such models discourage out-of-distribution generation to avoid spurious sample generation, thereby limiting their creativity. Thus, incorporating research on human creativity into generative deep learning techniques presents an opportunity to make their outputs more compelling and human-like. As we see the emergence of generative models directed toward creativity research, a need for machine learning-based surrogate metrics to characterize creative output from these models is imperative. We propose group-based subset scanning to identify, quantify, and characterize creative processes by detecting a subset of anomalous node-activations in the hidden layers of the generative models. Our experiments on the standard image benchmarks, and their "creatively generated" variants, reveal that the proposed subset scores distribution is more useful for detecting novelty in creative processes in the activation space rather than the pixel space. Further, we found that creative samples generate larger subsets of anomalies than normal or non-creative samples across datasets. The node activations highlighted during the creative decoding process are different from those responsible for the normal sample generation. Lastly, we assess if the images from the subsets selected by our method were also found creative by human evaluators, presenting a link between creativity perception in humans and node activations within deep neural nets.

1 Introduction

Creativity is a process that provides novel and meaningful ideas Boden [2004]; Said-Metwaly *et al.* [2017]. Current deep learning approaches open a new direction enabling the study of creativity from a knowledge acquisition perspective. Novelty generation using powerful deep generative models, such as Variational Autoencoders (VAEs) Kingma *et al.* [2016]; Rezende and Mohamed [2015] and Generative Adversarial Networks (GANs) Goodfellow *et al.* [2014], have been attempted. However, such models discourage out-of-distribution generation to avoid instability and decrease spurious sample generation, limiting their creative generation potential. One of the most controversial issues is the measurement of creativity Said-Metwaly *et al.* [2017]. Notably, in the machine learning domain, designing creativity evaluation schemes for creative processes and outputs is as essential as developing creative generative methods. Multiple aspects of creativity, such as expected type (transformational or combinatorial), criteria to assess both the process and the generated output (novelty, value, etc.) Franceschelli and Musolesi [2021] and quantitative metrics need to be better defined to allow the research community to develop and test hypotheses systematically Cherti *et al.* [2017].

This paper proposes a method designed to detect and characterize when a generative deep neural net model produces a creative artifact as per a human evaluator. We employ group-based scanning to determine whether a given batch

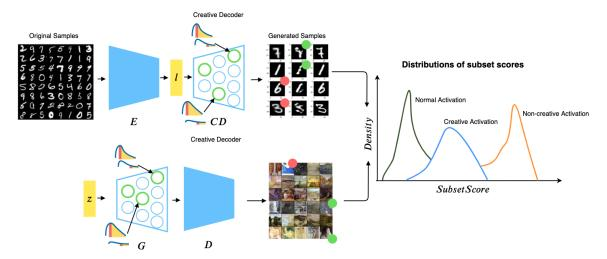


Figure 1: Overview of the proposed approach. First, we analyze the distribution of the activation space of generative model (e.g. the Creative Decoder CD or a generator G from a GAN). After we extracted the activations from the model for a set of latent vectors l, we compute the empirical p-values followed by the maximization of non-parametric scan statistics (NPSS). Finally, distributions of subset scores for creative, non-creative processes are estimated, a subset of samples and the corresponding anomalous subset of nodes in the network are identified.

of generated processes contains creative samples by using an anomalous pattern detection method called group-based subset scanning McFowland III *et al.* [2013].

In short, this work identifies which, of the exponentially-many, subset of samples has higher-than-expected activations at which, of the subset of nodes in a hidden layer of a generative model. For that purpose, we present experiments with a "Creative" variant Das *et al.* [2020] of a VAE decoder and of an ArtGAN generator Tan *et al.* [2019]. Furthermore, we provide a quantitative, as well as a qualitative, assessment under the WikiArt dataset and the creative samples guided selection process to evaluate the possibility of using group-based scanning as a proxy for the novelty component in creativity perception.

The main contributions of this paper are:

- We propose an approach to detect and characterize the creative processes and artifacts, within the framework
 of off-the-shelf generative models, by applying group-based subset scanning methods on node activations
 from internal layers.
- We present the unique ability to identify patterns of anomalous activations across a group of artifacts.
- We evaluate the selected subgroups of artifacts by our proposed method with quantitative surrogate and detection power metrics. Further, we conduct a validation study with a group of human evaluators to qualitatively assess the "creative" quality of the selected samples with respect to human perception.

2 Related Work

There are multiple surrogate metrics for novelty Wang *et al.* [2018]; Ding *et al.* [2014]; Kliger and Fleishman [2018] in the literature that commonly used as a proxy for creativity; however, the ultimate test of creativity is done by human inspection. Human labelling has been used to evaluate deep generative models Lopez and Tucker [2018] or as a part of the generative pipeline Lake *et al.* [2015]; Salimans *et al.* [2016]. Although human judgment of creativity has numerous drawbacks, such as annotation is not feasible for large datasets due to its labor-intensive nature, operator fatigue, and intra/inter-observer variations related to subjectivity, it is still crucial to check how humans perceive and judge generated artifacts?

Among the surrogate metrics of novelty, for example, In-domain Scores (IS) from a classic novelty detector, such as a One-class SVM or Isolation Forests Liu *et al.* [2008], have been a popular choice. Commonly, novel classes are often absent during training, poorly sampled, or not well defined. We can classify each generated image to get an in-domain score (IS) - the signed difference from the normal-classifying hyperplane in the case of One-class SVM or the mean anomaly score of the trees in the forest. The lower this value is, the stronger the outlierness of the image.

Similarly, reconstruction distance of any novel image using trained autoencoder models will be larger compared to known samples.

Earlier studies mainly focused on estimating generated samples' novelty without explicitly considering the creativity aspect from a human perception perspective. ?? argue that the novelty component of creativity should be considered relative to observers' expectations rather than based solely on distance in the latent space of a generative model. Further, those novelty measures do not connect with the internal features of the generative model in a quantitative manner, which can provide explanation of the creative generation process. We propose a method to quantify the link between anomalous node activations in inner layers of generative processes and human perception of creativity.

3 Group-based Subset Scanning Over The Creative Decoder Activation Space

A visual overview of the proposed approach is shown in Figure 1. Subset scanning treats the creative quantification and characterization problem as a search for the *most anomalous* subset of observations in the data, this could be pixels or activations from a given layer of the generator. The corresponding exponentially large search space is efficiently explored by exploiting mathematical properties of our measure of anomalousness. Consider a set of samples from the latent space $X = \{X_1 \cdots X_M\}$ and nodes $O = \{O_1 \cdots O_J\}$ within the creative decoder CD or G (See Figure 1 for a graphical reference). Where CD and G is a generative neural network capable of producing creative outputs Das et al. [2020]. Let $X_S \subseteq X$ and $O_S \subseteq O$, we then define the subsets S under consideration to be $S = X_S \times O_S$. The goal is to find the most anomalous subset:

$$S^* = \arg\max_{S} F(S) \tag{1}$$

where the score function F(S) defines the anomalousness of a subset of samples from the node activations of a given layer from CD or G. Group-based subset scanning uses an iterative ascent procedure that alternates between two steps: a step identifying the most anomalous subset of samples for a fixed subset of nodes, or a step that identifies the converse. There are 2^M possible subsets of samples, X_S , to consider at these steps. However, the Linear-time Subset Scanning property (LTSS) Neill [2012]; Speakman *et al.* [2016] reduces this space to only M possible subsets while still guaranteeing that the highest scoring subset will be identified. This drastic reduction in the search space is the key feature that enables subset scanning to scale to large networks and sets of samples.

3.1 Non-parametric Scan Statistics (NPSS)

Group-based subset scanning uses NPSS that has been used in other pattern detection methods McFowland III $et\ al.$ [2013]; Chen and Neill [2014]; Cintas $et\ al.$ [2020]. Given that NPSS makes minimal assumptions on the underlying distribution of node activations, our approach has the ability to scan across different type of layers and activation functions. There are three steps to use the non-parametric scan statistics on the model's activations. The first is to form a distribution of "expected" activations at each node (H_0) . We generate this distribution by letting the generative process create samples that are known to be from the training data (sometimes referred to as "background" samples) and record the activations at each node. The second step involves scoring a group of samples in a test set that may contain creative or normal artifacts. We record the activations induced by the group of test samples and compare them to the baseline activations created in the first step. This comparison results in a p-value for each sample in the test set at each node. Lastly, we quantify the anomalousness of the resulting p-values by finding X_S and O_S that maximize the NPSS, which estimates how much an observed distribution of p-values deviates from the uniform distribution.

Let $A_{zj}^{H_0}$ be the matrix of activations from l latent vectors of training samples at each of J nodes in a creative decoder layer. Let A_{ij} be the matrix of activations induced by M latent vectors in the test set, that may or may not be novel. Group-based subset scanning computes an empirical p-value for each A_{ij} , as a measurement for how anomalous the activation value of a potentially novel sample X_i is at node O_j . This p-value p_{ij} estimates the proportion of activations from the Z background samples, $A_{zj}^{H_0}$, that are larger or equal to the activation from an evaluation sample at node O_j .

$$p_{ij} = \frac{1 + \sum_{z=1}^{|Z|} I(A_{zj}^{H_0} \ge A_{ij})}{|Z| + 1}$$
 (2)

Where $I(\cdot)$ is the indicator function. A shift is added to the numerator and denominator so that a test activation that is larger than *all* activations from the background at that node is given a non-zero p-value. Any test activation smaller than or tied with the smallest background activation at that node is given a p-value of 1.0.

Group-based subset scanning processes the matrix of p-values (P) from test samples with a NPSS to identify a submatrix $S = X_S \times O_S$ that maximizes F(S), as this is the subset with the most statistical evidence for having been

affected by an anomalous pattern. The general form of the NPSS score function is

$$F(S) = \max_{\alpha} F_{\alpha}(S) = \max_{\alpha} \phi(\alpha, N_{\alpha}(S), N(S))$$
(3)

where N(S) is the number of empirical p-values contained in subset S and $N_{\alpha}(S)$ is the number of p-values less than (significance level) α contained in subset S. It has been shown that for a subset S consisting of N(S) empirical p-values, $E[N_{\alpha}(S)] = N(S)\alpha$ McFowland III *et al.* [2013]. Group-based subset scanning attempts to find the subset S that shows the most evidence of an observed significance higher than an expected significance, $N_{\alpha}(S) > N(S)\alpha$, for some significance level α .

In this work, we use the Berk-Jones (BJ) test statistic as our scan statistic. BJ test statistic is defined as:

$$\phi_{BJ}(\alpha, N_{\alpha}, N) = N * KL\left(\frac{N_{\alpha}}{N}, \alpha\right)$$
(4)

where KL refers to the Kullback-Liebler divergence, $KL(x,y) = x \log \frac{x}{y} + (1-x) \log \frac{1-x}{1-y}$, between the observed and expected proportions of significant p-values. We can interpret BJ as the log-likelihood ratio for testing whether the p-values are uniformly distributed on [0,1].

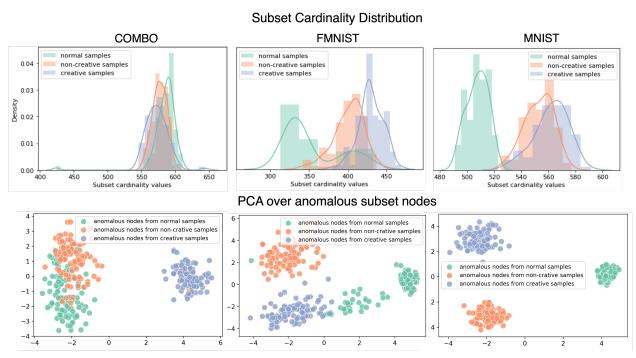


Figure 2: Characterization of activations across the three datasets. (top) Subset cardinality distributions for anomalous subsets for different type of generated samples. (bottom) PCA over anomalous subset nodes for the creative decoder activations under generation of normal, non-creative and creative samples.

4 Experimental Setup

We hypothesize that creative content leaves a subtle but systematic trace in the activation space that can be identified by looking across multiple creative samples. Further, we assume that not all generative models will have the same throughput of creative samples in a batch. Thus, we need to evaluate our method under different proportions to see if even models that generate a small percentage of creative samples can be detected by our method. We test this hypothesis through group-based subset scanning over the activation space that encodes *groups of artifacts* that may appear anomalous when analyzed together. Given that the proposed approach is model agnostic, we test it under two generative models, a creative VAE Decoder and a Creative Generator variant of ArtGAN architectures Das *et al.* [2020]; Tan *et al.* [2019]. We scan both the pixel and activation space. We also validate the proposed approach across multiple datasets, including images from MNIST, Fashion-MNIST (FMNIST) Xiao *et al.* [2017], Combo Das *et al.* [2020], which is a combination of the previous two datasets, and WikiArt (with ArtGAN) Tan *et al.* [2019].

In our experiments we quantify detection *power*, that is the method's ability to distinguish between test sets that contain some proportion of creative samples and test sets containing only normal content, using Area Under the Receiver Operating Characteristic Curve (AUROC) (See Figure 3B). Furthermore, we compute multiple existing surrogate metrics of novelty (e.g. in-domain score and reconstruction error, see Related Work) in the groups of artifacts found by our method to compare the novelty score of the found samples under group-based subset scanning. Further, for the WikiArt dataset, we conducted a questionnaire across multiple human evaluators to understand what makes a sample creative under this dataset and see if there is a correspondence between the anomalous subset selected by our method and the creativity perception of the evaluator.

4.1 Datasets and Creative Labelling

For human evaluation under FMNIST, MNIST, and Combo datasets, we use the labeled artifacts from Das *et al.* [2020] to test the performance of our proposed method. Nine evaluators did the human annotation over a pool of 500 samples per dataset (we used agreement amongst > 3 annotators as consensus), generated from either the creative generative process or regular decoding.

To evaluate the creative perception and our approach for a guided "creative" sampling process, we follow ?, this technique measures creativity using an set of evaluators, who assess creative works individually and in isolation. The evaluators' feedback is then collected and aggregated to establish an overall rating or measure. In our preliminary study, ten voluntary evaluators completed a questionnaire evaluating three sets of eleven images under the WikiArt dataset with ArtGAN, an example of one set can be found in Figure 3A. We show the baseline generated by standard ArtGAN and the sampled subset of artifacts selected by our method in the online form. These samples can belong to the ArtGAN output or the creative variant. We ask if the sample is creative compared to the initial image (See Figure 3C). In this case, given the dataset complexity we used agreement amongst > 5 annotators as consensus. Further, we ask each evaluator to provide a short description of what makes a sample creative and non-creative, to better understand how the evaluator assess the creative aspect of a sample.

4.2 Subset Scanning and Base Models Setup

We use a VAE Kingma *et al.* [2016] and ArtGAN Tan *et al.* [2019] as the base generative models, and the "low-active" method proposed in Das *et al.* [2020] as the creative process for our experiments. The "low-active" method identifies neurons that typically have low activation across all the training data and turns some number of them on at decoding time.

We run individual and group-based scanning on node activations extracted from the Creative VAE Decoder and the Creative ArtGAN Generator. We tested group-based scanning across several proportions of creative content in a group, ranging from 10% to 50%. We used Z=250 latent vectors to obtain the background activation distribution (A^{H_0}) for experiments with both datasets. For evaluation, each test set had samples drawn from a set of 100 normal samples from the regular decoder (separate from Z) and 100 samples labeled as creative and 100 non-creative samples (not novel or creative label).

Space	Dataset	Subset Scanning		
		50%	10%	Indv.
Pixel Space Activation Space	MNIST MNIST	0.971 0.991	0.791 0.972	$0.255 \\ 0.531$
Pixel Space Activation Space	FMNIST FMNIST	0.952 0.990	0.743 0.962	$0.381 \\ 0.596$
Pixel Space Activation Space	Combo Combo	0.921 0.998	0.713 0.949	0.490 0.626

Table 1: Detection Power (AUC) for group-based and individual subset scanning over pixel and activation space for the Creative Decoder.

5 Results

In Table 1 we present results showing the creative detection capabilities of both activation and pixel spaces. We see that the characterization improves when detecting the creative samples in the activation space, than when we scan over

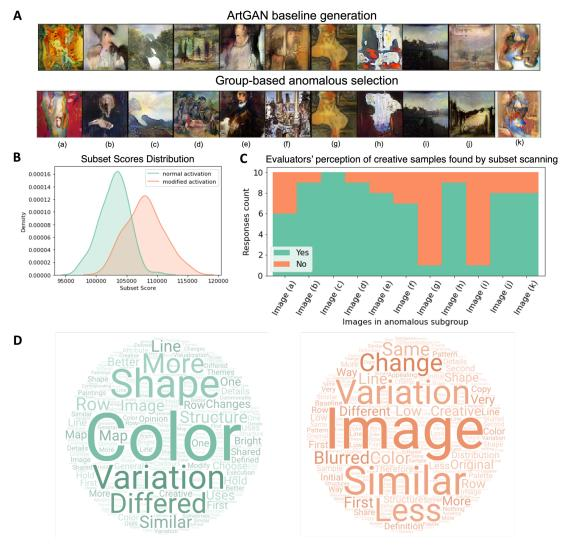


Figure 3: **A)** Batch example used in the online questionnaire for WikiArt dataset. We show the baseline generated by ArtGAN and the guided selected subset of samples that can belong to the ArtGAN output or the creative modification. **B)** Subset score distributions for "normal" and creative modified activations. **C)** Binary responses from evaluators for batch displayed in block A, Yes: Perceived as creative, No: Not perceived as creative sample. **D)** Word Cloud visualization from responses to What made the sample creative in your opinion? (left) and What made the sample non-creative in your opinion? (right).

the pixel space. One can also observe that, even when the creative model generates a low throughput (10%) of creative samples, the proposed method is capable of detecting these samples.

Additionally, as shown in Figure 2, for the creative-labeled datasets we observe a higher cardinality of anomalous nodes during creative generation, when compared to normal and non-creative in FMNIST and MNIST. This observation is consistent with the basic principle of the creative decoding process Das *et al.* [2020], which induces a neuro-insprired atypical neuronal activation in the neural net generator to promote creativity. To further inspect the activations, we visualize the principal component projections of the anomalous subset of nodes for different sets of samples. As we can see, the activations for different types of samples are distinctive. Notably, for FMNIST and Combo we start noticing some overlap for normal and creative samples. Based on this observation, we hypothesize that as more complex datasets are subject to creative decoding, we will see appearance of more overlapping nodes.

5.1 Creativity Art Perception in Anomalous Subgroups

Due to the lack of labeled samples in term of creativity in the generated WikiArt, we performed an unsupervised experiment (See Table 2) that employed extraction of the anomalous subset of images and activations in the generation

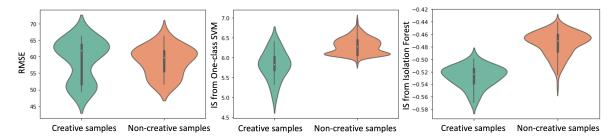


Figure 4: Violin plots for novelty scores across a batch of artifacts sampled with group-based subset scanning from WikiArt dataset.

process. Given the missing labels, we used the generated subset score distribution for anomalous activations (See Figure 3B) as a guide for generating "creative" samples (See Figure 3A). This set of outputs was evaluated with several surrogate metrics of novelty (See Table 3 and Figure 4). We observe that IS scores have higher values for non-creative samples, and lower scores for the samples selected by our guided "creative" sampling method.

Additionally, the anomaly-guided generations were evaluated with respect to creativity by a group of human observers (Figure 3C). Across the three example batches, on average 78% of the images were consistently found as creative by evaluators' perception. Apart from requesting the evaluator to tag a sample as creative or not, we requested a brief description of what makes the sample creative and non-creative. The word clouds containing all responses for each question from evaluators can be seen in Figure 3D. Non-creative modification were usually described by evaluators as, similar to the base image, blurred artifacts, or not holding any structure with the initial image, and less variation of shapes and colors. While creative samples were described with changing one property (different color palette or variation on the structure).

Space	# nodes	Subset Scanning		
		50%	Indv.	
Pixel Space	16384	0.762	0.504	
Layer 1	8192	0.905	0.571	
Layer 2	32768	0.913	0.528	

Table 2: Detection Power (AUC) for group-based and individual subset scanning over pixel and activation space for Creative ArtGAN Generator.

6 Conclusion and Future Work

Our proposed method for creativity detection in machine-generated images works by analyzing the activation space for off-the-shelf generative models (such as Creative VAE Decoder and Creative ArtGAN Generator). We provide both the subset of the generated artifacts identified as creative and the corresponding nodes in the network's activations that identified those samples as creative. We evaluate the proposed approach across computer vision datasets and different generative models, to understand how we can better capture the human perception of creativity under more complex domains, such as the WikiArt dataset. We assess the anomaly-guided generations with existing surrogate metrics for novelty, as well as with a human evaluation study. Results consistently show the ability of nodes with anomalous activations within a deep generative model for identifying the novelty aspect of creative samples.

Subset samples	RMSE	IS-One-SVM	IS-IF
Creative	59.0 ± 5.9	5.81 ± 0.35	-0.52 ± 0.01
Non-creative	58.1 ± 4.2	6.59 ± 0.20	-0.47 ± 0.01

Table 3: Comparison between selected subset of WikiArt samples as creative by our method and novelty metrics: Reconstruction distance (RMSE) from original to creative generated, in-domain score (IS) obtained using one-class SVM classifier and using Isolation Forest (IF).

Currently, the study faces limitations given the binary creative definition for the artifacts. Future research will consider questions to evaluators to provide a disentanglement of creativity properties such as novelty, surprise, and value. Hence, providing a more refined granularity will help better understanding of the connections between human perception of creativity and the activation space. Further, we plan to leverage the proposed creativity quantification approach as a control for more efficient and trusted generation of artifacts that are consistent with human perception of the novelty component of creativity.

References

- Margaret A Boden. The creative mind: Myths and mechanisms. Routledge, 2004.
- Feng Chen and Daniel B. Neill. Non-parametric scan statistics for event detection and forecasting in heterogeneous social media graphs. In *KDD '14*, pages 1166–1175, 2014.
- Mehdi Cherti, Balázs Kégl, and Akin Kazakçı. Out-of-class novelty generation: an experimental foundation. In *Tools with Artificial Intelligence (ICTAI)*, 2017 IEEE 29th International Conference on, 2017.
- Celia Cintas, Skyler Speakman, Victor Akinwande, William Ogallo, Komminist Weldemariam, Srihari Sridharan, and Edward McFowland. Detecting adversarial attacks via subset scanning of autoencoder activations and reconstruction error. In *IJCAI*, pages 876–882, 2020.
- Payel Das, Brian Quanz, Pin-Yu Chen, Jae-wook Ahn, and Dhruv Shah. Toward a neuro-inspired creative decoder. In Christian Bessiere, editor, *Proceedings of the Twenty-Ninth International Joint Conference on Artificial Intelligence, IJCAI-20*, pages 2746–2753. International Joint Conferences on Artificial Intelligence Organization, 7 2020. Main track.
- Xuemei Ding, Yuhua Li, Ammar Belatreche, and Liam P Maguire. An experimental evaluation of novelty detection methods. *Neurocomputing*, 135:313–327, 2014.
- Giorgio Franceschelli and Mirco Musolesi. Creativity and machine learning: A survey. *arXiv preprint* arXiv:2104.02726, 2021.
- Ian Goodfellow, Jean Pouget-Abadie, Mehdi Mirza, Bing Xu, David Warde-Farley, Sherjil Ozair, Aaron Courville, and Yoshua Bengio. Generative adversarial nets. In *Advances in neural information processing systems*, pages 2672–2680, 2014.
- Durk P Kingma, Tim Salimans, Rafal Jozefowicz, Xi Chen, Ilya Sutskever, and Max Welling. Improved variational inference with inverse autoregressive flow. In *Advances in neural information processing systems*, pages 4743–4751, 2016.
- Mark Kliger and Shachar Fleishman. Novelty detection with gan. arXiv preprint arXiv:1802.10560, 2018.
- Brenden M Lake, Ruslan Salakhutdinov, and Joshua B Tenenbaum. Human-level concept learning through probabilistic program induction. *Science*, 350(6266):1332–1338, 2015.
- Fei Tony Liu, Kai Ming Ting, and Zhi-Hua Zhou. Isolation forest. In 2008 eighth ieee international conference on data mining, pages 413–422. IEEE, 2008.
- CS Lopez and CE Tucker. Human validation of computer vs human generated design sketches. *ASME Paper No. DETC2018-85698*, 2018.
- Edward McFowland III, Skyler D Speakman, and Daniel B Neill. Fast generalized subset scan for anomalous pattern detection. *The Journal of Machine Learning Research*, 14(1):1533–1561, Jun 2013.
- Daniel B. Neill. Fast subset scan for spatial pattern detection. *Journal of the Royal Statistical Society (Series B: Statistical Methodology)*, 74(2):337–360, 2012.
- Danilo Jimenez Rezende and Shakir Mohamed. Variational inference with normalizing flows. arXiv preprint arXiv:1505.05770, 2015.
- Sameh Said-Metwaly, Wim Van den Noortgate, and Eva Kyndt. Approaches to measuring creativity: A systematic literature review. *Creativity. Theories–Research-Applications*, 4(2):238–275, 2017.
- Tim Salimans, Ian Goodfellow, Wojciech Zaremba, Vicki Cheung, Alec Radford, and Xi Chen. Improved techniques for training gans. In *NIPS*, pages 2234–2242, 2016.
- Skyler Speakman, Sriram Somanchi, Edward McFowland III, and Daniel B. Neill. Penalized fast subset scanning. *Journal of Computational and Graphical Statistics*, 25(2):382–404, 2016.
- Wei Ren Tan, Chee Seng Chan, Hernan Aguirre, and Kiyoshi Tanaka. Improved artgan for conditional synthesis of natural image and artwork. *IEEE Transactions on Image Processing*, 28(1):394–409, 2019.

Huan-gang Wang, Xin Li, and Tao Zhang. Generative adversarial network based novelty detection using minimized reconstruction error. *Frontiers of Information Technology & Electronic Engineering*, 19(1):116–125, 2018.

Han Xiao, Kashif Rasul, and Roland Vollgraf. Fashion-mnist: a novel image dataset for benchmarking machine learning algorithms. *arXiv preprint arXiv:1708.07747*, 2017.