Uncertainty Estimation for Computed Tomography with a Linearised Deep Image Prior

Javier Antorán[†], Riccardo Barbano[†], Johannes Leuschner, José Miguel Hernández-Lobato, Bangti Jin

Abstract—Existing deep-learning based tomographic image reconstruction methods do not provide accurate estimates of reconstruction uncertainty, hindering their real-world deployment. This paper develops a method, termed as the linearised deep image prior (DIP), to estimate the uncertainty associated with reconstructions produced by the DIP with total variation regularisation (TV). Specifically, we endow the DIP with conjugate Gaussian-linear model type error-bars computed from a local linearisation of the neural network around its optimised parameters. To preserve conjugacy, we approximate the TV regulariser with a Gaussian surrogate. This approach provides pixel-wise uncertainty estimates and a marginal likelihood objective for hyperparameter optimisation. We demonstrate the method on synthetic data and real-measured high-resolution 2D µCT data, and show that it provides superior calibration of uncertainty estimates relative to previous probabilistic formulations of the DIP. Our code is available at https://github.com/educating-dip/bayes_dip.

Index Terms—Computational Tomography, Uncertainty Estimation, Linearised Neural Networks, Bayesian Neural Networks

1 INTRODUCTION

nverse problems in imaging aim to recover an unknown image $x \in \mathbb{R}^{d_x}$ from the noisy measurement $y \in \mathbb{R}^{d_y}$

$$y = \mathbf{A}x + \eta,\tag{1}$$

where $A \in \mathbb{R}^{d_y \times d_x}$ is a linear forward operator, and η i.i.d. noise. We assume Gaussian noise $\eta \sim \mathcal{N}(0, \sigma_y^2 I)$. Many tomographic reconstruction problems take this form, e.g. computed tomography (CT). Due to the inherent illposedness of the reconstruction task, e.g. $d_y \ll d_x$, suitable regularisation, or prior specification, is crucial for the successful recovery of x [25], [41], [70].

In recent years, deep-learning based approaches have achieved outstanding performance on a wide variety of tomographic problems [7], [60], [77]. Most deep learning methods are supervised; they rely on large volumes of paired training data. Alas, these often fail to generalise out-ofdistribution [6]; small deviations from the distribution of the training data can lead to severe reconstruction artefacts. Pathologies of this sort motivate the need for more reliable alternatives [77]. This work takes steps in this direction by exploring the intersection of unsupervised deep learning—not dependent on training data and thus mitigating hallucinatory artefacts [15], [33], [72]—and uncertainty quantification for tomographic reconstruction [46], [76].

We focus on the deep image prior (DIP), perhaps the most widely adopted [73] unsupervised deep learning approach.

- JA and JMHL are from the Department of Engineering, University of Cambridge, United Kingdom. E-mail: ja666@cam.ac.uk
- *RB* is from the Department of Computer Science, University College London, United Kingdom
- E-mail: riccardo.barbano.19@ucl.ac.uk
- JL is from the Center for Industrial Mathematics, University of Bremen, Germany.
- BJ is from the Department of Mathematics, The Chinese University of Hong Kong, Shatin, N. T., Hong Kong, P. R. China.
 [†] equal contribution.

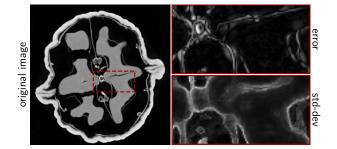


Fig. 1. X-ray reconstruction $(501 \times 501 \text{ px}^2)$ of a walnut (left), the absolute error of its CT reconstruction (top) and pixel-wise uncertainty (bottom).

DIP regularises the reconstructed image \hat{x} by reparametrising it as the output of a deep convolutional neural network (CNN). It relies solely on structural biases induced by the CNN architecture, and does not require paired training data. This idea has proven effective on tasks ranging from denoising and deblurring to more challenging tomographic reconstructions [9], [12], [19], [20], [30], [45], [50], [73]. Nonetheless, the DIP only provides point reconstructions, and does not give uncertainty estimates.

In this work, we equip DIP reconstructions with reliable uncertainty estimates. Distinctly from previous probabilistic formulations of the DIP [17], [72], we only estimate the uncertainty associated with a specific reconstruction, instead of trying to characterise a full posterior distribution over all candidate images. We achieve this by computing Gaussianlinear model type error-bars for a local linearisation of the DIP around its optimised reconstruction [40], [44], [51]. Henceforth, we will refer to our method as *linearised DIP*. Linearised approaches have recently been shown to provide state-of-the-art uncertainty estimates for supervised deep learning models [22]. Unfortunately, the total variation (TV) regulariser, ubiquitous in CT reconstruction, makes inference in the linearised DIP intractable and it does not lend itself to standard Laplace (i.e. local Gaussian) approximations [34]. We tackle this issue by using the predictive complexity prior (PredCP) framework [57] to construct covariance kernels that induce properties similar to those of the TV prior while preserving Gaussian-linear conjugacy. Finally, we discuss a number of computational techniques that allow us to scale the proposed method to large DIP networks and highresolution 2D reconstructions.

Empirically, our method's pixel-wise uncertainty estimates predict reconstruction errors more accurately than existing approaches to uncertainty estimation with the DIP, cf. fig. 5. This is not at the expense of accuracy in reconstruction: the reconstruction obtained using the standard regularised DIP method [9] is preserved as the predictive mean, ensuring compatibility with advancements in DIP research. We demonstrate our approach on high-resolution CT reconstructions of real-measured 2D μ CT projection data, cf. fig. 1.

The contributions of this work can be summarised as follows.

- We propose a novel approach to bestow reconstructions from the TV-regularised-DIP with uncertainty estimates. Specifically, we construct a local linear model by linearising the DIP around its optimised reconstruction and provide this model's error-bars as a surrogate for those of the DIP.
- We detail an efficient implementation of our method, scaling up to real-measured high-resolution μCT data. In this setting, our method provides by far more accurate uncertainty estimation than previous probabilistic formulations of the DIP reconstruction.

The rest of this paper is organised as follows. Related work is presented in section 2. Section 3 introduces preliminaries necessary for our subsequent discussion of the linearised DIP. Section 4 discusses how to design a tractable Gaussian prior based on the TV semi-norm for Bayesian inversion of ill-posed imaging problems. Section 5 and section 6 present the linearised DIP along with its efficient implementation. Section 7 reports our experimental investigations carried out on synthetic and real-measured highresolution μ CT data. Section 8 concludes the article. The detailed derivations and additional experimental results are given in the supplementary material (SM).

2 RELATED WORK

2.1 Advances in the deep image prior

Since its introduction by [73], [74], the DIP has been improved with early stopping [78], TV regularisation [9], [50] and pretraining [11], [45]. We build upon these recent advancements by providing a scalable method to estimate the error-bars of TV-regularised-DIP reconstructions.

Obtaining reliable uncertainty estimates for DIP reconstructions is a relatively unexplored topic. Building upon [29] and [58], [17] show that in the infinite-channel limit, the DIP converges to a Gaussian Process (GP). In the finite-channel regime, the authors approximate the posterior distribution over DIP weights with Stochastic Gradient Langevin Dynamics (SGLD) [79]. [47] and [72] use factorised Gaussian variational inference [14] and MC dropout [37], [76], respectively. These probabilistic treatments of DIP primarily aim to prevent overfitting, as opposed to accurately estimating uncertainty. While they can deliver uncertainty estimates, their quality tends to be poor. In fact, obtaining reliable uncertainty estimates from deep-learning based approaches, like DIP, largely remains a challenging open problem [2], [8], [10], [26], [68]. In the present work, we perform uncertainty estimation by performing Bayesian inference with respect to the DIP model locally linearised around its optimised parameters. This is distinct from the aforementioned approaches in that we only model a local mode of the posterior distribution.

2.2 Bayesian inference in linearised neural networks

The Laplace method is first applied to deep learning in [51]. It has seen a recent popularisation as the best performing approach when it comes to Bayesian reasoning with neural networks [21], [22]. Specifically, [44] and [40] show that the linearization step improves the quality of uncertainty estimates. [39], [3] and [5] explore the linear model's evidence for model selection. [22] and [53] introduce subnetwork and finite differences approaches, respectively, for scalable inference with linearised models. Inference in the linearised model is highly attractive compared to alternative approaches because it is post-hoc and it preserves the reconstruction obtained through DIP optimisation as the predictive mean. This line of work is also related to the neural tangent kernel [42], [48], [59], in which NNs are linearised at initialisation.

3 PRELIMINARIES

3.1 Total variation regularisation

The imaging problem given in eq. (1) admits multiple solutions consistent with the observation y. Thus, regularisation is needed for stable reconstruction. Total variation (TV) is perhaps the most well established regulariser [16], [63]. The anisotropic TV semi-norm of an image vector $x \in \mathbb{R}^{d_x}$ imposes an L^1 constraint on image gradients,

$$TV(x) = \sum_{i,j} |X_{i,j} - X_{i+1,j}| + \sum_{i,j} |X_{i,j} - X_{i,j+1}|, \quad (2)$$

where $X \in \mathbb{R}^{h \times w}$ denotes the vector x reshaped into an image of height h by width w, and $d_x = h \cdot w$. This leads to the regularised reconstruction formulation

$$\hat{x} \in \underset{x \in \mathbb{R}^{d_x}}{\operatorname{argmin}} \|\mathbf{A}x - y\|_2^2 + \lambda \mathrm{TV}(x), \tag{3}$$

where the hyperparameter $\lambda > 0$ determines the strength of the regularisation relative to the reconstruction term.

3.2 Bayesian inference for inverse problems

The probabilistic framework provides a consistent approach to uncertainty estimation in ill-posed imaging problems [43], [65], [69]. In this framework, the image to be reconstructed is treated as a random variable. Instead of finding a single best reconstruction \hat{x} , we aim to find a posterior distribution p(x|y) that scores every candidate image $x \in \mathbb{R}^{d_x}$ according to its agreement with our observations y and prior beliefs p(x). Under this view, the regularised objective in eq. (3) can be understood as the negative log of an unnormalised posterior, i.e. $p(x|y) \propto \exp(-\mathcal{L}(x))$, and \hat{x} as its mode, i.e. the *maximum a posteriori* estimate. Specifically, the least squares reconstruction loss corresponds to the negative log of a Gaussian likelihood $p(y|x) = \mathcal{N}(y; Ax, I)$ and the TV regulariser to the negative log of a prior density over reconstructions $p(x) \propto \exp(-\lambda TV(x))$.

The aforementioned posterior is obtained by updating the prior over images with the likelihood as

$$p(x|y) = p(y)^{-1}p(y|x)p(x),$$
 (4)

for $p(y) = \int p(y|x)p(x)dx$ the normalising constant, also know as the marginal likelihood (MLL). This later quantity provides an objective for optimising hyperparameters, such as the regularisation strength λ . The discrepancy among plausible reconstructions in the posterior indicates uncertainty.

This work partially departs from the established framework in that it *solely concerns itself with characterising plausible reconstructions around the mode* \hat{x} [51]. This has two key advantages, i) when using NN models, the likelihood becomes a strongly multi-modal function, which in turn makes the full Bayesian update intractable. On the other hand, the posterior for the linearised model is quadratic; ii) even if we could obtain the full Bayesian posterior, downstream stakeholders without expertise in probability are likely to have little use for it. Instead, a single reconstruction together with its pixel-wise uncertainty may be more interpretable to end-users.

3.3 The Deep Image Prior (DIP)

The DIP [73], [74] reparametrises the reconstructed image as the output of a CNN $x(\theta)$ with a fixed input, which we omit from our notation for clarity, and learnable parameters $\theta \in \mathbb{R}^{d_{\theta}}$ (we overload x to refer to a point in \mathbb{R}^{d_x} and the injection $x : \mathbb{R}^{d_{\theta}} \to \mathbb{R}^{d_x}$ given by the DIP neural network). This has been found to provide a favourable loss landscape for optimisation [66]. Penalising the TV of the DIP's output avoids the need for early stopping and improves reconstruction fidelity [9], [50]. The resulting optimisation problem is

$$\hat{\theta} \in \underset{\theta \in \mathbb{R}^{d_{\theta}}}{\operatorname{argmin}} \| \mathbf{A}x(\theta) - y \|_{2}^{2} + \lambda \mathrm{TV}(x(\theta)),$$
(5)

and the recovered image is given by $\hat{x} = x(\theta)$. U-Net is the standard choice of CNN architecture [62]. The DIP parameters must be optimised separately for each new measurement *y*. Fortunately, the cost of this optimisation can be greatly lessened by pretraining [11], [45].

3.4 Bayesian inference with linearised neural networks

Adopting an NN parametrisation of the reconstructed image, as in section 3.3, makes the Bayesian posterior distribution in eq. (4) intractable. Instead, in the present work, we are only interested in the uncertainty associated with a specific regularised reconstruction \hat{x} , obtained per eq. (5). To this end, we take a first-order Taylor expansion of the CNN function $x(\theta)$ around its optimised parameters $\hat{\theta}$ [40], [44], [51],

$$h(\theta) \coloneqq x(\hat{\theta}) + J(\theta - \hat{\theta}), \tag{6}$$

where $J \coloneqq \frac{\partial x(\theta)}{\partial \theta}|_{\theta=\hat{\theta}} \in \mathbb{R}^{d_x \times d_\theta}$ is the Jacobian of the CNN function with respect to its parameters evaluated at $\hat{\theta}$. We use this tangent linear model to obtain error-bars for the DIP

reconstruction $x(\hat{\theta})$, while keeping $x(\hat{\theta})$ as the predictive mean.

When the observation noise is Gaussian, as is the case for the inverse problem formulation in eq. (1), and a Gaussian prior is placed on θ , we recover the conjugate setting; the posterior distribution over the linearised model's reconstructions is Gaussian with predictive covariance $\Sigma_{x|y} = J\Sigma_{\theta|y}J^{\top}$, where the posterior covariance over the parameters is given by $\Sigma_{\theta|y} = (J^{\top}A^{\top}AJ + \Sigma_{\theta\theta}^{-1})^{-1}$, for $\Sigma_{\theta\theta} \in \mathbb{R}^{d_{\theta} \times d_{\theta}}$ the covariance of the Gaussian prior. Combining the Gaussian linear model's error-bars with the DIP reconstruction, our predictive distribution is the Gaussian $\mathcal{N}(\hat{x}, \Sigma_{x|y})$. In this conjugate setting, the marginal likelihood of the linearised model can also be computed in closed form and used to tune hyperparameters [3], [5], [39], [51].

Computing the posterior covariance over linear model parameters $\Sigma_{\theta|y}$ has a cost scaling as $\mathcal{O}(d^3_{\theta})$. For large CNNs, such as the U-Nets, this is intractable [22]. In section 5 and section 6, we derive a dual (observation space) approach with a cost scaling as $\mathcal{O}(d^3_y)$ and detail approaches to efficient implementation. Furthermore, when conjugacy is lost, for instance due to the prior being non-Gaussian, the Laplace approximation is often used to approximate the posterior with a Gaussian surrogate. However, as we will see in section 4, the TV regulariser does not admit a Laplace approximation. Section 4 and section 5 are dedicated to addressing this issue.

4 THE TOTAL VARIATION AS A PRIOR

The regularised reconstruction objective presented in eq. (3) can be interpreted as the negative log of an unormalised posterior distribution over images. In this context, the TV regulariser in eq. (2) corresponds to a prior over candidate reconstructions of the form

$$p(x) = Z_{\lambda}^{-1} \exp(-\lambda \mathrm{TV}(x)), \tag{7}$$

where $Z_{\lambda} = \int \exp(-\lambda TV(x)) dx$ is its normalisation constant (the prior is improper, since constant vectors are in the null space of the derivative operator). Working with this prior is computationally intractable because Z_{λ} does not admit a closed form. The Laplace method, which consists of a locally quadratic approximation, does not solve the issue because the second derivative of the TV regulariser is zero everywhere it is defined.

As an alternative to enforce local smoothness in the reconstruction, we construct a Gaussian prior $\mathcal{N}(0, \Sigma_{xx})$ with covariance $\Sigma_{xx} \in \mathbb{R}^{d_x \times d_x}$ given by the Matern-1/2 kernel

$$[\Sigma_{xx}]_{ij,i'j'} = \sigma^2 \exp\left(\frac{-\mathrm{d}(i-i',j-j')}{\ell}\right),\tag{8}$$

where i, j index the spatial locations of pixels of x, as in eq. (2), and $d(a, b) = \sqrt{a^2 + b^2}$ denotes the Euclidean vector norm. The hyperparameter $\sigma^2 \in \mathbb{R}^+$ informs the pixel amplitude while the lengthscale parameter $\ell \in \mathbb{R}^+$ determines the correlation strength between nearby pixels.

The expected TV associated with our Gaussian prior is

$$\kappa := \mathbb{E}_{x \sim \mathcal{N}(x; 0, \Sigma_{xx})}[\mathrm{TV}(x)] = c\sigma \sqrt{1 - \exp(-\ell^{-1})}, \quad (9)$$

with *c* a constant. See the SM for a proof. Here and below, we may omit the dependence of κ on (ℓ, σ^2) from our




Fig. 2. Samples from priors. From left to right. Plot 1 shows a histogram of the average sample TV reporting an overlap between the TV and TV-PredCP priors. The factorised Gaussian prior results in larger TV values. Plot 2 shows an analogous histogram using samples from the linearised DIP (lin.-DIP) fitted to a KMNIST image, where the hyperparameters (ℓ , σ^2) have been optimised both with and without the TV-PredCP term. Plots 3-5 show samples from the TV, TV-PredCP, and factorised Gaussian priors proposed in section 4, drawn using Hamiltonian Monte Carlo (HMC). Qualitatively, the TV prior produces samples with more correlated nearby pixel values than the factorised prior. The TV-PredCP prior captures this effect and produces even smoother samples, likely due to the presence of longer range correlation in the Matern-1/2 covariance. Plots 6-7 show prior samples from the linearised-DIP, which produces samples containing the structure of the KMNIST image used to train the network. The TV-PredCP term in the DIP hyperparameter optimisation to lead to smoother samples with less artefacts.

notation for clarity. For fixed pixel amplitude σ^2 , the expected reconstruction TV κ is a bijection of the lengthscale ℓ . We leverage this fact within the PredCP framework of [57] to construct a prior over ℓ that will favour reconstructions with low TV

$$p(\ell) = \operatorname{Exp}(\kappa) \left| \frac{\partial \kappa}{\partial \ell} \right|. \tag{10}$$

The hierarchical prior over images, given by

$$x|\ell \sim \mathcal{N}(x; 0, \Sigma_{xx}), \quad \ell \sim \operatorname{Exp}(\kappa) |\partial \kappa / \partial \ell|,$$
 (11)

is Gaussian for fixed ℓ , and thus the prior is conditionally conjugate to Gaussian-linear likelihoods.

Empirically, fig. 2 shows strong agreement between samples, drawn with Hamiltonian Monte Carlo, from the described TV-PredCP prior and the intractable TV prior, both qualitatively and in terms of distribution over image TV.

5 THE LINEARISED DIP

In this section, we build a probabilistic model that aims to characterise diverse plausible reconstructions around $\hat{\theta}$, a mode of the regularised DIP objective, which we assume to have obtained using eq. (5). Section 5.1 describes the construction of a linearised surrogate for the DIP reconstruction. Section 5.2 describes how to compute the surrogate model's error-bars and use them to augment the DIP reconstruction. Section 5.3 discusses how we include the effects of TV regularisation into the surrogate model. Finally, in section 5.4, we describe a strategy to choose the surrogate model's prior hyperparameters using a marginal likelihood objective.

5.1 From a prior over parameters to a prior over images

Upon training the DIP network to an optimal TV-regularised setting $\hat{x} = x(\hat{\theta})$ using eq. (5), we linearise the network around $\hat{\theta}$ by applying eq. (6), and obtain the affine-in- θ function $h(\theta)$. The error-bars obtained from Bayesian inference with $h(\theta)$ will act as a surrogate for the uncertainty in \hat{x} . To this end, we build the following hierarchical model,

$$y|\theta \sim \mathcal{N}(y; Ah(\theta), \sigma_y^2 \mathbf{I}),$$

$$\theta|\ell \sim \mathcal{N}(\theta; 0, \Sigma_{\theta\theta}(\ell)), \quad \ell \sim p(\ell), \tag{12}$$

where we have placed a Gaussian prior over the parameters θ that, in turn, depends on the lengthscale ℓ . The choice of distribution over the lengthscale will allow us to incorporate

TV constraints into the computed error-bars, cf. section 5.3. We have introduced the noise variance σ_y^2 as an additional hyperparameter which we will learn using the marginal like-lihood (details in section 5.4). Importantly, conditional on a value of ℓ , this is a conjugate Gaussian-linear model and thus the posterior distributions over θ and over reconstructions are Gaussian and have a closed form.

To provide intuition about the linearised model, we push samples from $\theta \sim \mathcal{N}(\theta; 0, \Sigma_{\theta\theta})$, through *h*. The resulting samples are drawn from a Gaussian prior distribution over reconstructions with covariance $\Sigma_{xx} \in \mathbb{R}^{d_x \times d_x}$ given by $J\Sigma_{\theta\theta}J^{\top}$. Here, the Jacobian *J* introduces structure from the NN function around the linearisation point $\hat{\theta}$. Indeed, fig. 2 shows that samples contain a large amount of the structure of the KMNIST character that the DIP was trained on.

5.2 Efficient posterior predictive computation

We augment the DIP reconstruction \hat{x} with Gaussian predictive error-bars computed with the linearised model hdescribed in eq. (12), yielding $\mathcal{N}(\hat{x}, \Sigma_{x|y})$. The posterior covariance $\Sigma_{x|y}$ is given by the Sherman–Morrison–Woodbury (SMW) formula

$$\Sigma_{x|y} = J(\sigma_y^{-2}J^{\top}A^{\top}AJ + \Sigma_{\theta\theta}^{-1})^{-1}J^{\top}$$
(13)
= $\Sigma_{xx} - \Sigma_{xy}\Sigma_{yy}^{-1}\Sigma_{xy}^{\top},$

where $\Sigma_{xx} = J\Sigma_{\theta\theta}J^{\top}$, $\Sigma_{xy} = \Sigma_{xx}A^{\top}$ and $\Sigma_{yy} = A\Sigma_{xx}A^{\top} + \sigma_y^2 I$. The constant-in- θ terms in h do not affect the uncertainty estimates, and thus the error-bars match those of the simple linear model $J\theta$. Importantly, eq. (13) depends on the inverse of the observation space covariance Σ_{yy}^{-1} , as opposed to the covariance over reconstructions, or parameters. Thus, eq. (13) scales as $\mathcal{O}(d_x d_y^2)$ as opposed to $\mathcal{O}(d_x^3)$ or $\mathcal{O}(d_\theta^3)$ for the morestandard-in-the-literature output (reconstruction) space or parameter space approaches, respectively [21], [40].

5.3 Incorporating the TV-smoothness

We aim to impose constraints on h's error-bars, such that our model only considers low TV reconstructions as plausible. For this, we place a block-diagonal Matern-1/2 covariance Gaussian prior on our linearised model's weights, similarly to [27]. Specifically, we introduce dependencies between parameters belonging to the same CNN convolutional filter as

$$[\Sigma_{\theta\theta}]_{kij,k'i'j'} = \sigma^2 \exp\left(\frac{-\mathrm{d}(i-i',j-j')}{\ell_d}\right) \delta_{kk'}, \quad (14)$$

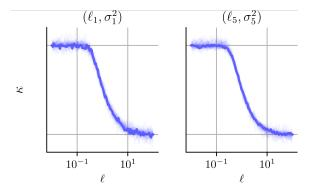


Fig. 3. Experimental evidence of monotonicity between ℓ and κ , implying the desired invertibility of the mapping, computed over 50 KMNIST test images for two blocks of the linearised 3-scale U-Net: the input block (ℓ_1,σ_1^2) and the outermost 3×3 convolutional block (ℓ_5,σ_5^2) . We draw 500 samples to estimate κ for each value of $\ell.$

where k indexes the convolutional filters in the CNN, $\delta_{kk'}$ denotes Kronecker symbol, and (i, j) index the spatial locations of specific parameters within a filter. The lengthscale ℓ_d regulates the filter smoothness. Intuitively, an image generated from convolutions with smoother filters will present lower TV, and indeed fig. 3 shows a bijective relationship between this quantity and the filter lengthscale. The hyperparameter σ_d^2 determines the marginal prior variance.

Both parameters are defined per architectural block $d \in \{1, 2, ..., D\}$ in the U-Net and we write $\ell = [\ell_1, \ell_2, ..., \ell_D]$ and $\sigma^2 = [\sigma_1^2, \sigma_2^2, ..., \sigma_D^2]$. The chosen U-Net architecture is fully convolutional and thus eq. (14) applies to all parameters, reducing to a diagonal covariance for 1×1 convolutions. A diagram of the architecture highlighting the described prior blocks 1, ..., D is in fig. 4.

To enforce TV-smoothness, we adopt the strategy outlined in section 4. Since choosing a large ℓ enforces smoothness in the output, a prior placed over the filter lengthscales ℓ can act as a surrogate for the TV prior. To make this connection explicit, we construct a TV-PredCP [57]

$$p(\ell) = \prod_{d=1}^{D} p(\ell_d) = \prod_{d=1}^{D} \operatorname{Exp}(\kappa_d) \left| \frac{\partial \kappa_d}{\partial \ell_d} \right|, \quad (15)$$

with
$$\kappa_d := \mathbb{E}_{\mathcal{N}(\hat{\theta}_d, \Sigma_{\theta_d}\theta_d) \prod_{i=1, i \neq d}^{D} \delta(\theta_i - \hat{\theta}_i)} [\lambda \mathrm{TV}(h(\theta))],$$
 (16)

where κ_d is the expected TV of the CNN output over the prior uncertainty in the parameters of block d when all other entries of θ are fixed to $\bar{\theta}$. This latter choice ensures the mean reconstruction matches \hat{x} . We relate the expected TV to the filter lengthscale ℓ_d by means of the change of variables formula. The separable-across-blocks form of $p(\ell)$ and consequent block-wise definition of κ_d ensures dimensionality preservation, formally needed in the change of variables. By the triangle inequality, it can be verified that $\sum_{d} \kappa_{d}$ is an upper bound on the expectation under the joint distribution $\mathbb{E}_{\mathcal{N}(\theta;\hat{\theta},\Sigma_{\theta,\theta})}[\mathrm{TV}(h(\theta))]$; see the SM for a proof. Note that eq. (15) can be computed analytically. However, its direct computation is costly and we instead rely on numerical methods described in section 6. In fig. 2 (cf. plot 2 and plots 6-7), we show samples from $\mathcal{N}(x; 0, \Sigma_{xx})$ where ℓ is chosen using the marginal likelihood with TV-PredCP constraints (discussed subsequently in section 5.4). Incorporating the TV-PredCP leads to smoother samples with less discontinuities.

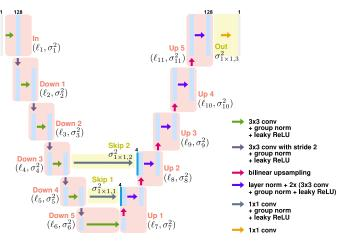


Fig. 4. A schematic illustration of the U-Net architecture used in the numerical experiments on Walnut data (see section 7.2). For KMNIST, we use a reduced, 3-scale U-Net without group norm layers (see fig. 21). Each light-blue rectangle corresponds to a multi-channel feature map. We highlight the architectural components corresponding to each block $1, \ldots, D$ for which a separate prior is defined with red and yellow boxes.

5.4 Type-II MAP learning of hyperparameters

The calibration of our predictive Gaussian error-bars, as described above, depends crucially on the choice of the hyperparameters of the linearised hierarchical model given in eq. (12) [5], that is, on the values of $(\sigma_y^2, \sigma^2, \ell)$. For a given lengthscale ℓ , Gaussian-linear conjugacy leads to a closed form marginal likelihood objective to learn these hyparameters. In turn, to learn ℓ , we combine the aforementioned objective with the TV-PredCP's log-density, which acts as a regulariser. The resulting expression resembles a Type-II *maximum a posteriori* (MAP) [61] objective

$$\log p(y|\ell; \sigma_y^2, \sigma^2) + \log p(\ell; \sigma^2) \approx - \frac{1}{2} \sigma_y^{-2} ||y - \operatorname{Ax}(\hat{\theta})||_2^2 - \frac{1}{2} \hat{\theta}_h^\top \Sigma_{\theta\theta}^{-1}(\ell, \sigma^2) \hat{\theta}_h \qquad (17)$$
$$- \frac{1}{2} \log |\Sigma_{yy}| - \sum_{d=1}^D \kappa_d(\ell, \sigma^2) + \log \left| \frac{\partial \kappa_d(\ell, \sigma^2)}{\partial \ell_d} \right| + B,$$

where *B* is a constant independent of the hyperparameters and the vector $\hat{\theta}_h \in \mathbb{R}^{d_\theta}$ is the posterior mean of the linear model's parameters. See the SM for the detailed derivation of the expression. Following [3], we compute this vector by minimising $\sigma_y^{-2} ||Ah(\theta_h) - y||_2^2 + \lambda TV(h(\theta_h))$. It is worth noting that the vector $\hat{\theta}_h$ did not appear in our predictive distribution over reconstructions eq. (13), since we use the DIP reconstruction as the predictive mean. The bottleneck in evaluating eq. (17) is the log-determinant of the observation covariance Σ_{yy} , which has a cost $\mathcal{O}(d_y^3)$. In the following section we describe scalable ways to approximate the logdeterminant together with other expensive to compute quantities required for prediction.

6 TOWARDS SCALABLE COMPUTATION

In a typical tomography setting, the dimensionality d_x of the reconstructed image \hat{x} and d_y of the observation ycan be large, e.g. $d_x > 1e5$ and $d_y > 1e3$. Due to the former, holding in memory the input space covariance matrices (e.g. Σ_{xx} and $\Sigma_{x|y}$) is infeasible. The latter greatly complicates the computation of the log-determinant of the observation space covariance Σ_{yy} in the marginal likelihood eq. (17) (or its gradients), and its inverse in the posterior predictive distribution eq. (13), which scale as $\mathcal{O}(d_y^3)$ and $\mathcal{O}(d_x d_y^2)$, respectively. To scale our approach to tomographic problems, throughout this paper, we only access Jacobian and covariance matrices through matrix–vector products, commonly known as *matvecs*. Specifically, our workhorses are products resembling $v_x^\top \Sigma_{xx}$ and $v_y^\top \Sigma_{yy}$ for $v_x \in \mathbb{R}^{d_x}$ and $v_y \in \mathbb{R}^{d_y}$. We compute $v_y^\top \Sigma_{yy}$ through successive matvecs with the components of Σ_{yy}

$$v_y^{\top} \Sigma_{yy} = v_y^{\top} \left(\mathbf{A} J \Sigma_{\theta \theta} J^{\top} \mathbf{A}^{\top} + \sigma_y^2 \mathbf{I}_{d_y} \right), \tag{18}$$

and we compute $v_x^{\top} \Sigma_{xx}$ similarly. We compute Jacobian vector products $v_{\theta}^{\top} J^{\top}$ for $v_{\theta} \in \mathbb{R}^{d_{\theta}}$ using forward mode automatic differentiation (AD) and $v_x^{\top} J$ using backward mode AD, using the functorch library [36]. We compute products with $\Sigma_{\theta\theta}$ by exploiting its block diagonal structure. All these operations can be batched using modern numerical libraries (i.e. functorch, GpyTorch [28], PyTorch) and GPUs.

6.1 Conjugate gradient log-determinant gradients

For the TypeII-MAP optimisation in eq. (17), we estimate the gradients of $\log |\Sigma_{yy}|$ with respect to the parameters of interest ϕ using the stochastic trace estimator [38]

$$\frac{\partial \log |\Sigma_{yy}|}{\partial \phi} = \operatorname{Tr} \left(\Sigma_{yy}^{-1} \frac{\partial \Sigma_{yy}}{\partial \phi} \right)$$

$$= \mathbb{E}_{v \sim \mathcal{N}(v; 0, P)} \left[v^{\top} \Sigma_{yy}^{-1} \frac{\partial \Sigma_{yy}}{\partial \phi} P^{-1} v \right],$$
(19)

where P is a preconditioner matrix. We approximately solve the linear system $v^{\top}\Sigma_{yy}^{-1}$ for batches of probe vectors v using the GPyTorch preconditioned conjugate gradient (PCG) implementation [24], [28].

Our preconditioner P is constructed using randomised SVD. Specifically, we approximate $AJ\Sigma_{\theta\theta}J^{\top}A^{\top}$ —for simplicity denoted as $H \in \mathbb{R}^{d_y \times d_y}$ —as $\tilde{U}\tilde{\Lambda}\tilde{U}^{\top}$, using a randomised eigendecomposition algorithm [32], [55]. The approach first computes an orthonormal basis capturing the space spanned by H's columns. The idea is to obtain a matrix Q with r orthonormal columns, that approximates the range of H. This is done by constructing a standard normal test matrix $\Omega \in \mathbb{R}^{d_y \times r}$, and computing the (thin) QR decomposition of $H\Omega$. Once Q is computed, we solve for a symmetric matrix $B \in \mathbb{R}^{r \times r}$ (much smaller than H) such that *B* approximately satisfies $B(Q^{+}\Omega) \approx Q^{+}H\Omega$. We then compute the eigendecomposition of $B, V\Lambda V^{\top}$, and recover U = QV. This method requires $\mathcal{O}(r)$ matvecs resembling Hv to construct not only an approximate basis but also its complete factorisation. Finally, the preconditioner P is defined as $\tilde{U}\tilde{\Lambda}\tilde{U}^{\top} + \sigma_v^2 I$. To compute $P^{-1}v$ efficiently, we make use of the SMW formula. Since P depends on ϕ , we interleave the updates of P with the optimisation of eq. (17).

6.2 Ancestral sampling for TV-PredCP optimisation

For large images, exact evaluation of eq. (16) for the expected TV is computationally intractable. Instead, we estimate the

gradient of κ_d with respect to the parameters of interest $\phi = (\sigma^2, \ell)$ using a Monte-Carlo approximation to

$$\frac{\partial \kappa_d}{\partial \phi} = \mathbb{E}_{\theta_d \sim \mathcal{N}(\theta_d; \hat{\theta}_d, \Sigma_{\theta_d \theta_d})} \left[\frac{\partial \mathrm{TV}(x)}{\partial x} J_d \frac{\partial \theta_d}{\partial \phi} \right], \qquad (20)$$

where $\frac{\partial \text{TV}(x)}{\partial x}$ is evaluated at the sample $x=J_d\theta_d$ and $\frac{\partial \theta_d}{\partial \phi}$ is the reparametrisation gradient for θ_d , a prior sample of the weights of CNN block *d*. Since the second derivative of the TV semi-norm is almost everywhere zero, the gradient for the change of variables volume ratio is

$$\frac{\partial^2 \kappa_d}{\partial \phi^2} = \mathbb{E}_{\theta_d \sim \mathcal{N}(\theta_d; \hat{\theta}_d, \Sigma_{\theta_d} \theta_d)} \left[\frac{\partial \mathrm{TV}(x)}{\partial \phi} J_d \frac{\partial^2 \theta_d}{\partial \phi^2} \right].$$
(21)

6.3 Posterior covariance matrix estimation by sampling

The covariance matrix $\Sigma_{x|y}$ is too large to fit into memory for most tomographic reconstructions. Instead, we follow [80] in drawing samples from $\mathcal{N}(x; 0, \Sigma_{x|y})$ via Matheron's rule

$$x_{x|y} = x + \Sigma_{xy} \Sigma_{yy}^{-1} (\epsilon - Ax_0);$$

$$x_0 = J\theta_0; \quad \theta_0 \sim \mathcal{N}(\theta; 0, \Sigma_{\theta\theta}); \quad \epsilon \sim \mathcal{N}(\epsilon; 0, \sigma_y^2 \mathbf{I}). \quad (22)$$

The biggest cost lies in constructing Σ_{yy} , which is achieved by applying eq. (18) to the standard basis vectors $\Sigma_{yy} = [e_1, e_2, \dots e_{d_y}]^\top \Sigma_{yy}$. We then perform its Cholesky factorisation as an intermediate step towards matrix inversion, both relatively costly operations. Fortunately, we only have to repeat these once, after which the sampling step in eq. (22) can be evaluated cheaply. Alternatively, as in eq. (19), we can compute the solution of the linear system, $\Sigma_{yy}^{-1}v_y$ for any v_y via PCG, without explicitly assembling (thus storing in memory) the measurement covariance matrix, or computing its Cholesky factorisation. This approach allows us to scale the sampling operation to large measurement spaces, where the matrix Σ_{yy} may not fit in memory.

The samples drawn are zero mean, as the quantities we are interested in do not depend on the linear model's mean. The full predictive covariance matrix $\Sigma_{x|y}$ does not fit in memory. However, we only expect our predictions to be correlated for nearby pixels. Thus, we estimate cross covariances for patches of only up to 10×10 adjacent pixels using the stabilised formulation of [54]: $\hat{\Sigma}_{x|y} = \frac{1}{2k} \left[\sum_{j=1}^{k} x_j^2 + x_j x_j^\top \right]$ for $(x_j)_{j=1}^k$ samples from the posterior predictive over a patch. Using larger patches yields little to no improvements.

We now turn to accelerating Jacobian matvecs through approximate computations. Table 1 shows that the Jacobian matvecs involved in sampling from the posterior predictive $(2 \times v_{\theta}^{\top} J^{\top} + 1 \times v_x^{\top} J)$ take $\approx 100 \%$ of this step's computation time (2.4 h). To address this inefficiency, we construct a lowrank approximation J of the Jacobian matrix J, which we store in memory. $v_{\theta}^{+}J^{+}$ and $v_{x}^{+}J$ can then be computed via matrix multiplication (as opposed to automatic differentiation), which is a highly optimised primitive. This allows for a fast yet approximate computation of matvecs with Σ_{yy} by substituting J into eq. (18). In turn, this results in faster sampling from the posterior predictive, bring it from 2.4 hours down to less than a minute. We construct Jsimilarly to P in section 6.1. That is, following [32], we build a structured *r*-rank approximation to *J*, by having access only to matvecs with J and J^+ .




Fig. 5. Exemplary character recovered from y (using 5 angles and $\eta(5\%)$) with lin.-DIP and DIP-MCDO along with respective uncertainty estimates.

TABLE 1 Wall-clock time for the different steps of our algorith when applied to the Walnut data (see section 7.2) using A100 GPU. d_y, d_x, d_θ are n. observed pixels, reconstructed pixels, NN params respectively.

Computations reported below the dotted line are in double precision.

	wall-clock time
DIP optim. (after pretraining [11])	<0.1 h
Hyperparam. optim. (MLL)	26.2 h
Hyperparam. optim. (TV-MAP)	35.4 h
Assemble Σ_{yy}	2.7 h
Draw 4096 posterior samples	2.4 h
(Evaluate 4096 times $2 \times v_{\theta}^{\top} J^{\top} + 1 \times v_x^{\top} J$)	2.4 h
Draw 4096 posterior samples (\tilde{J} & PCG)	$0.1 \mathrm{h} \;(+0.2 \mathrm{h} \;\mathrm{for}\; ilde{J})$
(Evaluate 4096 times $2 \times v_{\theta}^{\top} \tilde{J}^{\top} + 1 \times v_x^{\top} \tilde{J}$)	$<0.1 \text{ min} (+0.2 \text{ h for } \tilde{J})$

7 EXPERIMENTAL EVALUATION

In this section, we experimentally evaluate: i) the properties of the models and priors discussed in sections 4 and 5, and whether they lead to accurate reconstructions and calibrated uncertainty; ii) the fidelity of the approximations described in section 6; and iii) the performance of the proposed method "linearised-DIP" (lin.-DIP) relative to the previous MC dropout (MCDO) based probabilistic formulation of DIP [47]. We attempted to include DIP-SGLD [17] in our analysis, but were unable to get the method to produce competitive results on tomographic reconstruction problems. For each individual image to be reconstructed, we employ the following linearised DIP inference procedure: i) optimise the DIP weights via eq. (5), obtaining $\hat{x} = x(\theta)$; ii) optimise prior hyperparameters (σ_y^2 , ℓ , σ^2) via eq. (17); iii) assemble and Cholesky decompose Σ_{yy} with eq. (18) (this step can be accelerated using approximate methods section 6.3); iv) compute posterior covariance matrices either via eq. (13), or estimate them via eq. (22).

7.1 Reconstruction of KMNIST digits

Our initial analysis uses simulated CT data obtained by applying eq. (1) to 50 images from the test set of the Kuzushiji-MNIST (KMNIST) dataset: 28×28 ($d_x = 784$) grayscale images of Hiragana characters [18]. For each image, we choose the noise standard deviation to be either 5% or 10% of the mean of Ax, denoted as $\eta(5\%)$ or $\eta(10\%)$. The forward

operator A is taken to be the discrete Radon transform, assembled via ODL [1], a commonly employed software package in CT reconstruction. For KMNIST we use a U-Net with depth of 3 and 76905 parameters (a down-sized net compared to the one in fig. 4).

7.1.1 Comparing linearised DIP with network-free priors

We first evaluate the priors described in section 4, that is, the intractable TV prior, the proposed TV-PredCP with a Matern-1/2 kernel and a factorised Gaussian prior, by performing inference in the setting where the operator A collects 5 angles ($d_y = 205$) sampled uniformly from 0° to 180° and is applied to 50 KMNIST test set images. Here, 10% noise is added. This results in a very ill-posed reconstruction problem, maximising the relevance of the prior. We select the σ_y^2 and λ hyperparameters for the factorised Gaussian prior and the intractable TV prior respectively such that the posterior mean's PSNR is maximised across a validation set of 10 images from the KMNIST training set. We keep the choice of σ_y^2 and λ hyperparameters from the first two models for our experiments with the third model (Matern-1/2 with TV-PredCP prior over ℓ). For all priors, we perform inference with the NUTS HMC sampler. We run 5 independent chains for each image. We burn these in for 3×10^3 steps each and then proceed to draw 10⁴ samples with a thinning factor of 2. We evaluate test log-likelihood using Gaussian Kernel Density Estimation (KDE) [67]. The kernel bandwidth is chosen using cross-validation on 10 images from the training set.

The results in table 2 show that the TV-PredCP performs best in terms of the test log-likelihood and both posterior mean and posterior mode PSNR, followed by the TV and then the factorised Gaussian. This is somewhat surprising considering that this prior was designed as an approximation to the intractable TV prior. We hypothesise that this may be due to the Matern model allowing for faster transitions in the image than the TV prior, while still capturing local correlations, as shown qualitatively in fig. 2. This property may be well-suited to the KMNIST datasets, where most pixels either present large amplitudes or are close to 0. For comparison, we include results for DIP-based predictions, which handily outperform all non-NN-based methods.

TABLE 2

Quantitative results for inference with the different priors introduced in section 4. Results for lin.-DIP prior are also provided to facilitate their comparison. We report both the PSNR of $\mathbb{E}[x|y]$, which denotes the posterior mean reconstruction, and the PSNR of \hat{x} , which denotes the posterior mode found through optimisation.

	log-likelihood	$\mathbb{E}[x y]$	\hat{x}
Fact. Gauss.	0.30 ± 0.17	16.15 ± 0.38	14.89 ± 0.38
TV	0.49 ± 0.14	16.32 ± 0.38	16.29 ± 0.41
TV-PredCP	$\textbf{0.65} \pm \textbf{0.12}$	$\textbf{16.55} \pm \textbf{0.39}$	$\textbf{17.48} \pm \textbf{0.39}$
linDIP (MLL)	1.63 ± 0.08	_	19.46 ± 0.52
linDIP (TV-MAP)	1.63 ± 0.09	_	19.46 ± 0.52

7.1.2 Comparing calibration with DIP uncertainty quantification baselines

Using KMNIST, we construct test cases of different illposedness by simulating the observation y with four different angle sub-sampling settings for the linear operator A: 30 ($d_y=1230$), 20 ($d_y=820$), 10 ($d_y=410$) and 5 ($d_y=205$) angles are taken uniformly from the range 0° to 180° . We consider two noise configurations by adding either 5% or 10% noise to the exact data Ax. We evaluate all DIP-based methods using the same 50 randomly chosen KMNIST test set images. To ensure a best-case showing of the methods, we choose appropriate hyperparameters for each number of angles and white noise percentage setting by applying gridsearch cross-validation, using 50 images from the KMNIST training dataset. Specifically, we tune the TV strength λ and the number of iterations for linearised DIP. Due to the reduced image size, we apply linearised DIP as in section 5, without approximate computations. As an ablation study, we include additional baselines: linearised DIP without the TV-PredCP prior over hyperparameters (labelled MLL), and DIP reconstruction with a simple Gaussian noise model consisting of the back-projected observation noise $\mathcal{N}(x; \hat{x}, \sigma_{A}^{2}I)$, with $\sigma_{\rm A}^2 = \sigma_y^2 \operatorname{Tr}(({\rm A}^{\top}{\rm A})^{\dagger}) d_x^{-1}$ where $\sigma_y^2 = 1$ (labelled $\sigma_y^2 = 1$). Note that non-dropout methods share the same DIP parameters $\hat{\theta}$, and thus the same mean reconstruction. Hence, higher values in log-density indicate better uncertainty calibration, i.e., the predictive standard deviation better matches the empirical reconstruction error. DIP-MCDO does not provide an explicit likelihood function over the reconstructed image. We model its uncertainty with a Gaussian predictive distribution with covariance estimated from 2^{14} samples. MNIST images are quantised to 256 bins, but our models make predictions over continuous pixel values. Thus, we simulate a de-quantisation of KMNIST images by adding a noise jitter term of variance approximately matching that of a uniform distribution over the quantisation step [35].

Table 3 shows the test log-likelihood for all the methods and experimental settings under consideration. The peak signal-to-noise ratio (PSNR) and Structural Similarity Index (SSIM) of posterior mean reconstructions are given in table 4. All methods show similar PSNR with the standard DIP (with TV regularisation) obtaining better PSNR in the very illposed setting (5 angles) and MCDO obtaining marginally better reconstruction in all others. Despite this, the linearised DIP outperforms all baselines in terms of test log-likelihood in all settings. Furthermore, since the DIP provides 4dB higher PSNR reconstructions than the non-DIP based priors (cf. table 2), linearised DIP handily obtains a better test loglikelihood than these more-traditional methods. Mean and std-err of test log-likelihood computed over 50 KMNIST test images for all methods under consideration.

	angles: 5	10	20	30
DIP ($\sigma_y^2 = 1$)	0.68 ± 0.14	1.57 ± 0.02	1.85 ± 0.02	2.02 ± 0.02
DIP-MČDO	0.74 ± 0.13	1.60 ± 0.02	1.87 ± 0.02	2.05 ± 0.02
linDIP (MLL)	$\textbf{1.90} \pm \textbf{0.14}$	$\textbf{2.57} \pm \textbf{0.09}$	$\textbf{2.94} \pm \textbf{0.10}$	$\textbf{3.09} \pm \textbf{0.12}$
linDIP (TV-MAP)	$\textbf{1.88} \pm \textbf{0.15}$	$\textbf{2.59} \pm \textbf{0.10}$	$\textbf{2.96} \pm \textbf{0.10}$	$\textbf{3.11} \pm \textbf{0.12}$
η (10%) #a	ingles: 5	10	20	30
DIP $(\sigma_y^2 = 1)$	0.27 ± 0.17	1.31 ± 0.04	1.62 ± 0.03	1.76 ± 0.04
DIP-MČDO	0.42 ± 0.14	1.39 ± 0.04	1.70 ± 0.03	1.85 ± 0.04
linDIP (MLL)	$\textbf{1.63} \pm \textbf{0.08}$	$\textbf{2.11} \pm \textbf{0.07}$	$\textbf{2.43} \pm \textbf{0.07}$	$\textbf{2.59} \pm \textbf{0.08}$

TABLE 4 PSNR [dB] / SSIM of the reconstruction posterior mean, averaged over 50 KMNIST test images for all inference methods.

η (5%)	#angles: 5	10	20	30
DIP	21.42/ 0.890	27.92/ 0.977	31.21/ 0.988	32.93/ 0.991
DIP-MCDO	20.95/0.882	28.26/ 0.977	31.65 /0.986	33.45/0.990
η (10%)	#angles: 5	10	20	30
<u>η (10%)</u> DIP	#angles: 5 19.46/ 0.846	10 24.56/ 0.956	20 27.27/ 0.974	30 28.57/ 0.980

TABLE 5
Evaluation of our approximate covariance estimation methods in terms
of test log-likelihood over 10 KMNIST test images considering the 20
angle ($d_{\mu} = 820$) setting and using linDIP (MLL).

	exact	sampled	sampled	sampled cov.
η (%)	cov. eq. (13)	cov. eq. (22)	cov. (<i>Ĩ</i>) eq. (22)	(<i>J̃</i> & PCG) eq. (22)
5	2.80 ± 0.06	2.80 ± 0.06	2.68 ± 0.09	2.62 ± 0.09
10	2.26 ± 0.06	2.26 ± 0.06	2.21 ± 0.06	2.22 ± 0.06

Figure 5 shows an exemplary character recovered from a simulated observation y (using 20 angles and 5% noise) with both linearised DIP and DIP-MCDO along with their associated uncertainty maps and calibration plots. DIP-MDCO systematically underestimates uncertainty for pixels on which the error is large, explaining its poor test loglikelihood. The pixel-wise standard deviation provided by linearised DIP (TV-MAP) better correlates with the reconstruction error.

7.1.3 Evaluating the fidelity of sample-based predictive covariance matrix estimation

We evaluate the accuracy of the sampling, conjugate gradient and low rank based approximations to constructing the predictive covariance $\Sigma_{x|y}$ discussed in section 6. As a reference, we compute the exact predictive covariance as in eq. (13), which is tractable for KMNIST. Our approximate methods use eq. (22) to draw zero mean samples and use these to estimate $\hat{\Sigma}_{x|y} = 1/k \sum_{j=1}^{k} x_k x_k^{\top}$. We construct the exact covariance matrix, forgoing patch-based approximations and stabilised estimators as to isolate the effect of using different approaches to sampling. Table 5 shows that estimating the covariance matrix using exact samples provides no decrease in performance relative to using the exact matrix. Using a low-rank approximation to the Jacobian matrix together with computing linear solves with PCG loses at most 0.32 nats in test log-likelihood with respect to the exact computation, but results in almost an order of magnitude speedup at prediction time.

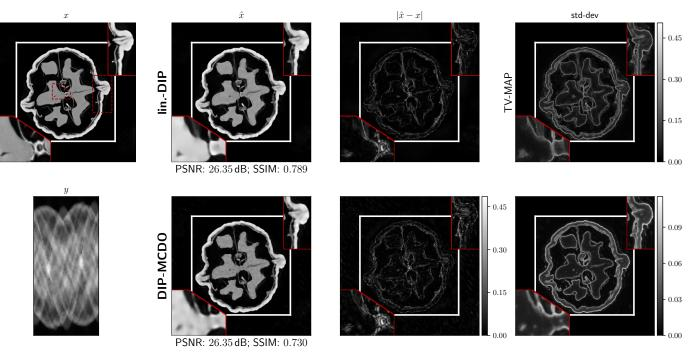


Fig. 6. The reconstruction of a Walnut using lin.-DIP and DIP-MCDO along with their respective uncertainty estimates.

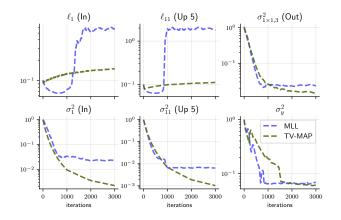


Fig. 7. Optimisation trajectory for hyperparameters of the U-net's first and last 3×3 convolutions $(\ell_1, \sigma_1^2, \ell_{11}, \sigma_{11}^2)$, last 1×1 convolution $(\sigma_{1 \times 1, 3}^2)$ and noise variance σ_u^2 , via MLL and Type-II MAP for the Walnut data.

7.2 Linearised DIP for high-resolution CT

We now demonstrate our approach on real-measured conebeam μ CT data obtained by scanning walnuts, and released by [23]. We reconstruct a $501 \times 501 \text{ px}^2$ slice ($d_x = 251 \times 10^3$) from the first walnut of the dataset using a sparse subset of measurements taken from 60 angles and 128 detector rows ($d_y = 7680$). Here, Σ_{xx} is too large to store in memory and Σ_{yy} is too expensive to assemble repeatedly. Furthermore, we use the deep architecture shown in fig. 4 which contains approximately 3 million parameters. We thus resort to the approximate computations described in section 6. Since the Walnut data is not quantised, jitter correction is not needed.

Figure 7 shows how Type-II MAP hyperparameters optimisation drives σ^2 to smaller values, compared to MLL. This restricts the linearised DIP prior, and thus the induced posterior, to functions that are smooth in a TV sense, leading to smaller error-bars c.f. fig. 8. During MLL and Type-II MAP

optimisation, we observe that many layers' prior variance goes to ≈ 0 . This phenomenon is known as "automatic relevance determination" [52], [71], and simplifies our linearised network, preventing uncertainty overestimation. We did not observe this effect when working with KMNIST images and smaller networks. We display the MLL and MAP optimisation profiles for the active layers (i.e. layers with high σ_d^2) in fig. 7. As the optimisation of eq. (17) progresses, ℓ_1, ℓ_{11} fall into basins of new minima corresponding to larger lengthscales. This results in more correlated dimensions in the prior, further simplifying the model.

TABLE 6 Test log-likelihood, PSNR and structural similarity (SSIM) on the Walnut. Comparing lin.-DIP against DIP-MCDO.

	1×1	2×2	10×10	PSNR [dB]	SSIM
DIP-MCDO	0.03	1.68	2.47	26.35	0.730
linDIP (MLL)	2.09	2.25	2.43	26.35	0.789
linDIP (MLL, \tilde{J} & PCG)	1.88	2.05	2.24	-	_
linDIP (TV-MAP)	2.21	2.40	2.60	-	_
linDIP (TV-MAP, \tilde{J} & PCG)	2.24	2.46	2.65	_	-

In table 6, we report test log-likelihood computed using a Gaussian predictive distribution with covariance blocks of sizes 1×1 , 2×2 and 10×10 pixels, computed as described in section 5.2. Mean reconstruction metrics are also reported. Density estimation operations, described in section 6.3, are conducted in double precision (64 bit floating point) as we found single precision led to numerical instability in the assembly of Σ_{yy} , and also in the estimation of off-diagonal covariance terms for larger patches. Figure 6 displays reconstructed images, uncertainty maps and calibration plots. In this more challenging tomographic reconstruction task, DIP-MCDO performs poorly relative to the standard regularised DIP formulation eq. (5) in terms of reconstruction PSNR. Furthermore, the DIP-MCDO uncertainty map is blurred across large sections of the image, placing large uncertainty

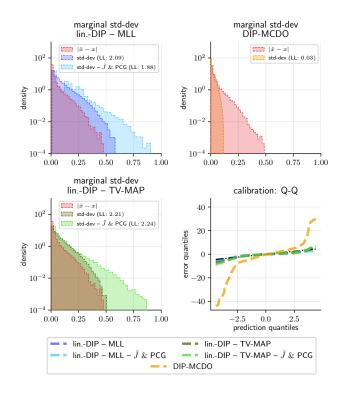


Fig. 8. The comparison of uncertainty calibration: the pixel-wise reconstruction absolute error $|\hat{x} - x|$ overlaps with the uncertainties provided by the lin.-DIP. DIP-MCDO, instead, severely underestimates uncertainty. The scale of the pixel-wise standard deviation (std-dev) obtained including the TV-PredCP matches the absolute error more closely than when the hyperparameters are optimised without. Using \tilde{J} & PCG results in overestimating uncertainty in the tails. LL stands for test log-likelihood.

in well-reconstructed regions and vice-versa. In contrast, the uncertainty map provided by linearised DIP is fine-grained, concentrating on regions of increased reconstruction error. Quantitatively, linearised DIP provides over 2.06 nats per pixel improvement in terms of test log-likelihood and more calibrated uncertainty estimates, as reflected in the Q-Q plot. Furthermore, the use of our TV-PredCP based prior for MAP optimisation yields a 0.12 nat per pixel improvement over the MLL approach.

8 CONCLUSION

We have proposed a probabilistic formulation of the deep image prior (DIP) that utilises the linearisation around the mode of the network weights and a Gaussian-linear hierarchical prior on the network parameters mimicking the total variation prior (constructed via predictive complexity prior). The approach yields well-calibrated uncertainty estimates on tomographic reconstruction tasks based on simulated observations as well as on real-measured μ CT data. The empirical results suggest that the DIP and the TV regulariser provide good inductive biases for both high-quality reconstructions and well-calibrated uncertainty estimates. The proposed method is shown to provide by far more calibrated uncertainty estimates than existing approaches to uncertainty estimation in DIP, like MC dropout.

ACKNOWLEDGEMENTS

The authors would like to thank Marine Schimel, Alexander Terenin, Eric Nalisnick, Erik Daxberger and James Allingham for fruitful discussions. R.B. acknowledges support from the

i4health PhD studentship (UK EPSRC EP/S021930/1), and from The Alan Turing Institute (UK EPSRC EP/N510129/1). J.L. was funded by the German Research Foundation (DFG; GRK 2224/1) and by the Federal Ministry of Education and Research via the DELETO project (BMBF, project number 05M20LBB). The work of BJ is partially supported by UK EPSRC grants EP/T000864/1 and EP/V026259/1. JMHL acknowledges support from a Turing AI Fellowship EP/V023756/1 and an EPSRC Prosperity Partnership EP/T005386/1. JA acknowledges support from Microsoft Research, through its PhD Scholarship Programme, and from the EPSRC. This work has been performed using resources provided by the Cambridge Tier-2 system operated by the University of Cambridge Research Computing Service (http://www.hpc.cam.ac.uk) funded by EPSRC Tier-2 capital grant EP/T022159/1.

REFERENCES

- ADLER, J., KOHR, H., AND OKTEM, O. Operator discretization library (ODL). Software available from https://github.com/odlgroup/odl (2017).
- [2] ANTORÁN, J., ALLINGHAM, J., AND HERNÁNDEZ-LOBATO, J. M. Depth uncertainty in neural networks. Advances in Neural Information Processing Systems 33 (2020), 10620–10634.
- [3] ANTORÁN, J., ALLINGHAM, J., JANZ, D., DAXBERGER, E., NAL-ISNICK, E., AND HERNÁNDEZ-LOBATO, J. M. Linearised Laplace inference in networks with normalisation layers and the neural g-prior. Fourth Symposium on Advances in Approximate Bayesian Inference, AABI 2022, 2022.
- [4] ANTORÁN, J., BHATT, U., ADEL, T., WELLER, A., AND HERNÁNDEZ-LOBATO, J. M. Getting a {clue}: A method for explaining uncertainty estimates. In *International Conference on Learning Representations* (2021).
- [5] ANTORÁN, J., JANZ, D., ALLINGHAM, J. U., DAXBERGER, E. A., BARBANO, R., NALISNICK, E. T., AND HERNÁNDEZ-LOBATO, J. M. Adapting the linearised Laplace model evidence for modern deep learning. In *International Conference on Machine Learning* (2022), K. Chaudhuri, S. Jegelka, L. Song, C. Szepesvári, G. Niu, and S. Sabato, Eds., vol. 162 of *Proceedings of Machine Learning Research*, PMLR, pp. 796–821.
- [6] ANTUN, V., RENNA, F., POON, C., ADCOCK, B., AND HANSEN, A. C. On instabilities of deep learning in image reconstruction and the potential costs of AI. *Proc. Nat. Acad. Sci.* 117, 48 (2020), 30088–30095.
- [7] ARRIDGE, S., MAASS, P., ÖKTEM, O., AND SCHÖNLIEB, C.-B. Solving inverse problems using data-driven models. *Acta Numer*. 28 (2019), 1–174.
- [8] ASHUKHA, A., LYZHOV, A., MOLCHANOV, D., AND VETROV, D. Pitfalls of in-domain uncertainty estimation and ensembling in deep learning. Preprint arXiv:2002.06470, 2020.
- [9] BAGUER, D. O., LEUSCHNER, J., AND SCHMIDT, M. Computed tomography reconstruction using deep image prior and learned reconstruction methods. *Inverse Problems* 36, 9 (2020), 094004.
- [10] BARBANO, R., ARRIDGE, S., JIN, B., AND TANNO, R. Uncertainty quantification for medical image synthesis. In *Biomedical Image Synthesis and Simulation: Methods and Applications*. Elsevier, 2021, pp. 601–641.
- [11] BARBANO, R., LEUSCHNER, J., SCHMIDT, M., DENKER, A., HAUPT-MANN, A., MAASS, P., AND JIN, B. An educated warm start for deep image prior-based micro ct reconstruction. Preprint, arXiv:2111.11926, 2021.
- [12] BARUTCU, S., GÜRSOY, D., AND KATSAGGELOS, A. K. Compressive ptychography using deep image and generative priors. Preprint, arXiv:2205.02397, 2022.
- [13] BHATT, U., ANTORÁN, J., ZHANG, Y., LIAO, Q. V., SATTIGERI, P., FOGLIATO, R., MELANÇON, G., KRISHNAN, R., STANLEY, J., TICKOO, O., NACHMAN, L., CHUNARA, R., SRIKUMAR, M., WELLER, A., AND XIANG, A. Uncertainty as a form of transparency: Measuring, communicating, and using uncertainty. In *Proceedings of the 2021 AAAI/ACM Conference on AI, Ethics, and Society* (New York, NY, USA, 2021), Association for Computing Machinery, p. 401–413.

- [14] BLUNDELL, C., CORNEBISE, J., KAVUKCUOGLU, K., AND WIER-STRA, D. Weight uncertainty in neural networks. In *Proceedings* of the 32nd International Conference on Machine Learning, PMLR 37 (2015), pp. 1613–1622.
- [15] BORA, A., JALAL, A., PRICE, E., AND DIMAKIS, A. G. Compressed sensing using generative models. In *Proceedings of the 34th International Conference on Machine Learning* (2017), D. Precup and Y. W. Teh, Eds., vol. 70 of *Proceedings of Machine Learning Research*, pp. 537–546.
- [16] CHAMBOLLE, A., CASELLES, V., CREMERS, D., NOVAGA, M., AND POCK, T. An introduction to total variation for image analysis. In *Theoretical foundations and numerical methods for sparse recovery*. de Gruyter, 2010, pp. 263–340.
- [17] CHENG, Z., GADELHA, M., MAJI, S., AND SHELDON, D. A Bayesian perspective on the deep image prior. In *IEEE Conference* on Computer Vision and Pattern Recognition (2019), Computer Vision Foundation / IEEE, pp. 5443–5451.
- [18] CLANUWAT, T., BOBER-IRIZAR, M., KITAMOTO, A., LAMB, A., YAMAMOTO, K., AND HA, D. Deep learning for classical Japanese literature. In 32nd Conference on Neural Information Processing Systems (NeurIPS 2018), Workshop on Machine Learning for Creativity and Design (2018).
- [19] CUI, J., GONG, K., GUO, N., WU, C., KIM, K., LIU, H., AND LI, Q. Populational and individual information based PET image denoising using conditional unsupervised learning. *Phys. Med. & Biol.* 66, 15 (2021), 155001.
- [20] DARESTANI, M. Z., AND HECKEL, R. Accelerated MRI with untrained neural networks. *IEEE Trans. Comput. Imag.* 7 (2021), 724– 733.
- [21] DAXBERGER, E., KRISTIADI, A., IMMER, A., ESCHENHAGEN, R., BAUER, M., AND HENNIG, P. Laplace redux - effortless Bayesian deep learning. In *Advances in Neural Information Processing Systems* 34 (2021), M. Ranzato, A. Beygelzimer, Y. N. Dauphin, P. Liang, and J. W. Vaughan, Eds., pp. 20089–20103.
- [22] DAXBERGER, E., NALISNICK, E., ALLINGHAM, J. U., ANTORÁN, J., AND HERNANDEZ-LOBATO, J. M. Bayesian deep learning via subnetwork inference. In *Proceedings of the 38th International Conference on Machine Learning* (2021), M. Meila and T. Zhang, Eds., pp. 2510–2521.
- [23] DER SARKISSIAN, H., LUCKA, F., VAN EIJNATTEN, M., COLACICCO, G., COBAN, S. B., AND BATENBURG, K. J. Cone-Beam X-Ray CT Data Collection Designed for Machine Learning: Samples 1-8, 2019. Zenodo.
- [24] DONG, K., ERIKSSON, D., NICKISCH, H., BINDEL, D., AND WIL-SON, A. G. Scalable log determinants for Gaussian process kernel learning. In *Advances in Neural Information Processing Systems* 30 (2017), I. Guyon, U. von Luxburg, S. Bengio, H. M. Wallach, R. Fergus, S. V. N. Vishwanathan, and R. Garnett, Eds., pp. 6327– 6337.
- [25] ENGL, H. W., HANKE, M., AND NEUBAUER, A. Regularization of Inverse Problems. Kluwer, Dordrecht, 1996.
- [26] FOONG, A. Y. K., BURT, D. R., LI, Y., AND TURNER, R. E. On the expressiveness of approximate inference in Bayesian neural networks. In *Advances in Neural Information Processing Systems* 33 (2020), H. Larochelle, M. Ranzato, R. Hadsell, M. Balcan, and H. Lin, Eds.
- [27] FORTUIN, V., GARRIGA-ALONSO, A., WENZEL, F., RATSCH, G., TURNER, R. E., VAN DER WILK, M., AND AITCHISON, L. Bayesian neural network priors revisited. In *Third Symposium on Advances in Approximate Bayesian Inference* (2021).
- [28] GARDNER, J. R., PLEISS, G., WEINBERGER, K. Q., BINDEL, D., AND WILSON, A. G. GPyTorch: Blackbox matrix-matrix Gaussian process inference with GPU acceleration. In *Advances in Neural Information Processing Systems 31* (2018), S. Bengio, H. M. Wallach, H. Larochelle, K. Grauman, N. Cesa-Bianchi, and R. Garnett, Eds., pp. 7587–7597.
- [29] GARRIGA-ALONSO, A., AITCHISON, L., AND RASMUSSEN, C. E. Deep convolutional networks as shallow Gaussian processes. In *International Conference on Learning Representations* (2019).
- [30] GONG, K., CATANA, C., QI, J., AND LI, Q. PET image reconstruction using deep image prior. *IEEE Trans. Med. Imag.* 38, 7 (2019), 1655–1665.
- [31] GUTTORP, P., AND GNEITING, T. On the Whittle-Matérn correlation family. NRCSE Technical Report No. 80, University of Washington, 01 2005.

- [32] HALKO, N., MARTINSSON, P., AND TROPP, J. A. Finding structure with randomness: Probabilistic algorithms for constructing approximate matrix decompositions. *SIAM Rev.* 53, 2 (2011), 217–288.
- [33] HECKEL, R., AND HAND, P. Deep decoder: Concise image representations from untrained non-convolutional networks. In *ICLR* (2019).
- [34] HELIN, T., HYVÖNEN, N., AND PUSKA, J. Edge-promoting adaptive Bayesian experimental design for x-ray imaging. SIAM J. Sci. Comput. 44, 3 (2022), B506–B530.
- [35] HOOGEBOOM, E., COHEN, T. S., AND TOMCZAK, J. M. Learning discrete distributions by dequantization. Preprint, arXiv:2001.11235, 2020.
- [36] HORACE HE, R. Z. functorch: JAX-like composable function transforms for PyTorch. https://github.com/pytorch/functorch, 2021.
- [37] HRON, J., MATTHEWS, A., AND GHAHRAMANI, Z. Variational Bayesian dropout: pitfalls and fixes. In *Proceedings of the 35th International Conference on Machine Learning* (10–15 Jul 2018), J. Dy and A. Krause, Eds., vol. 80 of *Proceedings of Machine Learning Research*, PMLR, pp. 2019–2028.
 [38] HUTCHINSON, M. A stochastic estimator of the trace of the
- [38] HUTCHINSON, M. A stochastic estimator of the trace of the influence matrix for Laplacian smoothing splines. *Commun. Stat. Simul. Comput.* 19, 2 (1990), 433–450.
- [39] IMMER, A., BAUER, M., FORTUIN, V., RÄTSCH, G., AND KHAN, M. E. Scalable marginal likelihood estimation for model selection in deep learning. In *Proceedings of the 38th International Conference* on Machine Learning (2021), M. Meila and T. Zhang, Eds., vol. 139 of *Proceedings of Machine Learning Research*, PMLR, pp. 4563–4573.
- [40] IMMER, A., KORZEPA, M., AND BAUER, M. Improving predictions of Bayesian neural nets via local linearization. In *The 24th International Conference on Artificial Intelligence and Statistics* (2021), A. Banerjee and K. Fukumizu, Eds., vol. 130 of *Proceedings of Machine Learning Research*, PMLR, pp. 703–711.
- [41] ITO, K., AND JIN, B. Inverse Problems: Tikhonov Theory and Algorithms, vol. 22. World Scientific, 2014.
- [42] JACOT, A., HONGLER, C., AND GABRIEL, F. Neural tangent kernel: Convergence and generalization in neural networks. In *Advances in Neural Information Processing Systems 31* (2018), S. Bengio, H. M. Wallach, H. Larochelle, K. Grauman, N. Cesa-Bianchi, and R. Garnett, Eds., pp. 8580–8589.
- [43] KAIPIO, J., AND SOMERSALO, E. Statistical and Computational Inverse Problems. Springer-Verlag, New York, 2005.
- [44] KHAN, M. E., IMMER, A., ABEDI, E., AND KORZEPA, M. Approximate inference turns deep networks into Gaussian processes. In *Advances in Neural Information Processing Systems* 32 (2019), H. M. Wallach, H. Larochelle, A. Beygelzimer, F. d'Alché-Buc, E. B. Fox, and R. Garnett, Eds., pp. 3088–3098.
- [45] KNOPP, T., AND GROSSER, M. Warmstart approach for accelerating deep image prior reconstruction in dynamic tomography. Proceedings of Machine Learning Research, Medical Imaging with Deep Learning 2022, 13 pp., 2022.
- [46] KOMPA, B., SNOEK, J., AND BEAM, A. L. Second opinion needed: communicating uncertainty in medical machine learning. NPJ Digital Medicine 4, 1 (2021), 1–6.
- [47] LAVES, M.-H., TÖLLE, M., AND ORTMAIER, T. Uncertainty estimation in medical image denoising with Bayesian deep image prior. In Uncertainty for Safe Utilization of Machine Learning in Medical Imaging, and Graphs in Biomedical Image Analysis. 2020, pp. 81–96.
- [48] LEE, J., XIAO, L., SCHOENHOLZ, S. S., BAHRI, Y., NOVAK, R., SOHL-DICKSTEIN, J., AND PENNINGTON, J. Wide neural networks of any depth evolve as linear models under gradient descent. In *Advances in Neural Information Processing Systems* 32 (2019), H. M. Wallach, H. Larochelle, A. Beygelzimer, F. d'Alché-Buc, E. B. Fox, and R. Garnett, Eds., pp. 8570–8581.
- [49] LEONE, F. C., NELSON, L. S., AND NOTTINGHAM, R. B. The folded normal distribution. *Technometrics* 3 (1961), 543–550.
- [50] LIU, J., SUN, Y., XU, X., AND KAMILOV, U. S. Image restoration using total variation regularized deep image prior. In *ICASSP* 2019 (2019).
- [51] MACKAY, D. J. C. Bayesian Methods for Adaptive Models. PhD thesis, California, USA, 1992.
- [52] MACKAY, D. J. C. Bayesian non-linear modeling for prediction competition. In *Maximum Entropy and Bayesian Methods* (1996), pp. 221–234.
- [53] MADDOX, W., TANG, S., MORENO, P. G., WILSON, A. G., AND DAMIANOU, A. C. Fast adaptation with linearized neural networks. In *The 24th International Conference on Artificial Intelligence and*

Statistics (2021), A. Banerjee and K. Fukumizu, Eds., vol. 130 of *Proceedings of Machine Learning Research*, PMLR, pp. 2737–2745.

- [54] MADDOX, W. J., IZMAILOV, P., GARIPOV, T., VETROV, D. P., AND WILSON, A. G. A simple baseline for Bayesian uncertainty in deep learning. *Advances in Neural Information Processing Systems* 32 (2019).
- [55] MARTINSSON, P.-G., AND TROPP, J. A. Randomized numerical linear algebra: Foundations and algorithms. *Acta Numer.* 29 (2020), 403–572.
- [56] MCGRAW, K. O., AND WONG, S. P. The descriptive use of absolute differences between pairs of scores with a common mean and variance. J. Educat. Stat. 19, 2 (1994), 103–110.
- [57] NALISNICK, E. T., GORDON, J., AND HERNÁNDEZ-LOBATO, J. M. Predictive complexity priors. In *The 24th International Conference* on Artificial Intelligence and Statistics (2021), A. Banerjee and K. Fukumizu, Eds., vol. 130 of Proceedings of Machine Learning Research, PMLR, pp. 694–702.
- [58] NOVAK, R., XIAO, L., BAHRI, Y., LEE, J., YANG, G., HRON, J., ABOLAFIA, D. A., PENNINGTON, J., AND SOHL-DICKSTEIN, J. Bayesian deep convolutional networks with many channels are Gaussian processes. In 7th International Conference on Learning Representations (2019), OpenReview.net.
- [59] NOVAK, R., XIAO, L., HRON, J., LEE, J., ALEMI, A. A., SOHL-DICKSTEIN, J., AND SCHOENHOLZ, S. S. Neural tangents: Fast and easy infinite neural networks in Python. In 8th International Conference on Learning Representations (2020).
- [60] ONGIE, G., JALAL, A., BARANIUK, R. G., METZLER, C. A., DI-MAKIS, A. G., AND WILLETT, R. Deep learning techniques for inverse problems in imaging. *IEEE J. Sel. Areas Inform. Theory* (2020), 39–56.
- [61] RASMUSSEN, C. E., AND WILLIAMS, C. K. I. Gaussian Processes for Machine Learning. The MIT Press, 2005.
- [62] RONNEBERGER, O., FISCHER, P., AND BROX, T. U-net: Convolutional networks for biomedical image segmentation. In *International Conference on Medical Image Computing and Computer-Assisted Intervention* (2015), pp. 234–241.
- [63] RUDIN, L. I., OSHER, S., AND FATEMI, E. Nonlinear total variation based noise removal algorithms. *Physica D* 60, 1-4 (1992), 259–268.
- [64] RUDIN, W. Fourier Analysis on Groups. John-Wiley, New York-London, 1990.
- [65] SEEGER, M. W., AND NICKISCH, H. Large scale Bayesian inference and experimental design for sparse linear models. *SIAM J. Imaging Sci.* 4, 1 (2011), 166–199.
- [66] SHI, Z., METTES, P., MAJI, S., AND SNOEK, C. G. M. On measuring and controlling the spectral bias of the deep image prior. *Int. J. Comput. Vis.* 130, 4 (2022), 885–908.
- [67] SILVERMAN, B. W. Density Estimation for Statistics and Data Analysis. Chapman & Hall, London, 1986.
- [68] SNOEK, J., OVADIA, Y., FERTIG, E., LAKSHMINARAYANAN, B., NOWOZIN, S., SCULLEY, D., DILLON, J. V., REN, J., AND NADO, Z. Can you trust your model's uncertainty? evaluating predictive uncertainty under dataset shift. In *Advances in Neural Information Processing Systems* 32 (2019), H. M. Wallach, H. Larochelle, A. Beygelzimer, F. d'Alché-Buc, E. B. Fox, and R. Garnett, Eds., pp. 13969–13980.
- [69] STUART, A. M. Inverse problems: a Bayesian perspective. Acta Numer. 19 (2010), 451–559.
- [70] TIKHONOV, A. N., AND ARSENIN, V. Y. Solutions of Ill-posed Problems. John Wiley & Sons, New York-Toronto, Ont.-London, 1977.
- [71] TIPPING, M. E. Sparse Bayesian learning and the relevance vector machine. J. Mach. Learn. Res. (2001), 211–244.
- [72] TÖLLE, M., LAVES, M., AND SCHLAEFER, A. A mean-field variational inference approach to deep image prior for inverse problems in medical imaging. In *Medical Imaging with Deep Learning*, 7-9 July 2021, Lübeck, Germany (2021), M. P. Heinrich, Q. Dou, M. de Bruijne, J. Lellmann, A. Schlaefer, and F. Ernst, Eds., vol. 143 of *Proceedings* of Machine Learning Research, PMLR, pp. 745–760.
- [73] ÚLYANOV, D., VEDALDI, A., AND LEMPITSKY, V. Deep image prior. In Proceedings of the IEEE Conference on Computer Vision and Pattern Recognition (CVPR) (2018), pp. 9446–9454.
- [74] ULYANOV, D., VEDALDI, A., AND LEMPITSKY, V. Deep image prior. Int. J. Comput. Vis. 128, 7 (2020), 1867–1888.
- [75] VAN AARLE, W., PALENSTIJN, W. J., DE BEENHOUWER, J., AL-TANTZIS, T., BALS, S., BATENBURG, K. J., AND SIJBERS, J. The ASTRA Toolbox: A platform for advanced algorithm development in electron tomography. *Ultramicroscopy* 157 (2015), 35–47.

- [76] VASCONCELOS, F., HE, B., SINGH, N., AND TEH, Y. W. UncertaINR: Uncertainty quantification of end-to-end implicit neural representations for computed tomography. Preprint, arXiv:2202.10847, 2022.
- [77] WANG, G., YE, J. C., AND DE MAN, B. Deep learning for tomographic image reconstruction. *Nature Mach. Intell.* 2, 12 (2020), 737–748.
- [78] WANG, H., LI, T., ZHUANG, Z., CHEN, T., LIANG, H., AND SUN, J. Early stopping for deep image prior. *CoRR abs/2112.06074* (2021).
- [79] WELLING, M., AND TEH, Y. W. Bayesian learning via stochastic gradient Langevin dynamics. In *Proceedings of the 28th International Conference on Machine Learning* (2011), L. Getoor and T. Scheffer, Eds., Omnipress, pp. 681–688.
- [80] WILSON, J. T., BOROVITSKIY, V., TERENIN, A., MOSTOWSKY, P., AND DEISENROTH, M. P. Pathwise conditioning of Gaussian processes. J. Mach. Learn. Res. 22 (2021), 105:1–105:47.



Javier Antorán J. Antorán is a PhD student in the Machine Learning group within the Computational and Biological Learning Lab at the University of Cambridge, UK. Javier received his MPhil in Machine Learning (2019) from the University of Cambridge and his B.S. degree in Telecommunications engineering (2018) from the University of Zaragoza, Spain. Javier's research interests include probabilistic reasoning with neural networks, Gaussian processes and information theory.

Riccardo Barbano R. Barbano is a PhD student in the i4Health CDT at CMIC, University College London supervised by Professor Bangti Jin and Professor Simon Arridge. Previously, he obtained an MRes in Medical Imaging at University College London (2020), an MPhil in Machine Learning and Machine Intelligence at the University of Cambridge (2019) and an MEng in Engineering at Imperial College London (2018).

Johannes Leuschner J. Leuschner is a PhD student with the Research Training Group π^3 at the Center for Industrial Mathematics, University of Bremen, Germany, supervised by Professor Peter Maass. He received his MSc in Industrial Mathematics from the University of Bremen (2019). Johannes' research interests include deep learning methods for computed tomography.



José Miguel Hernández-Lobato is Professor of Machine Learning at the Engineering Department from University of Cambridge, UK. Before this, he was a postdoctoral fellow at Harvard University (2014–2016) and a postdoctoral research associate at University of Cambridge (2011–2014). He completed his Ph.D. (2010) and M.Phil. (2006) in Computer Science at Universidad Autónoma de Madrid (2010). He also holds a B.Sc. in Computer Science from this institution (2004). His research is on probabilistic machine learning real-world problems.

and its applications to real-world problems.



Bangti Jin B. Jin received a PhD in Mathematics from the Chinese University of Hong Kong, Hong Kong in 2008. Previously, he was Lecturer and Reader, and Professor at Department of Computer Science, University College London (2014-2022), an assistant professor of Mathematics at the University of California, Riverside (2013–2014), a visiting assistant professor at Texas A&M University (2010–2013), an Alexandre von Humboldt Postdoctoral Researcher at University of Bremen (2009–2010). Currently he

is Professor of Mathematics at the Chinese University of Hong Kong.

SUPPLEMENTARY MATERIAL

1 DESIGNING TOTAL VARIATION PRIORS

To develop a probabilistic DIP, we describe first how to design a tractable TV prior for computational tomography. To this end, we reinterpret the TV regulariser eq. (2) as a prior over images, favouring those with low L^1 norm gradients

$$p(x) = Z_{\lambda}^{-1} \exp(-\lambda \mathrm{TV}(x)), \tag{23}$$

where $Z_{\lambda} = \int \exp(-\lambda TV(x)) dx$. This prior is intractable because Z_{λ} does not admit a closed form; thus approximations are necessary. We now explore alternatives without this limitation.

1.1 Further discussion on the TV regulariser as a prior

It is tempting to think that we do not need the PredCP machinery in section 5.3 to translate the TV regulariser into the parameter space. Indeed, the Laplace method simply involves a quadratic approximation around a mode of the log posterior, without placing any requirements on the prior used to induce said posterior. Hence, we can decompose the Hessian of the log posterior log $p(\theta|y)$ into the contributions from the likelihood and the prior as

$$\frac{\partial}{\partial \theta^2} \left(\log p(y | \mathbf{A} x(\theta)) + \log p(x(\theta))) \right|_{\theta = \hat{\theta}}$$

and quickly realise that the log of the anisotropic TV prior chosen to be $p(x) \propto \exp(-\lambda TV(x))$ as in eq. (23) is only once differentiable. Ignoring the origin (where the absolute value function is non-differentiable), we obtain:

$$\frac{\partial}{\partial \theta^2} \log p(x(\theta))|_{\theta = \hat{\theta}} \propto -\frac{\partial}{\partial \theta^2} \mathrm{TV}(x(\theta))|_{\theta = \hat{\theta}} = 0.$$

Thus, a naive application of the Laplace approximation would eliminate the effect of the prior, leaving the posterior ill defined. In practice, one may smooth the non-smooth region around the origin, but the amount of smoothing can significantly influence the behaviour of the Hessian approximation.

1.2 Further discussion on inducing TV-smoothness with Gaussian priors

A standard alternative to enforce local smoothness in an image is to adopt a Gaussian prior $p(x) = \mathcal{N}(x; \mu, \Sigma_{xx})$ with covariance $\Sigma_{xx} \in \mathbb{R}^{d_x \times d_x}$ given by

$$[\Sigma_{xx}]_{ij,i'j'} = \sigma^2 \exp\left(\frac{-\mathrm{d}(i-i',j-j')}{\ell}\right),\,$$

where i, j index the spatial locations of pixels of x, as in eq. (2), and $d(a, b) = \sqrt{a^2 + b^2}$ denotes the Euclidean vector norm. Section 1.2 is also known as the Matern-1/2 kernel and matches the covariance of Brownian motion [31]. The hyperparameter $\sigma^2 \in \mathbb{R}^+$ informs the pixel amplitude while the lengthscale parameter $\ell \in \mathbb{R}^+$ determines the correlation strength between nearby pixels. The TV in eq. (2) only depends on pixel pairs separated by one pixel (d = 1), allowing analytical computation of the expected TV associated with the Gaussian prior

$$\kappa := \mathbb{E}_{x \sim \mathcal{N}(x;\mu,\Sigma_{xx})}[\mathrm{TV}(x)] = c \sqrt{\sigma^2 (1-\rho)},\tag{24}$$

with the correlation coefficient $\rho = \exp(-\ell^{-1}) \in (0, 1)$ and $c = 4\sqrt{d_x}(\sqrt{d_x}-1)/\sqrt{\pi}$ for square images. See Appendix section 1.3 for derivations. Increasing ℓ (for a fixed σ^2) favours x with low TV on average, resulting in smoother images. The prior $\mathcal{N}(x; \mu, \Sigma_{xx})$ is conjugate to the likelihood implied by the least-square fidelity $\mathcal{N}(y; Ax, \sigma_y^2 I)$, leading to a closed form posterior predictive distribution and marginal likelihood objective with costs $\mathcal{O}(d_y^3)$ and $\mathcal{O}(d_y^2 d_x)$, respectively. Their expressions match those provided for the DIP in section 5 of the main text.

1.3 Derivation of the identity eq. (9)

The identity follows from the following result (appendix, [56]). The short proof is recalled for the convenience of the reader. **Lemma 1.1.** Let X and Y be normal random variables with mean μ , variance σ^2 and correlation coefficient ρ . Let Z = |X - Y|. Then

$$\mathbb{E}[Z] = \frac{2}{\sqrt{\pi}} \sqrt{\sigma^2 (1-\rho)}.$$

Proof. Clearly, X - Y follows a Gaussian distribution with mean 0 and variance $2\sigma^2(1 - \rho)$. Then the random variable

$$W = \frac{Z^2}{2\sigma^2(1-\rho)} = \left(\frac{X-Y}{\sqrt{2\sigma^2(1-\rho)}}\right)^2$$

follows χ_1^2 distribution. Then

$$\mathbb{E}[\sqrt{W}] = \int_0^\infty W^{\frac{1}{2}} \frac{1}{\Gamma(\frac{1}{2})\sqrt{2}} W^{\frac{1}{2}-1} e^{-\frac{W}{2}} \mathrm{d}W = \frac{\sqrt{2}}{\Gamma(\frac{1}{2})} = \frac{\sqrt{2}}{\sqrt{\pi}},$$

where $\Gamma(z)$ denotes the Euler's Gamma function, with $\Gamma(\frac{1}{2}) = \sqrt{\pi}$. Then it follows that

$$\mathbb{E}[Z] = \sqrt{2\sigma^2(1-\rho)}\mathbb{E}[\sqrt{W}] = \frac{2}{\sqrt{\pi}}\sqrt{\sigma^2(1-\rho)}.$$

This shows the assertion in the lemma.

Now by the marginalisation property of multivariate Gaussians, any two neighbouring pixels of x for $x \sim \mathcal{N}(x; \mu, \Sigma_{xx})$ satisfy the conditions of Lemma 1.1, with $\rho = \exp(-\ell^{-1}) \in (0, 1)$. Thus Lemma 1.1 and the trivial fact $d_x = h \times w$ imply

$$\kappa_d = \mathbb{E}_{\mathcal{N}(x;\mu,\Sigma_{xx})}[\mathrm{TV}(x)] = \frac{2[2hw - h - w]}{\sqrt{\pi}}\sqrt{\sigma^2(1-\rho)}$$

In particular, for a square image, $h = w = \sqrt{d_x}$, we obtain the desired identity in eq. (9).

2 DERIVATION OF THE BAYES DEEP IMAGE PRIOR

2.1 Posterior predictive covariance

We provide an alternative derivation of the posterior predictive covariance of the linearised DIP by reasoning in the parameter space. First we have linearised the neural network $x(\theta)$, turning it into a Bayesian basis function linear model [44]. The probabilistic model in eq. (12) is thus:

$$y|\theta \sim \mathcal{N}(y; \mathrm{A}h(\theta), \sigma_y^2 \mathrm{I}), \quad \theta|\ell \sim \mathcal{N}(\theta; 0, \Sigma_{\theta\theta})$$

and the linearised Laplace approximate posterior distribution over weights is given by [40]

$$p(\theta|y) \approx \mathcal{N}(\theta; \hat{\theta}, \Sigma_{\theta|y}) \quad \text{with} \quad \Sigma_{\theta|y} = \left(\sigma_y^{-2} J^\top \mathbf{A}^\top \mathbf{A} J + \Sigma_{\theta\theta}^{-1}\right)^{-1}.$$
 (25)

In this work we exploit the equivalence between basis function linear models and Gaussian Processes (GP), and perform inference using the dual GP formulation. This is advantageous due to its lower computational cost when $d_{\theta} >> d_y$, which is common in tomographic reconstruction.

We switch to the dual formulation using the SMW matrix inversion identity, we have

$$\Sigma_{\theta|y} = \left(\sigma_y^{-2} J^{\top} \mathbf{A}^{\top} \mathbf{A} J + \Sigma_{\theta\theta}^{-1}\right)^{-1} = \Sigma_{\theta\theta} - \Sigma_{\theta\theta} J^{\top} \mathbf{A}^{\top} (\sigma_y^2 \mathbf{I} + \mathbf{A} J \Sigma_{\theta\theta}^{-1} J^{\top} \mathbf{A}^{\top})^{-1} \mathbf{A} J \Sigma_{\theta\theta}$$
(26)

The predictive distribution over images can be built by marginalising the NN parameters in the conditional likelihood $p(x|y) = \int p(x|\theta)p(\theta|y) d\theta$. Because $h(\cdot)$ is a deterministic function, we have that $p(x|\theta) = \delta(x - h(\theta))$ and thus

$$\int p(x|\theta)p(\theta|y) \,\mathrm{d}\theta = \int \delta(x-h(\theta))\mathcal{N}(\theta;\hat{\theta},\Sigma_{\theta|y}) \,\mathrm{d}\theta = \mathcal{N}(x;\hat{x},J\Sigma_{\theta|y}J^{\top}).$$

Note that this assumes $\hat{\theta}$ to be a mode of the DIP training loss eq. (5). In practise, this will not be satisfied and thus the posterior mean of the linear model $\hat{\theta}_h$, which is given as the minima of the linear model's loss introduced in section 5.4, will not match that of the NN, that is, $\hat{\theta}$. Using the linear model's exact mode is only necessary for the purpose of constructing the marginal likelihood objective [3], [5] (see also section 2.2). However, for the purpose of making predictions, assuming $\hat{\theta}$ to be the mode allows us to keep the DIP reconstruction \hat{x} as the predictive mean.

2.2 Laplace marginal likelihood and Type-II MAP in eq. (17)

For the purpose of uncertainty estimation, we tune the hyperparameters of our linear model using the marginal likelihood of the conditional-on- ℓ Gaussian-linear model introduced in eq. (6). The posterior mode of the TV-regularised linearised model is given by $\hat{\theta}_h = \operatorname{argmin}_{\theta_h} \sigma_y^{-2} ||Ah(\theta_h) - y|| + \lambda \operatorname{TV}(h(\theta_h))$. However, we substitute the TV with a multivariate Gaussian surrogate $p(\theta|\ell)$. Now we derive the marginal log-likelihood (MLL) for the linearised model conditional on ℓ following [5]. We start from Bayes rule

$$\log p(\theta|y,\ell;\sigma_y^2,\sigma^2) = \log p(y|\theta;\sigma_y^2) + \log p(\theta|\ell;\sigma^2) - \log p(y|\ell;\sigma_y^2,\sigma^2).$$

We now isolate the MLL log $p(y|\ell; \sigma_y^2, \sigma^2)$ and evaluate at the linear model's posterior mode $\theta = \hat{\theta}_h$ and obtain

$$\log p(y|\ell;\sigma_y^2,\sigma^2) = \log p(y|\theta = \hat{\theta}_h;\sigma_y^2) + \log p(\theta = \hat{\theta}_h|\ell;\sigma^2) - \log p(\theta = \hat{\theta}_h|y,\ell;\sigma_y^2,\sigma^2).$$
(27)

The observation log-density $\log p(y|\theta = \hat{\theta}_h; \sigma_y^2)$ quantifies the quality of the model's fit to the data. It is given by

$$\log p(y|\theta = \hat{\theta}_h; \sigma_y^2) = -\frac{d_y}{2} \log(2\pi) - \frac{1}{2} \log |\sigma_y^2 \mathbf{I}| - \frac{1}{2\sigma_y^2} ||y - Ah(\hat{\theta}_h)||_2^2.$$

However, since our predictive mode is given by the DIP reconstruction and not the linear model's reconstruction, we make a practical departure from the exact expression for the linear model's MLL and use $-\frac{d_y}{2} \log(2\pi) - \frac{1}{2} \log |\sigma_y^2 \mathbf{I}| - \frac{1}{2\sigma_y^2} ||y - \mathbf{A}x(\hat{\theta})||_2^2$ as the data fit term instead. The weight-mode log prior density $\log p(\theta = \hat{\theta}_h | \ell, \sigma^2)$ is given by

$$\log p(\theta = \hat{\theta}_h | \ell, \sigma^2) = -\frac{d_\theta}{2} \log(2\pi) - \frac{1}{2} \log |\Sigma_{\theta\theta}| - \frac{1}{2} \hat{\theta}_h^\top \Sigma_{\theta\theta}^{-1} \hat{\theta}_h.$$

Evaluating the Gaussian posterior log density over θ at its mode $\hat{\theta}_h$ cancels the exponent of the Gaussian and leaves us with just the normalising constant

$$\log p(\theta = \hat{\theta}_h | y, \ell; \sigma_y^2, \sigma^2) = -\frac{1}{2} \log |\Sigma_{\theta|y}| - \frac{d_\theta}{2} \log(2\pi)$$

By the matrix determinant lemma, the determinant $|\Sigma_{\theta|y}|$ is given by

$$|\Sigma_{\theta|y}| = |\sigma_y^{-2} J^{\top} \mathbf{A}^{\top} \mathbf{A} J + \Sigma_{\theta\theta}^{-1}|^{-1} = |\mathbf{A} J \Sigma_{\theta\theta} J^{\top} \mathbf{A}^{\top} + \sigma_y^{2} \mathbf{I}|^{-1} |\Sigma_{\theta\theta}| |\sigma_y^{2} \mathbf{I}|.$$
(28)

Thus, the linearised Laplace marginal likelihood is given by

$$\log p(y|\ell; \sigma_y^2, \sigma^2) = -\frac{1}{2} \log |\sigma_y^2 \mathbf{I}| - \frac{1}{2\sigma_y^2} ||y - \mathbf{A}x(\hat{\theta})||_2^2 - \frac{1}{2} \log |\Sigma_{\theta\theta}| - \frac{1}{2} \hat{\theta}_h^\top \Sigma_{\theta\theta}^{-1} \hat{\theta}_h - \frac{1}{2} \log |\mathbf{A}J\Sigma_{\theta\theta}J^\top \mathbf{A}^\top + \sigma_y^2 \mathbf{I}| + \frac{1}{2} \log |\Sigma_{\theta\theta}| + \frac{1}{2} \log |\sigma_y^2 \mathbf{I}| + C = -\frac{1}{2\sigma_y^2} ||y - \mathbf{A}x(\hat{\theta})||_2^2 - \frac{1}{2} \hat{\theta}_h^\top \Sigma_{\theta\theta}^{-1} \hat{\theta}_h - \frac{1}{2} \log |\mathbf{A}J\Sigma_{\theta\theta}J^\top \mathbf{A}^\top + \sigma_y^2 \mathbf{I}| + C$$
(29)

where *C* captures all terms constant in $(\sigma_y^2, \ell, \sigma^2)$. Recall that $\Sigma_{yy} = AJ\Sigma_{\theta\theta}J^{\top}A^{\top} + \sigma_y^2I$. Next we turn to the TV-PredCP prior over ℓ

$$\log p(\ell; \sigma^2) = -\sum_{d=1}^{D} \kappa_d + \log \left| \frac{\partial \kappa_d}{\partial \ell_d} \right|, \text{ with } \kappa_d := \mathbb{E}_{\mathcal{N}(\theta_d; \hat{\theta}_d, \Sigma_{\theta_d}\theta_d) \prod_{i=1, i \neq d}^{D} \delta(\theta_i - \hat{\theta}_i)} \left[\lambda \mathrm{TV}(h(\theta)) \right].$$

Hence we obtain the following Type-II maximum a posteriori (MAP)-style objective:

$$\log p(y, \ell; \sigma_y^2, \sigma^2) \approx \log \mathcal{N}(y; 0, \Sigma_{yy}) + \log p(\ell; \sigma^2)$$
$$= \frac{1}{2} \left(-\sigma_y^{-2} ||y - Ax(\hat{\theta})||_2^2 - \hat{\theta}_h^\top \Sigma_{\theta\theta}^{-1} \hat{\theta}_h - \log |\Sigma_{yy}| \right) - \sum_{d=1}^D \kappa_d + \log \left| \frac{\partial \kappa_d}{\partial \ell_d} \right| + C$$

3 Additional details on our TV-PredCP

3.1 Correspondence to the formulation of [57]

The original formulation of the TV-PredCP [57] defines a base model $q(x) = p(x|a = a_0)$ and an extended model $p(x) = p(x|a = \tau)$. The (hyper)parameter τ determines how much the predictions of the two models vary. A divergence $\mathcal{D}(p(x|a = a_0)||p(x|a = \tau))$ is placed between the two distributions and a prior placed over the divergence. This divergence is mapped back to the parameter τ using the change of variables formula. To see how our approach eq. (10) falls within this setup, take $p(x|a = \tau)$ to be $p(x) = \mathcal{N}(x; \mu, \Sigma_{xx}(\sigma^2, \ell))$, where the lengthscale ℓ takes the place of τ . The base model sets the lengthscale to be infinite, or equivalently the correlation coefficient ρ to be 1, $q(x) = \mathcal{N}(x; \mu, \Sigma_{xx}(\sigma_x^2, \infty))$. As a divergence, we choose $\mathcal{D}(p,q) = \mathbb{E}_p[\mathrm{TV}(x)] - \mathbb{E}_q[\mathrm{TV}(x)]$. We have defined our base model to be one in which all pixels are perfectly correlated and thus have the same value. This results in the expected TV for this distribution taking a value of 0. We end up with our divergence simply matching the expected TV under the extended model $\mathbb{E}_{\mathcal{N}(x;\mu,\Sigma_{xx})}[\mathrm{TV}(x)]$. Even when an expected TV of 0 is not attainable for any value of ℓ , as is the case when using the DIP eq. (15), there still exists a base model which will be constant with respect to our parameters of interest and can be safely ignored.

3.2 An upper bound on the expected TV

To ensure dimensionality preservation, we define our prior over ℓ in eq. (15) as a product of TV-PredCP priors, one defined for every convolutional block in the CNN, indexed by d,

$$p(\ell) = p(\ell_1)p(\ell_2)\dots p(\ell_D) = \prod_{d=1}^D \pi(\kappa_d) \left| \frac{\partial \kappa_d}{\partial \ell_d} \right|, \text{ with } \kappa_d := \mathbb{E}_{\mathcal{N}(\theta_d; \hat{\theta}_d, \Sigma_{\theta_d}, \theta_d)} \prod_{i=1, i \neq d}^D \delta(\theta_i - \hat{\theta}_i) \left[\mathrm{TV}(h(\theta)) \right].$$

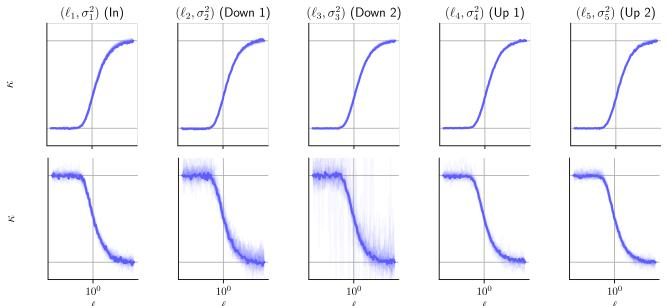


Fig. 9. Experimental evidence of monotonicity computed over 50 KMNIST test images for the linearised network used in the KMNIST experiments. Horizontal axis represents lengthscale $\ell \in [0.01, 100]$. κ is estimated with 10k Monte Carlo samples. In the bottom row we fix the marginal variances of $J\Sigma_{yy}J^{\top}$ in image space to be 1. This allows us to observe the smoothing effect from ℓ . We use the first and last value to normalise over different KMNIST sample. The monotonicity implies the desired invertibility of the mappings ℓ and κ . We draw 500 samples to estimate k.

This formulation differs from the expected TV introduced in eq. (9), which does not discriminate by blocks $\kappa := \mathbb{E}_{\mathcal{N}(\theta;\hat{\theta},\Sigma_{\theta\theta})} [\text{TV}(h(\theta))]$. By the triangle inequality, $\sum_d \kappa_d$ is an upper bound on the expectation under the joint distribution

$$\mathbb{E}_{\mathcal{N}(\theta;\hat{\theta},\Sigma_{\theta\theta})}\left[\mathrm{TV}(h(\theta))\right] = \sum_{(i,j)\in\mathcal{S}} \mathbb{E}_{\mathcal{N}(\theta;\hat{\theta},\Sigma_{\theta\theta})}\left[\left|(J_{i}\theta - J_{j}\theta)\right|\right] = \sum_{(i,j)\in\mathcal{S}} \mathbb{E}_{\mathcal{N}(\theta;\hat{\theta},\Sigma_{\theta\theta})}\left[\left|\sum_{d} (J_{id} - J_{jd})\theta_{d}\right|\right]\right]$$
$$\leq \sum_{(i,j)\in\mathcal{S}} \sum_{d} \mathbb{E}_{\mathcal{N}(\theta_{d};\hat{\theta}_{d},\Sigma_{\theta_{d}}\theta_{d})}\left[\left|(J_{id} - J_{jd})\theta_{d}\right|\right] = \sum_{d} \mathbb{E}_{\mathcal{N}(\theta_{d};\hat{\theta}_{d},\Sigma_{\theta_{d}}\theta_{d})}\prod_{c=1,c\neq d}^{D} \delta(\theta_{c} - \hat{\theta}_{c})\left[\sum_{(i,j)\in\mathcal{S}}\left|(J_{i} - J_{j})\theta\right|\right] = \sum_{d} \kappa_{d},$$

where S is the set of all adjacent pixel pairs. Thus, the separable form of the TV prior as a regulariser for MAP optimisation ensures that the expectated TV under the joint distribution of parameters is also being regularised.

3.3 Discussing monotonicity of the TV in the prior lengthscales

In order to apply the change of variables formula in eq. (15), we require bijectivity between ℓ_d and κ_d . In the simplest setting, both variables are one-dimensional, making this constraint easier to satisfy. In fact, it suffices to show monotonicity between the two. In practice, we use the linearised model in eq. (6) for inference. In fig. 9, we show very compelling numerical evidence for the monotonicity. We observe that κ increases in ℓ since large values for ℓ lead to an increased marginal variance σ^2 over images. After fixing the marginal variance to 1, the lengthscales have a monotonically decreasing relationship with the expected TV. However, analytically studying the monotonicity remains delicate. We investigate the issue in the linear setting to she insights (which also matches our experimental setup):

$$\kappa_{d} = \mathbb{E}_{\mathcal{N}(\theta;\hat{\theta},\Sigma_{\theta\theta})\prod_{j=1,j\neq d}^{D}\delta(\theta_{j}-\hat{\theta}_{j})}[\mathrm{TV}(h(\theta))] = \mathbb{E}_{\mathcal{N}(\theta;\hat{\theta},\Sigma_{\theta\theta})\prod_{j=1,j\neq d}^{D}\delta(\theta_{j}-\hat{\theta}_{j})}\Big[\sum_{i}|h(\theta)_{i}-h(\theta)_{i+1}|\Big],\tag{30}$$

assuming that the output is a 1D signal so there is only one derivative to simplify the discussion. First we derive the distribution of $h(\theta)_i - h(\theta)_{i+1}$. Note that $h(\theta)$ can be written as $h(\theta) = h_0 + J(\theta - \hat{\theta})$, by slightly abusing the notation h_0 to denote the vectors constant with respect to ℓ_d and *i* indices an entry of the vector $(J\theta) \in \mathbb{R}^{d_x}$. Note that the constant vector h_0 depends on the choice of the based point $\theta = 0$ (or equally plausible $\theta = \hat{\theta}$), but it does not play a role in $TV(h(\theta))$, since it cancels out from the definition of $TV(h(\theta))$. Then, we can rewrite it as an inner product between two vectors

$$h(\theta)_{i} - h(\theta)_{i+1} = (J\theta)_{i} - (J\theta)_{i+1} = (J_i - J_{i+1})\theta_d = v_i\theta_d$$

where $J_i \in \mathbb{R}^{1 \times d_{\theta_d}}$ denotes our NN's Jacobian for a single output pixel *i* (i.e. the *i*th row of the Jacobian matrix *J*, corresponding to the block parameters $\theta_d \in \mathbb{R}^{1 \times d_{\theta_d}}$) and $v_i = J_i - J_{i+1} \in \mathbb{R}^{1 \times d_{\theta_d}}$, $i = 1, \ldots, d_x - 1$. Now, the block parameters θ_d is distributed as

$$\theta_d \sim \mathcal{N}(\theta_d; 0, \Sigma_{\theta_d \theta_d}),$$

in the expectation in eq. (30), whereas the remaining parameters are fixed at the mode $\hat{\theta}_j$, $j \neq d$, i.e. $\prod_{j=1, j\neq d}^D \delta(\theta_j - \hat{\theta}_j)$. Let $V_d \in \mathbb{R}^{(d_x-1)\times d_{\theta_d}}$ correspond to the stacking of the vectors $v_i \in \mathbb{R}^{1\times d_{\theta_d}}$, i.e. the Jacobian of the network output with respect to the weights in convolutional group d. Since the affine transformation of a Gaussian distribution remains Gaussian, $V_d \theta_d$ is distributed according to $V_d \theta_d \sim \mathcal{N}(0, V_d \Sigma_{\theta_d \theta_d} V_d^{\top})$. Note that the matrix $V_d \Sigma_{\theta_d \theta_d} V_d^{\top}$ is not necessarily invertible, and if not, as usual, the inverse covariance should be interpreted in the sense of pseudo-inverse. Let $a =: V_d \theta_d \in \mathbb{R}^{d_x-1}$. Then

$$\kappa_d = \mathbb{E}_{a \sim \mathcal{N}(a; 0, V_d \Sigma_{\theta_d \theta_d} V_d^{\top})} \Big[\sum_i |a_i| \Big] = \sum_i \mathbb{E}_{a_i \sim \mathcal{N}(a_i; 0, v_i \Sigma_{\theta_d \theta_d} v_i^{\top})} [|a_i|].$$

The distribution of $|a_i|$ follows a half-normal distribution, and there holds (cf. eq. (3) of [49])

$$\mathbb{E}_{a_i \sim \mathcal{N}(0, v_i \Sigma_{\theta_d \theta_d} v_i^{\top})}[|a_i|] = \sqrt{\frac{2}{\pi}} (v_i \Sigma_{\theta_d \theta_d} v_i^{\top})^{\frac{1}{2}}.$$

Consequently,

$$\kappa_d = \sqrt{\frac{2}{\pi}} \sum_i (v_i \Sigma_{\theta_d \theta_d} v_i^{\top})^{\frac{1}{2}} \quad \text{and} \quad \frac{\partial \kappa_d}{\partial \ell_d} = \sqrt{\frac{1}{2\pi}} \sum_i (v_i \Sigma_{\theta_d \theta_d} v_i^{\top})^{-\frac{1}{2}} v_i \frac{\partial}{\partial \ell_d} \Sigma_{\theta_d \theta_d} v_i^{\top}. \tag{31}$$

It remains to examine the monotonicity of $v_i \Sigma_{\theta_d \theta_d} v_i^{\top}$ in ℓ_d . Indeed, by the definition of Σ_d , direct computation gives

$$\frac{\partial}{\partial \ell_d} [\Sigma_{\theta_d \theta_d}(\ell_d)]_{j,j'} = \frac{\partial}{\partial \ell_d} \sigma_d^2 \exp\Big(-\frac{\mathrm{d}(j,j')}{\ell_d}\Big) = \frac{\sigma_d^2 \mathrm{d}(j,j')}{\ell_d^2} \exp\Big(-\frac{\mathrm{d}(j,j')}{\ell_d}\Big),$$

and thus

$$\frac{\partial}{\partial \ell_d} v_i \Sigma_{\theta_d \theta_d} v_i^\top = \frac{\sigma_d^2}{\ell_d^2} \sum_j \sum_{j'} v_{i,j} \mathbf{d}(j,j') \exp\Big(-\frac{\mathbf{d}(j,j')}{\ell_d}\Big) v_{i,j'}$$

Then it follows that if the vectors v_i were arbitrary, the monotonicity issue would rest on the positive definiteness of the associated derivative kernel. For example, for a Gaussian kernel $e^{-\frac{(x-y)^2}{\ell_d}}$ (i.e. d is the squared Euclidean distance), the associated kernel k(x,y) is given by $(x-y)^2 e^{-\frac{(x-y)^2}{\ell_d}}$. This issue seems generally challenging to verify directly, since $(x-y)^2$ is not a positive semidefinite kernel by itself on \mathbb{R} , even though the Gaussian kernel $e^{-\frac{(x-y)^2}{\ell_d}}$ is indeed positive semidefinite. Thus, one cannot use the standard Schur product theorem to conclude the monotonicity. Alternatively, one can also compute the Fourier transform of the kernel $k(x) = x^2 e^{-x^2}$ directly, which is given by

$$\mathcal{F}[k(x)](\omega) = \frac{2-\omega^2}{4} \frac{1}{\sqrt{2}} e^{-\frac{\omega^2}{4}}.$$

see the proposition below for the detailed derivation. Clearly, the Fourier transform of the kernel $x^2e^{-x^2}$ is not positive over the whole real line \mathbb{R} . By Bochner's theorem (see e.g. p. 19 of [64]), this kernel is actually not positive. The fact that the kernel is no longer positive definite makes the analytical analysis challenging. This observation holds also for the Matern-1/2 kernel, see the proposition below. These observations clearly indicate the risk for a potential non-monotonicity in ℓ . Nonetheless, we emphasise that this condition is only sufficient, but not necessary, since the kernel is only evaluated at lattice points (instead of arbitrary scattered points). We leave a full investigation of the monotonicity to a future work, given the compelling empirical evidence for monotonicity in both the NN and linearised settings.

The next result collects the Fourier transforms of the associated kernel for the Gaussian and Matern-1/2 kernels.

Proposition 3.1. The Fourier transforms of the functions $x^2e^{-x^2}$ and $|x|e^{-|x|}$ are given by

$$\mathcal{F}[x^2 e^{-x^2}](\omega) = \frac{2-\omega^2}{4\sqrt{2}} e^{-\frac{x^2}{4}} \quad and \quad \mathcal{F}[|x|e^{-|x|}](\omega) = \frac{2(1-\omega^2)}{\sqrt{2\pi}(1+\omega^2)^2}.$$

Proof. Recall that the Fourier transform $\mathcal{F}[e^{-x^2}]$ of the Gaussian kernel e^{-x^2} is given by

$$\mathcal{F}[e^{-x^2}](\omega) = \frac{1}{\sqrt{2\pi}} \int_{-\infty}^{\infty} e^{-x^2} e^{-i\omega x} dx = \frac{1}{\sqrt{2}} e^{-\frac{\omega^2}{4}}$$

Direct computation shows

$$k''(x) = 4x^2 e^{-x^2} - 2e^{-x^2} = 4x^2 e^{-x^2} - 2k(x).$$

Taking Fourier transform on both sides and using the identity $\mathcal{F}[k''(x)](\omega) = -\omega^2 \mathcal{F}[f(x)](\omega)$, we obtain

$$-\omega^2 \mathcal{F}[f(x)](\omega) = 4\mathcal{F}[x^2 e^{-x^2}](\omega) - 2\mathcal{F}[f(x)](\omega)$$

which upon rearrangement gives the desired expression for the Fourier transform $\mathcal{F}[x^2 f(x)]$. Next we compute $\mathcal{F}[|x|e^{-|x|}](\omega)$:

$$\mathcal{F}[|x|e^{-|x|}](\omega) = \frac{1}{\sqrt{2\pi}} \int_{-\infty}^{\infty} |x|e^{-|x|}e^{-\mathrm{i}\omega x} \mathrm{d}x$$
$$= \frac{1}{\sqrt{2\pi}} \int_{-\infty}^{\infty} |x|e^{-|x|}(\cos\omega x - \mathrm{i}\sin\omega x) \mathrm{d}x = \frac{2}{\sqrt{2\pi}} \int_{0}^{\infty} xe^{-x}\cos\omega x \mathrm{d}x,$$

since the term involving $\sin \omega x$ is odd and the corresponding integral vanishes. Integration by parts twice gives

$$\int_0^\infty x e^{-x} \cos \omega x dx = -x e^{-x} \cos \omega x |_{x=0}^\infty + \int_0^\infty e^{-x} (\cos \omega x - \omega x \sin \omega x) dx$$
$$= \int_0^\infty e^{-x} \cos \omega x dx - \int_0^\infty \omega x e^{-x} \sin \omega x dx$$
$$= \int_0^\infty e^{-x} \cos \omega x dx + \omega x e^{-x} \sin \omega x |_{x=0}^\infty - \int_0^\infty e^{-x} (\omega \sin \omega x + \omega^2 x \cos \omega x) dx$$

Rearranging the identity gives

$$\int_0^\infty x e^{-x} \cos \omega x dx = \frac{1}{\omega^2 + 1} \int_0^\infty e^{-x} \cos \omega x dx - \frac{\omega}{\omega^2 + 1} \int_0^\infty e^{-x} \sin \omega x dx$$

This and the identities

$$\int_0^\infty e^{-x} \cos \omega x dx = \frac{1}{1+\omega^2} \quad \text{and} \quad \int_0^\infty e^{-x} \sin \omega x dx = \frac{\omega}{1+\omega^2}.$$

immediately imply

$$\mathcal{F}[|x|e^{-|x|}](\omega) = \frac{2}{\sqrt{2\pi}} \int_0^\infty x e^{-x} \cos \omega x dx = \frac{2(1-\omega^2)}{\sqrt{2\pi}(1+\omega^2)^2}$$

This shows the second identity.

4 ADDITIONAL EXPERIMENTAL DISCUSSION

In this section, we provide additional empirical evaluation of the uncertainty estimates obtained with the linearised DIP. Validating the accuracy of the uncertainty estimates is crucial for their reliable integration into downstream tasks and computer human interaction workflows, as discussed by [4], [13], and [10].

4.1 Evaluating approximate computations

We validate the accuracy of our approximate computation presented in section 6 on the KMNIST dataset. KMNIST is the perfect ground for this evaluation due to the fact that the low-dimensionality of d_x and d_y guarantees computational tractability of the inference problem, allowing us to benchmark the approximations we introduce in section 6, against exact computation. In this section, if not stated otherwise, we carry out our investigations with the setting where the forward operator A, comprises 20 angles, and we add 5% noise to Ax. We repeat the analysis on 10 characters taken from the test set of the KMNIST dataset. We assess the suitability of the Hutchinson trace estimator for the gradient of the log-determinant (section 6.1), and the ancestral sampling for the TV-PredCP gradients (section 6.2). Figure 10 and fig. 11 show hyperparameter optimisation ($\sigma_y^2, \sigma^2, \ell$) using exact and estimated gradients. The hyperparameters trajectories match closely; we only observe tiny oscillations when using estimated gradients. The log-determinant gradients $\frac{\partial \log |\Sigma_{yy}|}{\partial \phi}$ are estimated using 10 samples, $v \sim \mathcal{N}(v; 0, P)$. The PCG for solving $v^{\top} \Sigma_{yy}^{-1}$ uses a maximum of 50 iterations (with a early stopping criterion in place if a tolerance of 1.0 is met). We use a randomised SVD-based preconditioner P (cf. 6.1), where the rank, r, is chosen to be 200, and P is updated every 100 steps. The TV-PredCP gradients are estimated using 500 samples.

We assess the approximations introduced in section 6.3; the accuracy of the estimation of the posterior covariance matrix, but most importantly, the estimation of the test log-likelihood. For large image sizes (e.g. the Walnut cf. section 7.2), it is infeasible to store the posterior predictive covariance matrix $\Sigma_{x|y} \in \mathbb{R}^{d_x \times d_x}$, which in single precision would require 250 GB of memory. However, it can be made computationally cheaper if we consider smaller image patches of pixels, neglecting the inter-patch-dependencies. This assumes the covariance matrix $\Sigma_{x|y}$ to be block diagonal. Figure 12 shows the effect of neglecting inter-patch-dependencies. The log-likelihood increases with increasing patch-size (i.e. with more inter-dependencies being taken into account). Figure 12 shows how well the test log-likelihood is approximated when resorting to posterior predictive covariance matrices estimated via sampling using eq. (22), while sweeping across different numbers of samples and patch-sizes. As expected, estimating the log-likelihood for larger patch-sizes requires more samples. On KMNIST, 1024 samples are sufficient for almost perfect approximation of the test log-likelihood, when approximating the posterior predictive covariance matrix with patch-size of 28×28 . Note that a patch-size of 28×28 on KMNIST implies that no inter-patch-dependencies are neglected.

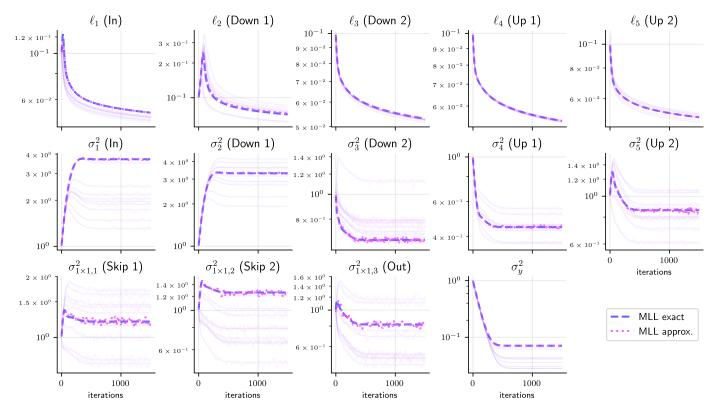


Fig. 10. Hyperparameters' optimisation in eq. (17) for lin.-DIP excluding PredCP (MLL), computing exact gradients as well as resorting to the approximate numerical methods discussed in section 6.1 (i.e. PCG-based log-determinant gradients) on 10 KMNIST images.

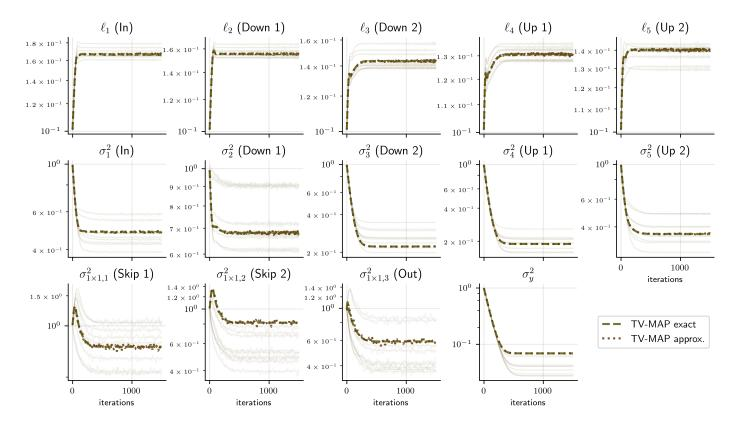


Fig. 11. Hyperparameters' optimisation in eq. (17) for lin.-DIP including TV-PredCP (TV-MAP), computing exact gradients as well as resorting to the approximate numerical methods discussed in section 6.1 (i.e. PCG-based log-determinant gradients) and section 6.2 (i.e. ancestral sampling for TV-PredCP term) on 10 KMNIST images.

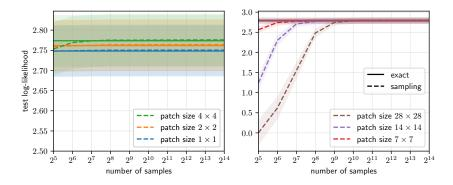


Fig. 12. Test log-likelihood computed with posterior predictive covariance matrices estimated via eq. (22), and compared to the one obtained with exact methods (i.e. using exact posterior predictive covariance matrices via eq. (14)). The log-likelihood is overall well approximated. As we would expect, we observe that larger patches require more samples. We conduct our investigation over 10 KMNIST images, and show mean and standard error. ($\sigma_u^2, \sigma^2, \ell$) are obtained using MLL.




Fig. 13. KMNIST character recovered from a simulated observation y (using 10 angles and $\eta(5\%)$) with lin.-DIP, DIP-MCDO and along with their uncertainty estimates and histogram plots.


4.2 Further discussion on KMNIST

We include additional experimental figures to support the discussion about the experiments in section 7.1.2. Figure 13, fig. 14, fig. 15, and fig. 16 are analogous to fig. 5, yet show a KMNIST character for four different problem settings: 10 angles and 20 angles, and the two noise regimes.

Figure 17 and fig. 18 show the hyperparameters' optimisation via Type-II MAP and MLL outlined in section 5.4. The use of our TV-PredCP prior leads to smaller marginal variances and larger lengthscales. This restricts our prior over reconstructions to smooth functions. The TV-PredCP introduces additional constraints into the model by encouraging the prior to contract (stronger parameter correlations and smaller posterior predictive marginal variances. In turn, this results in a more contracted posterior, which we observe as a larger Hessian determinant.

For the KMIST dataset, one may question whether TV is an ideal regulariser. The TV regulariser enforces sparsity in the local image gradients. A TV regulariser is highly recommended when we observe sparsity in the edges present in an image, especially when the edges constitute a small fraction of the overall image pixels. That is often the case in high-resolution medical images or natural images. Intuitively, the higher the resolution of the image is, the higher the sparsity level of the edges is. However, in the KMIST dataset, due to the low resolution of the images, the edges constitute a considerable fraction of the total pixels. Therefore, a TV regulariser could be sub-optimal. In the KMNIST dataset, it is difficult to distinguish (in TV sense) what is part of the image structure and what is part of the background. The stroke is only a few pixels wide, and ground-truth pixel values are generated through interpolation [18]. Indeed we observe a larger gain from selecting hyperparameters using Type2-MAP (instead of MLL) for the real-measured high-resolution Walnut data than for KMNIST.

Furthermore, some KMNIST images present spurious high valued pixels away from the region containing the handwritten character. This contradicts the modelling assumption in eq. (1) which assumes x is noiseless. Our likelihood function from eq. (12) is defined over the space of observations y and thus can not account for noise in x. We translate the uncertainty induced by the observation noise to the space of images by computing the conditional log-likelihood Hessian with respect to



PSNR: 28.56 dB; SSIM: 0.972

0.000 10^{-2}

0.1

0.2

0.3

Fig. 14. KMNIST character recovered from a simulated observation y (using 20 angles and $\eta(5\%)$) with lin.-DIP, DIP-MCDO along with their uncertainty estimates and histogram plots.




Fig. 15. KMNIST character recovered from a simulated observation y (using 10 angles and $\eta(10\%)$) with lin.-DIP, DIP-MCDO along with their uncertainty estimates and histogram plots.

 $x: -\frac{\partial^2 \log p(y|x)}{\partial x^2} = \sigma_y^{-2} \mathbf{A}^\top \mathbf{A} \in \mathbb{R}^{d_x \times d_x}.$ This matrix is of rank at most d_y , which potentially can be much smaller than d_x due to the ill-conditioning of the reconstruction problem, and therefore cannot act as a proper Gaussian precision matrix on its own. We incorporate the noise uncertainty from the observation subspace into the image space by adding the mean of the diagonal of the pseudoinverse $\sigma_y^2 (\mathbf{A}^\top \mathbf{A})^\dagger$ to the marginal variances of the predictive distribution. This can also be seen as placing a Gaussian likelihood over reconstruction space, which can be marginalised to recover the predictive distribution $p(x|y) = \int \mathcal{N}(x; \hat{x}, \sigma_y^2 \operatorname{Tr}((\mathbf{A}^\top \mathbf{A})^\dagger) d_x^{-1} \mathbf{I}) \mathcal{N}(\theta; \hat{\theta}, \Sigma_{\theta|y}) \, d\theta = \mathcal{N}(x; \hat{x}, J\Sigma_{\theta|y}J^\top + \sigma_y^2 \operatorname{Tr}((\mathbf{A}^\top \mathbf{A})^\dagger) d_x^{-1} \mathbf{I}).$

4.3 Further discussions on μ CT Walnut data

We include additional figures to support the discussion about the experiments in section 7.2. We evaluate the effect of the TV-PredCP prior for hyperparameter optimisation. We observe that this prior leads to a slightly less heavy tailed standard deviation histogram. It presents slightly better agreement with the empirical reconstruction error, resulting in a lager log-likelihood. Figure 19 and fig. 20 show the optimisation of the hyperparameters (σ_y^2 , ℓ , σ_θ^2) using the method in section 5.4 and approximate computations in section 6. For both MLL and Type2-MAP learning, the marginal variance for all CNN blocks except the two closest to the output goes to ≈ 0 . This is due to the representations from these last layer being able to explain the data well on their own. The our hyperparameter objectives are thus able to eliminate previous layers from our probabilistic model, simplifying it without sacrificing reconstruction quality. We did not observe this for KMNIST data, possibly because of our use of a smaller, less overparameterised network without any spare capacity.

 $|\hat{x} - x|$ std-dev marginal std-dev 10^3 $|\hat{x} - x|$ std-dev - MLL (LL: 2.03) 10^{2} 0.3std-dev - TV-MAP (LL: 2.09) lin.-DIP 10^{1} TV-MAF density 0.2 10^{0} 0.1 10^{-1} 0.0 10^{-} PSNR: 25.02 dB; SSIM: 0.957 10^{3} $|\hat{x} - x|$ 1111 std-dev - MCDO (LL: 1.63) 10^{2} 0.06 0.3DIP-MCDO density 10^{1} 0.20.04 10° 0.1 0.02 10^{-1} 0.0 0.00 10^{-2} PSNR: 24.89 dB; SSIM: 0.960 0.00.20.4

Fig. 16. KMNIST character recovered from a simulated observation y (using 20 angles and $\eta(10\%)$) with lin.-DIP, DIP-MCDO along with their uncertainty estimates and calibration plots.

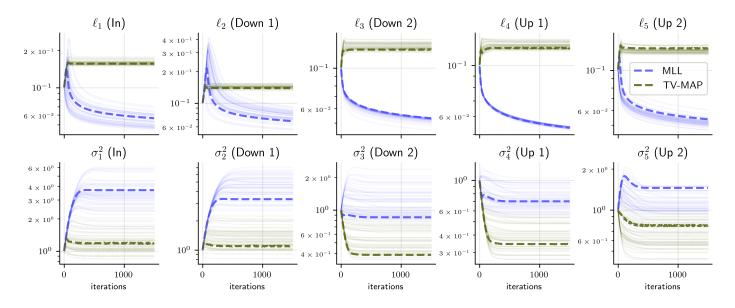


Fig. 17. Optimisation of (ℓ, σ^2) via MLL and Type-II MAP for 3×3 convolution layers belonging to the small U-Net used for KMNIST. Thicker dotted lines refer to the optimisation of the exemplary reconstruction shown in fig. 5 while transparent lines correspond to other KMNIST images. The TV-PredCP leads to larger prior lengthscales ℓ and lower variances σ^2 .

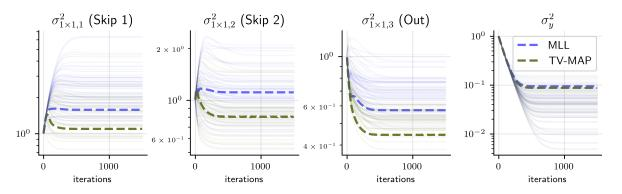


Fig. 18. Hyperparameters' optimisation via MLL and Type-II MAP for 1×1 convolution layers belonging to the small U-Net used for KMNIST, along with σ_y^2 . Thicker dotted lines refer to the optimisation of the KMNIST image shown in fig. 5, while transparent lines correspond to other KMNIST images.

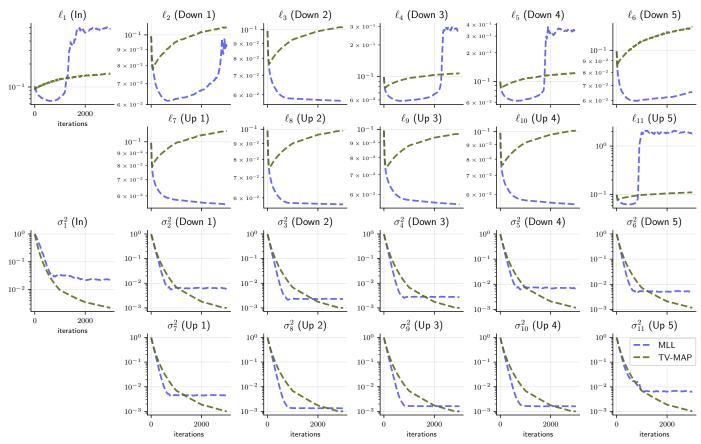


Fig. 19. Optimisation of (ℓ, σ^2) via MLL and Type-II MAP for 3×3 convolution layers for the Walnut data described in section 7.2. As in fig. 17, the TV-PredCP leads to larger prior lengthscales ℓ and lower variances σ^2 .

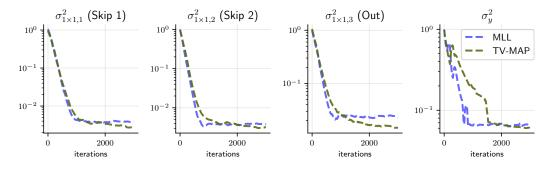


Fig. 20. Optimisation of (σ_u^2, σ^2) via MLL and Type-II MAP for 1×1 convolutions.

5 ADDITIONAL EXPERIMENTAL SETUP DETAILS

5.1 Setup for KMNIST experiments

We use a down-sized version of U-Net [62], cf. fig. 21, as the reduced output dimension d_x and the simplicity of the problem allow us to employ a shallow architecture without compromising the reconstruction quality. This problem is computationally tractable removing the need for the approximations described in section 6. We reduce the U-Net architecture in fig. 4 to 3 scales and 32 channels at each scale, remove group-normalisation layers and use a sigmoid activation for the output. A filtered back-projection reconstruction from y is used as the network input.

Table 7 lists the hyperparameters of DIP optimisation for each setting. These values were found by grid-search on 50 KMNIST training images. The dropout rate p of DIP-MCDO is set to 0.05.

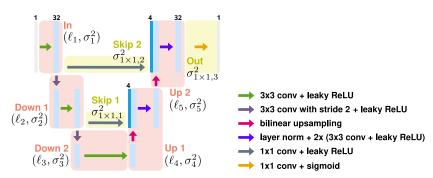


Fig. 21. A schematic illustration of the reduced U-Net architecture used in the numerical experiments on KMNIST data. It has 3 scales and does not include group norm layers. Each light-blue rectangle corresponds to a multi-channel feature map. We highlight the architectural components corresponding to each block for which a separate prior is defined with red boxes.

TABLE 7 Hyperparameters of DIP optimisation selected using 50 randomly chosen images from the KMNIST training set. The λ values refer to our implementation of eq. (5) in which $\|\cdot\|^2$ is replaced with mean squared error (or the regularisation term is up-scaled by d_x).

	5% noise				10%	noise		
#angles	5	10	20	30	5	10	20	30
TV scaling for DIP: λ	1e-5	3e-5	1e-4	1e-4	3e-5	1e-4	3e-4	3e-4
DIP iterations	14000	29 000	41000	50000	7400	13 000	17000	22 000

5.2 Setup for X-ray Walnut data experiments

In [23] projection data sets obtained with three different source positions are provided for 42 walnuts, as well as high-quality reconstructions of size 501^3 px obtained via iterative reconstruction using the measurements from all three source positions. We consider the task of reconstructing a single slice of size 501^2 of the first walnut from a sub-sampled set of measurements using the second source position, which corresponds to a sparse fan-beam-like geometry. From the original 1200 projections (equally distributed over 360°) of size 972×768 we first select the appropriate detector row matching the slice position (which varies for different detector columns and angles due to a tilt in the setup), yielding measurement data of size $1200 \cdot 768$. We then sub-sample in both angle and column dimensions by factors of 20 and 6, respectively, leaving $d_y = 60 \cdot 128 = 7680$ measurements. For evaluation metrics, we take the corresponding slice from the provided high-quality reconstruction as the reference ground truth image x. The sparse operator matrix A is assembled by calling the forward projection routine of the ASTRA toolbox [75] for every standard basis vector, $A = A[e_1, e_2, \dots e_{d_x}]$. While especially for large data dimensions it would be favourable to directly use the matrix-free implementations from the toolbox, we also need to evaluate the transposed operation $v_y^T A$, which would be only approximately matched by the back-projection routine (especially for the tilted 2D sub-geometry, which would require padding). Therefore, we resort to the sparse matrix multiplication via PyTorch.

The network architecture is shown in fig. 4. Following the approach in [11], we pretrain the network to perform post-processing of filtered back-projection (FBP) reconstructions on synthetic data. The dataset consists of pairs of images containing random ellipses, and corresponding FBPs from observations simulated according to eq. (1) with 5% noise. The supervised pretraining accelerates the convergence of the subsequent unsupervised DIP phase for reconstruction from y. In the DIP phase, the FBP of y is used as the network input. Table 8 lists the hyperparameters of DIP optimisation. The dropout rate p of DIP-MCDO is set to 0.05.

After DIP optimisation, following [5] the network weights are refined for the linearised model (eq. (6)). We optimise the same loss function as for DIP, but with the linear model eq. (6) instead of the network model, for 1000 steps. This yields network weights that fit better the subsequent MLL / Type-II-MAP optimisation eq. (17), which employs the linear model.

TABLE 8

Hyperparameters of DIP optimisation used for the walnut data. The λ value refers to our implementation of eq. (5) in which $\|\cdot\|^2$ is replaced with mean squared error (or the regularisation term is upscaled by d_x).

TV scaling for DIP: λ	6.5e - 6
DIP iterations (after pretraining)	1500

In MLL / Type-II-MAP optimisation eq. (17), we use 10 probes to estimate the gradients of the log-determinant $\log |\Sigma_{yy}|$ eq. (19), employing the PCG method for solving $v^{\top}\Sigma_{yy}^{-1}$ using a maximum of 50 steps with a randomised SVD-based preconditioner *P* of rank 200 that is updated every 100 steps. The TV-PredCP gradients eqs. (20) and (21) are estimated using 20 samples. The MLL / Type-II-MAP optimisation is run for 3000 iterations.

The posterior predictive covariance matrices for all methods are estimated drawing 4096 zero-mean samples and computing empirical posterior predictive covariance matrix. The latter is done for patch-sizes from 1×1 up to 10×10 image patches. We use a stabilising heuristic for the estimated covariance matrices, inspired by [54]: by letting $\tilde{\Sigma}_{x|y} \leftarrow$

 $\alpha \Sigma_{x|y} + (1-\alpha) \operatorname{diag}(\operatorname{diag}(\Sigma_{x|y})), \alpha = \frac{1}{2}$, the impact of the off-diagonal entries is reduced. Note that our Gaussian assumption is correct in the case of linearised DIP but not for MCDO. However, MCDO does not provide a closed form density over the reconstructed image, only samples. The dimensionality of the reconstruction is too large for exact density estimation on real-measured data. We thus compute the log-likelihood in the same way as for the linearised DIP, i.e. via a Gaussian distribution with mean and posterior predictive covariance matrices estimated from samples. The accelerated sampling method via \tilde{J} & PCG uses a randomised SVD-based 500-rank approximation \tilde{J} of the Jacobian, and PCG for solving $v^{\top}\Sigma_{yy}^{-1}$ with a maximum of 50 steps along with a randomised SVD-based preconditioner of rank 400. This sampling variant can be performed in single precision (32 bit floating point). Thus constructing \tilde{J} is actually much faster than reported in table 1 (0.5 min instead of 0.2 h).