Metastability of synchronous and asynchronous dynamics

Emilio N.M. Cirillo

E_mail: emilio.cirillo@uniroma1.it

Dipartimento di Scienze di Base e Applicate per l'Ingegneria, Sapienza Università di Roma, via A. Scarpa

16, I-00161, Roma, Italy.

Vanessa Jacquier

E_mail: vanessa.jacquier@unifi.it

Dipartimento di Matematica e Informatica "Ulisse Dini", viale Morgagni 67/a, 50134, Firenze, Italy.

Cristian Spitoni

 $E_mail: \ C.Spitoni@uu.nl$

Institute of Mathematics, University of Utrecht, Budapestlaan 6, 3584 CD Utrecht, The Netherlands.

Abstract. Metastability is an ubiquitous phenomenon in nature, which interests several fields of natural sciences. Its description in the framework of thermodynamics and statistical mechanics has been a taboo for long time since it is a genuine non–equilibrium phenomenon. Since the publication of the first seminal paper in which the metastable behavior of the mean field Curie–Weiss model was approached by means of stochastic techniques, this topic has been largely studied by the scientific community. Several papers and books have been published in which many different spin models were studied and different approaches were developed. In this review we focus on the comparison between the metastable behavior of synchronous and asynchronous dynamics, namely, stochastic processes in discrete time in which at each time either all the spins or one single spin are updated. In particular we discuss how the two different stochastic implementation of the very same Hamiltonian give rise to different metastable behaviors.

Keywords: Metastability; Lattice spin systems; Probabilistic cellular automata; Synchronous dynamics; Asynchronous dynamics.

1. Introduction

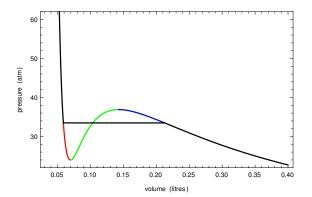
Metastable states are commonly observed in several diverse fields such as physics, chemistry, biology, computer science, climatology, and economics. In order to portray their main features we use, here, the classical example of super–saturated vapors: under special experimental conditions, a vapor can be compressed at pressures lower than the value at which liquefaction should start. The vapor, thus, enters a state different from the thermodynamic equilibrium phase, but, for small variations of the thermodynamics parameters, it behaves as if it were in real equilibrium following the laws of thermodynamics and undergoing small reversible changes. The vapor can remain in such a state for a very long time, but it can exit such a state, and reach the real thermodynamic phase (the liquid phase), via internal random fluctuation or external perturbations [1]. The eventual transition from the vapor to the liquid phase is irreversible.

Other well known contexts in which metastability is observed are crystallization of proteins and ferromagnetic materials (branches of the hysteresis loop where the magnetization is opposite to the external magnetic field).

The study of metastability has attracted much attention in the last decades not only for its intrinsic interest, but also because metastable states are an example of non–equilibrium states of thermodynamical systems. As it is well known, Statistical Mechanics has developed a complete mathematical formalism, even on rigorous basis [2], to describe equilibrium states, whereas a complete consistent theory of systems out of equilibrium is still lacking. Thus, deriving a rigorous mathematical theory of metastable states can shed same light on rigorous approaches to non–equilibrium thermodynamics.

The first attempts to provide a theoretical explanation of metastability are based on the real gas van der Waals equation [4], which, coupled with the Maxwell construction [5,6], can be interpreted as an equation describing the liquid–vapor transition (see the left panel of figure 1). Below the critical temperature the van der Waals isotherms have a not monotonic behavior, but, using the equal area Maxwell rule the kink can be replaced by a segment joining the high pressure part of the curve representing the liquid and the low pressure part of the curve representing the vapor.

At the points in the part of the original isotherm curve between the minimum and the maximum, called the *instability* branch of the isotherm, the compressibility would be negative, since $\partial v/\partial p > 0$ (see the green part of the isotherm in the left panel of figure 1). The locus of the minimum and maximum points of the sub-critical isotherms in the plane V-P is called the *spinodal curve*: the minimum and the maximum points form, respectively, the liquid and the vapor branches of the curve (red and blue curves in the right panel of figure 1). All the points below the spinodal curve cannot represent equilibrium states of the real gas since they follow on the instability branch of one of the van der Waals isotherm and, thus, are mechanically unstable since they would have negative compressibility. Indeed, if a real gas is prepared in one of those states the liquid and the vapor phase quickly separate through a mechanism called *spinodal* decomposition. On the other hand, if the real gas is prepared in states above the spinodal curve not belonging to the pure



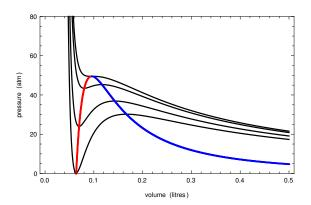


Figure 1: Left: the Maxwell equal area rule is used to replace part of the van der Waals isotherm with an horizontal segment yielding the isotherm describing the liquid-vapor transition (black curve). The van der Waals isotherm $(P+a/V^2)(V-b)=RT$, has been plotted for $a=1.36 \ \ell^2$ atm mol⁻² and $b=0.0319 \ \ell$ mol⁻¹, at $T=140^{\rm o}{\rm K}$, with $R=0.082058 \ \ell$ atm mol⁻¹. The equal area rule yields 33.48 atm as the value of the pressure at which vapor and liquid coexists. Right: black lines, from the bottom to the top, are van der Waals isotherms for the same a and b at temperatures $T=130,140,150,153.94^{\rm o}{\rm K}$. The red and the blue curves are, respectively, the liquid and the vapor branches of the spinodal curve, which meet at the critical point $V_{\rm crit}=3b=0.0957 \ \ell$ and $P_{\rm crit}=a/(27b^2)=49.50$ atm on the critical isotherm at $T_{\rm crit}=8a/(27Rb)=153.94^{\rm o}{\rm K}$. Note that the values of a and b that we used are those of the Oxygen, the experimental value of the critical temperature is $156^{\rm o}{\rm K}$ and the vapor pressure at temperature $140^{\rm o}{\rm K}$ is 27.50 atm [3].

phase branches of the Maxwell isotherms, under particular experimental conditions, it is possible to observe metastable states, such as super–saturated vapor and super–heated liquid. It is thus rather natural to interpret those points (respectively, the red and the blue arcs in the left panel of figure 1) of the van der Walls isotherms as metastable states.

Although several important studies tried to develop rigorous theories of metastability in the framework of thermodynamics and Statistical Mechanics of Gibbsian ensembles [7], it was soon clear that metastability is a genuine dynamical phenomenon which needs to be described by means of non–equilibrium Statistical Mechanics ideas. The first kinetical approach to metastability is the Becker–Doring theory [8], which dates back to 1935. But it was necessary about half a century to arrive to the first rigorous mathematical discussion of metastable states in the case of a simple mean–field spin system [9], i.e., the Curie–Weiss model. The necessity of a dynamical approach was also pointed out by many numerical studies; we refer to the review [10] and to references therein.

In [9] the question of metastable states is posed in the framework of a stochastic spin system whose evolution is a Markov chain defined as a Glauber dynamics reversible with respect to the equilibrium Gibbsian measure. An external field is introduced in the Hamiltonian to select the *stable* homogeneous phase (corresponding to the minimum of the Hamiltonian). As initial condition of the dynamics, the opposite state is considered, and its metastable character is shown by proving that the time needed by the system to hit for the first time the stable state is exponentially large with respect to the inverse temperature parameter. The method proposed in [9] is today known as *pathwise approach* and has been used to study metastablity in a large variety of models. The first paper in which it was applied with success to a model with a physically acceptable short range interaction is [11] in which the existence of metastable states was proven for the Ising model.

The basic idea of the pathwise approach is searching for the optimal path in the configuration space connecting the metastable state to the stable one and computing its energy height. The time needed by the system to perform the transition from the metastable to the stable state, i.e., the exit time, is a random variable whose mean value can be estimated by an exponential function of the energy barrier that the system must overcome during the transition. The method provides also the portion of the configuration space explored by the system before performing the transition to the stable state and the tube of trajectories, called the exit path, followed during the exit excursion. Along the exit path the system necessarily visits those particular configurations, called the critical configurations, at which the optimal path attains its maximum. In the original version of the theory this was achieved via a detailed study of the configuration space and a suitable definition of basin of attraction of the metastable state based on the notion of cycles. The pathwise approach was further developed in [12–14], see also [15], and several techniques were introduced to simplify the application of the method. It is worth mentioning that, independently, a similar cycle theory was derived in [16,17] and applied to reversible Metropolis dynamics and to simulated annealing [18,19].

The general properties of the pathwise approach were further analyzed in [20–24] to disentangle the study of the transition time from that of the typical trajectories and to treat irreversible system. This method has been used to study the metastable behavior of the Ising model with isotropic and

4

anisotropic interaction, in different dimensions, with different external magnetic fields evolving according to Glauber dynamics, in [11,15,25–30]. Moreover, it has been used also for a variety of other models evolving according to Glauber dynamics, such as the Blume Capel model in [21,31], the Potts model in [32,33], and hard–core model in [34–36]. Other applications of the pathwise approach are present in [37–40] for the Metropolis dynamics and in [41–43] for parallel dynamics.

The focus of this paper is on the comparison between the metastable behavior of *serial* or *asynchronous* dynamics, i.e., stochastic spin systems in which the configurations are updated a site at a time, and *parallel* or *synchronous* dynamics, i.e., stochastic spin systems in which at each time step all the spins are simultaneously updated. Although the general ideas are similar, the parallel case is utterly more puzzling due to the very intricate structure of the possible paths that can be followed in the configuration space by the system during its random motion. In Section 2 we consider the Hamiltonian of the 2D Ising model and we show how it is possible to construct different dynamics by allowing or forbidding simultaneous spin updating. The structure of their critical configurations and optimal paths are discussed in Section 3.

Before closing the Introduction, it is worth mentioning two more approaches to the rigorous mathematical description of metastability which have been developed in the last decades. One is known as the *potential-theoretic approach* and is based on the seminal papers [44, 45]. We refer to [46] for an extensive discussion of this method and of its applications to several models. In the potential-theoretic approach the estimate of the hitting time is achieved through the use of the Dirichlet form and the spectral properties of the transition matrix. One of the advantages of this method is that it provides an estimate of the expected value of the transition time including the prefactor, by exploiting a detailed knowledge of the critical configurations, see [46,47]. This method has been applied in [48–53] to Metropolis dynamics and in [54] to parallel dynamics.

Finally, we mention the more recent trace method firstly introduced in [55], that extends in some sense the path—wise approach and the potential theoretic approach. Differently from the pathwise approach, it does not rely on large deviations estimates, so that it can be used to study models where the ratio between the jump rates are not exponential in the scaling parameter (e.g., condensing zero—range processes). Moreover, differently from the potential approach the method does not depend on a reversibility assumption. The main idea is to consider a reduction of the process by removing rapid fluctuations from the trajectory. The authors considered indeed the trace of the process on the metastable states. Then, the metastability behavior is examined through a martingale problem that controls the convergence of the trace process. Moreover, based on the martingale characterization of Markov processes, a sufficient conditions for metastability can be given (see [56] for a general review on the method and its applications).

2. Models

Let Λ be a finite square of \mathbb{Z}^2 with periodic boundary conditions, namely, a two-dimensional finite torus. With each site $i \in \Lambda$ it is associated a *spin variable* $\sigma(i) \in \{-1, +1\}$. We denote by

 $\Omega = \{-1, +1\}^{\Lambda}$ the configuration or state space and we call configuration or state any element $\sigma \in \Omega$. We say that two sites are nearest neighbors if and only if their Euclidean distance is equal to one. Given $i \in \Lambda$, we consider the shift operator $\Theta_i : \Omega \to \Omega$ which shifts a configuration so that the site i is mapped to the origin 0, that is to say $(\Theta_i(\sigma))_j = \sigma_{i+j}$ for any $j \in \Lambda$. Given $\Delta \subset \Lambda$ we denote by σ_{Δ} the restriction to Δ of a configuration $\sigma \in \Omega$. Given $\sigma \in \Omega$ we denote by σ^s , for $s \in \{-1, +1\}$, the configuration obtained by setting to s the value of the spin at the origin, namely, $\sigma^s(0) = s$ and $\sigma^s(i) = \sigma(i)$ for any $i \in \Lambda \setminus \{0\}$.

A pairwise interaction is a collection of real numbers J_{ij} , for any $i, j \in \Lambda$, for $i \neq j$, symmetrical and translationally invariant, which means that $J_{ij} = J_{ji}$ and $J_{ij} = J_{i+k,j+k}$ for all $k \in \mathbb{Z}^2$. We shall also assume that the interaction is finite range, i.e., there exists $I \subset \Lambda \setminus \{0\}$ (not depending on the size of Λ) such that $J_{0i} \neq 0$ for any $i \in I$ and $J_{0i} = 0$ otherwise: it is worth noting that the symmetry of the interaction implies that I is symmetric with respect to the origin. We thus define the Hamiltonian

$$H(\sigma) = -\frac{1}{2} \sum_{\substack{i,j \in \Lambda:\\i \neq j}} J_{ij}\sigma(i)\sigma(j) - h \sum_{i \in \Lambda} \sigma(i), \tag{2.1}$$

with $h \in \mathbb{R}$ the external magnetic field, and consider on the single spin space the probability distribution

$$f_{T,\sigma}(s) = \frac{\exp\{-H(\sigma^s)/T\}}{\exp\{-H(\sigma^s)/T\} + \exp\{-H(\sigma^{-s})/T\}}$$
(2.2)

for any $\sigma \in \Omega$. Note that the probability distribution $f_{T,\sigma}$ can be rewritten as

$$f_{T,\sigma}(s) = \frac{1}{1 + \exp\{[H(\sigma^s) - H(\sigma^{-s})]/T\}} = \frac{1}{1 + \exp\{-2s(\sum_{i \in I} J_{0i}\sigma(i) + h)/T\}},$$
 (2.3)

which on turn implies

$$f_{T,\sigma}(s) = \frac{1}{2} \left\{ 1 + s \tanh\left[\frac{1}{T} \left(\sum_{i \in I} J_{0i}\sigma(i) + h\right)\right] \right\}. \tag{2.4}$$

We shall consider stochastic evolutions in Ω modelled as Markov chains in which single spins are updated according to the probability distribution (2.2). The dynamics can be implemented by allowing one spin change at a time or the simultaneous change of all the spins on the lattice, the dynamics will be respectively called *asynchronous* or *synchronous*.

2.1. Asynchronous dynamics

The heat bath dynamics is defined as the discrete time Markov chain $\sigma_t \in \Omega$, with $t \in \mathbb{Z}_+$, with updating rule defined as follows: at time t a site i is chosen at random with uniform probability $1/|\Lambda|$ and the configuration σ_t is constructed by letting $\sigma_t(j) = \sigma_{t-1}(j)$ for any $j \neq i$ and $\sigma_t(i) = s$ with probability $f_{T,\Theta_i\sigma_{t-1}}(s)$. In other words, the heat bath dynamics is the discrete time Markov chain with transition probability defined as follows: for $\sigma, \eta \in \Omega$ such that $\sigma \neq \eta$

$$p_T(\sigma, \eta) = \begin{cases} \frac{1}{|\Lambda|} f_{T,\Theta_i \sigma}(\eta(i)) & \text{if } \exists i \in \Lambda : \eta(i) \neq \sigma(i) \text{ and } \eta(j) = \sigma(j) \text{ for } j \neq i \\ 0 & \text{otherwise} \end{cases}$$
(2.5)

and

$$p_T(\sigma, \sigma) = 1 - \sum_{\eta \in \Omega \setminus \{\sigma\}} p_T(\sigma, \eta). \tag{2.6}$$

As it is well known [57, Section 4.5.1], the heat bath dynamics is reversible with respect to the Gibbs measure on Ω

$$\mu_T(\sigma) = \frac{1}{Z_T} e^{-H(\sigma)/T} \tag{2.7}$$

where the partition function is

$$Z_T = \sum_{\sigma \in \Omega} e^{-H(\sigma)/T}, \tag{2.8}$$

that is to say, the detailed balance condition

$$\mu_T(\sigma)p_T(\sigma,\eta) = \mu_T(\eta)p_T(\eta,\sigma) \tag{2.9}$$

is satisfied for any $\sigma, \eta \in \Omega$. This, together with the fact that the Markov chain is irreducible and the state space is finite, implies that the stationary measure is unique and it is given by the Gibbs measure.

Asynchronous models are typically used in Statistical Mechanics to introduce stochastic versions of statistical spin systems in order to study how equilibrium is approached. Often, for efficiency reasons, the Metropolis algorithm [57, Section 3.1] is preferred to heat bath and to other similar rules.

A crucial role in the study of the metastable behavior of the dynamics is played by the so called energy cost. Consider two configurations, σ and η , differing by only the spin at site i; we have that, in the limit $T \to 0$, $p(\sigma, \eta) \approx 1/|\Lambda|$ if $H(\eta) < H(\sigma)$ and $p(\sigma, \eta) \approx \exp\{-[H(\eta) - H(\sigma)]/T\}/|\Lambda|$ if $H(\eta) > H(\sigma)$. Then it is reasonable to define the energy cost of the transition from σ to η as the quantity $\Delta(\sigma, \eta) = 0$ if $H(\eta) < H(\sigma)$ and $\Delta(\sigma, \eta) = H(\eta) - H(\sigma)$ if $H(\eta) > H(\sigma)$.

2.2. Synchronous dynamics

A model in which all the spins are updated at each time independently and simultaneously with the probability distribution (2.2) can be defined as the Markov chain $\sigma_t \in \Omega$, with $t \in \mathbb{Z}_+$, with transition matrix

$$p_T(\sigma, \eta) = \prod_{i \in \Lambda} f_{T,\Theta_i \sigma}(\eta(i)). \tag{2.10}$$

This model is an example of reversible Probabilistic Cellular Automata (PCA), see, e.g., [58–60]. We mention that the class of reversible PCA is slightly larger, indeed, the constraint that the set I in (2.4) does not contain the origin can be relaxed; when the origin is considered in I, as, for instance, in [41,61] its contribution is called self-interaction term. It does not appear in our derivation of reversible PCA, since we started from the Hamiltonian (2.1) where it would appear simply as a constant additive irrelevant contribution [57, Section 4.5.1, equation (4.38)].

As it is proven in [62,63], reversible Probabilistic Cellular Automata satisfy the detailed balance condition

$$\mu_T(\sigma)p_T(\sigma,\eta) = \mu_T(\eta)p_T(\eta,\sigma) \tag{2.11}$$

with respect to the Gibbs measure on Ω

$$\mu_T(\sigma) = \frac{1}{Z_T} e^{-G_T(\sigma)/T} \tag{2.12}$$

where

$$Z_T = \sum_{\sigma \in \Omega} e^{-G_T(\sigma)/T} \tag{2.13}$$

is the partition function and

$$G_T(\sigma) = -h \sum_{i \in \Lambda} \sigma(i) - T \sum_{i \in \Lambda} \log \cosh \left[\frac{1}{T} \left(\sum_{j \in i+I} J_{ij} \sigma(j) + h \right) \right]$$
 (2.14)

for any $\sigma \in \Omega$. Thus, even in the synchronous case we have that the stationary measure is unique, but it is different from the Gibbs measure (2.7) found for the Statistical Mechanics model considered in the asynchronous case.

It is interesting to note that the Gibbs measure (2.12) is such that $G_T = -T \log(Z_T \mu_T)$ depends on the temperature, which is not the case in standard Statistical Mechanics models. On the other hand, the configurations in which the dynamics will be trapped at low temperature, which is the limit we are interested to in the study of metastablity, are the global minima of the function

$$H(\sigma) = \lim_{T \to 0} G_T(\sigma) = -h \sum_{i \in \Lambda} \sigma(i) - \sum_{i \in \Lambda} \left| \sum_{j \in i+I} J_{ij} \sigma(j) + h \right|. \tag{2.15}$$

By abusing the notation, the function H will be called Hamiltonian or energy and its global minima will be called ground states. Moreover, a crucial role in our discussion will be played by the cost function

$$\Delta(\sigma, \eta) = -\lim_{T \to 0} T \log \pi_T(\sigma, \eta) = \sum_{\substack{i \in \Lambda: \\ \eta(i) [\sum_{j \in i+I} J_{ij}\sigma(j) + h] < 0}} 2 \Big| \sum_{j \in i+I} J_{ij}\sigma(j) + h \Big|, \qquad (2.16)$$

since, as it as been proven in [41, Section 2.6], for the transition matrix it is possible to prove the so-called Friedlin-Wentzel condition

$$e^{-\Delta(\sigma,\eta)/T - \gamma(T)/T} \le \pi_T(\sigma,\eta) \le e^{-\Delta(\sigma,\eta)/T + \gamma(T)/T}$$
 (2.17)

with $\gamma(T) \to 0$ as $T \to 0$. Equation (2.17), together with the equality

$$H(\sigma) + \Delta(\sigma, \eta) = H(\eta) + \Delta(\eta, \sigma), \tag{2.18}$$

which follows immediately from (2.11), (2.12), (2.15), (2.16), allows us to interpret $\Delta(\sigma, \eta)$ as the energy cost that the chain has to pay in the jump from σ to η . We note that it is possible that

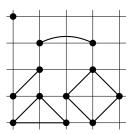


Figure 2: Schematical representation of coupling constants (2.22).

both $\Delta(\sigma, \eta)$ and $\Delta(\eta, \sigma)$ are positive. This is not the case in the asynchronous case, in which only one of the two can be positive.

2.3. The Ising case

In this paper we shall focus our discussion to the Ising case, namely, we assume that the interaction is 1 for nearest neighbors spins and 0 otherwise, which mean that the set I is equal to set of the four neighboring sites of the origin. With this choice the Hamiltonian (2.1) of the asynchronous model is the standard 2D Ising Hamiltonian

$$H(\sigma) = -\frac{1}{2} \sum_{\substack{i,j \in \Lambda:\\|i-j|=1}} \sigma(i)\sigma(j) - h \sum_{i \in \Lambda} \sigma(i).$$
 (2.19)

On the other hand, the energy of the synchronous version of the dynamics reads

$$H(\sigma) = -h \sum_{i \in \Lambda} \sigma(i) - \sum_{\substack{i \in \Lambda \\ |j-i|=1}} \left| \sum_{\substack{j \in \Lambda: \\ |j-i|=1}} \sigma(j) + h \right|. \tag{2.20}$$

In Statistical Mechanics models, Hamiltonians are usually written in terms of coupling constants. Following [64], see also [65,66], for the Hamiltonian (2.20) we get

$$H(\sigma) = -J_{\cdot} \sum_{x \in \Lambda} \sigma(x) - J_{\langle \langle \rangle \rangle} \sum_{\langle \langle xy \rangle \rangle} \sigma(x) \sigma(y) - J_{\langle \langle \langle \rangle \rangle \rangle} \sum_{\langle \langle \langle xy \rangle \rangle \rangle} \sigma(x) \sigma(y)$$

$$-J_{\triangle} \sum_{\triangle_{xyz}} \sigma(x) \sigma(y) \sigma(z) - J_{\diamondsuit} \sum_{\diamondsuit_{xywz}} \sigma(x) \sigma(y) \sigma(w) \sigma(z)$$

$$(2.21)$$

where the coupling constants

$$J_{\cdot} = \frac{5}{2}h, \ J_{\langle \langle \rangle \rangle} = 1 - \frac{1}{4}h, \ J_{\langle \langle \langle \rangle \rangle \rangle} = \frac{1}{2} - \frac{1}{8}h, \ J_{\triangle} = -\frac{1}{8}hJ_{\diamondsuit} = -\frac{1}{2} + \frac{3}{8}h, \tag{2.22}$$

refer, respectively, to single site, next to the nearest neighbor pairs, third neighbor pairs, triangle, and diamond clusters (see, figure 2). Note that the diamond cluster coupling is negative for small magnetic field, this yields an anti–ferromagnetic behavior of the interaction that will give rise to very peculiar phenomena that will be discussed in the following sections. The triangle cluster coupling is negative, as well, but it becomes negligible for small h.

We stress that implementing the dynamics in asynchronous or synchronous ways yield completely different stochastic models. We have already noticed that the Hamiltonians are different,

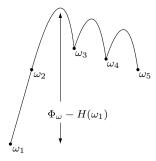


Figure 3: Schematical representation of the height of a path.

the simple 2D Ising Hamiltonian has to be compared to the complicated Hamiltonian (2.21) found in the synchronous case. Even the cost functions are pretty different: in the asynchronous case it reduces to the positive part of the energy difference between configurations differing for the value of one spin, whereas in the synchronous case it is defined for any pair of configurations and it is given by the baroque formula (2.16). But we want to remark that in the latter case the energy cost is defined for any pair of configurations because in a single step the system can jump from any configuration to any other. This is the essential difficulty of studying metastability for synchronous dynamics, the fact that the structure of the trajectories followed by the system in the configuration space is utterly complicated due to the fact that any transition is possible in a single time step.

3. Metastable state and critical configurations

As already mentioned in Section 1 the first rigorous and full description of metastable behavior from the mathematical point of view dates back to the paper [9] where the theory of the pathwise approach was firstly introduced. Other widely applied methods are nowadays known as the potential theoretic approach and the trace method, respectively proposed in [44, 45] and [55]. For a comprehensive discussion of the pathwise and the potential theoretic approach we refer the reader to the books [15, 46].

Here, we shall review some metastability results adopting the pathwise point of view, in particular we shall follow the strategy refined in [20] for the synchronous dynamics with Metropolis updating algorithm and extended in [22] to a much larger class of Markov chains, including not reversible dynamics. This theory applies both to the heat bath Glauber dynamics and to the reversible PCA. We warn the reader that we use the same notation (H for Hamiltonian, Δ for the energy cost, etc.) for the two cases, but, depending on the model one has in mind, the correct related quantities should be used.

3.1. General results

A path of length $n \geq 1$ is a sequence $\{\omega_1, \ldots, \omega_n\} \in \Omega^n$ such that $p_T(\omega_i, \omega_{i+1}) > 0$ for any $i = 1, \ldots, n-1$. We denote by \mathcal{F} the set of all loop free paths and, given $A, A' \subset \Omega$ not empty, we let $\mathcal{F}(A, A')$ be the set of all loop free paths with first configuration in A and last configuration in A'.

Given a path ω of length n, we define the height of the path as

$$\Phi_{\omega} = \max_{i=1,\dots,n-1} [H(\omega_i) + \Delta(\omega_i, \omega_{i+1})]. \tag{3.23}$$

Given $A, A' \subset \Omega$, the communication height $\Phi(A, A')$ between A and A' is defined as

$$\Phi(A, A') = \min_{\omega \in \mathcal{F}(A, A')} \Phi_{\omega} \tag{3.24}$$

We define the *stability level* V_{σ} of any configuration $\sigma \in \Omega$ as the minimal height, with respect to $H(\sigma)$, that must be overcome by paths connecting σ to the set of configurations at energy smaller than $H(\sigma)$, namely,

$$V_{\sigma} = \Phi(\{\sigma\}, \{\eta \in \Omega : H(\eta) < H(\sigma)\}) - H(\sigma). \tag{3.25}$$

We are now ready to give the key notion of metastable state. We let Ω^{s} be the set of the absolute minima of the Hamiltonian, namely, the set of ground states, and define the maximal stability level

$$\Gamma = \max_{\sigma \in \Omega \setminus \Omega^{s}} V_{\sigma} > 0 \tag{3.26}$$

and the set of *metastable* states

$$\Omega^{\mathbf{m}} = \{ \sigma \in \Omega \setminus \Omega^{\mathbf{s}} : V_{\sigma} = \Gamma \}. \tag{3.27}$$

The set Ω^{m} deserves the name of set of metastable states since it is possible to prove the following theorem [22, Theorem 2.1]: for any $\sigma \in \Omega^{\mathrm{m}}$, for any $\varepsilon > 0$ we have that

$$\lim_{T \to 0} \mathbb{P}_{\sigma}(e^{(\Gamma - \varepsilon)/T} < \tau_{\Omega^{s}} < e^{(\Gamma + \varepsilon)/T}) = 1, \tag{3.28}$$

where \mathbb{P}_{σ} is the probability for the chain σ_t started at σ and the random variable τ_{Ω^s} is the first hitting time to Ω^s for the dynamics started at σ , i.e., $\tau_{\Omega^s} = \inf\{t \geq 0 : \sigma_t \in \Omega^s\}$. In words, equation (3.28) states that the time needed by the system to exit the metastable state and touch the ground state is, controlled in probability, of order $\exp\{\Gamma/T\}$. Thus, (3.28) gives a mathematically rigorous meaning to the statement "the exit time from the metastable state is of order $\exp\{\Gamma/T\}$ ".

The pathwise approach provides also an estimate for the mean value $\mathbb{E}_{\sigma}[\tau_{\Omega^s}]$, indeed, it is possible to prove that

$$\lim_{T \to 0} T \log \mathbb{E}_{\sigma}[\tau_{\Omega^s}] = \Gamma, \tag{3.29}$$

see [22, Theorem 2.2].

The exit time is, for sure, the main property of metastable states that one want to compute. Another relevant property concerns the path followed by the system to exit the metastable state. Think to a super–saturated vapor: how does it perform the transition to the liquid stable phase? Will it happen through the coalescence of small droplets of liquid phase appeared throughout the whole volume occupied by the system? Or will it happen through a sudden formation of a sufficiently large droplet? These questions can be answered in the framework of the pathwise approach, indeed

it is possible to identify configurations, called *critical*, that must be necessarily visited during the excursion from the metastable to the stable state. These special configurations will give a clear indication of the mechanism of the transition from the metastable to the stable state.

To make this formal, given $A, A' \subset \Omega$ not empty, we define the set of *optimal paths* connecting A to A', and denote it by $\mathcal{F}_{o}(A, A')$, as the set of loop free paths $\omega \in \mathcal{F}(A, A')$ such that $\Phi_{\omega} = \Phi(A, A')$. That is to say, an optimal path connecting A to A' is a path starting in A, ending in A', and having maximal height equal to the communication height between A and A'.

Morally, the critical configurations are those configurations where the optimal paths attain the maximal height. Unfortunately, as remarked above and depicted in figure 3, the maximal height of a path in general does not correspond to the energy of one of the configurations forming the path. This is true in the case of Glauber dynamics [20], but it is not necessarily true in a more general set—up including the PCA case. Thus, a more sophisticated notion of critical configuration is needed [22]: given $\eta \in \Omega$ and $A' \subset \Omega$ the set of saddles $\mathcal{S}(\{\eta\}, A')$ between η and A' is the set of configurations ξ such that there exists an optimal path $\omega \in \mathcal{F}_{o}(\{\eta\}, A')$ and a configuration ζ such that ξ follows ζ in the path ω and $H(\zeta) + \Delta(\zeta, \xi) = \Phi(\{\eta\}, A')$.

Among all the possible saddles, a relevant role is played by those that must be necessarily visited by optimal paths: given $\eta \in \Omega$ and $A' \subset \Omega$ a subset $W \subset \mathcal{S}(\{\eta\}, A')$ is a gate for η and A' if and only if every optimal path in $\mathcal{F}_{o}(\{\eta\}, A')$ intersects W. Moreover, a gate W is minimal if and only if for any $W' \subset W$ and $W' \neq W$ there exists an optimal path which does not intersect W'. The fact that gates must be necessarily visited during the transition from the metastable to the stable state is proven in [22, Theorem 2.4] stating that given $\sigma \in \Omega^{\mathrm{m}}$ and W a minimal gate for σ and Ω^{s} , we have that there exists c > 0 such that

$$\mathbb{P}_{\sigma}[\tau_W > \tau_{\Omega^s}] \le e^{-c/T},\tag{3.30}$$

where τ_W is the first hitting time to W for the dynamics started at σ .

We mention that in the framework of the pathwise approach it is also possible to characterize the behavior of the system before it performs the transition to the metastable state. Indeed, by using the theory of cycles, it is possible to define the basin of attraction of the metastable state and to prove that in a time smaller than the exit time the system is confined to move within such a basin of attraction.

Finally, we remark that the estimate provided by the pathwise approach for the exit time is rather rough, in the sense that it is given at the level of logarithmic equivalence. A more refined estimate can be provided in the framework of the potential theoretic approach and using the trace method. The typical result that can be proven is the following: for $T \to 0$,

$$\frac{\mathbb{E}_T[\tau_{\Omega^s}]}{\exp\{\Gamma/T\}} = C(\Lambda)[1 + o(1)] \tag{3.31}$$

where $C(\Lambda)$ is a constant, depending on the volume Λ , which can be computed in terms of the number of saddles between the starting metastable state σ and the set of ground states Ω^s .

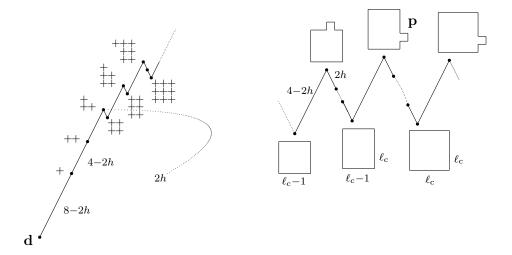


Figure 4: Schematical representation of the optimal path between **d** and **u** for the Ising model with indication of energy differences.

The results that we have discussed in in this section are general, but the model dependent inputs that will be presented in Sections 3.2 and 3.3 are necessary if one wants to describe the metastable behavior of a specific system. This is precisely the idea on which the paper [20] is based and which was further developed in [22]: disentangling the proof of the general properties of metastable states from that of the model dependent inputs. These model dependent inputs, necessary to achieve the full characterization of the metastable behavior of a particular model, are the set of metastable states and the optimal paths connecting such states to the set of stables one. Once we get this, all the properties follow from the general theory.

3.2. Metastable behavior of the 2D Ising model

We consider the asynchronous dynamics (heat bath) introduced in Section 2.1 for the standard 2D Ising Hamiltonian considered in Section 2.3 with $0 < h \ll 1$ such that 2/h is not integer. Although the metastable behavior for such a model was first studied in [11] in the case of the Metropolis single site updating rule, we describe here the main results using the language developed in the previous sections.

We denote by \mathbf{d} and \mathbf{u} the two homogeneous configurations with spins respectively equal to -1 and +1. It is not surprising that $\Omega^{\mathbf{s}} = \{\mathbf{u}\}$ and $\Omega^{\mathbf{m}} = \{\mathbf{d}\}$, provided the Hamiltonian is the standard 2D Ising Hamiltonian defined in (2.19). The optimal path connecting \mathbf{d} to \mathbf{u} is depicted in figure 4: four minuses are flipped to plus one after the other to form a two by two square, the sides of the droplet grow one after the other in order to obtain alternately a rectangle of pluses with side length difference equal to one and a square of pluses till \mathbf{u} is reached. A side is added to a rectangle (or a square) by flipping to plus a minus spin adjacent to the rectangle (adding one protuberance) and then flipping, one after the other, minus spins with two adjacent pluses until a

rectangular or square shape is recovered.

When a plus protuberance is added to the side of the plus rectangle (or square) of length ℓ the energy increases by 4-2h; on the other hand, when this very side is filled by pluses the energy decreases by $2h(\ell-1)$. The energy difference related to the process of adding a side is equal to $4-2h-2h(\ell-1)$, which is positive provided $\ell < \ell_c$, where $\ell_c = \lfloor 2/h \rfloor + 1$, where, for any real number a, $\lfloor a \rfloor$ is its integer part, i.e., the largest integer smaller than a. Thus the optimal path achieves its maximal energy at the configuration \mathbf{p} , see figure 4, made of a $\ell_c(\ell_c-1)$ rectangle of pluses with a unit protuberance on one of its longest sides and the communication height between \mathbf{d} and \mathbf{u} is

$$\Gamma = H(\mathbf{p}) - H(\mathbf{d}) = 8\ell_{c} - 2h[\ell_{c}(\ell_{c} - 1) + 1] \sim \frac{8}{h},$$
(3.32)

where H is the Ising Hamiltonian (2.19) and the estimate is valid for $h \to 0$.

With the model dependent ingredients summarized in this section, the results reported in Section 3.1 provide a full description of the metastable behavior of the Ising model: the state \mathbf{d} is metastable and, if the system is prepared in \mathbf{d} , at small temperature the typical time necessary to reach the stable state \mathbf{u} is of order $\exp\{8/(hT)\}$. Moreover, during the transition from the metastable to the stable state, with high probability, the system visits the configuration \mathbf{p} . This last remark is very important, since it means that the transition to the stable state is performed through the sudden nucleation of a large critical droplet and not via the coalescence of many small droplets distributed throughout the whole volume Λ .

3.3. Metastable behavior of the reversible nearest-neighbor PCA

We consider the synchronous dynamics (PCA) introduced in Section 2.2 for the standard 2D Ising Hamiltonian considered in Section 2.3 with $0 < h \ll 1$ such that 2/h is not integer. We also assume that the side length of the lattice Λ is an even number. The metastable behavior for such a model was first studied in [67]; we describe here the main results using the language developed above.

As in the previous section, we denote by \mathbf{d} and \mathbf{u} the two homogeneous configurations with spins respectively equal to -1 and +1. Moreover, we consider the two chessboard configurations such that all the spins associated with sites on the even sub–lattice are equal and opposite to the spins associated with sites on the odd sub–lattice. These two identified configurations are denoted by \mathbf{c} . The two chessboards are identified, since, with high probability at low temperature, the chain started at one of them is trapped in a continuous flip–flop among the two which is performed with no energy cost. The presence of this flip–flopping configurations is a signature of the parallel (synchronous) character of the dynamics. It is proven in [67] that $\Omega^{\mathbf{s}} = \{\mathbf{u}\}$ and $\Omega^{\mathbf{m}} = \{\mathbf{d}, \mathbf{c}\}$, with respect to the Hamiltonian (2.20). The fact that chessboard configurations play a crucial role in the metastable behavior of the model is also due to the antiferromagnetic term J_{\diamond} which is present in the Hamiltonian (2.21).

The optimal path connecting \mathbf{c} to \mathbf{u} is constructed, see also [43, Section 5.2, case A₃-A₄], by letting the spins to perform a flip-flop at each time except for some pluses that are kept fixed in such a way to eventually invade the whole lattice (see figure 5): at the first step two arbitrary

Figure 5: Schematical representation of the optimal path between \mathbf{c} and \mathbf{u} for the PCA model with indication of the energy cost computed using (2.16) with I the set of nearest neighbors and $J_{ij} = 1$ for i and j nearest neighbors.

next-to-the-nearest pluses (Euclidean distance $\sqrt{2}$) are kept fixed, so that a two by two plus square is formed in the chessboard sea. At the second step the pluses in the square and a plus adjacent to the square is kept fixed in order to form a two by three rectangle. At the third step the pluses in the rectangle are kept fixed together with the plus at the center of one chessboard side adjacent to the longest side of the rectangle. In this way a three by three plus rectangle is formed. Before taking the fourth step the chessboard sea is let flip-flop, if necessary, so that a plus appears at the site in the center of one of the chessboard sides adjacent to the plus square, thus such a spin is kept fixed and a three times four rectangle is formed. In the fifth step one of the pluses adjacent to the longest side of the plus rectangle is kept fixed and a double or triple plus protuberance is formed on such a side. In the following steps this protuberance is kept fixed together with the plus in the three by four rectangle till the four by four plus rectangle is formed. This path is then followed alike alternating plus squares to plus rectangles whose side lengths differ by one.

When one plus adjacent from the exterior to a square or a rectangle of pluses is kept during the flip-flop, the energy cost is equal to 4-2h. This is the total cost payed to add a plus slice, since the following steps have no cost. On the way back, eroding a plus slice of length ℓ has a cost $2h(\ell-1)$ since at each step the external pluses, having only two neighboring pluses, are flipped paying the cost 2h The last step is cost free, because the last plus has just one neighboring plus. By repeating the computation performed in the asynchronous case, one finds again the critical length $\ell_c = \lfloor 2/h \rfloor + 1$ for the plus droplets in the chessboard sea. Thus the optimal path achieves its maximal height in the jump from the $\ell_c \times (\ell_c - 1)$ plus rectangle to the configuration in which a double or triple plus protuberance is added to the slab adjacent to the longest side of the same rectangle. Finally the communication height between \mathbf{c} and \mathbf{u} is

$$\Gamma = H(\mathbf{q}_2) - H(\mathbf{c}) + 2h(\ell_c - 1) = -2h\ell_c^2 + (8 + 2h)\ell_c + 4h \sim \frac{8}{h},$$
(3.33)

where \mathbf{q}_2 is the $\ell_{\rm c} \times \ell_{\rm c}$ plus droplet in the sea of chessboard, H is the Hamiltonian (2.20) and the

estimate is valid for $h \to 0$.

We do not describe in detail the optimal path between \mathbf{d} and \mathbf{u} , we just mention that it is made of two parts: the first part from \mathbf{d} to \mathbf{c} realizes the growth of the chessboard square droplet \mathbf{q}_1 of size $\lfloor 2/h \rfloor + 1$ in the sea of minuses and its eventual growth to \mathbf{c} , see [43, Section 5.2, case $A_1 - A_2$], the second part is precisely the optimal path from \mathbf{c} to \mathbf{u} , see also [43, Section 5.2, case $A_3 - A_4$]. Its maximal height is equal to the value Γ computed in (3.33) and this explains why this model have two metastable states.

With the model dependent ingredients summarized in this section, the results reported in Section 3.1 provide a full description of the metastable behavior of the Ising model: the states \mathbf{d} and \mathbf{c} are metastable and, if the system is prepared in \mathbf{d} , at small temperature the typical time necessary to reach the stable state \mathbf{u} is of order $\exp\{8/(hT)\}$. Moreover, during the transition from the metastable to the stable state, with high probability, the system visits the configurations \mathbf{q}_1 , \mathbf{c} , and \mathbf{q}_2 .

This situation has been called in the literature as "series of metastable states". We refer the interested reader to the papers [51] for some general results and their applications to the case of the Blume–Capel model with zero chemical potential, [68] for the discussion of this phenomenon in the context of Probabilistic Cellular Automata, and to [43] for the extension of these results to an arbitrary series of metastable states. The case of the Blume–Capel model is also discussed in [69].

4. Concluding remarks

We have shown that starting from the same spin system Hamiltonian (2.1) depending on how the spin changes are implemented, asynchronously or synchronously, two different stochastic models are found. The two models differ not only for their stationary behavior, i.e., the stationary Gibbs measure, but also for their dynamical behavior. In particular we have discussed these dynamical aspects in the framework of the metastability theory and, in this connection, we have shown that, depending on how the dynamics is implemented, different metastable states can be found. Moreover, the critical configurations and the exit time also turn out to be different.

In this review we have compared the asynchronous heat bath dynamics for the Ising model with its natural parallel implementation. However, one could have considered the parallel implementation of an asynchronous Metropolis dynamics, as done in [70]. Here indeed a 2D Ising model with Hamiltonian (2.19) is considered and the spins on the even (odd) sub–lattice are simultaneously updated by using the Metropolis weights [38]. Given a random set of sites I belonging to the even (odd) sub–lattice, and sampled under ν , the transition matrix is given by

$$p_{T}(\sigma, \eta) = \begin{cases} \frac{\nu(I)}{|\Lambda|} e^{-[H(\eta) - H(\sigma)]_{+}/T} & \text{if } \eta(j) = -\sigma(j) \text{ for } j \in I, \eta(j) = \sigma(j) \text{ for } j \in \Lambda \setminus I, \\ 0 & \text{otherwise} \end{cases} , \quad (4.34)$$

where, for any $a \in \mathbb{R}$, the positive part $[a]_+$ of a is equal to a if a > 0 and to 0 otherwise. The Markov chain defined by (4.34) is reversible with respect to the Gibbs measure defined in (2.7).

Despite the fact that new jumps have been allowed by the dynamics, in [70] has been shown that the metastable character of the one–site Metropolis dynamics is preserved. The key observation is that the flip of the spins in I can be substituted by a suitable sequence of sequential single spin flip events. Since the sites in I belong to the same sub–lattice, the author could prove that a configuration is a local minimum for the multi–spin dynamics if and only if it is a local minimum in the single spin flip case. A natural generalization of the model might be to consider a general set I, not necessarily belonging to a sub–lattice. In this case the set I might be decomposed in a connected (in the sense of nearest neighbors) part and in a non–connected part. The non–connected part might behave as the case in [70], while the connected cluster poses extra challenges and might change drastically the metastability scenarios.

As we have mentioned in Section 2.2, in this review we have not considered the case of PCA with non-null self-interaction, that is to say the case in which $J_{00} \neq 0$ in equation (2.3) (i.e., the set I contains the origin), since its dynamics cannot be written in terms of heat bath rates. However, for $J_{00} \neq 0$ interesting and different metastability scenarios arise: the case $J_{00} = 1$ has been studied in [41] showing a similar metastable behavior to the Ising model with the asynchronous dynamics. For $0 < J_{00} < 1$ the paper [42] showed that, quite surprisingly, results similar to those found in [31] for the Blume-Capel model are obtained.

As we have stressed in our manuscript, the synchronous dynamics converges to a measure that is different from the Ising Gibbs measure. Therefore, an interesting question is whether these two measure are close with respect to a suitable metric. A result in this direction is obtained in [71]. The role of the *self-interaction* has been indeed further investigated, in order to derive an efficient method for approximating the sampling for the Ising stationary measure. In [71, equation (8)] a PCA dynamics is introduced via the *lifted Hamiltonian*

$$H(\sigma, \eta) = -\sum_{\substack{i,j \in \Lambda \\ i \neq j}} \bar{J}_{ij}\sigma(i)\eta(j) + \sum_{i \in \Lambda} q(1 - \sigma(i)\eta(i))$$

$$(4.35)$$

with \bar{J}_{ij} a positive symmetric matrix and q > 0 a positive parameter. The PCA dynamics is then the Markov chain defined by the transition probabilities

$$p_{T,q}(\sigma,\eta) = \frac{e^{-H(\sigma,\eta)/T}}{\sum_{\zeta \in \Omega} e^{-H(\sigma,\zeta)/T}}.$$
 (4.36)

The parameter q can be interpreted as an inertial term: for large values of q the dynamics is very slow, flipping few spins at each time. The transition probabilities (4.36) can be written as a product of single site updating probabilities, indeed,

$$p_{T,q}(\sigma,\eta) = \prod_{i \in \Lambda} \bar{f}_{T,\Theta_i\sigma}(\eta(i))$$
(4.37)

with

$$\bar{f}_{T,\Theta_{i}\sigma}(\eta(i)) = \frac{\exp\left\{\frac{1}{T}\eta(i)\left[\sum_{j\in\Lambda\setminus\{i\}}\bar{J}_{ij}\sigma(j) + q\sigma(i)\right]\right\}}{2\cosh\left\{\frac{1}{T}\left[\sum_{j\in\Lambda\setminus\{i\}}\bar{J}_{ij}\sigma(j) + q\sigma(i)\right]\right\}}.$$
(4.38)

In [71] they posed for this model the question of Gibbsianess [72,73], it has been proved that the total variation distance between the invariant measure of the PCA defined in (4.36) and the Ising Gibbs measure goes to zero as the volume and the control parameter q goes to infinity. Notice that these approximation results do not apply directly to the model considered in the present review, which, indeed, is recovered for q = h = 0 and $\bar{J}_{ij} = J_{ij}$. Afterwards, [74], [75] extended the results of [71] also to the case of weakly irreversible PCA dynamics, and [76] beyond the high temperature Dobrushin regime.

Finally, we mention the so called *shaken* dynamics, which have been introduced in [77] via a suitable lifted Hamiltonian having only down–left interactions and depending on a parameter q that tunes the geometry of the system, that allows to interpolate between different lattices. For q large the geometry is indeed the square lattice, for finite q the system lives on the hexagonal lattice, while for small q the system becomes the product of independent one dimensional Ising systems. Also for this dynamics the stationary measure tends to the Ising Gibbs measure in the thermodynamic limit.

References

- [1] O. Penrose and J.L. Lebowitz. Molecular theory of metastability: An update. Appendix to the reprinted edition of the article "Towards a rigorous molecular theory of mtastability" by the same authors. In J.L. Lebowitz E.W. Montroll, editor, *Fluctuation Phenomena (second edition)*. North-Holland Physics Publishing, Amsterdam, 1987.
- [2] D. Ruelle. Statistical Mechanics: rigorous results. W.A. Benjamin, New York, 1965.
- [3] L.A. Weber. P-v-t, thermodynamic and related properties of oxygen from the triple point to 300 k at pressures to 33 mn/m2. *J Res Natl Bur Stand A Phys Chem.*, 74A:93–129, 1970.
- [4] J.D. van der Waals. The equation of state for gases and liquids. *Nobel Lecture*, December 1910.
- [5] J. Clerk Maxwell. On the dynamical evidence of the molecular constitution of bodies. *Nature*, 11:357–359, 1875.
- [6] J. Clerk Maxwell. Scientific Papers. Ed. W.D. Niven. Dover, New York, 1965.
- [7] O. Penrose and J.L. Lebowitz. Rigorous treatment of metastable states in the Van der Waals-Maxwell theory. *Journal of Statistical Physics*, 3(2):211–236, 1971.
- [8] R. Becker and W. Doring. Kinetische behandlung der keimbildung in übersättigten dämpfe. Annalen der Physik, 24:719–752, 1935.
- [9] M. Cassandro, A. Galves, E. Olivieri, and M.E. Vares. Metastable behavior of stochastic dynamics: a pathwise approach. *Journal of Statistical Physics*, 35(5-6):603–634, 1984.

- [10] P.A. Rikvold and B.M. Gorman. Recent results on the decay of metastable phases. *Annal Reviews of Computational Physics*, 1:149–191, 1995.
- [11] E.J. Neves and R.H. Schonmann. Critical droplets and metastability for a Glauber dynamics at very low temperatures. *Communications in Mathematical Physics*, 137(2):209–230, 1991.
- [12] E. Olivieri and E. Scoppola. Markov chains with exponentially small transition probabilities: first exit problem from a general domain I. The reversible case. *Journal of Statistical Physics*, 79(3-4):613–647, 1995.
- [13] E. Olivieri and E. Scoppola. Markov chains with exponentially small transition probabilities: first exit problem from a general domain. II. The general case. *Journal of Statistical Physics*, 84(5-6):987–1041, 1996.
- [14] E. Scoppola. Metastability for Markov chains: a general procedure based on renormalization group ideas. In *Probability and Phase Transition*, pages 303–322. Springer, 1994.
- [15] E. Olivieri and M.E. Vares. *Large deviations and metastability*, volume 100. Cambridge University Press, 2005.
- [16] O. Catoni and R. Cerf. The exit path of a Markov chain with rare transitions. *ESAIM:* Probability and Statistics, 1:95–144, 1997.
- [17] O. Catoni. Simulated annealing algorithms and Markov chains with rare transitions. In Séminaire de probabilités XXXIII, pages 69–119. Springer, 1999.
- [18] O. Catoni and A. Trouvé. Parallel annealing by multiple trials: a mathematical study. *Simulated annealing*, pages 129–143, 1992.
- [19] A. Trouvé. Rough large deviation estimates for the optimal convergence speed exponent of generalized simulated annealing algorithms. In *Annales de l'IHP Probabilités et statistiques*, volume 32(3), pages 299–348, 1996.
- [20] F. Manzo, F.R. Nardi, E. Olivieri, and E. Scoppola. On the essential features of metastability: tunnelling time and critical configurations. *Journal of Statistical Physics*, 115(1-2):591–642, 2004.
- [21] E.N.M. Cirillo and F.R. Nardi. Relaxation height in energy landscapes: an application to multiple metastable states. *Journal of Statistical Physics*, 150(6):1080–1114, 2013.
- [22] E.N.M. Cirillo, F.R. Nardi, and J. Sohier. Metastability for general dynamics with rare transitions: escape time and critical configurations. *Journal of Statistical Physics*, 161(2):365–403, 2015.

- [23] R. Fernandez, F. Manzo, F.R. Nardi, and E. Scoppola. Asymptotically exponential hitting times and metastability: a pathwise approach without reversibility. *Electronic Journal of Probability*, 20, 2015.
- [24] R. Fernandez, F. Manzo, F.R. Nardi, E. Scoppola, and J. Sohier. Conditioned, quasistationary, restricted measures and escape from metastable states. *Annals of Applied Proba*bility, 26(2):760–793, 2016.
- [25] G. Ben Arous and R. Cerf. Metastability of the three dimensional Ising model on a torus at very low temperatures. *Electronic Journal of Probability*, 1, 1996.
- [26] R. Kotecky and E. Olivieri. Shapes of growing droplets—a model of escape from a metastable phase. *Journal of Statistical Physics*, 75(3-4):409–506, 1994.
- [27] R. Kotecky and E. Olivieri. Droplet dynamics for asymmetric Ising model. *Journal of statistical physics*, 70(5):1121–1148, 1993.
- [28] F.R. Nardi and E. Olivieri. Low temperature stochastic dynamics for an Ising model with alternating field. In *Markov Proc. Relat. Fields*, volume 2, pages 117–166, 1996.
- [29] E.J. Neves and R.H. Schonmann. Behavior of droplets for a class of Glauber dynamics at very low temperature. *Probability theory and related fields*, 91(3-4):331–354, 1992.
- [30] O. Jovanovski. Metastability for the Ising model on the hypercube. *Journal of Statistical Physics*, 167(1):135–159, 2017.
- [31] E.N.M. Cirillo and E. Olivieri. Metastability and nucleation for the Blume-Capel model. different mechanisms of transition. *Journal of Statistical Physics*, 83(3-4):473–554, 1996.
- [32] F.R. Nardi and A. Zocca. Tunneling behavior of Ising and potts models in the low-temperature regime. Stochastic Processes and their Applications, 129(11):4556–4575, 2019.
- [33] G. Bet, A. Gallo, and F.R. Nardi. Critical configurations and tube of typical trajectories for the Potts and Ising models with zero external field. *Journal of Statistical Physics*, 184:30, 2021.
- [34] F.R. Nardi, A. Zocca, and S.C. Borst. Hitting time asymptotics for hard-core interactions on grids. *Journal of Statistical Physics*, 162(2):522–576, 2016.
- [35] A. Zocca. Tunneling of the hard-core model on finite triangular lattices. Random Structures & Algorithms, 55(1):215–246, 2019.
- [36] F. den Hollander, F.R. Nardi, and S. Taati. Metastability of hard-core dynamics on bipartite graphs. *Electronic Journal of Probability*, 23, 2018.

- [37] E.N.M. Cirillo and J.L. Lebowitz. Metastability in the two-dimensional Ising model with free boundary conditions. *Journal of Statistical Physics*, 90(1-2):211–226, 1998.
- [38] F. Den Hollander, E. Olivieri, and E. Scoppola. Metastability and nucleation for conservative dynamics. *Journal of Mathematical Physics*, 41(3):1424–1498, 2000.
- [39] f. Den Hollander, F.r. Nardi, E. Olivieri, and E. Scoppola. Droplet growth for three-dimensional Kawasaki dynamics. *Probability theory and related fields*, 125(2):153–194, 2003.
- [40] A. Gaudilliere, E. Olivieri, and E. Scoppola. Nucleation pattern at low temperature for local Kawasaki dynamics in two dimensions. *Markov Processes Relat. Fields*, 11:553–628, 2005.
- [41] E.N.M. Cirillo, F.R. Nardi, and C. Spitoni. Metastability for reversible Probabilistic Cellular Automata with self-interaction. *Journal of Statistical Physics*, 132(3):431–471, 2008.
- [42] E.N.M. Cirillo, F.R. Nardi, and C. Spitoni. Competitive nucleation in reversible Probabilistic Cellular Automata. *Physical Review E*, 78(4):040601, 2008.
- [43] G. Bet, V. Jacquier, and F.R. Nardi. Effect of energy degeneracy on the transition time for a series of metastable states. *Journal of Statistical Physics*, 184:8, 2021.
- [44] P. Mathieu and P. Picco. Metastability and convergence to equilibrium for the random field curie—weiss model. *Journal of Statistical Physics*, 91:679–732, 1998.
- [45] A. Bovier, M. Eckhoff, V. Gayrard, and M. Klein. Metastability and low lying spectra in reversible Markov chains. *Communications in mathematical physics*, 228(2):219–255, 2002.
- [46] A. Bovier and F. Den Hollander. *Metastability: a potential-theoretic approach*, volume 351. Springer, 2016.
- [47] A. Bovier, M. Eckhoff, V. Gayrard, and M. Klein. Metastability in reversible diffusion processes I. Sharp asymptotics for capacities and exit times. *Journal of the European Mathematical Society*, 2004.
- [48] S. Baldassarri and F.R. Nardi. Critical droplets and sharp asymptotics for kawasaki dynamics with weakly anisotropic interactions. Stochastic Processes and their Applications, 147:107–144, 2022.
- [49] K. Bashiri. A note on the metastability in three modifications of the standard Ising model. arXiv preprint arXiv:1705.07012, 2017.
- [50] A. Bovier and F. Manzo. Metastability in Glauber dynamics in the low-temperature limit: beyond exponential asymptotics. *Journal of Statistical Physics*, 107(3-4):757–779, 2002.
- [51] E.N.M. Cirillo, F.R. Nardi, and C. Spitoni. Sum of exit times in a series of two metastable states. *The European Physical Journal Special Topics*, 226(10):2421–2438, 2017.

21

- [52] A. Bovier, F. Den Hollander, and F.R. Nardi. Sharp asymptotics for Kawasaki dynamics on a finite box with open boundary. *Probability theory and related fields*, 135(2):265–310, 2006.
- [53] F. Den Hollander, F.R. Nardi, and A. Troiani. Metastability for low-temperature Kawasaki dynamics with two types of particles. *Electronic Journ. of Probability*, 17:1–26, 2012.
- [54] Francesca R. Nardi and Cristian Spitoni. Sharp asymptotics for stochastic dynamics with parallel updating rule. *Journal of Statistical Physics*, 146(4):701–718, 2012.
- [55] J. Beltran and C. Landim. Tunneling and metastability of continuous time markov chains. Journal of Statistical Physics, 140(6):1065–1114, 2010.
- [56] C. Landim. Metastable markov chains. Probability Surveys, 16:143–227, 2019.
- [57] M.E.J. Newman and G.T. Barkema. Monte Carlo Methods in Statistical Physics. Clarendon Press, Oxford, 1999.
- [58] P. Dai Pra, P.-Y. Louis, and S. Roelly. Stationary measures and phase transition for a class of probabilistic cellular automata. *ESAIM Probab. Stat.*, 6:89–104, 2002.
- [59] B. Derrida. Dynamical phase transition in spin model and automata. In H. van Beijeren, editor, Fundamental problem in statistical mechanics, page vol. VII. Elsevier Science, 1990.
- [60] J.L. Lebowitz, E.R. Speer, and C. Maes. Statistical mechanics of probabilistic cellular automata. *Journal of Statistical Physics*, 59:117–170, 1990.
- [61] S. Bigelis, E.N.M. Cirillo, J.L. Lebowitz, and E.R. Speer. Critical droplets in metastable states of Probabilistic Cellular Automata. *Physical Review E*, 59(4):3935, 1999.
- [62] G. Grinstein, C. Jayaprakash, and Y. He. Statistica mechanics of probabilistic cellular automata. *Physical Review Letters*, 55:2527, 1985.
- [63] V. Kozlov and N.B. Vasiljev. Reversible Markov chain with local interactions. In Multicomponent Random Systems, pages 451–469. 1980.
- [64] E.N.M. Cirillo, P.-Y. Louis, W. Ruszel, and C. Spitoni. Effect of the self–interaction on the phase diagram of a gibbs–like measure derived by a reversble probabilistic cellular automata. *Chaos, Solitons, and Fractals*, 64:36–47, 2014.
- [65] K. Haller and T. Kennedy. Absence of renormalization group pathologies near the critical temperature. Two examples. *Journal of Statistical Physics*, 85:607–637, 1996.
- [66] E.N.M. Cirillo and S. Stramaglia. Polymerization in a ferromagnetic spin model with threshold. *Physical Review E*, 54:1096, 1996.

- [67] E.N.M. Cirillo and F.R. Nardi. Metastability for a stochastic dynamics with a parallel heat bath updating rule. *Journal of Statistical Physics*, 110(1-2):183–217, 2003.
- [68] E.N.M. Cirillo, F.R. Nardi, and C. Spitoni. Sum of exit times in series of metastable states in Probabilistic Cellular Automata. In *International Workshop on Cellular Automata and Discrete Complex Systems*, pages 105–119. Springer, 2016.
- [69] C. Landim and P. Lemire. Metastability of the two-dimensional blume-capel model with zero chemical potential and small magnetic field. *Journal of Statistical Physics*, 164:346–376, 2016.
- [70] E.N.M. Cirillo. A note on the metastability of the Ising model: the alternate updating case. Journal of Statistical Physics, 106(1-2):385–390, 2002.
- [71] P. Dai Pra, B. Scoppola, and E. Scoppola. Sampling from a Gibbs measure with pair interaction by means of PCA. *Journal of Statistical Physics*, 149(4):722–737, 2012.
- [72] L. Bertini, E.N.M. Cirillo, and E. Olivieri. Renormalization—group transformations under strong mixing conditions: Gibbsianness and convergence of renormalized interactions. *Journal* of Statistical Physics, 97:831–915, 1999.
- [73] A.C.D. van Enter, R. Fernández, and A.D. Sokal. Regularity properties and pathologies of position–space renormalization-group transformations: Scope and limitations of gibbsian theory. *Journal of Statistical Physics*, 72:879–1167, 1993.
- [74] C. Lancia and B. Scoppola. Equilibrium and non-equilibrium Ising models by means of PCA. Journal of Statistical Physics, 153(4):641–653, 2013.
- [75] P. Dai Pra, B. Scoppola, and E. Scoppola. Fast mixing for the low temperature 2D Ising model through irreversible parallel dynamics. *Journal of Statistical Physics*, 159(1):1–20, 2015.
- [76] A. Procacci, B. Scoppola, and E. Scoppola. Probabilistic cellular automata for low-temperature 2-d Ising model. *Journal of Statistical Physics*, 165(6):991–1005, 2016.
- [77] V. Apollonio, R. D'Autilia, B. Scoppola, E. Scoppola, and A. Troiani. Shaken dynamics: an easy way to parallel MCMC. arXiv:1904.06257, 2019.