Probabilistic Data Association for Semantic SLAM at Scale

Elad Michael¹, Tyler Summers², Tony A. Wood³, Chris Manzie¹, and Iman Shames⁴

Abstract-With advances in image processing and machine learning, it is now feasible to incorporate semantic information into the problem of simultaneous localisation and mapping (SLAM). Previously, SLAM was carried out using lower level geometric features (points, lines, and planes) which are often view-point dependent and error prone in visually repetitive environments. Semantic information can improve the ability to recognise previously visited locations, as well as maintain sparser maps for long term SLAM applications. However, SLAM in repetitive environments has the critical problem of assigning measurements to the landmarks which generated them. In this paper, we use k-best assignment enumeration to compute marginal assignment probabilities for each measurement landmark pair, in real time. We present numerical studies on the KITTI dataset to demonstrate the effectiveness and speed of the proposed framework.

I. INTRODUCTION

In 1956, a fried chicken restaurant in Marietta, Georgia constructed a "... 56-foot-tall (17 m) steel-sided structure designed in the appearance of a chicken rising up from the top of the building." The so-called "Big Chicken" has become one of the most well recognised landmarks of the area. When navigating the town with locals, one may be directed to "turn left after the Big Chicken" or "head one mile south of the Big Chicken". By virtue of being a uniquely identifiable semantic landmark, the Big Chicken simplifies navigation and localisation in Marietta, Georgia.

Recently, with advances in machine learning, semantic object recognition has become fast and reliable enough to incorporate into autonomous navigation algorithms. A semantic measurement, usually extracted from a photograph or a lidar point cloud, is a combination of a state estimate to localise the object and a semantic category, e.g. car, person, or Big Chicken. Semantic maps have been of interest for more than a decade[1], but earlier works are focused on the production of a semantic map for the user and do not incorporating the semantic information into the state estimation problem. While semantic landmarks do create more human-friendly maps, they also impart rotational and translational accuracy [2], filter out moving landmarks[3], and provide a natural loop closure mechanism due to their relative sparsity in the environment. However, even with their relative sparsity compared to geometric features such as

*This work was not supported by any organization

ORB [4] descriptors, any successful SLAM algorithm must be robust to incorrect data associations.

There is a litany of available sensors and measurement types, including but not limited to: inertial measurements, photographic features, radar, and lidar. Regardless of measurement type however, all landmark based simultaneous landmark and mapping (SLAM) methods must be able to attribute new measurements to existing landmarks, i.e. solve the data association/assignment problem. Early SLAM algorithms assumed measurements were *identifiable* [5], i.e. could be unambiguously attributed to the landmark which generated them. However, in a real world application, a SLAM implementation must be able to correctly assign measurements to landmarks as well as be robust to incorrect and ambiguous assignments. Measurements which are incorrectly assigned are not just wasted information, incorrect assignments introduce an incorrect bias and are the most common cause of algorithmic failure in SLAM [6].

Many semantic SLAM implementations focus on the development of a novel feature, i.e. quadric or mesh state information, and simply use some method of maximum likelihood assignment [7]-[9]. However, rather than rely on the feature extraction to approach the perfectly identifiable ideal, we focus on SLAM algorithms which are designed to be robust to noisy assignment data. A popular approach to assignment robustness is multiple hypothesis tracking (MHT), in which a set of viable assignment hypotheses is maintained rather than the single maximum likelihood assignment. As new measurements are introduced, the set of hypotheses is branched to include additional assignments. In order to remain computationally feasible, multiple hypothesis tracking methods, as well as particle filter approaches [10], require constant pruning of the set of hypotheses with statistical tests or weighted random sampling of the viable hypothesis pool. An example of semantic SLAM using MHT can be found in [11]. The authors of [12] maintain the distribution of assignments at each keyframe, and use the modal probability assignment under the linear assignment model at each iteration for estimation. This allows for assignment reconsideration without parallel estimators like in MHT, but may be slow to modify the factor graph with the modal assignment at each iteration.

Most relevant to this work, recently the authors of [13], [14] have used probabilistic assignment models to represent ambiguity with a single estimation rather than maintaining parallel estimations for each assignment. The weight given to each assignment in the estimation is computed by marginalising over the distribution of all assignments. However, the number of assignments grows combinatorially, and explicitly

¹Department of Electrical and Electronic Engineering, University of Melbourne {eladm@student,manziec@,}unimelb.edu.au

²Control, Optimization, and Networks Lab, University of Texas at Dallas tyler.summers@utdallas.edu ³SYCAMORE Lab, Ecole Polytechnique Federale de Lausanne (EPFL),

^oSYCAMORE Lab, Ecole Polytechnique Federale de Lausanne (EPFL), Lausanne, Switzerland tony.wood@epfl.ch

⁴CIICADA Lab, School of Engineering, Australian National University, Acton, ACT, 0200, Australia iman.shames@anu.edu.au

marginalising over the set of possible assignments is only feasible in small cases. In [14], the authors show that computing the marginalisation over the assignments is equivalent to computing the matrix permanent, using the linear assignment model. However, computing the matrix permanent is in itself a a #P-complete problem. Approximation methods are included, but do not scale well with the size of the assignment problem.

Contributions: In this paper, we propose a method to approximate the marginalisation over the set of possible assignments using ranked assignments. This technique was popularized in multi-target tracking (Section 6.6 of [15]), but has not yet been applied to probabilistic data association in semantic SLAM. In this work,

- We construct a bound on the difference between the approximated marginalisation probabilities and the truth.
- We show that the ranked assignment approximation with 200 assignments is as fast as the matrix permanent on small problems (fewer than ≈ 15 rows/cols), and is orders of magnitude faster on larger problems.
- We show that using the top 200 assignments was generally *more* accurate than the fastest permanent approximation method over the extracted KITTI data set problems.
- We provide the code used to generate the semantic assignment datasets as well as for computing the assignments, matrix permanent, and generating the result graphs.

Finally, the framework we propose is agnostic in the method of generating the likeliest assignment from a set of measurements and landmarks, making this approach flexible to using nearest neighbour, linear sum assignment [16], or other methods such as joint compatibility branch and bound [17] to determine the likeliest assignment.

II. PROBABILISTIC SLAM BACKGROUND

We differentiate between three categories of measurements: inertial, geometric, and semantic. Inertial measurements do not require data association, as they are generated by an onboard inertial measurement unit and use sensors such as accelerometers, gyroscopes, and wheel trackers to estimate the robots motion. Geometric measurements such as ORB[4] descriptors, lidar, or radar are the primary tool of many SLAM implementations, and do require data association. Geometric measurements are generated by landmarks in the environment, but are high density and relatively non-unique. Data association with geometric measurements focuses on speed and leverages nearest neighbour type associations with high rejection thresholds [18]. Using probabilistic data association methods on these high density and high frequency measurements is not currently computationally feasible or necessary. Semantic measurements are significantly more sparse than geometric measurements, as well as less dependent on viewpoint or lighting conditions. Therefore, we only apply the probabilistic data assignment to semantic measurements, to ensure robust and correct data association and loop closures.

We begin with a probabilistic characterisation of the SLAM problem,

$$\mathcal{X}^*, \mathcal{L}^* = \operatorname*{arg\,max}_{\mathcal{X}, \mathcal{L}, \mathcal{A}} \log p(\mathcal{Z} \mid \mathcal{X}, \mathcal{L}, \mathcal{A}), \tag{1}$$

where \mathcal{X} represents the sequence of robot states, \mathcal{L} the set of landmark states, \mathcal{A} encodes the assignment of measurements to landmarks, and \mathcal{Z} the sequence of measurements. We will use $z_k \in \mathcal{Z}$ to mean the *k*-th *feature* measurement, i.e. a semantic/geometric feature extracted from a photograph or an inertial measurement extracted from an IMU.

Assumption 1: Each measurement $z_k \in \mathcal{Z}$ is generated by at most one landmark.

A common approach to solve (1) is to separate the global estimation into a continuous pose estimation (2) and a discrete assignment estimation problem (3). An initial estimate of the robot states and landmarks $\mathcal{X}^{(0)}$ and $\mathcal{L}^{(0)}$ is used to compute the assignment $\mathcal{A}^{(0)}$, which is in turn taken to compute a new estimate of the robot states and landmarks $\mathcal{X}^{(1)}$ and $\mathcal{L}^{(1)}$. This type of coordinate descent, see [19] for example, iterates between

$$\mathcal{X}^{(i+1)}, \mathcal{L}^{(i+1)} = \operatorname*{arg\,max}_{\mathcal{X}, \mathcal{L}} \log p(\mathcal{Z} \mid \mathcal{X}, \mathcal{L}, \mathcal{A}^{i}),$$
(2)

$$\mathcal{A}^{(i+1)} = \operatorname*{arg\,max}_{\mathcal{A}} p(\mathcal{A} \mid \mathcal{X}^{(i+1)}, \mathcal{L}^{(i+1)}, \mathcal{Z}), \quad (3)$$

until the estimates converge or for some fixed number of iterations. However, this method does not consider the possibility of ambiguous associations, which may corrupt filter performance in the future, especially with filtering approaches[20].

In [21], the authors argue that a better approach is to maximise the expectation over all possible associations rather than committing to any particular assignment. We present a summary of their analysis here, beginning with the expectation over the associations

$$\mathcal{X}^{i+1}, \mathcal{L}^{i+1} = \underset{\mathcal{X}, \mathcal{L}}{\operatorname{arg\,max}} \mathbb{E}_{\mathcal{A}}[\log p(\mathcal{Z} \mid \mathcal{X}, \mathcal{L}, \mathcal{A}) \mid \mathcal{X}^{i}, \mathcal{L}^{i}, \mathcal{Z}].$$

$$= \underset{\mathcal{X}, \mathcal{L}}{\operatorname{arg\,max}} \sum_{\mathcal{A} \in \mathbb{A}} p(\mathcal{A} \mid \mathcal{X}^{i}, \mathcal{L}^{i}, \mathcal{Z}) \log p(\mathcal{Z} \mid \mathcal{X}, \mathcal{L}, \mathcal{A}),$$

$$= \underset{\mathcal{X}, \mathcal{L}}{\operatorname{arg\,max}} \sum_{k=1}^{|\mathcal{Z}|} \sum_{j=1}^{|\mathcal{L}|} \sum_{\mathcal{A} \in \mathbb{A}_{kj}} [p(\mathcal{A} \mid \mathcal{X}^{i}, \mathcal{L}^{i}, \mathcal{Z}) \log p(\mathcal{Z} \mid \mathcal{X}, \mathcal{L}, \mathcal{A})],$$

$$(4)$$

where \mathbb{A}_{kj} denotes the subset of all associations which assign measurement z_k to landmark l_j , and α_k the index of the robot state from which z_k was measured. Note that this is still an iterative process, as the probability of an association $A \in \mathcal{A}$ is a function of the given robot and landmark states. Finally, we may factor the log term outside of the innermost summation, as the assignment of k to j is constant within the subset of assignments in order to define

$$w_{kj}^{i} := \sum_{\mathcal{A} \in \mathbb{A}_{kj}} p(\mathcal{A} \mid \mathcal{X}^{i}, \mathcal{L}^{i}, \mathcal{Z}).$$
(5)

Substituting back into (4),

$$\mathcal{X}^{i+1}, \mathcal{L}^{i+1} = \operatorname*{arg\,max}_{\mathcal{X}, \mathcal{L}} \sum_{k=1}^{|\mathcal{Z}|} \sum_{j=1}^{|\mathcal{L}|} w_{kj}^i \log p(z_k \mid x_{\alpha_k}, l_j).$$
(6)

The expectation allows no hard decisions to be made over the assignments, and considers the full distribution of possible assignments. However, expectation maximisation introduces a new challenge, namely the computation of (5). The number of assignments grows *combinatorially*, and in practice cannot be enumerated for anything other than single digit quantities of landmarks and measurements in real time. In [14] they prove that, given some simplifying assumptions, the computation of (5) is equivalent to computing the matrix permanent. However, computing the matrix permanent is itself a #P-complete problem, with computational complexity $\mathcal{O}(d2^{d-1})$, or $\mathcal{O}(d^7(\log(d))^4)$ to compute an approximation of the permanent for $d \times d$ matrix.

III. K-BEST ASSIGNMENT ENUMERATION

In this section we present our primary result, a fast method to approximate the probability of assignment w_{kj}^i from (5), as well as a bound on the error of the approximation. We begin with a brief discussion of ranked assignments, for a detailed discussion we refer to [22]. For a given $\mathcal{Z}, \mathcal{X}^i, \mathcal{L}^i$, define

$$p(\mathcal{A}) := p(\mathcal{Z} \mid \mathcal{X}^i, \mathcal{L}^i, \mathcal{A}).$$
(7)

We may then define an ordering over a set of possible assignments \mathbb{A} , such that

$$p(\mathcal{A}_1) \ge p(\mathcal{A}_2) \ge p(\mathcal{A}_3) \ge \dots \ \forall \ \mathcal{A}_i \in \mathbb{A}.$$
 (8)

The methods to construct this ordering may change depending on the model used to determine the likelihood $p(\mathcal{Z} \mid \mathcal{X}^i, \mathcal{L}^i, \mathcal{A})$. For example, Murty's algorithm [22], [23] works with any graph based assignment method but is typically associated with the linear sum assignment model. In Section IV, we use Murty's algorithm combined with the linear assignment method but leave the discussion in this section general to any method of generating ranked assignments.

To approximate the marginal assignment probability, we begin with the w_{kj}^i for a given $\mathcal{Z}, \mathcal{X}^i, \mathcal{L}^i$

$$\begin{split} w_{kj}^{i} &:= \sum_{\mathcal{A} \in \mathbb{A}_{(k,j)}} p(\mathcal{A} \mid \mathcal{X}^{i}, \mathcal{L}^{i}, \mathcal{Z}), \\ &= \frac{\sum_{\mathcal{A} \in \mathbb{A}_{(k,j)}} p(\mathcal{Z} \mid \mathcal{X}^{i}, \mathcal{L}^{i}, \mathcal{A}) p(\mathcal{A} \mid \mathcal{X}^{i}, \mathcal{L}^{i})}{\sum_{\mathcal{A} \in \mathbb{A}} p(\mathcal{Z} \mid \mathcal{X}^{i}, \mathcal{L}^{i}, \mathcal{A}) p(\mathcal{A} \mid \mathcal{X}^{i}, \mathcal{L}^{i})} \end{split}$$

Assuming $p(\mathcal{A} \mid \mathcal{X}^i, \mathcal{L}^i)$ is uniform, as assumed in [14],

$$w_{kj}^{i} = \frac{\sum_{\mathcal{A} \in \mathbb{A}_{(k,j)}} p(\mathcal{A})}{\sum_{\mathcal{A} \in \mathbb{A}} p(\mathcal{A})},\tag{9}$$

where we have \mathbb{A} representing the set of all possible assignments, $\mathbb{A}_{(k,j)}$ the subset of assignments which assign measurement k to landmark j, and $p(\mathcal{A})$ as defined in (7).

Let $\overline{\mathbb{A}} := \{\mathcal{A}_i\}_{i=1}^K$ be the set of K likeliest assignments. We define the approximate association probability \overline{w}_{kj}^i as

$$\overline{w}_{kj}^{i} := \frac{\sum_{\mathcal{A} \in \overline{\mathbb{A}}_{(k,j)}} p(\mathcal{A})}{\sum_{\mathcal{A} \in \overline{\mathbb{A}}} p(\mathcal{A})},$$
(10)

where we have mirrored the previous notation replacing the set of K likeliest hypotheses $\overline{\mathbb{A}}$ for \mathbb{A} . It is important to note that $\overline{\mathbb{A}}_{(k,j)} \subseteq \overline{\mathbb{A}}$ is the subset of $\overline{\mathbb{A}}$ which assigns measurement k to landmark j, not the K likeliest assignments which assign measurement k to landmark j.

A. Marginal Assignment Probability Error Bound

In order to quantify the approximation error, i.e. establish a relationship between (9) and (10), we define the following quantity based on the set of k-likeliest assignments.

Definition 1 (Association Error Bound): For a given set of measurements \mathcal{Z} with a state and landmark prior $\mathcal{X}^i, \mathcal{L}^i$, let $\overline{\mathbb{A}}$ be the set of K likeliest associations. We define the association error bound

$$\gamma(\overline{\mathbb{A}}) := \frac{\beta(\overline{\mathbb{A}})}{\beta(\overline{\mathbb{A}}) + \sum_{\mathcal{A} \in \overline{\mathbb{A}}} p(\mathcal{A})} , \qquad (11)$$

for some $\beta: 2^{\mathcal{A}} \to \mathbb{R}^+$ satisfying

$$\beta(\overline{\mathbb{A}}) \ge \sum_{\mathcal{A} \in \mathbb{A} \setminus \overline{\mathbb{A}}} p(\mathcal{A}), \tag{12}$$

with $p(\mathcal{A})$ as defined in (7), and $2^{\mathcal{A}}$ the power set of \mathcal{A} .

Intuitively, we may describe $\beta(\overline{\mathbb{A}})$ as a bound on the total probability not accounted for in $\overline{\mathbb{A}}$, where $\gamma(\overline{\mathbb{A}})$ represents the same quantity as a fraction of the estimated total. With the association bound $\gamma(\overline{\mathbb{A}})$, we prove the following.

Theorem 1: For a given set of measurements \mathcal{Z} with a state and landmark prior $\mathcal{X}^i, \mathcal{L}^i$, let $\overline{\mathbb{A}}$ be the set of k highest probability associations and $\gamma(\overline{\mathbb{A}})$ as in Definition 1. Then the estimated and true association probabilities $\overline{w}_{kj}^i, w_{kj}^i$, defined in (10) and (9), satisfy

$$w_{kj}^{i} \in [\bar{w}_{kj}^{i} - \gamma(\overline{\mathbb{A}}), \bar{w}_{kj}^{i} + \gamma(\overline{\mathbb{A}})].$$
(13)
Proof: See Appendix VI.

To compute the bound $\beta(\overline{\mathbb{A}})$ from (12), note that all assignments in $\mathbb{A} \setminus \overline{\mathbb{A}}$ have probability upper bounded by the *k*-th likeliest hypothesis enumerated i.e.

$$p(\mathcal{A}_K) \ge p(\mathcal{A}), \quad \forall \ \mathcal{A} \in \mathbb{A} \setminus \overline{\mathbb{A}}.$$
 (14)

Therefore, for given a bound on the number of assignments $N \ge |\mathbb{A} \setminus \overline{\mathbb{A}}|$, we may set $\beta(\overline{\mathbb{A}}) = N \cdot p(\mathcal{A}_K)$. To bound the number of remaining assignments, we use the $\{0, 1\}$ matrix permanent upper bound from [24]. This permanent approximation has linear computational complexity in the number of rows, and is only used to compute the association error bound $\gamma(\overline{\mathbb{A}})$.

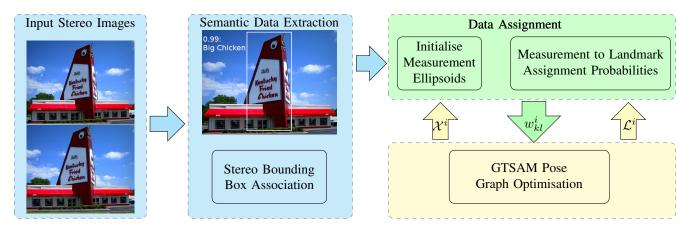


Fig. 1. Pipeline for semantic SLAM data extraction.

IV. IMPLEMENTATION

A C++ implementation of all the code and data used to generate the following results are freely available on github¹. For the SLAM data, we use the KITTI odometry data set[25]. For semantic bounding box extraction, we use Yolov5[26], which provides a small enough network to extract measurements from 2 images in 50ms for both on a CPU. At each time step we extract semantic bounding boxes, as shown in Figure 1, and associate the bounding boxes between the image pair. To represent the semantic landmarks, we use the dual quadric framework from [7]. Each landmark is modelled as an ellipsoid in three dimensions, which can be compactly represented as a 4×4 positive semi-definite matrix Q. For complete details, refer to [7]. Given two such ellipsoids Q_1, Q_2 , we define the distance function

$$d(Q_1, Q_2) := (\mu_1 - \mu_2)(P_1 + P_2)^{-1}(\mu_1 - \mu_2), \quad (15)$$

where μ_i, P_i are the mean and covariance matrix of the ellipsoid i, which can be constructed from the matrix Q_i . To turn the measured semantic bounding boxes into ellipsoids for assignment, we use simple stereo triangulation to generate a 3D ellipsoid representing the detected object. Note that the ellipsoid generated in this stage is only used to calculate the assignment probability, the landmark parameters are constrained directly by the bounding boxes in the resulting pose graph. Using the measurement and landmark ellipsoids, we can construct all of the pairwise distances (15), and compute the association probabilities \bar{w}^i_{kj} for all measurements z_k and landmarks l_j . We also include a "null" association, with a fixed cost, which is interpreted as a non-assignment and results in the measurement constructing a new landmark. After computing the association probabilities (10), we use the bounding boxes extracted from the data set, as well as the provided ground truth odometry, to construct the nonlinear least squares problem

$$\mathcal{X}^{i}, \mathcal{L}^{i} = \underset{\mathcal{X}, \mathcal{L}}{\operatorname{arg\,min}} \underbrace{\sum_{t} ||f(x_{t}, u_{t}) \ominus x_{t+1}||_{R_{o}}^{2}}_{\text{odometry factors}} + \underbrace{\sum_{k, l} ||b_{k} - \beta_{(x_{\alpha_{k}}, q_{l})}||_{R_{s}/\bar{w}_{k_{j}}^{i}}^{2}}_{\text{semantic factors}},$$
(16)

where R_o, R_s are the odometry and semantic covariance matrices, $f(x_t, u_t) \ominus x_{t+1}$ the predicted robot pose error computed in SE(3), $||b_k - \beta_{(x_{\alpha_k}, q_l)}||$ the geometric error described in [7], and \bar{w}_{kj}^i the approximate association probabilities from (10).

For our SLAM back end to solve (16), we use GT-SAM [27], which provides real time performance for large incremental pose graph optimisations. The estimates are computed using a sliding window of 50 poses, to model a real-time SLAM algorithm. Our focus in this work was the extraction of realistic semantic assignment problems, so the odometry provided to the algorithm was the ground truth, coupled with a tight covariance (1cm in translation, .001rad in rotation). By using these tight covariances, the pose graph optimisation (16) constructs the semantic landmarks from the assigned measurements without constructing many erroneous landmarks from incorrect pose estimation.

The experiments were run on a 2016 HP Elitebook, with an *i*7 processor and 8GB of RAM. We only compare the times required to compute the association probabilities, given the set of pairwise distances (15) from each measurement to landmark. To compare, we ran simulations using several values of k when enumerating the k-best assignments, as well as running both the exact and approximate permanent methods used in [14]. Further, in the implementation of the matrix permanent code, there is a function which attempts to choose the faster of the exact and approximate methods. Rather than relying on this logic, we compute both methods in our test, and choose the fastest for a best case comparison which is labelled "Fastest Permanent" in the results. For k = 200 enumerated assignments, the timing results from the 4500 assignment problems in KITTI sequence 00 are

¹https://github.com/EladMichael/probabilisticSemSlam

show in Figure 2. The data points correspond to the log base 10 of the milliseconds used, i.e. -3, 0, 3 are microseconds, milliseconds, and seconds respectively. In colour, we have indicated the largest dimension of the $n \times m$ assignment problem. We see from Figure 2 that the fastest permanent and the k-best assignment enumeration take approximately the same speed for smaller problems, with max dimension ≈ 15 . After this point however, the fastest permanent method slows down dramatically, reaching 100s of milliseconds per problem, while the assignment method never breaks 1 millisecond per problem within this dataset.

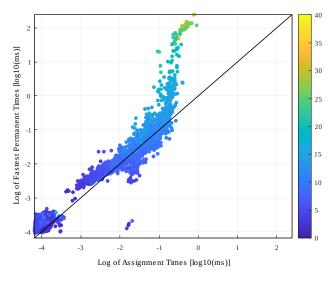


Fig. 2. Computation time using the 200 best assignments and the fastest permanent method.

In addition to the speed, we are interested in the accuracy of these approximation methods. To compare them, we computed the complete set of assignment probabilities $p(\mathcal{A}_i)$, in order to compute the probabilities $\{w_{kj}^i\}$ for all measurements z_k and landmarks l_j , as in (9). If there are more than 20000 of these terms, we only compute the 20000 largest. Nominally, this is the definition of the exact permanent, but the algorithm provided from [14] has numerical overflow issues with large matrices. The brute force method avoids these numerical overflow issues the same way the k-best enumeration does, by operating on the log likelihoods rather than the probabilities. For the error, for an assignment problem at iteration t with given pose and landmark priors $\mathcal{X}^i, \mathcal{L}^i$ we compute

$$\delta_t := \max_{k,j} |w_{kj}^i - \bar{w}_{kj}^i|, \tag{17}$$

where w_{kj}^i is the truth association probability, as defined in (9) and computed by brute force enumeration, and \bar{w}_{jk}^i is the approximate probability computed either by permanent or k-best assignment enumeration. In Figure 3, we show the order statistics of these δ_t errors from the ≈ 4500 assignment problems generated from KITTI sequence 0. As well as computing the top 200 assignments, as in Figure 2, we include the results from only computing the top 20 assignments. Note the

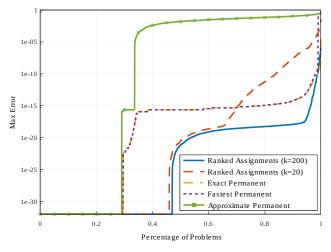


Fig. 3. Order statistics of the worst case probability error.

x-axis of Figure 3 is normalized so it may be interpreted as a percentage, for example at 0.8 the ranked assignment with k = 200 has order statistic of approximately 10^{-17} and thus 80 percent of problems had error equal to or less than 10^{-17} . For approximately 65% of the problems, there was little difference in using 20 vs. 200 assignments, although after that point the 20 best assignments is excluding somewhat probable assignments, leading to rising errors. Both the kbest assignment with k = 200 and the exact permanent have worst case error of approximately 10^{-5} , however the fastest permanent method has a significantly higher worst case error, as the exact permanent becomes extremely slow for larger matrices and the approximate permanent becomes the fastest. Furthermore, for nearly 90 percent of the problems in this data set, the k-best assignment with k = 200 has a worst case error less than 10^{-16} , which is generally the numerical precision of a floating point number in C++.

V. CONCLUSION

In this work, we discussed the probabilistic assignment approach, which allows for robustness to incorrect assignments without maintaining parallel filters. We further show that enumerating the k-best assignments is a fast, scalable, and accurate method of computing the probability a measurement was generated by a landmark. This approach is common within the target tracking literature, as discussed in Section I, and the authors believe it is perfectly suited to the problem of semantic SLAM. In future work, we hope to incorporate probabilistic data association into a complete semantic SLAM framework, incorporate alternative assignment models beyond the linear assignment, and focus on sparse and long term semantic SLAM mapping.

APPENDIX

VI. PROOF OF THEOREM 1

This proof is a straight forward, if slightly involved, manipulation of the definitions of w_{kj}^i and \bar{w}_{kj}^i , given the definitions in (9)-(10), and the definition of $\gamma(\mathbb{A})$ given in

Definition 1. Beginning with the difference of the association probabilities,

$$\begin{split} |w_{kj}^{i} - \bar{w}_{kj}^{i}| &= \left| \frac{\sum_{\mathcal{A} \in \mathbb{A}_{(k,j)}} p(\mathcal{A})}{\sum_{\mathcal{A} \in \mathbb{A}} p(\mathcal{A})} - \frac{\sum_{\mathcal{A} \in \overline{\mathbb{A}}_{(k,j)}} p(\mathcal{A})}{\sum_{\mathcal{A} \in \overline{\mathbb{A}}} p(\mathcal{A})} \right| \\ &= \left| (\sum_{\mathcal{A} \in \overline{\mathbb{A}}_{(k,j)}} p(\mathcal{A})) \left(\frac{1}{\sum_{\mathcal{A} \in \mathbb{A}} p(\mathcal{A})} - \frac{1}{\sum_{\mathcal{A} \in \overline{\mathbb{A}}} p(\mathcal{A})} \right) \right| \end{split}$$

$$+ \frac{\sum_{\mathcal{A} \in \mathbb{A}_{(k,j)} \setminus \overline{\mathbb{A}}} p(\mathcal{A})}{\sum_{\mathcal{A} \in \overline{\mathbb{A}}} p(\mathcal{A})} \left| \frac{\sum_{\mathcal{A} \in \overline{\mathbb{A}}} p(\mathcal{A})}{\sum_{\mathcal{A} \in \overline{\mathbb{A}}} p(\mathcal{A})} \left(\frac{\sum_{\mathcal{A} \in \overline{\mathbb{A}}} p(\mathcal{A})}{\sum_{\mathcal{A} \in \mathbb{A}} p(\mathcal{A})} - 1 \right) + \frac{\sum_{\mathcal{A} \in \mathbb{A}_{(k,j)} \setminus \overline{\mathbb{A}}} p(\mathcal{A})}{\sum_{\mathcal{A} \in \mathbb{A}} p(\mathcal{A})} \right|$$

=

$$= \left| \frac{w_{kj} \left(-\frac{\sum_{\mathcal{A} \in \mathbb{A}} p(\mathcal{A})}{\sum_{\mathcal{A} \in \mathbb{A}} p(\mathcal{A})} \right) + \frac{\sum_{\mathcal{A} \in \mathbb{A}} p(\mathcal{A})}{\sum_{\mathcal{A} \in \mathbb{A}} p(\mathcal{A})} \right| \\ = \left| \frac{\sum_{\mathcal{A} \in \mathbb{A}_{(k,j)} \setminus \overline{\mathbb{A}}} p(\mathcal{A})}{\sum_{\mathcal{A} \in \mathbb{A}} p(\mathcal{A})} (1 - \bar{w}_{kj}^{i}) - \frac{\sum_{\mathcal{A} \in (\mathbb{A} \setminus \overline{\mathbb{A}}) \setminus \mathbb{A}_{(k,j)}} p(\mathcal{A})}{\sum_{\mathcal{A} \in \mathbb{A}} p(\mathcal{A})} \bar{w}_{kj}^{i} \right| \\ \leq \frac{\sum_{\mathcal{A} \in \mathbb{A}_{(k,j)} \setminus \overline{\mathbb{A}}} p(\mathcal{A})}{\sum_{\mathcal{A} \in \mathbb{A}} p(\mathcal{A})} (1 - \bar{w}_{kj}^{i})$$

$$+ \frac{\sum_{\mathcal{A} \in \mathbb{A}} p(\mathcal{A})}{\sum_{\mathcal{A} \in \mathbb{A}} p(\mathcal{A})} \bar{w}_{kj}^{i}$$

Given that the sets $\mathbb{A}_{(k,j)} \setminus \overline{\mathbb{A}}$ and $(\mathbb{A} \setminus \overline{\mathbb{A}}) \setminus \mathbb{A}_{(k,j)}$ from the numerators are subsets of $\mathbb{A} \setminus \overline{\mathbb{A}}$

$$\begin{aligned} |w_{kj}^i - \bar{w}_{kj}^i| &\leq \gamma(\overline{\mathbb{A}})(1 - \bar{w}_{kj}^i) + \gamma(\overline{\mathbb{A}})\bar{w}_{kj}^i\\ |w_{kj}^i - \bar{w}_{kj}^i| &\leq \gamma(\overline{\mathbb{A}}) \end{aligned}$$

ACKNOWLEDGMENT

This work is supported by The Australian Government, via grant AUSMURIB000001 associated with ONR MURI grant N00014-19-1-2571.

REFERENCES

- A. Nüchter and J. Hertzberg, "Towards semantic maps for mobile robots," *Robotics and Autonomous Systems*, vol. 56, no. 11, pp. 915– 926, 2008.
- [2] K. J. Doherty, D. P. Baxter, E. Schneeweiss, and J. J. Leonard, "Probabilistic data association via mixture models for robust semantic slam," in 2020 IEEE International Conference on Robotics and Automation (ICRA). IEEE, 2020, pp. 1098–1104.
- [3] Z. Wang, Q. Zhang, J. Li, S. Zhang, and J. Liu, "A computationally efficient semantic slam solution for dynamic scenes," *Remote Sensing*, vol. 11, no. 11, p. 1363, 2019.
- [4] E. Rublee, V. Rabaud, K. Konolige, and G. Bradski, "Orb: An efficient alternative to sift or surf," in 2011 International conference on computer vision. Ieee, 2011, pp. 2564–2571.
- [5] J. J. Leonard and H. F. Durrant-Whyte, "Mobile robot localization by tracking geometric beacons," *IEEE Transactions on robotics and Automation*, vol. 7, no. 3, pp. 376–382, 1991.

- [6] C. Cadena, L. Carlone, H. Carrillo, Y. Latif, D. Scaramuzza, J. Neira, I. Reid, and J. J. Leonard, "Past, present, and future of simultaneous localization and mapping: Toward the robust-perception age," *IEEE Transactions on robotics*, vol. 32, no. 6, pp. 1309–1332, 2016.
- [7] L. Nicholson, M. Milford, and N. Sünderhauf, "Quadricslam: Dual quadrics from object detections as landmarks in object-oriented slam," *IEEE Robotics and Automation Letters*, vol. 4, no. 1, pp. 1–8, 2018.
- [8] S. Yang and S. Scherer, "Cubeslam: Monocular 3-d object slam," *IEEE Transactions on Robotics*, vol. 35, no. 4, pp. 925–938, 2019.
- [9] M. Hosseinzadeh, Y. Latif, T. Pham, N. Suenderhauf, and I. Reid, "Structure aware slam using quadrics and planes," in *Asian Conference* on Computer Vision. Springer, 2018, pp. 410–426.
- [10] M. Montemerlo, S. Thrun, D. Koller, B. Wegbreit, *et al.*, "Fastslam 2.0: An improved particle filtering algorithm for simultaneous localization and mapping that provably converges," in *IJCAI*, vol. 3, 2003, pp. 1151–1156.
- [11] L. Bernreiter, A. Gawel, H. Sommer, J. Nieto, R. Siegwart, and C. C. Lerma, "Multiple hypothesis semantic mapping for robust data association," *IEEE Robotics and Automation Letters*, vol. 4, no. 4, pp. 3255–3262, 2019.
- [12] Z. Lu, Q. Huang, K. Doherty, and J. Leonard, "Consensus-informed optimization over mixtures for ambiguity-aware object slam," *arXiv* preprint arXiv:2107.09265, 2021.
- [13] K. Doherty, D. Fourie, and J. Leonard, "Multimodal semantic slam with probabilistic data association," in 2019 international conference on robotics and automation (ICRA). IEEE, 2019, pp. 2419–2425.
- [14] S. L. Bowman, N. Atanasov, K. Daniilidis, and G. J. Pappas, "Probabilistic data association for semantic slam," in 2017 IEEE international conference on robotics and automation (ICRA). IEEE, 2017, pp. 1722–1729.
- [15] S. S. Blackman and R. Popoli, *Design and analysis of modern tracking systems*. Artech House Publishers, 1999.
- [16] R. Jonker and A. Volgenant, "A shortest augmenting path algorithm for dense and sparse linear assignment problems," *Computing*, vol. 38, no. 4, pp. 325–340, 1987.
- [17] J. Neira and J. D. Tardós, "Data association in stochastic mapping using the joint compatibility test," *IEEE Transactions on robotics and automation*, vol. 17, no. 6, pp. 890–897, 2001.
- [18] C. Campos, R. Elvira, J. J. G. Rodriguez, J. M. M. Montiel, and J. D. Tardos, "Orb-slam3: An accurate open-source library for visual, visual-inertial, and multimap slam," *IEEE Transactions on Robotics*, p. 1–17, 2021. [Online]. Available: http://dx.doi.org/10.1109/TRO. 2021.3075644
- [19] M. Fatemi, L. Svensson, L. Hammarstrand, and M. Lundgren, "Variational bayesian em for slam," in 2015 IEEE 6th International Workshop on Computational Advances in Multi-Sensor Adaptive Processing (CAMSAP). IEEE, 2015, pp. 501–504.
- [20] J. A. Castellanos, R. Martinez-Cantin, J. D. Tardós, and J. Neira, "Robocentric map joining: Improving the consistency of ekf-slam," *Robotics and autonomous systems*, vol. 55, no. 1, pp. 21–29, 2007.
- [21] N. Atanasov, M. Zhu, K. Daniilidis, and G. J. Pappas, "Localization from semantic observations via the matrix permanent," *The International Journal of Robotics Research*, vol. 35, no. 1-3, pp. 73–99, 2016.
- [22] K. G. Murty, "Letter to the editor—an algorithm for ranking all the assignments in order of increasing cost," *Operations research*, vol. 16, no. 3, pp. 682–687, 1968.
- [23] M. L. Miller, H. S. Stone, and I. J. Cox, "Optimizing murty's ranked assignment method," *IEEE Transactions on Aerospace and Electronic Systems*, vol. 33, no. 3, pp. 851–862, 1997.
- [24] H. Minc, "Upper bounds for permanents of (0, 1)-matrices," Bull. Amer. Math. Soc, vol. 69, pp. 789–791, 1963.
- [25] A. Geiger, P. Lenz, and R. Urtasun, "Are we ready for autonomous driving? the kitti vision benchmark suite," in *Conference on Computer Vision and Pattern Recognition (CVPR)*, 2012.
- [26] G. Jocher, A. Chaurasia, A. Stoken, J. Borovec, NanoCode012, Y. Kwon, TaoXie, J. Fang, imyhxy, K. Michael, Lorna, A. V, D. Montes, J. Nadar, Laughing, tkianai, yxNONG, P. Skalski, Z. Wang, A. Hogan, C. Fati, L. Mammana, AlexWang1900, D. Patel, D. Yiwei, F. You, J. Hajek, L. Diaconu, and M. T. Minh, "ultralytics/yolov5: v6.1 - TensorRT, TensorFlow Edge TPU and OpenVINO Export and Inference," Feb. 2022. [Online]. Available: https://doi.org/10.5281/zenodo.6222936
- [27] F. Dellaert, "Factor graphs and gtsam: A hands-on introduction," Georgia Institute of Technology, Tech. Rep., 2012.