ON THE EFFECTIVENESS OF ADVERSARIAL TRAINING AGAINST BACKDOOR ATTACKS

Yinghua Gao^{1*}, Dongxian Wu^{2*}, Jingfeng Zhang^{3†}, Guanhao Gan¹, Shu-Tao Xia^{1†}, Gang Niu³, Masashi Sugiyama^{3 2}

¹ Tsinghua University
 ² The University of Tokyo
 ³ RIKEN Center for Advanced Intelligence Project (AIP)

ABSTRACT

DNNs' demand for massive data forces practitioners to collect data from the Internet without careful check due to the unacceptable cost, which brings potential risks of backdoor attacks. A backdoored model always predicts a target class in the presence of a predefined trigger pattern, which can be easily realized via poisoning a small amount of data. In general, adversarial training is believed to defend against backdoor attacks since it helps models to keep their prediction unchanged even if we perturb the input image (as long as within a feasible range). Unfortunately, few previous studies succeed in doing so. To explore whether adversarial training could defend against backdoor attacks or not, we conduct extensive experiments across different threat models and perturbation budgets, and find the threat model in adversarial training matters. For instance, adversarial training with spatial adversarial examples provides notable robustness against commonly-used patch-based backdoor attacks. We further propose a hybrid strategy which provides satisfactory robustness across different backdoor attacks.

1 Introduction

As deep neural networks (DNNs) require massive amounts of data, practitioners have to crawl images and labels from websites, which brings potential risks such as backdoor attacks [1, 2, 3, 4]. Specifically, an adversary could easily backdoor a classifier via poisoning a small amount of data, *i.e.*, patching a trigger on a few training data and (sometimes) relabeling them as a predefined class. As a result, the backdoored model would always misclassify a test image into a target class in the presence of the trigger pattern, while it behaves normally on benign images. For example, it has been illustrated that one could use a sticker as the trigger to mislead a road sign classifier to identify 'stop' signs to 'speed limited' signs [1]. Since backdoor attacks bring remarkable threat to safety-critical applications such as autonomous driving [5] and smart healthcare [6], it is urgent to defend against such attacks during training [7, 8, 9].

Recently, Adversarial Training (AT) [10, 11] becomes a popular method in trustworthy machine learning, not only because it provides empirical robustness against adversarial examples [12], but also because of the benefits it can provide in terms of transfer learning [13], clustering [14], interpretability [15], and generalization [16]. AT formulates a minimax optimization in which we want the trained classifier to maintain the prediction even if the input image is perturbed, that is,

$$\min_{\theta} \sum_{i=1}^{n} \max_{x_i' \in \mathcal{B}(x_i)} \ell(f_{\theta}(x_i'), y_i), \tag{1}$$

where *n* is the number of training examples, x'_i is the adversarial example (the worst case) within a feasible range $\mathcal{B}(x_i)$, $f_{\theta}(\cdot)$ is the DNN with parameters θ , $\ell(\cdot)$ is the standard classification loss (*e.g.*, the cross-entropy loss). We also term the feasible range as the threat model in AT and a commonly-used one is the L_{∞} -norm ball ($||x'_i - x_i||_{\infty} \le \epsilon$), that is, the perturbation on any single pixel cannot exceed ϵ . AT is believed to provide robustness against backdoor attacks

^{*}Equal contribution.

[†]Correspondence to: Jingfeng Zhang <jingfeng.zhang@riken.jp> and Shu-Tao Xia <xiast@sz.tsinghua.edu.cn>

because an adversarially trained model could keep the prediction unchanged when the input image is perturbed (*e.g.*, patched by a trigger pattern). Unfortunately, previous studies only achieved unsatisfactory performance [17] or even claimed that AT strengthens the backdoor vulnerability [18]. Therefore, we explore a question of *whether AT could effectively defend against backdoor attacks*.

To answer the above question, we study how different settings in AT affect backdoor robustness, including the threat models and perturbation budgets. After conducting extensive experiments across varying backdoor scenarios (poisoning types, trigger shapes and sizes), we find that the threat model in AT matters in backdoor robustness. In particular, for the commonly-used patch-based backdoor attack (*i.e.*, the trigger pattern is a predefined patch) [1], AT with spatial adversarial examples (spatial AT) [19] surprisingly provides significant robustness, while AT with L_p adversarial examples $(L_p \text{ AT})$ fails in it. In addition, we did not observe that the backdoor robustness deteriorates in the spatial AT as the perturbation budget increases, unlike the phenomenon in L_p AT [18]. Meanwhile, whole-image backdoor attacks [2] could easily escape the defense from spatial AT, while still being mitigated by L_p AT. Inspired by these findings, we propose a hybrid strategy to help practitioners effectively tackle with backdoor attacks. Our work is related to a recent work [20] which attempts to prevent delusive attacks (usually indiscriminate) with AT. However, our findings are more general since we explore the possibility of AT against both discriminate and indiscriminate backdoor attacks. We compare with recent state-of-the-art backdoor defense methods and discuss the advantages when we apply AT against backdoor attacks such as no demand for extra clean data like the defense after training [21, 22] or no need to isolate poisoned and clean samples like Li et al. [23]. Moreover, we consider the scenario that the adversary knows our AT method and experiment with adaptive attack. In conclusion, our main contributions of the paper can be summarized as follows:

- We provide a systematic evaluation on the backdoor attacks with AT.
- We identify effective adversarial perturbations which mitigate specific backdoor attacks, and propose a hybrid strategy to tackle with backdoor attacks.
- Through extensive experiments, including the comparison with recent baseline defense methods and adaptive attack, we demonstrate the effectiveness of adversarial training against backdoor attacks.

2 Background and Preliminary

AT is varied across the threat models with different defensive effects against backdoor attacks. We first introduce different threat models in AT, and then discuss different types of backdoor attacks.

2.1 AT with Different Threat Models

AT can be categorized according to the definition of $\mathcal{B}(x_i)$ as well as how to solve the inner maximization in Equation (1). This paper mainly considers the following types of AT:

 $L_p \operatorname{AT}[11]$. $L_p \operatorname{AT}$ is the most common method and has been extensively studied [11, 24, 25, 26, 27, 28, 29]. In this threat model, we require the perturbation is not larger than ϵ in L_p -norm, *i.e.*, $\mathcal{B}(x_i) = \{x'_i | | x'_i - x_i | p \le \epsilon\}$. Usually, we adopt the Projected Gradient Descent (PGD) method to solve the inner maximization as suggested in Madry *et al.* [11]. This paper considers $p = \infty$ and p = 2 that are commonly used in previous research.

Spatial AT [19]. To create more distinguishable adversarial examples, Xiao *et al.* [19] proposed spatially transformed examples by changing the positions of pixels rather than directly modifying pixel values. In spatial AT, the inner objective is a sum of a classification loss and a spatial movement loss. In our work, a slight difference with Xiao *et al.* [19] is that we solve the inner maximization with the first order optimization rather than L-BFGS solver [30] in the original paper as L-BFGS solver can not enjoy the GPU acceleration.

Perceptual AT [31]. To better correlate with human's perceptibility of adversarial examples, Laidlaw *et al.* [31] proposed neural perceptual threat models and utilized Learned Perceptual Image Patch Similarity (LPIPS) [32] as the surrogate for human vision: $d(x'_i, x_i) = \|\phi(x'_i) - \phi(x_i)\|_2$ and $\mathcal{B}(x_i) = \{x'_i|d(x'_i, x_i) \le \epsilon\}$, where $\phi(x_i)$ denotes the flattened internal activation vector generated by a specific network [32]. We use the Lagrangian relaxation to solve the inner maximization and the self-bounded Perceptual AT which means the same network is used for training models and calculating the LPIPS distance simultaneously.

2.2 Backdoor Attacks

In backdoor attacks, an adversary can poison a fraction of training data via attaching a predefined trigger pattern and relabeling them as target labels (dirty-label setting) or only poisoning the samples in the target class (clean label




Figure 1: Illustrations of poisoned samples with different backdoor attacks and the adversarial examples generated by different adversarial attacks.

setting). After training, a backdoored model can be controlled to predict the predefined target label whenever the trigger patterns appear on the image. According to the trigger form, we divide the backdoor attacks into the patch-based attack (trigger is a local patch) and the whole-image attack (trigger is a perturbation over the entire image). We introduce four representative attacks as follows:

BadNets [1]. The simplest way is to patch a predefined pattern (*e.g.*, a checkerboard) on an image. In such a case, the triggered sample \tilde{x} can be calculated as $\tilde{x} = (1 - m) \odot x + m \odot t$, where \odot denotes the element-wise multiplication, $x \in \mathbb{R}^d$ is the benign sample, $t \in \mathbb{R}^d$ is the predefined trigger pattern, 1 is a *d*-dimensional all-one mask, $m \in \{0, 1\}^d$ is a binary mask that determines the trigger injecting region. We consider a 3×3 checkerboard trigger, 2×2 checkerboard trigger and 2×2 random trigger in our experiments.

Label Consistent (LC) Attack [33]. To boost the performance of BadNets under the clean label setting, Turner *et al.* [33] proposed to add L_p adversarial perturbations to the poisoned samples with an independently trained model. Specifically, we use a four-corner trigger as suggested in Turner *et al.* [33].

Blended Attack [2]. A trigger patch (*e.g.*, a checkerboard) in BadNets is easy to be detected. To achieve the stealthiness, Chen *et al.* [2] instead blended the benign image with a trigger pattern *t*, *i.e.*, $\tilde{x} = (1 - \alpha)x + \alpha \cdot t$, where $\alpha \in (0, 1)$ is the transparency parameter concerned with the visibility of the trigger pattern. We consider a Hello-Kitty trigger and random trigger in our experiments.

WaNet [34]. To make the trigger unnoticeable, WaNet uses a smooth warping field to generate poisoned inputs.

Among them, BadNets and LC are patch-based attacks and Blended and WaNet are whole-image attacks. LC is a clean label attack and the others are dirty label attacks. We illustrate the poisoned samples and the adversarial examples generated by different adversarial attacks in Figure 1.

2.3 Backdoor Defense

Recently, numerous studies have been proposed to defend against backdoor attacks, including pruning [21, 35], finetuning [36, 37], and distillation [22]. Unfortunately, majority of them assume there is a small set of clean data, and repair the backdoored model after training. Different from them, this paper focuses on the defense during training, *i.e.*, training a benign model from poisoned data. This paper considers two representative methods as follows:

Differentially Private Stochastic Gradient Descent (DPSGD) [7]. The authors observed the L_2 norm difference of clean gradients in the presence of poisons and proposed DPSGD, which clips and perturbs individual gradients during training to obtain privacy guarantees.

Anti-Backdoor Learning (ABL) [23]. ABL divides the standard training into two stages: the first stage to identify the poisoned sample candidates with the amplified difference in the training loss and the second stage to unlearn the backdoor behavior with gradient ascent.

3 Evaluation of Backdoor Vulnerability under AT

Prior works achieved unsatisfactory robustness against backdoor attacks [17]. In addition, Weng *et al.* [18] even have discovered that L_p AT will strengthen the trigger memorization and hence weaken the model's backdoor robustness. Here we conduct extensive experiments to explore how AT impacts backdoor robustness, and answer following questions: Can vanilla AT (with a suitable threat model) address backdoor vulnerability? Does AT always weaken the model's backdoor robustness across various threat models?

Experimental Settings. 1) Datasets. We used CIFAR-10 and CIFAR-100 in our experiments. 2) Threat models. We considered four threat models (L_{∞} , L_2 , Spatial, and Perceptual) in Section 2.1. Specifically, L_{∞} and L_2 AT were implemented based on the advertorch toolbox [38]. The perturbation budget ranges for L_{∞} AT was from 4/255 to 16/255, and the budget for L_2 AT was 64/255 to 512/255 respectively. For spatial attacks, the maximal difference between adversarial and identity transformation ranged from 0.025 to 0.1. For perceptual attacks, the perturbation budget ranged from 0.1 to 0.5. 3) Backdoor attacks. We evaluated four backdoor attacks: BadNets with a 3 × 3 checkerboard trigger, LC, Blended with a Hello-Kitty trigger, and WaNet in Section 2.2. Following prior works [18], we adopted the clean label setting for BadNets, which means we only poisoned the images belonging to the target class, while three other attacks were implemented based on the original papers. The poison rate was 0.5% for BadNets and LC, and 5% for Blended and WaNet. For all attacks, class 2 was assigned as the target class. The settings for CIFAR-100 were similar and we leave the details in Appendix A. 4) Training settings. The normally and adversarially trained ResNet-18 [39] models were obtained using an SGD optimizer for 100 epochs with the momentum 0.9, the weight decay 5×10^{-4} , and the initial learning rate 0.1 which was divided by 10 at the 60-th and 90-th epochs. The common data augmentations such as random crop and random horizontal flip were used during training.

Evaluation Metrics. In our experiments, we report the clean accuracy (ACC) which is the percentage of clean samples that are correctly classified and the attack success rate (ASR) which is the percentage of triggered samples that are predicted as the target label.

We first adversarially trained a model on poisoned training data with different threat models across different backdoor attacks, and then illustrate how ACC and ASR of the trained model change with respect to different perturbation budgets in Figure 2 (on CIFAR-10) and Figure 3 (on CIFAR-100). Interestingly, we have following observations:

- Results Vary with Different Perturbation Budgets. In Figures 2(a)-2(b), we observe that, when $\epsilon \leq 12/255$, the ASR increases with larger perturbation budgets in commonly-used L_{∞} threat models, which is consistent to the phenomenon that AT indeed strengthened the backdoor robustness in Weng *et al.* [18]. However, if the perturbation budget continues to increase ($\epsilon > 16/255$), the ASR starts to decrease, which means AT could still could mitigate the backdoor vulnerability as long as the perturbation budget is large enough. Therefore, the findings in Weng *et al.* [18] are actually incomplete since they ignored the effects of perturbation budgets.
- Threat Models Matter for Backdoor Defense. In Figure 2(a) on CIFAR-10, even though the ACC drops to ~ 80% in L_{∞} AT with $\epsilon = 12/255$, the ASR still achieves 100%. Only when we enlarged the perturbation budget to $\epsilon = 16/255$ with only ~ 70% of ACC, we obtained satisfactory backdoor robustness (close 0% of ASR). Instead, we could easily achieve ~ 85% of ACC and ~ 0% of ASR via spatial AT (budget $\epsilon = 0.025$) in Figure 2(i). Further, while L_p AT achieved unsatisfactory performance under BadNets and LC, we find spatial AT easily mitigates these backdoors. Unfortunately, spatial AT does not work well under Blended Attack, different from others. This indicates that threat models matter in backdoor defense. We conjecture that spatial adversarial transformation can easily distort the trigger pattern (see Figure 1), making the trained model keep the prediction unchanged in the presence of the trigger pattern. As a result, we could achieve satisfactory performance if we select a suitable threat model. Similar phenomenon can be found on CIFAR-100 in Figure 3. In addition, WaNet [34], a SOTA backdoor attack, is fragile and easily mitigated by L_p / spatial / perceptual adversarial perturbations, which reminds researchers of not only considering the stealthiness of backdoor attacks, but also their durability and persistence against backdoor defenses.

Comparing to Random Perturbations. From the findings above, AT indeed provides robustness against backdoor attacks at the cost of extra forward and backward propagation to calculate the adversarial perturbations, which is time-consuming. Naturally, if we could apply random perturbations to mitigate the backdoor vulnerability, the overhead from random perturbations is almost neglected. Here we explore whether random perturbations to input could defend against backdoor attacks or not. Specifically, we trained models with randomly perturbed input with varying budget and compared them with adversarially trained models. During training, for Blended Attacks, we added the zero-mean

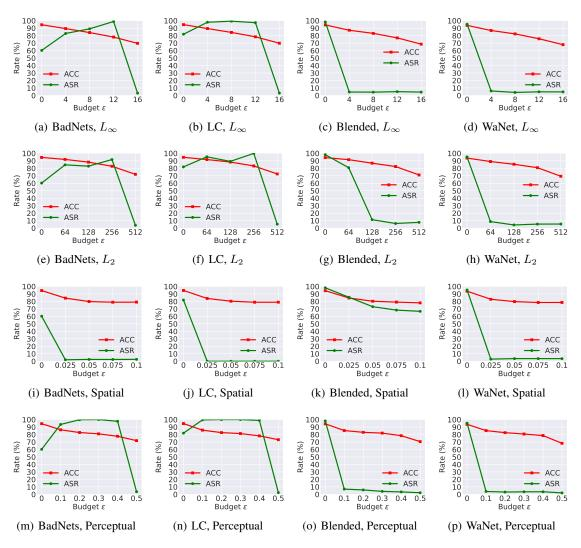


Figure 2: Evaluation of different backdoor attacks with different ATs on CIFAR-10.

	ACC	ASR
BadNets (3×3)	94.82	100.00
Spatial AT ($\epsilon = 0.025$)	84.21	3.03
Random perturbation ($\sigma = 0.05$)	89.73	77.17
Random perturbation ($\sigma = 0.1$)	83.68	44.98
Random perturbation ($\sigma = 0.15$)	80.49	9.89
Random perturbation ($\sigma = 0.2$)	63.92	14.23
Blended (Hello-Kitty)	94.50	98.47
L_{∞} AT ($\epsilon = 4/255$)	87.17	4.56
Random perturbation ($\sigma = 0.05$)	91.70	88.82
Random perturbation ($\sigma = 0.1$)	86.92	56.86
Random perturbation ($\sigma = 0.15$)	83.28	23.38
Random perturbation ($\sigma = 0.2$)	79.38	12.53

Table 1: Comparison with random perturbations.

Gaussian noise to the poisoned training set and compared the obtained model with the L_{∞} adversarially trained one. For BadNets, we used random spatial transformations and compared the obtained model with the adversarially trained

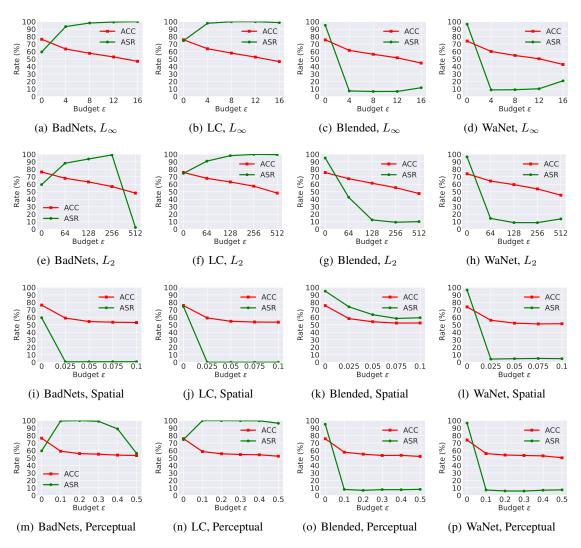


Figure 3: Evaluation of different backdoor attacks with different ATs on CIFAR-100.

one. As shown in Table 1, for BadNets, we focused on spatial AT and the randomly perturbed model ($\sigma = 0.1$), as both models had similar clean accuracies (~ 84%). At this point, spatial AT has successfully mitigate backdoor attacks (the ASR is below to 5%) while the randomly perturbed model does not (the ASR is 44.98%). Similar observations also hold for Blended Attack. Then, we draw the conclusion that adversarial perturbations are superior to random perturbations in the terms of backdoor robustness.

4 Composite Adversarial Training

We have demonstrated that AT with varying threat models performs differently under varying backdoor attacks. For example, spatial AT effectively defends against patch-based attacks, while L_{∞} defends against whole-image attacks. However, in real scenarios, we have no knowledge about the trigger pattern. Therefore, we propose *Composite Adversarial Training* (CAT) which integrates two effective adversarial perturbations: L_{∞} adversarial attacks and spatial transformation attacks, the former for mitigating the global-perturbation attacks and the latter for local-patch attacks.

Experimental Settings. We used $\epsilon = 2/255$ for L_{∞} AT and $\epsilon = 0.025$ for spatial AT considering the trade-off between natural accuracy and robustness. We evaluated our method on CIFAR-10 and CIFAR-100 against the four SOTA backdoor attacks. For CIFAR-10, the attack settings were the same as before except that we adopted the dirty label setting for BadNets and the poison rate was increased to 1% for BadNets and LC. Settings for CIFAR-100 were similar and we leave the details in Appendix A.

Baseline Methods. We compared CAT with a series of backdoor defense methods: Fine Pruning (FP) [21], Neural Attention Distillation (NAD) [22], DPSGD [7] and ABL [23]. We grid-searched the pruning ratio for FP, from 5% to 95% with step 5%, and chose the result whose clean accuracy is closest to ours for a fair comparison. For NAD, we followed the original settings but set the initial learning rate to 0.01 for more stable results. For DPSGD, we replaced batch normalization with group normalization to obey the rule of differential privacy and set the noise level σ to 0.1. For ABL, we adopted the same settings in its paper except for the loss threshold γ , which we set to 0 for a better detection rate.

Table 2: Comparison with other backdoor defense methods on CIFAR-10. The lowest ASR is indicated in boldface and the second-lowest ASR is indicated with an underline.

	No defense		F	FP		NAD		DPSGD		ABL		CAT	
Attack	ACC	ASR	ACC	ASR	ACC	ASR	ACC	ASR	ACC	ASR	ACC	ASR	
BadNets (3×3)	94.68	100.00	94.14	99.92	89.35	10.19	71.40	99.90	79.58	94.28	81.28	2.60	
BadNets (2×2)	94.35	100.00	94.29	93.81	89.99	7.68	71.70	99.69	82.23	98.83	81.51	1.83	
BadNets(Random)	94.68	98.54	94.34	96.25	89.39	18.62	71.14	4.13	80.05	88.01	82.01	1.40	
LC	94.47	88.64	85.46	0.00	79.81	0.05	71.24	99.40	83.44	0.00	82.20	0.18	
Blended(Hello-Kitty)	94.50	98.47	94.21	71.21	89.45	10.02	70.41	67.93	78.57	47.70	82.11	3.74	
Blended(Random)	94.59	100.00	94.24	98.81	94.36	5.54	70.06	99.92	79.16	0.70	80.71	5.48	
WaNet	93.63	95.04	88.53	92.93	84.87	<u>2.28</u>	69.22	57.60	80.04	98.59	81.37	1.82	
Average	94.41	97.24	92.17	79.00	88.20	7.77	70.74	75.51	80.48	61.16	81.60	2.44	

Table 3: Comparison with other backdoor defense methods on CIFAR-100.

	No de	efense	F	P	NA	4D	DPS	GD	A]	BL	CA	٩Τ
Attack	ACC	ASR	ACC	ASR	ACC	ASR	ACC	ASR	ACC	ASR	ACC	ASR
BadNets (3×3)	76.65	99.72	62.82	48.91	63.97	20.06	24.47	99.87	64.73	0.00	55.91	1.61
$BadNets(2 \times 2)$	76.45	99.65	60.94	92.92	59.47	6.34	24.05	4.28	66.48	71.93	57.07	0.57
BadNets(Random)	76.29	96.45	58.33	93.63	64.02	66.89	24.58	3.66	65.62	76.39	56.91	0.46
LC	75.92	98.71	59.44	0.00	60.8	0.19	23.84	95.88	67.75	85.95	56.71	0.04
Blended(Hello-Kitty)	75.84	94.45	59.76	14.25	57.86	0.54	21.37	21.63	65.22	0.69	55.92	6.69
Blended(Random)	75.98	99.91	59.78	0.34	63.34	12.39	23.77	67.56	57.28	0.08	57.26	22.88
WaNet	74.11	96.03	60.98	57.25	63.12	<u>39.18</u>	20.60	43.10	63.16	80.59	53.46	5.94
Average	75.89	97.85	60.29	43.90	61.80	20.80	23.24	48.00	64.32	45.09	56.18	5.46

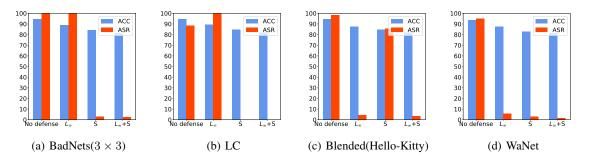


Figure 4: Comparison with a single adversarial perturbation. 'S' is the abbreviation of 'Spatial'.

Main Results. As shown in Table 2, we find that CAT outperforms the baseline methods in most cases, which demonstrates the effectiveness of the composite strategy. Compared with FP and NAD, a major advantage is that, CAT doed not need extra clean data, which leads to wider applications as clean data may be hard to collect in some area. Compared with DPSGD and ABL, CAT achieves more stable and better results in the terms of backdoor robustness. For CIFAR-10, the lowest ASR of ABL is 0.00% (LC) while the highest ASR is 98.83% (BadNets (2×2)). The lowest ASR of DPSGD is 4.13% (BadNets (Random)) while the highest ASR is 99.92% (Blended (Random)). However, CAT decreases all attacks' ASRs below 6%. CAT also achieves more stable results for CIFAR-100. We attribute the results

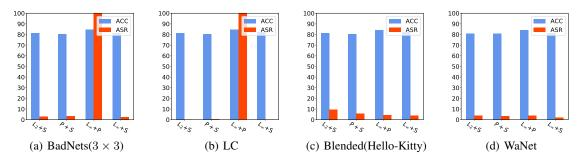


Figure 5: Comparison with other combinations of AT. 'S' is the abbreviation of 'Spatial'. 'P' is the abbreviation of 'Perceptual'.

to the difference of the technical strategy. Although the three methods (DPSGD, ABL and CAT) aim to train clean models with poisoned data from scratch, ABL identifies the candidates of poisoned data in the early training stage and forgets them later. However, the inaccuracy of detecting the poisoned data and the gradient ascent used in ABL tend to cause the training instability, which will not happen in CAT as we only perturb the training data with imperceptible noise. DPSGD perturbs gradients with noise to minimize the difference between clean gradients and poisoned ones. The perturbation leads to a significant drop in the clean accuracy, and yet does not provide meaningful guarantees. One limitation of CAT is that the adversarial perturbations lead to the clean accuracy drop, which is universal in AT methods, and we leave the improvements for our future work.

5 Discussion

In this section, we mainly discuss the ablation experiments, other combinations of AT and the potential adaptive attack.

The Necessity of Combination in CAT. We conducted an extra experiment with only one single adversarial perturbation. In Figure 4, we find that AT with a single perturbation is not able to cope with all types of backdoor attacks, while CAT does. For example, although L_{∞} AT successfully mitigates Blended Attacks, it is ineffective against BadNets. While Spatial AT easily defends against BadNets, it can only decreases the ASR of Blended Attacks to ~ 80%.

Other Combinations of AT. We also considered other combinations in CAT: L_2 + Spatial', 'Perceptual + Spatial', ' L_{∞} + Perceptual'. The results are summarized in Figure 5, from which we find that ' L_2 + Spatial', 'Perceptual + Spatial' and ' L_{∞} +Spatial' make similar effects on the above four types of backdoor attacks. Although ' L_{∞} + Perceptual' successfully mitigates Blended Attacks and WaNet, it does not work for BadNets and LC since L_{∞} and perceptual adversarial perturbations can not effectively destroy the patch form.

Adaptive Attack. We consider the scenario that the adversary is aware of our AT method and propose an adaptive attack. We formulate the adaptive attack as a bi-level optimization problem. The core is that we aim to learn specific perturbations that can induce the adversarially trained model to misclassify triggered samples. Gradient matching [40, 41] and model retraining techniques [42] were utilized to solve adaptive attack better. However, in our experiments, we did not succeed to break AT. We conjecture that this is due to the high non-convexity of the bi-level optimization. We leave the exact formulations and experimental results in Appendix B.

6 Conclusion and Future Work

In this work, we conducted thorough experiments to investigate the effects of AT on backdoor attacks. Our results suggested that prior findings may ignore the influences of the perturbation budget, the threat model used in AT and the trigger forms in backdoor attacks. AT actually showed the effectiveness of mitigating backdoor attacks in many cases. We further proposed composite AT to address unknown backdoor attacks. Through extensive experiments, we demonstrated that CAT outperforms other baseline methods. We believe that our work sheds lights on understanding the interactions between AT and backdoor attacks and encourages the researchers to evaluate the effectiveness of backdoor attacks in the AT framework.

For future work, we will continue to improve AT from several aspects. One direction is to explore more suitable adversarial perturbations against backdoor attacks than the four types used in this paper. We have found that spatial transformation perturbation efficiently mitigates patch-based attacks and L_p adversarial perturbation efficiently addresses

whole-image attacks. However, whether there exist more suitable adversarial perturbation remains unknown. Besides, a major limitation is the clean accuracy drop using AT and another interesting direction is to improve the natural generalization of AT and maintain backdoor robustness in the meantime, which may be achieved by borrowing the techniques in adversarial learning community.

References

- [1] Tianyu Gu, Brendan Dolan-Gavitt, and Siddharth Garg. Badnets: Identifying vulnerabilities in the machine learning model supply chain. *arXiv preprint arXiv:1708.06733*, 2017.
- [2] Xinyun Chen, Chang Liu, Bo Li, Kimberly Lu, and Dawn Song. Targeted backdoor attacks on deep learning systems using data poisoning. *arXiv preprint arXiv:1712.05526*, 2017.
- [3] Yiming Li, Baoyuan Wu, Yong Jiang, Zhifeng Li, and Shu-Tao Xia. Backdoor learning: A survey. *arXiv preprint arXiv:2007.08745*, 2020.
- [4] Micah Goldblum, Dimitris Tsipras, Chulin Xie, Xinyun Chen, Avi Schwarzschild, Dawn Song, Aleksander Madry, Bo Li, and Tom Goldstein. Dataset security for machine learning: Data poisoning, backdoor attacks, and defenses. arXiv preprint arXiv:2012.10544, 2020.
- [5] Shaohua Ding, Yulong Tian, Fengyuan Xu, Qun Li, and Sheng Zhong. Trojan attack on deep generative models in autonomous driving. In *International Conference on Security and Privacy in Communication Systems*, 2019.
- [6] Farman Ali, Shaker El-Sappagh, SM Riazul Islam, Daehan Kwak, Amjad Ali, Muhammad Imran, and Kyung-Sup Kwak. A smart healthcare monitoring system for heart disease prediction based on ensemble deep learning and feature fusion. *Information Fusion*, 63:208–222, 2020.
- [7] Sanghyun Hong, Varun Chandrasekaran, Yiğitcan Kaya, Tudor Dumitraş, and Nicolas Papernot. On the effectiveness of mitigating data poisoning attacks with gradient shaping. *arXiv preprint arXiv:2002.11497*, 2020.
- [8] Maurice Weber, Xiaojun Xu, Bojan Karlaš, Ce Zhang, and Bo Li. Rab: Provable robustness against backdoor attacks. *arXiv preprint arXiv:2003.08904*, 2020.
- [9] Eitan Borgnia, Jonas Geiping, Valeriia Cherepanova, Liam Fowl, Arjun Gupta, Amin Ghiasi, Furong Huang, Micah Goldblum, and Tom Goldstein. Dp-instahide: Provably defusing poisoning and backdoor attacks with differentially private data augmentations. arXiv preprint arXiv:2103.02079, 2021.
- [10] Ian J Goodfellow, Jonathon Shlens, and Christian Szegedy. Explaining and harnessing adversarial examples. In *ICLR*, 2015.
- [11] Aleksander Madry, Aleksandar Makelov, Ludwig Schmidt, Dimitris Tsipras, and Adrian Vladu. Towards deep learning models resistant to adversarial attacks. In *ICLR*, 2018.
- [12] Christian Szegedy, Wojciech Zaremba, Ilya Sutskever, Joan Bruna, Dumitru Erhan, Ian Goodfellow, and Rob Fergus. Intriguing properties of neural networks. In *ICLR*, 2014.
- [13] Hadi Salman, Andrew Ilyas, Logan Engstrom, Ashish Kapoor, and Aleksander Madry. Do adversarially robust imagenet models transfer better? In *NeurIPS*, 2020.
- [14] Yang Bai, Xin Yan, Yong Jiang, Shu-Tao Xia, and Yisen Wang. Clustering effect of adversarial robust models. In *NeurIPS*, 2021.
- [15] Dimitris Tsipras, Shibani Santurkar, Logan Engstrom, Alexander Turner, and Aleksander Madry. Robustness may be at odds with accuracy. In *ICLR*, 2018.
- [16] Cihang Xie, Mingxing Tan, Boqing Gong, Jiang Wang, Alan L Yuille, and Quoc V Le. Adversarial examples improve image recognition. In CVPR, 2020.
- [17] Jonas Geiping, Liam Fowl, Gowthami Somepalli, Micah Goldblum, Michael Moeller, and Tom Goldstein. What doesn't kill you makes you robust (er): Adversarial training against poisons and backdoors. *arXiv preprint arXiv:2102.13624*, 2021.
- [18] Cheng-Hsin Weng, Yan-Ting Lee, and Shan-Hung Brandon Wu. On the trade-off between adversarial and backdoor robustness. In *NeurIPS*, 2020.
- [19] Chaowei Xiao, Jun-Yan Zhu, Bo Li, Warren He, Mingyan Liu, and Dawn Song. Spatially transformed adversarial examples. In *ICLR*, 2018.
- [20] Lue Tao, Lei Feng, Jinfeng Yi, Sheng-Jun Huang, and Songcan Chen. Better safe than sorry: Preventing delusive adversaries with adversarial training. In *NeurIPS*, 2021.

- [21] Kang Liu, Brendan Dolan-Gavitt, and Siddharth Garg. Fine-pruning: Defending against backdooring attacks on deep neural networks. In *RAID*, 2018.
- [22] Yige Li, Xixiang Lyu, Nodens Koren, Lingjuan Lyu, Bo Li, and Xingjun Ma. Neural attention distillation: Erasing backdoor triggers from deep neural networks. In *ICLR*, 2021.
- [23] Yige Li, Xixiang Lyu, Nodens Koren, Lingjuan Lyu, Bo Li, and Xingjun Ma. Anti-backdoor learning: Training clean models on poisoned data. In *NeurIPS*, 2021.
- [24] Hongyang Zhang, Yaodong Yu, Jiantao Jiao, Eric Xing, Laurent El Ghaoui, and Michael Jordan. Theoretically principled trade-off between robustness and accuracy. In *ICML*, 2019.
- [25] Yisen Wang, Difan Zou, Jinfeng Yi, James Bailey, Xingjun Ma, and Quanquan Gu. Improving adversarial robustness requires revisiting misclassified examples. In *ICLR*, 2020.
- [26] Jingfeng Zhang, Xilie Xu, Bo Han, Gang Niu, Lizhen Cui, Masashi Sugiyama, and Mohan Kankanhalli. Attacks which do not kill training make adversarial learning stronger. In *ICML*, 2020.
- [27] Dongxian Wu, Shu-Tao Xia, and Yisen Wang. Adversarial weight perturbation helps robust generalization. In *NeurIPS*, 2020.
- [28] Jingfeng Zhang, Jianing Zhu, Gang Niu, Bo Han, Masashi Sugiyama, and Mohan Kankanhalli. Geometry-aware instance-reweighted adversarial training. In *ICLR*, 2021.
- [29] Yang Bai, Yuyuan Zeng, Yong Jiang, Shu-Tao Xia, Xingjun Ma, and Yisen Wang. Improving adversarial robustness via channel-wise activation suppressing. In *ICLR*, 2021.
- [30] Dong C Liu and Jorge Nocedal. On the limited memory bfgs method for large scale optimization. *Mathematical programming*, 45(1):503–528, 1989.
- [31] Cassidy Laidlaw, Sahil Singla, and Soheil Feizi. Perceptual adversarial robustness: Defense against unseen threat models. In *ICLR*, 2021.
- [32] Richard Zhang, Phillip Isola, Alexei A Efros, Eli Shechtman, and Oliver Wang. The unreasonable effectiveness of deep features as a perceptual metric. In CVPR, 2018.
- [33] Alexander Turner, Dimitris Tsipras, and Aleksander Madry. Label-consistent backdoor attacks. *arXiv preprint arXiv:1912.02771*, 2019.
- [34] Anh Nguyen and Anh Tran. Wanet-imperceptible warping-based backdoor attack. In ICLR, 2021.
- [35] Dongxian Wu and Yisen Wang. Adversarial neuron pruning purifies backdoored deep models. In NeurIPS, 2021.
- [36] Bolun Wang, Yuanshun Yao, Shawn Shan, Huiying Li, Bimal Viswanath, Haitao Zheng, and Ben Y Zhao. Neural cleanse: Identifying and mitigating backdoor attacks in neural networks. In *IEEE S&P*, 2019.
- [37] Pu Zhao, Pin-Yu Chen, Payel Das, Karthikeyan Natesan Ramamurthy, and Xue Lin. Bridging mode connectivity in loss landscapes and adversarial robustness. In *ICLR*, 2020.
- [38] Gavin Weiguang Ding, Luyu Wang, and Xiaomeng Jin. AdverTorch v0.1: An adversarial robustness toolbox based on pytorch. *arXiv preprint arXiv:1902.07623*, 2019.
- [39] Kaiming He, Xiangyu Zhang, Shaoqing Ren, and Jian Sun. Deep residual learning for image recognition. In *CVPR*, 2016.
- [40] Jonas Geiping, Liam Fowl, W Ronny Huang, Wojciech Czaja, Gavin Taylor, Michael Moeller, and Tom Goldstein. Witches' brew: Industrial scale data poisoning via gradient matching. In *ICLR*, 2021.
- [41] Bo Zhao, Konda Reddy Mopuri, and Hakan Bilen. Dataset condensation with gradient matching. In ICLR, 2021.
- [42] Hossein Souri, Micah Goldblum, Liam Fowl, Rama Chellappa, and Tom Goldstein. Sleeper agent: Scalable hidden trigger backdoors for neural networks trained from scratch. *arXiv preprint arXiv:2106.08970*, 2021.

A Experimental Settings for CIFAR-100

Experimental Settings in Section 3. For CIFAR-100, we evaluated four backdoor attacks: BadNets with a 3×3 checkerboard trigger, LC, Blended with a Hello-Kitty trigger, and WaNet. We adopted the clean label setting for BadNets while three other attacks were implemented based on the original papers. The poison rate was 0.3% for BadNets and LC, 3% for Blended and 5% for WaNet. For all attacks, class 2 was assigned as the target class.

Experimental Settings in Section 4. For CIFAR-100, the poison rate was 0.5% for BadNets and LC, 3% for Blended and 5% WaNet. For all attacks, class 2 was assigned as the target class.

B Adaptive Attack

Bi-level Optimization. We formulate the adaptive attack as a bi-level optimization problem:

$$\min_{\delta} \sum_{i=1}^{n} \ell(f_{\theta}(x_i+t), y_t)$$
s.t. $\theta = \arg\min_{\tau} \sum_{i=1}^{n} \max_{z_i \in \mathcal{B}(x_i+\delta_i)} \ell(f_{\tau}(z_i), y_i),$

$$\|\delta\| \le \delta_{\max},$$
(2)

where t denotes the trigger (e.g. a patch), y_t denotes the target class. The difference between the above objective and Souri et al. [42] is that we use the adversarial data rather than original data in the lower-level problem since our goal is to design the adaptive attack against AT. We could interpret the objective function from two perspectives: the upper-level optimization and the lower-level optimization. The lower-level optimization obtains the optimal model parameters with AT. The upper-level optimization aims to minimize the loss on backdoor images. The final goal is to acquire the optimal perturbations δ which can mislead the adversarially trained model to classify the backdoor images as target class. We solve the bi-level optimization with a surrogate objective [42]:

$$\mathcal{A} = 1 - \frac{\nabla_{\theta} \ell(\theta) \cdot \nabla_{\tau} \ell(\tau)}{\|\ell(\theta) \cdot \ell(\tau)\|},$$

which is named as gradient matching [40]. We also use the model retraining and poison selection techniques suggested in [42]. The whole procedure is similar with [42] except that we use adversarial retraining rather than standard retraining (see Algorithm 1).

Experimental Settings. In our experiments, we set the optimization steps R = 250 and retraining factor T = 4. The poison rate was 1%. We used the same ϵ values when optimizing the perturbation δ in Equation (2) and training the victim model. We conducted adaptive attack with various δ_{\max} values and trained the poisoned data with $\epsilon = 8/255 L_{\infty}$ AT and standard training ($\epsilon = 0$). The results are summarized in Table 4, from which we find that although the adaptive attack successfully breaks standard training, it does not work for L_{∞} AT whenever δ_{\max} is larger than ϵ or not. We conjecture that such results are due to the high convexity of the bi-level optimization.

Algorithm 1 Adaptive Attack

- **Input:** Surrogate network f_{τ} , training data $\mathcal{D} = \{(x_i, y_i)\}_{i=1}^n$, trigger t, target label y_t , poison budget $m \leq n$, adversarial budget ϵ , optimization steps R, retraining factor T
- 1: Select m samples with label y_t from \mathcal{D} with the highest gradient norms.
- 2: Randomly initialize perturbations $\{\delta_i\}_{i=1}^m$
- 3: for r = 1, 2, ..., R optimizations steps do
- 4: Compute \mathcal{A} and update $\{\delta_i\}_{i=1}^m$ with a step of signed Adam.
- 5: if $r \mod |R/(T+1)| = 0$ and $r \neq R$ then
- 6: Retrain f on poisoned training data with AT $\{(x_i + \delta_i, y_i)\}_{i=1}^m \cup \{(x_i, y_i)\}_{i=m+1}^n$ and update τ
- 7: **end if**
- 8: end for
- 9: return $\{\delta_i\}_{i=1}^m$

	ACC	ASR
Adaptive attack ($\delta_{\max} = 4/255, \epsilon = 0$)	94.43	1.66
Adaptive attack ($\delta_{\text{max}} = 8/255, \epsilon = 0$) Adaptive attack ($\delta_{\text{max}} = 16/255, \epsilon = 0$)	93.92 94.50	25.10 48.68
1 (1111)		
Adaptive attack ($\delta_{\max} = 4/255, \epsilon = 8/255$) Adaptive attack ($\delta_{\max} = 8/255, \epsilon = 8/255$)	84.51 84.70	2.79 2.67
Adaptive attack ($\delta_{\text{max}} = 8/255, \epsilon = 8/255$) Adaptive attack ($\delta_{\text{max}} = 16/255, \epsilon = 8/255$)	84.76	2.07

Table 4: Results of adaptive attack.