*Y***-Tuning: An Efficient Tuning Paradigm for Large-Scale Pre-Trained Models via Label Representation Learning**

Yitao Liu and Chenxin An and Xipeng Qiu Fudan University

{yitaoliu20, cxan20, xpqiu}@fudan.edu.cn

Abstract

With the success of large-scale pre-trained models (PTMs), how efficiently adapting PTMs to downstream tasks has attracted tremendous attention, especially for PTMs with billions of parameters. Previous work focuses on designing parameter-efficient tuning paradigms but needs to save and compute the gradient of the whole computational graph. In this paper, we propose Y-Tuning, an efficient yet effective paradigm to adapt frozen large-scale PTMs to specific downstream tasks. Y-tuning learns dense representations for labels \mathcal{Y} defined in a given task and aligns them to fixed feature representation. Without computing the gradients of text encoder at training phrase, Y-tuning is not only parameterefficient but also training-efficient. Experimental results show that for DeBERTa_{XXI} with 1.6 billion parameters, Y-tuning achieves performance more than 96% of full fine-tuning on GLUE Benchmark with only 2% tunable parameters and much fewer training costs.

1 Introduction

Large-scale pre-trained language models (PTMs) can capture general language knowledge from a large corpus and have become backbone models for many NLP tasks (Devlin et al., 2019; Brown et al., 2020; Qiu et al., 2020). However, how effectively adapting their knowledge to downstream tasks is still a key problem.

Currently, the prevalent paradigm of adapting PTMs to downstream NLP tasks is fine-tuning. While fine-tuning obtains good performance, it is parameter-inefficient and training-inefficient. A natural solution of this problem is *lightweight fine-tuning*, which freezes all (or most) of the pre-trained parameters and augments the model with small trainable modules. There are two main paradigms of lightweight fine-tuning. (1) Adapter-tuning (Houlsby et al., 2019; Stickland and Murray, 2019), which inserts additional task-specific adap-

tion modules into PTMs, achieving comparable performance with fine-tuning while adding only around 2-4% task-specific parameters. (2) Prompt (or Prefix) tuning (Li and Liang, 2021; Lester et al., 2021; Liu et al., 2021b), which fixes the parameters of PTMs and modifies the model behavior by adding some learnable prompt vectors as the prefix of input sequences. These prompts (or prefixes) can affect how subsequent input is processed.

However, adapter-tuning and prompt-tuning just improve the parameter-efficiency rather than training-efficiency. In the training phase, even with few tunable parameters, they still need to save the computational graph for gradient descent resulting in huge training costs. We argue that trainingefficiency is also crucial in real application scenarios. On the one hand, models are often required to be capable of rapid iteration in industry. Spending too much time on training leads to a significant increase in training costs and prolongs the iteration cycle. On the other hand, currently very-largescale PTMs such as GPT-3 (Brown et al., 2020) and ERNIE 3.0 (Sun et al., 2021) are deployed on cloud servers and only forward APIs are accessible (Sun et al., 2022). Users need to send texts as queries to the servers without the permission of updating the PTM which hinders the application of many parameter-efficiency methods such as adapter-tuning (Houlsby et al., 2019).

In order to find a cheaper and more efficient way to train large-scale PTMs, an intuitive idea is to tune additional modules appropriately while no backpropagation is required on large models. In this paper, we propose \mathcal{Y} -Tuning, a new paradigm to adapt Transfomer-style large PTMs to downstream NLP tasks. Similar to prompt tuning, \mathcal{Y} -Tuning also seeks to make use of the semantic information of labels. Instead of building verbalizers to bridge labels and words, and then incorporating label information into natural language prompt, we could choose to learn dense semantic label representations and align them to fixed feature representations of input text. We assume that PTMs can capture the generic language and world knowledge implied in large-scale training data. The taskspecific features can be induced from the frozen generic representation by powerful tuning on the label side.

The primary contribution of \mathcal{Y} -tuning is to learn a more powerful label representation close to the frozen feature representation, instead of tuning the feature representation to adapt the labels. The advantages of \mathcal{Y} -Tuning can be summarized as follows:

- **Parameter-Efficiency.** *Y*-tuning freezes text encoder and learns label representations with a lightweight model for downstream tasks. For large PTMs such as DeBERTa, *Y*-tuning only tunes 2% task-specific parameters compared with fine-tuning. (Cf. Sec 6.1)
- **Training-Efficiency.** *Y*-tuning does not need gradients of large PTMs in the training phase leading to less computing memory and training time for utilizing large PTMs in practice. Sec. 6.2 shows that *Y*-tuning is more than 6 times faster than that of fine-tuning and other lightweight tuning methods with less GPU memory.
- Model Robustness. *Y*-tuning does not tune the feature representation of the input sequence, which makes the *Y*-tuned models more robust and difficult to text-based attack. (Cf. Sec 6.3)

2 Preliminaries of Tuning PTMs

An NLP task usually takes an input text $x \in \mathcal{X}$ and predicts a label $y \in \mathcal{Y}$, where \mathcal{X} is discrete feature space of natural language and \mathcal{Y} is label space. Let $\Phi = \{\phi : \mathcal{X} \to \mathcal{Z}\}$ denote a collection of functions mapping the original language space \mathcal{X} to some latent semantic feature space \mathcal{Z} , and $\mathcal{F} = \{f : \mathcal{Z} \to \mathcal{Y}\}$ be a collection of task-specific classification functions from the feature space to the label space \mathcal{Y} . Give a training set \mathcal{D} for a specific NLP task, we define a loss function ℓ : $\mathcal{Y} \times \mathcal{Y} \to \mathbb{R}^+$ and find the optimal representation and classification functions by

$$\phi^*, f^* = \operatorname*{arg\,min}_{f \in \mathcal{F}, \phi \in \Phi} \sum_{(x,y) \in \mathcal{D}} \ell(f \circ \phi(x), y), \quad (1)$$

where $f \circ \phi$ denotes a composite function.

2.1 Fine-Tuning

In fine-tuning, we initialize the representation function ϕ with a PTM and optimize its parameters with a small amount on the specific downstream task. Although fine-tuning is the currently most effective paradigm to utilize PTMs on downstream tasks, its main drawback is its parameter-inefficiency.

2.2 Adapter-Tuning

Recently, a lightweight tuning solution is to inject small fine-tunable adaptation modules into PTMs while freezing the original parameters of PTM. Stickland and Murray (2019) equipped a single share BERT model with small additional taskspecific adaptation modules, and projected attention layers (PALs). Similarly, Houlsby et al. (2019) modified the architecture of pre-trained BERT by adding adapter modules.

In adapter-tuning, the PTM is shared and the adaption modules are separately fine-tuned on different tasks. Although adapter-tuning is parameter-efficient and has roughly 5-10 times fewer tunable parameters, it still needs to keep the whole computation graph of PTM in the training phase. Thus, its computational cost is still expensive. The main benefit of adapter-tuning claimed by Pfeiffer et al. (2020) is saving storage space.

2.3 Prompt-Tuning

Another lightweight tuning approach is reformulating the downstream tasks into an MLM task by designing appropriate prompts. Prompt-based adaptation have shown great power in few-shot setting (Brown et al., 2020; Scao and Rush, 2021; Schick and Schütze, 2021), and zero-shot setting (Petroni et al., 2019; Jiang et al., 2020). Unfortunately, the effectiveness of prompt-based tuning depends on the quality of prompt which usually requires human involvement. As a result, the performance of prompt-based adaptation still lags far behind fine-tuning on many downstream tasks.

Recently, prompt tuning(Li and Liang, 2021; Lester et al., 2021; Liu et al., 2021b) makes the prompt-based tuning a very promising method for an efficient serving of large-scale PTMs, which inserts continuous prompt as the prefix of the input, Prompt tuning as a parameter-efficient tuning technique achieved comparable performance in fully-supervised setting and outperformed model fine-tuning in few-shot setting. However, prompttuning is also training-inefficient. It cannot avoid

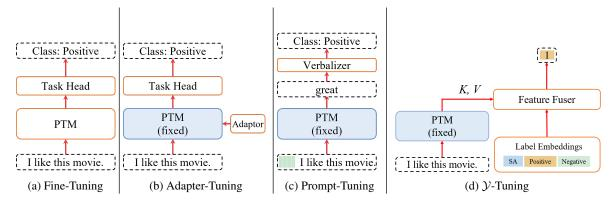


Figure 1: Illustration of Four Tuning Paradigms. In (c), represents continuous prompt vectors.

Tuning Type	Input	Output	Function	Tunable Modules	Param. Efficiency	Training Efficiency
Fine-Tuning	x	p(y x)	$f\circ\phi(x)$	f,ϕ	×	X
Feature-based-Tuning	x	p(y x)	$f \circ \phi^*(x)$	f	\checkmark	\checkmark
Adapter-Tuning	x	p(y x)	$f\circ \phi^{*+oldsymbol{\delta}}(x)$	f,δ	\checkmark	X
Prompt-Tuning	x	p(y x)	$f \circ \phi^*([p;x])$	f, p	\checkmark	X
$\mathcal{Y} ext{-Tuning}$	x, \mathcal{Y}	$p(c x, \mathcal{Y})$	$f(\psi(\mathcal{Y}), \phi^*(x))$	f,ψ	1	\checkmark

Table 1: The tuning paradigms of PTMs. x is a series of tokens and y is a single class label. ϕ is pre-trained model for feature representation and f can be regarded as an task-specific function. $f \circ \phi$ denotes a composite function and ϕ^* indicates the parameters are frozen. In adapter-tuning, the feature function $\phi^{*+\delta}$ contains some extra tunable parameters δ . In prompt-tuning, p consists of additional tunable tokens per downstream task to be prepended to the input text. In \mathcal{Y} -tuning, \mathcal{Y} denotes the label set, c denotes the indexes of label and ψ denotes the label embeddings function.

both computing memory and time cost for adapting PTMs to downstream tasks.

3 *Y*-Tuning

we consider that the gap between pre-training and fine-tuning can be narrowed from both sides: the feature side and label side. If we cannot tune the feature side due to resource constraints, tuning the label side is also an effective method to boost the performance of PTMs on downstream tasks. We show illustrations of the paradigm of \mathcal{Y} -Tuning compared with other tuning paradigms in Figure 1. Table 1 formally exhibits different tuning paradigms and compares them on efficiency dimension. In the following parts, we will give a detailed description of our proposed method.

3.1 Overall Method

Instead of tuning feature representation $\phi^*(x)$ to the task-specific label space, we fix the feature representation and learn a task-specific label representation $\psi(\mathcal{Y})$. Then we use a fuse and score function f to induce the relevant input feature to label representation and output a score for each label indicating the possibility to be the correct label. The loss function is triplet loss, which maximizes the score of the correct label y while minimizing the score of the wrong label y'. The triplet loss is defined as

$$\mathcal{L}_{\psi,f} = \sum_{y' \in \mathcal{Y}} \left[f\left(\phi^*(x), \psi(y')\right) - f\left(\phi^*(x), \psi(y)\right) + \gamma \right]_+,$$
(2)

where $[\cdot]_+ = \max(\cdot, 0)$ and γ is the margin between positive and negative pairs.

In inference phase, we make the prediction by

$$\hat{y} = \operatorname*{arg\,max}_{y \in \mathcal{Y}} f^*\left(\phi^*(x), \psi^*(y)\right), \qquad (3)$$

where ϕ^* is frozen pre-trained model, f^* and ψ^* are well learned functions by \mathcal{Y} -Tuning.

3.2 Architecture Designing

We build the architecture from three components:

1. A frozen pre-trained feature encoder ϕ^* that encodes input texts into generic features.

- 2. A label embedding function ψ that represents the set of labels in the embedding space.
- 3. A label-aware feature fuser f that fuses semantic features into label representations. The most possible label is chosen from these feature-enhanced label representations.

Frozen Feature Encoder Feature encoders ϕ^* are large-scale and powerful PTMs (Devlin et al., 2019; Sun et al., 2021) which project the natural language input x into meaningful vectors $\phi^*(x)$ in the embedding space. In \mathcal{Y} -tuning we use ϕ^* with parameters frozen.

Label Embeddings Given a label set \mathcal{Y} comprised of N labels, we map label $y_c \in \mathcal{Y}$ to one or several continuous vectors $\psi(y_c)$ for each label index $c \in \{1, \dots, N\}$. We also introduce a task representation to select task-specific information from input features:

$$\psi(\mathcal{Y}) = [\mathbf{e}_T; \mathbf{e}_1; \cdots; \mathbf{e}_c; \cdots] \in \mathbb{R}^{N \times D}, \quad (4)$$

where \mathbf{e}_T denotes the task embedding and \mathbf{e}_c denotes the embedding for *c*-th label; *D* denotes the dimension of label embeddings. Each label can be represented by multiple embedding vectors and there are several ways to initialize label embeddings. See Appendix A for ablation results.

Label-Aware Feature Fuser Now we need to enable label embeddings $\psi(\mathcal{Y})$ to obtain relevant semantic information from text features $\phi^*(x)$ and then obtain scalar scores for each label through semantic similarity calculation. To achieve this we introduce a label-aware feature fuser.

The feature fuser is a task specific function f that fuses $\phi^*(x)$ and $\psi(\mathcal{Y})$ and scores labels. We implement the fusing module by cross attention mechanism using a Transformer decoder layer. The difference is that all attention modules here are non-causal and we also use the full self-attention to introduce interactions between labels. After label and task representations are fully integrated with text information, we score each label as the cosine similarity between task feature and its own feature.

With label scores $f(\phi^*(x), \psi(\mathcal{Y}))$, we use triplet loss function described in Eq. 2 as object function in training phase. And in inference phase the label with maximum score is chosen to be model's prediction.

3.3 Training Efficiency Analysis

Assuming that we have a L layers PTM with Transformer blocks, the complexity¹ of PTM is $\mathcal{O}(LM^2)$, where M is the input sequence length.

The prompt-tuning pre-pends P continuous prompts to input sequence, and the complexity becomes $O(L(M + P)^2)$. The complexity increases greatly even for a small P. When the PTM is very large, the cost of prompt-tuning is unaffordable, especially for the training phase.

In \mathcal{Y} -tuning, the complexity of self-attention and cross-attention in label perceiver are $\mathcal{O}(N^2)$ and $\mathcal{O}(MN)$ respectively, where N be the size of label set. Since $N \ll M$ for most downstream tasks, especially for classification, the increased computational cost is negligible compared to the cost of the original PTM. Compared to prompt-tuning, \mathcal{Y} -tuning has a lower computational cost in both training and inference phases.

4 Generalized *Y*-tuning

Labels in Sec 3 are sentence-level and mainly suitable for text-classification tasks. Directly extending \mathcal{Y} -tuning to other types of tasks such as sequence labeling is not trivial since there would be NMlabels if we maintain relative labels for each token.

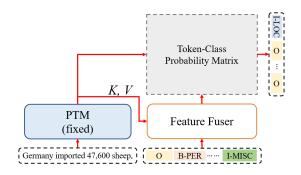


Figure 2: The architecture of Generalized \mathcal{Y} -Tuning for sequence labeling task.

For sequence labeling, an alternative way is still applying N labels corresponding to token tags such as "B-PER" in named entity recognition (NER). We keep the label-aware feature fuser the same as described in Sec 3 except for the task representation which is unused and we take the dot-product of label representations and PTMs' output hidden states. After normalizing by softmax along the token dimension, we get the token-label probability

¹Here we mainly compute of the complexity of QKV attention.

matrix. For each token's probability distribution, we make the prediction by argmax. Cross entropy is chosen as the loss function for training. The architecture is shown in fig 2. Such method can be regarded as a tag-based dynamic clustering.

Generalizing \mathcal{Y} -tuning to span-based question answering task is quite similar. We select "BEGIN" and "END" as labels. After normalizing the token-label probability matrix along a class dimension, the span of answers bounded by the begin and end token could be directly predicted.

5 Experimental Settings

5.1 Base Models

We respectively use BART_{LARGE}(Lewis et al., 2019), RoBERTa_{LARGE}(Liu et al., 2019) and DeBERTa_{XXL}(He et al., 2021) as PTMs to evaluate our method since they contain representative PTMs for both NLG and NLU. We implement \mathcal{Y} -Tuning based on Hugging Face Transformers(Wolf et al., 2020). One label representation is assigned for each class on downstream tasks. Similar to Lester et al. (2021), those label embeddings are initialized from embeddings of tokens sampled from the vocabulary. The margin for triplet loss is set to 0.1 empirically.

5.2 Baselines

To verify the ability of \mathcal{Y} -tuning, we compare it to other tuning methods which also fix all the parameters of PTMs and do not need computing the gradients of PTMs during training.

Feature-based-Tuning (FbT) Features generated by frozen PTM are directly fed into one tunable Transformer layer and then predicted by a classification head. We use this feature-based paradigm as our baseline.

 \mathcal{Y} -Tuning (\mathcal{Y} T) The PTM is fixed and the feature fuser is a Transformer layer. For BART we directly use its first layer of the decoder as our feature fuser. For encoder-only PTMs such as RoBERTa and DeBERTa, an additional layer added on top of the PTM is employed and \mathcal{Y} T is applied on the MNLI dataset to pretrain this decoder for other tasks. These settings are rather same as FbT except that the input embeddings are replaced with label representation and the linear head used in FbT is discarded. We further carry out experiments on \mathcal{Y} -tuning with decoder with different layer numbers. Suppose we have a decoder of L_d layers, then the *i*th layer of the decoder would co-attend

to the hidden states output by $\lfloor \frac{L_e}{i} \rfloor$ th layers of encoder where L_e denotes the number of encoder layers. We select L_d from $\{1, 2, 4\}$ in our experiments. Borrowing from ALBERT's (Lan et al., 2020) approach, the parameters across layers are shared to ensure the number of tunable parameters remains the same. Moreover, the total FLOPs of the decoder in \mathcal{Y} -Tuning are $\mathcal{O}(L_d NM)$, which is still much less than $\mathcal{O}(M^2)$ the baseline costs. We use $\mathcal{Y}T_n$ to denote that a *n*-layer weight-sharing decoder is used. In our experiments we use $\mathcal{Y}T_1$ on BART and $\mathcal{Y}T_4$ on RoBERTa and DeBERTa.

Fine-Tuning (FT) All the parameters of the model can be updated. FT can be regarded as a measure of the upper limit of the model's performance.

Adapter-Tuning (AT) The performance of Adapter-based Tuning is comparable with FT.(Houlsby et al., 2019). However AT saves tunable parameters only and it is time consuming compared to $\mathcal{Y}T$ (Cf. Sec 6.2).

Prompt-Tuning (PT) For prompt-tuning we report the results on SuperGLUE benchmark(Wang et al., 2020a) in accordance with Lester et al. (2021). We just compare it on SuperGLUE benchmark since prompt-tuning is usually applied on few-shot learning.

WARP WARP focuses on learning word embeddings concatenated to input texts. Their method is similar to PT while WARP takes an adversarial reprogramming approach. They also use MNLI to pretrain the added word embeddings.

6 Results

We measure the performance and amount of trainable parameters on GLUE benchmark and in Sec. 6.1 quantitative results are represented. Sec. 6.2 demonstrates advantages of our method in training-efficiency over other light-weight tuning methods. In addition, the model-robustness of \mathcal{Y} -Tuning is investigated in Sec. 6.3 and promising results are exhibited. Besides, the generality of our method on sequence labeling and QA tasks is shown in Sec. 6.4. More details are included in Appendix.

6.1 Quantitative Results

We select seven classification tasks from GLUE including CoLA, SST-2, MRPC, QQP, MNLI, QNLI and RTE to test *Y*-Tuning's ability. For small

Method	Total Params	Tunable Params	CoLA (8.5k)	SST-2 (67k)	MPRC (3.7k)	QQP (364k)	MNLI _m (393k)	MNLI _{mm} (393k)	QNLI (105k)	RTE (2.5k)	AVG
BART _{en} -FT	205M	205M	59.3	95.8	89.2	89.5	92.2	89.3	94.3	77.6	85.2
BART _{en} -FbT	223M	19M	42.1	93.2	76.0	86.7	81.3	82.4	88.4	60.6	75.6
BART _{en} -YT	220M	17M	44.4	94.4	79.2	85.5	81.6	83.0	88.2	62.8	76.9
BART _{en} -FT	205M	205M	51.4	95.6	86.4	73.4	89.4	88.6	94.5	73.9	80.6
BART _{en} -FbT	223M	19M	41.7	90.3	74.0	65.3	81.8	81.4	88.0	56.6	71.1
BART _{en} -YT	220M	17M	40.9	95.6	76.8	64.2	82.5	82.4	88.1	57.4	72.2

Table 2: Dev (the first block) and test (the second block) set results on GLUE benchmark using $BART_{LARGE}$'s encoder as PTM. Scores on test set are obtained from GLUE evaluation server. The metric for CoLA is Matthew's Correlation while all other tasks use accuracy scores.

Method	Total Params	Tunable Params	Training SpeedUp	Memory Usage(%)	CoLA	SST-2	MPRC	QQP	MNLI	QNLI	RTE	AVG
RoBERTa-AT [†]	355M	3M	0.6x	88.7	67.4	96.3	92.9	88.5	90.4	94.7	83.4	87.7
RoBERTa-WARP [†]	355M	$\leq 1M$	1.8x	71.6	60.6	96.0	91.2	84.5	88.2	93.5	86.3	85.8
RoBERTa- $\mathcal{Y}T$	372M	17M	3.2x	18.1	54.4	94.5	85.0	87.4	83.1	88.2	81.9	82.1
DeBERTa-YT	1.6B	31M	1.6x	26.1	65.8	96.2	90.9	87.8	87.8	93.6	89.2	87.4
RoBERTa-FT [†]	355M	355M	1x	100	68.0	96.4	90.9	92.2	90.2	96.4	86.6	88.7
DeBERTa-FT [‡]	1.6B	1.6B	-	-	72.0	97.2	93.1	92.7	91.8	96.0	93.5	90.9

Table 3: Dev set results on GLUE benchmark with RoBERTa_{LARGE} and DeBERTa_{XXL} backbone. Methods with [†] and [‡] indicate results reported in Hambardzumyan et al. (2021) and He et al. (2021) seperately. To profile training speedup and memory usage, we reuse frozen features to acclerate our method and details are discussed in Sec. 6.2. Here we denote RoBERTa-FT's training speedup as 1x and memory usage as 100%. We show that DeBERTa- \mathcal{Y} T achieves on-par performance with RoBERTa-FT and RoBERTa-AT but using less training time and saving much more memory.

datasets including CoLA, MRPC and RTE, we select a training batch size of 16. For other datasets, the training batch size is set to 32. We sweep learning rates in $\{1 \cdot 10^{-5}, 2 \cdot 10^{-5}, 3 \cdot 10^{-5}, 4 \cdot 10^{-5}\}$. Training epochs are 10 for all tasks. With different random seeds, we run each experiment 3 times and report the best result.

Results of BART model on development set and test set are demonstrated in Table 2. \mathcal{Y} -Tuning improves the baseline by more than 1 point on both dev set and test set while requiring fewer tunable parameters and computation costs. Our method obtains gains on most datasets, especially for the SST-2 dataset where \mathcal{Y} -Tuning achieves comparable results with fine-tuning on the test set, approximately 5.3% higher than the baseline. We speculate that this is because the categories of the SST-2 dataset can be explicitly described using labels (i.e. Great and Terrible). Therefore, the label perceiver could collect semantic information more straightforward.

Table 3 shows results of RoBERTa and De-BERTa model on GLUE development set. Here we choose a 4-layer weight sharing decoder for better performance and the discussion about the number of decoder layers can be seen in Sec. A.3. The version of DeBERTa_{XXL} is DeBERTa-V2 finetuned with MNLI task, which slightly improves the results of other tasks. We choose this PTM for DeBERTa- \mathcal{Y} T on all tasks except for MNLI where the original DeBERTa-V2 model without MNLI finetuning is used.

Although it's impossible to fine-tune all parameters of DeBERTa_{XXL} with 1.6 billion parameters on a single RTX 3090 GPU due to out of memory(OOM) issue, *Y*-Tuning works well and achieves performance more than 96% of full fine-tuning with only 2% tunable parameters, hence requires quite small storage space per task. The results of DeBERTa-YT is competitve with RoBERTa-FT but DeBERTa-YT is even faster and more memory usage economize than RoBERTa-FT during training with feature reusing method described in Sec.6.2. From the table we can also see that DeBERTa-YT is more than 3 times faster RoBERTa-AT and only uses 30% memory that of RoBERTa-AT while achieving similar results. It is noteworthy that as the number of PTM's parameters increases, the gap between fine-tuning and \mathcal{Y} -Tuning is narrowing. This means that our approach is expected to achieve comparable results to fine-tuning in the future, given the current trend

Method	Total	Tunable	RTE	BoolQ	CB
	Params	Params	(2.5k)	(9.4k)	(0.25k)
RoBERTa-FT [†]	355M	355M	86.6	86.9	98.2
RoBERTa-PT [†]	355M	-	58.8	62.3	71.4
RoBERTa-FbT	368M	14M	78.3	70.9	89.3
RoBERTa-YT	372M	17M	82.7	75.2	92.3

Table 4: Results on SuperGLUE dev set. Our method significantly surpasses feature-based baseline and prompt-tuning. Methods with † indicate results reported in Liu et al. (2021a).

of growing larger PTMs.

We further validate our method on several tasks on SuperGLUE benchmark including RTE, BoolQ and CB in consistence with Liu et al. (2021a). For these datasets we select epochs as 20 and sweeps learning rate from $\{1 \cdot 10^{-5}, 2 \cdot 10^{-5}, 3 \cdot 10^{-5}, 1 \cdot 10^{-4}\}$. Table 4 suggests that \mathcal{Y} -Tuning yields strong performance increase over both featurebased tuning and prompt-tuning(Lester et al., 2021; Liu et al., 2021b).

6.2 Training Efficiency

We compare training speed of fine-tuning, adapterbased tuning (Pfeiffer et al., 2021), prompt tuning (Liu et al., 2021b), WARP(Hambardzumyan et al., 2021) and Y-Tuning. Adapter-based tuning method in our experiments is implemented with their open source $code^2$ (Pfeiffer et al., 2020). Prompt tuning results are reproduced with code³ released by Liu et al. (2021a) with prompt length as 8. WARP results are obtained with code⁴ provided by Hambardzumyan et al. (2021). We use $\mathcal{Y}T_1$ as our competing method. All these systems are evaluated under with same experimental environments and the same batch size with RoBERTaLARGE as PTM. Concretely, we run these tests on a single 24G GeForce RTX 3090 GPU for 3 times and report the average results.

The comparison results are shown in Figure 3. \mathcal{Y} -Tuning is 2.8 times faster than directly fine-tuning. It should be noted that for \mathcal{Y} -Tuning we can save features representations of PTM on disks during the first epoch and reuse them for subsequent epochs, which further reduces the overhead of computation tremendously (denoted as \mathcal{Y} -Tuning-FR in Figure 3). Since storage costs are much cheaper than computing costs in industry, our approach is of practical

adapter-transformers

³https://github.com/THUDM/P-tuning-v2

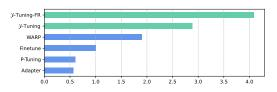


Figure 3: Training speed-up ratio over fine-tuning on various methods.

value for saving training costs.

On one hand, our method does not cost a lot of GPU memory. \mathcal{Y} -Tuning consumes $10\% \sim 20\%$ memory that of fine-tuning, while WARP requires more than 70%, adapter-based method more than 80% and P-Tuning more than 90% GPU memory compared with that of fine-tuning. This means that our method can be well applied to training scenarios with limited device memory resources compared with other lightweight tuning methods. On the other hand, we also obtain an obvious drop in GPU usage. The GPU usage with \mathcal{Y} -Tuning-FR is only 20% that of fine-tuning, which indicates that our approach has great advantages while simultaneously training for different tasks.

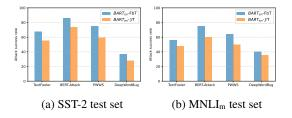


Figure 4: Robustness against Adversarial Attacks.

6.3 Robustness

Compared with the simple mapping of complex sentence features to low-dimensional space, \mathcal{Y} -Tuning uses an equally complex label representation to match the semantic representation of sentences, thus alleviating the problem of robustness deterioration caused by dimension reduction in the mapping process. We validate the robustness of our methods by attacking our models on SST-2 and MNLI datasets with different adversarial attackers. The baseline and \mathcal{Y} -Tuning are attacked by four typical attack models covering both word-level and char-level types including TextFooler (Jin et al., 2019), BERT-Attack (Li et al., 2020a), PWWS (Ren et al., 2019) and DeepWord-Bug (Gao et al., 2018) implemented in Zeng et al.

²https://github.com/Adapter-Hub/

⁴https://github.com/YerevaNN/WARP

Method	CoNLL03 NER	CoNLL03 CHUNK	SQuAD 1.0
BART-FT	95.6	91.8	92.0
RoBERTa-PT [†]	86.1		12.0
BART-FbT	70.9	73.6	73.6
BART-YT	88.2	85.9	82.7

Table 5: Generalized \mathcal{Y} -Tuning on sequence labeling and span-based QA tasks. F1 score is used as metric across tasks. Methods with [†] indicate results reported in Liu et al. (2021a).

(2021). We evaluate both methods on the full SST-2 test set and 1k samples randomly selected from MNLI-matched test set using attack successful rate (ASR) as the metric. ASR represents the rate of model output categories changing after attacker methods are applied. The lower ASR is, the more robust the victim model is. As seen in Figure 4, the ASR of \mathcal{Y} -Tuning is 5% $\sim 15\%$ lower than the feature-based baseline, which shows that our method is more insensitive to perturbation.

6.4 Results of Generalized *Y*-tuning

We adopt CoNLL03 NER and CHUNK datasets to evaluate the performance of $\mathcal{Y}T$ on sequence labeling tasks. For span-based question answering task we use SQuAD 1.0 dataset. As shown in Table 5, Generalized *Y*-tuning presents far superior performance than FbT on sequence labeling and spanbased QA tasks. Class imbalance issue is quite regular for sequence tagging and extractive QA tasks: negative examples noted as tag "O" dominate training and lead to poor generalization ability (Li et al., 2020b). *Y*-Tuning provides such a solution to learn semantic label representations, and hence alleviates the class imbalance issue. Prompt-Tuning shows poor performance on QA even with a stronger PTM and Liu et al. (2021a) suggests that this is because the task is too challenging.

7 Related Work

 \mathcal{Y} -tuning is related to two lines of work: label embeddings and text matching.

Label Embedding Label embedding (Yeh et al., 2017; Sun et al., 2017; Wang et al., 2020b) is to enhance feature representation by integrating label information, which is an effective strategy if the output space is complex and correlative. Hambardzumyan et al. (2021) improve prompt-tuning by initializing the weights of the output layer with

the word embeddings used for the input, which can also be regarded as label embedding.

Different from label embedding, \mathcal{Y} -tuning builds a more complex label representation and inject it with the label-specific feature. \mathcal{Y} -tuning can be regarded as a wrapper of PTMs, rather than just label embeddings.

Text Matching Text matching (Sun et al., 2019; Chai et al., 2020; Wang et al., 2021) is also a framework to reformulate classification problem, in which we can predict whether the pair-wise input (x, y_c) is matched, where x is the original text and y_c is the natural language description of label c. Existing methods usually concatenate x and y_c into a single sequence $x \oplus y_c$, use PTMs to predict their score. According to the input mode of PTMs, text matching is more like prompt-tuning. Different from text matching, \mathcal{Y} -tuning is more like a wrapper of PTMs.

8 Conclusion

In this paper, we explore a new tuning paradigm, \mathcal{Y} -tuning, to condition frozen pre-trained models to perform specific downstream tasks. Instead of tuning the complicated feature representation into simple label space, \mathcal{Y} -tuning aims to build a more powerful label space and adapt it to feature space. With this tuning paradigm, we can train PTMs efficiently with less time and memory consuming than other tuning paradigms, which enables tuning very-large-scale models such as GPT-3 possible. \mathcal{Y} -tuning also saves storage space a lot because it requires very few tunable parameters. Moreover, \mathcal{Y} -tuning shows generally applicability on various NLU tasks.

Limitations

Although we have obtained some promising results, there are still much room for improvement. There is still a performance gap between fine-tuning and \mathcal{Y} -tuning and more effective architecture of \mathcal{Y} tuning still needs further exploration. And for encoder-only PTMs like RoBERTa, we will need to pretrain the feature-fuser if downstream training set is small. Otherwise the parameters of Transformerbased decoder are initialized randomly and might deteriorate performance.

References

- Tom B. Brown, Benjamin Mann, Nick Ryder, Melanie Subbiah, Jared Kaplan, Prafulla Dhariwal, Arvind Neelakantan, Pranav Shyam, Girish Sastry, Amanda Askell, Sandhini Agarwal, Ariel Herbert-Voss, Gretchen Krueger, Tom Henighan, Rewon Child, Aditya Ramesh, Daniel M. Ziegler, Jeffrey Wu, Clemens Winter, Christopher Hesse, Mark Chen, Eric Sigler, Mateusz Litwin, Scott Gray, Benjamin Chess, Jack Clark, Christopher Berner, Sam Mc-Candlish, Alec Radford, Ilya Sutskever, and Dario Amodei. 2020. Language models are few-shot learners. In NeurIPS 2020, December 6-12, 2020, virtual.
- Duo Chai, Wei Wu, Qinghong Han, Fei Wu, and Jiwei Li. 2020. Description based text classification with reinforcement learning. In Proceedings of the 37th International Conference on Machine Learning, ICML 2020, 13-18 July 2020, Virtual Event, volume 119 of Proceedings of Machine Learning Research, pages 1371–1382. PMLR.
- Jacob Devlin, Ming-Wei Chang, Kenton Lee, and Kristina Toutanova. 2019. BERT: pre-training of deep bidirectional transformers for language understanding. In NAACL-HLT 2019, Minneapolis, MN, USA, June 2-7, 2019, Volume 1 (Long and Short Papers), pages 4171–4186.
- Ji Gao, Jack Lanchantin, Mary Lou Soffa, and Yanjun Qi. 2018. Black-box generation of adversarial text sequences to evade deep learning classifiers. In 2018 IEEE Security and Privacy Workshops (SPW), pages 50–56. IEEE.
- Karen Hambardzumyan, Hrant Khachatrian, and Jonathan May. 2021. WARP: word-level adversarial reprogramming. *arXiv preprint arXiv:2101.00121*.
- Pengcheng He, Xiaodong Liu, Jianfeng Gao, and Weizhu Chen. 2021. Deberta: Decoding-enhanced bert with disentangled attention.
- Neil Houlsby, Andrei Giurgiu, Stanislaw Jastrzebski, Bruna Morrone, Quentin De Laroussilhe, Andrea Gesmundo, Mona Attariyan, and Sylvain Gelly. 2019. Parameter-efficient transfer learning for NLP. In *ICML*, pages 2790–2799.
- Zhengbao Jiang, Frank F. Xu, Jun Araki, and Graham Neubig. 2020. How can we know what language models know. *Trans. Assoc. Comput. Linguistics*, 8:423–438.
- Di Jin, Zhijing Jin, Joey Tianyi Zhou, and Peter Szolovits. 2019. Is BERT really robust? natural language attack on text classification and entailment. In *AAAI*.
- Zhenzhong Lan, Mingda Chen, Sebastian Goodman, Kevin Gimpel, Piyush Sharma, and Radu Soricut. 2020. Albert: A lite bert for self-supervised learning of language representations.

- Brian Lester, Rami Al-Rfou, and Noah Constant. 2021. The power of scale for parameter-efficient prompt tuning. *arXiv preprint arXiv:2104.08691*.
- Mike Lewis, Yinhan Liu, Naman Goyal, Marjan Ghazvininejad, Abdelrahman Mohamed, Omer Levy, Ves Stoyanov, and Luke Zettlemoyer. 2019. Bart: Denoising sequence-to-sequence pre-training for natural language generation, translation, and comprehension.
- Linyang Li, Ruotian Ma, Qipeng Guo, Xiangyang Xue, and Xipeng Qiu. 2020a. BERT-ATTACK: Adversarial attack against BERT using BERT. In *EMNLP*.
- Xiang Lisa Li and Percy Liang. 2021. Prefixtuning: Optimizing continuous prompts for generation. *arXiv preprint arXiv:2101.00190*.
- Xiaoya Li, Xiaofei Sun, Yuxian Meng, Junjun Liang, Fei Wu, and Jiwei Li. 2020b. Dice loss for dataimbalanced NLP tasks. In *Proceedings of the 58th Annual Meeting of the Association for Computational Linguistics*, pages 465–476, Online. Association for Computational Linguistics.
- Xiao Liu, Kaixuan Ji, Yicheng Fu, Zhengxiao Du, Zhilin Yang, and Jie Tang. 2021a. P-tuning v2: Prompt tuning can be comparable to fine-tuning universally across scales and tasks.
- Xiao Liu, Yanan Zheng, Zhengxiao Du, Ming Ding, Yujie Qian, Zhilin Yang, and Jie Tang. 2021b. Gpt understands, too.
- Yinhan Liu, Myle Ott, Naman Goyal, Jingfei Du, Mandar Joshi, Danqi Chen, Omer Levy, Mike Lewis, Luke Zettlemoyer, and Veselin Stoyanov. 2019. Roberta: A robustly optimized bert pretraining approach.
- Fabio Petroni, Tim Rocktäschel, Sebastian Riedel, Patrick S. H. Lewis, Anton Bakhtin, Yuxiang Wu, and Alexander H. Miller. 2019. Language models as knowledge bases? In *EMNLP-IJCNLP*, pages 2463–2473.
- Jonas Pfeiffer, Aishwarya Kamath, Andreas Rücklé, Kyunghyun Cho, and Iryna Gurevych. 2021. Adapterfusion: Non-destructive task composition for transfer learning.
- Jonas Pfeiffer, Andreas Rücklé, Clifton Poth, Aishwarya Kamath, Ivan Vulić, Sebastian Ruder, Kyunghyun Cho, and Iryna Gurevych. 2020. Adapterhub: A framework for adapting transformers.
- Xipeng Qiu, TianXiang Sun, Yige Xu, Yunfan Shao, Ning Dai, and Xuanjing Huang. 2020. Pre-trained models for natural language processing: A survey. SCIENCE CHINA Technological Sciences, 63(10):1872–1897.

- Shuhuai Ren, Yihe Deng, Kun He, and Wanxiang Che. 2019. Generating natural language adversarial examples through probability weighted word saliency. In *Proceedings of the 57th annual meeting of the association for computational linguistics*, pages 1085– 1097.
- Teven Le Scao and Alexander M. Rush. 2021. How many data points is a prompt worth? In *Proceedings* of the 2021 Conference of the North American Chapter of the Association for Computational Linguistics: Human Language Technologies, NAACL-HLT 2021, Online, June 6-11, 2021, pages 2627–2636. Association for Computational Linguistics.
- Timo Schick and Hinrich Schütze. 2021. Exploiting cloze-questions for few-shot text classification and natural language inference. In *Proceedings of the 16th Conference of the European Chapter of the Association for Computational Linguistics: Main Volume, EACL 2021, Online, April 19 23, 2021*, pages 255–269. Association for Computational Linguistics.
- Asa Cooper Stickland and Iain Murray. 2019. BERT and PALs: Projected attention layers for efficient adaptation in multi-task learning. In *ICML*, pages 5986–5995.
- Chi Sun, Luyao Huang, and Xipeng Qiu. 2019. Utilizing BERT for aspect-based sentiment analysis via constructing auxiliary sentence. In Proceedings of the 2019 Conference of the North American Chapter of the Association for Computational Linguistics: Human Language Technologies, Volume 1 (Long and Short Papers), pages 380–385, Minneapolis, Minnesota. Association for Computational Linguistics.
- Tianxiang Sun, Yunfan Shao, Hong Qian, Xuanjing Huang, and Xipeng Qiu. 2022. Black-box tuning for language-model-as-a-service. In *Proceedings of ICML*.
- Xu Sun, Bingzhen Wei, Xuancheng Ren, and Shuming Ma. 2017. Label embedding network: Learning label representation for soft training of deep networks. *arXiv preprint arXiv:1710.10393*.
- Yu Sun, Shuohuan Wang, Shikun Feng, Siyu Ding, Chao Pang, Junyuan Shang, Jiaxiang Liu, Xuyi Chen, Yanbin Zhao, Yuxiang Lu, Weixin Liu, Zhihua Wu, Weibao Gong, Jianzhong Liang, Zhizhou Shang, Peng Sun, Wei Liu, Xuan Ouyang, Dianhai Yu, Hao Tian, Hua Wu, and Haifeng Wang. 2021. Ernie 3.0: Large-scale knowledge enhanced pre-training for language understanding and generation.
- Alex Wang, Yada Pruksachatkun, Nikita Nangia, Amanpreet Singh, Julian Michael, Felix Hill, Omer Levy, and Samuel R. Bowman. 2020a. Superglue: A stickier benchmark for general-purpose language understanding systems.

- Haobo Wang, Chen Chen, Weiwei Liu, Ke Chen, Tianlei Hu, and Gang Chen. 2020b. Incorporating label embedding and feature augmentation for multi-dimensional classification. In *Proceedings of the AAAI Conference on Artificial Intelligence*, volume 34, pages 6178–6185.
- Sinong Wang, Han Fang, Madian Khabsa, Hanzi Mao, and Hao Ma. 2021. Entailment as few-shot learner. *CoRR*, abs/2104.14690.
- Thomas Wolf, Lysandre Debut, Victor Sanh, Julien Chaumond, Clement Delangue, Anthony Moi, Pierric Cistac, Tim Rault, Rémi Louf, Morgan Funtowicz, Joe Davison, Sam Shleifer, Patrick von Platen, Clara Ma, Yacine Jernite, Julien Plu, Canwen Xu, Teven Le Scao, Sylvain Gugger, Mariama Drame, Quentin Lhoest, and Alexander M. Rush. 2020. Transformers: State-of-the-art natural language processing. In Proceedings of the 2020 Conference on Empirical Methods in Natural Language Processing: System Demonstrations, pages 38–45, Online. Association for Computational Linguistics.
- Chih-Kuan Yeh, Wei-Chieh Wu, Wei-Jen Ko, and Yu-Chiang Frank Wang. 2017. Learning deep latent space for multi-label classification. In *Thirty-first AAAI conference on artificial intelligence*.
- Guoyang Zeng, Fanchao Qi, Qianrui Zhou, Tingji Zhang, Bairu Hou, Yuan Zang, Zhiyuan Liu, and Maosong Sun. 2021. Openattack: An open-source textual adversarial attack toolkit. In Proceedings of the 59th Annual Meeting of the Association for Computational Linguistics and the 11th International Joint Conference on Natural Language Processing: System Demonstrations, pages 363–371.

Appendix

A Ablation Experiments

We perform an ablation to study how much the number of embeddings corresponding to each class, the initial label embeddings and the number of decoder layers would have influence on \mathcal{Y} -Tuning. Experimental results show that our method is insensitive to these settings.

A.1 Affects on the Number of Label Embeddings per Label

First we conduct experiments on the number of label embeddings. We assign different number of labels for each category and calculate margin loss for each pair of positive and negative labels during training. The summation of logits belonging to each class represents the final score. Figure 5 suggests one label embeddings is sufficient for achieving best results.

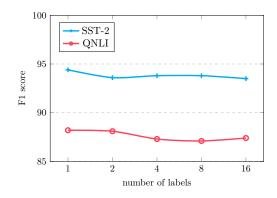


Figure 5: Ablation of the number of label embeddings per label.

A.2 Affects on Initialization of Label Embeddings

We instigate whether the label embeddings initialization matters. In consistence with Lester et al. (2021), we ablate the initialization in these ways:

- a) **Random Uniform.** Uniformly distributed randomization in a range of [-0.5, 0.5].
- b) **Sampled Vocab.** Embeddings of tokens sampled from vocabulary in the order of descending frequency of pre-training.
- c) Class Label. Embeddings of class labels. (e.g. 'great' for positive sample and 'terrible' for negative sample on SST-2). We average the embeddings if the class label is split into multiple subwords.

d) **Opposite Label.** Embeddings of opposite class labels (e.g. 'terrible' for positive sample and 'great' for negative sample on SST-2).

Initialization	SST-2
Random Uniform	93.8
Sampled Vocab	94.4
Class Label	94.2
Opposite Label	93.8

Table 6: Ablation of label embeddings initialization.

Besides, the task token is initialized as '<s>'. As shown in Table 6, while sampled from vocab slightly outperforms other initialization manners, assigning opposite label embeddings still achieves superior results over baseline. This indicates that our method works well for various label embeddings initialization, which means that our method is also suitable for those classification tasks without explicit tokens corresponding to class labels.

Method	Total Params	Tunable Params	SST-2	MNLI _{m/mm}
RoBERTa-FT	355M	355M	96.4	90.4 / 90.1
RoBERTa-FbT	368M	14M	92.4	77.4 / 78.4
RoBERTa- $\mathcal{Y}T_1$	372M	17M	92.5	76.4 / 77.2
RoBERTa- $\mathcal{Y}T_2$	372M	17M	93.8	80.7 / 81.0
RoBERTa- $\mathcal{Y}T_4$	372M	17M	94.5	82.8 / 83.3

Table 7: Evaluation results on GLUE benchmark with RoBERTa_{LARGE} backbone with different number of decoder layers.

A.3 Number of Decoder Layers

Table 7 shows experimental results of *Y*-Tuning on RoBERTaLARGE with different number of decoder layers with parameters initialized randomly. We find that the performance of using only a onelayer decoder was not very ideal in this setting. We suppose that the lack of low-level semantic details would result in the difficulty of optimization. However, as the number of decoder layers increases, our method improves significantly and surpasses our baseline by more than 2% on SST-2 and 6% on MNLI with fewer FLOPs and comparable parameters. Moreover, $\mathcal{Y}T_4$ only requires an additional $7\% \sim 10\%$ time consumption than $\mathcal{Y}T_1$ during both training and inference in our experiments, which is quite marginal considering the bringing performance boost.