Stop Oversampling for Class Imbalance Learning: A Critical Review

Ahmad B. Hassanat^a, Ahmad S. Tarawneh^b, Ghada A. Altarawneh^c, Abdullah Almuhaimeed^d

^a Faculty of Information Technology, Mutah University, Karak, Jordan ^bDept. of Algorithms and Their Applications, Eötvös Loránd University, Budapest, Hungary

^cDept. Accounting, Mutah University, Karak, Jordan

^dThe National Centre for Genomics and Bioinformatics, King Abdulaziz City for Science and Technology, Riyadh 11442, Saudi Arabia

Abstract

For the last two decades, oversampling has been employed to overcome the challenge of learning from imbalanced datasets. Many approaches to solving this challenge have been offered in the literature. Oversampling, on the other hand, is a concern. That is, models trained on fictitious data may fail spectacularly when put to real-world problems. The fundamental difficulty with oversampling approaches is that, given a real-life population, the synthesized samples may not truly belong to the minority class. As a result, training a classifier on these samples while pretending they represent minority may result in incorrect predictions when the model is used in the real world. We analyzed a large number of oversampling methods in this paper and devised a new oversampling evaluation system based on hiding a number of majority examples and comparing them to those generated by the oversampling process. Based on our evaluation system, we ranked all these methods based on their incorrectly generated examples for comparison. Our experiments using more than 70 oversampling methods and three imbalanced real-world datasets reveal that all oversampling methods studied generate minority samples that are most likely to be majority. Given data and methods in hand, we argue that oversampling in its current forms and methodologies is unreliable for learning from class imbalanced data and should be avoided in real-world applications.

Keywords: Oversampling, SMOTE, Imbalanced datasets

1. Introduction

When training a dataset with examples from one class greatly outnumbering those from the other, a phenomenon known as class imbalance emerges. The majority class is usually referred to as such, whereas the minority class is referred to as such. There may be more than one majority class and more than one minority class in a single dataset. The main cause of class imbalance is that classifiers trained on unequal training sets have a prediction bias, which is linked to poor performance in the minority class(es), Depending on the dataset utilized, the bias could range from a little imbalance to a severe imbalance [1, 2, 3, 4, 5]. This problem has grown and has become a significant difficulty since the minority class is frequently of critical importance, as it represents favorable examples that are rare in nature or expensive to obtain [6]. This is true when considering contexts such as Big Data analytics [7, 8, 9, 10, 11, 12, 13], Biometrics [14, 15, 16, 17, 18, 19, 20, 21, 22], gene profiling [23], credit card fraud detection [24, 25], face image retrieval [24], content-based image retrieval [26, 27], disease detection [28, 29, 30, 31, 32], internet of things [33, 34, 35, 36, 37, 38, 39, 40, 41, 42, 43], Natural Language Processing [44, 45], network security [46, 47, 48, 49, 50, 51, 52], image recognition [53, 54, 55, 56, 57, 58], Anomaly Detection [59, 60, 61, 62, 63, 64, 65, 66, 67, 68, 69], etc. In formal terms, a supervised machine learning dataset *D* with *n* instances belonging to *m* classes C1, C2, C3, ..., Cm is said to be a class imbalanced dataset if and only if for any |Ci| >> |Cj|, where *i* and *j* are indexes 1, 2, 3, ..., *m*. There are several approaches to solving class imbalance problem before starting classification, such as:

- More samples from the minority class(es) should be acquired from the discourse domain.
- Changing the loss function to give the failing minority class a higher cost [70].
- Oversampling the minority class.

- Undersampling the majority class.
- Any combination of previous approaches.

Each of the aforementioned approaches has its own set of benefits and drawbacks [71, 72]. Oversampling, on the other hand, is the most often used approach among them, as seen by the multitude of oversampling methods published in the last two decades. However, this does not necessarily imply that the oversampling approach is beneficial. Oversampling approaches boost the quantity of minority-class instances by creating new ones out of thin air based only on their similarity to one or more of the minority's examples. This is troublesome since such methods may raise the likelihood of the learning process being overfitted [73, 74, 75, 76, 75][71] [72] [73] [74] [75]. On paper, the overfitted synthetic datasets produce good machine learning results, however this is not always the case in practice. Another more critical problem of oversampling is that the fabricated examples could exist in the real world belonging to a different class, regardless of how similar it is to the minority's examples, as we always have examples from class A that are the closest to examples from a different class B. Therefore, we argue that, even if such synthesizing generates favorable outcomes on paper, negative results can be easily obtained in practice. The major goal of this study, in addition to reviewing a large number of oversampling methods, is to prove our counterclaim on the use of oversampling as a solution to the problem of class imbalance, which is as follows:

Oversampling in its current forms and methodologies is a misleading approach that should be avoided since it feeds the learning process with falsified instances that are pushed to be members of the minority class when they are most likely members of the majority.

To the best of our knowledge, the only methodology for proving an oversampling method's goodness is its classification accuracy metrics after the classification of the oversampled datasets, with no tests for the validity of the synthesized instances and if they are appropriate for training a model for real-world use. Therefore, we find oversampling practitioners are pleased with their machine learning outcomes in the lab, but they should consider how much harm could be done in practice outside of the lab, particularly in medical and other vital applications. The harm is exacerbated when we realize that several of these methods have become integral parts of APIs and machine learning packages, such as Python imbalanced-learn API [77] and Smote-Variants API [78]. We prove our counterclaim in this paper by using a number of typical oversampling methods on several benchmark datasets, concealing some of the majority examples, and then comparing the created examples to the hidden majority examples to determine if they approximately match. Finding such counter examples proves our counterclaim.

The following is the structure of this paper: The literature review of class imbalance problem is presented in the second section. The mythology of proving our counterclaim is illustrated in Section Three. And the experimental results are listed and discussed in section four.

2. Literature review of oversampling methods

In the literature, there are various ways to machine learning from class imbalance data. One of the most prevalent ways, particularly SMOTE-like approaches, is oversampling. On January 26, 2022, a Google Scholar search for the term "SMOTE" yielded 77,300 results, while a search for "oversampling" yielded 297,000 results. This is merely a foreshadowing of the developing trend of oversampling. Figure 1 depicts the nearly exponential increase in the number of articles that dealt with, employed, or addressed oversampling and/or SMOTE.

The relevance of the well-defined class imbalance problem and the simplicity of oversampling solutions are the reasons for this abnormal surge in oversampling research. Anyone with a rudimentary understanding of machine learning can come up with a novel way to produce fresh similar examples given some minority examples. There could be an infinite number of such solutions.

Several studies, such as [79, 80, 81], have reviewed various oversampling approaches; nevertheless, they are not thorough and have not paid adequate attention to validating the oversampling approach to the problem of class imbalance.

One of the earliest and most extensively utilized approaches for class imbalance is the Synthetic Minority Oversampling Technique (SMOTE) [82]. It interpolates synthetic examples between nearest neighbors from the training set's collection of minority class cases. As a result, by merging the properties of seed instances with randomly picked k-nearest neighbors, a synthetic sample is generated. The earliest version of the SMOTE algorithm relied solely on

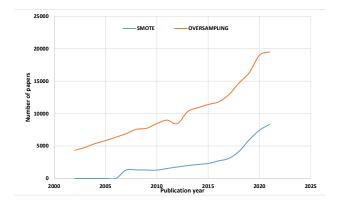


Figure 1: The number of publications that have the terms "oversampling" and/or "SMOTE"

synthetic oversampling. They also used a combination of synthetic oversampling and undersampling, which might be useful [83]. SMOTE was tested on nine benchmark datasets and proven to improve classification performance.

SVMSMOTE [84], which is based on SMOTE, focuses on constructing SVM modifications to successfully handle the problem of class imbalance. Oversampling, cost-sensitive learning, and undersampling are some of the heuristics used in SVM modeling. This method produced promising results when compared to other oversampling methods.

Borderline-SMOTE [85] is an SMOTE-based minority oversampling method that only oversamples the minority examples around the borderline. In comparison to SMOTE and other random oversampling methods investigated, their findings show that this solution improves classification results for the minority class.

Oversampling by a synthetic inverse minority is used in Reverse-SMOTE (R-SMOTE) [86], a technique based on SMOTE and the inverse near-neighbor idea. R-SMOTE beats other over-sampling methods in terms of precision, F-measurement, and accuracy, according to this study that compared traditional sampling procedures to alternative methods, including SMOTE. In the comparison, three benchmark datasets were employed.

Constrained Oversampling (CO) [87] is a technique for reducing noise in oversampling. This method is used to extract the overlapping regions in a dataset. Ant Colony Optimization is then used to define the boundaries of minority regions. Most significantly, in order to create a balanced dataset, fresh samples are synthesized via oversampling under constraints. This method varies from others in that it includes noise-reduction constraints in the oversampling process. CO outperforms a range of oversampling benchmarks, according to their results.

In addition, the Majority Weighted Minority Oversampling Technique (MWMOTE) [88] was offered as a solution to the problem of class-imbalance learning. MWMOTE finds and weights difficult-to-learn informative minority class samples based on their distance from nearby majority class samples. It then creates synthetic samples from the weighted informative minority class samples using a clustering algorithm. The primary premise of MWMOTE is that all generated samples must belong to one of the minority class clusters. In terms of numerous assessment measures, the provided results suggest that MWMOTE is superior than or similar to some other existing approaches.

Adaptive synthetic (ADASYN) [89] was given with the goal of eliminating bias and moving the classification decision boundary in the direction of the hard examples. The primary idea behind ADASYN is to use a weighted distribution for different minority class examples based on their learning difficulty, with more synthetic data created for more difficult minority class examples than for easier minority class examples. The efficacy of this method is proved by the results of experiments conducted on a variety of datasets using five different evaluation measures.

Synthetic Minority Over-Sampling Technique Based on Furthest Neighbor Algorithm (SOMTEFUNA) [6] is another exciting and recent method for machine learning from imbalanced datasets. To produce fresh synthetic minority examples, this method employs the farthest neighbor examples. SOMTEFUNA has a number of advantages over some other approaches, one of which being the lack of tuning parameters, which makes it easier to be used in realworld scenarios. Using Naive Bayes and Support Vector Machine classifiers, the method compared the benefits of resampling to common methods such as SMOTE and ADASYN. The reported findings show that SOMTEFUNA is a viable alternative to the other oversampling methods, according to its reported results.

Sampling WIth the Majority (SWIM) [90] is a synthetic oversampling method that is robust in cases of significant

class imbalance. SWIM's fundamental feature is that it uses the density of the well-sampled majority class to direct the creation process. SWIM's model was built using both the radial basis function and the Mahalanobis distance. SWIM was put to the test on 25 benchmark datasets, and the findings show that it beats some of the most common oversampling methods.

Other ways of oversampling include, but are not limited to, the work of [91, 92, 93, 94, 78, 95, 96, 97, 98, 99, 100, 101, 102, 103, 104, 105, 106, 107, 108, 109, 110, 111, 112, 113, 114, 115, 116, 117, 118, 119]

The validation process is what all oversampling methods have in common, which is basically the evaluation of the classifier's performance employed to classify the oversampled datasets using one or more accuracy measures such as Accuracy, Precision, Recall, F-measure, G-mean, Specificity, Kappa, Matthews correlation coefficient (MCC), Area under the ROC Curve (AUC), True positive rate, False negative (FN), False positive (FP), True positive (TP), True negative (TN), and ROC curve. Table 1 lists 72 oversampling methods, including their known names, references, the number of datasets utilized, the number of classes in these datasets, the classifiers employed, and the performance metrics used to validate the classification results after oversampling.

Table 1: Summary of the methods used in this study. In this table, C4.5 is Decision Tree C4.5, LR is LR, LDA is Linear Discriminate Analysis, NB is Naive Bayes, RF is Random Forest and ANN is Artificial Neural Network.

ID	Method Name	Reference	No. Datasets	No. Classes	Classifiers	Performance measures
M1	SMOTE	[82]	6	Binary	C4.5 Ripper NB	ROC curve AUC
M2	SMOTE TomekLinks	[120]	13	Binary	C4.5	AUC
M3	SMOTE ENN	[120]	13	Binary	C4.5	AUC
M4	Borderline SMOTE1	[85]	4	Binary	C4.5	TP rate F-values
M5	Borderline SMOTE2	[85]	4	Binary	C4.5	TP rate F-values
M6	ADASYN	[89]	5	Binary	C4.5	Accuracy, Precision Recall, F-measure G-mean
M7	АНС	[121]	1	Binary	C4.5 KNN, SVM NB AdaBoost	Recall, Specificity Accuracy ROC, G-mean weighted accuracy
M8	distance SMOTE	[122]	10	Binary	Linear Regression	Precision Recall F-measure
M9	polynom fit SMOTE	[123]	1	Binary	SVM	TP rate, TN rate
M10	Stefanowski	[124]	9	Binary	C4.5 MODLEM	Accuracy Specificity Recall
M11	ADOMS	[125]	12	Binary	ANN	G-mean
M12	Safe Level SMOTE	[126]	2	Binary	NB, SVM	Precision, Recall F-values, AUC
M13	MSMOTE	[127]	3	Binary	C4.5 AdaBoost	Precision, Recall F-values
M14	DE oversampling	[128]	10	Binary	SVM	F-measure, AUC
M15	SMOBD	[129]	9	Binary	SVM	G-mean, AUC
M16	SUNDO	[130]	4	Binary	CART, SVM	Accuracy, TP TN, FP, FN
M17	MSYN	[131]	10	Binary	C4.5	AUC, F-measure

					ANN	
M18	SVM balance	[132]	1	Binary	RF	Accuracy, Recall Specificity, AUC
1410		[100]	11	D.	LR	
M19 M20	TRIM SMOTE SMOTE RSB	[133] [134]	11 44	Binary Binary	C4.5 C4.5	AUC, F-measure AUC
				•	ANN	F-measure
M21	ProWSyn	[135]	10	Binary	C4.5	G-mean, AUC
					KNN, RIPPER	
M22	SL graph SMOTE	[136]	8	Binary	C4.5	F-measure, AUC
					NB	
					Logistic Tree ANN	Decell
M23	LVQ SMOTE	[137]	8	Binary	NB	Recall Specificity
1125	LIQUINOIL	[157]	0	Dillary	RF	G-mean
					SVM, OLVQ3	
M24	SOI CJ	[138]	20	Binary	C4.5	Precision, Recall
1012-1	501 05	[150]	20	Dillary		F-measure, AUC
M25	ROSE	[139]	20	Binary	C4.5 LR	AUC
M26	SMOTE OUT	[140]	18	Binary	SVM	F-measure
M27	SMOTE Cosine	[140]	18	Binary	SVM	F-measure
M28	Selected SMOTE	[140]	18	Binary	SVM	F-measure
					C4.5	F-measure
M29	LN SMOTE	[141]	15	Binary	NB	G-mean
					C4.5	Recall
M30	MWMOTE	[88]	20	Binary	AdaBoost, KNN	G-mean, AUC
		[])	ANN	,
M31	PDFOS	[142]	6	Binary	RBF	F-measure
			0	Dinary	ND1	G-mean, AUC
M32	RWO sampling	[143]			C4.5	
M33	NEATER	[144]	22	Binary	RF, SVM	G-mean, AUC
M34	DEAGO	[145]	2	Binary	ANN	AUC
M35	Gazzah	[146]	2	100	SVM	True Negative Rate
10100	Guzzan	[110]	2	100		True Positive Rate
M36	MCT	[147]	14	Binary	C4.5 KNN, SVM	FN, FP
WISU	MCT	[14/]	14	Dinai y	NB	1'1 1'f
M37	SMOTE IPF	[148]	9	Binary	C4.5	AUC
				•		Precision
M38	KernelADASYN	[149]	7	Binary	C4.5	Recall
10100	Remen (D/ 10 11)	[1])]	,	Dinary	01.5	F-measure
						G-Mean G-mean
M39	MOT2LD	[150]	15	Binary	CART	F-measure
						Kappa
					LR	Recall
M40	V SYNTH	[151]	6	Binary	LK LDA	Specificity
					2011	Accuracy
						FPR, FNR

					SVM	
M41	OUPS	[152]	45	Binary	KNN	Recall Specificity
17141	0015	[132]	45	Dillary	LDA	G-mean
					LR	
M42	SMOTE D	[153]	66	Binary	C4.5 KNN, SVM	F-measure
M43	SMOTE PSO	[154]	18	Multi	SVM	AUC and G-mean
-		L - J	-			F-measure
M44	CURE SMOTE	[155]	12	Multi	CART RF	G-mean
					M	AUC
M45	CE SMOTE	[156]	10	Binary	C4.5	F-measure
				-		G-mean F-measure
M46	Edge Det SMOTE	[157]	9	Binary	SVM	G-mean
						accuracy
M47	CBSO	[158]	8	Binary	ANN C4.5	F-measure
			_			G-mean
M48	ASMOBD	[129]	9	Binary	SVM	G-mean and AUC
						Precision Recall
M49	Assembled SMOTE	[159]	4	Binary	SVM	F-score
						Accuracy
					C4.5	AUC
M50	SDSMOTE	[160]	4	Binary	AdaBoost	F-measure
					Bagging	
						Accuracy Recall
M51	DSMOTE	[161]	11	Binary	Naïve Bayes	Precision
		[])	KNN, SVM	F-measure
						G-mean
M52	G SMOTE	[162]	4	Binary	1NN and SVM	AUC
M53	NT SMOTE	[163]	3	Binary	SVM and C4.5	Accuracy Precision
M54	Lee	[164]	8	Binary	SVM	Recall
11134	Lee	[104]	0	Dinary	5 111	G-mean
N <i>155</i>	CMOTE DOOD AT	[165]	20	Dimensi	ANN	Kappa
M55	SMOTE PSOBAT	[165]	30	Binary	C4.5	Accuracy
						AUC
M5(MDO	[166 167]	20	N 14:	C4.5, KNN	G-mean
M56	MDO	[166, 167]	20	Multi	RIPPER	Precision Recall
						F-measure
M57	Random SMOTE	[168]	10	Multi	KNN	G-mean
						Accuracy
M58	VIS RST	[169]	6	Binary	AdaBoost	True positive rate
	. 10 110 1	[]	-		C4.5	true negatives rate
M59	GASMOTE	[170]	10	Binary	C4.5	F-measure, and AUC F-measure, G-mean
M60	SMOTE FRST 2T	[170] [171]	10	Binary	C4.5	AUC, FP, FN
M61	AND SMOTE	[172]	12	Binary	CART	AUC
				~		

M62	NRAS	[173]	41	Binary	ANN SVM, LDA LR	Recall Specificity G-mean
M63	AMSCO	[174]	30	Binary	ANN	Precision Recall F-measure G-mean
M64	SSO	[175]	6	Binary	ANN	F-measure G-mean
M65	NDO sampling	[176]	1	Binary	LR Decision Tree C5 ANN, SVM	F-measure, Recall
M66	DSRBF	[177]	13	Multi	ANN	Accuracy Recall
M67	Gaussian SMOTE	[104]	1	Binary	SVM	Accuracy Recall Specificity
M68	Supervised SMOTE	[178]	2	Binary	SVM	Accuracy Recall Specificity MCC , AUC
M69	SN SMOTE	[179]	39	Binary	KNN, ANN C4.5	Accuracy Recall Specificity, AUC
M70	CCR	[180]	32	Binary	CART, KNN NB, SVM	F-measure G-mean, AUC
M71	ANS	[181]	14	Binary	ANN, KNN NB, SVM C4.5	F-measure, AUC
M72	cluster SMOTE	[182]	2	Binary	RIPPER	AUC

As can be seen from the previous discussion and Table 1, all the aforementioned oversampling methods use the classification accuracy measures of the synthesized data to verify their goodness, assuming that the synthesised examples belong to the minority class. On paper, however, the accuracy measures appear to be good if the data is over-fitted, which is common when using Oversampling methods [72, 73, 74, 75, 76, 71].

Another critical problem with the oversampling approach is the assumption that the synthetic examples belong to the minority class; do they truly belong to the minority class?

None of the previous literature has answered this critical question. This study aims to provide a validation system for oversampling methods, in order to determine to what degree these methods synthesize unrealistic examples; assuming they are belonging to the minority when they are not.

3. Method and Data

The proposed validation system for oversampling methods works by hiding a subset of the majority's examples, which is referred to as the hidden subset. Although the hidden majority examples are part of the population, we excluded them from the training dataset since we assumed they were not obtained from the real-world domain of discourse. Because all oversampling approaches do not access the entire real-world population, this assumption is correct.

It is important to make sure that the class imbalance problem still exists after concealing the hidden subset.

After that, we apply the oversampling method that needs to be validated on the remaining dataset in order to generate new examples, which is referred to as the synthetic subset. The hidden subset is then returned to the training set.

The generated examples in the synthetic subset are claimed to belong to the minority class by all oversampling methods. We compare the similarity between these examples (the synthetic subset) and all examples in the original training set before oversampling to see if these synthesized examples belong to the minority or the majority.

Figure 2 illustrates the proposed validation system.

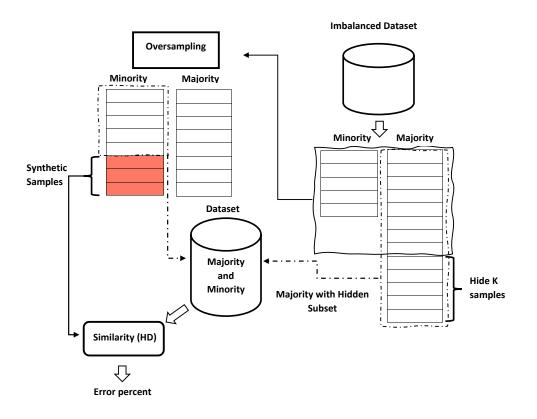


Figure 2: Flow diagram of the proposed validation system

In order to determine the degree of similarity, we need a similarity measure such as Euclidean distance (ED), Manhattan distance (MD), Hassanat distance (HD) [183], etc. In this paper, we opt for HD as being invariant to noise, outliers and data scale, since the nature of this metric prevents each feature from having a distance greater than one, regardless of the scale of the features in the targeted dataset. Furthermore, HD had been shown to outperform a wide range of machine learning similarity measures, including the most common ones like ED and MD [184, 185, 186, 187, 188].

HD can be expressed mathematically as in equation1.

$$D(p_i, q_i) = \begin{cases} 1 - \frac{1 + \min(p_i, q_i)}{1 + \max(p_i, q_i)} , \min(p_i, q_i) \ge 0\\ 1 - \frac{1 + \min(p_i, q_i) + |\min(p_i, q_i)|}{1 + \max(p_i, q_i) + |\min(p_i, q_i)|} , \min(p_i, q_i) < 0 \end{cases}$$
(1)

and for the total distance between two examples is

$$HD(\mathbf{p}, \mathbf{q}) = \sum_{i=1}^{N} D(p_i, q_i)$$
⁽²⁾

Where p and q are feature vectors and N is the number of features in each vector.

It is worth mentioning that we are proposing a validation system, not an evaluation system, the similarity measure using HD is meant to find the number of examples taken from the synthetic subset that are similar to the minority as the core of our validation system. Those generated examples, which are more similar to the majority indicate the error of the oversampling method validated. This error is calculated according to equation 3.

$$Error = \frac{CM}{SS}$$
(3)

where CM is the number of synthetic examples that are close to majority examples and SS is the total number of examples in the synthetic subset.

4. Datasets

We employ three real-life datasets to put our validation system to the test, namely Yeast4, Yeast5, and Yeast6, which are routinely used by many oversampling methods. On [189], all of the datasets are freely available. Table 2 contains information about these datasets.

Table 2: Description of the c	datasets used	in this	study
-------------------------------	---------------	---------	-------

ID	Name	No. Attributes	No. Classes	No. Minor	No. Major
1	Yeast4	10	2	51	1433
2	Yeast5	10	2	44	1440
3	Yeast6	10	2	35	1449

Table 2 shows that the datasets have different minority and majority distributions, despite the fact that the number of attributes and classes are the same. It is not necessary to address the problem with multi-class datasets to prove our counter claim, as most oversampling approaches only use binary class datasets, as shown in Table 1.

5. Experiments and Results

In our experiments, we used all of the oversampling methods listed in Table 1 on each of the three datasets listed in Table 2, after eliminating some majority examples at random. We employed varied numbers of hidden examples, namely 10%, 25%, and 50% of the majority examples of each dataset examined, to see the effect of the number of hidden examples on the validation process. Furthermore, each experiment is repeated five times, with the average of the results for each hidden ratio for each oversampling method on each dataset being reported. Table 2 shows the number of erroneous synthetic examples (NE), which are ones that are generated as minority examples but appear to be more comparable to majority examples, as the proposed validation system suggests. It also shows the number of synthetic examples (SE) generated by each oversampling method, in addition to the error rate (ER) which is calculated using Equation 3. All the result reported in Table 2 were obtained by hiding only 10% of the majority examples.

Table 3: Oversampling Methods' Validation Results on three datasets using 10% hidden percent.

		Yeast4			Yeast5			Yeast6			
Method	NE	SE	ER	NE	SE	ER	NE	SE	ER	Avg. ER	Avg. Rank
M1	463.2	1239	0.37	108	1252	0.09	294	1270	0.23	0.23	24
M2	470	1235	0.38	117	1252	0.09	279	1270	0.22	0.23	25
M3	414.2	1130.2	0.37	91	1222	0.07	266	1187	0.22	0.22	20
M4	270.6	1239	0.22	277	1252	0.22	391	1270	0.31	0.25	38
M5	471	1239	0.38	597	1252	0.48	757	1270	0.60	0.48	58
M6	568.8	1239	0.46	219	1252	0.17	534	1270	0.42	0.35	50
M7	50	50	1.00	42	43	0.98	34	34	1.00	0.99	71
M8	482.6	1239	0.39	145	1252	0.12	258	1270	0.20	0.24	28

M9	765	1224	0.63	204	1232	0.17	244	1260	0.19	0.33	47
M10	53	59	0.90	9	11	0.82	17	17	1.00	0.91	68
M11	523.4	1239	0.42	165	1252	0.13	372	1270	0.29	0.28	43
M12	109.8	125.2	0.88	-	-	-	55	55	1.00	0.94	70
M13	363	1239	0.29	261	1252	0.21	308	1270	0.24	0.25	37
M14	425.8	771.4	0.55	-	-	-	250	648	0.39	0.47	56
M15	479	1239	0.39	116	1252	0.09	357	1270	0.28	0.25	39
M16	285	286	1.00	289	292	0.99	298	300	0.99	0.99	72
M17	309.8	1239	0.25	45	1252	0.04	79	1270	0.06	0.12	6
M18	478.8	1239	0.39	103	1252	0.08	269	1270	0.21	0.23	22
M19	329	1239	0.27	26	1252	0.02	124	1270	0.10	0.13	7
M20	938.8	2478	0.38	0	43	0.00	575	2540	0.23	0.20	13
M21	729.4	1239	0.59	221	1252	0.18	385	1270	0.30	0.36	51
M22	282.6	1239	0.23	-	-	-	406	1270	0.32	0.27	42
M23	775.8	1239	0.63	330	1252	0.26	621	1270	0.49	0.46	54
M24	52	1239	0.04	120	1252	0.10	41	1270	0.03	0.06	2
M25	867	1239	0.70	456	1252	0.36	707	1270	0.56	0.54	61
M26	442	1239	0.36	76	1252	0.06	246	1270	0.19	0.20	14
M27	475.4	1239	0.38	86	1252	0.07	265	1270	0.21	0.22	19
M28	470.2	1239	0.38	121	1252	0.10	303	1270	0.24	0.24	30
M29	413.8	1239	0.33	167	1252	0.13	272	1270	0.21	0.23	23
M30	644.8	1239	0.52	223	1252	0.18	369	1270	0.29	0.33	48
M31	872.2	1239	0.70	395	1252	0.32	599	1270	0.47	0.50	59
M32	927.8	1239	0.75	698	1252	0.56	987	1270	0.78	0.69	63
M33	1041.6	2478	0.42	315	2504	0.13	813	2540	0.32	0.29	45
M34	1236	1239	1.00	523	1252	0.42	36	1270	0.03	0.48	57
M35	504	791	0.64	148	807	0.18	159	841	0.19	0.34	49
M36	602	1239	0.49	191	1252	0.15	414	1270	0.33	0.32	46
M37	518	1239	0.42	110	1252	0.09	292	1270	0.23	0.25	34
M38	1200	1239	0.97	855	1252	0.68	1264	1270	1.00	0.88	67
M39	307	1226	0.25	129	1248	0.10	93	1262	0.07	0.14	8
M40	1199	1239	0.97	639	1252	0.51	1262	1270	0.99	0.82	66
M41	938	1264	0.74	547	1268	0.43	711	1272	0.56	0.58	62
M42	1239	1239	1.00	1010	1251	0.81	1271	1271	1.00	0.94	69
M43	78	153	0.51	32	132	0.24	47	105	0.45	0.40	53
M44	288	1239	0.23	188	1252	0.15	89	1270	0.07	0.15	9
M45	710	1239	0.57	72	1252	0.06	139	1270	0.11	0.25	35
M46	440	1239	0.36	85	1252	0.07	278	1270	0.22	0.21	17
M47	753	1239	0.61	363	1252	0.29	633	1270	0.50	0.47	55
M48	302	1239	0.24	35	1252	0.03	32	1270	0.03	0.10	4
M49	476	1239	0.38	123	1252	0.10	308	1270	0.24	0.24	32
M50	451	1239	0.36	85	1252	0.07	256	1270	0.20	0.21	16
M51	14	1239	0.01	2	1252	0.00	0	1270	0.00	0.00	1
M52	534	1239	0.43	85	1252	0.07	296	1270	0.23	0.24	33
M53	413	1239	0.33	18	1252	0.01	285	1270	0.22	0.19	11
M54	452	1239	0.36	103	1252	0.08	320	1270	0.25	0.23	26
M55	225	592	0.38	76	869	0.09	169	724	0.23	0.23	27
M56	592	1239	0.48	453	1252	0.36	441	1270	0.35	0.40	52
M57	470	1239	0.38	116	1252	0.09	304	1270	0.24	0.24	29
M58	232	411	0.56	69	224	0.31	95	148	0.64	0.50	60
M59	64	165	0.39	12	133	0.09	18	116	0.16	0.21	15
M60	552	1482	0.37	115	1500	0.08	279	1270	0.22	0.22	21

M61	212	1239	0.17	73	1252	0.06	128	1270	0.10	0.11	5
M62	140	1239	0.11	84	1252	0.07	28	1270	0.02	0.07	3
M63	275	805	0.34	97	1101	0.09	182	789	0.23	0.22	18
M64	579	1235	0.47	236	1250	0.19	257	1270	0.20	0.29	44
M65	558	1239	0.45	143	1252	0.11	307	1270	0.24	0.27	41
M66	521	1239	0.42	101	1252	0.08	275	1270	0.22	0.24	31
M67	918	1239	0.74	727	1252	0.58	1025	1270	0.81	0.71	64
M68	365	1239	0.29	140	1252	0.11	100	1270	0.08	0.16	10
M69	496	1239	0.40	104	1252	0.08	326	1270	0.26	0.25	36
M70	1048	1240	0.85	898	1253	0.72	1076	1270	0.85	0.80	65
M71	381	1239	0.31	-	-	-	105	1270	0.08	0.20	12
M72	411	1239	0.33	46	1252	0.04	498	1270	0.39	0.25	40

The averages of five trials on each dataset for each approach are provided in Table 2. In addition, for each approach, the average error is calculated for the error rates on all three datasets. The last column in the table shows the average rank of each method based on the three datasets; the lower the rank, the better the oversampling performance; for example, rank 1 shall be awarded to the method with the smallest error.

A thorough examination of Table 2 demonstrates that all oversampling methods result in errors in the synthesized examples. That is, they generate examples that are meant to be minority, yet are similar to the majority or fall within the majority class's decision boundary. Despite the fact that all methods generate such examples, the quantity of fake examples generated differs from one method to another. On the Yeast4 dataset, for example, the oversampling method (M51) generates 14 incorrect examples, whereas other methods, such as M70, generate more than 1K incorrect examples. That is why M51 is ranked first, whereas M70 is ranked much higher. Similar findings were achieved when 25% and 50% of the majority examples were used as hidden examples, thus there is no need to include them in tables; however, we show them in Figure 3.

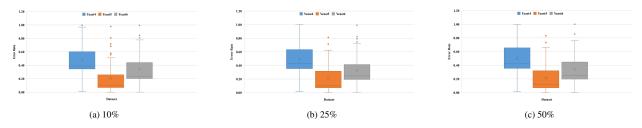


Figure 3: Box plot of the average error rates of all oversampling methods on three datasets with varied hidden percentages.

The average error rate of all oversampling methods increases somewhat as the hidden percent increases, as seen in Figure 3. This is logical since when oversampling methods synthesize their minority examples, they become unaware of some majority examples; in fact, we expected a significant error rise as the size of the hidden subset grew larger. In terms of the effect of the dataset on the average oversampling error, we can observe in the same figure that some datasets, such as (Yeast5), are easier to be oversampled than others, such as (Yeast6) and (Yeast4). However, the difference is not substantial, and more importantly, as the Box plots show, the standard deviation of the error rates produced by all oversampling methods on each dataset is extremely high.

In order to compare oversampling methods, we ranked them according to their average error across three datasets. The average ranks of the methods are plotted against the average errors they produced on three datasets (Yeast4, Yeast5 and Yeast6) as shown in Figure 4.

Despite the fact that all of the methods discussed generate false examples, Figure 4 indicates that certain methods do better than others in avoiding the formation of false examples. As a result, if oversampling is unavoidable, the method's reliability should be verified using a validation tools such as ours. Methods like M51, for example, have error rates close to 0%, whereas others like M7 and M16 have error rates near to 100%.

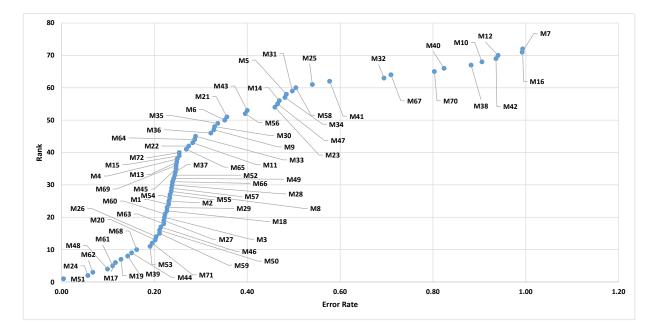


Figure 4: Methods ranking based on their average error rate on thee datasets

As a result, all Oversampling methods validated produce misleading examples, regardless of the hidden percentage or dataset used. Figure 5 visualizes the Oversampling results on three datasets using M1, displaying various sorts of examples, including hidden, minority, majority, and synthesized examples while hiding 10% of the majority examples. For the sake of illustration, we limited the data to only two features.

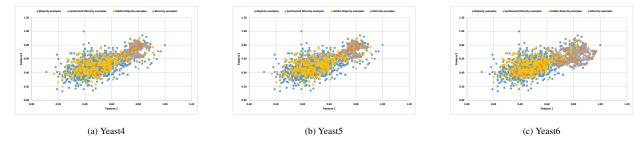


Figure 5: Visualization of validating the SMOTE method on three datasets. When the figure is scaled up, more information is obtained.

As seen in Figure 5, many synthetic examples are created on the basis of or near hidden examples, producing almost identical feature values. Even in higher dimensional feature space, such a situation has the potential to occur. The common mistake that all oversampling methods make is to feed such data to a classifier, assuming that all of the examples are realistic and labeled based on reality. The classifier has no other knowledge and learns based on the false assumption, which produces excellent results in labs but unexpected behavior in real-world applications.

The results shown thus far do not necessarily imply that incorrect example synthesis occurs just when the majority examples are hidden from the oversampling method. Even though the majority examples are completely visible to the methods, some methods generate false examples. The published findings of all of the oversampling methods demonstrate this, as none of them claimed to be an accurate method with no errors.

We validated the best performers on a fourth machine learning dataset, Vehicle3, because some oversampling approaches passed our validation test by presenting a relatively small number of unrealistic examples, and to further support our counterclaim against the validity of the oversampling approach in general. The validation results of the

best performers are shown in Table 4.

Method	NE	SE	ER
M51	168	264	0.64
M24	88	264	0.33
M62	122	264	0.46
M61	61	264	0.23
M19	91	264	0.34
M39	102	236	0.43
M44	194	264	0.73
M68	149	264	0.56

Table 4: ER on Vehicle3 dataset using 25% hidden data and some of the methods with the least ER

As can be seen in Table 4, when we changed the dataset, the errors of the "best" oversampling methods increased significantly, demonstrating once again that these oversampling methods fill in the features space gap without considering whether the generated examples are truly belong to the minority, and falsely consider them as such. This makes the training of these examples deceptive, and it could lead to the classifier being overfitted on incorrect data if robust generalization techniques are not used. As a result, when applied to real-world tasks, it is possible that the entire machine learning system fails spectacularly, particularly in critical applications such as security, autonomous driving, aviation safety and medical applications, where even one unrealistic synthesized example could do catastrophic harm.

6. Conclusion

Oversampling methods have been used and developed for decades to handle the problem of class imbalance learning, and there is a near exponential growing trend for such type of research. The main question of this research is oversampling approach in its current form and methods provide applicable and viable solution for learning from class imbalance data? We claim that the current oversampling approach is deceptive and could lead to severe failures in real-world applications. In order to answer the main question and to prove our counterclaim, we reviewed a large number of oversampling methods and analyzed their performance in terms of providing unrealistic examples, for this purpose we propose a new validation system for oversampling methods, which we utilized to validate over 70 different oversampling methods. Our validation results on four real-world common datasets reveal that all of the oversampling methods investigated generate false examples, assuming that they are minorities when they are not, causing classifiers to perform well in labs but more likely fail in practice.

The Oversampling methods investigated in this paper are ranked according to how many incorrect examples they generate. When used to solve real-life problems, the ranking shows that some methods are less harmful than others. When the datasets were changed, however, they were found to be useless. Therefore, we recommend avoiding such methods when dealing with sensitive applications such as security, autonomous driving, aviation safety, and medical applications that use machine learning from class imbalanced data. Instead, we seriously encourage using ensemble approaches to problems of class imbalance, such as Easy Ensemble. [190], Random Data Partitioning [71], etc. Because these methods do not create data out of thin air and do not, as the Undersampling approach suggests, deny the learning process from critical data.

More research should be done in the future to confirm the validity or invalidity of oversampling approach, investigating more methods and incorporating more data. Furthermore, we recommend that additional research be conducted on real-world applications, including measurements of incorrect predictions made with and without the use of oversampling methods, as well as comparisons with ensemble methods.

References

 G. Haixiang, L. Yijing, J. Shang, G. Mingyun, H. Yuanyue, G. Bing, Learning from class-imbalanced data: Review of methods and applications, Expert Systems with Applications 73 (2017) 220–239.

- [2] M. Galar, A. Fernandez, E. Barrenechea, H. Bustince, F. Herrera, A review on ensembles for the class imbalance problem: bagging-, boosting-, and hybrid-based approaches, IEEE Transactions on Systems, Man, and Cybernetics, Part C (Applications and Reviews) 42 (4) (2011) 463–484.
- [3] G. M. Weiss, Foundations of imbalanced learning, Imbalanced Learning: Foundations, Algorithms, and Applications (2013) 13-41.
- [4] J. Wu, Z. Zhao, C. Sun, R. Yan, X. Chen, Learning from class-imbalanced data with a model-agnostic framework for machine intelligent diagnosis, Reliability Engineering & System Safety 216 (2021) 107934.
- [5] M. Peng, Q. Zhang, X. Xing, T. Gui, X. Huang, Y.-G. Jiang, K. Ding, Z. Chen, Trainable undersampling for class-imbalance learning, in: Proceedings of the AAAI Conference on Artificial Intelligence, 2019, pp. 4707–4714.
- [6] A. S. Tarawneh, A. B. Hassanat, K. Almohammadi, D. Chetverikov, C. Bellinger, Smotefuna: Synthetic minority over-sampling technique based on furthest neighbour algorithm, IEEE Access 8 (2020) 59069–59082.
- [7] R. F. Mansour, S. Abdel-Khalek, I. Hilali-Jaghdam, J. Nebhen, W. Cho, G. P. Joshi, An intelligent outlier detection with machine learning empowered big data analytics for mobile edge computing, Cluster Computing (2021) 1–13.
- [8] N. O. Aljehane, R. F. Mansour, Optimal allocation of renewable energy source and charging station for phevs, Sustainable Energy Technologies and Assessments 49 (2022) 101669.
- [9] R. F. Mansour, J. Escorcia-Gutierrez, M. Gamarra, V. G. Díaz, D. Gupta, S. Kumar, Artificial intelligence with big data analytics-based brain intracranial hemorrhage e-diagnosis using ct images, Neural Computing and Applications (2021) 1–13.
- [10] A. B. Hassanat, Two-point-based binary search trees for accelerating big data classification using knn, PloS one 13 (11) (2018) e0207772.
- [11] A. Hassanat, Norm-based binary search trees for speeding up knn big data classification, Computers 7 (4) (2018) 54.
- [12] A. Hassanat, Furthest-pair-based decision trees: Experimental results on big data classification, Information 9 (11) (2018) 284.
- [13] A. B. Hassanat, Furthest-pair-based binary search tree for speeding big data classification using k-nearest neighbors, Big Data 6 (3) (2018) 225–235.
- [14] A. B. Hassanat, S. Jassim, Visual words for lip-reading, in: Mobile Multimedia/Image Processing, Security, and Applications 2010, Vol. 7708, International Society for Optics and Photonics, 2010, p. 77080B.
- [15] A. B. Hassanat, Visual speech recognition, Speech and Language Technologies 1 (2011) 279–303.
- [16] A. B. Hassanat, E. Btoush, M. A. Abbadi, B. M. Al-Mahadeen, M. Al-Awadi, K. I. Mseidein, A. M. Almseden, A. S. Tarawneh, M. B. Alhasanat, V. S. Prasath, et al., Victory sign biometrie for terrorists identification: Preliminary results, in: 2017 8th International Conference on Information and Communication Systems (ICICS), IEEE, 2017, pp. 182–187.
- [17] A. B. Hassanat, On identifying terrorists using their victory signs, Data Science Journal 17.
- [18] A. S. Tarawneh, D. Chetverikov, C. Verma, A. B. Hassanat, Stability and reduction of statistical features for image classification and retrieval: Preliminary results, in: 2018 9th International Conference on Information and Communication Systems (ICICS), IEEE, 2018, pp. 117–121.
- [19] M. Z. Al-Shamaileh, A. B. Hassanat, A. S. Tarawneh, M. S. Rahman, C. Celik, M. Jawthari, New online/offline text-dependent arabic handwriting dataset for writer authentication and identification, in: 2019 10th International Conference on Information and Communication Systems (ICICS), IEEE, 2019, pp. 116–121.
- [20] A. Hassanat, M. Al-Awadi, E. Btoush, A. Al-Btoush, E. Alhasanat, G. Altarawneh, New mobile phone and webcam hand images databases for personal authentication and identification, Procedia Manufacturing 3 (2015) 4060–4067.
- [21] A. I. Al-Btoush, M. A. Abbadi, A. B. Hassanat, A. S. Tarawneh, A. Hasanat, V. S. Prasath, New features for eye-tracking systems: Preliminary results, in: 2019 10th International Conference on Information and Communication Systems (ICICS), IEEE, 2019, pp. 179–184.
- [22] A. B. Hassanat, V. S. Prasath, B. M. Al-Mahadeen, S. M. M. Alhasanat, Classification and gender recognition from veiled-faces, International Journal of Biometrics 9 (4) (2017) 347–364.
- [23] H. Xu, C. Zhang, G. S. Hong, J. Zhou, J. Hong, K. S. Woon, Gated recurrent units based neural network for tool condition monitoring, in: 2018 International Joint Conference on Neural Networks (IJCNN), IEEE, 2018, pp. 1–7.
- [24] U. Fiore, A. De Santis, F. Perla, P. Zanetti, F. Palmieri, Using generative adversarial networks for improving classification effectiveness in credit card fraud detection, Information Sciences 479 (2019) 448–455.
- [25] N. Ghatasheh, H. Faris, R. Abukhurma, P. A. Castillo, N. Al-Madi, A. M. Mora, A.-Z. Ala'M, A. Hassanat, Cost-sensitive ensemble methods for bankruptcy prediction in a highly imbalanced data distribution: a real case from the spanish market, Progress in Artificial Intelligence 9 (4) (2020) 361–375.
- [26] A. S. Tarawneh, A. B. Hassanat, C. Celik, D. Chetverikov, M. S. Rahman, C. Verma, Deep face image retrieval: A comparative study with dictionary learning, in: 2019 10th International Conference on Information and Communication Systems (ICICS), IEEE, 2019, pp. 185–192.
- [27] A. S. Tarawneh, C. Celik, A. B. Hassanat, D. Chetverikov, Detailed investigation of deep features with sparse representation and dimensionality reduction in cbir: A comparative study, Intelligent Data Analysis 24 (1) (2020) 47–68.
- [28] M. Hammad, M. H. Alkinani, B. Gupta, A. A. Abd El-Latif, Myocardial infarction detection based on deep neural network on imbalanced data, Multimedia Systems (2021) 1–13.
- [29] M. Fatima, M. Pasha, et al., Survey of machine learning algorithms for disease diagnostic, Journal of Intelligent Learning Systems and Applications 9 (01) (2017) 1.
- [30] A. Alqatawneh, R. Alhalaseh, A. Hassanat, M. Abbadi, Statistical-hypothesis-aided tests for epilepsy classification, Computers 8 (4) (2019) 84.
- [31] M. Aseeri, A. B. Hassanat, S. Mnasri, A. S. Tarawneh, K. Alhazmi, G. Altarawneh, M. Alrashidi, H. Alharbi, K. Almohammadi, D. Chetverikov, et al., Modelling-based simulator for forecasting the spread of covid-19: A case study of saudi arabia, Int. J. Comput. Sci. Netw. Secur 20 (2020) 114–125.
- [32] A. B. Hassanat, S. Mnasri, M. Aseeri, K. Alhazmi, O. Cheikhrouhou, G. Altarawneh, M. Alrashidi, A. S. Tarawneh, K. Almohammadi, H. Almoamari, A simulation model for forecasting covid-19 pandemic spread: Analytical results based on the current saudi covid-19 data, Sustainability 13 (9) (2021) 4888.
- [33] S. Mnasri, A. Van Den Bossche, N. Nasri, T. Val, The 3d redeployment of nodes in wireless sensor networks with real testbed prototyping, in: International Conference on Ad-Hoc Networks and Wireless, Springer, 2017, pp. 18–24.
- [34] S. Mnasri, N. Nasri, V. Thierry, The 3d indoor deployment in dl-iot with experimental validation using a particle swarm algorithm based on

the dialects of songs, in: 2018 14th International Wireless Communications & Mobile Computing Conference (IWCMC), IEEE, 2018, pp. 928–933.

- [35] S. Mnasri, A. Van den Bossche, N. Nasri, T. Val, The 3d deployment multi-objective problem in mobile wsn: optimizing coverage and localization, International Research Journal of Innovative Engineering-IRJIE 1 (5).
- [36] S. Mnasri, N. Nasri, M. Alrashidi, A. Van den Bossche, T. Val, Iot networks 3d deployment using hybrid many-objective optimization algorithms, Journal of Heuristics 26 (2020) 663–709.
- [37] W. Abdallah, S. Mnasri, T. Val, Genetic-voronoi algorithm for coverage of iot data collection networks, in: 30th International Conference on Computer Theory and Applications (ICCTA 2020), 2020, pp. 16–22.
- [38] W. Abdallah, S. Mnasri, N. Nasri, et al., Emergent iot wireless technologies beyond the year 2020: A comprehensive comparative analysis, in: 2020 International Conference on Computing and Information Technology (ICCIT-1441), IEEE, 2020, pp. 1–5.
- [39] S. Mnasri, N. Nasri, A. Van den Bossche, T. Val, A new multi-agent particle swarm algorithm based on birds accents for the 3d indoor deployment problem, ISA transactions 91 (2019) 262–280.
- [40] S. Mnasri, F. Abbes, K. Zidi, K. Ghedira, A multi-objective hybrid bcrc-nsgaii algorithm to solve the vrptw, in: 13th International Conference on Hybrid Intelligent Systems (HIS 2013), IEEE, 2013, pp. 60–65.
- [41] S. Tlili, S. Mnasri, T. Val, A multi-objective gray wolf algorithm for routing in iot collection networks with real experiments, in: 2021 National Computing Colleges Conference (NCCC), IEEE, 2021, pp. 1–5.
- [42] S. Mnasri, N. Nasri, A. Van Den Bossche, T. Val, A hybrid ant-genetic algorithm to solve a real deployment problem: a case study with experimental validation, in: International Conference on Ad-Hoc Networks and Wireless, Springer, 2017, pp. 367–381.
- [43] S. Mnasri, N. Nasri, A. Van Den Bossche, T. Val, A comparative analysis with validation of nsga-iii and moea/d in resolving the 3d indoor redeployment problem in dl-iot, in: 2017 International Conference on Internet of Things, Embedded Systems and Communications (IINTEC), IEEE, 2017, pp. 15–20.
- [44] M. Alghamdi, W. Teahan, Experimental evaluation of arabic ocr systems, PSU Research Review.
- [45] A. B. Hassanat, G. A. Altarawneh, Rule-and dictionary-based solution for variations in written arabic names in social networks, big data, accounting systems and large databases, Research Journal of Applied Sciences, Engineering and Technology 8 (14) (2014) 1630–1638.
- [46] E. Hamadaqa, A. Abadleh, A. Mars, W. Adi, Highly secured implantable medical devices, in: 2018 International Conference on Innovations in Information Technology (IIT), IEEE, 2018, pp. 7–12.
- [47] S. Mulhem, A. Abadleh, W. Adi, Accelerometer-based joint user-device clone-resistant identity, in: 2018 Second World Conference on Smart Trends in Systems, Security and Sustainability (WorldS4), IEEE, 2018, pp. 230–237.
- [48] A. Mars, A. Abadleh, W. Adi, Operator and manufacturer independent d2d private link for future 5g networks, in: IEEE INFOCOM 2019-IEEE Conference on Computer Communications Workshops (INFOCOM WKSHPS), IEEE, 2019, pp. 1–6.
- [49] A. Alabadleh, S. Aljaafreh, A. Aljaafreh, K. Alawasa, A rss-based localization method using hmm-based error correction, Journal of Location Based Services 12 (3-4) (2018) 273–285.
- [50] A. Aljaafreh, K. Alawasa, S. Alja'afreh, A. Abadleh, Fuzzy inference system for speed bumps detection using smart phone accelerometer sensor, Journal of Telecommunication, Electronic and Computer Engineering (JTEC) 9 (2-7) (2017) 133–136.
- [51] A. Abadleh, E. Al-Hawari, E. Alkafaween, H. Al-Sawalqah, Step detection algorithm for accurate distance estimation using dynamic step length, in: 2017 18th IEEE International Conference on Mobile Data Management (MDM), IEEE, 2017, pp. 324–327.
- [52] A. Abadleh, S. Han, S. J. Hyun, B. Lee, M. Kim, Construction of indoor floor plan and localization, Wireless Networks 22 (1) (2016) 175–191.
- [53] A. B. Hassanat, V. S. Prasath, K. I. Mseidein, M. Al-awadi, A. M. Hammouri, A hybridwavelet-shearlet approach to robust digital imagewatermarking, Informatica 41 (1).
- [54] A. B. Hassanat, S. Jassim, Color-based lip localization method, in: Mobile Multimedia/Image Processing, Security, and Applications 2010, Vol. 7708, International Society for Optics and Photonics, 2010, p. 77080Y.
- [55] A. B. Hassanat, M. Alkasassbeh, M. Al-awadi, A. Esra'a, Color-based object segmentation method using artificial neural network, Simulation Modelling Practice and Theory 64 (2016) 3–17.
- [56] P. Narloch, A. Hassanat, A. S. Tarawneh, H. Anysz, J. Kotowski, K. Almohammadi, Predicting compressive strength of cement-stabilized rammed earth based on sem images using computer vision and deep learning, Applied Sciences 9 (23) (2019) 5131.
- [57] A. B. Hassanat, V. S. Prasath, M. Al-kasassbeh, A. S. Tarawneh, A. J. Al-shamailh, Magnetic energy-based feature extraction for low-quality fingerprint images, Signal, Image and Video Processing 12 (8) (2018) 1471–1478.
- [58] A. B. Hassanat, M. Alkasassbeh, M. Al-awadi, A. Esra'a, Colour-based lips segmentation method using artificial neural networks, in: 2015 6th international conference on information and communication systems (ICICS), IEEE, 2015, pp. 188–193.
- [59] M. Al-kasassbeh, T. Khairallah, Winning tactics with dns tunnelling, Network Security 2019 (12) (2019) 12–19.
- [60] G. Al-Naymat, M. Al-Kasassbeh, E. Al-Harwari, Using machine learning methods for detecting network anomalies within snmp-mib dataset, International Journal of Wireless and Mobile Computing 15 (1) (2018) 67–76.
- [61] A. A. Zuraiq, M. Alkasassbeh, Phishing detection approaches, in: 2019 2nd International Conference on new Trends in Computing Sciences (ICTCS), IEEE, 2019, pp. 1–6.
- [62] M. Almseidin, A. A. Zuraiq, M. Al-Kasassbeh, N. Alnidami, Phishing detection based on machine learning and feature selection methods, International Association of Online Engineering.
- [63] A. Abuzuraiq, M. Alkasassbeh, M. Almseidin, Intelligent methods for accurately detecting phishing websites, in: 2020 11th International Conference on Information and Communication Systems (ICICS), IEEE, 2020, pp. 085–090.
- [64] M. Almseidin, I. Piller, M. Al-Kasassbeh, S. Kovacs, Fuzzy automaton as a detection mechanism for the multi-step attack, International Journal on Advanced Science, Engineering and Information Technology 9 (2) (2019) 575–586.
- [65] M. Al-Kasassbeh, S. Mohammed, M. Alauthman, A. Almomani, Feature selection using a machine learning to classify a malware, in: Handbook of computer networks and cyber security, Springer, 2020, pp. 889–904.
- [66] M. Almseidin, M. Al-Kasassbeh, S. Kovacs, Detecting slow port scan using fuzzy rule interpolation, in: 2019 2nd International Conference on new Trends in Computing Sciences (ICTCS), IEEE, 2019, pp. 1–6.

- [67] Z. Alothman, M. Alkasassbeh, S. Al-Haj Baddar, An efficient approach to detect iot botnet attacks using machine learning, Journal of High Speed Networks 26 (3) (2020) 241–254.
- [68] A. Rawashdeh, M. Alkasassbeh, M. Al-Hawawreh, An anomaly-based approach for ddos attack detection in cloud environment, International Journal of Computer Applications in Technology 57 (4) (2018) 312–324.
- [69] M. Alkasassbeh, A novel hybrid method for network anomaly detection based on traffic prediction and change point detection, arXiv preprint arXiv:1801.05309.
- [70] S. Wang, W. Jiang, K.-L. Tsui, Adjusted support vector machines based on a new loss function, Annals of Operations Research 174 (1) (2010) 83–101.
- [71] A. B. Hassanat, A. S. Tarawneh, S. S. Abed, G. A. Altarawneh, M. Alrashidi, M. Alghamdi, Rdpvr: Random data partitioning with voting rule for machine learning from class-imbalanced datasets, Electronics 11 (2) (2022) 228.
- [72] A. Fernández, S. García, M. Galar, R. C. Prati, B. Krawczyk, F. Herrera, Learning from imbalanced data sets, Vol. 10, Springer, 2018.
- [73] P. Branco, L. Torgo, R. P. Ribeiro, A survey of predictive modeling on imbalanced domains, ACM Computing Surveys (CSUR) 49 (2) (2016) 1–50.
- [74] K. K. Hauner, R. E. Zinbarg, W. Revelle, A latent variable model approach to estimating systematic bias in the oversampling method, Behavior Research Methods 46 (3) (2014) 786–797.
- [75] M. Al-Nashashibi, W. Hadi, N. El-Khalili, G. Issa, A. AlBanna, A new two-step ensemble learning model for improving stress prediction of automobile drivers, The International Arab Journal of Information Technology 18 (6) (2021) 819–829.
- [76] P. Fergus, M. Selvaraj, C. Chalmers, Machine learning ensemble modelling to classify caesarean section and vaginal delivery types using cardiotocography traces, Computers in biology and medicine 93 (2018) 7–16.
- [77] G. Lemaître, F. Nogueira, C. K. Aridas, Imbalanced-learn: A python toolbox to tackle the curse of imbalanced datasets in machine learning, The Journal of Machine Learning Research 18 (1) (2017) 559–563.
- [78] G. Kovács, Smote-variants: A python implementation of 85 minority oversampling techniques, Neurocomputing 366 (2019) 352–354.
- [79] G. Haixiang, L. Yijing, J. Shang, G. Mingyun, H. Yuanyue, G. Bing, Learning from class-imbalanced data: Review of methods and applications, Expert Systems with Applications 73 (2017) 220–239.
- [80] Y. Sun, A. K. Wong, M. S. Kamel, Classification of imbalanced data: A review, International journal of pattern recognition and artificial intelligence 23 (04) (2009) 687–719.
- [81] J. Tanha, Y. Abdi, N. Samadi, N. Razzaghi, M. Asadpour, Boosting methods for multi-class imbalanced data classification: an experimental review, Journal of Big Data 7 (1) (2020) 1–47.
- [82] N. V. Chawla, K. W. Bowyer, L. O. Hall, W. P. Kegelmeyer, Smote: synthetic minority over-sampling technique, Journal of artificial intelligence research 16 (2002) 321–357.
- [83] C. Drummond, R. C. Holte, et al., C4. 5, class imbalance, and cost sensitivity: why under-sampling beats over-sampling, in: Workshop on learning from imbalanced datasets II, Vol. 11, Citeseer, 2003, pp. 1–8.
- [84] Y. Tang, Y.-Q. Zhang, N. V. Chawla, S. Krasser, Svms modeling for highly imbalanced classification, IEEE Transactions on Systems, Man, and Cybernetics, Part B (Cybernetics) 39 (1) (2008) 281–288.
- [85] H. Han, W.-Y. Wang, B.-H. Mao, Borderline-smote: a new over-sampling method in imbalanced data sets learning, in: International conference on intelligent computing, Springer, 2005, pp. 878–887.
- [86] R. Das, S. K. Biswas, D. Devi, B. Sarma, An oversampling technique by integrating reverse nearest neighbor in smote: Reverse-smote, in: 2020 International Conference on Smart Electronics and Communication (ICOSEC), IEEE, 2020, pp. 1239–1244.
- [87] C. Liu, S. Jin, D. Wang, Z. Luo, J. Yu, B. Zhou, C. Yang, Constrained oversampling: An oversampling approach to reduce noise generation in imbalanced datasets with class overlapping, IEEE Access.
- [88] S. Barua, M. M. Islam, X. Yao, K. Murase, Mwmote-majority weighted minority oversampling technique for imbalanced data set learning, IEEE Transactions on knowledge and data engineering 26 (2) (2012) 405–425.
- [89] H. He, Y. Bai, E. A. Garcia, S. Li, Adasyn: Adaptive synthetic sampling approach for imbalanced learning, in: 2008 IEEE international joint conference on neural networks (IEEE world congress on computational intelligence), IEEE, 2008, pp. 1322–1328.
- [90] C. Bellinger, S. Sharma, N. Japkowicz, O. R. Zaïane, Framework for extreme imbalance classification: Swim—sampling with the majority class, Knowledge and Information Systems (2019) 1–26.
- [91] C. Tian, L. Zhou, S. Zhang, Y. Zhao, A new majority weighted minority oversampling technique for classification of imbalanced datasets, in: 2020 International Conference on Big Data, Artificial Intelligence and Internet of Things Engineering (ICBAIE), IEEE, 2020, pp. 154–157.
- [92] P. Domingos, Metacost: A general method for making classifiers cost-sensitive, in: Proceedings of the fifth ACM SIGKDD international conference on Knowledge discovery and data mining, 1999, pp. 155–164.
- [93] Y. E. Kurniawati, A. E. Permanasari, S. Fauziati, Adaptive synthetic-nominal (adasyn-n) and adaptive synthetic-knn (adasyn-knn) for multiclass imbalance learning on laboratory test data, in: 2018 4th International Conference on Science and Technology (ICST), IEEE, 2018, pp. 1–6.
- [94] W. Zhang, R. Ramezani, A. Naeim, Wotboost: Weighted oversampling technique in boosting for imbalanced learning, in: 2019 IEEE International Conference on Big Data (Big Data), IEEE, 2019, pp. 2523–2531.
- [95] B. S. Raghuwanshi, S. Shukla, Smote based class-specific extreme learning machine for imbalanced learning, Knowledge-Based Systems 187 (2020) 104814.
- [96] G. Douzas, F. Bacao, Self-organizing map oversampling (somo) for imbalanced data set learning, Expert systems with Applications 82 (2017) 40–52.
- [97] G. A. Pradipta, R. Wardoyo, A. Musdholifah, I. N. H. Sanjaya, Radius-smote: A new oversampling technique of minority samples based on radius distance for learning from imbalanced data, IEEE Access 9 (2021) 74763–74777.
- [98] B. Krawczyk, M. Koziarski, M. Woźniak, Radial-based oversampling for multiclass imbalanced data classification, IEEE transactions on neural networks and learning systems 31 (8) (2019) 2818–2831.
- [99] J. Hong, H. Kang, T. Hong, Oversampling-based prediction of environmental complaints related to construction projects with imbalanced empirical-data learning, Renewable and Sustainable Energy Reviews 134 (2020) 110402.

- [100] M. H. IBRAHIM, Odbot: Outlier detection-based oversampling technique for imbalanced datasets learning, Neural Computing and Applications (2021) 1–26.
- [101] L. Wang, H. Wang, G. Fu, Multiple kernel learning with minority oversampling for classifying imbalanced data, IEEE Access 9 (2020) 565–580.
- [102] S. Bej, N. Davtyan, M. Wolfien, M. Nassar, O. Wolkenhauer, Loras: An oversampling approach for imbalanced datasets, Machine Learning 110 (2) (2021) 279–301.
- [103] T. Zhu, Y. Lin, Y. Liu, Improving interpolation-based oversampling for imbalanced data learning, Knowledge-Based Systems 187 (2020) 104826.
- [104] G. Douzas, F. Bacao, F. Last, Improving imbalanced learning through a heuristic oversampling method based on k-means and smote, Information Sciences 465 (2018) 1–20.
- [105] H. Faris, R. Abukhurma, W. Almanaseer, M. Saadeh, A. M. Mora, P. A. Castillo, I. Aljarah, Improving financial bankruptcy prediction in a highly imbalanced class distribution using oversampling and ensemble learning: a case from the spanish market, Progress in Artificial Intelligence 9 (1) (2020) 31–53.
- [106] Z. Jiang, J. Yang, Y. Liu, Imbalanced learning with oversampling based on classification contribution degree, Advanced Theory and Simulations 4 (5) (2021) 2100031.
- [107] G. Douzas, F. Bacao, J. Fonseca, M. Khudinyan, Imbalanced learning in land cover classification: Improving minority classes' prediction accuracy using the geometric smote algorithm, Remote Sensing 11 (24) (2019) 3040.
- [108] Y. Zhang, X. Li, L. Gao, L. Wang, L. Wen, Imbalanced data fault diagnosis of rotating machinery using synthetic oversampling and feature learning, Journal of manufacturing systems 48 (2018) 34–50.
- [109] Z. Wang, H. Wang, Global data distribution weighted synthetic oversampling technique for imbalanced learning, IEEE Access 9 (2021) 44770–44783.
- [110] G. Liu, Y. Yang, B. Li, Fuzzy rule-based oversampling technique for imbalanced and incomplete data learning, Knowledge-Based Systems 158 (2018) 154–174.
- [111] X. Wu, Y. Yang, L. Ren, Entropy difference and kernel-based oversampling technique for imbalanced data learning, Intelligent Data Analysis 24 (6) (2020) 1239–1255.
- [112] J. Engelmann, S. Lessmann, Conditional wasserstein gan-based oversampling of tabular data for imbalanced learning, arXiv preprint arXiv:2008.09202.
- [113] Q. Li, G. Li, W. Niu, Y. Cao, L. Chang, J. Tan, L. Guo, Boosting imbalanced data learning with wiener process oversampling, Frontiers of Computer Science 11 (5) (2017) 836–851.
- [114] C.-R. Wang, X.-H. Shao, An improving majority weighted minority oversampling technique for imbalanced classification problem, IEEE Access 9 (2020) 5069–5082.
- [115] R. Malhotra, S. Kamal, An empirical study to investigate oversampling methods for improving software defect prediction using imbalanced data, Neurocomputing 343 (2019) 120–140.
- [116] G. Kovács, An empirical comparison and evaluation of minority oversampling techniques on a large number of imbalanced datasets, Applied Soft Computing 83 (2019) 105662.
- [117] M. R. K. Dhurjad, M. Banait, A survey on oversampling techniques for imbalanced learning, Int. J. Appl. Innov. Eng. Manage. 3 (1) (2014) 279–284.
- [118] J. Li, Q. Zhu, Q. Wu, Z. Fan, A novel oversampling technique for class-imbalanced learning based on smote and natural neighbors, Information Sciences 565 (2021) 438–455.
- [119] Z. Jiang, T. Pan, C. Zhang, J. Yang, A new oversampling method based on the classification contribution degree, Symmetry 13 (2) (2021) 194.
- [120] G. E. Batista, R. C. Prati, M. C. Monard, A study of the behavior of several methods for balancing machine learning training data, ACM SIGKDD explorations newsletter 6 (1) (2004) 20–29.
- [121] J. Wang, M. Xu, H. Wang, J. Zhang, Classification of imbalanced data by using the smote algorithm and locally linear embedding, in: 2006 8th international Conference on Signal Processing, Vol. 3, IEEE, 2006, pp. 1–4.
- [122] J. De La Calleja, O. Fuentes, A distance-based over-sampling method for learning from imbalanced data sets., in: FLAIRS Conference, 2007, pp. 634–635.
- [123] S. Gazzah, N. E. B. Amara, New oversampling approaches based on polynomial fitting for imbalanced data sets, in: 2008 the eighth iapr international workshop on document analysis systems, IEEE, 2008, pp. 677–684.
- [124] J. Stefanowski, S. Wilk, Selective pre-processing of imbalanced data for improving classification performance, in: International Conference on Data Warehousing and Knowledge Discovery, Springer, 2008, pp. 283–292.
- [125] S. Tang, S.-P. Chen, The generation mechanism of synthetic minority class examples, in: 2008 International Conference on Information Technology and Applications in Biomedicine, IEEE, 2008, pp. 444–447.
- [126] C. Bunkhumpornpat, K. Sinapiromsaran, C. Lursinsap, Safe-level-smote: Safe-level-synthetic minority over-sampling technique for handling the class imbalanced problem, in: Pacific-Asia conference on knowledge discovery and data mining, Springer, 2009, pp. 475–482.
- [127] S. Hu, Y. Liang, L. Ma, Y. He, Msmote: Improving classification performance when training data is imbalanced, in: 2009 second international workshop on computer science and engineering, Vol. 2, IEEE, 2009, pp. 13–17.
- [128] L. Chen, Z. Cai, L. Chen, Q. Gu, A novel differential evolution-clustering hybrid resampling algorithm on imbalanced datasets, in: 2010 Third International Conference on Knowledge Discovery and Data Mining, IEEE, 2010, pp. 81–85.
- [129] S. Wang, Z. Li, W. Chao, Q. Cao, Applying adaptive over-sampling technique based on data density and cost-sensitive svm to imbalanced learning, in: The 2012 International Joint Conference on Neural Networks (IJCNN), IEEE, 2012, pp. 1–8.
- [130] S. Cateni, V. Colla, M. Vannucci, Novel resampling method for the classification of imbalanced datasets for industrial and other real-world problems, in: 2011 11th International Conference on Intelligent Systems Design and Applications, IEEE, 2011, pp. 402–407.
- [131] X. Fan, K. Tang, T. Weise, Margin-based over-sampling method for learning from imbalanced datasets, in: Pacific-Asia Conference on Knowledge Discovery and Data Mining, Springer, 2011, pp. 309–320.

- [132] M. A. H. Farquad, I. Bose, Preprocessing unbalanced data using support vector machine, Decision Support Systems 53 (1) (2012) 226–233.
 [133] K. Puntumapon, K. Waiyamai, A pruning-based approach for searching precise and generalized region for synthetic minority over-sampling,
- in: Pacific-Asia Conference on Knowledge Discovery and Data Mining, Springer, 2012, pp. 371–382.
 [134] E. Ramentol, Y. Caballero, R. Bello, F. Herrera, Smote-rs b*: a hybrid preprocessing approach based on oversampling and undersampling
- for high imbalanced data-sets using smote and rough sets theory, Knowledge and information systems 33 (2) (2012) 245–265. [135] S. Barua, M. M. Islam, K. Murase, Prowsyn: Proximity weighted synthetic oversampling technique for imbalanced data set learning, in:
- Pacific-Asia Conference on Knowledge Discovery and Data Mining, Springer, 2013, pp. 317–328.[136] C. Bunkhumpornpat, S. Subpaiboonkit, Safe level graph for synthetic minority over-sampling techniques, in: 2013 13th International
- Symposium on Communications and Information Technologies (ISCIT), IEEE, 2013, pp. 570–575.
- [137] M. Nakamura, Y. Kajiwara, A. Otsuka, H. Kimura, Lvq-smote-learning vector quantization based synthetic minority over-sampling technique for biomedical data, BioData mining 6 (1) (2013) 1–10.
- [138] A. I. Sanchez, E. F. Morales, J. A. Gonzalez, Synthetic oversampling of instances using clustering, International Journal on Artificial Intelligence Tools 22 (02) (2013) 1350008.
- [139] G. Menardi, N. Torelli, Training and assessing classification rules with imbalanced data, Data mining and knowledge discovery 28 (1) (2014) 92–122.
- [140] F. Koto, Smote-out, smote-cosine, and selected-smote: An enhancement strategy to handle imbalance in data level, in: 2014 International Conference on Advanced Computer Science and Information System, IEEE, 2014, pp. 280–284.
- [141] T. Maciejewski, J. Stefanowski, Local neighbourhood extension of smote for mining imbalanced data, in: 2011 IEEE symposium on computational intelligence and data mining (CIDM), IEEE, 2011, pp. 104–111.
- [142] M. Gao, X. Hong, S. Chen, C. J. Harris, E. Khalaf, Pdfos: Pdf estimation based over-sampling for imbalanced two-class problems, Neurocomputing 138 (2014) 248–259.
- [143] H. Zhang, M. Li, Rwo-sampling: A random walk over-sampling approach to imbalanced data classification, Information Fusion 20 (2014) 99–116.
- [144] B. A. Almogahed, I. A. Kakadiaris, Neater: filtering of over-sampled data using non-cooperative game theory, Soft Computing 19 (11) (2015) 3301–3322.
- [145] C. Bellinger, N. Japkowicz, C. Drummond, Synthetic oversampling for advanced radioactive threat detection, in: 2015 IEEE 14th International Conference on Machine Learning and Applications (ICMLA), IEEE, 2015, pp. 948–953.
- [146] S. Gazzah, A. Hechkel, N. E. B. Amara, A hybrid sampling method for imbalanced data, in: 2015 IEEE 12th International Multi-Conference on Systems, Signals & Devices (SSD15), IEEE, 2015, pp. 1–6.
- [147] L. Jiang, C. Qiu, C. Li, A novel minority cloning technique for cost-sensitive learning, International Journal of Pattern Recognition and Artificial Intelligence 29 (04) (2015) 1551004.
- [148] J. A. Sáez, J. Luengo, J. Stefanowski, F. Herrera, Smote-ipf: Addressing the noisy and borderline examples problem in imbalanced classification by a re-sampling method with filtering, Information Sciences 291 (2015) 184–203.
- [149] B. Tang, H. He, Kerneladasyn: Kernel based adaptive synthetic data generation for imbalanced learning, in: 2015 IEEE Congress on Evolutionary Computation (CEC), IEEE, 2015, pp. 664–671.
- [150] Z. Xie, L. Jiang, T. Ye, X. Li, A synthetic minority oversampling method based on local densities in low-dimensional space for imbalanced learning, in: International Conference on Database Systems for Advanced Applications, Springer, 2015, pp. 3–18.
- [151] W. A. Young, S. L. Nykl, G. R. Weckman, D. M. Chelberg, Using voronoi diagrams to improve classification performances when modeling imbalanced datasets, Neural Computing and Applications 26 (5) (2015) 1041–1054.
- [152] W. A. Rivera, P. Xanthopoulos, A priori synthetic over-sampling methods for increasing classification sensitivity in imbalanced data sets, Expert Systems with Applications 66 (2016) 124–135.
- [153] F. R. Torres, J. A. Carrasco-Ochoa, J. F. Martínez-Trinidad, Smote-d a deterministic version of smote, in: Mexican Conference on Pattern Recognition, Springer, 2016, pp. 177–188.
- [154] J. Cervantes, F. Garcia-Lamont, L. Rodriguez, A. López, J. R. Castilla, A. Trueba, Pso-based method for svm classification on skewed data sets, Neurocomputing 228 (2017) 187–197.
- [155] L. Ma, S. Fan, Cure-smote algorithm and hybrid algorithm for feature selection and parameter optimization based on random forests, BMC bioinformatics 18 (1) (2017) 1–18.
- [156] S. Chen, G. Guo, L. Chen, A new over-sampling method based on cluster ensembles, in: 2010 IEEE 24th International Conference on Advanced Information Networking and Applications Workshops, IEEE, 2010, pp. 599–604.
- [157] Y.-I. Kang, S. Won, Weight decision algorithm for oversampling technique on class-imbalanced learning, in: ICCAS 2010, IEEE, 2010, pp. 182–186.
- [158] S. Barua, M. M. Islam, K. Murase, A novel synthetic minority oversampling technique for imbalanced data set learning, in: International Conference on Neural Information Processing, Springer, 2011, pp. 735–744.
- [159] B. Zhou, C. Yang, H. Guo, J. Hu, A quasi-linear svm combined with assembled smote for imbalanced data classification, in: The 2013 International Joint Conference on Neural Networks (IJCNN), IEEE, 2013, pp. 1–7.
- [160] K. Li, W. Zhang, Q. Lu, X. Fang, An improved smote imbalanced data classification method based on support degree, in: 2014 International Conference on Identification, Information and Knowledge in the Internet of Things, IEEE, 2014, pp. 34–38.
- [161] S. Mahmoudi, P. Moradi, F. Akhlaghian, R. Moradi, Diversity and separable metrics in over-sampling technique for imbalanced data classification, in: 2014 4th International Conference on Computer and Knowledge Engineering (ICCKE), IEEE, 2014, pp. 152–158.
- [162] T. Sandhan, J. Y. Choi, Handling imbalanced datasets by partially guided hybrid sampling for pattern recognition, in: 2014 22nd International Conference on Pattern Recognition, IEEE, 2014, pp. 1449–1453.
- [163] Y. H. Xu, H. Li, L. P. Le, X. Y. Tian, Neighborhood triangular synthetic minority over-sampling technique for imbalanced prediction on small samples of chinese tourism and hospitality firms, in: 2014 Seventh International Joint Conference on Computational Sciences and Optimization, IEEE, 2014, pp. 534–538.
- [164] J. Lee, N.-r. Kim, J.-H. Lee, An over-sampling technique with rejection for imbalanced class learning, in: Proceedings of the 9th International

Conference on Ubiquitous Information Management and Communication, 2015, pp. 1-6.

- [165] J. Li, S. Fong, Y. Zhuang, Optimizing smote by metaheuristics with neural network and decision tree, in: 2015 3rd International Symposium on Computational and Business Intelligence (ISCBI), IEEE, 2015, pp. 26–32.
- [166] L. Abdi, S. Hashemi, To combat multi-class imbalanced problems by means of over-sampling techniques, IEEE transactions on Knowledge and Data Engineering 28 (1) (2015) 238–251.
- [167] L. Abdi, S. Hashemi, To combat multi-class imbalanced problems by means of over-sampling and boosting techniques, Soft Computing 19 (12) (2015) 3369–3385.
- [168] Y. Dong, X. Wang, A new over-sampling approach: random-smote for learning from imbalanced data sets, in: International Conference on Knowledge Science, Engineering and Management, Springer, 2011, pp. 343–352.
- [169] K. Borowska, J. Stepaniuk, Imbalanced data classification: A novel re-sampling approach combining versatile improved smote and rough sets, in: IFIP International Conference on Computer Information Systems and Industrial Management, Springer, 2016, pp. 31–42.
- [170] K. Jiang, J. Lu, K. Xia, A novel algorithm for imbalance data classification based on genetic algorithm improved smote, Arabian journal for science and engineering 41 (8) (2016) 3255–3266.
- [171] E. Ramentol, I. Gondres, S. Lajes, R. Bello, Y. Caballero, C. Cornelis, F. Herrera, Fuzzy-rough imbalanced learning for the diagnosis of high voltage circuit breaker maintenance: The smote-frst-2t algorithm, Engineering Applications of Artificial Intelligence 48 (2016) 134–139.

[172] J. Yun, J. Ha, J.-S. Lee, Automatic determination of neighborhood size in smote, in: Proceedings of the 10th International Conference on Ubiquitous Information Management and Communication, 2016, pp. 1–8.

- [173] W. A. Rivera, Noise reduction a priori synthetic over-sampling for class imbalanced data sets, Information Sciences 408 (2017) 146–161.
- [174] J. Li, S. Fong, R. K. Wong, V. W. Chu, Adaptive multi-objective swarm fusion for imbalanced data classification, Information Fusion 39 (2018) 1–24.
- [175] T. Rong, H. Gong, W. W. Ng, Stochastic sensitivity oversampling technique for imbalanced data, in: International conference on machine learning and cybernetics, Springer, 2014, pp. 161–171.
- [176] L. Zhang, W. Wang, A re-sampling method for class imbalance learning with credit data, in: 2011 International Conference of Information Technology, Computer Engineering and Management Sciences, Vol. 1, IEEE, 2011, pp. 393–397.
- [177] F. Fernández-Navarro, C. Hervás-Martínez, P. A. Gutiérrez, A dynamic over-sampling procedure based on sensitivity for multi-class problems, Pattern Recognition 44 (8) (2011) 1821–1833.
- [178] J. Hu, X. He, D.-J. Yu, X.-B. Yang, J.-Y. Yang, H.-B. Shen, A new supervised over-sampling algorithm with application to protein-nucleotide binding residue prediction, PloS one 9 (9) (2014) e107676.
- [179] V. García, J. S. Sánchez, R. Martín-Félez, R. A. Mollineda, Surrounding neighborhood-based smote for learning from imbalanced data sets, Progress in Artificial Intelligence 1 (4) (2012) 347–362.
- [180] M. Koziarski, M. Woźniak, Ccr: A combined cleaning and resampling algorithm for imbalanced data classification, International Journal of Applied Mathematics and Computer Science 27 (4).
- [181] W. Siriseriwan, K. Sinapiromsaran, Adaptive neighbor synthetic minority oversampling technique under 1nn outcast handling, Songklanakarin J. Sci. Technol 39 (5) (2017) 565–576.
- [182] D. A. Cieslak, N. V. Chawla, A. Striegel, Combating imbalance in network intrusion datasets., in: GrC, Citeseer, 2006, pp. 732–737.
- [183] A. B. Hassanat, Dimensionality invariant similarity measure, Journal of American Science 10 (8) (2014) 221–226.
- [184] H. A. Abu Alfeilat, A. B. Hassanat, O. Lasassmeh, A. S. Tarawneh, M. B. Alhasanat, H. S. Eyal Salman, V. S. Prasath, Effects of distance measure choice on k-nearest neighbor classifier performance: a review, Big data 7 (4) (2019) 221–248.
- [185] R. Ehsani, F. Drabløs, Robust distance measures for knn classification of cancer data, Cancer informatics 19 (2020) 1176935120965542.
- [186] C. R. Kancharla, J. Vankeirsbilck, D. Vanoost, J. Boydens, H. Hallez, Latent dimensions of auto-encoder as robust features for interconditional bearing fault diagnosis, Applied Sciences 12 (3) (2022) 965.
- [187] R. Veerachamy, R. Ramar, Agricultural irrigation recommendation and alert (aira) system using optimization and machine learning in hadoop for sustainable agriculture, Environmental Science and Pollution Research (2021) 1–20.
- [188] M. Farooq, S. Sarfraz, C. Chesneau, M. U. Hassan, M. A. Raza, R. A. K. Sherwani, F. Jamal, Computing expectiles using k-nearest neighbours approach, Symmetry 13 (4) (2021) 645.
- [189] D. Dua, C. Graff, Uci machine learning repository (2017).
- URL http://archive.ics.uci.edu/ml
- [190] X.-Y. Liu, J. Wu, Z.-H. Zhou, Exploratory undersampling for class-imbalance learning, IEEE Transactions on Systems, Man, and Cybernetics, Part B (Cybernetics) 39 (2) (2008) 539–550.