# A DEEP CNN ARCHITECTURE WITH NOVEL POOLING LAYER APPLIED TO TWO SUDANESE ARABIC SENTIMENT DATASETS

Mustafa Mhamed School of Information Science and Technology Northwest University Xi'an 710127, China mustafamhamed@stumail.nwu.edu.cn  Richard Sutcliffe\*
 School of Information Science and Technology Northwest University Xi'an 710127, China
 School of Computer Science and Electronic Engineering University of Essex
 Wivenhoe Park, Colchester CO4 3SQ, UK rsutcl@nwu.edu.cn, rsutcl@essex.ac.uk

School of Information Science and Technology Northwest University Xi'an 710127, China raindy@nwu.edu.cn

**Eiad Almekhlafi** School of Information Science and Technology Northwest University Xi'an 710127, China

ealmekhlafi@stumail.nwu.edu.cn

Jun Feng School of Information Science and Technology Northwest University Xi'an 710127, China fengjun@nwu.edu.cn

#### • Ephrem Afele Retta

School of Information Science and Technology Northwest University Xi'an 710127, China afele@stumail.nwu.edu.cn

## ABSTRACT

Arabic sentiment analysis has become an important research field in recent years. Initially, work focused on Modern Standard Arabic (MSA), which is the most widely-used form. Since then, work has been carried out on several different dialects, including Egyptian, Levantine and Moroccan. Moreover, a number of datasets have been created to support such work. However, up until now, less work has been carried out on Sudanese Arabic, a dialect which has 32 million speakers. In this paper, two new publicly available datasets are introduced, the 2-Class Sudanese Sentiment Dataset (SudSenti2) and the 3-Class Sudanese Sentiment Dataset (SudSenti3). Furthermore, a CNN architecture, SCM, is proposed, comprising five CNN layers together with a novel pooling layer, MMA, to extract the best features. This SCM+MMA model is applied to SudSenti2 and SudSenti3 with accuracies of 92.75% and 84.39%. Next, the model is compared to other deep learning classifiers and shown to be superior on these new datasets. Finally, the proposed model is applied to the existing Saudi Sentiment Dataset and to the MSA Hotel Arabic Review Dataset with accuracies 85.55% and 90.01%.

*Keywords* Arabic Sentiment Analysis · Natural Language Processing · SudSenti2 · SudSenti3 · Sentiment Classification Model · Mean Max Average Pooling

<sup>\*</sup>Corresponding author

<sup>&</sup>lt;sup>†</sup>Corresponding author

## 1 Introduction

Sentiment analysis is an important field because it enables us to discover voices and opinions relating to topics of interest in a particular context, for example, views about political issues in elections, or opinions about products or ways of providing services. With the emergence of participatory web services in areas such as education and health, there is a need for sentiment analysis in identifying problems and hence upgrading quality standards. Recently, the spread of Arabic content, especially on social media, and the application of artificial intelligence and deep learning in analyzing Arabic sentiments, has led researchers to delve deeper into Arabic text. Initially, this work has been carried out on Modern Standard Arabic (MSA). However, more recent work has also been concerned with the regional Arabic dialects that are often used in everyday informal communications.

	Table 1: Dialects of Arabic (derived from istizada.com).	
Dialect	Areas Spoken	Number of Speakers
Gulf	Bahrain, Kuwait, Oman, Qatar, Saudi Arabia, UAE	36,056,000
Sudanese	Sudan, Southern Egypt	31,940,300
Hassaniya	Mauritania, southern Morocco, south western Algeria, Western Sahara	8,842,800
Levantine	Lebanon, Jordan, Palestine, Syria	36,188,500
Maghrebi	Algeria, Libya, Morocco, Tunisia	32,608,700
Mesopotamian / Iraqi	Iraq, eastern Syria	15,655,900
Yemeni	Yemen, Somalia, Djibouti, southern Saudi Arabia	14,360,000

# Table 1: Dialects of Arabic (derived from istizada.com).

There are a significant number of variations between dialects and MSA in terms of language:

- MSA has a dual form of short vowel, omitted in written text, in addition to the singular and plural vowel forms, for masculine and feminine. Dialects often do not create such uniqueness between the sexes; instead they have an open system which is more complex than MSA, allowing the prefix and suffix to be attached to a base, and pronouns to function as indirect objects.
- MSA has a complex system of grammar, which dialects sometimes lack. Dialects may not use diacritics, whereas most instances in MSA are represented with directly written diacritics since adverbs and objects are expressed using suffixes.
- Arabic vocabulary varies according to the dialect used. For example, 'money' in MSA is مال , whereas in dialects it is نقود ، فلوس ، مصارى ، قروش.

Similarly, 'beautiful place' is المكان رهيب ، المحل تحقة ، مافي كلام (MSA) and المكان جميل (dialects),

while 'now' is هلا ، لحين ، دلوقت ، هسه ، هلحزة (MSA) and ألان (dialects).

There are differences in the conjugation of verbs, even though the root is retained. For example, conjugation of the root in MSA is لعبت, while in dialects it is لعبت.

This can be seen in 'he plays', which is هو يلعب (MSA) and يلعب ، بيلعب ، بيلعب (dialects).

The World Arabic Language Dialects map<sup>3</sup> indicates 21 Arabic dialects and shows the different regions of the world in which they are spoken. This can give us hints about how dialects are related to each other. Table 1 (derived from istizada.com<sup>4</sup>) shows the number of speakers for eight of the most important dialects. As can be seen, Sudanese Arabic is the fifth most widely spoken dialect, with 32 million speakers. This is why we have concentrated on Sudanese in this work.

Sudanese vocabulary is mostly inspired by MSA, but with important Greek, Turkish and English modifications to the phonology. The morphology of Sudanese words shares many features with MSA, but the method of dialect inflection is

<sup>&</sup>lt;sup>3</sup>https://www.importanceoflanguages.com/arabic-dialects/

<sup>&</sup>lt;sup>4</sup>https://istizada.com/complete-list-of-arabic-speaking-countries-2014/

MSA word	Dialectical word	Arabizi	Country	English Equivalent
حلو ، جميل				
Jameel	حلو	7elew	Lebanon	nice
	حلو	7ilew	Saudi	
	حلو	7low/hlow	Tunisia	
	سمح	Samh	Sudan	
جدآ	•			
Jiddan	كتير	ktir	Lebanon	very wide
	وايد	wayed	Emirate	
	أوى	2awi	Egypt	
	أوي كيتير	kityer	Sudan	
	برشا	barcha	Tunisia	
دراجة				
Darraja	بسكلات	besklet	Tunisia	bicycle
	درافة	darraga	Egypt	
	عجلة	Ajala	Sudan	

Table 2: Dialect Variation (based on [33] with Sudanese additions).

Table 3: Examples of differences between MSA and the Sudanese dialect.

English language	Standard Arabic	Sudanese dialect
Be careful today don't go out of the room	كن حذراً اليوم لا تخرج من الغرفة	اعمل حسابك الليلة ما تطلع من الأوضه
Keep going down this road until you find a pharmacy	إستمر في السير في هذا الطريق حتى تجد صيدلية	أمشى دوغري لغاية تشوف اجزخانة
Leave drinking too much coffee not good for your health	اترك شرب القهوة الكثيرة غير مفيدة لصحتك	سيب الحبنة الكتيرة ماكويسة لحسمك

Table 4: Previous work on sentiment analysis for different Arabic dialects.

Paper	Arabic dialect	Split	Model	Result
[12]	Saudi (2C)	80+20	LSTM-RNN	93.5%
[9]	Saudi (3C)	90+10	CNN	86.54%
[43]	Moroccan (2C)	90+10	Majority Voting	83.45%
[23]	Egyptian, Iraqi and Levantine (3C)	80+10+10	LSTM	71.4 %
[6]	Jordanian (2C)	90+10	Ensemble	93.4%
[5]	Lebanon (2C)	80+20	LR	89.80%
[1]	Algerian (2C)	85+15	SVM	0.86%
[31]	Tunisian (2C)	80+10+10	Deep-LSTM	90.00%
[31]	JEG, TAC and TSAC (2C)	90+10	Tw-StAR	82.08%
[25]	Egyptian, MSA (2C)(n-C)	80+10+10	MC1, MC2	92.96%
[7]	Modern Standard Arabic	85+15	BiGRU	94.32%
[3]	Modern Standard Arabic	80+20	RF+SMOTE	96.00%

more complicated than MSA in some respects [20]. Table 3 illustrates the differences between MSA and Sudanese dialect by means of some examples. Firstly, MSA الليوم ('today') corresponds to Sudanese الليلة (literally 'night'). Even though the word is derived from 'night' in MSA,

it nevertheless means 'day' in Sudanese. Here, the word meaning is completely reversed.

Secondly, 'room' in MSA is الغرفة while in Sudanese it is الأوضة. Many such nouns are expressed differently. Another example is the names of popular foods and beverages, such as 'coffee' (MSA قهوة and Sudanese قهوة). Verbs can also differ; the verb 'find' in MSA is تجد while in Sudanese it is تشوف. Generally, we can see many differences in vocabulary as well as variations in grammar and means of expression.

Following a thorough study of such dialect differences, we have created two datasets based on social media posts, built a CNN-based model for sentiment analyis, and applied it to the datasets. Below are the main contributions of this work:

- We create a public 2-class Sudanese sentiment dataset SudSenti2 from Facebook and YouTube<sup>5</sup>.
- We build a public 3-class Sudanese sentiment dataset SudSenti3 from Twitter<sup>5</sup>.
- We design a Sudanese stop-word list, and use it for text normalization in the preprocessing phase.
- We propose a Sentiment Convolutional Model (SCM) which is a five-layer Convolutional Neural Network incorporating our Mean Max Average (MMA) pooling layer.
- We compare SCM with other machine learning and deep learning methods, and show that it gives a high classification performance.
- We also compare the proposed MMA pooling layer to the standard pooling layer used in other works, and show that it gives the best performance.
- Finally, we apply SCM to datasets in both MSA and Saudi dialect; the proposed approach once again shows a high performance.

The paper is organized as follows. Section 2 reviews previous work on sentiment analysis for Arabic. Section 3 describes the creation of the SudSenti2 and SudSenti3 datasets. Section 4 outlines the proposed model architecture. Section 5 presents our experiments, including preprocessing steps, experimental settings, baselines, results and discussion. Finally, Section 6 draws conclusions and suggests future work.

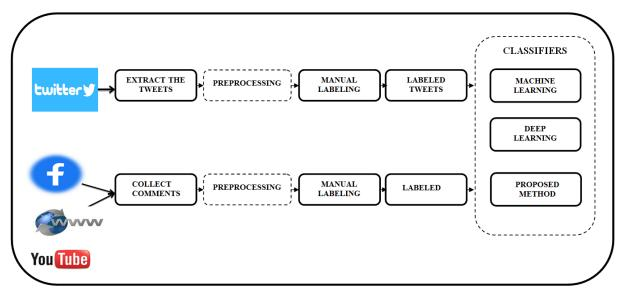


Figure 1: Overall description of work.

<sup>&</sup>lt;sup>5</sup>https://github.com/mustafa20999/Sudanese-Arabic-Sentiment-Datasets

## 2 Related work

As we have mentioned, the Arabic language is very widespread in the world and is spoken in many dialects. Some of these have already been the subject of sentiment analysis research (Table 4). Here, we discuss which dialects have been studied, what datasets were used, and what sentiment analysis techniques were adopted. For a recent review of Arabic sentiment analysis, please also refer to [10].

[43] used Naïve Bayes (NB), Maximum Entropy (ME), and Support Vector Machines (SVM) on two datasets, the Moroccan Sentiment Analysis Corpus (MSAC) [4], comprising tweets from Twitter and comments from Facebook and YouTube. SVM was the best single classifier, measured by accuracy (82.5%). The best ensemble classifier combined SVM, NB and ME classifiers with majority voting (83.45%).

[23] utilized Long-Short Term Memory (LSTM) [19][17], Convolutional Neural Networks (CNN), Bidirectional LSTM (BLSTM) and Convolutional LSTM (CLSTM) on three Arabic datasets, Arabic Online Commentary (AOC)[45], Egyptian (EGP), Gulf including Iraqi (GLF), and Levantine (LEV). Results show that LSTM attained the highest accuracy (71.4%) followed by CLSTM (71.1%) and BLSTM (70.9%). It can be observed that the CNN model suffered from overfitting problems as shown by the difference between the cross-validation and test results.

[6] applied NB, SVM, Decision Trees (DT), and K-Nearest Neighbor (KNN) algorithms on four Arabic datasets, Opinion Corpus for Arabic (OCA) [36], Modern Standard Arabic (MSA), Crawler tweets 2014 datasets [2], and the Large-scale Arabic Sentiment Analysis Dataset (LABR) [13]. The aim was to determine the emotions of the Arabic text, using methods based on bigrams and voting combinations. Accuracy was 93.4%, better than the individual classifiers.

[5] used Logistic Regression (LR) with a Term Frequency – Inverted Document Frequency (TF\*IDF) weighting model for feature extraction, on Arabic Services Reviews in Lebanon (ASRL) collected from Google reviews and the Zomato website in the Lebanon dialect. For positive classifications, P = 0.88 and R = 1.00, and for negative, P = 0.80, and R = 0.80. Thus the positive result is better than the negative.

[1] utilized SVM and LSTM on both Modern Arabic and the Algerian dialect [30]. The results for SVM and LSTM on the Algerian dataset were 86% and 81% respectively.

[12] applied an LSTM Recurrent Neural Network (RNN) (LSTM-RNN) on the AraSenTi dataset which comprises tweets written in MSA and Saudi dialect, manually annotated for Sentiment. Arabic word embeddings used Word2Vec, GloVe and Fasttext [26]. The LSTM-RNN model achieved 93.5% accuracy. [9] built another Saudi corpus, this time with three classes, produced using a semi-automatic annotation method starting with Naive Bayes followed by hand correction. They then applied SVM, LSTM, Bi-LSTM, and CNN classifiers. The highest performance was CNN (86.54%).

[21] used RNN, LSTM, Bi-LSTM, and Deep-LSTM [44] on the Tunisian Sentiment Analysis Corpus (TSAC). Deep-LSTM had the highest accuracy (90.00%).

[31] experimented with the effect of Named Entity Recognition (NER), using SVM, and NB on four Arabic datasets, Jordanian Egyptian Gulf (JEG), Tunisian Arabic Corpus (TAC), Tunisian Election Corpus (TEC) [39], and Tunisian Sentiment Analysis Corpus (TSAC) [24]. The highest accuracy recorded was on TSAC (82.8%).

[25] presented a comprehensive Arabic preprocessing approach, then designed two architectures, MC1 and MC2. On the difficult ASTD dataset [32], for the 4-class task, accuracy was 73.17%, on 3-class it was 78.62%, and on 2-class it was 90.06%. On the large 2-class ATDFS dataset [11], their model worked effectively, with performance up to 92.96%.

[7] use an RNN-based approach on a dataset of Arabic poems (55,440 verses and 14 meters). A five-layer Bidirectional Gated Recurrent Unit (BiGRU) gave the best performance (94.32%).

[3] applied SVM, NB, and Random Forest (RF) with two techniques, under-sampling and over-sampling. They used the Hotel Arabic Reviews Dataset (HARD) – Imbalanced [16]. RF with Synthetic Minority Oversampling (SMO) gave the best accuracy (96.00%).

Finally, the task of Arabic preprocessing has received attention in previous work [37][38][18] including an approach presented by the authors [25]. Here we create two Sudanese Arabic sentiment datasets, one 2-Class and one 3-Class. After detailed preprocessing, we apply the proposed classifier SCM+MMA and compare its performance to ML and NN classifiers.

## **3** Dataset Creation

In this work, two new datasets for Sudanese are proposed. The 2-Class Sudanese Sentiment Dataset (SudSenti2) was created from Facebook and YouTube. The 3-Class Sudanese Sentiment Dataset (SudSenti3) was created from Twitter posts. Table 6 shows summary information for the two datasets.

## 3.1 SudSenti2 Dataset

The following steps were carried out:

- 1. Texts were collected from Facebook<sup>6</sup> and YouTube<sup>7</sup>.
- 2. All texts matching queries such as the following<sup>8</sup> were downloaded, using the Orange Data Mining software<sup>9</sup>: تنوع الثقافات المختلفة في السودان , السودان بلد غني This resulted in 4,544 matching posts.
- 3. Three judges were chosen to classify the posts. All were university teachers who were native speakers of Sudanese Arabic. All judges judged all posts.
- 4. Posts which were not considered Sudanese by at least two of the three judges were deleted.
- 5. Each post was then classified as Negative, Positive or Neutral. (Neutral posts were subsequently deleted.) A text is considered positive if it contains joyful, happy, or amusing vocabulary, or if there is a positive emoji, or if there is more than one emotion but the positive feeling is dominant. A text is negative if it contains negative, disappointed, sad, or disturbing vocabulary, or if there is a negative emoji, or if there is more than one feeling and the negative emotion is dominant. Finally, a text is considered neutral if it not clearly positive or negative.
- 6. Judges worked independently. If at least two of the three judges classified a post as negative it was judged Negative sentiment, and similarly for Positive sentiment. Neutral posts were deleted from the collection, resulting in a 2-class dataset.
- 7. By following the above procedure, 4,000 posts were selected from the original 4,544. The final SudSenti2 dataset contains 2,027 positive posts and 1,973 negative posts.

## 3.2 SudSenti3 Dataset

The following steps were carried out to produce the 3-class dataset:

- 1. All Twitter messages matching one of the search strings mentioned above were downloaded using the Twitter API. This resulted in 8,021 posts.
- 2. The same three judges classified the posts as for SudSenti2.
- 3. Posts not considered Sudanese by at least two of the three judges were deleted.
- 4. Each tweet was classified as Positive, Negative or Neutral. SudSenti3 is thus a 3-class dataset.
- 5. Judges worked independently. Posts classified positive by at least two judges were considered Positive, and the same for Negative and Neutral. Posts where there was no majority judgement were eliminated.
- 6. By following the above procedure, 7,109 tweets were selected from the original 8,021. The resulting SudSenti3 dataset contains 2,523 positive posts and 2,639 negative posts.

# 4 Proposed Approach

## 4.1 Text Preprocessing

- 1. The following information is removed from each post: URL links, account name, description, time of data creation, followers, profile image URL, location, screen name, favourites, friends.
- 2. @date and @time symbols are removed.
- 3. Punctuation marks and diacritics are removed [18].

<sup>&</sup>lt;sup>6</sup>https://www.facebook.com/SudanLovers/

<sup>&</sup>lt;sup>7</sup>https://www.youtube.com/watch?v=h5tBHZZ4UCY&t=1s

<sup>&</sup>lt;sup>8</sup> 'Sudan is a bountiful country', 'Diversity of different cultures in Sudan'.

<sup>&</sup>lt;sup>9</sup>https://orangedatamining.com/

Table 5: Examples from the Sudanese stopword list.		
هسع، هسي، هسه، اسي، حسع، حسة	now	
هدا	this	
إنحنا	we	
كلو	everything	
هندیلکم ، هندیلکن دیلکم ، دة ، داك ، دییکه	them (men), them (women)	
دیلکم ، دة ، داك ، دییکه	them (medium group), this (one person close),	
۱. ۱	that (one male person far), that (one female person far)	
هندیك ، هنداك	he, she (faraway whom you know)	
وين	where	

- 4. Strip elongation is carried out, changing 'نــــعوســـه' into 'نعوسة' 'into' نــــعوســـه'<sup>10</sup>.
- 5. Heh normalization is carried out, e.g. 'ö' becomes 'o'. Similarly for Yeh normalization, 'ى' to 'ى,

Caf normalization, 'ک ' to 'ک ', Hamza normalization, 'ک ' to '،

and Alef normalization,  $(\tilde{l})$  or  $(\tilde{l})$  or (l) to (l) [38].

- 6. Redundant letters like 'عااااااجل' are removed.
- 7. Numbers and non-Arabic letters are removed.
- 8. Stopwords are removed.

A stopword list has been produced containing MSA and colloquial Arabic stopwords used in Sudan. The list contains 269 words and 2,095 characters (Table 5<sup>11</sup>).

#### 4.2 Text Encoding

**Input layer:** In order to start, let us assume that the input layer receives text data as X(x1, x2, ..., xn), where x1, x2, ..., xn is the number of words with the dimension of each input term m. Each word vector would then be defined as the dimensional space of  $\mathbb{R}^m$ . Therefore,  $\mathbb{R}^{m \times n}$  will be the input text dimension space.

Word embedding layer: Let us say the vocabulary size is d for a text representation in order to carry out word embedding. Thus, it will represent the dimensional term embedding matrix as  $A^{m \times d}$ . The input text X(xI), where  $I = 1, 2, 3, ..., n, X \in \mathbb{R}^{m \times n}$ , is now moved from the input layer to the embedding layer to produce the term embedding vector for the text. For the dialects we use TF-IDF, and for MSA we implemented the AraVec [42] word embedding pre-trained by Word2Vec [27] on Twitter text.

The representation of the input text  $X(x_1, x_2, ..., x_n) \in \mathbb{R}^{m \times n}$  as numerical word vectors is then fed into the model.  $x_1, x_2, ..., x_n$  is the number of word vectors with each dimension space  $\mathbb{R}^m$  in the embedding vocabulary.

<sup>&</sup>lt;sup>10</sup>Local process of cooking food.

<sup>&</sup>lt;sup>11</sup>English translations are indicative only, and are assuming Sudanese interpretations.

#### 4.3 Mean Max Average Pooling

In CNNs, the pooling function is essential for extracting the specific features from the feature map. The aim of pooling is to determine the output of  $Y_k$ , the pooling  $P_k$  for k = 1, ..., K, where the set of activations in  $P_k$  is represented as  $c_1, ..., c_{|P_k|}$  and  $|P_k|$  denotes the number of activations. By collecting the outputs of all the pooling regions, the pooling feature map  $E = e_1, ..., e_k$  is obtained. We will start with a quick overview of standard pooling strategies:

Max pooling [34]: This takes the biggest activation in the pooling region:

$$Max_K = \max_{i \in P_k c_i}, \qquad k = 1, \dots, K.$$

$$\tag{1}$$

Max pooling is ideal for extracting local characteristics from a feature map, such as edges, lines, and textures.

Average pooling [22]: This calculates the mean value of activities in the pooling region:

$$Avg_K = \frac{1}{|P_k|} \sum_{i \in P_k} c_i, \qquad k = 1, ..., K$$
 (2)

By smoothing the pooling region in this way, it is possible to extract global characteristics.

Min pooling [41]: Calculates the minimum value of activities in the pooling region:

$$Min_K = \min_{i \in P_k c_i}, \qquad k = 1, ..., K$$
(3)

Our proposed Mean Max Average (MMA, Figure 3) pooling calculates the mean of the max value and the average value:

$$MMA_K = \frac{(\max_{i \in P_k c_i}) + \left(\frac{1}{|P_k|} \sum_{i \in P_k} c_i\right)}{2}, \quad k = 1, \dots, K$$

$$\tag{4}$$

MMA aims to combine the advantages of Max pooling and Average pooling.

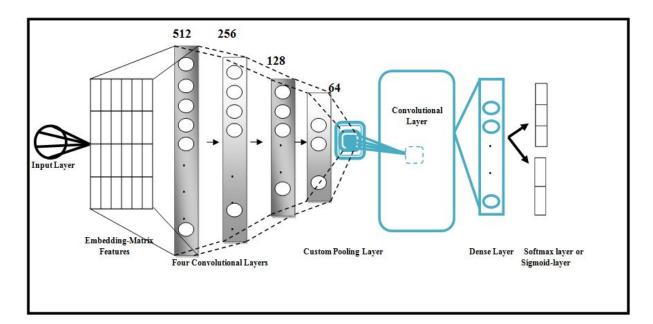


Figure 2: SCM Model Architecture.

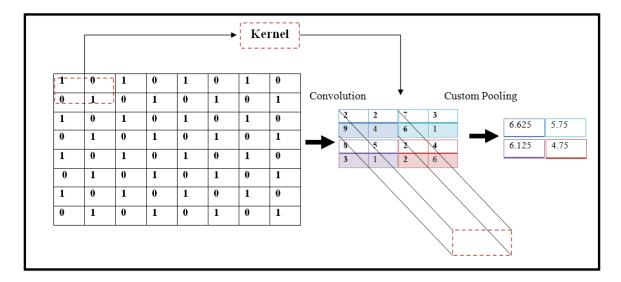


Figure 3: Mean Max Average (MMA).

Table 6: Datasets for our experiments.

Datasets	positive tweets	negative tweets	neutral tweets	Total
SudSenti2 (2C)	2,027	1,973	-	4,000
SudSenti3 (3C)	2,523	2,639	1,947	7,109
SSD (2C)	2,436	1,816	-	4,252
HARD (2C)	5,857	6,353	-	12,210

## 4.4 Proposed Approach

SCM (Figure 2) consists of an Embedding layer containing max-features = num-unique-word, embedding-size [128, 300] with max-len [150, 80, 50]. After that, there are four Convolutional neural network layers with filters respectively of [512, 256, 128, 64]. kernel-size = 3, padding = 'valid', activation = 'ReLU', and strides = 1. These are followed by the proposed Mean Max Average (MMA) pooling function, 1D pool size = 2, then Dense = 32, and activation='ReLU', then Dropout 0.5, then batch normalization and another Dropout 0.5, then Flatten and finally a softmax layer. This is fully connected to predict the sentiment between three classes (Positive, Negative, Neutral) or two classes (Positive, Negative).

## **5** Experiments

Our experiments include four aspects (Figure 1):

Table 7. Experimental settings.		
Setting	Value(s)	
embedding size pooling batch-size kernel-size number-classes epoch optimizer learning rate	{100, 128, 200, 300} {2, 4, 6, 8, 16} {32,64, 128, 164, 200, 400} {3, 5, 7, 10} {2, 3, 4, 5, 10} {5, 10, 20, 50, 100, 200} Adam {0.01, 0.001, 0.0001}	
9	( ) ) ) · · · · · · ]	

Table 7: Experimental settings.

Models	Accuracy (%)			
	SudSenti2 Dataset (2C)	SSD Dataset (2C)	HARD Dataset (2C)	
LR	86.04	-	-	
RF	87.12	-	-	
NB	81.45	-	-	
SVM	86.23	-	-	
RNN	80.75	74.03	62.86	
CNN	87.75	82.49	87.06	
CNN-LSTM	89.00	83.55	85.22	
SCM+MMA	92.25	84.02	88.37	

Table 8: Experiment 1: Accuracy of ML and NN sentiment classifiers on 2-class datasets. SudSenti2 is a new 2-class dataset for Sudanese, created from Facebook and YouTube (Section 3). SCM+MMA is the proposed model.

- 1. Preprocessing the datasets and checking the steps.
- 2. Utilizing existing machine learning and deep learning methods to verify performance.
- 3. Applying the proposed method.
- 4. Analyzing results.

## 5.1 Datasets

For sentiment classification on Sudanese Arabic text, machine learning and deep learning models are trained using the new SudSenti2 and SudSenti3 datasets introduced in Section 3.

SudSenti2 consists of two classes, 2,027 positive tweets and 1,973 negative tweets. SudSenti3 consists of three classes, 2,523 positive tweets, 2,639 negative tweets, and 1,947 neutral tweets.

For the Saudi dialect we use the Saudi Sentiment Dataset (SSD)  $[14]^{12}$ .

SSD consists of two classes, 2,436 positive tweets and 1,816 negative tweets.

For sentiment classification in MSA, the models are trained using the Hotel Arabic reviews dataset (HARD)<sup>13</sup>. It is a rich dataset, with more than 370,000 reviews expressed in MSA. Here we utilized two classes, 5,857 positive tweets and 6,353 negative tweets.

Table 6 shows the details of the datasets.

## 5.2 Experimental Settings

We used machine learning algorithms and deep learning models for training with all the Arabic sentiment datasets for 2-way and 3-way classification. The machine learning algorithms were Naive Bayes (NB) [28], Logistic Regression (LR) [8], Support vector machines (SVMs) [29] and Random forest (RF) [35].

Deep learning models include RNN [15], CNN [46], CNN-LSTM [40]<sup>14</sup> and the proposed method. For the SudSenti2 and SudSenti3 datasets, we split the data into 80% training, 10% validation and 10% testing.

For the SSD and HARD datasets, we applied the proposed approach and existing deep learning models. The settings for the experiments are shown in Table 7. We used our own tuning and hyperparameter values and chose the TensorFlow framework for the implementation.

#### 5.3 Experiment 1: Two-way Sentiment Classification.

The aim was to evaluate the proposed SCM+MMA model in 2-way sentiment classification, working with the SudSenti2, SSD and HARD datasets. SudSenti2 was introduced in Section 3. As baselines there are four ML models (LR, RF, NB, SVM) and three NN models (RNN, CNN, CNN-LSTM).

<sup>&</sup>lt;sup>12</sup>https://www.kaggle.com/snalyami3/arabic-sentiment-analysis-dataset-ss2030-dataset

<sup>&</sup>lt;sup>13</sup>https://github.com/elnagara/HARD-Arabic-Dataset produced by [16]

<sup>&</sup>lt;sup>14</sup>https://www.kaggle.com/monsterspy/conv-lstm-sentiment-analysis-keras-acc-0-96

Models	Accuracy (%)
	SudSenti3 Dataset (3C)
LR	79.37
RF	78.24
NB	74.19
SVM	79.29
RNN	77.07
CNN	83.61
CNN-LSTM	81.01
SCM+MMA	85.23

Table 9: Experiment 2: Accuracy of NN sentiment classifiers on the SudSenti3 3-class dataset, created from Sudanese Twitter posts (Section 3). SCM+MMA is the proposed model.

Table 10: Experiment 3: Accuracy of the SCM model with different pooling layers. The task is 2-class sentiment classification, applied to the SudSenti2, SSD, and HARD datasets. MMA is the proposed pooling layer.

Models	Accuracy (%)		
	SudSenti2 Dataset (2C)	SSD Dataset (2C)	HARD Dataset (2C)
SCM+Max	90.62	84.72	89.27
SCM+Avg	91.75	84.02	87.80
SCM+Min	90.00	83.78	88.70
SCM+MMA	92.75	85.55	90.01

The configuration of SCM+MMA is shown in Table 7. Ten-fold cross-validation was used for all models and the average performance reported. The results are shown in Table 8.

On SudSenti2 (Sudanese dialect), the best model is SCM+MMA (accuracy 92.25%). The best ML baseline was RF (87.12%) and the best NN baseline was CNN-LSTM (89.00%).

On the SSD dataset (Saudi dialect), the best model is SCM+MMA (84.02%) and the best baseline is CNN-LSTM (83.55%). Finally, on the HARD dataset (MSA) the best model is again SCM+MMA (88.37%) as against the best baseline, CNN (87.06%).

In summary, the experiment showed that the proposed model performed well on two-class datasets.

## 5.4 Experiment 2: Three-way Sentiment Classification

The aim was to evaluate SCM+MMA once again, this time on the new 3-way Sudanese dataset, SudSenti3 (Section 3). 3-way classification is known to be a harder task than 2-way, particularly as the Neutral class can contain examples with both positive and negative aspects, a factor which may confuse the model. As baselines there are three NN models (RNN, CNN, CNN-LSTM). The configuration of SCM+MMA was the same as in Experiment 1 (Table 7) except that there were three outputs, not two. Once again, ten-fold cross-validation was used for all models. The results are shown in Table 9.

Table 11: Experiment 3: Accuracy of the SCM model with different pooling layers. The task is 3-class sentiment classification, applied to the SudSenti3 dataset. MMA is the proposed pooling layer.

Models	Accuracy (%)
	SudSenti3 Dataset (3C)
SCM+Max	84.11
SCM+Avg	83.26
SCM+Min	82.70
SCM+MMA	84.39

The best performing model is SCM+MMA (85.23%). The best ML baseline is LR (79.37%) and the best NN baseline is CNN (83.61%).

#### 5.5 Experiment 3: Evaluation of MMA Pooling

A key part of the proposed SCM+MMA model is the MMA pooling layer. The aim of this experiment, therefore, was to compare MMA with three commonly-used pooling layers, Max, Avg and Min. Firstly, in 2-way classification, the performance of SCM+Max, SCM+Avg and SCM+Min was compared with SCM+MMA on SudSenti2, SSD and HARD (compare with Experiment 1). Fifteen-fold cross-validation was used and the average performance reported. Results are shown in Table 10. SCM+MMA is the best performing model on all three datasets (SudSenti2 92.75%, SSD 85.55%, HARD 90.01%). The best baseline pooling layer varies between Avg and Max by dataset (SudSenti2: Avg 91.75%; SSD: Max 84.72%; HARD: Max 89.27).

Secondly, in 3-way classification, the performance of SCM+Max, SCM+Avg and SCM+Min was compared with SCM+MMA on SudSenti3 (compare with Experiment 2). Fifteen-fold cross-validation was again used. Results are shown in Table 11. Once again, SCM+MMA is the best performing model (84.39%) with the best baseline being Max (84.11%).

In conclusion, the MMA pooling layer performs well compared to Max, Avg and Min.

## 5.6 Accuracy during training

Figure 4 shows the accuracy and validation accuracy of the NN baseline models and the proposed method with the SudSenti2 dataset. After 50 epochs, the SCM+MMA model shows the highest performance, reaching 92.25%. Figure 5 shows the same information for the SSD dataset (SCM+MMA reaches 84.02%) while Figure 6 is for the HARD dataset (SCM+MMA reaches 88.37%).

Figure 7 shows the accuracy and validation accuracy for the NN models and the proposed model with the SudSenti3 dataset. After 50 epochs, SCM+MMA reaches 85.23%.

For 2-way classification, Figures 8, 9 and 10 show the validation accuracy during training for the SudSenti2, SSD and Hard datasets. Finally, for 3-way classification, Figure 11 shows the validation accuracy during training for SudSenti3. We note that the proposed method was stable over epochs for training and validation with different datasets.

## 6 Conclusion and Future Work

In this paper, we first presented two new sentiment datasets for the Sudanese dialect of Arabic. SudSenti2 was collected from Facebook and YouTube, while SudSenti3 was based on Twitter tweets. Following a discussion of Arabic pre-processing methods appropriate to sentiment classification, we proposed a new model for this task, SCM+MMA. This includes four convolutional layers plus MMA, our proposed pooling layer. In 2-way sentiment classification using the SudSenti2 (Sudanese), SSD (Saudi) and HARD (MSA) datasets, SCM+MMA gave the best performance relative to ML and NN baselines. In 3-way classification using SudSenti3, SCM+MMA was also superior to the baselines. Finally, the proposed MMA pooling was compared to Max, Avg and Min baselines and shown to perform better than them in both 2-way and 3-way classification.

In future work, we plan to use an attention mechanism as part of a more complex deep learning method, to extract features from a huge corpus covering all Arabic sentiment dialects.

# 7 Data Availability

The SudSenti2 and SudSenti3 datasets are publicly available<sup>15</sup>.

## 8 Acknowledgments

The research for this paper is supported by the Science Support Agency (Grant no. 12345) and the Projects Fund (Grant no. 23456). Many thanks to George Kour for the ArXiv style: https://github.com/kourgeorge/arxiv-style.

<sup>&</sup>lt;sup>15</sup>https://github.com/mustafa20999/Sudanese-Arabic-Sentiment-Datasets

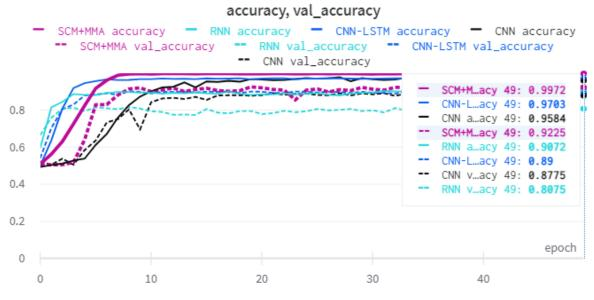
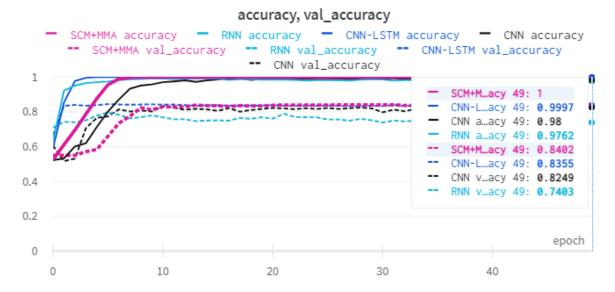
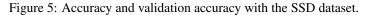


Figure 4: Accuracy and validation accuracy with the SudSenti2 dataset.





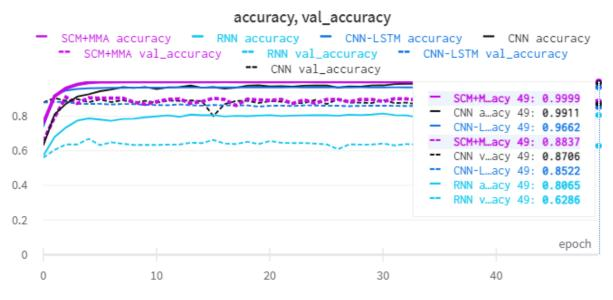
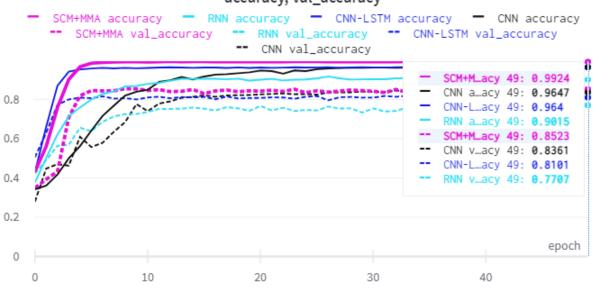


Figure 6: Accuracy and validation accuracy with the HARD dataset.



# accuracy, val\_accuracy

Figure 7: Accuracy and validation accuracy with the SudSenti3 dataset.

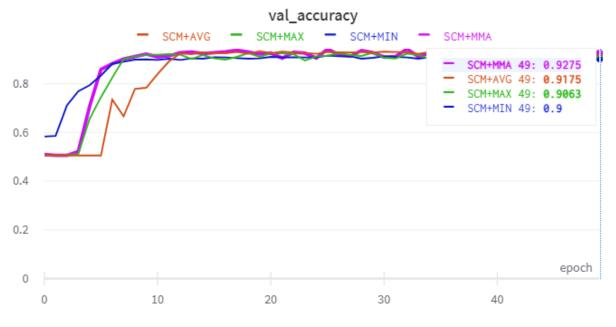


Figure 8: Validation accuracy with the SudSenti2 dataset.

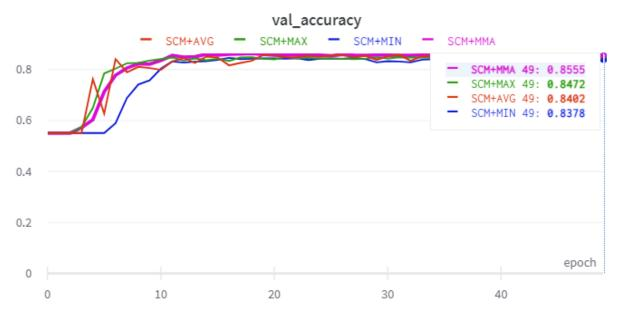


Figure 9: Validation accuracy with the SSD dataset.

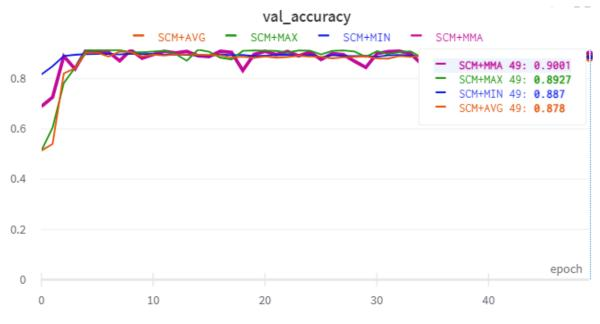


Figure 10: Validation accuracy with the HARD dataset.

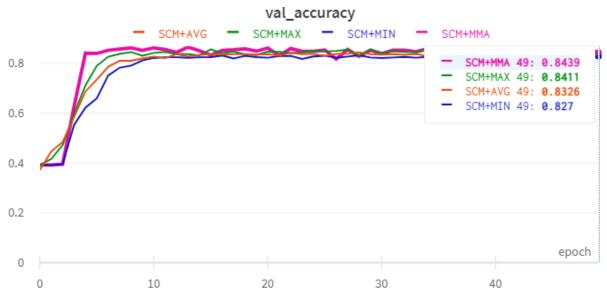


Figure 11: Validation accuracy with the SudSenti3 dataset.

## References

- A. Abdelli, F. Guerrouf, O. Tibermacine, and B. Abdelli. Sentiment analysis of Arabic Algerian dialect using a supervised method. In 2019 International Conference on Intelligent Systems and Advanced Computing Sciences (ISACS), pages 1–6. IEEE, 2019.
- [2] N. A. Abdulla, N. A. Ahmed, M. A. Shehab, and M. Al-Ayyoub. Arabic sentiment analysis: Lexicon-based and corpus-based. In 2013 IEEE Jordan conference on applied electrical engineering and computing technologies (AEECT), pages 1–6. IEEE, 2013.
- [3] H. A. Addi and R. Ezzahir. Sampling techniques for Arabic sentiment classification: A comparative study. In Proceedings of the 3rd International Conference on Networking, Information Systems & Security, pages 1–6, 2020.
- [4] T. Al-Moslmi, M. Albared, A. Al-Shabi, N. Omar, and S. Abdullah. Arabic senti-lexicon: Constructing publicly available language resources for Arabic sentiment analysis. *Journal of information science*, 44(3):345–362, 2018.
- [5] M. Al Omari, M. Al-Hajj, N. Hammami, and A. Sabra. Sentiment classifier: Logistic regression for Arabic services' reviews in Lebanon. In 2019 International Conference on Computer and Information Sciences (ICCIS), pages 1–5. IEEE, 2019.
- [6] S. Al-Saqqa, N. Obeid, and A. Awajan. Sentiment analysis for Arabic text using ensemble learning. In 2018 IEEE/ACS 15th International Conference on Computer Systems and Applications (AICCSA), pages 1–7. IEEE, 2018.
- [7] M. S. Al-shaibani, Z. Alyafeai, and I. Ahmad. Meter classification of Arabic poems using deep bidirectional recurrent neural networks. *Pattern Recognition Letters*, 136:1–7, 2020.
- [8] I. Al-Turaiki, M. Alshahrani, and T. Almutairi. Building predictive models for mers-cov infections using data mining techniques. *Journal of Infection and Public Health*, 9(6):744–748, 2016.
- [9] R. Alahmary and H. Al-Dossari. A semiautomatic annotation approach for sentiment analysis. *Journal of Information Science*, page 01655515211006594, 2021.
- [10] A. Alharbi, M. Taileb, and M. Kalkatawi. Deep learning in Arabic sentiment analysis: An overview. *Journal of Information Science*, 47(1):129–140, 2021.
- [11] A. R. Alharbi and A. Aljaedi. Predicting rogue content and Arabic spammers on twitter. *Future Internet*, 11(11):229, 2019.
- [12] A. Alwehaibi and K. Roy. Comparison of pre-trained word vectors for Arabic text classification using deep learning approach. In 2018 17th IEEE International Conference on Machine Learning and Applications (ICMLA), pages 1471–1474. IEEE, 2018.
- [13] M. Aly and A. Atiya. Labr: A large scale Arabic book reviews dataset. In *Proceedings of the 51st Annual Meeting of the Association for Computational Linguistics (Volume 2: Short Papers)*, pages 494–498, 2013.
- [14] S. N. Alyami and S. O. Olatunji. Application of support vector machine for Arabic sentiment classification using twitter-based dataset. *Journal of Information & Knowledge Management*, 19(01):2040018, 2020.
- [15] D. Britz. Recurrent neural networks tutorial, part 1-introduction to rnns. online] www. wildml. com, Available at: http://www. wildml. com/2015/09/recurrent-neural-networkstutorial-part-1-introduction-to-rnns/.[Accessed 02 May. 2019], 2015.
- [16] A. Elnagar, Y. S. Khalifa, and A. Einea. Hotel Arabic-reviews dataset construction for sentiment analysis applications. In *Intelligent natural language processing: Trends and applications*, pages 35–52. Springer, 2018.
- [17] F. A. Gers, J. Schmidhuber, and F. Cummins. Continual prediction using lstm with forget gates. In *Neural Nets WIRN Vietri-99*, pages 133–138. Springer, 1999.
- [18] M. O. Hegazi, Y. Al-Dossari, A. Al-Yahy, A. Al-Sumari, and A. Hilal. Preprocessing Arabic text on social media. *Heliyon*, 7(2):e06191, 2021.
- [19] S. Hochreiter and J. Schmidhuber. Long short-term memory. Neural computation, 9(8):1735–1780, 1997.
- [20] I. O. Hussien, K. Dashtipour, and A. Hussain. Comparison of sentiment analysis approaches using modern Arabic and Sudanese dialect. In *International Conference on Brain Inspired Cognitive Systems*, pages 615–624. Springer, 2018.
- [21] M. A. Jerbi, H. Achour, and E. Souissi. Sentiment analysis of code-switched Tunisian dialect: Exploring rnn-based techniques. In *International Conference on Arabic Language Processing*, pages 122–131. Springer, 2019.

- [22] Y. LeCun, B. Boser, J. Denker, D. Henderson, R. Howard, W. Hubbard, and L. Jackel. Handwritten digit recognition with a back-propagation network. *Advances in neural information processing systems*, 2, 1989.
- [23] L. Lulu and A. Elnagar. Automatic Arabic dialect classification using deep learning models. procedia comput sci 142: 262–269, 2018.
- [24] S. Mdhaffar, F. Bougares, Y. Esteve, and L. Hadrich-Belguith. Sentiment analysis of Tunisian dialects: Linguistic resources and experiments. In *Third Arabic Natural Language Processing Workshop (WANLP)*, pages 55–61, 2017.
- [25] M. Mhamed, R. Sutcliffe, X. Sun, J. Feng, E. Almekhlafi, and E. A. Retta. Improving Arabic sentiment analysis using cnn-based architectures and text preprocessing. *Computational Intelligence and Neuroscience*, 2021, 2021.
- [26] T. Mikolov, K. Chen, G. Corrado, and J. Dean. Efficient estimation of word representations in vector space. arXiv preprint arXiv:1301.3781, 2013.
- [27] T. Mikolov, I. Sutskever, K. Chen, G. Corrado, and J. Dean. Distributed representations of words and phrases and their compositionality. arXiv preprint arXiv:1310.4546, 2013.
- [28] A. H. Mohammad. Arabic text classification: A review. Modern Applied Science, 13(5), 2019.
- [29] A. H. Mohammad, T. Alwada'n, and O. Almomani. Arabic text categorization using support vector machine, nave bayes and neural network. In *Global Science and Technology Forum Journal of Computing*, volume 5, pages 108–115, 2016.
- [30] L. Moudjari, K. Akli-Astouati, and F. Benamara. An Algerian corpus and an annotation platform for opinion and emotion analysis. In *Proceedings of The 12th Language Resources and Evaluation Conference*, pages 1202–1210, 2020.
- [31] H. Mulki, H. Haddad, M. Gridach, and I. Babaoglu. Empirical evaluation of leveraging named entities for Arabic sentiment analysis. *arXiv preprint arXiv:1904.10195*, 2019.
- [32] M. Nabil, M. Aly, and A. Atiya. Astd: Arabic sentiment tweets dataset. In Proceedings of the 2015 conference on empirical methods in natural language processing, pages 2515–2519, 2015.
- [33] O. Oueslati, E. Cambria, M. B. HajHmida, and H. Ounelli. A review of sentiment analysis research in Arabic language. *Future Generation Computer Systems*, 112:408–430, 2020.
- [34] M. Ranzato, Y.-L. Boureau, Y. LeCun, et al. Sparse feature learning for deep belief networks. *Advances in neural information processing systems*, 20:1185–1192, 2007.
- [35] K. Ravi and V. Ravi. A novel automatic satire and irony detection using ensembled feature selection and data mining. *Knowledge-based systems*, 120:15–33, 2017.
- [36] M. Rushdi-Saleh, M. T. Martín-Valdivia, L. A. Ureña-López, and J. M. Perea-Ortega. Oca: Opinion corpus for Arabic. Journal of the American Society for Information Science and Technology, 62(10):2045–2054, 2011.
- [37] M. Saad. The impact of text preprocessing and term weighting on Arabic text classification. msc. *Computer Engineering Department, The Islamic University, Gaza*, 2010.
- [38] R. M. Sallam, H. M. Mousa, and M. Hussein. Improving Arabic text categorization using normalization and stemming techniques. *Int. J. Comput. Appl*, 135(2):38–43, 2016.
- [39] K. Sayadi, M. Liwicki, R. Ingold, and M. Bui. Tunisian dialect and modern standard Arabic dataset for sentiment analysis: Tunisian election context. In *Second International Conference on Arabic Computational Linguistics*, *ACLING*, pages 35–53, 2016.
- [40] K. Smaïli. Arabic Language Processing: From Theory to Practice: 7th International Conference, ICALP 2019, Nancy, France, October 16–17, 2019, Proceedings, volume 1108. Springer Nature, 2019.
- [41] R. Socher, E. Huang, J. Pennin, C. D. Manning, and A. Ng. Dynamic pooling and unfolding recursive autoencoders for paraphrase detection. *Advances in neural information processing systems*, 24, 2011.
- [42] A. B. Soliman, K. Eissa, and S. R. El-Beltagy. Aravec: A set of Arabic word embedding models for use in Arabic nlp. *Procedia Computer Science*, 117:256–265, 2017.
- [43] Y. Tabii, M. Lazaar, M. Al Achhab, and N. Enneya. Big Data, Cloud and Applications: Third International Conference, BDCA 2018, Kenitra, Morocco, April 4–5, 2018, Revised Selected Papers, volume 872. Springer, 2018.
- [44] T. Yılmaz, A. Ergil, and B. İlgen. Deep learning-based document modeling for personality detection from turkish texts. In *Proceedings of the Future Technologies Conference*, pages 729–736. Springer, 2019.

- [45] O. Zaidan and C. Callison-Burch. The Arabic online commentary dataset: an annotated dataset of informal Arabic with high dialectal content. In *Proceedings of the 49th Annual Meeting of the Association for Computational Linguistics: Human Language Technologies*, pages 37–41, 2011.
- [46] Y. Zhang and B. Wallace. A sensitivity analysis of (and practitioners' guide to) convolutional neural networks for sentence classification. *arXiv preprint arXiv:1510.03820*, 2015.